SEPTEMBER 1955 · TWO SHILLINGS

Show Guide

Wireless World

Radio · **Electronics** · **Television**

FORTY-FIFTH YEAR OF PUBLICATION

ü

WIRELESS WORLD

Designers of medium power transmitters will want to know more about the Ediswan ESA.2500.

DATA for the Designers File

The Ediswan ESA.2500 is a forced air cooled triode designed for use as an R.F. Amplifier or Oscillator. The design of the valve is such that lead inductance is minimised and the valve is, therefore, particularly suitable for H.F. application.

RATING

Filament Voltage (volts)	Vf	8.0	
Filament Current (amps)	If	80.0	
Maximum Anode			
Voltage (volts)	Va(max)	7,500	
Average Maximum Fila-			
ment Emission (amps)	Fem	4.5	
Maximum Anode			
Dissipation (kW)	Wa(max)	2.5	
Mutual Conductance			
(mA/V)	gm	* 5.5	
Amplification Factor	pe .	* 55.0	
Anode Impedance			
(ohms)	ra *	10,000	
Maximum Operating			
Frequency at full rating	140) Mc/s	

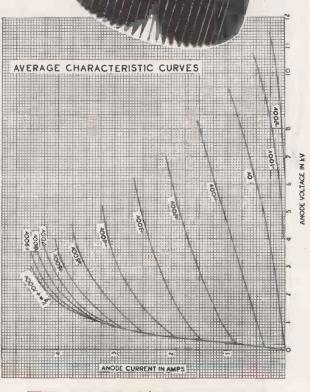
* Taken at $V_a = 7,000v$; $I_a = 400$ mA. + At higher frequencies the maximum permissible

+ At higher frequencies the maximum permissible anode voltages and inputs must be reduced.

REDIFON G.41. SHORT WAVE TRANSMITTER USES THE E.S.A. 2500 IN MODULATOR AND OUTPUT STAGES

This medium power short wave Transmitter can be used for Telegraphy, Telephony or Broadcast services in any part of the world. Power output is 5-7.5kW on Telegraphy. Frequency range 2 to 23 Mc/s.

mmm



EDISWAN

INDUSTRIAL AND TRANSMITTING VALVES

THE EDISON SWAN ELECTRIC CO. LTD. 155 CHARING CROSS ROAD, LONDON, W.C.2 Member of the A.E.I. Group of Companies

EV133

ł

Wireless World

RADIO, ELECTRONICS, TELEVISION

Managing Editor: HUGH S. POCOCK, M.I.E.E. Editor : H. F. SMITH

SEPTEMBER 1955

In This Issue	Editorial Comment	405
	Rocket Sounding in the Upper Air. By Sir Edward	
		406
	Differentiating Speech and Music	407
		408
	National Radio Show	412
	Guide to the Stands	414
	Letters to the Editor	427
	Neon F.M. Tuning Indicator. By John D. Collinson	428
		430
	Language Translation by Electronics. By J. P. Cleave and	
		433
	Etched Foil Printed Circuits. By H. G. Manfield	436
	American Oscilloscope Technique. By A. J. Reynolds	441
	Transistor Equivalent Circuits-3. By W. T. Cocking	444
	Books Received	448
	Design of Tchebycheff Filters. By G. H. Burchill	449
	Simplified G.C.A.	451
	Vertical Pattern of V.H.F. Aerials. By E. G. Hamer	45 2
	Fourier—Fact or Fiction? By " Cathode Ray "	455
	Ultrasonic Fish Detection	458
	Standard Chassis. By T. K. Cowell	459
VOLUME 61 NO. 9	Short-wave Conditions	460
PRICE: TWO SHILLINGS	Aerial Circuit Magnification. By S. Kannan	461
	Rugby Radio Extension	463
FORTY-FIFTH YEAR	Random Radiations. By "Diallist"	464
OF PUBLICATION	Unbiased. By "Free Grid "	466

PUBLISHED MONTHLY (4th Tuesday of preceding month) by ILIFFE & SONS LTD., Dorset House, Stamford Street, London, S.E.1. Telephone: Waterloo 3333 (60 lines). Telegrams: "Ethaworld, Sedist, London." Annual Subscription: Home and Overseas, £1 75. 0d. U.S.A. \$4.50. Canada \$4.00. BRANCH OFFICES: Birmingham: King Edward House, New Street, 2. Coventry: 8-10, Corporation Street. Glasgow: 268, Renfield Street, C.2. Manchester: 260, Deansgate, 3.



33. MW53-80: A 90° TELEVISION PICTURE TUBE

REASONS FOR 90° SCANNING

The screen size of direct-viewing picture tubes has grown rapidly since the television service was restarted after the war. The 9-inch circular tube of 1946 has been supplanted by progressively larger

tubes, the latest of which has a rectangular face with a 21-inch diagonal. If these larger tubes had been merely expanded versions of the 9-inch tube, the problem of cabinet depth, which was present even in 1946, would have been very much aggravated. Tube lengths, however, have been kept within reasonable limits by the introduction of greater scanning angles. If, for a given screen size, the scanning angle of the electron beam is increased, it follows that the gun and the deflection coils will be moved in towards the screen, and the overall length of the tube will be reduced. The effectiveness of this solution to the problem is shown by the fact that a 21-inch tube with the same scanning angle as a 9-inch

tube would be half as long again as it actually is. The new Mullard 21-inch, 90° tube type MW53-80, which is shown in the photograph, is, in fact, about three inches shorter than a 70° tube of the same screen size.

CIRCUIT AND TUBE PROBLEMS

Wide angle scanning eases cabinet design, but it brings problems of its own. The most serious is the disproportionate increase in the deflection coil power requirements. If the scanning angle is changed from 70° to 90°, the power which must be supplied by the line timebase output transformer is increased by 50 per cent. A second complication is that the beam at maximum deflection is liable to be intercepted by the envelope of the tube, producing corner cutting



of the picture. Thirdly, in tubes with approximately flat faces, the deflected beam strikes the screen at increasingly acute angles, and the spot may be markedly defocused at the edges of the screen.

These difficulties have been countered by improv-

ing the efficiency of the scanning system and its associated circuits, so that the increase in power drain is not out of proportion to the gain in useful picture size. A practical line scanning circuit, in which the efficiency is improved by the use of the full h.t. line potential in conjunction with tuning of the leakage inductance of the output transformer, will be described in a further advertisement in this series.

Deflection defocusing and corner cutting are overcome by careful tube and deflection unit design. In particular, the scanning coils and the front of the yoke are shaped to fit the cone of the picture tube giving optimum sensitivity.

A NEW PICTURE TUBE

The Mullard MW53-80 is an indirectly heated direct-viewing tube with a 90° deflection angle and a rectangular screen with a 21-inch diagonal. The metal-backed grey glass screen, with white fluorescence, has a useful area of 378mm by 482mm. The tube incorporates an ion trap, and the electron gun is designed to give uniform focus over the whole screen. Magnetic focusing and double magnetic deflection are used. The capacitance formed by the external conductive coating and the final anode may be used to provide smoothing for the e.h.t. supply. The 6.3V, 300mA heater is suitable for parallel or series connection. The overall length of the tube is $507 \pm 10mm$.

Operating data for the MW53-80 will be included in the reprint of this advertisement.

Reprints of all the advertisements in the "Valves, Tubes, and Circuits" series, with additional notes, are available without charge from the address given below.

MULLARD LTD . TECHNICAL SERVICE DEPT., CENTURY HOUSE . SHAFTESBURY AVENUE . LONDON W.C.2

MVM 333



SEPTEMBER 1955

VOL. 61 No. 9

B.B.C. Report

HE past year has been one of great technical development in British broadcasting, and so it is not surprising that the engineering section of the B.B.C.'s Annual Report for 1954-55* provides some interesting sidelights on the Corporation's activities. Only in one place is gloom apparent; that is in dealing with the present position on the medium waveband. Here, it is evident that things are likely to become worse rather than better, in spite of many efforts to improve the service. "It would appear that the point is now being approached at which little or no improvement in medium-wave reception can be gained by means of additional stations, so long as they must share a wavelength with an existing station."

An enterprising piece of research into v.h.f. propagation at long range over water has been undertaken by installing at Scheveningen in Holland a Band II transmitter which works in conjunction with five receiving stations on the East coast. Apparently the main purpose of this experiment is to collect data on the possibilities of long-distance interference.

A commendably realistic approach is disclosed towards the allied problems of studio acoustics and monitoring control. The Report says: "Improvements in correlating acoustic quality, as assessed by experienced listeners, with the results of laboratory measurements helped towards the improvement of studio acoustics generally. A study was also made of the effect of the acoustics of listeners' living rooms upon the quality given by a particular studio. This study led to a comparison between the conditions under which programmes are heard by listeners and the conditions under which they are heard by the B.B.C. staff in the control cubicles attached to the studios; as a result, further attention will be given to the improvement of the listening conditions in the cubicles.'

That last sentence gives food for thought and may well provoke controversy. It might even be argued that the conditions in the control cubicles should be degraded rather than improved. In these matters there are two schools of thought. One con-

tends that the monitoring loudspeaker should match the average listener's mediocre receiving equipment, so that he may be given a signal that "sounds nice" to him. The other point of view, of course, is that the output should allow full justice to be done to it by the best receiver and loudspeaker used under the best conditions.

Velvet Glove or Mailed Fist?

OR well over a quarter-century there has been talk of compulsory interference suppression. As long ago as 1949 the Postmaster was given the necessary legal powers but, so far, has done little to put them into effect. Up to the present, no *user* of interfering electrical equipment has been bound to fit suppressors; compulsion has so far been applied only to *makers* of internal combustion engines.

A big change takes place on September 1st. On that day the P.M.G.'s regulation⁺, laid before Parliament in March, comes into force. The new order imposes an obligation on all users of small electric motors to keep radiated and conducted interference within specified limits on the bands of frequencies used for television Band I and for medium- and longwave sound broadcasting. A second regulation (No. 292) imposes similar obligations on manufacturers and sellers of refrigerators. It should be noted that manufacturers of motors are not yet affected; this matter is still under review.

What will be the effect of the regulations just coming into force? Much depends, we believe, on the way they are administered. When they were first issued, an official statement said the Post Office would not use its new powers except when it is necessary "to insist on an appliance being put right because it causes interference and the owner will not voluntarily have a suppressor fitted." A policy of too much velvet glove and not enough mailed fist would, we believe, fail to achieve a significant reduction in the present intolerably high level of interference.

^{*} Cmd. 9533; H.M.S.O., 4s 6d.

⁺ Statutory Instrument No. 291:1955. H.M.S.O., 6d.

Rocket Sounding in the Upper Air

Confirmation of Results Inferred from Radio Measurements

RECENT official announcements have made clear that rocket investigations of the upper atmosphere will be conducted by at least four countries during the International Geophysical Year 1957-58. Indeed it is evident that rocket work will provide the main new technique to be used during this year of intensive geophysical investigation, just as the radio sounding of the ionosphere was the novel technical feature introduced in the work of its predecessor, the International Polar Year of 1932-33.

American workers, with their ten years of experience with rockets, have already amply demonstrated their great value for upper air measurements *in situ* —measurements which have confirmed and extended results previously inferred from atmospheric soundings by sound and radio waves. For example, the study of the propagation of sound waves to great distances led to the conclusion that there must be a warm layer of air in the middle atmosphere; while all readers of *Wireless World* are aware that the ionosphere was discovered by experiments on radio wave reflection. Both the layer of warm air at medium levels, and the ionosphere at still higher levels have been detected in rocket soundings; and in this article I propose to deal with the underlying theory of the types of measurements in the two cases.

We naturally wonder how it is possible to measure any atmospheric characteristic during a rocket flight, since the projectile is only at rest at the top of its trajectory. The most obvious air characteristics of interest are the temperatures and pressures at various heights. But clearly the rocket compresses and heats the air through which it hurtles. However, careful experiments have shown that, just ahead of the tail fin of the rocket, there is a place where the pressure is the same as that of the undisturbed air. The recording barometer to measure air pressure can thus be placed there. The first, and basic, relation which has been the object of study by rocket sounding is, therefore, the air pressure as a function of height above sea level. Work of this kind has given a precision to this relationship which could not be expected from previous theoretical speculation about atmospheric characteristics. Fortunately, from the pressureheight curve, it is possible also to make a fairly accurate estimate of the temperature-height relationship in the atmosphere. By contrast, direct measurements of air temperature are difficult, if not impossible, because of the heating up of the rocket skin by air friction.

The deduction of air temperature must be made from the values of the pressures observed at two heights which are fairly close together. For example, if Δp is the pressure change over a small range of Δh , then it can be shown that

$$\frac{1}{p}\frac{\Delta p}{\Delta h} = -\frac{1}{H} \qquad \dots \qquad \dots \qquad \dots \qquad (1)$$

where p is the average pressure and H is the scale

By SIR EDWARD APPLETON, F.R.S.

height of the atmosphere at the average level in question. It is the quantity H which leads to a determination of atmospheric temperature, since, by definition,

where k is Boltzmann's constant, T the absolute temperature, \overline{m} the mean molecular mass of the atmospheric constituents and g the acceleration due to gravity at the height in question. It will therefore be seen that to determine the temperature by this method, we have to make assumptions concerning the nature of the atmospheric gas constituents and their relative proportions.

As mentioned above, rocket soundings, made by American scientists since 1946, have confirmed the existence of the warm belt in the atmosphere, immediately above the stratosphere, the enhanced temperature of which is due to the absorption of solar ultra-violet light by atmospheric ozone. The atmospheric temperature has been shown to start to rise at a level of 30 km above the ground, reaching a maximum at a level of 50 km, thereafter falling to a minimum at 80 to 85 km, above which it rises again.

I now turn to the subject of the rocket exploration of the ionosphere, which is undoubtedly the most spectacular aspect of this fascinating field of enquiry. The ionosphere was discovered in 1924 by the method of radio sounding. One advantage of such a technique is, of course, that the phenomena investigated by radio means are not appreciably altered by the sounding mechanism. There are, it is true, two effects of such a nature, but they are trifling in practice. The beam of exploring radio waves exerts a small pressure-the pressure of radiation-on the ionosphere and pushes it upwards; also, when the radio waves travel into the ionosphere itself, they tend to warm the ionosphere (as in the Luxembourg effect). The magnitude of radio power used normally in ionospheric radio sounding is, however, so small that these two effects are inappreciable. We can therefore claim to measure things in the ionosphere by radio without changing sensibly the things we measure!

I now turn to consider the nature of the ionospheric quantities which can be measured in rocket sounding. The American method of measuring the electron density at a given height, which is, of course, the basic quantity of ionospheric interest, depends on a very elegant application of the Doppler effect. Let us assume that a radio set in the rocket is emitting a constant frequency f as the rocket climbs upwards. Then it is easy to show that the radio frequency received at ground level will be less than f by the quantity $\varDelta f_2$ where

$$df = \frac{fv}{V} \qquad \dots \qquad \dots \qquad \dots \qquad \dots \qquad (3)$$

where v is the mechanical upward velocity of the rocket and V is the phase velocity of the radio waves in the

vicinity of the rocket-emitter. Now, in un-ionized air, the phase velocity of the radio waves is c_0 , the normal velocity of light in the same medium. But, when the ionization is substantial, V differs appreciably from c_0 . It is, of course, the enhancement of V due to ionization which is the origin of the reflecting power of the ionosphere for radio waves.

If a very high radio frequency is employed the relation between V and the electron density N is given by

$$\frac{\boldsymbol{c}^2_0}{\mathbf{V}^2} = \begin{pmatrix} 1 & - & \frac{\mathbf{N}\boldsymbol{e}^2}{\pi \boldsymbol{m}\boldsymbol{f}^2} \end{pmatrix} \qquad \dots \qquad , \qquad \dots \qquad (4)$$

(here e and m are, respectively, the charge and mass of the electron) so that, when V is found, using (3), N may be deduced, using (4). I am here neglecting, for simplicity, the effect of the earth's magnetic field; but equation (4) can be modified to allow for such an influence if desired.

Various elegant methods of measuring the Doppler effect from a rocket radio source travelling through the ionosphere have been developed by American scientists, by means of which the relation between electron density N, and height h, has been estimated. The N values so obtained are of the same order of magnitude as previously measured by radio sounding; but it is already clear that the new technique can supplement, in various important ways, the older radio technique. For example, in the case of the rocket experiments, it is possible to measure directly the value of N in the upper part of an ionospheric layer, whereas this quantity can only be inferred in the case of radio sounding.

A word of caution should, however, be added concerning the effect of the rocket itself on measurements of ionization density in the ionosphere. These are based on the assumption that neither the rocket nor the exuded gases affect the ionosphere over a range of one radio wavelength in the ionospheric medium. American rocket scientists feel that this condition is likely to be fulfilled in the lower part of the ionosphere—for example, below 140 km—but, at high levels, it is considered likely that gaseous products may spread out to a considerable distance from the rocket itself and so vitiate the accuracy of N determinations.

It is now known that rocket explorations of the upper air will be conducted by the United States, France, Russia, Great Britain and possibly Australia, during the International Geophysical Year. So far such exploration has been pursued mainly at one site, White Sands in New Mexico, and it is therefore most gratifying to learn of its extension to other latitudes and longitudes. Meanwhile the hourly sounding of the ionosphere by the relatively cheaper method of radio goes on constantly at many stations all over the globe, and will indeed be greatly extended in world coverage during the year 1957-58.

DIFFERENTIATING SPEECH AND MUSIC

American Design for a "Commercial Killer"

ALTHOUGH it is to be hoped that commercial announcements in I.T.A. programmes will not initiate the violent urge to get at the "off" switch that such interpolations are said to provoke in America, it is nevertheless interesting to speculate on how the differentiation between wanted and unwanted programmes might be made automatically—and, of couse, electronically.

One method, described on page 50 et seq. of the August 1955 issue of Radio-Electronics, has already reached the stage of commercial production by the Vocatrol Corporation of Cambridge, Mass., and is based on the difference in the rates of decay of the sounds in speech and music. The vowel sounds of speech are said to cut off at a rate of 400 db/sec, whereas decay rates in music are much lower.

In the "Vocatrol" a capacitance-resistance filter of suitable time constant converts the changes of level into pulses, and a diode is used to suppress those arising from rapid rises of level, which can occur in both speech and music. The wanted pulses pass through a potentiometer (sensitivity control) to an amplifier and thence to a parallel CR storage circuit of long time constant. A mono-stable multivibrator controlled by the voltage built up in this circuit is used to switch a large negative potential to the control grid of one of the audio stages in the receiver. A bandpass input filter and a logarithmic amplifier precede the differentiating circuit to remove hum and sibilants and to ensure that changes in general level of the programme do not affect the control.

Borderline transmissions, described in the report as "singing commercials," "patter songs" with light orchestral accompaniment, and announcers who slur

WIRELESS WORLD, SEPTEMBER 1955

their speech, may call for adjustment of the sensitivity control according to the listener's preference.

No mention is made of studio acoustics and the fact that talks and music studios have widely different reverberation times. It seems likely that most spoken "commercials" are recordings made in a damped studio or commentary cubicle, and that this would account for the difference in decay times. Would the method of control described be proof against a "live commercial" declaimed in an orchestral studio at the end of a concert?

BROADCASTING STATIONS OF THE WORLD

MANY hundreds of additions and amendments have been included in the operating details of the 2700 broadcasting stations of the world given in the latest edition of our book "Guide to Broadcasting Stations." To ensure as high a degree of accuracy as possible the tabulated information, secured from many sources, was checked against frequency measurements made at the B.B.C. receiving station at Tatsfield.

Short-wave broadcasting stations throughout the world are listed both geographically and in order of frequency (with power and call sign). The long- and medium-wave lists include only stations operating in Europe.

Details of European v.h.f. broadcasting stations and television transmitters are again included. The growth in both these spheres is shown by the fact that there are now over 300 and 130 stations respectively, compared with 160 and 40 when the last edition was prepared two years ago. Completely revised and in a new format, the 8th edition is obtainable from booksellers, price 2s 6d, or by post from this office, price 2s 8d.

WORLD OF WIRELESS

Marine V.H.F. Modulation * Import-Export Ratio * The T.A.C.

F.M. at Sea

TUCKED AWAY in a written reply in *Hansard* of July 28th is the announcement by the Postmaster-General that "it is the Government's intention that the United Kingdom should adopt frequency modulaion for these [v.h.f. international maritime radio] services."

Dr. Hill stated that other maritime countries in Europe and in the Commonwealth had agreed that in the interest of world-wide standardization f.m. should be used as is already done in North and South America. He added that the majority of the interested parties in this country, including all the shipping interests, are prepared to accept the change which will be made gradually.

Balance of Trade

IT WILL be seen from the following table of radio equipment exported and imported during the first six months of this year and last year that the balance of trade is becoming less favourable. Whereas exports increased by about £0.5M, imports increased by well over £2M, bringing the total imports to nearly 40%of the value of our present exports. Although these figures, extracted from the Board of Trade accounts, do not agree entirely with those issued by the Radio Industry Council, they do give a general picture of the Industry's overseas trade.

	Exports (1954	(JanJune) 1955	Imports (1954	JanJune) 1955
Valves and c.r. tubes Transmitters and	1,040,860	1,247,740	1,776,353	1,664,494
nav. aids	6,373,705	6.322.315	919,792	801,483
Broadcast receivers:				001,105
(sound)	1,376,410	1,393,147	1	1
(radiograms)	216.648	283,401	1	
(television)	101,019	53,773		
Sound reproducing) I,161,643	3,553,258
gear	489,351	610,263		
Components	3,398,610	3,490,348		
Batteries	879,867	1,010,371)	
	13,876,470	14,411,358	3,857,788	6,019,235

Television Advisory Committee

THERE have been a number of changes recently in the membership of the technical sub-committee of the Television Advisory Committee. The chair is occupied by the Post Office engineer-in-chief, now Brigadier L. H. Harris. The Post Office representative is Captain C. F. Booth (assistant engineer-inchief), in place of H. Faulkner, and A. B. Howe, assistant head of the B.B.C. research department, now represents the Corporation in place of R. T. B. Wynn. Dr. Willis Jackson has resigned.

Three additional members have been appointed, they are L. H. Bedford (Marconi's), T. M. C. Lance (Cinema-Television) and E. P. Wethey (Kolster-Brandes).

The inclusion of Mr. Lance may be a pointer to the

subject at present being studied; the terms of reference of the T.A.C. included the phrase "television for public showing in cinemas and elsewhere."

Germanium from Coal

AT THE present time one of the main sources of germanium is the flue dust from coal-fired furnaces. Only a small proportion of the available germanium is deposited and the remainder is lost to the atmosphere as fine dust.

A programme has been initiated by the Fuel Research Station of the Department of Scientific and Industrial Research to survey all possible sources and to investigate the distribution of germanium in the coke, tar and liquor by-products of coal carbonization processes. This, according to the "Report of the Fuel Research Board" (published by H.M. Stationery Office, price three shillings), will lead to the discovery of ways of modifying these processes to increase the proportion of germanium recovered.

PERSONALITIES

Sir George Nelson, Bart., is to be president of the I.E.E. for the 1955-56 session. Sir George is chairman and managing director of the English Electric group of companies, which includes Marconi's W.T., Marconi Marine, Marconi Instruments, English Electric Valve and Scanners. He was recently appointed a governor of the Imperial College of Science and Technology.

H. Stanesby, the new chairman of the Radio and Telecommunication Section of the I.E.E., has been closely associated with radio work in the Post Office since he entered the Dollis Hill laboratory as a "youth in training" in 1924. For two years he was responsible for the direction of the radio laboratory at Dollis Hill. Now staff engineer in the Radio Planning and Provision Branch, he has specialized in the development of crystal filters and cable and radio links for television. He has frequently represented this country at international conferences and is chairman of the C.C.I.R. Study Group IX concerned with general technical questions.





SIR GEORGE NELSON

H. STANESBY

Sir Gordon Radley, a deputy director general of the Post Office since last October and before that engineerin-chief for three years, has been appointed director general and so becomes the first engineer to fill the post. Sir Gordon, who is 57, joined the Post Office as a temporary inspector in the research branch in 1920. He received his Ph.D. from London University in 1934 for a thesis on radio interference from power lines and a knightbood in 1954.

The position of deputy director general, vacated by Sir Gordon Radley, is to be filled by **R. J. P. Harvey**, who has been director of radio and accommodation for the past 18 months. Mr. Harvey, who is 50, is chairman of the Mobile Radio Committee set up by the P.M.G. to investigate the problems of clearing mobile radio users from Band III.

Captain K. H. T. Peard, who was captain of H.M.S. Collingwood, the naval electrical school, from 1953 until a few months ago, has been promoted Rear-Admiral and appointed director of the Naval Electrical Department at the Admiralty. He is 53. He succeeds Rear-Admiral Sir Philip Clarke who had held the position from 1951. Sir Philip has been president of the British Institution of Radio Engineers since last October.

Captain G. C. Turner has been appointed assistant Captain Superintendent, Admiralty Signal and Radar Establishment. He was fleet radar officer, British Pacific Fleet, at one time during the war and has since served in the radio equipment and electrical departments of the Admiralty and as executive officer at the electrical school (H.M.S. Collingwood).

Commander J. Forrest, who has recently been appointed to the radio equipment department of the Admiralty, has specialized in air radio matters during his naval career and it is in this field that he will be mainly concerned in his new post.

P. L. Taylor, M.A., A.M.I.E.E., who has been head of the electrical section of the College of Aeronautics, Cranfield, Bucks., since its foundation in 1946, has left the College to join the research department of Metropolitan-Vickers, at Trafford Park, Manchester. His article on servo-mechanisms appeared in our January 1952 issue.

M. R. Gavin, M.A., D.Sc., F.Inst.P., M.I.E.E., viceprincipal and head of the department of physics and mathematics in the College of Technology, Birmingham, for the past five years, has been appointed professor of applied electricity at the University College of North Wales. Before going to Birmingham, Dr. Gavin, who received his doctorate from Glasgow University for work on valves for decimetre waves, was for eleven years at the G.E.C. research laboratories, Wembley. Dr. Gavin, who has contributed several articles to our sister journal, Wireless Engineer, was appointed an M.B.E. in 1946.

E. Lawrenson, M.A., has been appointed chief engineer of the Wireless Telephone Company, Limited, of Sheffield, a member of the Plessey group. He joined

the company last year, having previously been senior engineer in the a d v an c e d development laboratory of Standard Telephones & Cables.

A. V. Krause, Grad.I.E.E. recently appointed by 20th Electronics, Century Limited, head of cathoderay tube development, was formerly senior engineer in the vacuum tube development section of Cinema-Television, Limited. He had previously been on the staffs of Standard Tele-Cables and phones & Mullards.



A. V. KRAUSE

OUR AUTHORS

Professor G. H. Burchill, contributor of the article on the design of Tchebycheff filters, was a designer of synchronous machinery with the Canadian General Electric Company for five years before joining the staff of the Nova Scotia Technical College. He has been teaching for twenty-six years and since 1953 has been professor of electrical engineering at the college.

H. G. Manfield, who describes methods of making printed circuits on page 436, has been at T.R.E. (now R.R.E.), Malvern, since 1946 where for the major part of his service he has been working on printed and potted circuits. During the war he was for some time resident maintenance engineer at several radar stations.

T. K. Cowell, development engineer in the recently formed electronic development division of R. B. Pullin and Company, instrument makers of Brentford, Middlesex, describes in this issue a multi-purpose chassis for experimental work. After six years at the G.P.O. Radio Branch at Dollis Hill, which he entered as a trainee in 1948, he was with Furzehill Laboratories for a few months before joining Pullin in January this year.

S. Kannan, who discusses aerial circuit magnification on page 461, graduated from the University of Madras (India) in 1943 and joined National Ekco Radio and Engineering Company, of Bombay, as development engineer in 1948. Five years later he joined E. K. Cole, Ltd. (Southend), where he is now concerned with the design and development of broadcast receivers.

OBITUARY

Richards W. Cotton, who died recently in Portland, Maine, U.S.A., was well known in the British radio industry, having been controller of signals (communications) at the Ministry of Aircraft Production for some time during his residence in this country from 1934 to 1946. He was at one time chairman of British Rola and was a director of Philco (Overseas), Ltd. In 1952 he was appointed director of the electronics division of the American Defence Production Administration.

IN BRIEF

Television licences in the United Kingdom increased by 52,505 during June (the latest figures available). The total number of **Broadcast Receiving Licences** current in Great Britain and Northern Ireland at the end of June was 14,035,567, including 4,676,422 for television and 275,910 for car radio.

Extended Band III Tests.—Since August 2nd the transmission times of the Belling-Lee Band III experimental transmitter (G9AED) at Croydon have been extended by 17 hours a week. The times are now Monday to Friday, 9.30 to 12.30, 2.0 to 5.30 and 7.30 to 8.30; Saturday 10.0 to 1.0. Transmissions from G9AED will cease at one o'clock on September 3rd when test transmissions from the temporary I.T.A. transmitter at Croydon (opening on September 22nd) are due to start.

The Monopolies Commission has now appointed nine investigators to consider and report on the supply of valves and cathode-ray tubes, which was referred to the Commission last December. Written and oral evidence is now being taken and any offers to give assistance should be addressed to the Monopolies and Restrictive Practices Commission at 8, Cornwall Terrace, Regents Park, London, N.W.1.

"Inexpensive Wave Analyser." In Fig. 2 of this article (p. 361, August issue) the value of R7 should be $75k\Omega$, not $33k\Omega$.

I.E.E. Council.—Among those elected to fill the vacancies on the council of the I.E.E. at the end of September are: Sir George Nelson, president (see "Personalities"), T. E. Goldup, director of Mullards, a vice-president for the second time, Sir Hamish MacLaren, Director of Electrical Engineering, Admiralty, a vice-

president, and Professors H. E. M. Barlow (University College, London) and J. Greig (King's College, London) ordinary members.

The new committee of the I.E.E. Radio and Telecommunication Section (note the new title), which takes office at the end of September, will be under the chairmanship of H. Stanesby (see "Personalities") with Dr. H. S. McPetrie, who is head of the Radio Department at R.A.E., Farnborough, as vice-chairman. The five vacancies among the ordinary members of the committee will be filled by F. S. Barton (principal director, electronics research and development, M.o.S.), Dr. A. J. Biggs (G.E.C. research laboratories), W. Ross (R.A.E., Farnborough), T. B. D Terroni (manager and chief engineer, transmission division, A. T. & E.) and F. Williams (senior superintendent engineer, B.B.C.).

An Exhibition of Electrical Standards has been opened at the Science Museum, South Kensington, and will remain open until October 31st. One of the objects is to show the origin and derivation of the various electrical units. The complete set of the original B.A. Units of Resistance, which were made in 1864 for the British Association and constitutes the oldest set of accurate electrical standards now in existence, are to be seen. The Museum is open on week-days from 10.0 to 6.0 and on Sundays from 2.30 to 6.0.

A new observatory, to be known as the Mullard Radio-Astronomy Observatory, is to be set up by the University of Cambridge as a result of an offer from the Mullard Company to provide $\pounds100,000$ over a period of ten years for radio-astronomy research.

Brit. I.R.E.—The first meeting of the session will be held at 6.30 on September 28th, at the London School of Hygiene and Tropical Medicine, Keppel Street, London, W.C.1, when G. I. Hitchcox will deliver a paper on "Extending the limits of resistance measurement using electronic techniques." F.M. Tuner.—Constructional details of a tuner for the v.h.f. service of the B.B.C., which will be available to 83% of the population by the end of 1956, are given in a new *Wireless World* booklet. In it are reprinted the articles by Amos and Johnstone in the April and May issues. It is obtainable from this office price 2s. (plus 2d. postage).

We regret that there is an error in the terms quoted in the bottom left hand panel of the advertisement offering complete equipment by **Stern Radio**, **Limited**, on page 144 of this issue. That page had gone to press before the error was discovered; the correct figures are:—

(a) (b) (c) (d)	Cash Price £22 19 0 £23 19 0 £28 16 6 £35 7 6	Deposit £7 3 0 £8 0 0 £9 2 6 £11 6 0	Monthly (12) £1 8 1 £1 9 3 £1 15 2 £2 3 3
(a)	£24 9 0	£8 3 0	£1 9 11
(b)	£25 9 0	£8 10 0	£1 11 1
(c)	£30 17 0	£10 6 0	£1 17 8
(d)	£36 18 0	£12 6 0	£2 5 1

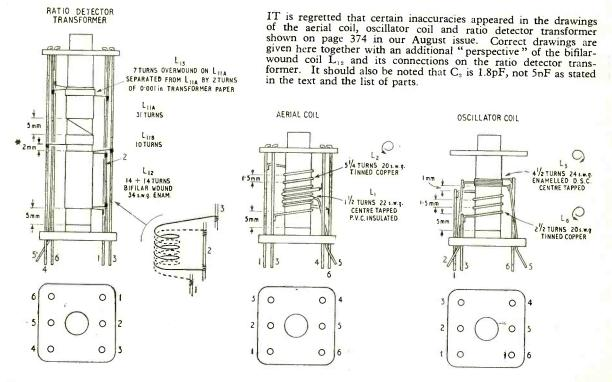
Since publishing the note in our last issue on the **Sound Reproduction Demonstration** to be given in New York, G. A. Briggs has advised us that Columbia Records Inc., and not Capitol Records Inc., will now be making the comparative recordings.

BUSINESS NOTES

An order for the supply of twenty-three 30-kW shortwave transmitters has been placed with **Standard Telephones and Cables** by the Post Office. They are for installation at three stations and will be used for overseas point-to-point telephony and telegraphy services.

Ace Radio, Limited, receiver manufacturers of Tower Road, London, N.W.10, have opened the first of a series of new factories being built at Basildon New Town, Essex. (Continued on next page)

F.M. TUNER UNIT: CORRECTIONS



An acoustical advisory service has been established by **Tannoy**, of West Norwood, London, S.E.27, to deal with problems of excessive noise in factories. Acoustical treatment of existing buildings and collaboration with architects in planning new premises are the main functions of this department.

The design and manufacture of filters with Ferroxcube pot cores to customers' specifications is now undertaken by Mullard's Components Division.

Magnetic and Electrical Alloys, Ltd., of Burnbank, Hamilton, Scotland, producers of laminations, cores and stampings, have been acquired by the Telegraph Construction and Maintenance Co. J. Ancel Holden is continuing as chairman and W. Randall, a director of Telcon, has been appointed as vice-chairman and managing director. Telcon have recently formed a metals group which embraces Telcon-Magnetic Cores, Ltd., at Chapelhall, Lanarkshire, Temco, Ltd., at Lydbrook, Gloucestershire, Sankey-Telcon, Ltd., at Crawley, and Magnetic and Electrical Alloys.

Bakelite, Ltd., is to market polyethylene under an agreement with Union Carbide, Ltd., who are setting up a plant at Grangemouth, Scotland. Until the new factory comes into operation in 1957, polyethylene imported from the Union Carbide and Carbon Corporation, of America, will be available from Bakelite.

The merchandizing division of the Solartron Electronic Group, Ltd., of Thames Ditton, Surrey (new telephone number Emberbrook 5522), has been appointed agent for the United Kingdom, Eire and certain parts of the British Commonwealth for the Consolidated Engineering Corporation, of Pasadena, California, and its associated companies. The Corperation manufactures a wide range of electronic and other industrial equipment.

To enable the audience to see both the live and televised performance of "The Barber of Seville" from Glyndebourne recently, 17 H.M.V. and Marconiphone receivers were installed in various parts of the theatre. The signal was taken from the B.B.C. at video frequency, passed through an amplifier and then distributed to the receivers on the vision frequency of Channel 4.

Kelvin and Hughes, Ltd., announce that they have entered the component market. Among the components listed are a magnetic record/reproduce head and sinecosine potentiometers.

The sound reproduction equipment in the new liner *Empress of Britain* is being supplied by **Pye Marine**. In addition to the 150 loudspeakers used for the entertainment of passengers and crew, there are 35 loudspeakers associated with an emergency system with "talk-back" facilities at each speaker position.

For the demonstration of Pye underwater television at the recent international trade fair in Toronto, a microwave link was used to convey the underwater scenes from the ship stationed some two miles outside Toronto harbour to the receivers in the fair.

Reproducers and Amplifiers, Ltd., the well-known loudspeaker manufacturers of Wolverhampton, celebrated their silver jubilee in July. To mark the occasion a presentation was made to the founder and managing director, H. C. Willson.

Telerection, Ltd., aerial manufacturers, of Cheltenham, Glos., announce the formation of Telerection Developments, Ltd., "to co-ordinate and develop the large expansion plan on hand by the group of nine companies" which includes installation companies in six provincial centres.

Raymond E. Cooke, B.Sc. (Eng.), Grad. I.E.E., joined Wharfedale Wireless Works, Ltd., of Idle, Bradford, at the beginning of August as technical manager and head of the research department.

Edwards High Vacuum, Ltd., announce the formation of an Italian subsidiary, Edwards Alto Vuoto S.p.A., with offices in Milan. Telcon Africa (Pty.), Ltd., a subsidiary of the Telegraph Construction and Maintenance Company, Greenwich, has opened a new factory at Wadeville, Germiston, Transvaal.

Hivac Limited, manufacturers of sub-miniature valves, have transferred their registered office from Harrow to their new factory in Stonefield Way, Victoria Road, South Ruislip, Middlesex (Tel.: Ruislip 3366).

Permanoid, Ltd., formerly Associated Technical Manufacturers, Ltd., cable manufacturers, of New Islington, Manchester, have opened a Midlands branch at 558, Wolverhampton Road East, Fighting Cocks, Wolverhampton, Staffs. (Tel.: Wolverhampton 38367).

The telephone number of the British Electric Resistance Co., Ltd., and the British Power Transformer Co., Ltd., of Queensway, Enfield, Middlesex, is now Howard 2411.

The new telephone number of Erie's Great Yarmouth factories is Great Yarmouth 4911.

OVERSEAS TRADE

A further substantial order for equipment for transmitting and receiving stations of the Canadian Overseas Telecommunications Corporation has been received by **Marconi's W.T. Company** through its Canadian associate. The contract provides for the supply of six Marconi-Siemens R/T terminal equipments and ancillary gear.

Decca airfield control radar (Type 424) is being installed at Dum Dum civil airport, Calcutta, where there is already a Type 41 long-range storm warning radar.

A new overseas radio-telephone and telegraph centre for Burma is to be equipped by Standard Telephones and Cables, Limited, with single-sideband transmitters (4 to 40 kW), receivers, terminal equipment and beam aerials.

Another contract has been placed with Marconi's by the Gold Coast Posts and Telecommunications Department for the supply of radio-telephone equipment for the country's internal communication system. It provides for the installation of a twin-path, 24-channel (per path) radio communications service from Kumasi to Takoradi, via Mpraeso, Koforidua, Mampong (Akwapim), Accra, Winneba and Cape Coast. The new circuit will eventually link with one already being installed by Marconi's between Kumasi and Tamale in the north.

The New Zealand Post and Telegraph Department is calling for tenders for the supply of some **3,500 valves** and cathode-ray tubes of various types. Particulars are obtainable from the Export Services Branch, B.o.T., Lacon House, Theobalds Road, London, W.C.1 (Ref. ESB 15177/55). Closing date for tenders is September 15th.

Television in Uruguay.—The commercial department of the British Embassy in Montevideo draws the attention of U.K. manufacturers to the potential market for British receivers which will exist when the first television station in Uruguay opens shortly. It is understood that the Servicio Oficial de Difusion Radio-electrica is contemplating calling for tenders for the supply of 10,000 receivers to introduce the television service to the public. Interested manufacturers not already represented in Uruguay are invited to write to the Embassy in Montevideo.

South African Representatives.—Joseph Teer and Son (Pty.), Ltd., 5 Ulster House, Kruis Street, Johannesburg (P.O. Box 1630), wish to represent United Kingdom manufacturers of trimmer capacitors.

Saudi Arabian Market.—The firm of Suleiman Bakshwin, of Medina, have informed the British Embassy at Jidda that they are interested in receiving offers from United Kingdom suppliers of battery receivers and batteries.

WIRELESS WORLD, SEPTEMBER 1955

411

National Radio Show

Stand-to-Stand Preview of Technical Exhibits

UN Wednesday, August 24th, Dr. Charles Hill, the Postmaster-General, will open the 22nd National Radio Exhibition at Earls Court; overseas visitors and invited guests are having a preview the day before.

In the following pages we give a brief stand-tostand survey of the technical exhibits prepared from information given to us by the 121 exhibitors. Although there are bound to be some last-minute releases by manufacturers, we feel that this preview will provide visitors with a useful guide to the show and readers unable to visit Earls Court will, we hope, find the survey valuable. Visitors will have a foretaste of commercial tele-

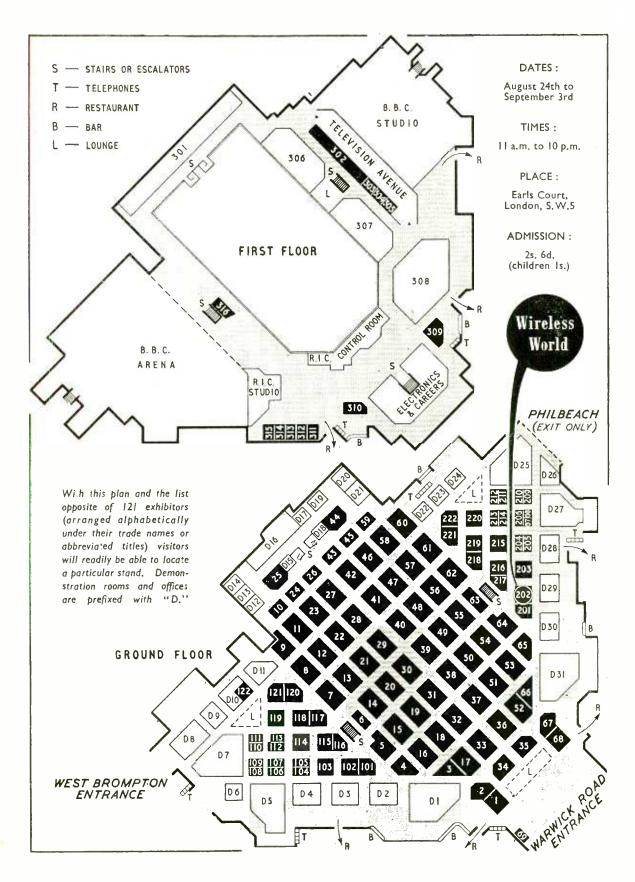
Visitors will have a foretaste of commercial television for the Radio Industry Council has offered time for short films backed by advertisements to be distributed on the network for the demonstration of Band III receivers. In Television Avenue on the first floor 28 manufacturers will be demonstrating 82 receivers, but they will operate on Band I only; Band III demonstrations are confined to the exhibitors' stands and demonstration rooms.

Instead of the collective displays of electronic equipment being set up in various odd corners of the show, as happened last year, they are this year being combined with the training display to form a large "electronics and careers" section on the first floor. It will comprise "Electronics of To-day," including examples of electronics in air and sea transport, medicine, communications, industry, etc., "Electronics of the Future" and a section devoted to careers in which visitors will have the opportunity of seeing the new I.E.E. training film "The Inquiring Mind."

ALPHABETICAL LIST OF EXHIBITORS

Stand	Stand	Stand
Acos 201	English Electric 31 (D23)	Plessey 122 (D10)
Aerialite 33	Evening News 67	Portogram 65
Airmec 108	Ever Ready 54	Practical Wireless 107
Alba 21		Pye 30 (D5)
Antiference 64	Ferguson 14, 103 (D4)	
Argosy 35	Ferranti 13, 120 (D11)	R.A.F. 306
Army 308		RCA Photophone IIO (D6)
Arrell	G.E.C 37 (D31)	R.G.D II (Ď13)
Assimil 312	Garrard 47	R.S.G.B` 31Ó
Avo 116	Gibbs 209	R.T.R.A 302
	Goodmans 20	Reflectograph 208
B.B.C 301		Regentone 38
B.C.C 217	H.M.V 48, 49 (D25)	Roberts 117
Baird 52	Hart 210	Rola Celestion I7
Barclays Bank 3	Hobday 220	
Belling-Lee 46	Hunt 8	S.T.C 119
Bernards 314		Sapphire Bearings 304
Bowmaker 106	Invicta 53	Simon 10
Brimar I		Slingsby 112
British Radio & Television 109	J.B. Cabinets 219	C.1.1.1
British Railways 2	J-Beam Aerials 104	C
Brown Bros 9		C
Bulgin 59	K.B 16	6
Bush 22, 57 (D24)*	Keith Prowse 69	Coolle
	Kannata	Stella 51
Champion 62	Kerry s 203	T.C.C. 45 (D20)
Channel 212	Labgear 204	
Collaro 39 (D29)	I to such a second se	Tape Recorders 66
Cossor 23 (D8)		Taylor 6
Cossor instruments 114	Lloyds Bank 115	Telequipment 105
	MaMiahaal (0	Telerection 7
Decca 32 (D2)	McMichael 40	Television Society 315
Defiant 60 (D9)	Marconiphone 50 (D27)	Thompson, Diamond & Butcher 4
De La Rue 214	Masteradio 36	Trix 26
Domain 305	Midland Bank 44	
Dubiller 221	Mullard 18 (D1, D30)	Ultra 41
Dunnan	Multicore 63 (D18)	United Appeal for the Blind 316
Dynatron 24	Murphy 29 (D3)	
E.A.P 303		Valradio 118
E.A.R 216	National Provincial Bank 68	Vidor 28 (D19)
E.M.I 215 (D26, D28)	Navy 307	, , , , , , , , , , , , , , , , , , ,
E M L Locateuro Stri		Wearite 218
E	Pam 61 (D22)	Westinghouse 101
	Pamphonic 34	Westminster Bank 222
	Permanoid 111	Whiteley Electrical 25 (D12, D15)
Ekco 12, 121 (D7)	Peto Scott 55	Wireless & Electrical Trader 205
Electrical & Radio Trading 102	Philco 15	Wireless World and Wireless
* Demonstration rooms and offices	Philips 27, 42, 43 (D16, D17)	Engineer 202
are prefixed with "D."	Pilot	
		Wolsey 5

412



413

National Radio Show

Guide to the Stands

ACOS (201)

Piezoelectric (crystal) pickups and microphones for every purpose are made by this firm, and attention is directed to the recently developed GP59 series of pickups for highquality radio-gramophones and record players.

The GP59-1 is a turnover cartridge of wide frequency range and medium output, and the GP59-3 has a high output for use with amplifiers having a low overall gain. Both types are fitted with an easily replaceable cantilever stylus.

Microphones range from inexpensive hand and desk types to models suitable for studio work.

Cosmocord Ltd., 700 Great Cambridge Road, Enfield, Middlesex.

AERIALITE (33)

Folded dipoles are used in all the Band III aerials shown by this firm; they include indoor and outdoor types with from three elements upwards. Metal strip is used in many of the indoor models. There is a selection of adaptors for converting Band I aerials into dual-band systems and provision is made for orientating the Band III parasitic element, or elements, to meet the requirements where the B.B.C. and I.T.A. stations are differently sited. There is also a grood abaies of

There is also a good choice of f.m. aerials, aerial fittings and a range of Band III convertors.

Aerialite Ltd., Castle Works, Stalybridge, Cheshire.

AIRMEC (108)

The Televet Type 877 is a comprehensive television test set in portable form, but mains operated. It enables alignment adjustment of receivers to be carried out in the absence of a "live" broadcast on Bands I and III; a built-in wobbulator and oscilloscope $(2\frac{3}{4})$ -in tube) facilitate visual adjustment.

The coverage is 8 to 70 Mc/s and 168 to 230 Mc/s in two ranges with a crystal-check oscillator for ensuring accuracy. The wobbulator gives a variable sweep at 50 c/s and up to 12 Mc/s bandwidth.

Airmec Ltd., High Wycombe, Bucks.

ALBA (21)

In addition to a range of 14in, 17in and 21in table model and console television receivers with multi-band turret tuners, a Band III tuning adaptor is available for users of the older Alba models.

Two new sound broadcast receivers have been developed, both with provision for v.h.f. reception. The table Model 3211AC covers short, medium and long waves in addition to the v.h.f. range, for which a built-in aerial is provided. A high-quality output stage feeds an $8in \times 5in$ elliptical loudspeaker. Model 6221 is a radio-gramophone version with a 10-in loudspeaker and 3-speed record changer.

A. J. Balcombe Ltd., 52-58 Tabernacle Street, London, E.C.2.

ANTIFERENCE (64)

The "Snapacitor" principle of fixing the various elements or rods of a television aerial is one of the principal features of all this firm's Bands I, II and III aerials. It eliminates actual metallic connection between the elements and the feeder, or elements and structure, and is said to eliminate most of the troubles that arise from corrosion. Greatest prominence is given to Band III aerials, both as separate items and as adaptors for existing Band I systems. The range includes indoor and outdoor types. The "Exstat" anti-interference aerial now employs high-efficiency ferrite-cored transformers.

Antiference Ltd., Bicester Road, Aylesbury, Bucks.

ARGOSY (35)

The present range of sound and vision broadcast receivers includes two recently introduced radio-gramophones with 6-watt push-pull output stages which cover four wavebands, including v.h.f. Built-in compressed dipoles are provided, but provision for external aerials for both a.m. and f.m. reception is made. There is also a table-model broadcast set covering the same ranges, with a ferrite rod aerial for long- and medium-wave reception. A new 17in table-model television receiver is being introduced.

Argosy Radiovision Ltd., Hertford Road, Barking, Essex.

ARMY (308)

Both the Royal Corps of Signals, which operates the Army communication network, and the Royal Electrical and Mechanical Engineers, responsible for the maintenance of the equipment, are participating in the Army's exhibit. Examples of the latest telecommunications equipment, test gear and electronic devices used by the Army are to be seen.

The War Office, Whitehall, London, S.W.I.

ARRELL (111)

This firm specialize in the production of television aerials and associated fittings. They have no fewer than 15 different models of Band I aerials for indoor and outdoor use and a dozen Band III models. A feature of the designs is the use of low-loss polythene insulators on all aerials.

Arrell Electrical Accessories Ltd., New Islington, Manchester, 4.

ASSIMIL (312)

This company—a division of E.M.I. Institutes—has introduced a system of language instruction by gramophone records, based on a method which was originated on the Continent many years ago. For English-speaking people, courses are offered in French, German, Italian and Russian.

Assimil (England) Ltd, 10 Pembridge Square, London, W.2.

AVO (116)

Two new signal generators covering Bands I, II and III make their debut this year. One, the "Mark III," is a moderately priced instrument covering 150 kc/s to 220 Mc/s in six bands; while the "Wide-Band AM/FM" model provides amplitude modulated signals over the band 5 to 225 Mc/s, and a frequency modulated output over 60 to 120 Mc/s. The modulating frequency is 400 c/s and the deviation ± 150 kc/s. Other features include high accuracy of adjustment of the oscillator and provision for either sine-

wave or square-wave modulation. Another interesting Avo product is the Type 160 valve tester. A full range of Avometers is shown also.

Automatic Coil Winder and Electrical Equipment Co. Ltd., Winder House, Douglas Street, London, S.W.I.

B.B.C. (301)

The advantages of v.h.f. broadcasting is the theme of the B.B.C. stand which incorporates a demonstration theatre, scating about a hundred people. In the theatre comparative tape recordings of reception on a v.h.f. receiver and a medium-wave set, made under varying conditions of interference, will be played over. At each demonstration an engineer At each demonstration an engineer. B.B.C., Broadcasting House, London, W.1.

B.C.C. (217)

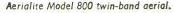
This firm manufacture v.h.f. radiotelephone equipment for mobile, portable and fixed-station uses. Mobile equipments are generally of 5 watts r.f. output; fixed station sets are of 5 watts and 25 watts output while portable, or pack sets, give about 120 mW output. The latest addition is a motor-cycle installation with selective calling facilities.

British Communications Corporation Ltd., Second Way, Exhibition Grounds, Wembley, Middlesex.



Buigin micro-switch, comparable in size to a sixpence.





BAIRD (52)

Television receivers with 14in and 17in tubes are shown in both table models and consoles. An unusual feature is the use of electromagnetic focus. A 12-channel tuner is included in which two channels only are initially operative.

As a console model there is a new set with a 21in tube.

Hartley Baird, Ltd., Princess Works, Brighouse, Yorks.

BELLING-LEE (46)


Combined aerials, separate aerials and adaptors for existing aerials are shown in profusion on this stand. An unusual combination is a Band I-Band II aerial (t.v./f.m.) which should be very satisfactory in areas of relatively high signal strength. It consists of one vertical and one horizontal dipole fitted to a single insulator and sharing a common downlead.

They have a diplexer combining unit for coupling two different (i.e..



Airmec "Televet" television receiver alignment and test equipment.

WIRELESS WORLD, SEPTEMBER 1955



Belling-Lee Junior "H" FM aerial.

Band I and Band III) aerials into a single feeder without measurable loss in efficiency of either, or it could be used to split the output from a dual-band aerial designed for a common feeder into two output channels for separate Band I and Band III inputs at the receiver.

Their display of aerials, while physically overshadowing their other items, should not be allowed to attract all the visitors' attention. The firm make a wide range of plugs and sockets, fuse holders, connectors and interference suppressors. They are specialists in the latter business.

Belling and Lee Ltd., Cambridge Arterial Road, Enfield, Middlesex.

BRIMAR (1)

So far as valves for domestic applications are concerned, this year's exhibit concentrates attention on types introduced to meet present-day demands in the design of sets for broadcast reception in Bands II and III. Brimar television tubes are now fitted with an improved tetrode gun. A special display of transistors is to be made.

"Special quality" valves figure more prominently than in previous years. The cost of these valves has been considerably reduced, thus attracting designers to their use in wider fields of application.


wider fields of application. New "Brimistors" include special types for insertion in valve-heater chains and for the suppression of switching surges. A miniature pattern is made for the protection of filaments in mains/battery portables. Standard Telephones and Cables, Ltd., Footscray, Sidcup, Kent.

BULGIN (59)

The design and manufacture of micro-switches have been an important activity of this firm in recent years; one of the newest additions to their range takes the form of a submicro-switch comparable in size to a sixpence, yet which will handle 1.5 A peak current at up to 250 V a.c. or 50 V d.c. Micro-switches can be used either singly or banked for operation by a single multi-cam spindle. The present range of miniature

The present range of miniature and standard toggle switches is very wide and most of the numerous types are available with or without insulated operating dollies.

Another important activity is the



Baird TV17CD with 17in tube.

production of signal lamps; these are made in single or multiple types, large, small and Lilliputian. Sharing the same stand will be a wide range of knobs and dials, terminals, test prods and chassis fittings, including twin and multi-way connectors with floating contacts.

A. F. Bulgin and Co. Ltd., Bye Pass Road, Barking, Essex.

BUSH (22, 57)

Television sets with 12in, 14in, 17in and 21in tubes are made by this firm and all cover Bands I and III. Except in the 12in models, the tuning system comprises camoperated slug-tuned coils, with band-switching, controlled by a multi-position knob and a clicker mechanism. A fine tuning control is provided. These sets also have a.g.c. on sound and vision, the control voltage for the latter being derived from the sync separator.

Several sound broadcast receivers equipped for f.m. reception will be on view, including a radio-gramophone. One model, the VHF54, has a magic-eye tuning indicator.

Bush Radio Ltd., Power Road, London, W.4.

CHAMPION (62)

Four new sound broadcast receivers with v.h.f. ranges form the basis of this season's programme. Another set, the Model 836 "Fidelo," is for 88-95 Mc/s only, works from a.c. or d.c. mains, gives 3 watts output into a 6in elliptical loudspeaker and costs £19 19s (including tax).

In the Model 840 console and 841 table model, two electrostatic loudspeakers are used in conjunction with a moving coil unit. Internal dipoles for v.h.f. and ferrite rod aerials for other wavebands are provided in addition to sockets for external aerials. These sets are for a.c. mains only and have three wavebands—88-95 Mc/s, 200-550 metres and 800-2.000 metres.

An additional short-wave range (15-50 metres) is included in the Model 880 table model and Model 856 radio-gramophone.

Champion Electric Corporation Ltd., Drove Road, Newhaven, Sussex.

CHANNEL (212)

A recent addition to this firm's products is a 9-channel television convertor providing one channel in Band I and eight in Band III; coils for all are included and aligned.

Other items of interest include a Band III pre-amplifier giving a gain of 24dB and a dual-band waveform generator giving a composite bar pattern and all sync pulses for alignment of a receiver in the absence of a "live" transmission.

Channel Electronic Industries Ltd., Princess St., Burnham-on-Sea, Somerset.

COLLARO (39)

The mechanical techniques of highgrade gramophone turntable design have been applied in the "Tape

Transcriptor " mechanism with which Collaro have entered the magnetic tape recording field. A heavy flywheel with a ground and lapped spindle and single-ball thrust bearing ensures speed constancy, while a retractable drive to both cap stan and take-up spool prevents the formation of flats on the intermediate friction wheels when the machine is switched off. The tape transport system is symmetrical with two motors and four heads (two to each track). Track changing is effected by switching heads and reversing the functions of capstan and take-up spool motors.

Items concerned with disc reproduction will include the "Studio" range of pickups, the 2010 transcription turntable, the RC54 record changer and the AC3/554 gramophone unit.

Collaro Ltd., Ripple Works, Bye-Pass Road, Barking, Essex.

COSSOR (23)

All this season's television receivers are tunable for alternative programmes: a typical specification is that of the 17in Model 937 with 21 valves. Features include turret tuning, flywheel sync, and automatic contrast control. There is also a "three-in-one" equipment embodying television, all-wave sound broadcasting and an automatic record changer.

Emphasis is placed on a.m./f.m. sound sets, of which there are three models, including a radio-gramophone.

A. C. Cossor, Ltd., Cossor House, Highbury Grove, London, N.5.

COSSOR INSTRUMENTS (AND EXPORT) (114)

This year's exhibit is concentrated largely on equipment for test and alignment of sound and vision broadcast receivers, both for use in production and maintenance. A typical instrument is the "Telecheck and Marker Generator" which, connected to a standard oscilloscope, will present the overall response curve of a television receiver. There is also an alignment generator for f.m. receivers which will be demonstrated at work.

There is also to be a comprehensive display of oscilloscopes ranging from a miniature single-beam instrument to specialized double-beam wide-band models.

A range of export receivers is to be shown.

Cossor Instruments, Ltd., Cossor House, Highbury Grove, London, N.5.

DECCA (32)

The combination of a pre-tuned three-programme f.m. receiver and a multi-channel 17in television receiver in the Model DMC/D18 gives a choice of all forms of entertainment broadcast in this country. Five Band I, three Band II and two Band III channels are provided and there are two blank positions. In the new Models RG100 and RG103 radio-gramophones the normal short-. medium- and long-wave ranges are retained as an alternative to v.h.f. with continuous tuning over Band II. Internal resonant dipoles are provided for v.h.f. and a ferrite rod aerial for the a.m. stations. External aerials can also be used on all ranges where necessary. The RG100 has a Garrard RC111 record changer and a single pentode output valve, while the RG103 has a push-pull output stage and uses the Garrard RC80 record changer.

These new models will be supplemented by a choice of four other television receivers, four radiogramophones and two portable record reproducers.

The Decca Record Co. Ltd., 1-3 Brixton Road, London, S.W.9.

DEFIANT (60)

A feature of the 17in television set is an electrical shift control; the 14in retains the more usual mechanical arrangement. In other respects the sets are similar. Bands I and III are covered with switch selection and trimmer; separate aerial feeders are used for the two bands.

A radio-gramophone, the RGSH-756, has a push-pull output stage and covers Band II as well as short, medium and long waves. There is a built-in Band II aerial and an internal ferrite-rod aerial for medium and long waves. This can be rotated by a panel control.

Co-operative Wholesale Society Ltd., I, Balloon St., Manchester.

DE LA RUE (214)

The many plastic materials shown by this firm will include a range of improved insulating boards, and "Delaron Copper Clad," a composite board specially produced for the making of "printed" circuits by offset litho, silk-screen or photographic processes. This laminate is made to withstand the etching process and subsequent dip soldering and also has good characteristics for the punching of holes.

Thomas De La Rue and Co. Ltd., 84-86 Regent Street, London, W.I.

DOMAIN (305)

This exhibit comprises display stands, tables and trucks. There are 10 models of tables for television sets. They are of tubular metal construction with a shelf.

Domain Products Ltd., Domain Works, Barnby Street, London, N.W.I.

DUBILIER (221)

The wide range of capacitors and resistors required by the radio and electronics industries today is well exemplified by the many different types displayed on this stand. Prominence is given to two types of highvoltage capacitors for use in fly-back e.h.t. circuits. Alternative types with screw terminals or soldering

lugs are available. The maximum working d.c. voltage is 20 kV for a ceramic- and 30 kV for a plastic-tube type.

For v.h.f. circuitry Dubilier have a range of miniature silvered ceramic capacitors in normal, feed-through and bushing patterns.

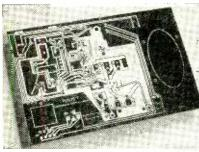
Resistors also cover a wide field of application; one of their latest additions is a dual "Q" type with concentric spindles and mains switch.

oentric spindles and mains switch. Interference suppression is a speciality of this firm and they now have a wide range of suppressors for domestic and industrial apparatus.

Dubilier Condenser Co. (1925) Ltd., Ducon Works, Victoria Road, North Acton, London, W.3.

DYNATRON (24)

One example of the range of elaborate apparatus being shown on this stand is the Ether Pathfinder a.m./f.m. chassis. It is a tuner covering two s.w. bands, medium and long waves and the v.h.f. band. It has an r.f. stage, frequency-changer and two i.f. stages on all bands. The output is 0.2 V r.m.s. for 40 per cent modulation and the



Printed circuit on De la Rue copper laminate.

Right: Dynatron a.m./f.m. tuner of Ether Pathfinder.

Above : Cossor Instruments f.m. signal generator.

WIRELESS WORLD, SEPTEMBER 1955

tuner is intended for use with the (separate) LF10 a.f. amplifier. This is a four-valve amplifier with pushpull output giving 12 W for under 0.1 per cent distortion.

A television set, the Condor, has a 21in tube and a 13-channel tuner. Flywheel sync is fitted and a.g.c. is provided on both sound and vision.

Dynatron Radio Ltd., The Firs, Castle Hill, Maidenhead, Berks.

E.A.P. (303)

The portable "Elizabethan" magnetic tape recorder has a response on playback which conforms to C.C.I.R. standards and can be used for the reproduction of E.M.I. and other tape records made to these standards. The amplifier may be used independently for other purposes with a level response from 30 c/s to 15 kc/s.

A new console model and two new portable versions will also be shown. E.A.P. (Tape Recorders) Ltd., 546 Kingsland Road, London, E.8.

E.A.R. (216)

Record reproducing equipment is the principal concern of this firm. Port-

able and console models range from the "Mascot Miniature" to a "High Fidelity F.M.-Gram." The "Armchair Consolette" is provided with a special stand, or it can be used as a table model.

Equipment for the demonstration of gramophone records will also be exhibited.


Electric Audio Reproducers Ltd., 17, Little St. Leonards, London, S.W.14.

E.M.I. (215)


Equipment for tape recording at a "professional" level is to be a prominent feature of the E.M.I. exhibit. In this category is the high-quality recorder Type BTR/2, designed for record-making companies and broadcasting organizations. Different models provide for choice of tape speeds up to 30in/sec. Other recorders include a portable battery-operated model weighing only 14½lb.

Other E.M.I. activities are also represented in the exhibit. The design and installation of relay distribution systems for both sound and vision broadcasting is undertaken, while another department deals with sound amplification for public build-

> Left: Collaro "Tape Transscriptor."







Decca RG100 radio-gramophone with v.h.f. range.

Left: Bush VHF54 covering long, medium and v.h.f. bands.

ings, hotels, factories and similar places.

E.M.I. Sales & Service, Ltd., Hayes, Middx.

E.M.I. INSTITUTES (311)

This institute offers home training in the various branches of applied electronics. Emphasis is on the practical side, and students are provided with experimental outfits on which to work. However, there are also courses on theoretical principles.

E.M.I. Institutes, Ltd., 10 Pembridge Square, London, W.2.

EDISWAN (58)

Broadcast receiver valves include recently introduced types for Bands II and III; among the latest productions are earthed grid triodes for both parallel and series connection. A new 12in cathode-ray tube, Type CRM124, has an ion trap tetrode gun fitted as standard. Industrial transmitting and special-purpose valves include the "Vapotron" with a novel cooling system; the valve is cooled by water vapour. Air cooling is used in a new 1-kW valve for r.f. heaters.

Among the many components and accessories shown by Ediswan will be a 12-channel turret turner for television receivers. A new co-axial television feeder has cellular polythene insulation; attenuation at 200 Mc/s is given as 3 and 3.2dB per 100ft for the rigid and flexible types respectively. Components include a number of parts moulded in high-performance fluorocarbon resins. Edison Swan Electric Company, Ltd., 155 Charing Cross Road, London, W.C.2.

EKCO (12. 121)

Tube sizes in the television sets shown on this stand are 14in, 17in and 21in. Turret tuning is used for the two bands and some models also include provision for f.m. reception on Band II. One of these, the TC267, with a 17in tube, has spot wobble, flywheel sync and a.g.c. The 21in model (TC220) also has these features.

Quite a large number of the sound broadcast sets are now provided with facilities for Band II reception. The smallest is the U243 for a.c./ d.c. operation; it has built-in aerials and a tuning indicator. The largest is a radio-gramophone, ARG256, which covers long, medium and short waves as well as Band II. There are a push-pull output stage feeding a pair of loudspeakers, a three-speed automatic record changer, bass and treble tone controls, while provision is made for feeding the radio output to a tape recorder.

Car radio sets are also on view, on stand 121.

E. K. Cole Ltd., Southend-on-Sea, Essex.

ENGLISH ELECTRIC (31)

The television sets shown on this stand are available in two forms-

with and without provision for the reception of the three f.m. Band II stations. The vision side is switched off in the Band II positions of the selector switch. All sets cover Bands I and III. There are 17in table and console models and a 21in console in which the tube operates at 15 kV. Permanent-magnet focusing is used with electromagnetic deflection and flyback e.h.t. The set is designed for a.c./d.c. operation and a control barretter is fitted. The power consumption is 170 W.

The English Electric Co. Ltd., Marconi House, Strand, London, W.C.2.

EVER READY (54)


Though dry batteries for every conceivable application in the radio and allied field comprise the main Ever Ready exhibit, there is also a range of six battery-operated broadcast receivers. These comprise light- and medium-weight portables and transportables and two table models.

The Ever Ready Company (Great Britain) Ltd., Hercules Place, Holloway, London, N.7.


FERGUSON (14, 103)

A large range of television and sound broadcast receivers is being shown. The "nine-star" television sets are fringe-area models and include an a.g.c. circuit in which the user has a choice of two time constants. The "new standard" sets are for normal (Continued on page 419)


Ekco TC220 with 2lin tube.



Left: Ediswan multi-way plug and socket in PTFE.



21 in tube.



G.E.C. 25-watt general-purpose amplifier.



Ever Ready "Brief Case" portable.

reception conditions. In each range there are 14-in, 17-in and 21-in tube models, and an earlier 12-in design is retained in table-model form.

The sound receivers include the model 329A, for a.c. operation, which includes Band II f.m. reception. There is a range of radio-gramophones, some of which cover Band II. An adaptor to enable f.m. to be received with any existing Ferguson set having pick-up sockets is shown. Ferguson Radio Corp. Ltd., 105-109

Judd Street, London, W.C.I.

FERRANTI (13 & 120)

Broadcast receiving valves specially designed for operating at around 200 Mc/s have recently been added to the Ferranti range. Cathode-ray tubes up to 21in will also be shown.

A series of silicon junction diodes have recently been introduced. These are of the hermetically sealed type with very low reverse current, designed to withstand high operating temperatures. An important part of the exhibit comprises industrial valves such as trigger tubes, miniature stabilizers, thyratrons and high-voltage rectifiers. Specialized c.r. tubes for industrial use include flying spot scanners.

A demonstration unit will present a picture on a long-afterglow c.r. tube by means of a flying spot scanner system.

Ferranti, Ltd., Hollinwood, Lancs.

G.E.C. (37)

Among the latest Osram valves is the KT55, a relatively high-power output valve for a.c./d.c. operation on

WIRELESS WORLD, SEPTEMBER 1955



Ferguson 352U a.c./d.c. transportable.

restricted h.t. voltages. A range of recently introduced miniature receiver valves has been designed for operation at around 200 Mc/s. There is a new 21-in cathode-ray tube with a 90° scan angle.

Three new p-n-p junction transistors, Types EW53, EW58 and EW59 cover many different applications, including use in r.f. circuits up to about 0.5 Mc/s. Both germanium and silicon diodes are to be shown, as well as photo-electric devices and cold-cathode trigger tubes.

The present G.E.C. range of television receivers is very wide; all have switch selection of alternative programmes and fully automatic gain control. Fringe-area models are produced. Sound receivers for the present season include a table model and a radio-gramophone with provision for v.h.f. reception.

An interesting 25-watt generalpurpose amplifier just produced has a wide range of application. Flexibility of control is a feature.

General Electric Company, Ltd., Magnet House, Kingsway, London, W.C.2.

GARRARD (47)

Principal interest centres on the 3-speed record changers and record players which form the foundation of many proprietary radio-gramophones. For the connoisseur there is the Model 301 "transcription" motor with minimum "wow" and flutter, and a wide range of alternative pickups and record-playing accessories.

Garrard Engineering and Manufacturing Co. Ltd., Swindon, Wilts. Ferranti silicon junction diodes.

GIBBS (209)

Television and radio tables and other furniture are exhibited here. Record cabinets are shown in sizes up to the U568, holding 340 records.

Herbert E. Gibbs Ltd., First Avenue, Montague Road, Edmonton, N.18.

GOODMANS (20)

Once again this stand will take the form of a demonstration theatre this year with a seating capacity of eighty. The "Axiom" and "Audiom" high - quality loudspeakers will be shown working in a new range of enclosures (types Axiom 180, 280, 480 and 172) which have been designed to give good transient response and a smooth bass in cabinets of comparatively small size.

The Axiom 80 loudspeaker unit, which has hitherto been made for export, is now available in this country, and will be demonstrated. It has a free-edged cone with cantilever suspension, and has a fundamental resonance of 20 c/s.


Goodmans Industries Ltd., Axiom Works, Wembley, Middlesex.

H.M.V. (48, 49)

High sensitivity and ease of tuning are design features of the new H.M.V. television receivers, which have all main controls at the front. Electrostatic focusing is used; the line scan and e.h.t. unit is completely sealed.

There is a range of sound receivers covering the long, medium and v.h.f. broadcasting bands. The Model 1252 tuner for connection to the pick-up terminais of a receiver provides reception of v.h.f. transmissions; the unit is self-contained, with its own power supply.

Equipment for the "Stereosonic" twin-channel sound reproduction system, described in *Wireless World* last May, can be heard working in the H.M.V. demonstration room. This equipment can also be used as a





Invicta Band III convertor.

Left: Twin-channel reproducers for H.M.V. "Stereosonic" system.

single-channel high-quality reproducer of tape records or discs of all characteristics.

E.M.I. Sales & Service Ltd., Hayes, Middx.

HART (210)

On this stand is to be found a wide range of record cabinets and television tables. The last are of wood construction and have shelves and castors.

Alfred Hart & Co. Ltd., 249 Upper Street, Highbury Corner, Islington, London, N.1.

HUNT (8)

With the addition of ceramics and capacitors designed especially for use in printed circuits, the range of capacitors now produced by Hunt is most comprehensive. It includes electrolytics in a wide variety of types, metallized paper, of which the W97 (Thermetic) midget has a nominal working temperature range of -100 °C to +100 °C, metal foil and paper types, silvered mica, stacked foil and mica and ceramics.

A capacitor test set is also produced; it covers resistance measurements as well.

Printed circuits is another activity of this firm.

A. H. Hunt (Capacitors) Ltd., Bendon. Valley, Garratt Lane, London, S.W.18.

INVICTA (53)

The new Type 126 television receiver with a 14-in tube, like all this year's Invicta models, has a 13-channel tuner. There is also a convertor unit for adapting Band I sets for reception of Band III. A range of table model sound receivers and radio-gramophones providing both a.m. and f.m. reception will also be shown.

Invicta Radio, Ltd., 100 Great Portland Street, London, W.I.

J.B. CABINETS (219)

The production of radio and radiogramophone cabinets for the trade comprises the main activities of this firm and their exhibit consists of a selection of the more interesting models produced recently.

J.B. Manufacturing Co. (Cabinets) Ltd., 86 Palmerston Road, Walthamstow, London, E.17.

J-BEAM AERIALS (104)

The television aerials made by J-Beam have always followed a very distinctive pattern, the feeder being joined, via a suitable matching section, to the end of the dipole in place of the more general centre connection. They have recently evolved an even more novel aerial for Band III fringe areas. It consists of a skeleton slot combined with twin yagis.

J-Beam Aerials Ltd., Cleveland Works, Weedon Road Industrial Estate, Northampton.

K.B. (16)

Although there are several 14-in tube television sets shown on this stand, in the main the new models have 17-in or 21-in tubes. They all have turret tuners for Bands I and III. Among the 17-in models there is one specially designed for fringe areas.

Many of the broadcast sets now include v.h.f., the sets in general covering medium and long waves and Band II. Radio-gramophones are also shown. The MG.30 has three loudspeakers mounted in angular planes.

Kolster-Brandes Ltd., Footscray, Sidcup, Kent.

LABGEAR (204)

The production of television aerials is a new departure for Labgear; the models shown include indoor and outdoor types and a novel design is a dual-band system comprising a single dipole for Band I and a twoelement system with a fork-like attachment to the Band I dipole for Band III. A single feeder is used. One of the Band III 4-element outdoor aerials intended for areas of poor reception (not necessarily fringe) has wide spacing between elements and it is claimed this provides a somewhat better signal than usual. A broadside array consisting of two wide-spaced 4-element yagis is said to serve for most fringe areas. Labgear (Cambridge) Ltd., Willow

Labgear (Cambridge) Ltd., Willow Place, Cambridge.

LINGUAPHONE (207)

This company provides courses of instruction in a great number of languages; teaching is through the medium of gramophone records. Various kinds of reproducing equipment are available, including a headphone attachment enabling the student to listen without disturbance.

Linguaphone Institute, Ltd., 207-209 Regent Street, London, W.I.

MCMICHAEL (40)

Particular attention is paid in this season's television receivers to inter-

lace so as to ensure high-quality definition under all conditions of reception. Another feature of the new sets is the omission of a line output transformer; one reason is to eliminate one potential cause of breakdown, another is to restrict temperature rise in the set. In the absence of an output transformer e.h.t. is derived from a separate generator.

Table and console television sets with from 14-in to 17-in tubes are shown and are available with or without a radio chassis. Twelvechannel turret tuners are used throughout the McMichael range. Sound radio sets include a standard chassis for fitting to television sets and several table models, consoles and radio-gramophones.

McMichael Radio Ltd., 190 Strand, London, W.C.2.

MARCONIPHONE (50)

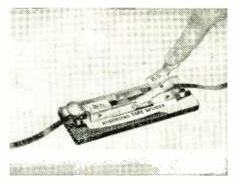
Four new television receivers have been introduced; these give the choice between 14-in and 17-in tubes, and table or console cabinets. All are for a.c./d.c. supplies and embody switched coil tuning for 13 channels. Automatic vision gain control is fitted and a wide-range tunable filter is provided for mitigating the effects of diathermy or similar kinds of interference. An 8channel Band III converter unit for fitting to earlier Marconiphone sets is to be shown.

Most of the new sound receivers provide for v.h.f. reception as well as for medium and long waves, and are also available as radio-gramophones.

There will be a comprehensive display of cathode-ray tubes and valves. The Marconiphone Company, Ltd., Hayes, Middx.

MASTERADIO (36)

Without exception all Masteradio television receivers provide 13channel tuning, embody an ion trap



New " Bib " (Multicore) tape splicer.

Two-band television aerial made by Labgear.

and are housed in cabinets designed especially for wide-angle viewing. All are superhets and, with the exception of Model TE21C, which is for a.c. mains, they operate on either a.c. or d.c. supplies. Tube sizes range from 14in to 21in.

One of this season's sound broadcast sets is an a.m./f.m. model covering four wavebands; it is known as the "Elstree" and is a table model.

Masteradio Ltd., Fitzroy Place, London, N.W.I.

MULLARD (18)

This year's exhibit aims at providing visitors with easily assimilated explanations of the functioning of various electronic devices, particularly of valves, cathode-ray tubes and transistors. There will also be a demonstration showing the advantages of f.m. broadcasting.


In one of the demonstration rooms

a specimen 20-W amplifier built around the new EL34 pentode valve will be working. The design of this amplifier was discussed in detail in *Wireless World* for May and June this year. Another demonstration room will show the uses of devices intended primarily for the equipment manufactured, including picture tubes and components for 90° scanning, transistors for hearing aids, Ferroxcube ferro-magnetic cores and a new grade of Ticonal permanent magnets for loudspeakers. Some of the newer applications of transistors are also demonstrated.


Mullard, Ltd., Century House, Shaftesbury Avenue, London, W.C.2.

MULTICORE (63)

The main exhibit here will show by practical demonstration how Ersin Multicore wire solder is used in the manufacture of radio receivers.



WIRELESS WORLD, SEPTEMBER 1955



gramophone. It has a v.h.f. band.

Though most radio needs are met by six different tin-lead alloys in nine gauges, it is interesting to know that as many as 400 different specifications are available with, for example, melting points ranging from 145°C to 296°C. Another Multicore exhibit shows a complete soldering process that has been developed for printed circuit techniques of manufacture.

The Bib splicer for magnetic recording tape is now being produced in the modified form described in our February issue.

Multicore Solders, Ltd., Maylands Avenue, Hemel Hempstead, Herts.

MURPHY (29)

One of the features of this exhibit is a range of broadcast receivers which include Band II in their frequency ranges. The sets all cover medium and long waves and one short waveband and have a double-triode v.h.f. tuner in which one section acts as an earthed-grid r.f. amplifier and the other as a mixer-oscillator. There is an internal dipole for Band II and this also functions as a plate aerial on the other bands. One model, the A242R, is a radio-gramophone.

Television sets are of 14-in and 17-in types and have turret tuners with a cascode r.f. stage to cover Bands I and III. A direct-drive scanning circuit is used and the sets are available both as table models and as consoles.

Band III convertors for older Murphy sets are available.

Murphy Radio Ltd., Welwyn Garden City, Herts.

NAVY (307)

Among the examples of marine radio-communication equipment and electronic aids to navigation to be seen on this stand are the transmitter-receiver supplied to members of the Royal Naval Volunteer (Wireless) Reserve for use in their own homes and equipment for the facsimile transmission of weather maps.

The trend of progress in marine radio equipment is exemplified by replicas of the W/T office in a small



ship of the 1920's and in its modern counterpart.

The Admiralty, Whitehall, London, S.W.I.

PAM (61)

Three table-models and one console comprise the television receiver range. The 17in Model 752DL is notable for its use of twin loudspeakers. All models are for a.c./ d.c. operation with provision for a.c./ channels on Bands I and III.

The new a.m./f.m. sound receivers will be shown: Model 701 with c.r. tuning indicator in a table cabinet and Model 702RG, a radio-gramophone in a bureau cabinet.

The Pam "Pixie" portable is made by the printed circuit technique.

Pam (Radio and Television) Ltd., 295 Regent Street, London, W.I.

PAMPHONIC (34)

High-quality amplifiers, loudspeakers and microphones for both p.a. work and domestic sound reproduction will be shown, as well as magnetic tape sound delay mechanisms for sound reinforcement in large auditoriums.

One of the principal items is the "1002" 25-watt amplifier for which only 0.05% distortion at 15 watts (1 kc/s) is claimed. The preamplifier, in addition to a wide range of variable tone controls, gives compensation for the main groups of recording characteristics and has provision also for radio, microphone and magnetic tape inputs. The frequency range of the equipment is 2 c/s to 100 kc/s with 28 dB of negative feedback.

Among the p.a. equipment an allweather "Loud Hailer" with selfcontained rotary converter designed to run from 12-volt accumulators is well worth close inspection.

Pamphonic Reproducers Ltd., 17 Stratton Street, London, W.I.

PERMANOID (111)

Two low-loss coaxial cables suitable for use in Bands I and II fringe areas and in most areas of Band III are now manufactured by Permanoid. One, the Type 308, is largely airspaced with a spiral of polythene cord



Pilot turret tuner adaptor kit.

Left: Pamphonic 10-watt amplifier, type 600V.

surrounding the centre conductor. It has a loss 3.5 dB at 200 Mc/s. An even better performance is exhibited by the Type 308EP with an attenuation of only 3.3 dB at 200 Mc/s; for 100ft in every case.

Permanoid Ltd., New Islington, Manchester, 4.

PETO SCOTT (55)

Television receivers are shown on this stand in both 14-in and 17-in models, the sets being otherwise substantially the same. A turret-tuner is fitted and a form of a.g.c. is used on both sound and vision. The video amplifier has a cathode-follower output stage. The c.r. tube is operated at 14 kV.

The sets are for a.c. only and both table and console models are listed.

Peto Scott Electrical Instruments Ltd., Addlestone Road, Weybridge, Surrey.

PHILCO (15)

The range of Philco receivers for this season is wide, including as it does a.m. two- and three-band sets, portables and transportables and a.m./f.m. models. All the Philco television receivers have 13-channel tuners. Car radio receivers with push-button control are also produced.

Emphasis is placed on the comprehensive series of fully tropicalized sound receivers and car radio sets for export.

Electronic training units are also to be shown.

Philco (Overseas) Ltd., Romford Road, Chigwell, Essex.

PHILIPS (27, 42, 43)

Broadcast and sound-reproducing equipment to be shown for the first time includes a car radio receiver, a table model television set, a portable record player with built-in amplifier and automatic changer and a new record changer unit. There is also a new range of high-quality sound reproducing units.

The new television receiver has a 17-in tube and is fitted with an allchannel turret tuner. Flywheel sync and a.g.c. are included.

Among the sound receivers is an a.m./f.m. model embodying a rotatable ferrite rod aerial for long and medium wave reception and a dipole for v.h.f. Push-button controls are provided.

The new Philips car set is a twounit model with separate speaker and is permeability tuned.

Philips Electrical, Ltd., Century House, Shaftesbury Avenue, London, W.C.2.

PILOT (56)

This exhibit includes a new range of television receivers with 13channel turret tuners to which coils are ready fitted for four channels in Band I and three in Band III. Automatic gain control and flywheel sync are embodied in all sets.

The range of sound receivers (Continued on page 423)

includes a mains portable with ferrite rod built-in aerial and a batterymains set. There are also two new receivers and one radio-gramophone which cover the v.h.f. band.

Pilot Radio, Ltd., Park Royal Road, London, N.W.10.

PLESSEY (122)

This firm manufacture a very wide range of components and accessories exclusively for the radio and electronics industries. Their exhibit consists of a selection of components and parts illustrating the vast scope of their activities. Many new items are in evidence and particular attention has been given to meeting the requirements of overseas visitors.

The Plessey Co. Ltd., Vicarage Lane, Ilford, Essex.

PORTOGRAM (65)

Record reproducers of the portable type have for many years been the speciality of this firm, and a wide choice of specifications is offered.

In addition, two interesting new console reproducers have been developed. The HF65 is for record reproduction and incorporates a high quality amplifier and twin loudspeakers arranged to radiate from the sides of the cabinet to give wide sound diffusion. There is ample record storage space and provision for the addition of an f.m. feeder unit. Model TR100 is primarily a console tape recorder and reproducer with space for the inclusion of a gramophone turntable or record changer and an f.m. feeder unit. In this model a large bass-reflex enclosure is associated with the loudspeaker.

Portogram Radio Electrical Industries Ltd., Preil Works, St. Rule Street, London, S.W.8.

PYE (30)

Details of the Pye exhibit were not available at the time of going to press. In addition to the normal range of television and sound broadcast receivers a special display of high-quality sound reproducing equipment is to be staged.

Pye, Ltd, Radio Works, Cambridge.

R.A.F. (306)

Amongst the equipment being shown by the R.A.F. is the "sonobuoy"



R.C.A. Photophone 12-wait "High-Fidelity" amplifier.

WIRELESS WORLD, SEPTEMBER 1955

used by aircraft for the detection of submarines. The cylindrical buoy, 6 inches in diameter, houses a transmitter which is automatically switched on when dropped into the sea. All underwater noises in the vicinity of the buoy are picked up by a microphone and radiated by the aerial which is automatically erected when the transmitter is switched on.

Examples of air traffic control equipment, ground and air-borne transmitters and a pictorial display of telemetry as used in guided missiles will also be seen on this first-floor stand.

Air Ministry, Whitehall Gardens, London, S.W.I.

RCA PHOTOPHONE (110)

Inputs for magnetic and crystal pickups, radio, tape and microphone are provided in the control stages of the RCA "High Fidelity" 12-watt amplifier. The microphone input can be mixed with the radio/ tape input.

Disc playback characteristics conform to the 1955 R.I.A.A. recommendations, and are supplemented by a high-pass filter (cut-off 20 c/s) and optional low-pass cut-offs at 10, 7 and 5 kc/s with slopes variable up to 35 dB/octave. Variable bass and treble controls give up to ± 15 dB at 30 c/s and 15 kc/s.

The main amplifier is stated to be flat within 0.2 dB between 20 and 25,000 c/s, to have total harmonic distortion less than 0.1 per cent at 10 W, 700 c/s, and a noise level 85 dB below the rated output of 12 watts.

RCA Photophone Ltd., 36 Woodstock Grove, London, W.12.

Portogram HF65 record reproducer incorporating twin loud-speakers. Two new television receivers (1756T and 1756C) employ "Synchrolock" circuits for line timebase stability under adverse conditions of reception.

The new "Three-Fifteen" radiogramophone includes a v.h.f. band, and this feature is also provided in the "One-Twelve" table-model receiver.

Other new models to be seen are the "Three-Twelve" console automatic radio-gramophone with $2\frac{1}{2}$ watt output, and the "Five-O-Five" automatic record reproducer.

Radio Gramophone Development Co. Ltd., Eastern Avenue West, Mawneys, Romford, Essex.

R.S.G.B. (310)

Amateur television transmission, demonstrated on a closed circuit, a low-power portable transmitter, typical of those used for field days, and an automatic morse sender are features of the Society's stand.


The "R.S.G.B. Amateur Radio Call Book" and "A Guide to Amateur Radio" are among the Society's publications available on this stand.

Radio Society of Great Britain, New Ruskin House, Little Russell Street, London, W.C.I.

R.T.R.A. (302)

As would be expected this stand is devoted exclusively to the requirements of the dealer. On it will be found details of the various services offered by the Association to its members; in particular the receiver maintenance-insurance scheme oper-





Four-valve portable embodying T.C.C. printed-circuit element.



ated by Telesurance through R.T.R.A. dealers.

Radio and Television Retailers' Association Ltd., 26 Fitzroy Square, London, W.I.

REFLECTOGRAPH (203)

In the tape mechanisms which form the basis of this firm's magnetic recorders and reproducers, a unique continuously variable speed control is employed. Models are available for industrial and scientific applications as well as for domestic highquality sound reproduction.

The latest development is the Model RR100 which has separate amplifiers with facilities for monitoring during recording. Four transistors are employed in the playback amplifier with the object of reducing residual hum below the level possible with valves.

Rudman, Darlington (Electronics) Ltd., Wednesfield, Staffs.

REGENTONE (38)

A new table-model sound receiver (A155FM) and two radio-gramophones (ARG79FM and ARG89FM) provide facilities for v.h.f. as well as long, medium and short waves. These will be supported by a wide choice of popular models, including the ARG77 and the Multi 99 table radio-gramophone.

The established television range of five models, two table, two console and a combined televisionradio-gramophone, continues unchanged.

Regentone Radio and Television Ltd., Eastern Avenue West, Romford, Essex.

"Editor Super" (Tape Recorders (Electronics)

> Regentone ARG79 FM radiogramophone.

ROBERTS (117)

Efficient circuitry and meticulous attention to finish and external appearance characterize the portable sound receivers made by this firm. There is a choice of types for battery, mains or mains/battery operation and more recent models are fitted with "Ferroxcube" aerials.

Roberts' Radio Co. Ltd., Creek Road, East Molesey, Surrey.

ROLA CELESTION (17)

In addition to representative examples of loudspeakers for set manufacturers, a number of special types will be shown to illustrate the versatility of the company's manufacturing resources. P.A. units for covering large areas, sources for underwater communication and flame-proof types for use in mines and oil refineries will be included in the display.

Rola Celestion Ltd., Ferry Works, Summer Road, Thames Ditton, Surrey.

S.T.C. (119)

A range of selenium rectifiers, including h.f. types, is to be shown. There will also be a series of rectifiers for sound and vision broadcast receivers as well as e.h.t. tubular rectifiers and "Q" type unistors. Three groups of high-voltage lightweight aluminium rectifiers, including types for aircraft and other uses, will also be shown, as will germanium junction power rectifiers and photo-electric cells.

A demonstration is to show the manufacture of tubular rectifiers, including electronic counting of the components used in assembly. Other displays will illustrate the use of germanium power rectifiers and servo-motor control through a photo-electric cell.

Standard Telephones & Cables, Ltd., Connaught House, 63 Aldwych, London, W.C.2.

SAPPHIRE BEARINGS (304)

As one of the industry's principal manufacturers of gramophone reproducing styli, this firm will be showing examples of "flame-fashioned" surface finish under the microscope. A modern type of shadowgraph will also demonstrate the method of checking the radius of the point to 0.0001in.

Sapphire Bearings Ltd., 96a Mount Street, London, W.I.

SIMON (10)

Magnetic tape recorders for domestic and professional use are represented by the recently introduced portable Model SP/2 and by a replica of the long-duration tape monitoring equipment installed in the control tower at the Royal Aircraft Establishment. Farmborough

craft Establishment, Farnborough. The Model SP/2 is notable, among other things, for the ready accessibility provided by the redesigned case, and for the fact that it includes an independently available 10-watt reproducing amplifier.

Simon Equipment Ltd., 48-50 George Street, London, W.I.

SOBELL (19)

The range of sound broadcast sets includes models covering the f.m. Band II and radio-gramophones.



Telequipment 2-band television pattern generator, Model WG44.



Reflectograph Series RR100 tape recorder.

Television models include 14-in and 17-in types and are for a.c./d.c. operation covering Bands I and III with turret tuning.

Radio & Allied Industries Ltd., Langley Park, Slough, Bucks.

SPECTO (206)

This firm is showing a magnetic tape reproducer for tape records having the C.C.I.R. characteristic. The output has 15 W output with a response within ± 0.5 dB from 10 c/s to 20 kc/s. The harmonic distortion at 10-W output is claimed to be under 0.4% at 40 c/s and less at higher frequencies. Treble and bass tone controls are provided.

The reproducer and amplifier are available together or separately.

Specto Ltd., Vale Road, Windsor, Berks.

SPENCER-WEST (211)

In addition to pre-amplifiers for television and distribution amplifiers for Bands I, II and III, this firm is showing a range of convertors. The Type 30 is a simple model to permit reception of one station in Band I and one in Band III, while the Type 33 provides two channels in Band III. This has a neutralized-triode rf. stage with a pentode mixer and triode oscillator. A feature of the unit is that remote switching for station selection is provided. The "Adder" is a more elaborate

The "Adder" is a more elaborate convertor for 13 channels and provides an output at intermediate frequency.

Spencer-West Ltd., Quay Works, Great Yarmouth.

WIRELESS WORLD, SEPTEMBER 1955



Spencer-West Band III convertor.



Taylor Model 45C valve test set.

STELLA (51)

Models making their first appearance include a portable mains/battery broadcast receivers in a plastics case; a ferrite rod aerial is fitted. A new console radio-gramophone includes provision for v.h.f. reception, for which a built-in dipole is provided.

A new table-model television receiver, fitted with a 17in tube, is designed for use within the service areas. It embodies a.g.c. on both sound and vision and is fitted with a turret tuner.

A record player with a built-in three-valve amplifier has been introduced; this is additional to the model ST50A portable record player for use with existing amplifiers.

Stella Radio and Television Company, Ltd., Oxford House, 9-15, Oxford Street, London, W.I.

T.C.C. (45)

A special feature is made this year of capacitors designed especially for television receivers covering Band III and, with an eye to the future, Band IV also (470-585 Mc/s). These are all ceramics and consist of leadthrough and stand-off bypass capacitors constructed from "Hi-k" (high dielectric constant) ceramic and small pre-set trimmers made from "Lowk" ceramic.

For circuits where high capacitance couplings are wanted in a reasonably small physical size T.C.C. have a range of "Superlitics"; these are electrolytics with leakage resistances comparable to many paper types.

A new development is a subminiature electrolytic of high capacitance and low-voltage rating for use in transistor circuits.

Printed circuits are becoming an important activity of T.C.C. and the many different specimens shown exemplify the various applications now found for these assemblies in radio and electronic equipments.

Telegraph Condenser Co. Ltd., Wales Farm Road, North Acton, London, W.3.

TAPE RECORDERS (66)

The "Editor" and "Playtime" series of tape recorders have been augmented by the "Editor Super Hi-Fi" and the "Playtime Plus." In the former a large-diameter loudspeaker is mounted in the detachable lid, and in the "Playtime Plus" a playback amplifier has been included. The new "Playtime Plus" weighs only 20lb.

Tape Recorders (Electronics) Ltd., 3 Fitzroy Street, London, W.I.

TAYLOR (6)

Prominent among the new pieces of test equipment introduced this year is a versatile valve tester known as the Model 45C. Valveholders to accommodate all valves in current use, English, Continental and American, are disposed about the top with the controls on the front. Charts give test conditions for over 4,000 valves.

Other items of particular interest at the present time are a signal generator covering Band III television wavelengths, a $20-k\Omega/V$ test meter and a television/f.m. receiver alignment frequency-modulated oscillator; the range is 5 to 250 Mc/s. Taylor Electrical Instruments Ltd.,

419-424 Montrose Avenue, Slough, Bucks.

TELEQUIPMENT (105)


The WG44 television pattern generator made by this firm covers both the Band I and Band III television frequencies and gives the choice of several combinations of horizontal and vertical bars for testing a receiver in the absence of a "live" broadcast. They make, also, factory-type test equipment and a high-grade oscilloscope.

Telequipment Ltd., 1319a High Road, Whetstone, London, N.20.

TELERECTION (7)

A distinctive feature of this firm's multi-element Band I television and f.m. aerials is that a "deita" matching system is employed for the feeder. Some aerials are also given a slight upward tilt; this is particularly noticeable in the "Multimus" series of 4-element fringe area types; which incidentally now includes one for f.m. broadcasting.

Between the fringe area types and single dipoles comes a considerable number of intermediate patterns for all three v.h.f. bands for use at various distances from the transmitters Indoor and outdoor types types are included. Fringe area



Westinghouse contact-cooled rectifiers.

Band III aerials are now available with six or more elements, and in general folded dipoles are used.

Telerection Ltd., Antenna Works, St. Paul's, Cheltenham, Gloucester.

TELEVISION SOCIETY (315)

In addition to providing a rendezvous for members and visitors, the stand of the Television Society also serves as an information bureau. Reprints of some of the papers read before the Society during the past year or so, including Gouriet's "Introduction to Colour Television," will be available.

Television Society, 164 Shaftesbury Avenue, London, W.C.2.

TRIX (26)

A wide variety of sound reproducing equipment for high-quality domestic and public address applications is made by this firm. The "Recital" console gramophone, which incorporates the Model T41 amplifier, has been improved in detail finish, and a new series of cases and improved amplifier performance are to be found in the "Trixette" range of portable gramophones.

range of portable gramophones. For p.a. work a new 150-watt amplifier (Model T152) has been developed which can be duplicated and operated from a single drive unit (Model T152ID) to give 300 watts for large installations. A new moving-coil microphone (Model G7871) and general-purpose p.a. loudspeaker (Model G7073) are available, and for motor coaches a small, simplified battery-operated amplifier (Model B65/MX) provides an output of 5 watts.

Trix Electrical Co. Ltd., 1-5 Maple Place, London, W.I.

ULTRA (41)

Television receivers with tubes of 14in, 15in and 17in are shown by this firm and all provide for reception in Bands I and III. The



Vidor "Marquisa" all-purpose mains portable,

VT9-17 is for a.c./d.c. operation and has a.g.c. on both sound and vision.

Broadcast sets covering the f.m. Band II as well as medium and long waves are also shown. One such model forms part of a radio-gramophone in which the automatic changer can deal with 33¹/₃, 45 and 78 r.p.m. type records. The "Ultra Twin," an a.c./d.c./

The "Ultra Twin," an a.c./d.c./ battery portable, is now available in a cabinet with sliding doors.

Ultra Electric Ltd., Western Avenue, Acton, London, W.3.

UNITED APPEAL FOR THE BLIND (316) At the invitation of the Radio Industry Council, the "United Appeal," which acts on behalf of a number of associations for the blind, is again staging a live demonstration to show how blind people can take their place in the radio industry side-by-side with their sighted colleagues. The equipment for the demonstration is provided by Philips Electrical.

United Appeal for the Blind, 28 Manchester Street, London, W.I.

VALRADIO (118)

The tuner produced by this firm, and used in their television receivers, provides for sound reception in Band II as well as for television in Bands I and III. It covers the range 40-100 Mc/s in four steps and



Wolsey Model BAY4 Band III fringe-area television aerial.

170-225 Mc/s in two steps. Continuous tuning between the steps is effected by the permeability method. Valradio, Ltd., New Chapel Road, High Street, Feltham, Middx.

VIDOR (28)

Two new 12-channel table-model television receivers have been introduced this year; they are the Models CN4230 and CN4231; both embody the same receiver chassis, but the former has a 14-in tube and the latter a 17-in. A small but important point is that the tube protecting glass is easily removable for cleaning.

Among the many portables is a new 4-valve, 2-waveband model, the CN432. It is a very small "upright" style, all-dry battery operated with low-consumption valves, a 5-in loudspeaker and a ferrite rod aerial

loudspeaker and a ferrite rod aerial. The display of receivers is supported by a full range of dry batteries, including hearing-aid types.

Vidor Ltd., Erith, Kent.

WEARITE (218)

One of the pioneers in this country in the design of tape mechanisms for magnetic recording, this firm will be showing the versatility of their "Tape Deck" as applied in industrial and Service equipment as well as in the "Ferrograph" portables for sound recording and reproduction.

The Wearite range of audio and radio components is supplemented by new coils and transformers for v.h.f./f.m. receivers.

Wright and Weaire Ltd., 131 Sloane Street, London, S.W.I.

WESTINGHOUSE (101)

Contact-cooled rectifier units in a wide choice of ratings have recently been introduced for use in television and sound broadcast receivers. These units are designed for mounting in close contact with a metal chassis, and, by dissipating their heat through it, allow a reduction in bulk, cooling fins being no longer

equired. The emphasis of the Vestinghcuse exhibit will be on the nore specialized types of rectifiers uch as germanium crystal, copperxide units for measuring instru-nents, "Westectors" and some nents, niniature high-voltage units.

Sealed tubular rectifiers with quadruple-voltage are elements shown for providing e.h.t. for cathode-ray tubes.

Westinghouse Brake & Signal Co., td., 82, Yerk Way, London, N.I.

WHITELEY ELECTRICAL (25)

The new WB12 high-quality amplifier and feeder unit makes use of the "ultra-linear" method of connection in the output stage and has switched selection of pickup matching. A new f.m. tuner has also been developed.

A 15-in concentric duplex unit and a ready-to-assemble corner reflex cabinet kit for 10-in and 12-in units have been added to the loudincludes which speaker range, cambric cone types from 21/2 in to 18in in diameter.

Representative examples of the wide range of components supplied to industry and the Government departments will be shown.

Whiteley Electrical Radio Co. Ltd., Victoria Street, Mansfield, Notts.

WOLSEY (5)

This year a special feature of Wolsey Band-III television aerials is that the insulators on the aerials are made of polythene specially moulded to provide a good waterproof junction between the dipoles and the insulator.

The range of aerials has been greatly extended and, while the main emphasis is on Band-III types, both existing television requirements and v.h.f. sound are fully provided for. Pre-assembly in the factory is still one of the main features of this firm's products.

Wolsey Television Ltd., 43-45, Knight's Hill, West Norwood, London, S.E.27.

LETTERS TO THE EDITOR

The Editor does not necessarily endorse the opinions expressed by his correspondents

" Tape Bookmark "

A METHOD I have been using for "finding the place" on magnetic tapes is to impose a large amplitude subsonic on the tape—about 2c/s from a dippy oscillator for 30 sec. I find about 20V into the recording amplifier, which normally requires 50mV mean, is ample. Where the recording head is fed from an output pentode via a high resistance, shunting the resistance with a $4\mu F$ paper capacitor should be effective.

On fast wind or rewind, although the tape is about in from the playback head, a loud note is heard in the 100-400c/s range, according to the tape speed. By counting these markers, which are placed between each item,

I can find the right place on the tape. A simple switching circuit could be made to operate a device like the selector shown in the article by Price

and Frewer in your April, 1955, issue. The only drawback is that the indexing can only be done on one track, as, although it does not affect the adjacent track in any way, it comes through on fast rewind whichever track is in use. If difficulty is found with erasure, a permanent magnet can be used to remove the last traces of the subsonic.

Coventry.

R. G. WICKER.

FOR office dictation and telephone recording, where it is only necessary to mark the interval between messages, I have found it useful to inject into the head for a second or two a small voltage at 50c/s, derived from the filament circuit, which gives a recognizable signal on fast wind. Manchester. E. S. RUSHTON. Manchester.

Magnetic Tape Characteristics

IT is refreshing to read the article "Does the tape characteristic matter?" in your March issue and still more to note the conclusions you reach. The fact that "it depends on the machine" is only too well known to tape manufacturers but not all machine manufacturers realize it as yet and very few of the users.

It is perhaps going too far to suggest that, if a tape has, in its own right, a characteristic, then so has a mu-metal stamping but the underlying idea is quite logical. There are one or two factors, in addition to those mentioned in the article, which may possibly have influenced some of the characteristics shown, such as optimum bias current (query: were all the runs on any one machine carried out with a fixed bias current?), surface smoothness and tape thickness, although this last factor is perhaps implied at

WIRELESS WORLD, SEPTEMBER 1955

the end of the first paragraph. Differences in top response between machines could, of course, be due in part to different air-gap width of the playback head.

As regards the one specific anomaly you mention, tape No. 4 may be of lower coercivity than tapes 5 and 7 and the bias field strength may be lower on machine (C) than on the other two. As a result the bias value may be nearer the optimum on machine (C) for tape 4 but too low for tapes 5 and 7. At the same time tapes 5 and 7 show good top response on machine (C) as might be expected if they were of higher coercivity and underbiased.

blased. What is puzzling is the pair of curves on machine (C) for tape 6. Were they taken with the tape running in opposite directions or—horrible thought—with the coat-ing in contact and remote from the head? Slough, Bucks. H. G. M. SPRATT.

The Cascode

"CATHODE RAY'S" statement on page 399 of your August issue that a.g.c. would be ineffective if applied to Fig. 1 is incorrect. In fact, the required voltage for any given control is roughly one half that required by Fig. 2. When the valve is used as in Fig. 1, the characteristics approach that of a "straight-mu" type and in Fig. 2 that of a "variable-mu" type. The circuit shown in Fig. 2 is usually preferred since its cross-modulation characteristic is superior. This point is fully discussed in *RCA Review*, March, 1951,

nis cross-modulation characteristic is superior. This point is fully discussed in *RCA Review*, March, 1951, in an article "Use of new low-noise twin triode in television tuners." G. R. WOODVILLE.

M.O. Valve Company.

Cathode Ray writes :- My apology to readers for my misstatement about the cascode, and thanks to Mr. Woodville for correcting it.


Battery-mains Short-circuits

I HAVE had in for repair many battery-mains receivers, and in several cases filament and/or dropping resistor breakdowns have been the result of partial short-circuits due to the battery leads, where batteries are not in situ and mains operation is used, contacting with the metal chassis or components underneath.

Surely it would be a simple matter for manufacturers of these sets to provide dummy sockets in the cabinet material to take these leads, and thereby prevent many unnecessary breakdowns and other complaints?

W. H. JARVIS. Stowe, Buckingham.

427



NEON F.M. TUNING INDICATOF

By

JOHN D. COLLINSON

High Sensitivity with Indication of + or -

O the listener interested in high-quality sound reproduction a frequency-modulated v.h.f. broadcast system approaches the ideal. In contrast to the medium-wave a.m. service, it is difficult to design an f.m. receiver with a poor audio-frequency response. A wide frequency response in itself, however, is of little value if impulse noise is allowed to obtrude on the programme, or if non-linearity distortion in the receiver mangles the signal before application to a " $D_{tot} \ll 0.01\%$ " high-fidelity amplifier.

Both noise and distortion can be kept to low values in well designed and aligned receivers, but the user must play his part in getting the best performance from any given set by tuning it in correctly.

If a receiver is correctly designed and aligned so that the i.f. passband and the discriminator characteristic are symmetrical, and the i.f. signal produced by the received unmodulated carrier is exactly in the middle of the passband, impulse noise will be fully rejected.

The phase-modulated components of the noise, being evenly distributed throughout the passband, correspond to a signal whose mean frequency is that of the midpoint of the passband, so that the discriminator output is zero. If the carrier is mistuned a standing d.c. will appear at the discriminator output which reduces to zero for the duration of the noise. Thus an audio signal will appear proportional to the amount of standing d.c., which in turn is proportional to the amount by which the carrier is mistuned.

Sources of Distortion

Non-linearity distortion can arise both in the i.f. amplifier and the discriminator. If the carrier is mistuned, large deviations can swing the signal past one side of the flat top of the i.f. amplifier passband. Amplitude variations are removed in the limiter stage, but phase changes occur at the same time. When demodulated the audio signal will be asymmetrical, showing the presence of added even harmonics. The discriminator will add its quota of distortion as it is only linear over a limited range

428

on either side of zero output, so that if the carrier is mistuned it must deviate more into the non-linear region.

From the foregoing we may conclude that in the absence of a tuning indicator, the user may resort to two stratagems:— (a) await the passage of an unsuppressed motor-car, then hurriedly tune out its ignition noise, or, (b) tune for minimum intermodulation during loud passages in the programme. With either method, the correct tuning point tends to be elusive, and some form of indicator is essential, if only to stop doubt gnawing at the mind of the technical purist.

As the negative voltage at the limiter grid is proportional to the signal strength, it would appear that it might be applied to a "Magic Eye" in the same manner as the a.g.c. voltage in an amplitude modulation receiver. Tuning for minimum shadow angle should then give the correct tuning point. However, the main requirement of an i.f. amplifier in a

* The Acoustical Manufacturing Co., Ltd.

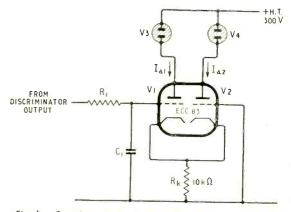


Fig. 1. Complete circuit diagram of neon tuning indicator. V3 and V4 are miniature uncapped neons (Hivac, type CCIIL). These are also available with M.E.S. cap and designated CCI0L.

frequency-modulation receiver is that it shall have a flat frequency response over some 200 kc/s bandwidth; thus the mid-point is indeterminate. Any attempt to get a well-defined peak at the limiter grid will degrade the phase response of the i.f. amplifier, which introduces odd-order distortion in the audio signal. It is therefore necessary to provide a separate high-Q circuit, tuned exactly to the middle of the i.f. passband, to rectify the resultant signal and to feed that to the indicator. This throws a heavy responsibility on the stability of the auxiliary tuned circuit, and such an indirect approach seems unwise.

A better method is to indicate zero d.c. output from the discriminator. Indicating nothing, however, presents its own problems. One of the best solutions is to use a centre-zero meter. This not only shows the correct tuning point, but whether the set is offtune, and the direction in which it is off-tune, without having to alter the tuning control. It has the disadvantage that as the demodulator currents are small, a valve voltmeter circuit has to be used, which together with the cost of the meter movement itself is uneconomical, not to speak of the difficulties of finding a meter which "blends with the *décor* of one's home."

A simple and reliable circuit has been developed (Fig. 1) that gives a visual indication of the correct tuning point which may be interpreted in the same manner as a meter. It consists basically of a cathodecoupled amplifier in which one grid is taken to a reference potential, in this case zero d.c. or earth. The other grid is taken to the output of a Foster-Seeley discriminator. If both potentials are equal, then equal currents flow in both valves. If the potentials are not equal, e.g. V1 grid is positive to earth, then I_{a1} increases, making the common cathodes more positive. The negative potential cathodes more positive. between V2 grid and its cathode is increased, and I_{a2} decreases. The current flowing in each value is indicated by the brilliance of the two miniature neon lamps in series with each anode. With the type of neon specified, the light output is approximately 0.25 lumens per mA.

The human eye is not particularly good at estimating absolute light output, but it is very much better at estimating the relative output between two lights closely spaced. This ability is aided in the circuit arrangement used, as the eye has not merely to compare the brilliance of a light against a fixed reference, but against one varying in the opposite direction (Fig. 2). Thus, by tuning the receiver until both neons are of equal brilliance, a very sensitive indication is given of zero output from the discriminator. In practice the sensitivity of the system can be such that provided *both* neons are obviously alight, the tuning error has negligible effect on the receiver performance.

The indication given by the plain neon lamps is not ideal as the glow surrounds only one of the parallel electrodes on d.c., and when viewed from the side, the random change of glow position is distracting. For this reason it has been found better to view the neons end-on via a low-loss diffusing screen. A suitable material is $\frac{1}{16}$ in opal Perspex (I.C.I. Colour No. 030). When mounted close together the glow from one neon may be screened from the other by a lightcoloured opaque sleeve over the body of the bulbs, the light colour helps to reflect the light forward through the diffusing screen.

The performance is determined by the choice of valve, the common cathode resistor, and the h.t. supply. The standing bias on the valve grids must be

WIRELESS WORLD, SEPTEMBER 1955

chosen so that the current through the neon is limited to about 0.7 mA in the unbalanced condition. The cathode load resistor determines the see-saw action which takes place when the receiver is mistuned. With finite values of μ and R_k the anode current changes will not be equal and opposite, but unbalance is immaterial as it reduces to zero at the working point. In practice the small current demand allows a high value of R_k to be used and this performs the dual function of bias and cathode load resistor.

The components C_1R_1 , whose time constant is comparable to the period of the lowest frequency likely to be encountered, are used to filter the audio

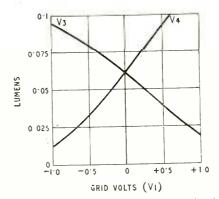


Fig. 2. Light output of neons plotted against discriminator output voltage for circuit of Fig. 1.

signal from the discriminator output. Without this filtering both neons will appear to brighten simultaneously with a heavily modulated signal, thus obscuring the d.c. component.

With the typical circuit shown in Fig. 1 connected to the output of a Foster-Seeley discriminator, there is a clear indication of the correct tuning point within ± 3 kc/s. The only difficulty anticipated was the fact that as the indicators show equal brilliance in the absence of a carrier, it was thought that steps would have to be taken to suppress the indicators when the limiter grid current was low. However, this proved unnecessary as one or other indicator is extinguished before the wanted carrier is heard.

There is no reason why this indicator should not be used with a ratio detector *provided that it is of the balanced type*, but the d.c. output per kc/s of deviation will be considerably less than that of a Foster-Seeley discriminator.

"Band II F.M. Tuner Unit"

ALL the coils specified on p. 374 of this article in last month's issue can also be supplied by Wright and Weaire Ltd. The "Wearite" type numbers are:—

Aerial coil $L_1, L_2 \dots \dots \dots$		757
		758
K.P. CHOKE E3		756
R.F. coil L_4		
Oscillator coil L_5 , L_6	•••	755
Ist i.f. coil L_7 , L_8		751
		752
2nd i.f. coil L_9 , L_{10}		
Ratio detector transformer L ₁₁ , L ₁₂ , L ₁₃		753
		759
I.F. traps L_{14} , L_{15}		

The escutcheon for the EM80 tuning indicator can be supplied by McMichael Radio Ltd.

Toronto Audio Show

Some Personal Impressions

N the North American continent, audio fairs tend to run to a pattern. The recipe appears to be quite simple. Take one or more floors of a suitable hotel. Give the inmates of any of the rooms accommodation elsewhere. Remove the beds and some of the other furniture. Collect several dozen manufacturers, agents, importers, distributors, wholesalers, retailers and others commercially interested in "hi-fi," and persuade them that taking space would be to their advantage. Prepare a catalogue with all appropriate information you can lay hands on, including information which the above manufacturers' agents, etc., will supply. Have a few tons printed and on hand. Advertise on the radio (including television), in the Press and by every other publicity method you can think of, and then, by opening day, you will find that you have an Audio Show on your hands.

It is a fairly safe bet that something unexpected is sure to happen, so it is well to have all routine matters under control well in advance. The Toronto Audio Show was no exception to the general rule.

That part of Canada which includes Toronto looks like the foot of Italy and sticks down into the U.S., is supplied with "the Hydro"—a rather special type of alternating-current at 25 c/s which was adopted when the hydraulic power stations were built at Niagara Falls in the early days of electricity. New sources at 60 c/s are being built rapidly, but are claimed for new outlets in an expanding economy, with the result that many parts of Toronto, including the Prince George Hotel, where the Show was held, are still on 25 cycles.

The problem was tackled by disconnecting the wiring of the two floors used for the Show at the distributing box, and connecting temporary leads to a large frequency converter hired for the purpose. Excellent, all set and the Show ready to open.

Naturally each exhibitor had to be rationed as regards the power he could draw, for every converter has its limits. For some unknown reason, however, the total demand exceeded the safe loading of the converter. Perhaps it was that some exhibitors did not count their illumination as part of the load, or their equipment took more watts than it should, according to its specification. We shall never know exactly what the cause was, but it did not take that converter long

* Voigt Patents, Ltd., London, England, and Sonograph Engineering and Manufacturing Co., Ltd., Toronto, Canada.

By P. G. A. H. VOIGT,* B.Sc., A.M.I.E.E.


to become very hot. The result was that after running for a while, the power would shut off, stay off for five minutes or so and then come on again. The matter was coped with by the second day, but on the first one's most vivid recollection was of waiting in the dark for the power to come on again and give the equipment a chance to continue its performance!

The test of the value and success of an exhibition is measured in terms of how many paid for admission, and even if some of the approximately 4,700 paid admissions represent repeat visits, it seems that on average over 1,000 new visitors came to the Show each day. For many, there can be little question but that this was the first occasion on which they heard reproduced sound of vastly better quality than that from the average radio. From this point of view alone, namely educating the public, the show must be counted a success. What the balance sheet worked out at is none of our business, what matters is that at the first such show in Toronto the public showed a lively interest.

Canadian "Hi-Fi"

Canada, with its population of less than 1/10th that of the U.S., has, by comparison, only a small market without crossing frontiers and getting tangled up in customs complications, etc. The number of truly Canadian firms on the manufacturing side of the "hifi" game is consequently very small. McCurdy Radio Industries do custom work, manufacturing and installing broadcast studio control equipment, etc. Microlab Devices make transcription-type turntables for 25 and 60 c/s supplies, originally for broadcast stations, and now increasingly for "hi-fi" addicts. Dominion Electrohome Industries and the Kelton Company are attacking the domesic "hi-fi" market.

The Kelton speaker system is out of the usual rut and is described as using an acoustic bandpass at low frequencies. The low-frequency speaker has a completely enclosed cavity behind, and another cavity in front from which the sound is radiated via a number of spaced holes. The design is based on a development of the method described by J. J. Baruch and H. C. Lang of the Massachusetts Institute of Technology at a meeting of the Radio Club of America on May 22nd, 1952, and reported on page 30 of the Radio-Electronic Engineering section of *Radio and Television News* for



Fairchild Model 240 pre-amplifier showing "balanced bar" tone controls.



"Isimetric" tape drive mechanism in the magnetic recorder designed by the International Scientific Industries Corporation. The sketch on the right indicates the principle of operation.

July 1952. Both the front cavity and the speaker are tuned to the same resonant frequency, and are over-coupled so as to obtain a bandpass effect. Quite a surprising amount of bass was obtained from a small volume, but it is noteworthy that in their best reproducer two of these were used together, two more speakers were used for the middle and also a tweeter, making five in all.

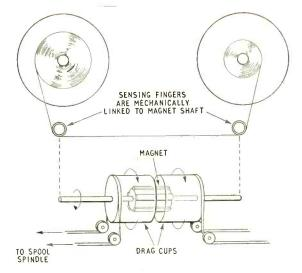
There is no need to discuss the many British components displayed, for W.W. readers will know about these already. Practically all the "hi-fi" household names, Goodmans, Wharfedale, Acoustical (Quad), Leak, Ferranti, Garrard, Connoiseur, etc., are effectively represented here. Williamson-type amplifiers, too, either according to the original circuit, or with the Hafler & Keroes⁺ "Ultra Linear" modification are very popular.

Those readers familiar with U.S. magazines would also recognize the many U.S. "hi-fi" products which were being demonstrated. There are in Canada no currency exchange regulations which make the purchase of U.S. goods difficult; all you need is money!

The majority of U.S. manufacturers still tackle the problem of quality speakers for home use on the same basis as one tackles it for high-power p.a., namely to use different speakers for different frequency ranges. The various possible combinations of "tweeters," "woofers" and mid-range speakers that can now be put together could only be calculated with an electronic computing machine. Since, in most of the 50 or so rooms used for demonstrations, there was a variety of combinations to listen to, it will be understood that the writer came away with no very clear picture. He still remains convinced that there is more in loudspeaker design than just getting the widest possible frequency reponse.

The biggest speaker at the show was undoubtedly the U.S. Electro-Voice "Patrician IV." The writer cannot really quarrel with the idea that a speaker should be 62in high, for he designed one of exactly that height two decades ago, but this "Patrician" is 39in wide across the front! It uses one "woofer" driving a folded horn, two speakers for the next range, one for the next, and then a "tweeter," i.e., a total of five, all horn loaded. There is much that can be done with about 35 cu ft in hand. The writer can vouch for the floor-shaking ability of this speaker with suitable organ music, for he was on duty in the room set at the disposal of the Society of Music Enthusiasts, while a firm demonstrating a tape machine with organ music had one of these speakers operating in the room immediately below! Incidentally the price here,

† Audio Engineerlng, Nov. 1951.



allowing for customs duties, 10 per cent sales tax, etc., is just over \$1,000 or about £364 at the present rate of exchange.

There were speakers in all kinds of cabinets and enclosures. In some cases panel resonances were killed by damping and in some by rigidity of construction. In one case, this rigidity was achieved in a very simple manner indeed, by using a barrel with the speaker set in the side, and some internal damping material to diminish air resonances. The fact that the name of the distributor of this item is Mr. Bier is purely coincidental!

Amplifiers and pre-amps. of all kinds and with varying numbers of knobs were to be seen. In some cases, notably Quad (British), Philips (Dutch, branch plant in Toronto), National, and Fairchild (U.S.), considerable trouble had been taken to make their product look attractive and not like some piece of experimental equipment out of the lab. The Fairchild pre-amp. used an exceedingly neat way of disguising two of the knobs. Part of the decorative trim is a transparent horizontal strip divided into three parts. The two ends are attached to the bass and treble tone control spindles and the recommended procedure is to find by experiment the preferred setting for these controls, then to withdraw the levers and replace them so that they are in line with the horizontal strip. If for any reason the controls are altered, this is obvious, for they are then no longer in line, and in fact indicate the change in the response curve.

On the Philips amplifier there was also an indicator of response. It consisted of a horizontal white line behind a transparent panel. As the bass and treble control knobs were turned, the appropriate end of the line curved up or down to show how the response had changed.

New Tape Drive

Tape machines were there in great variety. With but one exception, they seemed to be along the orthodox lines. The exception, by International Scientific Industries Corporation, a U.S. organization, was not then in commercial production. The designer of this machine must, at some time, have said to himself, "I don't like the mechanics of ordinary tape machines, let us throw the book away and start again."

Most tape machines also have something which slips

in the drive to the take-up reel though when this "slip" occurs in an electric motor it may not be obvious. Fundamentally the take-up reel needs a low torque, higher speed drive when empty and a higher torque, lower speed drive when full, with a smooth automatic transition from one to the other as the reel fills up. At the time when the take-up reel is empty, and the supply reel is full, the pull of the tape there acts well away from the reel axis and so exerts maximum torque. The brake also has to be stronger at this stage than later on when the reel is not so full. As the supply reel unwinds its speed increases, while the torque due to the tape tension drops. The ideal brake should adjust itself to suit these continuously varying conditions.

The "Isimetric" drive provides both the varying torque and the varying brake action in an elegantly simple way. The primary drive is a toothed permanent magnet rotor, driven from the main capstan motor. The magnet is enclosed by two "drag cups" which are coupled to the spool turntables by driving belts. Eddy currents induced in the cups tend to make them follow the rotation of the magnet, and the torque exerted depends upon the degree of overlap between cup and magnet. The position of the magnet relative to the two cups is controlled by "sensing fingers" which take up positions depending on the angle at which the tape leaves and enters the supply and takeup spools.

An additional manual control puts in extra motional "bias" of the magnet position, so that when both reels are half full one reel, the take-up reel, has more torque than that on the braked reel. To reverse the tape direction the bias is applied in the opposite direction. Torque is thus maintained all the time on both reels, but superiority of torque can be transferred from one reel to the other by moving the control. Very rapid reversals of tape direction are therefore possible without "spilling" tape all over the place; this should please those who need this facility for editing work. They will also appreciate the control over the tape by operating with the bias knob in a nearly balanced position when the tape can be made to move very slowly, the instant reversal feature still being retained.

A separate motor is used to drive the capstan, and is of "inside out" construction, in that the inner part is stationary while the outer part rotates. The motor thus acts as its own flywheel. These are the main features, but other minor ones have been worked on with equal care, in fact the writer was told that the last year has been spent on simplifying the machine. It is most certainly out of the rut, and we may wish those responsible the best of luck, for there are not enough enterprising people in this world.

"Second Thoughts on Radio Theory"

OUR contributor "Cathode Ray" needs no introduction to regular readers of Wireless World, for he has been writing in the journal now for over twenty years. To others it should be explained that he is an author who adopts a sympathetic and informal approach to radio theory, expounding in his own way the sort of things the textbooks either miss out altogether or deal with in a dry and stereotyped manner. A book has now been produced containing a selection of over forty of "Cathode Ray's" articles—and many of our readers will say it has been long overdue It constitutes an entertaining textbook for the beginne in radio and a first-class refresher course for others The selected articles are mostly on elementary topics dealing with basic electrical ideas, circuit element and techniques and circuit calculations; but, as the author himself says, the more elementary the subjects are, the more important it is to get clear ideas or them. Any errors or obscuritics in the origina articles have been removed and there are additiona summaries, diagrams, cross-references, questions tc work out and, of course, an index—making in all a tota of 409 pages and 266 illustrations.

of 409 pages and 266 illustrations. "Second Thoughts on Radio Theory" can be obtained from any bookseller at 25s or direct from our publishers at 25s 8d by post.

CLUB NEWS

Birmingham.—"High Fidelity Sound Equipment" is the subject of the talk to be given by C. H. Young (G2AK) to members of the Slade Radio Society on September 2nd. At the next meeting (16th), which will be held at the Aston Technical College, Ettington Road, Birmingham, 6, and for which tickets must be obtained from the secretary, the Osram 912 amplifier will be demonstrated. On September 30th Dr. P. D. Whitaker, of Birmingham University, will speak on "The Application of Electronics to Research in Nuclear Physics." Except where otherwise stated the meetings are held at 7.45 at Church House, High Street, Erdington. Sec.: C. N. Smart, 110, Woolmore Road, Erdington, Birmingham, 23.

Bradford.—A joint meeting of the Bradford, Leeds and Spen Valley clubs will be held on September 27th at Cambridge House, Bradford, when Dr. M. J. Heavyside (G2QM) will speak on aerials for short spaces and short-waves.

Coventry.—The annual general meeting of the Coventry Amateur Radio Society will be held at 7.30 on September 26th at the Society's H.Q. at 9, Queens Road, Coventry. Sec.: J. H. Whitby (G3HDB), 24, Thornby Avenue, Kenilworth, Warwicks.

Edgware.—Meetings of the Edgware and District Radio Society are held on Wednesdays at 8 o'clock at 22, Goodwyn Avenue, Mill Hill. The next session's programme includes talks on a variety of subjects and practical evenings especially for beginners. Sec.: E. W. Taylor (G3GRT), 99, Portland Crescent, Stanmore, Middlesex.

Edinburgh.—The opening meeting of the 1955/1956 session of the Lothians Radio Society will be held at 7.30 on September 8th at 25, Charlotte Square, Edinburgh, 2. Meetings are held on alternate Thursdays. Sec.: J. Good (GM3EWL), 24, Mansionhouse Road, Edinburgh, 9.

Glasgow.—An effort is being made to start a group of the British Amateur Television Club in Glasgow. Interested readers should communicate with J. W. Bruce, 15, Dowanhill Street, Partick, Glasgow, W.1.

B.A.T.C.—As already announced, the British Amateur Television Club is holding a convention at the Bedford Corner Hotel, Tottenham Court Road, London, W.1, on October 1st. Admission is 5s. Particulars are obtainable from D. Reid, 4, Bishops Road, Chelmsford, Essex.

QRP.—The closing date for entries for the portable equipment contest, organized by the QRP Society, is September 30th. Details of the contest, which is open to nonmembers, are obtainable from John Whitehead, 92, Rydens Avenue, Walton-on-Thames, Surrey.

Language Translation by Electronics

Novel Application of Digital Computing Machines

By J. P. CLEAVE,* B.Sc., Grad. Brit. I.R.E., and B. ZACHAROV,* B.Sc., Grad. Inst.P.

The idea of using digital computing machines for the translation of languages was first suggested by Dr. A. D. Booth of Birkbeck College in 1946. An automatic translation project is now under way at the college research laboratory, and this article discusses the problem in the light of the experience gained so far. It illustrates the present trend towards the use of computers more for processing information than for straightforward calculation alone.

ITH the advent of mechanical calculating machines it became possible to obtain solutions of problems other than mathematical in an automatic fashion. One such problem was the automatic translation of language-the general idea being to code the words into numerical form and cause the machine to operate on these numbers in a certain routine to which the translation process can be reduced. It was only with the development of electronic digital computers, however, that results could be obtained in a reasonably short time and without excessive reference to data stored externally to the machine. In principle a computing machine is capable of automatically translating languages to any required degree of refinement, although at present there are severe limitations owing to the small amount of internal storage space for information that is generally available in the machine.

The obstacles that limit the scope and refinement of electronic translation are not, however, insuperable. We can, for example, by employing a human agent to edit the material passing into and out of the machine, obtain results which could only have been obtained automatically with a more complex mode of operation

Essential features of the Birkbeck College computer to be used for translation. Containing some 400 valves, it works on the serial principle and has a basic p.r.f. of 80 kc s. Operations equivalent to addition and subtraction are done in about 400 microseconds.

WIRELESS WORLD, SEPTEMBER 1955

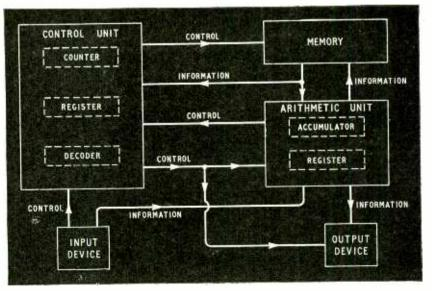
or on a computer of more advanced kind than exists at the present time.

The aim of electronic translation is not to produce a literary masterpiece (though this is theoretically possible with a large enough machine) but to give a more or less semantically and syntactically correct translation of the input text, and in particular to render the vast amount of foreign scientific literature now available intelligible to the scientist. Even very rough translations can be of value here, since they allow the specialist to examine briefly the documents in his particular field of study and to pick out those of special interest. These can then be submitted to a human translator for a more exact rendering.

Restricting the aim of electronic translation to the provision of scientific information simplifies the process by removing questions of style (and so reducing the difficulties of idiom) and by limiting the size of vocabulary. The practicability of the scheine depends, first, on the extent to which the process of translation can be formalized, and secondly, on whether the formalized translation process can be adequately expressed in terms of the "orders" available for controlling the computing machine. It is necessary, in fact, to compile a complete "program" of machine instructions that will carry out sentence analysis and selection of words.

To translate a foreign language it is necessary to have a knowledge of the syntax of the foreign language, a dictionary, and a knowledge of the syntax of the "target" language (meaning, of course, English in this country). The dictionary is a list of foreign

* Birkbeck College Electronic Computer Laboratory.



433

language words and their "target" language equivalents, together with grammatical notes indicating possible syntactical functions of the foreign language words. It should also contain a list of contexts in which the foreign language word has a special meaning; for example, the German "unter" is entered in a standard German-English dictionary as follows:

unter (1) preposition: under, below. ~uns: among ourselves.

- nicht~ein Pfund: not less than one pound.
- (2) adjective : lower, under, inferior.
- (3) prefix: under, among.

A knowledge of the foreign language syntax enables one to decide what are the grammatical functions of the foreign words (whether nouns, verbs, prepositions or what) and hence which blocks of words function as subject, direct object, indirect object, etc. in a sentence or clause. The knowledge of the "target" language syntax permits the rearrangement of the translated foreign words blocks into the appropriate "target" language order and the appending of necessary syntactical word endings.

Mechanized Translation Procedure

With these basic sources of information, then, it is possible to lay down in outline a definite procedure for the translation in terms of mechanical operations. First, it is necessary to determine the grammatical functions of the foreign language words. This is done by reference to the dictionary and is easy to systematize in a computer. The dictionary information about the possible grammatical functions of the word under consideration can be made to initiate an examination of a small context, say one word on either side, to resolve the ambiguity. For example, suppose "unter" (see above) occurs in a German sentence and we wish to decide whether it is an adjective or a preposition, then the words immediately following will settle the point. Thus, if following "unter" there is a group comprising an article or possessive adjective, an adjective, and a noun, with accusative or dative case endings, the "unter" is used here as a preposition.

The second part of the translation procedure is to determine the meanings of the words. Here we meet the problem of ambiguity in its largest form. It is closely connected with the problem of idiomatic usage, but this narrower difficulty is more easily disposed of, for a note in the dictionary can indicate that there is an idiomatic use of the word and thus lead to a set of operations for searching the context to see whether the conditions for the idiomatic use are present.

The next step is to identify groups of words which behave as one unit in a sentence. For instance, a noun together with its modifiers behaves as one unit. To determine these blocks of words the context of each word of the foreign language must be examined for grammatical patterns, and two blocks in juxtaposition will have to be distinguished by considering case endings. Then, with the word blocks found it is relatively simple to decide which are the clauses of the sentence on the basis of the occurrence of punctuation marks, conjunctions, etc. and also by the order of the word blocks.

Finally, the last stage of the procedure is to give the "target" language equivalents of the foreign language words in accordance with the analysis described above. This involves two things. First, adding the correct word-endings. This is a simple procedure according to the rules of the "target" language since the sentence structure and grammatical function of each foreign language word have already been determined. Secondly, arranging the "target" language word equivalents in the conventional word order of that language. This is an entirely mechanical operation once the clauses of the sentences have been identified.


Computer Facilities

To summarize all this briefly, the basic operation involved in translation can be reduced to: (a) comparing incoming words with the dictionary entries, (b) recognizing patterns of words or characters (as in idioms, word blocks, etc.) and (c) transferring information to and from a store (as required in the operation of searching the context of a word to find the presence of the other words used in the idiom). The next question to consider is how these operations can be achieved with the facilities available in a computing machine.

Despite variations in detail, all electronic computers have the following three main types of facility: (1) information manipulation (such as the ability to shift information to and from the various storage systems), (2) arithmetic operations (such as addition and subtraction) and (3) what is known as "conditional transfer" (to be described below). These facilities are quite adequate to perform the basic operations of translation. In terms of actual "hardware," the digital computer has, in general, four distinct sections: a "memory" in which information can be stored; an arithmetic section in which operations are performed on the stored information; a control section which specifies what operation is to be performed (and, just as important, when); and terminal devices which enable data to be fed into the machine and by which the machine can display the results of its operations.

The first problem is how to code the words to be translated into numerical form and feed them into the machine. One convenient way is to deal with each letter of the words separately. It is then possible to use a teleprinter as the input device, for as each letter key is depressed it produces a pattern of holes and spaces in a paper tape corresponding to the "0" and "1" digits of a number in binary notation. The paper tape can then be fed through a "reading" device which converts the holes and spaces into corresponding sequences of pulses and blank periods suitable for use in the computer. Decoding the translated text from the output of the machine is simply the reverse of this process, and here it is possible for a "receiving" teleprinter to be operated directly from the emerging sequences of pulses.

Once having decided how the words are to be coded in numerical form it is easy to see that they can be stored as groups of binary digits in the computer "memory" system, for example as states of magnetization on oxide media or as states of operation in flipflop devices. This "memory" can be a magnetic drum, a system of acoustic delay lines, an electrostatic store or any other device, but the major requirement is large capacity; very quick access to any word is not necessary. At the moment only one type of store, bearing in mind the question of cost, fulfils these requirements. It is the magnetic drum, and this is in fact used on the digital computer in Birkbeck College Electronic Computer Laboratory. Here approximately 8,000 words may be stored, and clearly several such



This magnetic drum storage system of the computer will contain the dictionary information necessary for translation.

drums could be used. It is this "memory" system of the computer which contains the dictionary used in translation. All the foreign language words likely to be required are stored in one set of positions on the drum while their "target" language (or English) equivalents are stored in another related set of positions. The "memory" also contains the complete set of instructions (known as the "program") for the translation process, each instruction being represented by a group of 32 digits recorded on the drum.

"Arithmetic" Operations

To see how the arithmetic unit operates in the translation process we can examine how an incoming word is compared with words stored in the dictionary incorporated in the "memory." The stored words can be fed out sequentially from the "memory" and subtracted from the incoming word. When zero is sensed from the result the incoming word is clearly coincident with the word just subtracted, and the signal so produced can be used for initiating the next part of the program, which in the simplest case is the selection of the appropriate "target" language word from the "memory" dictionary. This operation is a very easy and rapid one for a computer. Another way in which the arithmetic unit may be used is in either separating "stems" from "endings" (subtraction) or joining them. This process would be particularly useful when dealing with highly inflected languages, such as Russian and Latin, where it would be com-venient to store stems and endings in the mechanized dictionary.

A very useful facility is the "conditional transfer" mentioned above. This is a control method which allows the program sequence to proceed in one of two

channels, depending on whether the most significant binary digit of an incoming number is a "0" or a "1." This can be very usefully applied in translation processes in which the sequence of operations depends on recognizing any given configuration of digits in the number representing a word or part of a word. Many machines have other conditional control facilities which are similar in that they allow the sequence of operations to proceed in either of two channels provided a given condition is satisfied or not. Such a system could recognize, for example, whether a certain storage device had all "0s" or all "1s" filling it.

Specialized Dictionaries

The size of store necessary to contain the total vocabulary for a non-technical translation would be extremely large. The number of terms used in specialized branches of science, however, is considerably smaller than that required for general literature. Consequently, by limiting the automatic translation to a particular branch of science, the dictionary can be reduced to a size manageable by present techniques of storage. Besides reducing the size of vocabulary, concentration on technical literature reduces the problem of ambiguity. And by further specialization on, say, a particular branch of mathematics, ambiguity of technical terms within that branch is lessened. For technical translation, then, a mechanized dictionary must be compiled in two stages : first by collecting together the general language of mathematics, that is, the language common to all or most branches of mathematics, and secondly by assembling a glossary of all the technical words in the particular branches of mathematics. The translation of a paper, on, say group theory would thus be preceded by feeding into a computer a dictionary of the general language of mathematics and a glossary of group-theory terms.

Not every case of ambiguity with a word can be resolved simply by reducing the vocabulary or referring to a small context. For instance "Ableitung" in German means "derivative" or "deduction." The first translation occurs so frequently in many branches of mathematics that it would be safe to consider it a general mathematical term along with the second meaning. And it will not always be possible to decide by reference to the immediately preceding word which meaning is intended, for example, "zweite Ableitung" can mean "second derivative" or "second deduction" and both these phrases could occur in mathematical literature. Resolving this type of ambiguity is difficult and could possibly be done by reference to the context of the complete sentence. Failing resolution of ambiguity, all possible meanings could be printed, leaving the specialist in that particular branch of mathematics to decide the issue.

Enough has been said now to show the nature of the problem. Various projects are under way in America and in England, notably at Birkbeck College. On the engineering side research is directed towards the construction of "memories" which are large and also permit quick access to the stored data. At the same time, devices for the automatic recognition of printed and spoken material are being developed. On the linguistic side, the problems are to construct a "program" for each language to be translated into English and to build glossaries of suitable technical terms for the various interested branches of science.

Etched Foil Printed Circuits

With Particular Reference to Photomechanical

Methods of Production

By H. G. MANFIELD*

FOR the production of identical circuit patterns in large quantities, printed wiring is becoming increasingly popular. At the time of writing, only wiring is being attempted; the printing of component parts, with the exception of r.f. coils and low-value capacitors, is still a long way off.

The etched foil method appears to offer more advantages than other methods, and is more easily scaled down for use in laboratories and in pilot plant production. Basically, this system uses a thin copper foil, usually between 0.001 and 0.002in thick, bonded to an insulating material; this may be practically any type of laminate but, as it needs to be machined, cut and punched, synthetic resin bonded paper (s.r.b.p.) is almost universally used. Special circuits may need either a base material suitable for use at higher temperatures than s.r.b.p. or one possessing better dielectric properties (lower permittivity and power factor). The printed circuit pattern is impressed on to the copper in acid-resisting ink (the resist) and all the unwanted copper is removed by etching in a weak acid.

Methods of Printing.—The word "printing" is used in a loose way when discussing "printed" circuits. Sometimes real printing methods are used, such as the offset-litho or the silk-screen, but photography is often used to produce the same result, and, although this is hardly "printing," the method is very similar to that used in making printing plates of the "line" or "half-tone" variety.

A few words about the non-photographic methods will show the relative merits of each.

Offset-Litho Methods .- When a large quantity of printed circuits is required, the offset-litho method is probably the most suitable way of producing them. The work is done by specialist printers using a flatbed machine over which a roller travels from end to end. The printing plate is made by a method very similar to the one to be described in detail, but it is made on an aluminium sheet which has been lightly roughened or "grained." The prepared plate is placed on the bed of the press where it is first inked and then traversed by a blanket roller, usually of rubber, which transfers its inky pattern to the copperclad laminate. The layer of ink transferred from the printing plate to the laminate is very thin and would not in itself stand up to the acid which is later used to remove all the unwanted copper, leaving the pattern alone on the insulated base. A layer of powdered bitumen or resin is brushed or blown on to the inky pattern and adheres to it. This is fused by heat to form a reinforced layer that will resist the acid etchant.

This process is carried out by skilled printers using standard methods and equipment, as used in the quantity production of nameplates, etc. It is not possible to scale it down to laboratory proportions.

Silk-Screen Methods.—The silk-screen method of printing is extensively used for the production of large-sized prints, e.g., posters. It is attractive for printing circuits because of its general use in the radio and electronic industry for the printing of dials, scales, etc. Circuit and nameplate printing both use non-absorbent base materials—an essential difference to printing on paper. The method of production may be scaled down for use in the laboratory and it is quite economical for the making of a few prints, but several hundred may also be made in the same way.

The silk-screen consists of a fine woven material either of silk or fine wire, which is stretched tightly over a wooden or metal frame. The pattern is made into a stencil by photographic means and this is attached to the silk, leaving holes only where the pattern is required, all the rest being blanked out. The laminate is placed under the screen, ink is poured on one end and transferred to the other by means of a square-cut rubber squeegee. In this way the ink is forced through the holes in the stencil and forms a pattern on the laminate. The inks used for silk-screen work are very viscous and, as a thick layer can be applied, they are, when dry, good acid resists.

Limitations of Offset-Litho and Silk-Screen Methods.—Apart from difficulties in production which have already been mentioned, there are technical reasons why both the methods discussed are unsuitable for certain electronic circuits. The most serious limitation is in the degree of fine detail that can be obtained by their use.

In a large number of circuits, fine detail is not necessary and it should be part of the design to eliminate unduly narrow lines and spaces, but when these cannot be avoided, or when coils must be printed, photographic printing methods must be used.

Photomechanical Methods.—Printing on metals is not done by the same means as is used in portrait or landscape photography, neither are emulsions stripped from plates and transferred to metal surfaces. The process is to deposit a photo-sensitive material on to the plate, then expose and develop it.

When making printing plates or blocks, the base material is metal and is able to withstand heating, which hardens the coating material and greatly improves its acid resistance. In addition, the etching is only carried on for a fraction of a mil (thousandth of an inch)—in the trade a "deep etch" is 0.0005in. For circuit printing, the copper must be etched right through and, as it is usually about 0.0015in thick, this may take 10-15 minutes or more, according to the density of the etchant and its temperature, and on the degree of agitation.

^{*} Radar Research Establishment, Ministry of Supply

Numerous ways are available for producing the image. Some are wrapped in trade secrecy, others use proprietary methods—often called "cold-tops" to distinguish them from the processes where heat is required. Many of these have been tested over a period of several years and some have proved unsatisfactory; others are temperamental and require rigid control of room humidity. Two methods will be described; neither uses proprietary materials, and both have given consistently good results over a period of time.

Preparation of Drawings and Negatives.—Before printing on the laminate a negative is required, and this is made from a drawing of the circuit pattern which is to be produced. A drawing in Indian ink on white cardboard has been found reasonably satisfactory. It is made four times the size as this allows the draughtsman to draw thick lines and when working to his normal tolerance of ± 0.005 in, the final result will be within ± 0.00125 in, which is sufficiently accurate for all but the most intricate designs.

To avoid work in the drawing office a novel method of producing master prints has been developed, which is only applicable when the circuit is to be printed on a standard-sized board with terminations in fixed places. When used it enables the circuit designer to

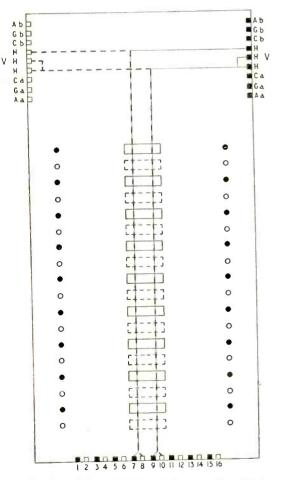


Fig. 1. Typical foundation pattern for use with white-onblack laminated paper for producing master circuits by engraving.

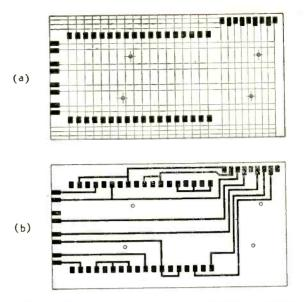


Fig. 2. Engraving sheet (a) with terminations and grid pattern cut to receive "wiring" in the form of tape strips,(b).

lay up a master in a short time, knowing that when photographed it will be precisely to size and that the terminations will be correctly placed. With the double-sided board, registration between opposite sides is very important and is quite difficult when using drawings, as paper and cardboards are dimensionally unstable.

The circuit layout is made on a sheet of paper on which a standard basic pattern is printed by a duplicator. The lines are pencilled in, either in different colours for each side or in solid and broken lines (Fig. 1).

The system is to use engraving sheet, a three-ply laminate of a black sheet between two white or a white sheet between two blacks. The former is generally used and the standard terminations are engraved out, leaving dense black squares or circles on a white background. Surface shine is eliminated by rubbing down with fine glass paper to a matt finish. A grid pattern is marked on the surface to guide the tapes which are used to produce the wiring pattern (see Fig. 2 (a)). The whole sheet is marked out and engraved on a milling machine; the work can be done very accurately. The pattern is four times full size.

When completed, the pattern is transferred to the engraved sheet by means of adhesive cotton tape, known as photographic masking tape. This has a dull, unglazed finish that prevents shine on the photograph. It is obtained one inch wide and slit to 0.2in as the wiring is of 0.05in width, four times up in size. This tape adheres well to the engraving sheet and can be used over and over again as it retains its adhesive properties. The engraved sheet complete with its pattern of wiring is shown in Fig. 2 (b).

A circuit made by the method described is shown in Fig. 3. It consists of a double-sided laminate on which the standard components are assembled and held in turret lugs. Two double-triode wire-ended valves are fixed to the board with special clips. The whole sub-unit has been designed especially so that it can be made by semi-automatic means, and all the

joints are made by dip soldering. Only the edges of the board are immersed in the solder, joining the copper foil and the components to the tags.

Photography.—The drawing on engraved sheet, when completed and checked, is mounted on an easel and photographed to correct size. This is easily done with a process or studio camera as the image is projected on to the ground glass focusing screen and measured with a ruler. If a special process camera is not available and a studio type is used, it will be important to ensure that the drawing, lens and focusing screen are all perfectly square and parallel to each other or the pattern will be distorted.

The choice of negative is limited by the need of a very "contrasty" picture giving complete transparency of the pattern on a completely opaque background. Two photographic suppliers have recently introduced a range of extremely contrasty negatives which are available in various sizes both on film and on glass. These negatives (Kodak "Kodalith" and Ilford "Formalith") are developed in special developers (known by the same name as the plates). They require a long exposure as the emulsion is very slow, but the result is ideal for photomechanical purposes as the whites are transparent and the black very dense, needing no reduction or intensifying as do most process plates and films.

The choice of plates or films is governed by the final requirements and the available equipment. For maximum stability and the maintenance of close tolerances, glass plates are preferred, but these often fail to make intimate contact with the laminate, when making the contact print. Films can be backed up close to the base and if a vacuum printing frame is available, intimate contact is made, giving the finest reproduction of the original pattern.

We will assume that the plate or film negative has been made and has been retouched where necessary to fill in any pinholes.

Printing on the Laminate.—The copper-clad laminate is usually made of paper impregnated and bonded with phenol-formaldehyde (s.r.b.p.) but it may be of glass cloth impregnated with polyester, epoxy or silicone resins. In any case, the copper foil is bonded to one or both faces by various proprietary methods, some patented by the laminators.

The poorness of the bond was largely responsible for the long delay in realizing the initial basic ideas behind etched foil. Modern materials have the copper foil bonded well enough to withstand a peel test on a 1-in strip of up to 25lb at room temperature, and stable enough to withstand dipping for 3 or 4 seconds in a bath of solder heated to 250°C.

When received from the manufacturers the copper faces are greasy and oxidized. They are cleaned either by wet abrasion with a brush, water and pumice powder or, if the surface is not pitted or porous, by chemical means with or without the passage of current (cathodic etching). The surface must be clean enough to maintain an unbroken film of water when wetted. When thoroughly clean and degreased, the board is ready for the application of the photo-sensitive coating.

Coating Solutions.—Two types of photo-sensitive coatings will be discussed. One, a single coating, requires reinforcing with ink before it becomes a sufficiently strong acid resist. The other, a double coating, stands up to the etching bath without reinforcement. Each has its advantages and disadvantages, which will be discussed later.



Fig. 3. Sub-unit using printed wiring and dip soldering, made from the master diagram of Fig. 2.

Single Coating Method.—The solution, which is water soluble, is made as follows: Take 70 grams of egg albumen and dissolve in 250 c.c. of warm, distilled water at about 35°C. When dissolved, add 111.5 grams of ammonium dichromate followed by 7 grams of ammonia, 0.88 specific gravity. Make up mixture with distilled water to 560 c.c. Filter through a No. 41 filter paper to remove particles.

The filtered solution is poured on to the clean copper face of the laminate and whirled until dry. The whirling may be done with a hand-operated tool like a hand drill with a rubber suction cup instead of a chuck, or on a modified gramophone motor and turntable, rotating at about 100-120 r.p.m. Commercial whirling machines are available for production quantities. The motor-driven types are best as the rotation is at a controlled and repeatable speed. If it is required to speed up the process, slightly warmed air may be applied from a hair-dryer or by other means, but it is important that the coating should not be overheated at this stage.

As there is a build-up of the coating at the edges of the plate an oversized plate is used; in other words, the pattern is smaller in size than that of the board which is being coated.

When dry the coating presents the appearance of a glossy yellow film that is even and non-tacky. It is not sensitive to any normal lighting except strong sunlight and to ultra-violet light, so the coating may be made in a well-lit room excluding sunlight.

The plate is placed in contact with the negative, emulsion to coating. Both are put in a printing frame —preferably of the vacuum type, but good work has been done with the ordinary type used to make contact prints. The exposure is made to ultra-violet light from either an arc-lamp or a high pressure mercury vapour lamp. If the negative is really opaque it is impossible to over-expose it, but as lamps produce heat, it is possible to overheat it. Four to six minutes with an arc lamp and 10 to 12 with a mercury vapour lamp are generally correct. Under-exposure must be avoided or the image will peel off during development.

On removal from the frame, the image will be seen as a dark pattern where the light has hardened the coating in those places not covered by the lines in the negative. The laminate is placed face upwards on a flat surface and a small pool of lithographic developer ink (a black, oily liquid) is poured on its centre. The ink is swabbed over the surface as quickly as possible with cotton-wool several pieces of which could be used in order to get a very thin film of ink remaining on the copper surface. The object is to remove as much ink as possible in the shortest time as it is quick-drying, and too thick a film will make the subsequent development very difficult.

The inky film is dried with warm air and thoroughly wetted under running water. Those parts of the image that were covered by the opaque parts of the negative will wash away leaving the pattern showing in the copper base. Sometimes, parts of the coating require light rubbing with cotton wool to clean up the surface, but when the process has been carried out satisfactorily the running water will suffice to develop out the image. When fully developed, the plate is dried by hot air; this time the heat is beneficial as it hardens the ink layer and so increases its acid-resisting properties.

As described, the ink layer will stand up to the etching solution long enough to remove all the unwanted copper, but as it never really dries and if both sides of a board are to be prepared for etching further initial treatment of the first side is necessary. This is quite simple, merely being the pouring over its surface of a powdered bitumin or resin (the latter known as Dragon's Blood). The powder adheres only to the sticky ink and by tapping smoothly on the side of a bench or by washing in water, all the surplus is removed from the copper. This layer of powder must be fused by heating. The resin requires about 2-5 minutes' treatment at 100° C, either in an oven or by the application of infra-red heat; the bitumen fuses at a higher temperature, which is found by experiment.

When the process is complete, the resist pattern is very hard and practically scratch-proof so the reverse side of the board may be coated and processed exactly as for the first side. When finished, the placing of the board edgewise into the etchant will remove the unwanted copper from both sides at once.

Circuits treated as described have withstood 4-5 hours in a bath of ferric chloride of 1.38 s.g. at 25°C.

Double Coating Method.—In the method already described, the single coating must be light-sensitive and also acid-resistant; this limits the choice of materials that can be used—most of them are based

on a colloid such as albumen, fish glue, gelatin or gum arabic.

The separation of the light-sensitivity and acidresistant properties allows a stronger base to be used, whilst the light-sensitive material has only to resist the solvent for attacking the base—in other words, the first layer is acid-resisting and the second is made into a stencil through which a solvent removes the underlayer where required. The process is carried out as follows:—

A cellulose nitrate lacquer is coated on the cleaned copper face of the laminate. Whirling is unnecessary as the solution, thinned to double its volume with acetone, is poured on to the centre of the plate and allowed to flow over its entire surface. It dries quickly and as it is dyed red, the smoothness of the coating is easily checked.

When dry, the plate is coated with the albumen solution exactly as used in the single-coating method. It is exposed to the arc or ultra-violet mercury vapour lamp through the negative and is developed in water after exposure, instead of being inked up as described previously. As the albumen solution is almost colourless, it is difficult to see it on the surface of the lacquer, but as it is dried with hot air the image appears, only to disappear when it is completely dry. The albumen coating solution could be dyed but the need for this has not occurred in the experience of the author.

The lacquered plate is now covered by a stencil of albumen in the circuit pattern. If a solvent is now poured on its face, all the lacquer will be removed except where it is covered by the albumen coating. Many solvents may be used—propyl alcohol is effective but most are too quick in action and some attack the stencil. A slow acting and very effective solvent is polyethylene glycol—a liquid rather like glycerine in appearance and consistency. A small quantity of this is poured on to the plate and lightly swabbed with cotton wool. All the unwanted coating comes away, leaving the image ready for acid etching. No heating is required or is desirable, as the lacquer is easily crazed by overheating.

This method is satisfactory for single-sided circuits but it is impracticable to coat one side of the laminate without getting any of the lacquer on the reverse. It provides a stable image that is non-tacky and quite tough and so able to withstand handling without being easily damaged.

Etching the Copper.-Although nitric acid has

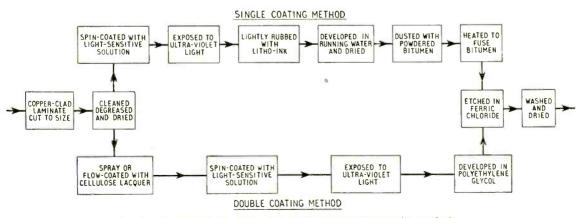


Fig. 4. Comparison of single- and double-coating photographic methods.

WIRELESS WORLD, SEPTEMBER 1955

439

been used by a few people, most use ferric chloride as an etchant. Practically all workers in the printing trade use it because it gives a slower, more easily controlled etch without bubbling. When copper is attacked by nitric acid, hydrogen is liberated; this bubbling through the liquid can lift the acid-resistant pattern.

The ferric chloride may be obtained as lumps which are dissolved in water by the user or, more conveniently, as a liquid of about 1.38 s.g. When making a new bath, some 5 per cent or so of old etching fluid should be added to it as this increases its cutting speed.

Etching machines are available for large-scale work, but for laboratory purposes a photographic developing dish made of china is adequate. The single-sided board is immersed face downwards so that the copper silt which is cut away by the etchant falls to the bottom of the bath. Double-sided boards are, as already stated, placed edgewise in the bath and in each case the dish is agitated in a similar way to that used in developing a normal photographic plate.

Warming the bath to about 30-35°C speeds up the process, which can often be completed in about 7-10 minutes. Some machines will etch through 0.001in of copper in three minutes, but the resists that have been discussed are extremely durable and, when necessary, the boards may be left untouched, if the bath is at room temperature and unagitated, until the final cleaning of copper which may take about an hour.

After etching, the board is thoroughly washed in warm water to remove all traces of acid and then the resist pattern may be removed with a solvent turpentine or white spirit for the bitumen or resin, acetone for the cellulose lacquers. Where the bitumen or resin has been well fused, abrasion of its surface, with water and scouring powder, may be necessary to clean up the exposed copper circuit. It is advisable to dry the laminate in an oven for about half an hour at 100°C to remove any water that has been absorbed during processing. This is particularly important when low-grade punching materials have been used as a base for the copper foil.

Comparison of Single- and Double-coated Methods.—It has already been stated that the double coating would be difficult to apply to double-sided boards, but apart from this fact, the following points should enable a choice to be made between the two methods.

There are more operations when using the single than when using the double coating (see Fig. 4) and it requires less manipulative skill to carry out the latter. The application of the cellulose lacquer is very simple and the albumen coating is applied in each case, so the process is common to both methods. A certain dexterity is required when inking up the albumen-coated plate; too thin a layer makes a poor acid resist and too thick a layer makes the development of the image difficult. Following up with powdered bitumen or resin is probably best done by dipping the board into the powder and washing away the surplus under a tap which, although simple, requires practice to perfect it.


On the other hand, the thinners and solvents for the ink—white spirit or turpentine—are pleasant to use, whereas acctone as the solvent for the cellulose lacquer is unpleasant, also the red cellulose is much more difficult to remove from the skin and from clothing than the simple oily liquids. With a little practice, the single coating with its reinforcing materials gives consistently good results under all conditions of temperature and humidity. It produces a resist pattern which is very much more durable than most cold top enamels, it is made up by the user from harmless chemicals, easily obtained. The solution, when kept in a well-stoppered coloured bottle (so that it is unaffected by light) has been used over a period of three months without deterioration.

Given a good negative, thorough cleaning of the copper, adequate exposure followed by development in cold, running water, and careful inking up of the image, very satisfactory results can be achieved with a definition that is good enough for the finest detail such as is needed on miniature circuits and coils.

Acknowledgement is made to the Printing and Allied Trades Research Association, Leatherhead, and to Kodak, Ltd., Kingsway, London, for help and advice on circuit printing over a period of five years.

(Crown copyright reserved. Reproduced by permission of the Controller, H.M Stationery Office.)

Glassware for C.R. Tubes



Cathode-ray tube glass parts (cones and face-plates) are turned out at the rate of one every six seconds by a new automatic plant put into operation by Pilkington Brothers at St. Helens this year. The firm came into the business at the Government's request in 1948 and now, with the new equipment, are able to produce at least two million components a year. In this machine, large blobs of molten glass from a furnace are fed into moulds on a rotating table, and this passes under a plunger which descends and presses out the glass to the required shape. Annealing follows, then inspection, and grinding and polishing where necessary.

American Oscilloscope Technique

With Some Remarks on Anglo-American Divergencies

By A. J. REYNOLDS*

HOSE readers who were in the radio industry in pre-war days will remember the very high regard in which instruments by such American companies as General Radio, Boonton, Ferris and Measurements Corporation were held. In the early and mid 'thirties the British Instrument as we know it today hardly existed. We had, of course, famous companies such as Cambridge, Muirhead, Sullivan and Tinsley, but they were fully occupied making what can be regarded as laboratory standards, bridges of extreme precision, potentiometers and variable air capacitors of exquisite workmanship. Little was then available, British made, for those awkward characters who required to generate few microvolts at many megacycles or who cherish a notion to measure the Q of the Litz-wound glass-former inductors in their super short-waver.

The founder member of the new brigade of instrument firms was undoubtedly Marconi-Ekco who, in the late 'thirties, began to make American-style instruments in this Having a relatively clear country. field they expanded rapidly, but when war broke out most of the serious work in British laboratories was still being done with instruments of American manufacture. During the war few American instruments found their way into the country and the small British industry expanded enormously. It had to: in pre-war days the Standard Signal Generator was an object of awe and veneration enshrined amongst the polished teak and lacquered brass binding-posts of the standards room, one per factory being about the number required. In the Services thousands were necessary, and such old favourites as the Marconi TF144 were bounced across the desert in 15-cwt trucks and dragged across the gooey mud of for-ward airstrips by sodden "erks."

After the war Britain found herself with a new industry—electronic instruments. New names appeared: Advance, Airmec, Cintel, Dawe, Solartron, Wayne Kerr and a whole host of others. The well-publicized dollar shortage precluded the entry of American instruments and as a result the styling, electrical and mechanical design of the products of the two countries have moved steadily apart. A somewhat similar state of affairs exists to that in the motor industries of the two countries.


* Livingston Laboratories.

WIRELESS WORLD, SEPTEMBER 1955

Across in the States conditions were very similar to those at home. The war gave the instrument industry a tremendous fillip and while the old-established companies grew enormously, and along lines that could have been fairly easily predicted, a horde of new companies shot up overnight. (Some of them also snot down again pretty quickly.) Amongst these were two destined to become the giants of the industry. They are Hewlett-Packard, born in the garage of one Dave Packard just before the war and now the largest instrument company in the world in terms of turnover, and our heroes on this occasion Tektronix.

Company Organization

Tektronix Inc. was organized as an Oregon corporation in January, 1946, for the purpose of developing



Front panel of Tektronix escilloscope Type 535, giving some idea of the facilities available.

and manufacturing cathode-ray oscilloscopes. The owners all had extensive wartime electronic experience in either military or civilian capacities. The president, Howard Vollum, actually worked in this country on radar development during the war.

The company and its products form a useful guinea pig for a miniature study of current American thought in light current engineering. It is a successful company; from small beginnings as late as 1946 it now dominates the American wide-band oscilloscope market and is by far the largest producer of these instruments in the world. Before going on to the instruments let us look at a few points concerning the general organization and see how they tie up with your own conception of an American company and normal British practice.

First, the president, Howard Vollum, is a distinguished engineer, completely *au fait* with the performance of his company's oscilloscopes and the designer of some of them. This is a theme constantly reiterated in the new generation of U.S. instrument companies. Bill Hewlett and Dave Packard designed all of their company's original products. Rarely is the accountant-cum-financier type of director found over there. On enquiry you will be told "You can always take an engineer and train him as a business man, but rarely does the converse apply."

Secondly, at Tektronix they are more nearly selfsufficient than any other comparable company in the world. The only bought-out components are those such as valves and resistors. When the commercially available article is not good enough there is no hesitation in setting up a department to improve on current practice. Commercial capacitors could not be bought that were sufficiently good for use in their time bases, so they wind their own to $\pm 0.25\%$. Bought-out c.r. tubes were insufficiently linear for the sort of accuracy sought-so they made their own, incidentally solving a major tube manufacturing problem in the process. The new Tektronix tube uses a helical post-deflection accelerator ring that starts at the top of the tube neck and runs helically right up the flare to the screen. This, of course, is an old idea and obviously the right way to make a p.d.a. tube, but up till now no manufacturer has succeeded in holding the resistivity of his material sufficiently constant to achieve a uniform potential gradient down the tube. Hating the conventional tag-strips and group-boards, they developed and manufacture their own ceramic group-boards that contribute greatly to the internal appearance of the instruments. This may surprise those who thought, as I tended to, that the American manufacturer produced a set of drawings that were effectively a stock list enumerating the bought-out parts that merely had to be assembled in the parent works. This philosophy, once prevalent, is now regarded with disfavour by the most progressive companies.

A third feature is the generosity of the electrical performance compared with the specification. Many experienced observers in this country have been forced to apply a "transatlantic factor" to written specifications emanating from the U.S.A. It has sometimes even appeared that in the Great Democracy the output watts were larger than ours and input watts smaller. (Something to do with the size of the U.S. gallon no doubt.) Here, however, is a conservatism of claim at least equal to the best of the British firms. On the type 535 oscilloscope, for example, the claimed Y amplifier bandwidth of 10 Mc/s measures as 3 dB down at 13.5 Mc/s. The last point, which I am sure has a sizeable bearing on the company's success, is its method of payment. Every month $22\frac{1}{2}$ % of the company profit is divided amongst the employees in the ratio of their salaries and a further $7\frac{1}{2}$ % added to the pension fund. A simple enough payment by results system, but one which ties an individual's earnings to the performance of the company as a whole. Under this system what matters to each employee is that the customer is satisfied. Surely all men should be working to please the customer rather than to put one over on an inspector three benches away!

Two Outstanding Models

As examples of the instruments themselves we have space to deal with but two, the fabulous type 517 and the latest of the line, the type 535.

The 517 is a wide-band high-voltage oscilloscope designed primarily for the observation and photographic recording of very fast rising waveforms having a low duty cycle. The use of 24 kV accelerating potential on a metallized cathode-ray tube permits photographic recording of single sweeps at the maximum writing speed allowed by the Y amplifier and sweep circuits. Distributed-type Y amplifiers provide a rise time of 7 millimicroseconds with a maximum sensitivity of 0.1 V/cm. Both amplitude and time calibrators are provided. Sufficient time delay is incorporated in the Y amplifier to permit viewing the leading edge of the waveform which triggers the sweep.

In order to provide sufficient vertical deflection voltage with a rise time as short as 7 millimicroseconds for a cathode-ray tube using 24 kV accelerating potential, a distributed amplifier is employed. This amplifier consists of five distributed stages plus a phase inverter and trigger valve. The first two stages use six 6AK5 valves each, next a stage of seven 6CB6 valves and a phase inverter of three 6CB6s. The signal then goes to a push-pull driver stage having six 6CB6s each side and finally to the output stage with twelve 6CB6s on each side.

The performance on the X axis is just as impressive. Since many fast-rising pulses are either non-repetitive or non-uniformly spaced, it is essential to have a sweep which can be triggered by the observed pulse itself. To enable the type 517 to trigger from fast rising signals of small amplitude, a wide-band, distributed amplifier is incorporated. Signals of 0.3 V amplitude with a rise time of 1 millimicrosecond will easily trigger the sweep. When using the observed signal as a trigger, any signal giving a deflection of 2 mm is adequate.

The time base on its fastest speed runs at $10 \text{ m}\mu$ sec/cm, that is, a complete sweep of 8 cm in 80 m μ sec. Although their invariable practice, and one well suited to the method of calibration, this style of specifying time base speed strikes me as slightly ludricrous. It is rather like saying "Poor old Charlie was nicked for failing to exceed 0.033 hours per mile in a built-up area." Come to think of it, they are in effect quoting the time base slowness rather than time base speed.

That then is type 517, a slightly fabulous beast in that few of us could live up to it. Owning a 517 must be rather like owning a $4\frac{1}{2}$ Ferrari or being married to Marilyn Monroe. Let us examine another model, just as outstanding in its own sphere but more applicable to everyday problems, the type 535.

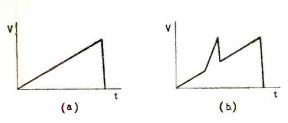


Fig. 1. Waveform of a conventional time base sweep (a) and with a second sweep superimposed on it (b).

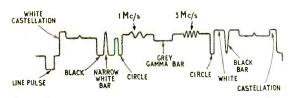


Fig. 2. Television waveform from one line of Test Card "C."

The 535 is a most unusual instrument for two reasons. First, it is the best example to date of that oft-attempted oscilloscope, the Y amplifier characteristics of which can be varied by means of a series of plug-in pre-amplifiers. The main ones of these are the 53B, with a frequency response of d.c. to 10 Mc/s and a sensitivity of 5 mV/cm, and the 53C, with a response of d.c. to 8.5 Mc/s and a sensitivity of 50 mV/cm. A double beam facility is provided by means of an electronic switching system. This beam switch can be triggered by alternate sweeps or allowed to run free at 100 kc/s. A d.c. and low frequency pre-amplifier is available, giving deflection sensitivities of $50 \,\mu V/cm$. When these are allied to a time base having continuous coverage from 0.02 µsec/cm to 12 sec/cm, it will be seen that even without any other features the 535 would still be an outstanding instrument.

The second unusual facility is one that obviously springs from the firm's association with radar, as it is a well-established radar technique applied for the first time to oscilloscopes. This is the use of two time bases, one of which strobes the other. For those not familiar with this trick a word of explanation. Consider the two time bases in Fig. 1, one of which, at (a), is pictorially quite familiar. It can be so arranged that the linear rise of voltage in (a) will trigger a second time base, running much faster, at a predetermined voltage level, as shown in (b). It will be obvious that if the first sweep is triggered by a pulse, then varying the voltage at which the second sweep fires will slide this sweep up and down the slope of the first one and so provide a variable delay between the trigger pulse and the start of the second sweep. In practice no such waveform as (b) appears in the instrument, this having been simplified to establish the general principle.

Selective Observation

Let us take a practical example. We will feed into the type 535 oscilloscope a television waveform, Test Card "C" in fact, and arrange for the first sweep to be triggered by the line pulses and to have a duration of some 100µsec. The resultant display will then consist of a jumble of all 405 lines. If, however,

WIRELESS WORLD, SEPTEMBER 1955

a rudimentary sync separator, consisting of a CR network with the correct time-constant, is included in the trigger circuit, then the time base will trigger from the frame group and permit a display on one line which looks something like Fig. 2.

Now supposing it is arranged that when the second sweep fires it applies a "bright-up" to the beam, then a portion of this display will appear brighter than the rest. The length of the bright patch can be varied by adjusting the duration of the second sweep and its position along the picture by varying the delay (point on the first sweep at which the second sweep fires). In our example we could arrange the bright portion of the trace to coincide with the 3-Mc/s bars. This done, by switching the input of the X amplifier the second sweep can be applied to the plates of the tube and a picture of the 3-Mc/s portion of one line made to occupy the whole screen, permitting detailed examination. The beauty of this system is that a complex waveform can be displayed in toto on the screen, a portion of it selected for detailed observation and that portion viewed on a greatly increased time scale with absolute certainty that it is the desired part of the waveform.*

This has perforce had to be a rather sketchy treatment of a complete range of instruments, but I hope it has at least shown that, during the years when American instruments have been absent from this country, oscilloscope design at any rate has been progressing along lines rather different from our own.

Since this article was written a further development of the 535 oscilloscope has taken place, bearing the type number 545. It is based on a new cathode-ray tube developed by Tektronix which has the fantastic deflection sensitivity of 7V/cm with 10kV on the p.d.a. ring. Use of this tube gives the new oscilloscope the following Y amplifier performance: frequency response, d.c. to 30 Mc/s; rise time, $12m\mu$ sec; sensitivity at full bandwidth, 50mV/cm. The amplifier is 6dB down at 45 Mc/s and 12dB down at 60 Mc/s.

* Although this example deals with the use of the type 535 as a line selecting monitor, this function is performed equally well by the simpler type 524, an oscilloscope that has been a standard instrument in American television circles for over four years.

AMATEUR COURSES

IN preparation for next year's radio amateur examination, to be held by the City & Guilds in May, a large number of educational establishments up and down the country are arranging evening courses of instruction. Among those from which we have received specific details are:

Bradford Technical College; classes are being arranged by the Bradford Amateur Radio Society (Sec. F. J. Davies, 39, Pullan Avenue, Eccleshill, Bradford, 2).
Brentford (Middlesex) Evening Institute; Wednesdays (fee 10s).
Glasgow, Allan Glen's School; theory will be taken on Tuesdays and morse on Thursdays (fee 10s.)
Huddersfield Technical College, where the lecturer will be C. W. Oaklew (G3UPD)

C. W. Oakley (G3IPD)

Holloway, Grafton School; theory on Mondays and practice on Wednesdays with morse instruction after each evening's class (fee 10s)

Ilford (Essex) Literary Institute; both theory and practical courses on Wednesdays (fees 10s per course). South-East London Technical College; theory Wednesdays.

Wembley Evening Institute; Mondays, morse 7 to 8, theory 8 to 10.

Transistor Equivalent Circuits

3.—Earthed-Base Transistors

By W. T. COCKING, M.I.E.E.

SUMMARY:—Equivalent circuits for the earthed-base transistor are derived from the earthed emitter circuits of Part 2. The different forms of transistor constants are discussed and the relations between the more common ones are tabulated for easy reference.

O far, transistors have been considered only in the earthed-emitter form of connection. The published characteristics of transistors, however, are usually for the earthed-base connection rather than for the earthed-emitter. The constants of transistors are also usually quoted for the earthed-base connection.

It might be thought, therefore, that it would have been better to start in Part 2 with this arrangement and so to follow the customary practice in transistor literature. We have here deliberately avoided this, however, in order to bring out the basic similarity of the transistor and the thermionic valve, so far as external matters are concerned. If it were not for certain difficulties with the point-contact transistor, we might even take the view that the earthed-emitter circuit should be regarded as the fundamental one, just as the earthed-cathode circuit is so regarded for the valve.

A difficulty arises with the point-contact transistor, however, for it can have negative input and output resistances when its emitter is earthed. These negative resistances cause certain difficulties of measurement which can make it awkward to obtain the characteristic curves and constants. Because of this, it is much more convenient to make measurements on the point-contact transistor in the earthed-base condition than in the earthed-emitter and, for uniformity, it is

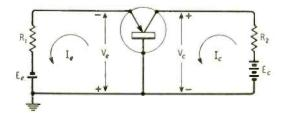


Fig. 1. Amplifier stage using an earthed-base n-p-n transistor.

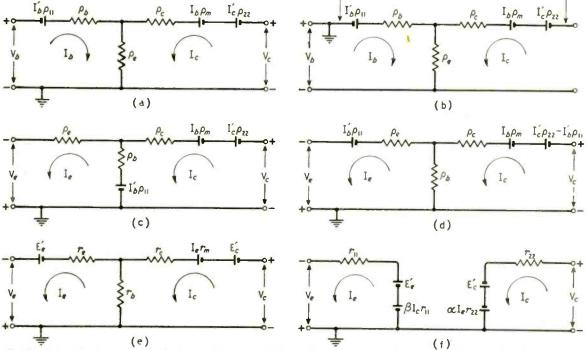


Fig. 2. An earthed-emitter equivalent circuit is shown at (a) and, with its connections altered for an earthed base, at (b). The successive transformations to an earthed-base equivalent circuit are shown at (c), (d) and (e). A two-generator form appears at (f).

customary to measure function transistors in the same way. It seems desirable, therefore, that our final transistor constants should be ones based on this circuit.

It should not be thought that the earthed-emitter equivalent circuit developed in Part 2 has been wasted, however. So far from that, we regard it as an essential stepping-stone from the valve to the earthed-base transistor. Further, the earthed-emitter circuit is being increasingly used with junction transistors and all that is necessary to employ the equivalent circuits of Part 2 with transistor constants for the earthed-base connection is to have some conversion formulae so that ρ_b , ρ_o , ρ_c , and ρ_m or ρ_{11} , ρ_{22} , a and b can be derived from them.

Our next step must be to develop an equivalent circuit for the earthed-based transistor. The circuit has the form shown in Fig. 1 for an n-p-n transistor. Let us first of all derive an equivalent circuit from the one for the earthed-emitter circuit Fig. 5(b) of Part 2. This is repeated in Fig. 2(a). For the earthed-base connection it becomes Fig. 2(b) which can be re-drawn as in (c). The essential change is that the collector voltage is measured between collector and base instead of between collector and emitter. There is, therefore, a change in the meaning of V_e between (a) and the other diagrams.

Fig. 2(c) can be changed to (d) by removing $I'_{b}\rho_{11}$ from the ρ_b arm and inserting it in both the ρ_e and ρ_e arms. In (b), (c) and (d), V_b has become V_e . The two are numerically equal but of opposite polarity, when measured from earth. In (c) and (d), too, I_b has disappeared and the path of I_c has been changed. It is plain from (a) that $I_{\epsilon} = I_{b} + I_{c}$, so that the currents in all the resistances are unchanged by this re-distribution and re-naming.

We now require this equivalent circuit to be brought to the form of Fig. 2(e) in which the quantities are derived from the earthed-base characteristics instead of the earthed-emitter. The relations between (d) and (e) are easily established by comparing their mesh equations. For the emitter loop

$$V_{e} = I_{e}(\rho_{e} + \rho_{b}) - I_{c}\rho_{b} - I'_{b}\rho_{11}$$

= I_{e}(r_{e} + r_{b}) - I_{c}r_{b} - E'_{c}

which gives us $r_{\theta} = \rho_{\theta}$, $r_{b} = \rho_{b}$ and $\mathbf{E}'_{\theta} = \mathbf{I}'_{b} \rho_{11}$. For the collector loop we have

 $\begin{aligned} \mathbf{V}_{e} &= \mathbf{I}_{e} \left(\rho_{e} + \rho_{b} \right) - \mathbf{I}_{e} \rho_{b} - \mathbf{I}'_{c} \rho_{22} + \mathbf{I}'_{b} \rho_{11} - \mathbf{I}_{b} \rho_{m} \\ &= \mathbf{I}_{e} \left(r_{e} + r_{b} \right) - \mathbf{I}_{e} r_{b} - \mathbf{E}'_{e} - \mathbf{I}_{e} r_{m}. \\ \text{Substituting } \mathbf{I}_{e} &= \mathbf{I}_{b} + \mathbf{I}_{c} \text{ for the coefficient of } r_{m} \end{aligned}$

in the second part

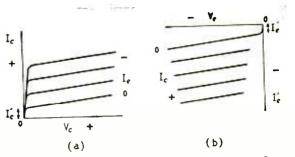
$$T_c = I_c (r_c + r_b - r_m) - I_s r_b - E_c - I_b \rho_m.$$

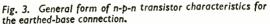
TABLE 1

$$\begin{array}{ll} \frac{Given r_{11}, r_{22}, \alpha, \beta}{r_{b} = \beta r_{11}} & \rho_{b} = \beta r_{11} & \rho_{11} = r_{11} \\ r_{e} = r_{22} - \beta r_{11} & \rho_{e} = r_{22} (1 - \alpha) & \rho_{22} = r_{22} (1 - \alpha) + r_{11} (1 - \beta) \\ r_{e} = r_{11} (1 - \beta) & \rho_{e} = r_{11} (1 - \beta) & a = \frac{\alpha r_{22} - r_{11}}{r_{22} (1 - \alpha) + r_{11} (1 - \beta)} \\ r_{m} = \alpha r_{22} - \beta r_{11} & \rho_{m} = \alpha r_{22} - \beta r_{11} & b = 1 - \beta \end{array}$$

$$\begin{array}{l} \frac{Given r_{b}, r_{e}, r_{o}, r_{m}}{r_{11} = r_{b} + r_{e}} & \rho_{b} = r_{b} \\ r_{22} = r_{b} + r_{e} & \rho_{22} = r_{e} + r_{e} - r_{m} \\ r_{22} = r_{b} + r_{e} & \rho_{22} = r_{e} + r_{e} - r_{m} \\ \rho_{e} = \frac{r_{b} - r_{m}}{r_{b} + r_{e}} & a = \frac{r_{m} - r_{e}}{\rho_{22}} \\ \rho_{e} = r_{e} \\ \beta = \frac{r_{b}}{r_{b} + r_{e}} & b = \frac{r_{e}}{r_{b} + r_{e}} \\ \end{array}$$

WIRELESS WORLD, SEPTEMBER 1955





Comparing the first and last equations for V_c , we have $r_c = \rho_c + \rho_m$, $r_m = \rho_m$ and $E'_c = I'_c \rho_{22} - I'_b \rho_{11}$. We can now go a stage further and transform Fig. 2(e) to the form (f), which is like the equivalent for the contrast demitter

circuit that we first derived for the earthed-emitter transistor. For this we have

$$\mathbf{V}_{\boldsymbol{s}} = \mathbf{I}_{\boldsymbol{s}} \boldsymbol{r}_{11} - \beta \mathbf{I}_{\boldsymbol{c}} \boldsymbol{r}_{11} - \mathbf{E}'_{\boldsymbol{s}} \\ \mathbf{V}_{\boldsymbol{c}} = \mathbf{I}_{\boldsymbol{c}} \boldsymbol{r}_{22} - \alpha \mathbf{I}_{\boldsymbol{s}} \boldsymbol{r}_{22} - \mathbf{E}'_{\boldsymbol{c}}$$

Comparing these with the ones for Fig. 2(e) we get $r_{11} = r_b + r_b$, $\beta r_{11} = r_b$, $r_{22} = r_c + r_b$, $\alpha r_{22} =$

$$r_b + r_m$$
, so $\alpha = \frac{r_b + r_m}{r_b + r_c}$ and $\beta = \frac{r_b}{r_b + r_c}$. If we

remember how we derived the corresponding terms of the earthed-emitter circuit from the transistor characteristic, it is now plain that these terms have similar meanings for the earthed-base characteristics. We can say therefore, that r_{11} is the emitter a.c. resistance

$$r_{11} = \delta V_e / \delta I_e$$

for I_e constant. Also r_{22} is the collector a.c. resistance $r_{22} = \delta V_e / \delta I_e$

for I, constant.

r

The other terms are the current amplification factors α and β , and

 $\alpha = \delta \mathbf{I}_c / \delta \mathbf{I}_e$

for V_e constant while $\beta = \delta I_e / \delta I_e$ for V_e constant.

The characteristics for the earthed-base connection are shown in Fig. 3. We could have started with these and derived r_{11} , r_{22} , α and β from them in accordance with the above definitions and in exactly the same way as we did for the earthed-emitter transistor in Part 2. We should then have obtained Fig. 2(b) directly and

found $E'_{e} = I'_{e} r_{11}$ and $E'_{e} = I'_{e} r_{22}$ where I'_{e} and I'_{e} are the zero-current intercepts as in Fig. 3. Following the same argument as in Part 2 we could have found Fig. 2(e) and then established the relations with the earthed-emitter circuit (d).

The relations between the values for the equivalent circuits are summarized in Table 1.

The complete equivalent circuit can be reduced to its a.c. form by omitting the d.c. parts as we did before. The result is Fig. 4. One great advantage of this form of circuit is that three of the elements r_o , r_b and r_m have the same values as their earthed - emitter

counterparts ρ_e , ρ_b and ρ_m . It is only r_c that differs from ρ_{c^*}

At this stage it is desirable to consider what four constants should be used to represent the transistor. So far, we have based everything upon a pair of a.c. resistances and a pair of current amplification factors because they are somewhat analogous to valve constants and are easily determined from the transistor characteristics. There are quite a lot of alternatives, however. We have already met a, b, ρ_{11} and ρ_{22} with the derived quantities ρ_b, ρ_c, ρ_e and ρ_m for the earthedemitter connection and α, β, r_{11} and r_{22} with the derived quantities r_b, r_c, r_e and r_m for the earthed-base.

Choice of Constants

The thermionic valve operating with a negative grid requires only one family of curves to describe its characteristics and two constants, derivable from these characteristics, to describe it in an a.c. equivalent circuit. Because the transistor passes current at all its three electrodes, two families of curves are needed to describe it and four constants are needed for an equivalent circuit. This raises difficulties, because neither the two families of curves nor the four constants are unique. There are four possible families of curves and twelve possible constants!

This applies to the earthed-emitter connection and there are the same number again for the earthed-base arrangement. We need only four constants out of twenty-four possible ones! In the valve we have only three—amplification factor μ , a.c. resistance r_a , and mutual conductance g_m ; they are related since $\mu = g_m r_a$ so we need two only out of a possible three and, if we ever want the third, the relation is a very simple one.

In the case of the transistor, the relations between the twenty-four possible constants are much more complex and are not readily performed mentally. It is rather important, therefore, to choose the best four constants. Unfortunately, opinions differ about which are the best and different writers use different ones. This accounts for much of the difficulty of transistor literature.

We regard it as essential that whatever four constants are chosen they should be determinable from the transistor characteristics which are most readily available. This at once rules out carthed-emitter constants, for the usual characteristics are the earthedbase type. We have, therefore, to choose four out of twelve possible ones.

There are three groups of four which are particularly common in the literature and which are

		1.
$ \begin{aligned} r_{11} &= \delta V_e / \delta I_e] I_c \\ r_{22} &= \delta V_c / \delta I_e] I_e \\ r_{12} &= \delta V_e / \delta I_e] I_e \\ r_{21} &= \delta V_c / \delta I_e] I_c \end{aligned} $	$y_{11} = \delta I_e / \delta V_e] V_e$ $y_{22} = \delta I_e / \delta V_e] V_e$ $y_{12} = \delta I_e / \delta V_c] V_e$ $y_{21} = \delta I_e / \delta V_e] V_c$	$ \begin{aligned} h_{11} &= \delta \mathbf{V}_{\bullet} / \delta \mathbf{I}_{\bullet}] \mathbf{V}_{\bullet} \\ h_{22} &= \delta \mathbf{I}_{\epsilon} / \delta \mathbf{V}_{\epsilon}] \mathbf{I}_{\bullet} \\ h_{12} &= \delta \mathbf{V}_{\epsilon} / \delta \mathbf{V}_{c}] \mathbf{I}_{\bullet} \\ h_{21} &= \delta \mathbf{I}_{\bullet} / \delta \mathbf{I}_{\epsilon}] \mathbf{V}_{\epsilon} \end{aligned} $
$r_{b} = \frac{h_{12}}{h_{22}}$	$=\beta r_{11}$	$= r_{12}$
	$= r_{22} - \beta r_{11}$	$= r_{22} - r_{12}$
$r_{e} = h_{11} - (1 + h_{21})$	$r_{12} = r_{11} (1 - \beta)$	$= r_{11} - r_{12}$
$r_{m} = -\frac{h_{12} + h_{21}}{h_{22}}$	$=\alpha r_{22} - \beta r_{11}$	$= r_{21} - r_{12}$

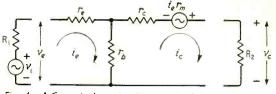


Fig. 4. A.C. equivalent circuit corresponding to Fig. 2 (e).

defined in Table 2. The symbols following the square brackets indicate which voltage or current is to be regarded as constant. The twelve constants listed are not all distinct; for example, $y_{11} = 1/h_{11}$, $r_{22} = 1/h_{22}$, $h_{12} = r_{12}/r_{22}$, $h_{21} = y_{21}/y_{11}$. There are more possibilities than are shown in Table 2, therefore.

According to Shea¹ the h group is the most suitable, because the constants are the easiest to measure and vary less with temperature and operating point than the others. However, h_{11} and h_{12} are not obtainable readily from the ordinary characteristic curves. In fact, no single group is!

There is one serious objection to the nomenclature of the h group, which is that the same letter serves sometimes for a resistance, sometimes for a conductance and sometimes for a ratio. This is very bad practice, because it prevents the ready dimensional checking of equations It is likely to cause errors. In this respect, both the r and y groups are satisfactory, because all the r constants are resistances and all the y constants are conductances.

Measurement of Constants

When the constants are obtained by measurements on an actual transistor, some are easier to measure than others. The output resistance of a junction transistor is usually rather high, $1-2 M\Omega$, and it is difficult to employ a high enough external impedance to obtain constant-current conditions. It is much easier to make the impedance low and so to operate under constant-voltage conditions. It is, therefore, easier to measure quantities which need V_c kept constant than those which require I_c to be constant. At the input, the reverse applies. If the input resistance is very low, it is difficult to obtain a voltage supply of low enough internal resistance to operate under constant-voltage conditions, but it is quite easy to operate at constant current. Thus it is easier to measure quantities which need I, kept constant than those which must have constant V_e .

The h group constants of Table 2 are thus admirably suited to the requirements of measurement.

When one wants to derive the constants from the characteristic curves, however, the *h* group is quite unsuitable. The most convenient ones are r_{11} , r_{22} , α and β , that we have used hitherto. They are all easily determined from the characteristic curves, which is why we selected them in the first place.

It does not seem practicable, therefore, to have a single set of primary constants which is suitable both for evaluation by measurement and from the characteristic curves. It seems best, therefore, to adopt one set for measurement purposes and another for derivation from the valve

¹ "Transistor Audio Amplifiers," by Richard F. Shea. (Chapman & Hall).

characteristics. The *h* group seems best for the first and, for the second, the r_{11} , r_{22} , α and β groups that we have used hitherto.

Whichever is adopted, it can be transformed to the other or to the r_e , r_b , r_c and r_m group if it is desired to use this type of equivalent circuit. This circuit is very commonly used in the literature and its outstanding advantage is that three of the four resistances are the same for both the earthed-base and the earthed-emitter connection. Only one needs to have its value altered.

Transformation of Constants

For general use in circuit work, no single equivalent circuit is necessarily always the best. Often, a particular form best suits a given problem. It is, therefore, very necessary to be able to pass readily from one form to another and Table 1 enables this to be done. Sometimes, the transistor constants are quoted somewhat differently; instead of having r_{11} , r_{22} , α , β or r_b , r_c , r_e and r_m , for instance, one might have r_b , r_c , r_e and α . The quickest way of finding r_m is then to find r_{11} , r_{22} and β from the relations in the first column of the second group of transformations in Table 1 and then to compute r_m from the equation in the first group. It works out at $r_m = \alpha (r_b + r_c) - r_b$.

Table 2 gives the definitions of the r, y (or g) and h groups of constants which are found in the literature. In addition, it gives a transformation from the h group to the r_b , r_e , r_e and r_m form so that, with the aid of Table 1, a transformation to any other group can be effected. The transformation from the r group to the r_b , r_c , r_e and r_m form is also included, since this is also commonly found in the literature. The derivation of the r group is treated in the Appendix.

One or two comments on the relations of Table 1 may be helpful. In the first place, some of the relations can be simplified in practice with negligible error; for example, r_b is often very small compared with r_e and can be neglected in comparison. Secondly, the relation for *a*, the current amplification factor for the earthed-emitter transistor, is different from the one usually quoted, which is $a = \alpha/(1 - \alpha)$. The equation given reduces to this simple form when $r_{11} \ll \alpha r_{22}$ and $r_{11} (1 - \beta) \ll r_{22} (1 - \alpha)$, which is usually the case.

Before we conclude this part, it may be helpful to quote some actual figures for transistors to get an idea of the order of magnitude of the quantities involved and how the transformations are effected. Turning to the Wireless World "Radio Valve Data", we find the Mullard OC70 listed as having $r_b = 750 \Omega$, $r_e = 1.5 M \Omega$, $r_e = 35 \Omega$ and $\alpha = 0.97$, so

 $r_m = 0.97 \times 1.5 = 1.455 \,\mathrm{M}\,\Omega$

since r_b is negligibly small in comparison with r_c . For the earthed-base connection we have (see Table 1):- $\rho_b = 750 \ \Omega$, $\rho_e = 35 \ \Omega$, $\rho_m = 1.455 \ M\Omega$ and $\rho_c = \frac{1.5 - 1.455}{1.5} = \frac{0.045}{1.5} = 0.03 \ M\Omega = 30 \ k\Omega$.

For the two-generator earthed-base equivalent

circuit we have: $r_{11} = 750 + 35^{*} = 785 \Omega$ $r_{22} = 1.5 M\Omega$ $\alpha = 0.97$ $\beta = \frac{750}{785} = 0.956$ while for the two-generator earthed-emitter circuit we get:---

$$\rho_{11} = 785 \Omega$$

$$\rho_{22} = 1.5 - 1.455 = 0.03 \text{ M}\Omega = 30 \text{ k}\Omega$$

$$a = \frac{1.455}{0.03} = 48.5$$

$$b = \frac{35}{785} = 0.0446$$

Using Table 2, we can evaluate the quantities in terms of the r and h group and we get:—

ar

nd
$$h_{11} = r_e + r_b \frac{r_e - r_m}{r_e + r_b} = 35 + 750 \frac{1.5 - 1.455}{1.5}$$

 $= 35 + 750 \frac{0.045}{1.5}$
 $= 35 + 750 \times 0.03 = 35 + 22.5 = 57.5 \Omega$
 $h_{12} = \frac{r_b}{r_b + r_e} = \frac{750}{1,500,000} = 0.0005$
 $h_{21} = -\frac{r_m}{r_e} = -\frac{1.455}{1.5} = -0.97$
 $h_{22} = \frac{1}{r_e} = \frac{1}{1.5 \times 10^6} = 0.66 \times 10^{-6} \text{ mhos}$

Point-contact Transistor

For a point-contact transistor, the values are quite different. Krugman² quotes:— $r_{11} = 250 \Omega$, $r_{12} = 100 \Omega$, $r_{21} = 24 k\Omega$, $r_{22} = 12 k\Omega$. From Table 2 we then have:—

From Table 1, $r_{11} = 250 \Omega$, $r_{22} = 12 k\Omega$, $\alpha = 24/12 = 2$ and $\beta = 100/250 = 0.4$. Notice particularly that α is greater than unity. This is typical of a pointcontact transistor; with the junction type, α is always less than unity. Proceeding, we have $\rho_{11} = 250 \Omega$, $\rho_{22} = 0.15 + 11.9 - 23.9 = -10.85 k\Omega$, a = (23.9 - 0.15)/(-10.85) = -21.8, b = 150/250 = 0.4. Notice that ρ_{22} and a are both negative for the point-contact transistor in the earthed-emitter circuit. Taking the remaining form we have,

$$\begin{array}{l} \rho_b = 100 \ \Omega, \ \rho_e = 150 \ \Omega, \ \rho_m = 23.9 \ \mathrm{k}\Omega, \\ \rho_e = \frac{11.9 - 23.9}{12} (12.05 - 23.9) = -10.85 \ \mathrm{k}\Omega. \end{array}$$

What is the meaning of α greater than unity? In terms of a.c., we have defined it as i_e/i_e and we have $i_e = i_b + i_e$. If α is greater than unity, it means that the collector current is greater than the sum of the base and collector currents and, in turn, this means that the base current must be in the opposite direction to the collector current. We derived our equivalent circuit for the junction transistor and took the positive directions of current flow as the actual directions. With the point-contact transistor, however, one of these is reversed. We cannot yet say which.

However, we find ρ_{22} is negative and this means that i_e is reversed compared with the junction transistor.

[&]quot;"Fundamentals of Transistors," by Leonard M. Krugman. (Chapman & Hall).

We can say, therefore, that in the two types i_b flows in the same direction but i_c in the opposite and we have the curious result that the emitter current of a pointcontact transistor is smaller than the collector current.

(To be concluded)

APPENDIX

IN American literature, the equivalent circuit of a transistor is usually derived from the arrangement of Fig. 5. The transistor is represented as a box with four terminals 1, 1 and 2, 2, two of which are internally joined. The voltages v_1 and v_2 are applied externally and, as a result, the currents i_1 and i_2 flow with the directions shown. Four resistances are named arbitrarily r_{11} , r_{12} , r_{21} , r_{22} and the following equations are written:—

The meaning of the four resistances is then determined by putting the currents each in turn equal to zero. Thus,

$$\begin{aligned} r_{11} &= v_1 l_1 & \text{for } i_2 &= 0 \\ r_{21} &= v_2 / i_1 & \text{for } i_2 &= 0 \\ r_{12} &= v_1 / i_2 & \text{for } i_1 &= 0 \\ r_{22} &= v_0 / i_0 & \text{for } i_1 &= 0 \end{aligned}$$
 (A2)

The equivalent circuit of Fig. 6 is then drawn with $v_s = v_1$, $i_e = i_1$, $v_e = v_2$, $i_e = i_1$ for the earthed-base transistor and the same current directions as for Fig. 5. The equations for Fig. 6 are:—

$$v_{e} = i_{e}(r_{e} + r_{b}) + i_{e}r_{b} \qquad (A3)$$
$$v_{e} = i_{e}(r_{e} + r_{b}) + i_{e}(r_{b} + r_{-})$$

Comparing these with (A1), we have

If we write $v_e = 0$ in (A3) any current in the collector circuit flows as a result of v_e . Then

$$i_c = -i_b \frac{r_b + r_m}{r_b + r_c}$$

and the minus sign indicates that the current i_e flows in the opposite direction to that shown in Figs. 5 and 6. In our derivation in the text, we assumed this opposite direction of current flow from the start and our v_e was a voltage developed by i_e in a load resistance even if this was not always specifically shown. Here v_e is an externally applied voltage.

The current amplification factor is

$$c = \frac{r_b + r_m}{r_b + r_c}$$

 $= -i_c |i_e|$ in the American convention. We defined α in relation to the static characteristics of the valve as $\delta I_c / \delta I_e$, which is equivalent to i_c / i_e in terms of alternating current. The minus sign arises in the American definition because they have assumed i_e to flow the other way round. There is no real difference in the meaning of α .

The backward current amplification factor, which we are calling β , is defined in American literature as

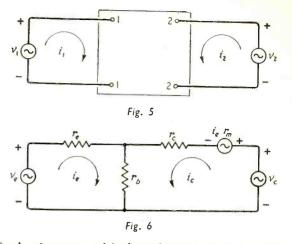
$$\beta = -i_e/i_c \text{ for } v_e =$$

$$= \frac{r_b}{r_e + r_b}$$

from (A3).

We originally defined $b \, \mathrm{as} - \delta \mathrm{I}_b / \delta \mathrm{I}_e$ and later obtained β as 1 - b or $1 + \delta \mathrm{I}_b / \delta \mathrm{I}_e = (\delta \mathrm{I}_b + \delta \mathrm{I}_e) / \delta \mathrm{I}_e = \delta \mathrm{I}_e / \delta \mathrm{I}_c$ which is i_e/i_e in terms of alternating current. Again, there is a difference of sign in the definition which is again brought about by the different direction of current flow assumed initially. Again, there is no difference in the real meaning of β .

The American derivation of the equivalent circuit is



simpler than ours and leads to the same result, but it is intellectually less satisfying, because the initial constants r_{11} , r_{12} , r_{21} , r_{22} are obtained in an apparently arbitrary manner. Our constants r_{11} , r_{22} , α , β are derived directly from the characteristic curves and have an obvious physical meaning.

BOOKS RECEIVED

Linear Feedback Analysis by J. G. Thomason, B.Sc. Treatise covering basic principles and their application in electronic circuits and servo-mechanisms, with special reference to the causes of instability and methods of stabilization, with practical illustrative examples. Pp. 355+x; Figs. 236. Price 55s. Pergamon Press, Ltd., 4-5, Fitzroy Square, London, S.W.1.

Powder Metallurgy. Report of Technical Assistance Mission No. 141 on European and American manufacturing techniques. Pp. 309; Figs. 15. Price 20s. Organization for European Economic Co-operation, 2 rue André-Pascal, Paris, 16.

Thermionic Valves, 1904-1954. Souvenir reprint of the lectures and photographs of the exhibits at the celebrations to mark the jubilee of the thermionic valve (16th November, 1954). Pp. 69. Price 9s. The Institution of Electrical Engineers, Savoy Place, London, W.C.2.

Practical Wireless Servicing Manual by F. J. Camm. Revised tenth edition, including additional chapters on the construction of test instruments. Pp. 284; Figs. 221. Price 17s 6d. George Newnes, Ltd., Southampton Street, London, W.C.2.

Points on Pickups by F. Wilson. Replacement guide to stylus types and cartridges, illustrated for ready identification. Pp. 34. Price 3s. A. C. Farnell, Ltd., 15, Park Place, Leeds, 1.

Théorie des Réseaux de Kirchhoff by M. Bayard. Analysis and synthesis of linear networks under sinusoidal conditions. Pp. 414+xv; Figs. 315. Price F.fr. 3,200. Editions de la Revue d'Optique, 3 et 5, Boulevard Pasteur, Paris, 15.

Cours de Radioélectricité Générale. Volume 4 Propagation des Ondes by Pierre David. General survey of radio wave propagation. The influence of the ground, the troposphere and the ionosphere. Applications to the selection of wavelengths for long-distance communication. Pp. 223. Editions Eyrolles, 61, Boulevard Saint-Germain, Paris, 5.

A Guide to Electricity by J. H. M. Sykes, Assoc.I.E.E. Elementary treatise on everyday electrical engineering practice for the general reader. Pp. 275; Figs. 90. Price 21s. Hutchinson's Scientific and Technical Publications, Stratford Place, London, W.1.

Design of Tchebycheff Filters

Experimental Verification of

the Basic Formulæ

By G. H. BURCHILL,* B.Sc.

HE following notes are offered as a corollary to the series of articles on filter design by Thomas Roddam (*Wireless World*, Aug., Sept., Nov., Dec.

1954). Filters of the third order will be discussed and the results given of measurements on experimental filters. Data for constructing Tchebycheff third-order

(*m*-section) filters are given by Fig. 1, and the configurations and characteristics of these filters are shown by Fig. 2. Curves are plotted for the case where source and load resistances R_1 and R_2 are equal, and for the case where R_2 is infinite. The curves were calculated on the assumption that losses in the filter components could be neglected.

These filters have relatively high insertion loss beyond cut-off, but they also have appreciable loss at certain frequencies in the pass band. The loss is to some extent under the control of the designer, and depends on the value chosen for the factor "t" in the Tchebycheff polynomial which describes the insertion loss characteristic. As indicated by Fig. 1, the greater the value of t the greater the loss beyond cut-off; but also the greater the loss at some frequencies in the pass band. Thus with reference to Fig. 2, the greater the value of t the greater the slope of the

* Professor of Electrical Engineering, Nova Scotia Technical College.

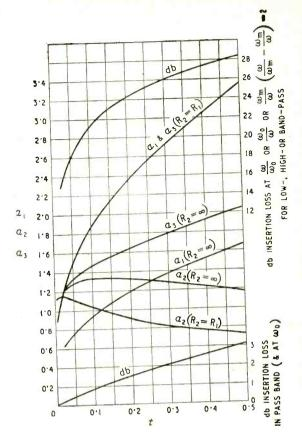
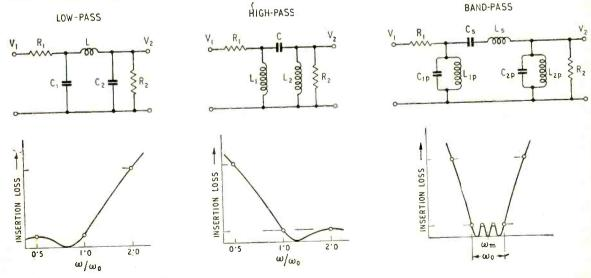


Fig. 1. Basic data for use in design formulæ.

insertion loss curve beyond cut-off, and also the more pronounced the "ripple" in the pass band.

To design a filter it is first necessary to choose a value of t. The choice may be made either by consideration of the allowable loss in the pass band, or of the desirable loss beyond cut-off. The lower "db"

Below: Fig. 2. Third-order (π -section) Tchebycheff filters and their characteristics.



curve is used in the first case, the upper "db" curve in the second. When a value of t has been chosen the corresponding values of a_1 , a_2 and a_3 are read from their respective curves for the specified termination, $R_2 = R_1$ or $R_2 = \infty$. The filter components are then calculated as follows: For a low-pass filter with cut off appulse for any second

$$C_1 = a_1/\omega_0 R_1$$
 $L = a_2 R_1/\omega_0$ $C_2 = a_3/\omega_0 R_1$

For a high-pass filter with cut-off angular frequency ω_0

 $L_1 = R_1/a_1\omega_0$ $C = 1/a_2\omega_0R_1$ $L_2 = R_1/a_3\omega_0$. For a band-pass filter of band width ω_0 and mean angular frequency ω_m

$$\begin{array}{ccc} C_{1p} = a_1/\omega_0 R_1 & L_s = a_2 R_1/\omega_0 & C_{2p} = a_3/\omega_0 R_1 \\ L_{1p} = 11 \,\omega_m^2 C_{1p} & C_s = 1/\omega_m^2 L_s & L_{2p} = 1/\omega_m^2 C_{2p} \end{array}$$

The curves were plotted after a number of filters had been designed and tested. The method of design was based on the articles "Filters without Fears" by Thomas Roddam in the August and September 1954 issues of Wireless World. The filter components were determined from cut-and-try solutions of the Tchebycheff filter equations, for which Mr. Roddam's method, but in more general form, the desired insertion loss characteristic for the low-pass case, based on the appropriate Tchebycheff polynomial, is: $db=10 \log [1 + 18t(\omega/\omega_0)^2 - 48t(\omega/\omega_0)^4 + 32t(\omega/\omega_0)^2]$ The expression in brackets may also be derived in terms of the filter components, as explained by Roddam. When $R_1 = R_2$ it is:

$$1 + \omega^{2} \left\{ \left[(C_{1} + C_{2}) \frac{R_{1}}{2} + \frac{L}{2R_{1}} \right]^{2} - L (C_{1} + C_{2}) \right\}$$
$$+ \omega^{4} \left\{ \frac{L^{2}(C_{1} + C_{2})^{2}}{4} - 2LC_{1}C_{2} \left[(C_{1} + C_{2})R_{1} + \frac{L}{R_{1}} \right] \frac{R_{1}}{4} \right\}$$
$$+ \omega^{6}L^{2}C_{1}^{2}C_{2}^{2} \frac{R_{1}^{2}}{4}$$

Writing $C_1 = a_1/\omega_0 R_1$ $L = a_2 R_1/\omega_0$ $C_2 = a_3/\omega_0 R_1$ and equating the two expressions term by term gives:

$$\frac{(a_1 + a_2 + a_3)^2}{4} - a_2(a_1 + a_3) = 18t$$

$$\frac{a_1 a_2 a_3}{2} (a_1 + a_2 + a_3) - \frac{a_2^2(a_1 + a_3)^2}{4} = 48t$$

$$a_1^2 a_2^2 a_3^2 = 128t$$

The first equation may be simplified to $a_1 + a_3 = \sqrt{72t} + a_2$ and the third to $a_1 a_2 a_3 = \sqrt{128t}$ If these are substituted in the second equation there results $a_2^3 + 2\sqrt{72t} a_2^2 + 72ta_2 - 8\sqrt{32t} = 0$ Values of a_2 for particular values of t were obtained from this equation. The corresponding values of a_1 and a_3 were then obtained from the simplified forms of the first and third equations.

When
$$\mathbf{R}_{2} = \infty$$
 the filter equations become:
 $\omega^{2}(\mathbf{C}_{1} + \mathbf{C}_{2})^{2} \mathbf{R}_{1}^{2} - 2\omega^{2}\mathbf{L}\mathbf{C}_{2} = 18t(\omega/\omega_{0})^{2}$
 $2\omega^{4}\mathbf{L}\mathbf{C}_{1}\mathbf{C}_{2}(\mathbf{C}_{1} + \mathbf{C}_{2})\mathbf{R}_{1}^{2} - \omega^{4}\mathbf{L}^{2}\mathbf{C}_{2}^{2} = 48t(\omega/\omega_{0})^{4}$
 $\omega^{6}\mathbf{L}^{2}\mathbf{C}_{1}^{2}\mathbf{C}_{2}^{2}\mathbf{R}_{1}^{2} = 32t(\omega/\omega_{0})^{6}$
Substitution of \mathbf{a}_{1} etc. gives.
 $(a_{4} + a_{3})^{2} - 2a_{2}a_{3} = 18t$
 $2a_{1}a_{2}a_{3}(a_{1} + a_{3}) - a_{2}^{2}a_{3}^{2} = 48t$
 $a_{1}^{2}a_{2}^{2}a_{3}^{2} = 32t$

further manipulation leads to:

$$a_{3} = \frac{\sqrt{32t}}{2a_{1}^{2}} + \frac{48t}{2\sqrt{32t}} - a_{1}$$
$$a_{2} = \frac{(a_{1} + a_{3})^{2} - 18t}{2a_{3}}$$
$$a_{1}a_{2}a_{3} = \sqrt{32t}$$

These were solved for particular values of t, using a slide-rule and systematic computing form, by trying values of a_1 , finding the resulting values of a_3 and a_2 , and comparing $a_1a_2a_3$ with $\sqrt{32t}$. About six trials usually gave the solution.

In Wireless World, December 1954, Mr. Roddam explained the transformations which give high-pass and band-pass filter designs from low-pass calculations. The examples he gave were second-order filters, but the expressions he derived were general, and apply also to third-order filters. The high-pass and band-pass design formulæ given above were obtained by writing these expressions in terms of R_1 , a_1 , a_2 and a_{3*} .

A comparison with other types of filter is interesting. Mr. Roddam gives the solution for Butterworth response, low-pass, with $R_2 = \infty$. For our purpose it may be written $C_1 = 1/2\omega_0R_1$, $L=4R_1/3\omega_0$, $C_2=$ $<math>3/2\omega_0R_1$. Evidently in this case $a_1 = 0.5$, $a_2 = 1.33$, $a_3 = 1.5$. The insertion loss at $\omega = \omega_0$, 3 db, is the same as that of a Tchebycheff filter having t = 0.5, but the Butterworth filter does not have the 3-db loss at $\omega = 2\omega_0$. If $R_2 = R_1$ a Butterworth filter has $a_1 = 1$, $a_2 = 2$, and $a_3 = 1$, giving the same component values as the conventional image-impedance method.

When $R_2 = R_1$, $a_8 = a_1$, and $C_2 = C_1$, there is no obvious difference between the proportions of Tchebycheff and Butterworth filters. It is therefore instructive to determine the conditions that lead to these different types of response. If the low-pass design equations are multiplied together, there results:

LC =
$$\frac{a_2 R_1}{\omega_0} \cdot \frac{a_1}{\omega_0 R_1} = \frac{a_1 a_2}{\omega_0^2}$$
; or $\omega_0^2 = \frac{a_1 a_2}{LC}$

and if they are divided:

$$\frac{L}{C} = \frac{a_2 R_1}{\omega_0} \cdot \frac{\omega_0 R_1}{a_1} = \frac{a_2}{a_1} R_1^2; \text{ or } R_1^2 = \frac{a_1}{a_2} \cdot \frac{L}{C}$$

Evidently it is possible to operate a given filter, having fixed values of L and C, at any value of the Tchebycheff factor t, and the corresponding values of a_1 and a_2 , if the resulting values of ω_0 and R_1 are acceptable. Further, it is possible to operate with $a_1 = 1$ and $a_2 =$ 2 to obtain Butterworth response. As an example, a filter made up of a 46-millihenry inductor and two 0.1-microfarad capacitors operates

- (a) Butterworth, with $f_0 = 3320$ c/s, if $R_1 = R_2 = 480$ ohms.
- (b) Tchebycheff, t = 0.125, with $f_0 = 3320$ c/s, if $R_1 = R_2 = 960$ ohms.
- (c) Tchebycheff, t = 0.5, with $f_0 = 3650$ c/s, if $R_1 = R_2 = 1460$ ohms.

There is another mode of operation which is useful at radio frequencies. If t is chosen as 0.0185, $a_1 = a_2 =$ $a_3 = 1.15$. If a filter having these proportions is operated at the frequency $\omega = 0.866\omega_{00}$ so that $a_1\omega/\omega_0$ = 1 (etc.) the reactances of all its components be-

come numerically equal to R_1 . Then if it is terminated with an arbitrary load resistance R_L the rather complicated general expression for the input impedance becomes simply R_1^2/R_L . The value of R_1 may be chosen to make this input resistance any desired value, so the circuit can act as an impedance-matching network, as well as reducing harmonic radiation. The low-frequency filter of the previous example operates in this fashion if $R_1 = 680$ ohms. When tested between a 340-ohm source and a 1360-ohm load (or vice versa) it showed a response resembling the Tchebycheff, but with insertion gain in the region near $0.866\omega_0$ (2350 c/s). The measured gain was slightly less than 1.9 db, the theoretical value for perfect matching.

Measurements have been made on a number of experimental filters, of the three types, some designed for $R_2 = R_1$ and some for $R_2 = \infty$. Two r.f. filters were also set up and tested in the equivalent lattice form for matching balanced to unbalanced lines.

In general the agreement between measurements and The greatest discrepancy calculations was close. occurred in the pass band where the calculated insertion loss was zero or very small. In this region typical high- and low-pass filters showed 1- or 2-db loss, and band-pass filters (with three coils) as much as 5-db loss. The discrepancy is presumably due to the neglect of component losses in calculations. The loss has the effect of reducing the ripple in the pass band, and several band-pass filters designed with t = 0.5 showed only 1- or 2-db variation over the pass band, instead of the expected 3-db. One filter, designed for $R_2 = \infty$ and with t = 0.41 was tested with a value of $R_2 = 5000$ ohms ($R_2 = 10R_1$). It showed about 0.6 db more insertion loss in the pass band than it had without the resistor, and no measurable difference in loss outside the pass band. Evidently R₂ need not be extremely high to be considered " infinite."

Simplified GCA

A NEW precision approach radar known as SPAR has been developed in the U.S.A. which provides all the facilities of a full-scale ground controlled approach (GCA) system for landing aircraft in poor visibility and at the same time is simple to operate and can if required be moved quickly from one site to another. The total weight is under one ton and the various parts break down into conveniently sized units for handling and for transport by aircraft if necessary. The whole equipment can be dismantled in six man-hours and re-erected in the same time.

The illustration shows the type and arrangement of the aerials; each measures 8ft × 2ft and they scan mechanically in azimuth and in elevation respectively, the former over an arc of 30° and the latter 10° (-1° to +9°).

What is thought to be a unique feature of this GCA is that both glide and approach paths (elevation and azimuth information) are displayed on a single 17in extra-long-persistence c.r. tube. "B" scans are used in both cases with glide path information shown on the top half of the tube and approach path information below. A logarithmic scale of range is employed, which is appropriate since it gives the greatest expansion of the trace at the most critical stage of the talk-down descent; just before the actual touch-down.

Predetermined glide and approach paths are applied

electronically to the screen of the tube and it is only necessary for the controller to keep the two elongated echoes astride these displayed paths to bring the aircraft down safely. Relevant flying instructions are passed by v.h.f. radio-telephone.

A high degree of accuracy is claimed for this system; ± 20 ft at touch-down, just before which the pilot takes over for a visual landing, and 0.5% of the range are the figures given.

The aerial unit can be positioned either on the centre line of the runway or to one side of it, the maximum displacement off centre being 1,000ft.

Brief technical details of the in-stallation are as follows: operating frequency, 9,080 Mc/s ±1%; pulse width, 0.5 µsec; peak power 50 kW; range, 10 nautical miles; aerial scan rate, 2 per sec azimuth and ele-

WIRELESS WORLD, SEPTEMBER 1955

vation. Provision is made for optional circular polariza-tion to combat any clutter or degradation of the system by rain droplets. The power input required is 3.5 kVA at 115/230 V a.c. 50/60 c/s single phase. The equipment is a Bendix product and is handled in the U.K. by Elliott Bros., Century Works, Lewisham, London, S.E.13, who recently demonstrated it on De Havilland's aerodrome at Hatfield

Havilland's aerodrome at Hatfield.



elevation and azimuth information displayed on a single extra-long persistence c.r. tube.

Vertical Pattern of V.H.F. Aerials

New Method of Measurement Dispensing with the Need for High Towers

By E. G. HAMER,* B.Sc.(Eng.) Hons., A.M.I.E.E.

HE increasing use of v.h.f. equipment for mobile services, both of the business radio and public utility types, has called for intensive development to improve the performance of all the various units involved. In the case of the transmitter the maximum power output is restricted by regulations laid down by the local licencing authorities, and to some extent by the economic maximum power consumption of the mobile The output signal-to-noise ratio of equipment. modern receivers is controlled mainly by the noise factor of the input circuits when the thermal noise is The noise factor varies between inpredominant. dividual designs but is usually as low as 4 db up to 100 Mc/s, and 6 db up to 180 Mc/s. The main items which remain, and which could possibly give improved performance are the aerial systems and feeders. A small improvement say 1 to 2 db could be made by using low-loss air-spaced feeders, but this improvement would be outweighed by the large increase in initial cost of the improved feeder cable.

Many types of aerials have been used in the past both for the fixed and mobile stations, and each system designer has had his own particular favourite. The performance of several types of aerials has been suspect in the past, their failings becoming apparent during the course of trials or demonstrations. This in many cases has led to conflicting opinions on the suitability of various types of aerials for different uses, and it has not been possible to recommend on technical grounds the best aerial for various types of service. It has been thought for some time that the vertical polar diagram of the various types of aerial varied considerably, and it is possible that the diagram changes rapidly with small changes of frequency, this being of importance where double frequency working, or

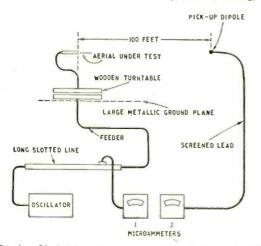


Fig. 1. Block schematic diagram of the equipment used for the measurements described in the text.

common acrials are in use (Ref. ^{1.2}). The lack of information in the past has been due to the practical difficulties involved in the measurement of the true vertical polar diagram of an aerial, as even with the use of a high tower only part of the diagram can be measured. To some extent the vertical polar diagram of an aerial will depend upon its location and method of mounting, so that any measurements made will only apply to the particular equipment used, or some idealized case, say that of free space. In most aerials used for mobile services the desirable factor of a low standing-wave ratio, and lack of energy fed back down the outside of the feeder are sacrificed in the interests of low initial cost; and a " live feeder can have a pronounced effect on a vertical polar diagram, or on the symmetry of both the horizontal and vertical diagram, usually giving a degradation of performance in the required directions.

With a view to checking this last unknown factor of system performance (i.e. the aerial) it was decided to measure the approximate vertical polar diagram of various types of aerial. It has been shown in the past that the vertical polar diagram of simple aerials comprised only of vertical elements could be obtained by laying the aerial horizontally above a large ground plane and either rotating the aerial itself, or moving the receiving test aerial around at a fixed radial distance from the aerial being measured. But this method has not been justified in the past for more complex aerials consisting of mixtures of horizontal and vertical elements. The techniques used have been discussed in a previous paper (Ref. ⁵) and provided certain precautions are taken reasonably accurate results will be obtained. The results obtained compare favourably with part diagrams taken when using a high tower to move the receiving aerial in a vertical direction. This to some extent may be fortuitous as the measured true vertical diagram will vary according to the height at which the aerial under test is mounted and also to the surrounding terrain.

Fig. 1 shows a block schematic diagram of the equipment used; the aerial under test was mounted on a wooden turntable which itself was set on a large metallic ground plane laid on the roof of a wooden hut. The aerial was connected by a suitable feeder to an oscillator through a long slotted line. The pick-up dipole was mounted 100 feet away and connected to a bridge rectifier, the resulting direct current being fed by a screened lead to microammeter 2. When measurements were made the radio frequency power into the aerial from the oscillator was adjusted to give a constant field strength at the pick-up dipole as measured by microammeter 2, and the power fed to the aerial measured by use of the long slotted line and microammeter 1. Fig. 2 is a sketch of the pick-up dipole head, a resonant circuit with the centre earthed was

* Research Laboratories, General Electric Company, Wembley.

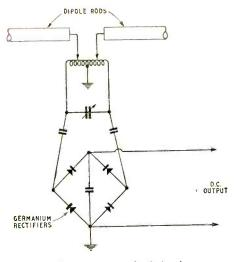


Fig. 2. Pick-up dipole head.

used to eliminate stray and unwanted pick up from powerful medium wave stations. A bridge formed of four germanium rectifiers was tapped on to the coil via isolating capacitors. A pick-up circuit of this kind, although insensitive, has the advantage of long-term stability, and requires no returning or power supplies; it was mounted at the top of a plywood telescopic mast on a level with the aerial under test. By plotting the inverse of the power fed into the aerial under test to give a constant field strength at the pick-up aerial the polar diagram of the aerial was obtained.

The product of the maximum and minimum relative voltages as measured by the long slotted line is directly proportional to the power being fed into the aerial (Ref. ³), and by obtaining this product at various positions the polar diagram is obtained. For any given aerial setting as the standing-wave ratio is constant the aerial power is proportional to V_{max}^2 and the field strength at the pick-up aerial to V_{max} where V_{max} is the relative voltage at a maximum and minimum relative.

mum position along the slotted line. It is convenient only to measure V_{max} and V_{min} at a few positions to obtain the standing-wave ratio, and at all other positions only to measure V_{max} . This obviates the need to keep moving the probe of the slotted line, thus reducing the time taken to make a series of measurements, which in itself tends to increase the accuracy as the effect of drift of measuring equipment is minimized.

The average time to take a complete polar diagram of an aerial with a mechanically driven turntable, and with 10-deg intervals is thus reduced to 10 to 15 min. These individual diagrams are rescaled to a basis of equal radiated power, and hence direct comparisons of the performance of various types of aerials tested may be made (Ref. ⁵). Figs. 3, 4 and 5 are photographs of some of the

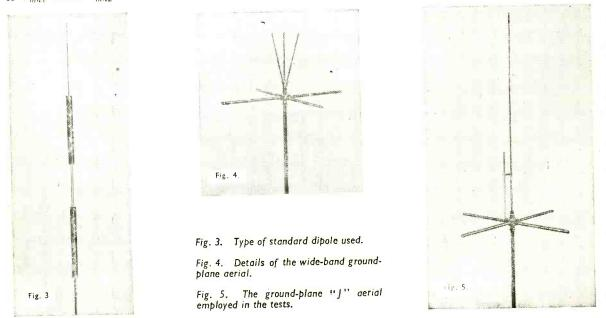
Figs. 3, 4 and 5 are photographs of some of the aerials tested and Fig. 6 shows a comparison of the performance of various types of aerial when radiating the same power, and plotted on a basis of relative field strength. The Aerial Table shows the relative gain of the various types of aerial in a horizontal direction when compared with the equivalent omnidirectional source.

It will be noted that in the case of asymmetric

AERIAL TABLE

Type of Aerial	Gain over Omni-directional Source	
Standard Dipole Sleeve Dipole Ground Plane Wide band Ground Plane Simple "J"	2.2 db (theoretical 2.15 db) 1.5 db -0.5 db -0.4 db 2.6 to 2.9 db depending on direction	
Ground Plane "J" $\lambda/4$ rods) Ground Plane "J" $\lambda/2$ rods)	0.5 to 1.5 db depending on direction 1 to 2.5 db depending on direction	

Gain of various types of aerial in the horizontal plane.



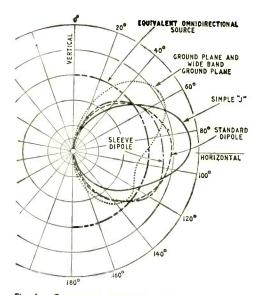


Fig. 6. Comparison of various aerials.

aerials the gain varies according to the actual direction in the horizontal plane; also although in Fig. 6 the ground-plane aerial and wide-band ground plane are shown as having the same diagram small differences do exist and these account for the variation of horizontal gain as shown in the Aerial Table. Fig. 7 shows the average vertical polar diagram of the ground plane "J" aerials. These aerials are asymmetric and the polar diagram depends upon the actual direction of measurement. These average figures are taken by combining the diagrams taken in various planes so as to give a representative answer. This effect is also shown in the Table where the horizontal gain is seen to vary according to the direction of measurement.

In the case of aerials which are asymmetric in both horizontal and vertical planes, the average of the "Rousseau" diagram (Ref. ⁴) in several directions should be taken. By applying this construction to the results obtained for the different aerials under test, they may all be scaled to have the same mean spherical intensity, and hence directly compared. This is probably the most accurate method but in the case of complex aerials where the mean of many "Rousseau" diagrams would have to be taken; the actual relative power fed to an aerial can be quickly obtained by dividing the V_{max} reading by the standing-wave ratio as measured at the slotted line. For any given aerial the standing-wave ratio will be constant and hence need only be measured once.

This is seen to be true as Relative Power $= V_{max} \times V_{min}$

to aerial

$$V_{max}^{a} \times \frac{V_{min}}{V_{max}} = \frac{V_{max}^{a}}{s.w.r.}$$

The reciprocal of this value is plotted, as the pick-up voltage has been kept constant.

The comparative power at the pick-up dipole if the radiated power is kept constant is proportional to

20 40⁶ F0. 60 80 HORIZONTAL HORIZONTAL 100 100 WITH X/2 WITH X/4 8005 RODS \$20 120 EQUIVALENT OMNIDIRECTIONAL 140 SOURCE 140 160 160 1800

Fig. 7. Average polar diagrams of ground-plane "J" aerials.

and the field strength at the pick-up dipole if the radiated power is kept constant is proportional to

$$\frac{\sqrt{\text{s.w.r.}}}{V_{max}}$$

This method is of course subject to errors due to drift of the measuring equipment, and other errors of measurement.

For normal communication services it would appear that the best aerial to use is the simple "J" aerial, or dipole aerial with or without sleeve suppressor. The ground-plane "J" aerials offer little if no technical advantage despite their additional com-Ground-plane aerials would appear plications. definitely unsuitable for land mobile services, although they would have an advantage if used in mobile services to aircraft. These conclusions are based on tests conducted at a single frequency and where the aerials are to be used for multiple frequency working this may not be true. It is possible that an aerial which at a single frequency gives a slightly inferior performance, may hold this performance over a wide band of frequencies; whilst another initially superior aerial may have its performance seriously degraded by slight changes of frequency. This will probably be shown very markedly in special types of stacked aerials used to give omnidirectional gain in the horizontal plane.

REFERENCES

¹ Watson, Jones and Owen, "Common Aerial Working for V.H.F. Communication" *Proc.I.E.E.* 94, Part IIIA pp. 644-648.

² E. G. Hamer, "V.H.F. Common Aerial Working," *Electronic Engineering*, XXIII, No. 281, July 1951, pp. 244-249.

³ E. G. Hamer, "Slotted Line Techniques," *Electronic Engineering*, Dec. 1951.

⁴ E. W. Golding, "Electrical Measurements and Measuring Instruments" (Sir Isaac Pitman & Sons, Ltd., Third Edition, 1948), page 406.

⁵ E. G. Hamer, "V.H.F. Aerial Radiation Pattern Measurements." *Electronic Engineering*, October 1953, Vol. 25, pp. 427-431.

FOURIER—Fact or Fiction?

Why Sine Waves?

By "CATHODE RAY"

EARS ago—around 1930 if I remember rightly there arose a great public controversy, the like of which, regrettably, never emerges nowadays to gladden our dull lives. Everybody has become too sophisticated to proclaim, with any show of authority, that mathematicians are wrong, or that the earth is flat, or television is a hallucination. But at the time I mentioned there were a number of persons well known in the radio world, including no less an authority than the late Sir Ambrose (Valve) Fleming, who said—and stuck to it—that sidebands were imaginary; a mere mathematical fiction. The dispute reached such a pitch that actually a Governmentsponsored Committee was appointed to go into the thing, and the result was Special Report No. 12 of the Radio Research Board, published by H.M.

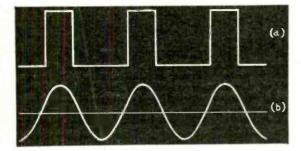


Fig. 1. Is it true that waveforms such as (a) are really and inevitably made up waveform (b) at various frequencies ?

Stationery Office in 1932. But by then the subject had gone cold.

The same kind of doubts about the reality of what is represented by mathematical processes must often visit the minds of students faced with the Fourier theorem—the one that says that periodic waves of any and every shape can be regarded as made up exclusively of pure sine waves having frequencies that are whole-number multiples of the fundamental frequency of the wave. It certainly is difficult to believe that waveform (a) in Fig. 1 can be constructed entirely from smooth waves of form (b). There is some excuse for the feeling that this can be no more than a "mathematical fiction"—an ingenious device to help with calculations, but not a physical reality.

Other questions may well be asked. What is it about waves of the particular shape (b) that they and they alone have only one frequency? How did they come to have the special privilege of being the sole ingredients of all other waveforms? Did Fourier confer it, or is it an immutable law of Nature? Is there any other waveform that could be substituted?

When I started looking up a few books to see what they said on such questions, I found that they didn't even ask, much less answer them. They just took for granted that a single-frequency wave must be a sine wave*, and that Fourier has no competitors. A more thorough search revealed some clues, but not much that could be considered to be crisp answers. Perhaps you would like to try answering the above questions yourself before reading on.

Fundamental Frequency

To clear the ground, I would remind you that the Fourier theorem applies only to *periodic* waveforms; i.e., those that repeat exactly and for ever. In practice, "for ever" can be interpreted rather freely, without making a great deal of difference, as "a considerable number of periods" (or cycles, as they are more often called). One period is the shortest time required for a showing of the complete programme, before it starts to repeat. Fig. 1 shows three identical copies of each waveform; and if what it shows occurred during one-thousandth of a second the fundamental frequency would be 3kc/s. In (a) there would be (according to Fourier) other frequencies, whole-number multiples of 3 kc/s; but (b) being a sine waveform has (it is generally assumed) no other frequency.

Look now at Fig. 2, which is the kind of thing * Throughout here, "sine wave" includes the cosine wave, which is the same thing advanced quarter of a cycle in phase.

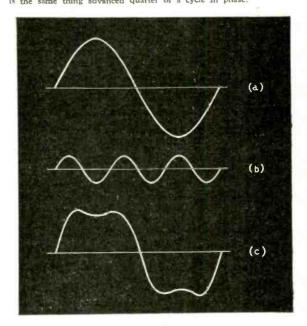


Fig. 2. Example of how a fundamental sine wave (a) and a harmonic (b) add up to a different waveform (c).

commonly used to demonstrate Fourier. First, at (a), is one cycle of sine waveform. Next (b), three cycles of the same form in the same time and therefore three times the frequency. If (b) is added to (a), its first and second positive half-cycles augment the lower slopes of the positive half-cycle of (a), and its first negative half-cycle flattens the positive peak of (a), so the result is something like (c). Among other things, this demonstration is supposed to convince everybody that (c) is necessarily a composite wave, made up of a fundamental (a) and third harmonic (b), both of these of course being of sine form.

But what if somebody, just to be awkward, comes along and draws Fig. 3 showing that adding together the non-sine waves (a) and (b) gives a sine wave (c), so (c) must be a composite wave, made up of a fundamental and third harmonic? Would you be able to explain why Fig. 2 must be accepted rather than Fig. 3?

Credentials in Doubt?

Of course, if some mathematician should chip in with a neat proof that a perfect sine wave cannot in fact be constructed in this way from any one other waveform, it would give us some ground for believing that the sine waveform had a special claim. (I have failed to find any such proof, and would be glad to receive offers.) Still more would the prestige of the sine wave be boosted if a Fourier series (of sine waves) could be shown to be the only one that can be used for constructing other wave forms. There, at least, I have authoritative mathematical guidance, and it is to the effect that waveforms can be con-structed from series other than sine. So the sine wave is still, as it were, confined in our mental guardroom, unable so far to produce complete evidence of its intitlement to the very special status commonly granted to it.

Thinking over the thing, I eventually arrived at several reasons why the sine should be selected in preference to all others, but nothing to rule all other

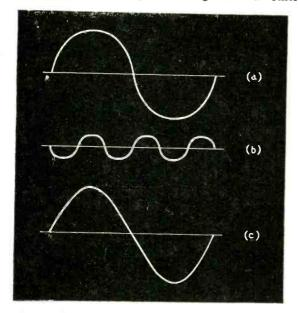


Fig. 3. Here, a non-sine waveform (a) and its harmonic (b) add up to a sine wave (c).

forms completely out on principle. The further book search I mentioned tended to support these reasons, so here they are.

They can be divided into two lots: mathematical and physical. Suppose we were to start absolutely from scratch to choose some function of time that would make the most suitable basis for expressing repetitive events. The simplest for this purpose would be something that goes on continuously at a steady rate and yet repeats itself identically in definite periods. Nothing that I-or apparently anybody else-can think of fits this description so simply and well as what in the physical world appears as steady Mathematically, it is change of angle at rotation. a constant rate. Suppose OA in Fig. 4 is a fixed line to mark the start of an angle, and the angle between it and OB (labelled θ) increases at a constant rate. When the angle has changed by one whole revolution, or 360°, or 2π radians (all of which are the same thing), the position is exactly the same as at the start, and what happens during the next 2π radians is exactly the same as during the last. So it fits perfectly with the definition of "periodic." Call the number of periods or cycles or revolutions per second f. The angle traced out per cycle is 2π radians, so the angle traced out per second is $2\pi f$, written ω for short; and consequently the angle be-tween OA and OB (i.e., θ) at t seconds from the start (when t=0) is ωt . So we have

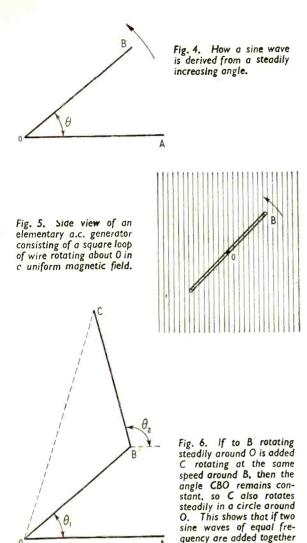
 $\theta = \omega t$

Now for many purposes (as we shall see) the significant thing about this circular motion is the height of B above the horizontal (OA). That height, in relation to the maximum it can attain-obviously equal to the length OB-has been named the sine of the angle AOB, abbreviated to $\sin \theta$. It is what the length OB has to be multiplied by to give the height of B above OA. When $\theta = 0$ (or 180°), $\sin \theta$ is obviously 0; when θ is 90° it is 1, and when θ is 270° it is -1. Plotting sin θ against θ from 0 to 360° (or 2π radians) we get the familiar curve of Fig. 2(a). Suppose the maximum height, equal to the length of OB, is denoted by H. Then the height at any time t must be $H \sin \omega t$. So if we plotted height against time we would get a curve just the same shape as Fig. 2(a), of maximum or peak height H, and with f complete waves per second. Mathematically, there is nothing to equal this for simplicity and clearness in expressing uniform periodic motion or change. But from our point of view the more important thing is that it ties up perfectly with so many of the technicalities to which Wireless World is devoted.

Elementary A.C.

Take, for example, the generation of alternating current by the most elementary arrangement we can think of—a loop of wire rotated at constant rate in a uniform magnetic field. The vertical lines in Fig. 5 represent the direction of the field, and B is an end view of one of the two horizontal parts of a square loop of wire rotated about O. When the loop is horizontal, the wire is all moving along the field, so has no e.m.f. generated in it. When vertical, the wire B is cutting directly across the field, so e.m.f. is a maximum. At all positions, the e.m.f. is proportional to the sine of the angle, so the waveform of the e.m.f. is a sine waveform.

A still more significant thing is what happens when



we use this sine-wave e.m.f. to drive current through a circuit. No matter how complicated the circuit provided only that it is linear—the waveform of the current is the same. It may be shifted backwards or forwards relative to the voltage wave, but the shape is identical. This is not true of any other waveform. Lord Rayleigh put it rather nicely in his *Theory of Sound*: he said that a simple tone (by which he meant one having sine waveform) "is the only one capable of preserving its integrity among the vicissitudes it may have to undergo. Any other kind is liable to a sort of physical analysis, one part being differently affected from another."

the total is also a sine wave.

This is bound up closely with the very significant and important fact that electrical and mechanical arrangements that give rise to periodical or to-and-fro or wave motion, called oscillation or vibration, tend, when conditions are reduced to the simplest or ideal, to cause the waveform to be of the sine pattern. The "arrangements" referred to include, as the essential minimum, capacitance and inductance in the electrical systems, and their analogues, compliance and inertia, in the mechanical systems. Now our electrical theory teaches us that while the current through

a linear resistance is proportional to the e.m.f. across it (Ohm's law), the current through a capacitance is proportional to the rate of change or "differential" (nothing to do with engine drivers or motor cars) of the e.m.f., and the current through an inductance is proportional to the opposite of the differential—the "integral"—of the e.m.f. The differential of a curve on a graph is represented by the slope of the curve, and if you draw a graph of the slope of a sine wave you find that it has exactly the same waveform as the sine wave, subject to a phase advance of quarter of a cycle. So obviously if you perform the reverse operation-draw the integral curve, the graph of whose slope is a sine wave—you get another sine wave, shifted quarter of a cycle the other way. The sine waveform is the only one of which that is true, and it accounts for the fact that the current waveform in capacitive and inductive circuits, as well as resistive, is only the same as the voltage waveform when that has the sine shape. It accounts for a lot of other things, too, such as the tendency for oscillation to have a sine waveform, the more nearly the conditions that cause it are reduced to simple inductance-and-capacitance.

Another interesting point is that the wave formed by adding together any number of sine-wave variables of equal frequency but different phase has itself a sine form. So if there are two or more sine-wave currents flowing in the same circuit, even if they are out of phase with one another, the total current has sine waveform. This may not be obvious if you draw the separate waveforms, and it is laborious to add them up point-by-point on a graph; one can much more easily see it by slightly elaborating Fig. 4-adding another "vector" line like OB, but at a different angle (Fig. 6), and then noting that the tip of it (C) performs a circular motion around O, just as if it were the tip of a single vector OC representing the total of the other two. But if you try adding together any other out-of-phase waveforms you will find that the total has a different form. So if electrical engineering (for example) were based on any other waveform, the whole thing would be unbearably complicated and difficult.

A Tricky Question

Even without detailing all the significant consequences of the foregoing significant facts about sine waves (which could easily take up thousands of pages) the most sceptical reader may be willing by now to concede that the sine wave has the best claim to its proud position in science. But besides the question of the realities of harmonics (which we shall have to leave till next month), we still have the question of why only sine waves have a single frequency. It would not do, however, to start a murder trial by asking the accused why he murdered his wife. His lawyer would be very quick to object that it had not been established that he had murdered his wife. We have not yet established as a fact that the waveform of a singlefrequency oscillation is necessarily sine.

Your first reaction may be that this is a frivolous question—of course a sine wave has only a single frequency and is the only single-frequency waveform; if it weren't the Fourier theorem would be complete nonsense, and so would most—anyway, a lot—of our basic theory. Yes; we may be quite sure it is true, but can we prove it? Obviously if it can be proved that a single-frequency waveform is

necessarily a sine waveform, it will be a still more decisive fact with which to justify our enthronement of the sine wave. But let me point out that the Fourier theorem doesn't prove it; it only shows that any waveform can be regarded as made up of sine waves having frequencies that are 1, 2, 3, 4, etc., times the fundamental frequency. It doesn't prove that there is no other waveform of which this is true.

Of course, all hinges on what we mean by "frequency." Are we not-perhaps unconsciously-relying on the admittedly strong status of the sine wave to define the frequency of any waveform as the frequency of the sine waves into which Fourier analyses it? Are we not, in fact, committing the logical fallacy called (don't ask me why) "begging the question," i.e., basing a "proof" of something on the assumption of that something? Have we any absolutely independent scientific ground for saying that if an oscillation occurs at only one frequency its waveform must be sine? Is "frequency" a basic characteristic of Nature that we are bound to accept, or is it one of those things, like "offside," that could mean different things, and can only be made to mean one thing alone by people agreeing to accept an arbitrary definition? Ĭf we define frequency as (for example) the rate at which identical events occur, can we show why Fig. 1 (b) has been chosen, rather than (a)-or any other of a variety of waveforms—as having only a single frequency?

I suppose you will say at once that it can be per-

fectly easily demonstrated; if a transmitter puts out a pure sine waveform it can be picked up on only one frequency—the fundamental—but if it has any other waveform it can be tuned in on harmonic frequencies. What more proof could one want?


Well, I may be a bit awkward, but I must point out that the tuning-in is done by an arrangement that by its nature responds to sine waves. But in a single cycle of a pure sine wave, the variable attains 70.7% of its peak value four times, at evenly spaced intervals, and if some device responded to this condition it would respond four times per cycle and would reckon the frequency accordingly. It might be that a system could be devised that would respond to square waves only at their fundamental frequency, and would interpret sine waves as composed of an infinite series of harmonic square waves. That may sound rather fantastic, and anyway, I am not proposing that in practice our usual concept of frequency based on sine waves should be abandoned; but it is an interesting thing to consider whether we can prove that frequency is necessarily and inevitably based on sine waves, or whether that is merely a matter of convenience, because it fits in with the way tuning circuits and ears happen to work.

Next month we shall consider whether all non-sine waves are really composed of sine waves, or only mathematically; and how square waves, sawteeth, etc., are analysed, and what they contain.

Ultrasonic Fish Detection

Depth Sounding Equipment Based on Radar Technique

Complete equipment (right) with typical response from a concentration of herring off Denmark (below).




A NEW echo-sounding device recently introduced by Pye Marine as an aid to trawler fishing is notable for being all-electronic in operation and is claimed to be more sensitive than previous equipments of this kind. The transmitter consists of a 30-kc/s oscillator working into a magnetostriction transducer which sends pulses of ultrasonic energy from the bottom of the fishing vessel towards the sea bed. Reflections from shoals of fish and the sea bed are received by another transducer and, after amplification, are applied to the deflection plates of a c.r.t. display system. They appear on the screen as horizontal deflections on either side of a vertical timebase which represents the depth to which the equipment is sounding (see picture).

The speed of the timebase can be varied by a control knob which also moves a pointer on a calibrated scale showing the depth corresponding to the finish of the trace. (Depth, of course, determining the transit time of the ultrasonic pulse.) This ensures that as the sounded depth is decreased the trace is expanded to increase its scale. The variable timebase actually provides the means of triggering the transmitted pulse. Thus, as the timebase speed is increased for decreased sounding depth so also is the p.r.f. of the transmission, to the maximum possible for that depth. Successive echoes combine to form a steady picture as soon as the p.r.f. is high enough and in practice this occurs at depths less than 100 fathoms.

Another control knob calibrated in depth enables a marker to be moved up and down the trace. This actually deflects a portion of the trace, equivalent to a depth of seven fathoms, bodily to the right, and it can be placed over any echo that one wishes to investigate. By means of a secondary timebase the selected seven fathoms can then be expanded to fill the whole screen for examination in detail. In the circuit this secondary time base and the marker are both triggered from the start of the main timebase through a variable delay circuit, the control knob of which carries the depth calibration.

The design has taken into account the variations present in ships' power supplies, and a 10% voltage change is permissible.



OR some years, the author has been concerned with the construction and development of various small experimental units up to the prototype stage. The units usually embodied not more than half a dozen valves and their associated components and in general, the chassis, panels, etc, used for one job were not suitable for further use. Accordingly, they were either scrapped, or put in a cupboard and forgotten until the next "open day" when they would be hastily stripped of components and crushed into a bulging scrap metal bin.

It was with a view to reducing this wastage of time and material that the author set about devising a chassis that would possess the often conflicting features of simplicity and versatility.

(1) Be capable of assembly for a particular need from a small number of "standard parts."

(2) Be capable of accepting a circuit containing up to six valves of B7G or B9A type, a lesser number of valves with somewhat larger bases, or a mixture of any such types in any order.

(3) Positions of valves, potentiometers, switches, etc, should be capable of alteration without difficulty.

(4) Assembly should be capable of standing upright (i.e., with the valves base downwards) or inverted to

Fig. 2. Details of two alternative end plate are given in (a) while (b) shows the end-plate bracket and (c) one of the long runners.

WIRELESS WORLD, SEPTEMBER 1955

Standard Chassis

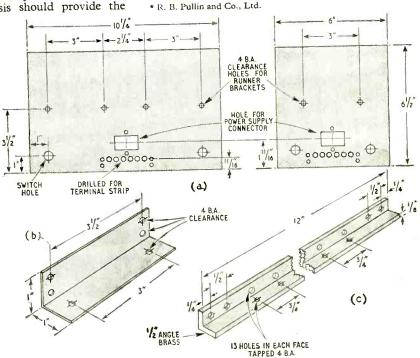
Versatile System for the Experimenter and the Development Laboratory

By T. K. COWELL*

facilitate wiring, alterations, voltage checking, etc. (5) Be possible to join one chassis to another for larger layouts, without reducing the flexibility of the system.

Dimensions of Parts

As bench supplies of h.t. and l.t. are usually available in development and research establishments, it was felt that a plug and socket connection would suffice together with simple facilities for switching and metering. The chassis described here fulfils the requirements outlined and the dimensions given in the sketches have been found to be satisfactory in practice.



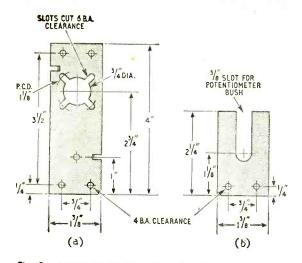


Fig. 3. Details of (a) the valveholder plate and (b) the potentiometer plate.

Reference to Fig. 1 will show that the chassis is made up of component plates (for valveholders, potentiometers, etc.) mounted on two rails, or runners. The runners are supported by a pair of end plates. One of the end plates carries a power supply connector, switches and a terminal strip to facilitate supply metering and control. The runners are fixed to the end plates by a simple bracket, Fig. 2 (b), which ensures adequate rigidity.

As illustrated in Fig. 2 (a) the end plates are made in two sizes, so that a simple doubling of chassis width is possible, using the standard runners and component plates.

One of each pair of end plates is drilled and cut to accept two small toggle switches, an eight-way chassis mounting plug, and a terminal strip. The other plate of each pair is left plain, except for the fixing holes for the runner bracket.

Only one runner is shown in Fig. 2 (c) as the two are identical. By making the component plate fixing hole spacing equal to \$in, it is possible to mount long tag-strips of either the miniature type ({in spacing), or the larger type with {in spacing, along the runners.

Component Plates

The plates illustrated in Fig. 3 are those found to have been most generally useful, and may be very easily fabricated. The valveholder plate, Fig. 3 (a), is capable of accepting either B7G or B9A holders in any one of four positions. Also, as the hole is positioned towards one end of the plate, the latter may be fitted to the runners in two ways.

To save time and trouble in fitting earthing tags, a pair of saw-slots are made in either side of the plate, leaving a tag that may be bent up. One 4-BA clear hole is drilled in the plate to facilitate fitting a small tag-strip, or stand-off terminal, if required.

The potentiometer plate, Fig. 3 (b) needs little explanation beyond the fact that it is slotted for easy removal of potentiometers, rotary switches, etc. The distance between adjacent shaft centres is normally 11in, but the slot permits the vertical staggering of components whose diameter somewhat exceeds this figure.

Input and output terminations may be made on small, single screw fixing stand-off terminals, but tagstrip would do equally well. In cases where screened input and/or output leads are necessary, suitable sockets could be mounted on the appropriate component plate.

The valveholder plates are made of brass to facilitate soldering, but aluminium alloy is satisfactory for the other parts, provided that earthing points on individual valve plates are bonded together. For work usually involving large components it would probably be convenient to scale-up the whole system, but the author has found that a chassis of the size illustrated is a fair compromise for the majority of experimental applications.

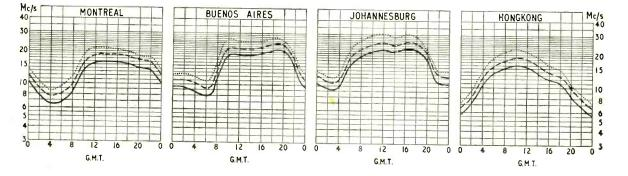
FREQUENCY BELOW WHICH COMMUNICATION SHOULD

BE POSSIBLE FOR 25% OF THE TOTAL TIME

BE POSSIBLE ON ALL UNDISTURBED DAYS

- PREDICTED AVERAGE MAXIMUM USABLE FREQUENCY FREQUENCY BELOW WHICH COMMUNICATION SHOULD

SHORT-WAVE **CONDITIONS** Predictions for September



THE full-line curves given here indicate the highest frequencies likely to be usable at any time of the day or night for reliable communications over four long-distance paths from this country during September. Broken-line curves give the highest frequencies that

will sustain a partial service throughout the same period.

460

Aerial Circuit Magnification

NPUT circuits with bottom capacitive coupling are commonly encountered in commercial broadcast receivers. A typical arrangement is that shown in Fig. 1, in which C represents the lumped capacitance (including any trimmer, gang or fixed capacitor, valve input capacitance and all strays); C_e is the coupling capacitor shunted by R whose value is chosen to be much greater than the reactance of C_e at the lowest radio frequency to which the receiver tunes and much smaller than the reactance of C_e at supply mains frequency so as to minimize any hum pick-up by the aerial; and L is the aerial coil. For medium and long waves, the equivalent circuit of Fig. 1 is given in

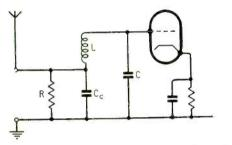


Fig. 1. Typical aerial input circuit with capacitive bottom coupling.

Fig. 2, where, for simplicity, R and the valve input resistance have been neglected, C_a represents the internal impedance of the aerial (mainly capacitive) ωL_a .

and
$$r = \frac{1}{0}$$

Fig. 2 is transformed, by Thévenin's theorem, into Fig. 3, where at any resonant frequency $f\left(=\frac{\omega}{2\pi}\right)$ of the aerial input circuit, the total circuit impedance = r.

$$\therefore \mathbf{E}_{o} = \mathbf{E}_{a} \cdot \frac{\mathbf{C}_{a}}{\mathbf{C}_{a} + \mathbf{C}_{o}} \cdot \frac{1}{\omega \mathbf{C} \mathbf{r}} \qquad \dots \qquad (1)$$

Since the O of the circuit

$$= \frac{\omega L}{r} = \frac{C + C_a + C_c}{\omega Cr(C_a + C_c)}$$
equation (1) can be rewritten:

$$\mathbf{E}_{o} = \mathbf{E}_{a} \cdot \frac{\mathbf{Q} \, \mathbf{C}_{a}}{\mathbf{C} + \mathbf{C}_{a} + \mathbf{C}_{c}} \quad \cdots \quad \cdots \quad (2)$$

$$\therefore \text{ Aerial circuit gain}^{\dagger} = \frac{Q C_a}{C + C_a + C_c} \qquad (3)$$

This generalized equation (3) can now be applied to

*Development and Engineering Dep ., E. K. Cole Ltd.

[†]The terms "input circuit magnification", "aerial circuit gain" and "aerial step-up" are used synonymously to mean the ratio of E_{σ} to E_{σ}

WIRELESS WORLD, SEPTEMBER 1955

Notes on Capacitive Bottom Coupling for Medium- and Long-wave Receivers

By S. KANNAN,* B.Sc., Assoc.Brit.I.R.E.

the two commonly encountered types of aerial tuned circuits:

(a) Variable Capacitor Tuned Circuit: as shown in Fig. 4, where C_s denotes the sum of all strays and valve input capacity, $C_t =$ trimmer capacity, $C_v =$ aerial tuning capacitance and $C_t + C_v + C_s = C$ of Fig. 1.

Due to C_v (usually one section of a ganged condenser), the value of C varies over the band, and hence, as shown in equation (3), the aerial gain also varies over the band. However, in order that the disturbance of the tuning by changes in aerial capacitance (C_a) be kept at a minimum (and in some cases in order also that the aerial circuit frequency coverage be not unduly restricted), C_c is usually much greater than C_a . In a typical medium-wave circuit, with $C_a = 200 \text{pF}$, $C_c = 4,700 \text{ pF}$, $R = 10 \text{ k}\Omega$, $C_c + C_s$ = 70 pF, $C_v = 13$ to 528 pF, the aerial gain at the 200.0

l.f. end of the band will be $=\frac{200.Q}{5498}$, while the gain 200.Q

at the h.f. end will be = $\frac{1000}{4983}$

Hence, if the Q of the circuit remains fairly constant

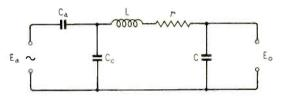
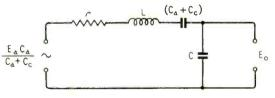
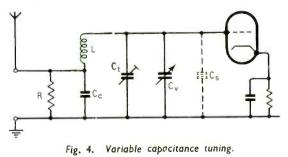


Fig. 2. Equivalent circuit of Fig. 1.







over the band, the gain at one end of the band will be $\frac{5498}{1002} = 1.1$ times that at the other end, the gains at

4983 intermediate frequencies falling between these limits. Thus, with such a coupling, one desired feature of aerial circuit design is achieved, viz., fairly constant aerial gain over the band. Another desired feature, viz., a high enough aerial gain, will not be achieved with this method of aerial coupling unless the Q of the circuit is fairly high. Perhaps this explains why this method of coupling was not popular with designers in the days before ferrite-cored aerial coils, when the Q of air-cored and dust-cored aerial coils of normal dimensions rarely exceeded 50 and consequently more aerial gain could be obtained with other forms of aerial coupling. With the advent of ferrite cores, however, Q's of the order of 180 are easily held fairly constant over the band and, even allowing for a reduction of this Q by 50% due to valve input and other circuit damping, adequate gains are still obtainable.

Equation (3) also shows that, provided the circuit Q is constant over the band, the r.f. input sensitivity at aerial input must needs vary over the band by not more than the ratio indicated, viz.

$$(C_a + C_c + C_i + C_s + C_{v-max})$$

to $(C_a + C_c + C_i + C_s + C_{v-\min})$. Hence, if in a receiver where circuit Q is nearly

constant over the band, the aerial sensitivity figures vary by an abnormal ratio (e.g., $100 \ \mu\text{V}$, to $10 \ \mu\text{V}$, over the band, which is not borne out by equation (3), the designer would do well to look elsewhere for the trouble, e.g., inconstant oscillator performance, wide tracking or ganging errors, etc.

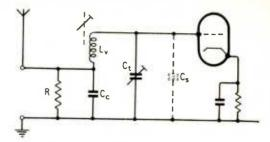


Fig. 5. Permeability-tuned aerial circuit.

(b) Permeability-tuned Circuits: Equation (3) also shows why this coupling system is especially suited for many applications of permeability-tuned aerial input circuits. One example is a car-radio design where an efficient coupling of the rather inefficient car-aerial was carried out by this method (see Fig. 5). With $C_a = 68 \text{ pF}$, $C_c = 90 \text{ pF}$, $C_t + C_s = C = 100 \text{ pF}$, and the circuit Q varying between 20 and 40 over the band, the aerial step-up over the band was between 5.35 and 7.9. Thus with permeability-tuned circuits, and especially in applications (e.g., car-aerial installations) where the designer need not provide for much possible variation in C_a , a low value of C_e can be used to obtain good aerial gains even with low-Q aerial coils. It should be noted, however, that in mobile installations the equivalent series resistance of the aerial can, in some cases, become an important limiting factor in the determination of maximum obtainable aerial circuit gain.

COMMERCIAL LITERATURE

Colloidal Graphite Dispersions; a list of technical data, including solids content, density, flash point, diluent and typical applications, on 23 "dag" products arranged in convenient tabular form, from Acheson Colloids, 18, Pall Mall, London, S.W.1.

Silver Brazing Paste consisting of finely divided metal powder and flux in a liquid medium, which can be painted on the work, described in a leaflet "Easy-flo Paint" from Johnson, Matthey & Co., 73-83, Hatton Garden, London, E.C.1.

Books on Radio, television, electronics and other engineering subjects. A classified catalogue with descriptive notes from Cleaver-Hume Press, 31 Wright's Lane, Kensington, London, W.8.

Equipment Cases, racks, consoles, chassis, panels, etc. listed in an illustrated catalogue giving dimensions and enclosing a price list, from Alfred Imhof, 112-116 New Oxford Street, London, W.C.1.

Continuous Terminal Strip (to be cut up into pieces as required); cable cleating and strapping; sleeving; mouldings; gronimets and other products described in an illustrated catalogue with tables of dimensions from Creators, Plansel Works, Sheerwater, Woking, Surrey.

Harmonic Distortion Meter Kit for an instrument covering 20 c/s-20 kc/s with an accuracy of ± 5 per cent of f.s. reading plus 0.1 per cent distortion. Specification of this "Heathkit" from Rocke International Corporation, 13 East 40th Street, New York 16, N.Y., U.S.A.

Tantalum Electrolytic Capacitors claimed to have greater reliability and longer shelf-life than conventional aluminium types. Technical bulletin giving capacitances, sizes, etc. from The Telegraph Condenser Co., North Acton, London, W.3.

Vibration Generators and power oscillators for driving them. Concise descriptions and specifications of a complete range of equipment on a leaflet from Goodmans Industries, Axiom Works, Wembley, Middlesex. Switches and Signal Lamps. An illustrated catalogue containing ten new products and notable for its "blueprint" drawings of constructions and mechanisms (with dimensions). From Arcolectric Switches, Central Avenue, West Molesey, Surrey.

High Stability Resistors (wire-wound) ranging from 0.1Ω to $1M\Omega$ with resistance tolerance of 0.1 per cent and temperature coefficient of only 0.002 per cent per degree C. Leaflet from Electrothermal Engineering, 270 Neville Road, London, N.7.

Small Electrolytic Capacitors by T.C.C. referred to in our June issue do not, of course, have a "paper dielectric construction" but the electrical advantages associated with such a construction, combined with the high capacitance values given by electrolytic operation. Apologies to the makers.

Oscilloscopes, oscillators, amplifiers, pulse generators and other test equipment. A short leaflet catalogue from the Solartron Electronic Group, Solartron Works, Thames Ditton, Surrey. Also a leaflet on a transfer function analyser, comprising 1.f. decade oscillator and phase sensitive voltmeter, for testing servo systems.

Amateur Transmitter Valves. A valve line-up chart, "Headliners for Hams," giving operating conditions for class C amplifier and oscillator, modulator and frequency-multiplier service and also s.s.b. valve data. From the Radio Corporation of America, Tube Division, Harrison, New Jersey, U.S.A.

"V.H.F. Broadcasting Starts"

An error occurred on page 252, of our June, 1955, issue, where it was said that a transmitter fault could produce merely a 3-dB drop in signal strength. The figure should be 6dB, since if one transmitter fails one half of the aerial is also inoperative and the aerial gain is halved.

Rugby Radio Extension

Control and Supervision from a Central Point

WENTY-EIGHT modern 30-kW transmitters have been installed in a new building on a 700-acre extension of the long-range Post Office radio station at Rugby. Eventually the new building will be surrounded by about 100 aerials of one kind or another radiating telephony and telegraphy signals to all parts of the world on frequencies between 4 and 27.5 Mc/s. About 60 aerials, mostly rhombics, are at present in use; these are multi-wire types and being non-resonant work over a wide range of frequencies. Were resonant aerials employed far more than the 100 legislated for would be needed to maintain the service envisaged for the new extension.

The aerials are connected by open-wire transmission lines to switching units inside the building; these are twin coaxial systems providing complete interchange of connections between transmitters and aerials. There are two such switching units installed, each serving 14 transmitters and giving each transmitter the choice of any one of six different aerials by remote control. On the roof of the transmitting building the twin coaxial feeders are transformer-matched, by four open-wire lines, to the main twin-wire outdoor transmission line systems.

For telephony each transmitter accepts an input on about 3 Mc/s and, by mixing with an internal crystal-controlled oscillator, converts this to the required output frequency. Linear amplifiers are employed throughout with considerable negative feedback and suppression of harmonic and intermodulation components.


When supplied with two separate telephony (or audio) inputs between 100 and 6,000 c/s, the drive equipment provides two independent sideband outputs or, if required, a double sideband output. It is also capable of providing an output of four telephony speech channels 300 to 3,000 c/s wide for operating the main transmitter as a four-channel independent sideband system.

The frequency-shift system is generally favoured for telegraphy whenever suitable facilities exist at the receiving end. The output of this drive unit is on a fixed frequency between 4 and 27.5 Mc/s and can be normal single-channel FSK, single-channel FSK with frequency modulation, twochannel FSK or on-off keying.

channel FSK or on-off keying. Control of all the 28 transmitters is effected from a central operating position taking the form of a curved control desk as shown in the illustration. On it are assembled separate control panels for each transmitter with switches for on-off, monitor, local or distant operation of the transmitters and indicating lamps to give warning of a fault in any of the transmitters.

The transmitters, drive units, aerial switching system and much of the associated equipment were supplied by Marconi's Wireless Telegraph Company and installation was carried out in co-operation with the Post Office.

The heart of the new extension to the G.P.O.'s station at Rugby is shown here. From it the engineers in charge can start up or close down any one of 28 transmitters, monitor their operation and change frequency and aerials by remote control. The transmitting hall is visible in the background.



WIRELESS WORLD. SEPTEMBER 1955



For more than a generation the name TRIX has been synonymous with quality—for TRIX Sound Equipment is produced to the highest standards of Sound engineering. Whether large or small, each unit is designed and built to give reliable and lasting service the world over.

stand number 26



A typical example of TRIX Rack Mounted Equipment which can be provided in multiples for any power output required.

WE SHALL BE AT THE

RADIO SHOW

EARLS COURT

AUG 24 - SEPT 3

Some notable TRIX installations:

UNITED NATIONS, NEW YORK.

ROLLS-ROYCE

SOUTH AFRICAN RAILWAYS CAPETOWN STATION.

MONTREAL GENERAL HOSPITAL

LONDON TRANSPORT



RANDOM RADIATIONS

By "DIALLIST"

Penny Plain, Tuppence Coloured

A GOOD MANY readers living in the service area of the Alexandra Palace transmitter will probably take the opportunity of seeing something of the B.B.C.'s experimental transmissions of colour television in the autumn. The vast majority of them, I imagine, will have to content themselves with the penny plain version and will only be able to make guesses about the tuppence coloured pictures. But even that is well worth while: for they will be able to discover whether or not the system being tested is genuinely compatible; whether, in other words, the colour transmission gives an acceptable monochrome picture. That's going to be a very important point. We're not far from the time when there'll be 5,000,000 monochrome sets in use in this country and, whatever happens about colour, a good service for them has to be provided for years to come. There'd be an outcry if their owners thought that they were being sacrificed on the altar of colour television.

Making the Change

The number of black-and-white television sets in the homes of this country may well be doubled by the time a completely satisfactory colour system has been developed. And that, I believe, is one of the reasons why neither the B.B.C. nor the I.T.A. are likely to be in any particular hurry to develop it. It's highly improbable that it will be feasible to convert or adapt existing sets for colour; those who want the tuppenny version will have to buy new receivers, which seem likely to be a good deal more costly than those of to-day. Unless, in fact revolutionary new processes of transmission and reception are developed, the stage seems hardly to be set for a boom in colour television. It's much more probable that when good compatible transmissions are regularly on the air a gradual, rather than a spectacular, increase in the number of domestic colour receivers will take place. People will buy them when the time comes to replace their existing sets.

Festina Lente

Hasten slowly is a sound watchword in such matters as the develop-

464

ment of colour TV. It's no use, as our good friends on the other side of the Pond have found, going off at half-cock. And I don't think we're in danger of doing that. The P.M.G. won't sanction the adoption of any system until his advisers are completely satisfied that it's the goods; and I'm sure that the B.B.C. and the I.T.A. will be just as hard to please. The radio industry itself provides another staunch safeguard. It certainly wouldn't support the kind of colour television system that could be guaranteed to give passable pictures only if users were prepared to pay £300 for a receiver and to employ a whole-time resident serviceman! Please don't imagine that I want the development of colour TV to be delayed : I certainly don't. But there must be no ifs or buts about the system we launch.

Divis Starts Well

AS I write, there are splendid reports of the coverage disclosed by the initial transmissions from the new Belfast television station at Divis. Reception has been good over a larger area of Northern Ireland than was forecast by the B.B.C., and excellent pictures have been obtained much farther afield than that. In fact, they've left little to be desired

in much of the area round Dublin as well as in other parts of Southern Ireland. It's unlikely that Southern Ireland will be able, at all events in the near future, to finance a television service of its own. I don't think, though, that we need worry if some of its folk can pull in the Divis programmes free, gratis and for nothing so far as licence fees are concerned. To do so they'll have to buy receivers made in this country, and that's good business for us. Actually there are already quite a few enthusiasts in that part of the world who have been eager to spend money on rather chancy reception of Wenvoe and Holme Moss. Divis has also been well received in many parts of N.W. England and S.W. Scotland, in which it has hitherto not been possible to rely on getting good, steady pictures from stations on the mainland. Altogether a very satisfactory show, on which all concerned deserve warm congratulations.

A Spot of Bother

RATHER an interesting fault cropped up recently in my television receiver. It had been right up to the mark when previously used; but now, after the usual warming-up period, the brightness of the picture was a good deal below its normal level. As the sound was unaffected and the height and width of the picture were as they should be, it seemed that the h.t. line was beyond suspicion. The picture was clear and steady enough; just dim. Tests dis-

"WIRELESS WORLD" PUBLIC	CATI	ONS
TECHNICAL BOOKS	Net Price	By Post
RADIO LABORATORY HANDBOOK. M. G. Scroggie, B.Sc., M.I.E.E. 6th Edition	<mark>25</mark> /-	2 <mark>6/</mark> 3
STUDIO ENGINEERING FOR SOUND BROADCASTING. B.B.C. Engineering Training Manual by members of the B.B.C. Engineering Division. General Editor J. W. Godfrey.	25/-	<mark>25/6</mark>
SHORT-WAVE RADIO AND THE IONOSPHERE. T. W. Bennington, Engineering Division, B.B.C. Second Edition	10/6	10/10
INTRODUCTION TO VALVES. R. W. Hallows, M.A. (Cantab.), M.I.E.E., and H. K. Milward, B.Sc. (Lond.), A.M.I.E.E.	8/6	8/10
WIRELESS WORLD TELEVISION RECEIVER MODEL II: Complete constructional details with notes on modernizing the original design	3/6	3/9
RADIO INTERFERENCE SUPPRESSION as Applied to Radio and Television Reception. G. L. Stephens, A.M.I.E.E.	10/6	10/11
SOUND RECORDING AND REPRODUCTION. A B.B.C. Engineering Training Manual. J. W. Godfrey and S. W.		
Amos, B.Sc. (Hons.), A.M.I E E. ADVANCED THEORY OF WAVEGUIDES. L. Lewin	30/-	30/8
	30/-	3 <mark>0/7</mark>
FOUNDATIONS OF WIRELESS. M. G. Scroggie, B.Sc., M.I.E.E. 5th Edition	12/6	13/-
TELEVISION RECEIVING EQUIPMENT. W. T. Cocking,		
M.I.E.E. 3rd Edition	18/-	1 <mark>8/8</mark>
A complete list of books is available on applicatio	n.	
Obtainable from all leading booksellers or from	n	
LIFFE & SONS LTD., Dorset House, Stamford Street, L	on <mark>don</mark> ,	S.E.1

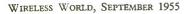
closed a weak signal at the video amplifier, and, moving forward, the trouble was eventually found to be at the input to the second vision i.f. stage. The cause was, in fact, a defective i.f. transformer. When a new one had been obtained and connected up reception was again as good as ever. The reason why I describe this fault is that the symptoms were rather misleading. More often perhaps than not a poor signal from the video amplifier means an unsteady picture; with maybe line break-up and vertical rolling, the reason being that the sync pulses aren't good enough to take proper charge of the time bases.

Present Help in Time of Trouble

IT'S a bit surprising, I think, that dealers and service technicians don't make more general use of the oscilloscope. Many of them, of course, are fully cognisant of its virtues as an aid both to fault-finding and to correct alignment; but there are lots who never give it a thought. Simple oscilloscopes suitable for the jobs in question aren't all that expensive. It certainly takes a bit of practice and of common sense to use them effectively; but this instrument does so speed up the work, once its use has become familiar, that I'm sure it must quickly pay for itself in a busy repair shop. Myself, I wouldn't care to undertake the job of lining up the superhet stages of a high-quality sound or television receiver without being able to see what's going on by means of the oscilloscope screen. Perhaps the coming of v.h.f. sound broadcasting with frequency modulation will give the oscilloscope a boost, for it's the most reliable of all means of checking up f.m. receivers.

Lining 'em Up

THE South Wales Electricity Board is to spend a tidy bit of money during the next 18 months on getting rid of d.c. supplies and standardizing those that are already a.c. but with some odd voltage or frequency. I only hope that other Boards will take a leaf out of their book. It's a job that should be pressed forward, for the different forms of mains power supply now still often to be found in the same town-or even on different sides of the same streetare more than a nuisance to domestic and other users. If, for instance, you come to move house, you may well find that quite a number of your existing appliances won't be of any use in the new abode.





UNBIASED

A New Menace


WE are, I hope, all trying hard now-adays to avoid causing interference to radio reception and to that end have fitted suppressors to all electrical apparatus under our control. I have long ago put my own house in order in this respect but Mrs. Free Grid arrived home recently from one of her infernal shopping expeditions with an entirely new piece of electrical apparatus which has so far defied all my efforts to suppress it. I am wondering, therefore, if any of you with specialized technical knowledge in the matter of suppression can let me have a word of advice.

The apparatus calls itself a magnetic broom and claims quite rightly that unlike ordinary brooms it does not raise a cloud of dust when you use it, as the polystyrene bristles become electrified by friction with the carpet or floor. All dust particles thus cling to the bristles. Its very virtues are its greatest drawback from the point of view of listeners and lookers as the friction between bristles and carpet, which brings into being the static charge, causes an inferno of crackles and snowstorms. I have tried earthing the bristles but this merely converts the sweeper into an ordinary broom. Is there any solution at all?—beyond the obvious one, of course.

Communal TV Aerials

ANYONE taking a train from any of the great London termini cannot help being struck by the large and ever-increasing number of TV aerials that adorn the chimney pots. As the train gets farther afield and passes through country towns the number of elements on each aerial steadily increases until the skyline of distant towns seems ornamented with a lot of elevated xylophones.

When taking such a journey the other day I could not help wondering whether some of the xylophone owners would not have laid out their money to better advantage if they



Could anything be uglier?

had invested in a really tall mast instead of in a family of directors. Here and there I did notice that somebody had been thinking on somewhat the same lines as myself and had put their ideas into prac-tice; I'll warrant that such people get better reception than do their xylophonic neighbours.

However, a tall mast needs careful staying and if everybody erected one the general effect would be far from beautiful. At the same time, if TV aerials continue to grow at their present rate the skyline of a densely populated district will look even uglier than it does to-day.

I have been wondering, therefore, if it would not be possible for streets to co-operate as they did for firewatching during the war and contribute to the erection of a really high and well-stayed mast to carry a communal aerial which would feed signals to subscribing houses by means of a coaxial cable.

An aerial pre-amplifier would, of course, be needed and possibly others at intervals along the distribution cable.

The mast could carry aerial arrays for B.B.C. and I.T.A. television and also for f.m. The advantage of such an arrangement would be increased signal strength, greater freedom from interference and greater beauty of skyline. Also the cost of maintaining the mast and aerial arrays would work out less per subscriber than the present cost of keeping individual aerials up to the mark.

I quite expect to be told that this is already done in some areas; in fact, the other day I noticed a TV mast towering above a building out-Wandsworth Town station side which was such a fine piece of work that I suspect it to be a communal effort.

Hi-Fi-Li

A CORRESPONDENT has sent me a copy of the Toronto Telegram in which appears an advertisement for what is called Hi-Fi make-up. I can only suppose that the vendors

of this cosmetic or the composers of their advertisement have no knowledge of feminine psychology.

Hi-Fi in radio, or anything else, virtually means "the same as the original" or at any rate a close approach to the original. Therefore the girl who uses this cosmetic may expect to look as Nature made her; a thought which would send a shudder through even the most tempting torso. Surely, the whole object of using cosmetics is to make some improvement upon Nature's handiwork, or in other words to obtain a result which is as lo-fi as possible.



Improving upon Nature!

Have the people responsible for this advertisement never heard that-

- "A little touch of powder,

A little dab of paint, Can make the female features Look like what they ain't "?

As Others See Us

DURING May I took the oppor-tunity of visiting the "Photo Fair" not so much because of an interest in photography as to see how another great industry went to work in putting itself over to its customers, and to find out if we radio people could

I took Mrs. Free Grid along as she and people like her with their "snaps" of repulsive-looking people on the beach or in the garden and of babies in their baths are the very backbone of the photographic industry. Their cameras are only in the crystal-set class and yet they use more films and paper and so bring more grist to the mills of the big photographic manufacturers than do the owners of the lordly Leica and such-like instruments.

To my astonishment this numerically great class of prosperity-bringers was almost totally ignored by the exhibition. It made me wonder if we are making a similar mistake at the annual radio show. Honestly I don't think we are, for at Earls Court is to be found the true democratic spirit with something for all the listening and looking public. Nobody is ignored, but all the same I should like to read a photographer's criti-cism of the Radio Show.

SEPTEMBER, 1955





WIRFLESS WORLD

SEPTEMBER, 1955

THE DUOMAGNETTE

THE LATEST ELAC FOCALISER

Improved beam focus and picture positioning with minimum effect on scan coils and ion trap assemblies.

- Fitted with latest type dual " Magnadur" sintered Oxide Magnets.
- Magnets DO NOT ROTATE during adjustment.
- Friction damping ensures smooth positive movement without backlash.
- Rapid and easy adjustment of focus and picture position.


For wide angle tubes with 38 mm. diameter necks.

RETAIL PRICES IN U.K.

Type FD12/90	(Low flux)	22/6
Type FD13/90	(Medium flux)	23/-
Type FD14/90	(High flux)	25/-

ELECTRO ACOUSTIC INDUSTRIES LIMITED

Telephone : TOTenham 0505-7

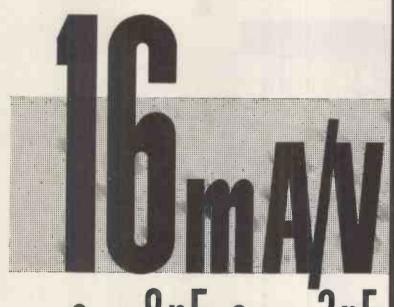


Leading the field in TV components

-2

3

E180F wide-band low-noise



c_{in=}8pF c_{out=}3pF

PRINCIPAL CHARACTERISTICS

V _a	g _m 16.5mA/V
V _{g2} 160V	r _a
V _{gl} – IV	^μ gl-g2 50
I _a I3mA	Heater 6.3V,0.3A
l _{g2} 3mA	Base B9A

Input damping = $6k\Omega$ (at f = 50 Mc/s and with cathode connections strapped).





pentode

The unusually high slope/capacitance ratio of this new Mullard pentode has been achieved by using very fine grid wire, the latest type of frame grid and the smallest cathode-grid clearance yet employed in large scale production.

Gold plating of the base pins ensures that, when mounted in a suitable socket, the E180F makes one of the best base connections obtainable.

This new valve is eminently suitable for wide-band amplifier applications such as radar i.f. amplifiers, camera and transmission equipment for high definition television, and telephone line and transmission equipment.

For low-noise input stages the valve may be triode-connected and very favourably employed in pre-amplifiers in radar i.f. and camera equipment.

Your enquiries on the E180F will be welcomed at the address below.

Mullard Mullard Limited, Communications & Industrial Valve Dept., Century House, Shaftesbury Avenue, London, W.C.2.

MVT 174

WIRELESS WORLD





The ADVANCE "Q" Meter is different! It is small, portable and has an excellent specification -a useful addition to any electronic laboratory and well suited for production testing. Furthermore, it is offered at a price to suit all applications. With the T1, RF measurements can be made of "Q" inductance, impedance, capacitance and power factor at frequencies between 100 kc/s. and 100 Mc/s.

Full details in leaflet W/31 which we will be pleased to forward on your request.

- Rapid calculation of "L" and "Z"
- No " Set-Zero " problems
- Small and portable



ADVANCE COMPONENTS LTD. Marlowe Rd., Walthamstow, London, E.17 Tel: LARkswood 4366/7/8



BRIEF SPECIFICATION

Twin Track (to International standards) Playing British and American pre-recorded tapes

Playing Time with 1,750 ft. Reel 45 minutes per track at 7½i.p.s. (otherspeeds prorata)

> Quick Rewind in less than 60 seconds

> Signal Level Meter giving positive reading

MODEL 2A/N 3³/₄ and 7¹/₂ i.p.s. 76 gns. Frequency Response $\pm 3 \text{ db } 50/10,000 \text{ c.p.s. at}$ $7\frac{1}{2} \text{ i.p.s.}$

"Wow" and Flutter Less than 0.2% at $7\frac{1}{2}$ i.p.s.

Signal to Noise Ratio Better than 50 db, 200/12,000 c.p.s. Unweighted, including hum, 45 db.

Longterm Speed Stability Less than .5% variation

> Output Power 2¹/₂ watts into 15 ohms

> > MODEL 2A/NH 7¹/₂ and 15 i.p.s. 86 gns.

TAILORED FOR THE JOB

It is by no means accidental that the Ferrograph has achieved so high a reputation in every country to which exportation is possible, and at a price no greater than that of an ordinary home recorder.

One of the main contributory factors is that practically all component parts used in the Ferrograph are made in our own works at South Shields, having been expressly designed for the function they are to perform.

Thus, by purposeful design, adequate control during manufacture, and strict inspection, standards have been established to which all Wearite/ Ferrograph components conform.

After assembly from such parts each Ferrograph is subjected to a multiplicity of tests, culminating in a pen-recorder trace of its response and wow.

Only thus has the Ferrograph set and maintained the standard by which all other recorders are judged.

> Dealerships in several of the principal towns are still open and applications are invited.

WRIGHT & WEAIRE LTD

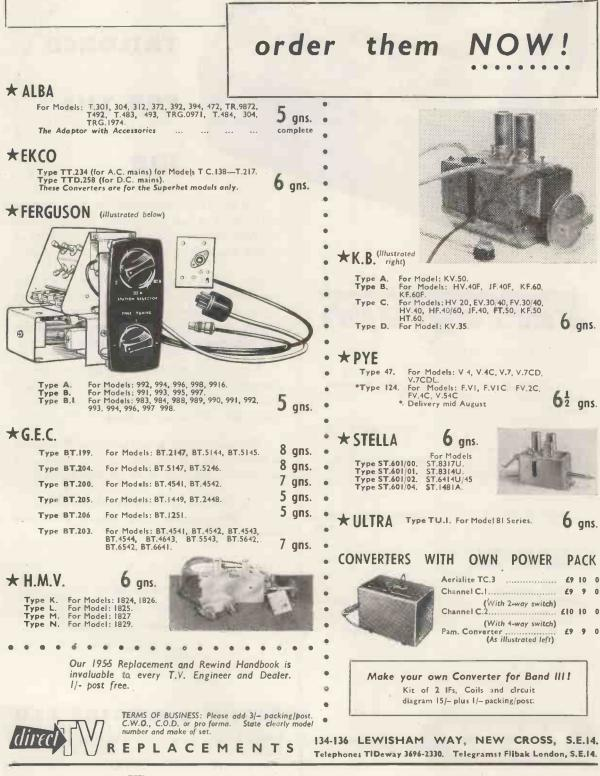


131 SLOANE STREET - LONDON SWI - Telephone: SLOane 2214/5 and 1510

WIRELESS WORLD

SEPTEMBER, 1955

BAND III CONVERTERS



Valves for Industry R.F. Heating

The increasing use of R.F. Heating in industry has shown the need for units to provide outputs between 10 and 50 kW

To meet this demand, the English Electric Valve Company have developed two new valves for R.F. generators of 10 kW and upwards. These new products are not modifications of valves used for communications, but are designed expressly for operation under the less favourable conditions imposed by factory use. They are rugged and will withstand severe overloads; they are low in first cost and have a long service life. Both types are available in air-cooled or water-cooled versions and a suitable range of rectifying valves for use in conjunction with them is also available.

'ENGLISH ELECTRIC'

Type	Maximum Operating Frequency at Full Rating (Mc/s)	Cathode	Dimensions (maximum)		Filament		m tage	Anode ion tts)	e ss)	tion	1 ince
			Leng th mm.	Diameter mm.	Volts	Amperes	Maximum Anode Voltage kV.(D.C.)	Maximum And Dissipation (Kilowatts)	Uscable Emission (Amperes)	Amplification Factor	Mutual Conductance (mA/V)
BR. 1102 BW.1102 BR. 1103 BW.1103	50 50 100 100	Th. Th. Th. Th.	483 473 356 343	241 152 203 116	8·2 8·2 6·0 6·0	230 230 120 120	12·0 12·0 8·5 8·5	20·0 20·0 10.0 10·0	45 45 16 16	42 42 25 25	20:0 20:0 8:3 8:3

NOTE : CATHODE :- Th. denotes THORIATED TUNGSTEN. BR. denotes AIR-COOLED.

ENGLISH ELECTRIC VALVE CO. LTD.

BW. denotes WATER-COOLED. Technical data sheets are available on request.

> Waterhouse Lane, Chelmsford Telephone: Chelmsford 3491

SEPTEMBER, 1955



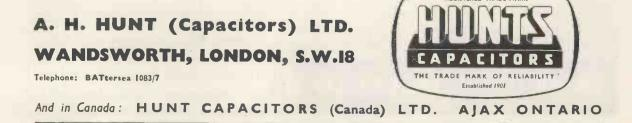
HUNTS CAPACITORS

APPROVED CAPACITOR KITS FOR CONVERSION TO THE **OSRAM "912 PLUS"**

	PASSIVE INPUT	UNIT (N	O VALVE)
Ref.	Capacitance	Volts D.C. Wkg.	Lise No.	List Price
C 24 C 25 C 26 C 27 C 28 C 29 C 30 C 31 C 32	470pF±10% 0.002µF 0.005µF 0.005µF 0.01µF 220pF±10% 100pF±10% 33pF±10%	350 1500 1000 600 350 350 350 350 350	L 433 A 77 A 71 A 71 A 60 L 433 L 431 L 431 L 430	$ \begin{array}{c} $
	Price for o	complete kit IER INPUT		0 <u>1</u> d.
Ref.	Capacitance	Volts D.C. Wkg.	List No.	List Price
C 33 C 34 C 35 C 36 C 37 C 38 C 39 C 40 C 41	$\begin{array}{c} 0.1 \mu F \\ 2.5 \mu F \\ 0.05 \mu F \\ 3.30 F \pm 10\% \\ 6.8 \rho F \pm 10\% \\ 3.3 \rho F \pm 10\% \\ 1000 \rho F \pm 10\% \\ 8 \mu F \end{array}$	350 12 350 350 350 350 350 350 350 450	B 406 JD 26T B 405 L 433 L 433 L 430 L 430 L 433 JF 553TS	s. 2 3 3 4 4 - 5 - 12 - 12 - 12 - 12 - 12 - 12 - 12
	Price	for complete	kit I	7.6d.
mmun.				

APPROVED CAPACITOR KIT FOR THE OSRAM 912 High Quality Amplifier

Ref.	Capacitance	Volts D.C. Wkg.	List No.	List Price s. d.			
1 2 3 4 5 6 7 8 9 10 11 12 3 14 15 16 7 18 9 22 1 22 3	0.005, μF 25, μF 0.1 μF 0.05, μF 470, μF 470, μF 470, μF 470, μF 470, μF 470, μF 470, μF 220, μF 220, μF 50, μF 0.05, μF 0.00, μF 0.05, μF 0.05, μF 0.00, μF 0.05, μF 0.00, μF	1000 25 350 500 450 350 350 350 350 350 350 25 150 350 25 150 350 500 25 25 600 600 600 450 nting clips H	B 402 JD 52T B 406 B 405 JE 561 L 433 L 435 L 435 L 435 L 433 L 433 J 052T B 504 B 504 B 504 B 504 B 504 B 504 B 504 B 504 B 504 B 405 JD 53T JD 53T JD 53T JE 561	3,2 0 6 3 3 6 6 9 4 1 9 6 6 6 6 0 6 6 3 3 9 9 3 3 6 8 1 1 2 2 2 7 1 9 4 1 6 6 6 6 0 6 6 3 3 9 9 3 3 6 8			
	Special price for complete kit £2.15.0						



A NEW ADDITION TO THE RANGE OF



RADIO-TELEPHONES

MODEL AM.102

1

This new HUDSON Radio-Telephone has been designed to embody the most up to date specifications and embrace a wide variation in methods of use, thus making it extremely suitable for every requirement.

BRIEF TECHNICAL SPECIFICATION

TRANSMITTER OUTPUT 7 watts to 175 Mc/s amplitude modulated.

RECEIVER SENSITIVITY 1 microvolt gives 8 dB signal to noise ratio.

RECEIVER SELECTIVITY 60 dBs down. 50 Kc/s off tune.

Literature on the full range of Hudson two-way communication systems, applicable to the various requirements of all countries, supplied on request.

A FEW OF THE MANY SPECIAL FEATURES OF THIS NEW MODEL

- Dual vibrator system enabling operation from either 6 or 12 D.C. supply. Separate external power unit available for 220 A.C. mains operation.
- 2 Operation on up to 6 close spaced channels.
- 3 Suitable for 50 Kc channel spacing up to 175 Mc/s.
- 4 Built-in aerial for portable operation. Aerial socket available for normal vehicle or fixed station aerial.
- 5 Can be operated direct or via extension control unit up to 50 feet away.
- 6 Suitable for permanent boot-mounted vehicle installation or temporary emergency installation on passenger seat next to driver.
- 7 Fitted with protective plastic shock absorber strips to protect car upholstery when used for emergency installations.
- 8 Plastic cover for protection from weather and dirt when used in adverse locations.
- 9 Hermetically sealed changeover relay and 60 watt double contact vibrator for maximum reliability.

HUDSON ELECTRONIC DEVICES LTD.

Sales Office and Factory

KNIGHT'S HILL SQUARE, WEST NORWOOD, LONDON, S.E.27

Telephone GIPsy Hill 2384

9

FOR

SOUND

REPRO

C

0 N

NATIONAL RADIO SHOW STAND NO.

We are proud of the vast number of our loudspeakers incorporated in radio and television receivers used throughout the world. Their quality of reproduction and unfailing performance have been amply proved over many years in every climate and <u>condition of service.</u>

Rola Celestion Ltd

FERRY WORKS, THAMES DITTON, SURREY TELEPHONE: EMBerbrook 3402%6



The Invisible link with the Isolated Community




RADIO TELEPHONE

- ★ No Change in Normal Telephone Operating Procedure
- * Mains or Battery Operation
- ★ Signalling Units for All Types of Circuit

The V.H.F. link provides the most practical means of direct communication between isolated communities in all areas where the nature of the terrain or distance involved preclude the use of open wires for junction or subscribers' lines. Dialling facilities can be employed, and the radio equipment can be interposed in a standard line circuit in any part of a telephone system without modification to switching equipment.

> Exchange equipment bay



AUTOMATIC TELEPHONE & ELECTRIC CO. LTD. Radio & Transmission Division, Strowger House, Arundel Street, London, W.C.2. 'Phone: TEMple Bar 9262. 'Grams: Strowgerex London.

AT14511-Bx107

What's in an Enclosure ?

For those to whom acoustics is a mystery, the mounting of such a fine high fidelity instrument as the Tannoy Dual Concentric Speaker is inevitably something of a

hit-and-miss procedure. And it is difficult subsequently to subdue the nagging thought that perhaps a more knowledgeable approach might have produced even finer results.

It is for such people ... people who cannot be happy with anything short of the best ... that the GRF Enclosure has been produced.

Based on the larger and more costly 'Autograph' enclosure, it has an elaborate interior system of sound source expansion, incorporating all the advantages of horn loading for

bass reproduction. Mid-range frequencies are covered by direct frontal radiation via an entirely new acoustic coupling device, and the high frequency end of the spectrum

DIMENSIONS Max. front to rear 29"

is amply catered for by the normal non-directional horn loaded source of the 15"
 Tannoy Dual Concentric unit.
 And if technicalities are of little more than passing interest, the point that reall

.... And if technicalities are of little more than passing interest, the point that really counts is that, obviously, Tannoy would never release an enclosure that did not extract the last possible degree of realism from their own Speaker unit.



Practitioners in Sound

TANNOY PRODUCTS LIMITED, WEST NORWOOD, LONDON, SE27 Tel: Gipsy-Hill 1131

Max. width 38" Overall length 48" Floor clearance, on

> standard legs 6¹/₂" Price in U.K. £95

Precision Relays

An extensive range of standard types always available for prompt delivery

SPECIAL TYPES DESIGNED TO SUIT YOUR NEEDS

Wassender and a state and a

TO TOTOTOTOTO DTJ (STOTETE

OF STEVENAGE

THE WORLD-RENOWNED SPECIALIST DESIGNERS

Full technical data

and illustrated leaflets

promptly forwarded on request !

Now FREE to all!

THE E-M TECHNICAL ADVISORY SERVICE

Regardless of whether your relay problem is simple or complex, the fact remains that the only reliable solution is that which entirely eliminates risk.

We therefore respectfully invite you to avail yourself of the wide resources of technical knowledge and practical experience possessed by the specialist technicians of our Relay Division.

ELECTRO METHODS LTD. 12-36 CAXTON WAY, STEVENAGE, HERTS. Phone: STEVENAGE 780

SEPTEMBER, 1955


TAYLOR INSTRUMENTS FOR RADIO T.V. AND F.M. ALIGNMENT

TAYLOR SWEEP OSCILLATOR MODEL 92A For T.V. and F.M. Receiver Alignment

Frequency-modulated oscillator designed for the rapid and accurate alignment of T.V. and F.M. receivers. Also suitable for checking band pass amplifiers.

Frequency range: 5-250 Mc/s. Frequency deviation: Continuously variable to approx. 15 Mc/s. Output: 40 microvolts to 2 millivolts continuously variable. Freq. Mod.: Substantially linear to 6 Mc/s. Sweep width: Less than 10% max. sweep.

Sweep: Sweep voltage continuosly variable to a max. of 300 V.R.M.S. CASH PRICE £30.0.0 **Prompt Delivery** Available on advantageous Hire Purchase Terms



TAYLOR OSCILLOSCOPE MODEL 31A

An Oscilloscope of advanced design and reliable performance intended primarily to meet the requirements of T.V. and Radio Servicing and Alignment, but its versatile features make it ideally suitable for general laboratory work.

Tube: Flat faced C.R. tube 4in diameter. Tube: Flat faced C.K. tube 4in diameter. Electro static deflection. Hard Time Base: Covers frequencies from 10 c/S to 500 Kc/s, free running or triggered. Amplifiers: Both horizontal and vertical with push pull output are provided. High gain amplifier band width 10 c/s to 6 Mc/s. Flyback Suppression Circuit fitted with tube modulator.

CASH PRICE £60

Prompt Delivery

Available on advantageous Hire Purchase Terms

TAYLOR SIGNAL GENERATOR MODEL 67A For Television up to 240 Mc/s

The Colpitt's oscillator circuit used gives good frequency stability and waveform over the wide frequency range.

Frequency range: 100 Kc/s-240 Mc/s in six bands. Covers Band III. Total Scale Length: 48in. Accuracy: ±1%. Modulation: 400 cycles, 30% depth.

Output impedance: 75 ohms. Direct A.F. output provided. Attenuation: 100 dB continuously variable. Automatic cut-out against mains overload.

CASH PRICE £22.0.0

Prompt Delivery Available on advantageous Hire Purchase Terms





• Separate leaflets giving full technical details available. All Taylor Instruments available on Hire Purchase. Write for catalogue and details of Hire Purchase Terms.

ELECTRICAL INSTRUMENTS LTD.

MONTROSE AVENUE, SLOUGH, BUCKS. Telephone: Slough 21381 Cables: Taylins, Slough



Goodmans

take pleasure in announcing a new range of loudspeaker enclosures for their Axiom and Audiom range

The

Axiom Enclosures

★ Under two thirds capacity of conventional Bass Reflex Enclosures.

- * System resonance when used with recommended speakers 20 c/s. This resonance is well damped.
- ★ Absence of all resonances above 20c/s.
- * More efficient at low frequencies than bass reflex enclosures.

- * Distortion due to excessive cone amplitude reduced to a minimum.
- * Good transient response due to controlled damping over L.F. range.
- * Resonant frequency of loudspeaker not critical. If cone resonance is higher than that recommended the bass extension will be reduced. Other advantages will still be maintained.
- * Economical and simple to construct.

These Cabinets are being Demonstrated on Stand No. 20 National Radio Show

Demonstrations daily at 12-1-2.30-4-5-6-7-8-9 p.m.

Write for tickets now to: GOODMANS INDUSTRIES LTD. Axiom Works, Wembley, Middlesex. WEMbley 1200

ANOTHER ACHIEVEMENT FROM THE MODERN LOUDSPEAKER LABORATORY IN EUROPE

SEPTEMBER, 1955

TELEQUIPMENT SIGNAL GENERATORS

FOR T.V. PRODUCTION TESTING

The Telequipment Monoscope Picture Generator is the cheapest and most reliable means of producing a standard test pattern for T.V. receiver production testing and alignment.

Hitherto the price of this type of equipment has put it out of reach of all but the large Manufacturer.

By unique circuit design and simplification we have both greatly increased the reliability and brought the price to within the reach of the smaller manufacturer, Rclay Companies and Trade Service Establishments.

These equipments are in regular use by most of the leading T.V. set manufacturers and by Belling and Lee Limited for the G9AED experimental transmitter.

The illustration shows a complete installation for Factory T.V. testing. The equipment comprises the Monoscope unit, producing the standard test picture together with Vision and Sound transmitters each crystal controlled.

The Monoscope tube used is completely free from microphony, interference, and other effects usually associated with this type of apparatus.

The equipment is available for 405, 525 and 625. lines.

We shall be pleased to quote for variations of this equipment to meet individual requirements.

TELEQUIPMENT LTD.


C

Specialists in all types of T.V. Test Equipment

313 CHASE ROAD · SOUTHGATE · LONDON · N.14 Telephone : Palmers Green 7111 Write for fullest details or visit us on

STAND 105 RADIO SHOW EARLS COURT

Valuable aids to the RADIO SERVICE ENGINEER



1955 EDITION

96 PAGE POCKET BOOKLET

A 96 page pocket-size booklet gives summarised data i.e. characteristics, operating conditions, base diagrams relating to Ferranti valves and cathode ray tubes. Included also is a comprehensive valve equivalents list. Free copy supplied on request.

TECHNICAL HANDBOOK

This Handbook contains the fullest information about all types of Ferranti valves and cathode ray tubes. Complete data such as physical details, base connections, ratings, operating conditions, etc. Price 7/6. TECHNICAL BANDBOOK

VALVES AND CATHODE RAY TUBES

Send now for both publications to:-



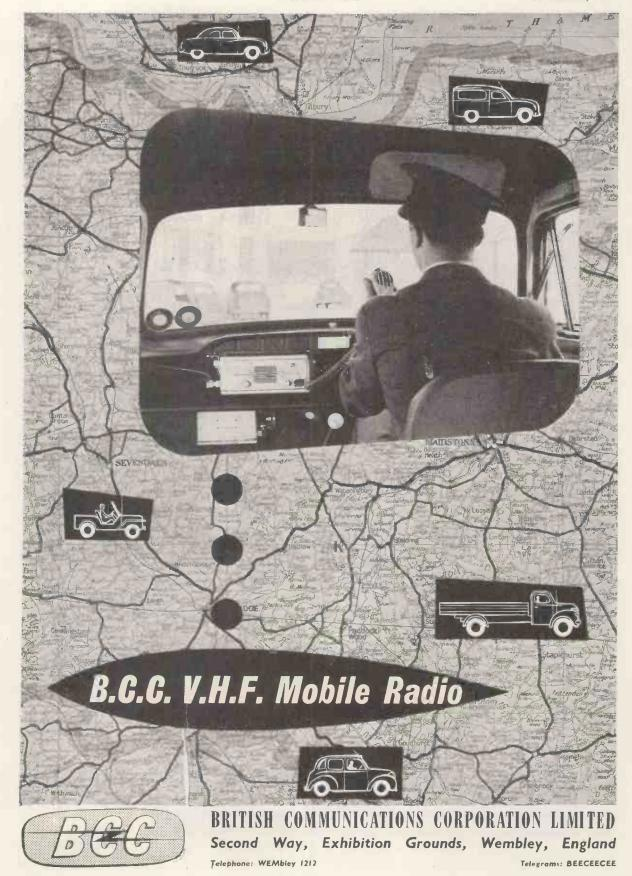
London Office: KERN HOUSE, 36 KINGSWAY, W.C.2.





18

WIRELESS WORLD







Write for full particulars, including guarantee terms and free trial facilities, to the sole concessionaires in this country -

ENTHOVEN SOLDERS LIMITED (Industrial Equipment Division), 89 Upper Thames St., London, E.C.4. Telephone: MANsion House 4533

SEPTEMBER, 1955

SOLDERING INSTRUMENTS AND ALLIED EQUIPMENT



TYPES FOR

FACTORY BENCH LINE ASSEMBLY

20

VOLT RANGES

PROTECTIVE SHIELD AS ILLUSTRATED LIST NO. 68 AND GENERAL MAINTEN-ANCE

6/7v to 230/250v

With no extra cost for low voltages

> 3.6" BIT INSTRUMENT AS ILLUSTRATED LIST NO. 64

CATALOGUES & LISTS HEAD OFFICE SALES AND SERVICE

ADCOLA PRODUCTS LTD. GAUDEN RD., CLAPHAM HEGH ST., LONDON, S.W.4 Telephone : MACAULAY 4272

WE CAN DELIVER FROM STOCK these popular Tape Recorders

HI - FI RECORDERS

These superb British made Dual Track recorders, rich in range and tonal qualities, incorporate an <u>additional</u> High Fidelity 10 in. GOODMANS Loudspeaker in the lid, which can be detached and used in any position desired for public meetings, concerts, dances, etc. They are powerful enough to meet any volume requirements, yet maintain crystal clear quality reproduction at all volume levels. IDEAL FOR PRE-RECORDED TAPES.

- ★ Two speeds-31 in. and 71 in. per sec.
- * Two hours recording.
- * Instantaneous braking.
- * Instantly ready to record or playback.
- Built-in speaker is additional to 10 in. high flux speaker in detachable lid, giving greater versatility.
- Easily removable chassis built on unique steel frame, ensuring ease of inspection.

Editor

- ★ Size overall 111 in. × 162 in. × 12 in. Weight 37 lb.
- * Magic eye level indicator.
- ★ Independent BASS and TREBLE controls.
- + For A.C. mains 200-250v.

EDITOR HI-FI

-

Fitted in elegant leathercloth suitcase with gilt fittings. Complete with High Fidelity desk microphone and 1200 ft. spool of tape.

EDITOR SUPER HI-FI (Illustrated above)

Fitted in padded simulated crocodile case with continental gilt fittings and locks, with elegantly styled super tape deck. Completely automatic simple interlocked control; MIXING and MONI-TORING facilities. Complete with microphone and tape.



9 gns.

Also available from stock ...

EDITOR TWO-SPEED (Illustrated right)

Easy to carry—easy to look at! Two hours recording and two speeds—34 in, and 74 in, per sec. Fitted in leathercloth suitcase. Complete with microphone and 1200 ft. tape 45 gns.

EDITOR SUPER TWO-SPEED

F. & G.

De Luxe version of the Editor, with elegantly styled super tape deck and MIXING and MONITORING facilities. Complete with microphone and 1200 ft. tape

55 gns.

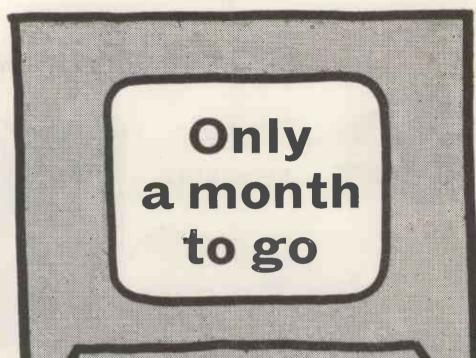
Our PERSONAL CREDIT PLAN

is used by all discerning and careful buyers—it provides easy repayment terms coupled with very low deposits and low service charges. We are authorised Distributors for most high grade Electronic Equipments, and if you will let us know your requirements we will quote details by return. Or send your deposit with your order, allowing sufficient for carriage and packing extra, in order, to secure your needs. Please specify over what period, up to a maximum of 18 months, you wish to repay, and the necessary forms will be sent to you immediately.



33, Tottenham Court Road · London · W.I ·

· Tel. MUS 6667



There are less than half a million television receivers in use in the primary service area of the Croydon I.T.A. transmitter which already have facilities for reception of Band III. There are over a million more receivers which need conversion. Belcher (Radio Services) Ltd. can still accept a few more dealers' orders to erect the additional aerials and to fit tuners or convertors where practicable, but after the beginning of September there is bound to be a long queue.

HEAD OFFICE: 59 Windsor Rd., Slough, Bucks. Telephone: Slough 24501



Branches: Bath Bedford Bolton Derby Exeter Hanley Hornchurch Leicester Lewes Lincoln Maidstone Reading Slough Southampton Stockton-on-Tees Worcester York

Aerial Installations · Dealers Service Facilities · Domestic Electrical Repairs


NEW ... from start to finish ...



SP/2 TAPE RECORDER

- ★ Frequency Response 50 - 12,000 c.p.s. ± 3db. at 3[±]₂ i.p.s. 50 - 7,000 c.p.s. ± 3db. at 3[±]₂ i.p.s.
- * Ten-inch Loudspeaker
- * Autostop
- * Two-stage Capstan
- * 'Fingertip' Control
- * Three Motor Drive
- * 10 watts p.p. output
- * Independent Bass & Treble
- * Twin-track recording
- High Fidelity Amplifier can be used independently of the recorder for P.A., Radio or Record Reproduction.

The NEW SIMON Model SP/2 Tape Recorder is designed and built to top standards. Years of specialist experience in the field of sound-recording engineering and techniques have been combined to produce an entirely new equipment which is faultless in performance and appearance. The SP/2 provides superb recording and reproduction facilities. Ask your dealer to show you the new SP/2 now...





The inside story . . .

85

gns.

H. P. FACILITIES

WITH PLEASURE


Ask for a copy of the new booklet — "Affairs of Tape", free of course. Brings you up to date on Tape Recording — gives you the inside story of the SP/2.

Simon is Gound recording

SIMON SOUND SERVICE LTD. 46-50 GEORGE STREET, LONDON, W.I. WELbeck 2371 (5 lines)

METAL FATIGUE PINPOINTED BY COSSOR TEST EQUIPMENT


Suspected or unsuspected weaknesses in materials or structures can be detected and analysed in detail by Cossor Oscillographs and testing equipment; these sensitive electronic instruments are saving time and money in the aircraft industry as in many others.



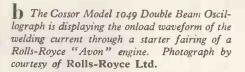
A practical demonstration of an oscillograph in conjunction with a dynamic model of the Vickers Supermarine "Swift" can be seen on the Cossor Stand (No. 63) at the Farnborough Air Display.


d Investigation of fatigue behaviour in aircraft structural components is carried out with this pulsator. Steady tensile loads of up to 20 tons/ per sq. in. may be applied to which can be added oscillatory stresses of up to 10 tons/per sq. in. The Cossor Oscillograph displays the output of the exploring strain gauges. Photograph by courtesy of **Saunders-Roe, Ltd.**

SEE THE COSSOR TEST EQUIPMENT IN OPERATION ON STAND No. 63 THE COSSOR GROUP OF COMPANIES · HIGHBURY GROVE · LONDON · N.5 A. C. COSSOR LTD · COSSOR RADAR LTD · COSSOR INSTRUMENTS LTD · STERLING CABLE CO. LTD BEST PRODUCTS LTD · COSSOR (CANADA) LTD · BEAM INSTRUMENTS CORPORATION (U.S.A.)



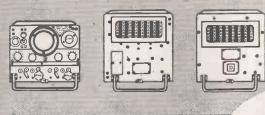
C The Cossor Model 1049 Double Beam Oscillograph displays the output of the twin inverters under test at the works of Sir W. G. Armstrong-Whitworth Aircraft Ltd. Photograph by courtesy of Sir W. G. Armstrong-Whitworth Aircraft Ltd.







Transponder Surveillance Radar is a Secondary Radar system. This new Cossor development employs a ground interrogator pulse transmitter with an airborne transponder and gives greatly increased operational range.



The latest airborne equipment for reliable navigation is the Gee Mk. III produced by Cossor for use in the Gee system of hyperbolic navigation. It is used extensively by the R.A.F. and continental air forces and by Aer Lingus.

Now installed at London Airport, Zurich Airport and on Royal Dutch Air Force aerodromes, Cossor Airfield Surveillance Radar (ACR Mk. VI) gives permanentecho cancellation, C.R.D.F. superimposition, 60 miles' range and video mapping. A full scale A.C.R. rotating Scanner, in conjunction with a Secondary Radar aerial, will be on show in the Equipment Park at the Air Display.



Magnetic Amplifiers

SINGLE-STAGE OR PUSH-PULL An extensive range of standard types always available for prompt delivery

> SPECIAL TYPES DESIGNED TO SUIT YOUR NEEDS

THE WORLD-RENOWNED SPECIALIST DESIGNERS AND MANUFACTURERS OF MAGNETIC AMPLIFIERS

Now FREE to all!

THE E-M TECHNICAL ADVISORY SERVICE

Regardless of whether your magnetic amplifier problem is simple or complex, the fact remains that the only reliable solution is that which entirely eliminates risk.

We therefore respectfully invite you to avail yourself of the wide resources of technical knowledge and practical experience possessed by the specialist technicians of our Magnetic Amplifier Division. Full technical data and illustrated leaflets promptly forwarded on request !

000000 LTD (0000000

OF STEVENAGE

ELECTRO METHODS LTD. 12-36 CAXTON WAY, STEVENAGE, HERTS. Phone: STEVENAGE 780

Reflectograph present the new R.R. (Record)

present the new K.K. (Record) Reproducer) Series too Magnetic Tape Recorder—an instrument of advanced circuit design and flexibility, with the following outstanding features :—

FULLY TRANSISTORIZED PLAYBACK AMPLIFIER

Two Frequency Ranges :-60-12,000 cycles ± 3dB. D.C. Levels to 100 cycles (-3dB)

Separate Record and Playback Amplifiers.

Full Monitoring facilities during Recording.

Continuously Variable Tape Speed from 3.75" to 8.50" per sec.

New type Carrying Case with hinged bottom, permitting immediate access to interior of instrument for the storage of accessories and for inspection of electrical and mechanical units. IN THIS RECORDER no output stage is fitted; instead, a separate record and playback amplifier are provided delivering an equalized output of 300mV (Peak). During recording, the instrument operates from the mains supply in the conventional manner. On playback, however, all power supplies are switched off with the exception of the mains to the tape drive mechanism. The playback amplifier then operates from a small dry battery and so permits the full advantage of low noise and "hum" to be obtained from this unit during the playback function. The record level meter is switched to read "Transistor D.C. volts," "Record head bias volts," and "Record level," while, due to the unique design of the carrying case, all preset controls, mechanical and electrical units, are immediately accessible by unlocking and swinging down the hinged bottom.

The tape rewind is electrically interlocked with the record/ playback switch to avoid accidental erasure during rewind, and coloured signal lamps indicate the record and playback functions.

In the home, when recording from an F.M. transmission, this instrument permits a playback quality virtually indistinguishable from the original signal, while in industry and research with the addition of the Model "T" subunit which plugs into the input and output sockets of the recorder, signals of D.C. levels and up to Ioo cycles (-3dB) may be recorded.

The new R.R. Series 100 may be seen, heard and demonstrated with other models in the Reflectograph range on Stand No. 208 at the National Radio Show, Earls Court.

RUDMAN DARLINGTON (ELECTRONICS) LTD Wednessfield, Staffs. Tel: Wolverbampton 31704

good magnetic characteristics demand

PRECISE ELECTRICAL INSPECTION

Standard maintains its established leadership in the manufacture of high permeability magnetic alloys by constant vigilance in the control of each and every production process, one of which is illustrated here. Produced by a Company which has the unique advantage of being a large-scale user of its own magnetic materials, a long experience of the applications of these materials gives full appreciation of the properties essential for uniform electrical characteristics and stable performance.

It will pay you to investigate the capabilities of *Standard* magnetic alloys with relation to your specific requirements.

• PERMALLOY 'C' for highest initial permeability, useful for wide-band frequency transformers, current transformers, chokes, relays and magnetic shielding.

• PERMALLOY 'B' has lower initial permeability than Permalloy 'C' but higher values of flux density. Suitable where high permeability to alternating field is required superimposed upon a steady polarising field.

• PERMALLOY 'D' for very high resistivity without undue lowering of the maximum flux density. Variation of permeability with frequency is small. Ideal for H.F. applications.

• PERMALLOY 'F' for high flux density, very rectangular hysteresis loop, with a retentivity of at least 95% of its saturation value and low coercive force. Ideal for saturable reactors, magnetic amplifiers, digital computors, memory devices, etc.


• V-PERMENDUR for high permeability with a very high value of maximum flux density. Finds special application for use as high quality receiver diaphragms, also motor generators and servo-mechanisms in aircraft where weight and volume are important factors.



Standard Telephones and Cables Limited

Registered Office: Connaught House, Aldwych, W.C.2 TELEPHONE LINE DIVISION: North Woolwich, London, E.16





Cancel position. Radio & Tape inputs: 20-20,000 c/s within 0.3db. Microphone input: 20-18,000 c/s within 1db. Pickup Input (R.2): Within 0.5db of stated characteristics. Other plugs, no significant change. Bass and Treble controls: Within 1db of published curves. Filter frequencies (ff): SKc/s, TKc/s 10Kc/s ± 250 c/s. Filter slope: Level to 50 db/Octave.

INPUT SENSITIVITIES (for 1.4 V.rms output):

Radio and Tape: 100 KΩ: 100mV. 100 KΩ: 1.5mV. Internal Impedance Microphone: Pickup: to suit pickup in use, adapted by plug-in unit.

DISTORTION (1.4 V output):

All controls 'level', Radio input or R.2 pickup input: 0.02% approx. Least favourable arrangement of plugs and less than 0.1% controls:

Send for illustrated brochure giving full

330 V 2 mA 6,3 V 1 A connected to sockets provided. Maximum power available from tuner sockets:

330 V 30 mA (each tuner) 6.3 V 2.5 A (total) The The heater supply is C.T. to chassis.

VALVES : 1 x EF.86 (Z.729 or 6267), 1 x ECC.83 (12AX7) (ECC.81, B309 or 12AT7 with changed blas resistor).

BACKGROUND:

-70 db or where applicable, approximately 6 db above equivalent thermal noise of input Impedance

MECHANICAL:


Die-cast, stove finished silvered fawn, machine Front panel: engraved. Aluminium, stoved matt brown, machine en-Knobs:

graved. Steel, rust-proof processed, stoved steel grey. Chassis and Cover: The complete unit, electrically and mechanically is fully tropical and suitable for all climatic conditions.

DIMENSIONS: 101 × 31 × 61.

WEIGHT: 7 lbs. nett. (3.15 Kg.).






ACOUSTICAL MANUFACTURING CO. LTD. HUNTINGDON, HUNTS.

Tel: Huntingdon 361

*** HIGH FIDELITY AT**

acclaimed by leading experts









INCORPORATING THE PATENTED CAMBRIC CONE & UNIVERSAL IMPEDANCE SPEECH COIL AT 3, 7.5 AND 15 OHMS

H.F. 1012 10" Die-cast unit, incorporating 12,000 gauss magnet. Handling capacity, 10 watts. Frequency. response, 30 c.p.s.-14,000 c.p.s. Bass resonance, 35 c.p.s. £4.17.6 TAX PAID

H.F. 812 Die-cast 8" unit, incorporating 12,000 gauss magnet. Handling capacity, 5 watts. Frequency response, 50 c.p.s.-12,000 c.p.s. Bass resonance, 65 c.p.s. £4.2.9 TAX PAID

H.F. 912 9" Die-cast unit, incorporating 12,000 gauss magnet. Handling capacity, 7 watts. Frequency response, 40 c.p.s.-13,000 c.p.s. Bass resonance, 45 c.p.s. £4.7.3 TAX PAID

H.F. 1214 (15 ohms only) 12" unit, Incorporating 14,000 gauss magnet. Handling capacity, 15 watts. Frequency response, 25 c.p.s.-14,000 c.p.s. Bass resonance, 39 c.p.s. Diecast chassis. £9.15.6 TAX FREE



Provide outstanding quality of reproduction when used with Stentorian 10" or 12" Hi-fi units. Speech coil of aluminium wire, wound on aluminium former which is rigidly fixed to an aluminium diaphragm. Speech coil and diaphragm situated at the rear of magnet centre pole hollowed out to form the commencement of the Horn, in the centre of which is the phase equalizer.

T.10 Speech coil impedance: 15 or 30 ohms. Response: 2,000/14,000 c.p.s. Flux density: 14,000 gauss. Power handling capacity: 5 watts. Dispersion angle 90°. Dimensions: $4\frac{1}{4}$ long (exclusive of terminals). Distance between fixing holes: $2\frac{1}{2}$ and $1\frac{1}{2}$. PRICE £4.4.0

T.12 Speech coil impedance: 15 ohms. Response: 3,000/17,000 c.p.s. Flux density: 16,000 gauss. Power handling capacity: 15 watts. Dispersion Angle 90°. Dimensions: $6\frac{7}{8}$ long (exclusive of terminals). Distance between fixing holes: 4" and $2\frac{1}{4}$ ".

PRICE £12.12.0



A suitable cross-over network at 30/- is available. WHITELEY ELECTRICAL RADIO CO. LTD

REALISTIC COST *

THE WRI2 HIGH FIDFII AMPLIFIER

hirty years' manufacturing experience of sound reproduction equipment is embodied in the development of this amplifier — the technical details will satisfy the most critical user. Employing the most recently developed valves, it has a low noise input circuit, feeding the double triode phase splitter, and a push-pull output stage, ultra-linear connected, using a specially designed Whiteley Output Trans-

former. 25 db negative feed back is applied over the main amplifier. Switched pick-up matching is incorporated in an extremely flexible, compact and easily mounted pre-amplifier tone control unit. Both units are attractively styled and finished in hammered gold.

This equipment, when used in conjunction with Stentorian Speakers, provides most oustanding reproduction.

NEW! An outstanding addition

to the Whiteley range of High Fidelity equipment is the new F.M. Tuner, designed to take full advantage of the V.H.F. transmissions with their extended frequency range and absence of background and noise.

Attractively styled, it is tunable to cover present and proposed frequencies, and will operate efficiently with any good quality audio amplifier - particularly the W.B.12, which was designed with ample spare power for this purpose.

Maximum freedom from frequency drift has been ensured by the use of temperature-compensated circuits, while tuning is simple and positive, aided by the tuning indicator.

MANSFIELD · NOTTS

	C	
0.41	IF AN	11
	Alag	

Price £25 complete

MAIN AMPLIFIER

Power Output	12 watts
Distortion	400 c/s 0.2% 1,000 c/s
	0.12%
Frequency Response	+ .15 db 20-20,000 c/s
Negative Feedback	25 db
Hum and Noise	-80 db relative to 10W
Output Tappings	3-4 ohms and 15 ohms

VALVES

GZ.32	2 >	CEL.84		2 X I	ECC.	83
Power	Supply f	or				
eeder	available	6.3V	1.5A	50m	A at	300

SPECIFICATION

CONTROL UNIT

Input Sensitivity for IOW 50mV

Hum and Noise relative to 10W ----72 db Bass Control Continuously variable from +11 db to --- 11 db at 30 c/s

Treble Control Continuously variable from + 10 db to --- 10 db at 10 Kc/s


Switched Input for Radio Feeder, Pickup and Tape

EASILY ASSEMBLED BASS REFLEX CONSOLE CABINET

This very attractive cabinet in highly polished walnut veneer is specially designed for use with Stentorian 10" or 12" units. Takes only a few minutes to assemble, the only tool required being a screwdriver. The sub-baffle has additional provision for Tweeter Unit if required. Size: 32 in. x 22 in. x 16 in. Supplied packed flat, complete with screws.

£10.10.0

CORNER CONSOLE CABINET for use with 8" HI-FI Cambric Cone Unit. £5.10.0





* See and hear them on Stand 25 at the Radio Show: alternatively, they may be heard at our London Office (109 Kingsway, W.C.2) any Saturday from 9 a.m. to noon.

A COMPLETE Television Servicing Instrument

Incorporating :--

- * WOBBULATOR
- * PATTERN GENERATOR
- ★ A.M. SIGNAL GENERATOR
- ★ C.W. SIGNAL GENERATOR
- ★ L.F. OSCILLATOR
- ★ E.H.T. VOLTMETER
- ★ A.C. & D.C. VALVE VOLT-METER





provides every facility needed for completely CHECKING, REPAIRING, OVERHAULING and ALIGNING Television Sets. It has the following :---

CRYSTAL CALIBRATION
 COVERS BANDS I & III
 CAN BE USED WITH BOTH A.C. & A.C., D.C. TYPE SETS
 COMPLETELY PORTABLE — WEIGHT 25 LBS.

Come and use this instrument at our Stand No. 108 at the NATIONAL RADIO and TELEVISION EXHIBITION, August 24th to September 3rd



Write now for full details to


HIGH WYCOMBE

BUCKINGHAMSHIRE

Telephone : High Wycombe 2060

Cables : Airmec, High Wycombe







Incomparable ★ perfection ★

for

and

 \star fidelity \star

in

TAPE RECORDING

48 GNS. COMPLETE

A 10

TRADE ENQUIRIES INVITED

MAGNETIC RECORDER

Meticulously recording every tonal facet with complete mastery, the "Concertone" tape recorder will give you the ultimate listening pleasure that comes from superb music faultlessly recorded and reproduced.

The "Concertone" will re-create, in the home, the true image of the original performance. Whether it be Solo Violin, or Oboe, or a Full Organ with its demanding power and range the "Concertone" with its wide frequency response, and extended dynamic range, will satisfy the connoisseur of fine music.

Simple, absolutely reliable, rugged, compact, lightweight, and easily portable, the "Concertone" will, wherever there are sounds to be recorded, serve faithfully, earning, justly, unqualified praise for its faultless performance.

Manufactured by the company in its own precision machine shop, the tape mechanism employs three motors and a special design servomatic brake. The brake not only locks the spools securely during transit but, of greater importance, it is completely free from fade, being self-compensating for wear. Unique is the provision of a mechanical interlock which prevents faulty operation.

All Export enquiries to :---BARNETT SHIPPING CO. 25 MONUMENT ST., LONDON, E.C.3

Entirely Manufactured by FISHER ELECTRONICS COMPANY LTD. ASK YOUR DEALER FOR A LEAFLET. IN CASE OF DIFFICULTY WRITE DIRECT (s.a.e. please).

70 BREWER STREET : LONDON : W.1 TELEPHONE · GERRARD 3376





SCALAMP FLUXMETER

Excellent design and the selection of the most suitable materials are combined to give this new FLUXMETER a truly outstanding performance. The drift rate with a search coil of 10 ohms or less is 0.1 per cent. A two speed "return-to-zero" control is fitted enabling measurements to be made with rapidity and ease. A spirit level and levelling feet facilitate setting-up and the automatic and manual coil clamps safeguard the suspension in transit. The illumination of the lamp bulb is effected either by an external 4-volt battery or by mains supply through the built-in transformer. Two search coils of mean diameter 1 cm and of area turns of 10 or 100 sq. cm are available.

Please write for our descriptive leaflet quoting Cat. No. W.W. 8834

OUR NEW ILLUSTRATED CATALOGUE IS AVAILABLE ON REQUEST



W. G. PYE & CO. LTD., GRANTA WORKS, CAMBRIDGE, ENGLAND WG.55

SEPTEMBER, 1955

ADVANCE COMPONENTS LTD., MARLOWE ROAD, WALTHAMSTOW, LONDON, E.17 Telephone : LARkswood 4366/7/8

7.5 to 250 Mc/s on FUNDAMENTALS IN FIVE RANGES SINE AND SQUARE WAVE MODULATION R.F. OUTPUT 1 μ V to 100 mV


Advance



£45 (List price in U.K.)

This "Advance" V.H.F. Signal Generator covers 7.5 to 250 Mc/s, a range that embraces Bands 1 and 2 and also the impending Very High Frequency Television Transmissions on Band 3. Moreover, this instrument is available at a price well within the reach of every service man. In the traditional "Advance" manner, this instrument is designed for simple operation and with a versatility that not only fulfils present needs,

but anticipates the even more exacting requirements to deal with the television test problems of tomorrow.



Below are some outstanding features :WIDE RANGE—7.5 to 250 Mc/s
SINE AND SQUARE WAVE MODULATION
RELIABLE ATTENUATION
LOW LEAKAGE—less than 3 microvolts
TRULY PORTABLE—weighs only 17 lbs.
COMPETITIVE PRICE



The Q1 provides the ideal complement to the Model E2. These together give complete coverage from 100 kc/s to 250 Mc/s.

Full technical details available in Folder W23 on request.

epoxy

WIRELESS WORLD

OX

37

'Araldite'

epoxy casting resins

'Araldite'

14

epoxy surface coating resins

'Ar2

epoxy resin adhesives

Ite?

'Araldite'

epoxy casting resins

'Araldite'

Araldite is a Registered Trade Mark FULL DETAILS WILL BE SENT GLADLY ON REQUEST

Aero Research Limited

These versatile resins have a remarkable range of characteristics and uses.

* for producing glass cloth laminates.

* as fillers for sheet metal work.

They are used * for bonding metals and certained the sector of the secto

* for bonding metals and ceramics.
 * for potting and scaling electrical components.

* as protective coatings for metal surfaces.

* for producing jigs, fixtures, patterns and tools.

A Ciba Company

Duxford Cambridge. Telephone : Sawston 187

ng resins



POINT-TO-POINT . H. F.

TELEPHONE INK D)



There are many V.H.F. links which require one channel only in the first place but where, after a year or two, an expansion of traffic is anticipated. The Pye F.M. link system with a capacity for up to 7-channels is well suited to meet such a need.

The equipment illustrated comprises a complete radio terminal including Receiver, 10 watt Transmitter and an optional 50 watt Amplifier.



Abbreviated Specification Frequency range 60-216 mc/s Transmitter output Power 10 watts, or with Amplifier Unit-50 watts Maximum Deviation 50 kc/s **Overall Transmitter-Receiver Performance** Frequency Response 300 c/s-6 kc/s+3 db 6 kc/s - 36 kc/s + 1 dbIntermodulation Level At least-55 dbm for 2 tones applied each at 0 dbm Receiver Bandwidth 6 db down + 120 kc/s



Pye New Zealand Ltd. Auckland C.I., New Zealand

Pye Radio & Television (Pty.) Ltd. Johannesburg-South Africa

- PYE

Plaza de Necaxa 7 Mexico 5 LIMITED

Pye Canada Ltd.

Ajax, Canada

Pye Limited

. . Pye-Electronic Pty., Ltd. Melbourne, Australia

CAMBRIDGE

Pye Limited

Tucuman 829

Buenos Aires

• . Pye Ireland, Ltd. Dublin, Elre

Pye Limited 5th Avenue Building 200, 5th Avenue, New York

ENGLAND

WIRELESS WORLD



NEW RCA SSB-1 TRANSCEIVER OPENS A NEW ERA IN LOW-COST HF COMMUNICATION

COMPACT NEW RCA SSB-1 is only 241/2" high, 221/2" wide, 161/6" deep. Ideal for simplex and duplex radio-telephone and radiotelegraph services.

FOR THE FIRST TIME in HF Telecommunications, RCA is making available the proved advantages of single-sideband communications . . . at a cost everyone can afford. This technique of communications has been used in intercontinental telephony since 1926, but never before has it been offered at such a low price.

Another advantage that will be welcomed by users of high frequency telephony and telegraphy is the extremely simple operation of RCA's new SSB-1. And of course, the SSB-1 offers you the practicality and dependability that have made RCA communications equipment world-famous. For full details, see your RCA distributor or write for free booklet today!



IRADEMARK(S) © REGISTERED MARCA(S) REGISTRADA(S)



RCA INTERNATIONAL DIVISION **RADIO CORPORATION of AMERICA** 30 ROCKEFELLER PLAZA, NEW YORK, N. Y., U. S. A.

This ALUMINIZED Picture tube gives

60% brighter pictures more contrast extra tube life

A N Ediswan Mazda aluminized picture tube gives a picture 60% brighter and more contrasty than is possible with an ordinary tube.

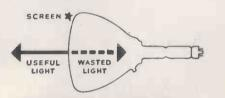
In addition, Ediswan aluminizing protects the screen from ion burn and, with the new Ediswan ion trap tetrode gun to protect the cathode, tube life is increased.

Ediswan production methods, which include the special in-line vacuumizing system, ensure a higher, more uniform standard of lasting efficiency. For complete satisfaction demonstrate and recommend Ediswan Mazda aluminized picture tubes.



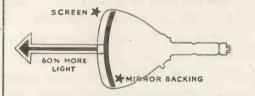
ALUMINIZED CATHODE RAY TUBES

THE EDISON SWAN ELECTRIC COMPANY LIMITED, 155 Charing Cross Road, London, W.C.2 and Branches. Member of the A:E.I. Group of Companies.



WITHOUT ALUMINIZING

Without aluminizing, tubes waste half their light (see diagram above). To counteract this the brilliance must be increased and the tube life is shortened.



WITH EDISWAN ALUMINIZING

Ediswan aluminized tubes have a mirror backing to the screen. All the light is thus thrown forwards giving brighter, clearer pictures and extra life.

NATION WIDE SERVICE

6 fully equipped cathode ray tube service depots provide better, quicker tube testing should the need arise. Stocks of tubes are available in 26 Ediswan Offices. Only Ediswan give such complete backing to the Trade.















ANOTHER BATCH OF THE FINEST QUALITY CERAMIC INSULATORS . .

A SERVICE WHICH TT HAVE DEVELOPED AFTER YEARS OF CONTINUOUS EXHAUSTIVE RESEARCH.

THESE TT INSULATORS PLAY AN IMPORTANT ROLE IN ELECTRONIC DEVELOPMENT.

TAYLOR TUNNICLIFF (REFRACTORIES) LTD.

ALBION WORKS • LONGTON • STOKE-ON-TRENT Telephone : Longton 33122 London Office: 125 HIGH HOLBORN, LONDON, W.C.1. Tel. Holborn 1951/2



SEPTEMBER, 1955

TYPE G



The Ideal Soldering-Iron for the Telephone and Radio Industries

TYPE M

TYPE F

ZEDESSoldering-Irons have been manufactured for 25 years ; numerous factories use hundreds daily.

ZEDES (SWISS)

TYPE T

The most efficient Soldering-Iron for medium and heavy work

THE FOUR OUTSTANDING ADVANTAGES ARE

Minimum loss of heat. The heating-unit transmits the heat directly to the copper head, thus practically eliminating any loss of heat before contacting the soldering surface.



Full protection against oxidation. Owing to a special chemical treatment, the copper heads of ZEDES Soldering-Irons are fully protected against oxidation.



Easy interchangeability of copper heads. The broad or pointed shaped heads can easily be changed in a few seconds.

Complete security against overheating and over-voltage due to heating when not in use. ZEDES is the only Soldering-Iron which stands redhot heat without causing damage.

As easily as the ZEDES is held in the hand, just so reliable is its work.

OBTAINABLE THROUGH REPUTABLE ELECTRICAL AND TOOL DEALERS OR DIRECT FROM SOLE U.K. CONCESSIONAIRES :

A. B. HOBBS & CO. (WW)

214 HATFIELD ROAD, ST. ALBANS, HERTS.

PHONE : ST. ALBANS 1730

GRAMS : "HOBBCO, ST. ALBANS "

TRADE ENQUIRIES INVITED

Send for Descriptive Leaflet

proved

SEPTEMBER, 1955

filter units



with Ferroxcube pot cores

- 1 High performance combined with small size and light weight.
- 2 Designed and built to customers' individual requirements.
- 3 Long term stability, even under conditions of temperature variation.

High quality electrical filter units built around Ferroxcube cores can now be supplied to communications equipment designers' individual specifications. These filter units have significant advantages over comparable types designed without the use of Ferroxcube, particularly in the frequency range 300 c/s to 500 kc/s. For audio frequencies the use of Ferroxcube cores permits the winding of compact coils with very high inductances. This results in a considerable reduction in the size and cost of the associated condensers and hence of the filter unit as a whole. The high Q values obtained for a given volume, especially above 10 kc/s, enable sharp cut off characteristics and low pass-band losses to be achieved, while negligible stray flux facilitates the production of compact and mechanically robust filters. Electrical filter units are among a number of high quality components now being made available by Mullard. Full details of the complete series of components will be gladly supplied upon request.



'Ticonal' permanent magnets Magnadur ceramic magnets Ferroxcube magnetic cores.

MULLARD LTD · COMPONENTS DIVISION · CENTURY HOUSE · SHAFTESBURY AVENUE · WC2 (MI463)



By Appointment to the Professional Engineer



COMMERCIAL RANGE

4 pole 2 pole 6 pole 8 pole 12 pole 18 pole 24 pole 33 pole and 10-in-line unitor.

Voltage Rating: 500 volts. D.C. or A.C. Peak.

Current Carrying Capacity : 5 amps. D.C. or A.C. (R.M.S.) per contact.

Average Contact Resistance : Less than 0.005 ohm.

Single-piece moulding ensures satisfactory operation under severe tropical and climatic conditions.

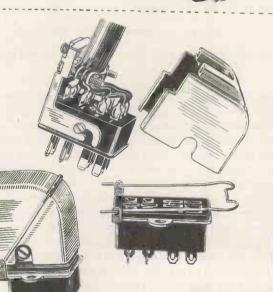
SERVICES RANGE

6 pole 12 pole 18 pole 24 pole

Voltage Rating, Current Carrying Capacity and Average Contact Resistance are the same as for the Commercial Range.

Two-plece die-cast cover enables soldered joints and cable-clamping arrangements to be inspected easily.

Single-piece moulding ensures tropical and climatic performance in accordance with RCS.321 standards.



PAINTON Northampton England

Choose-

LOW COST HIGH QUALITY

MAGNETIC RECORDING PAPER BASED TAPE


- MANUFACTURED BY ONE OF THE COUNTRY'S LEADING POWDER METALLURGICAL LABORATORIES
- MIRROR SMOOTH FINISH DESIGNED TO REDUCE FRICTION AND WEAR ON HEADS
- EMBODYING QUALITIES FOUND IN THE MORE EXPENSIVE TAPES
- 7" DIA. IMPROVED UNIVERSAL SPOOL CON-TAINING 1,200 FEET
- LET THIS NEW TAPE "SPEAK FOR ITSELF"

RETAIL PRICE £1 WITH FULL TRADE DISCOUNT

Enquiries to:-

SALFORD ELECTRICAL INSTRUMENTS LTD. PEEL WORKS • SILK STREET • SALFORD 3 • LANCS LONDON OFFICE : MAGNET HOUSE • KINGSWAY • WC 2 • Tel: Temple Bar 4 669

A' Subsidiary of THE GENERAL ELECTRIC COMPANY LTD. OF ENGLAND



20 Mc/s FREQUENCY MONITOR

The Automatic Frequency Monitor (20 Mc/s) is but one of a series of high grade monitors now in course of manufacture for the accurate measurement of frequency.

Employing hard valve techniques throughout, it will measure any frequency in the range 10 c/s to 20 Mc/s to an accuracy within ± 1 part in 10⁶.

The result, in decimal notation, is presented on eight panel mounted meters each scaled from 0 to 9 and the unknown frequency is automatically remeasured every few seconds.

This new equipment presents a considerable advance in frequency measuring techniques and apart from normal laboratory applications, is ideally suited for incorporation in production testing routines.

Full technical information on this and other frequency measuring equipment is available on request.



CINEMA TELEVISION LTD

WORSLEY BRIDGE ROAD LONDON S.E.26 HITHER GREEN 4600

SALES AND SERVICING AGENTS : Hawnt & Co. Ltd., 59 Moor St. Birmingham, 4 Atkins, Robertson & Whiteford Ltd., 100 Torrisdale Street. Glasgow, S. 2 F. C. Robinson & Partners Ltd., 122 Seymour Grove, Old Trafford, Manchester, 16



Close examination of the needs of the enthusiast and the engineer over a period of many years has resulted in this superb PYE High Fidelity Amplifier—a brilliant combination of advanced technical design and complete practicability.

Four feet of linking cable are supplied for easy mounting in a wide variety of HI-FI layouts.

★ 12 watts undistorted output

★ Infinite damping factor



- ★ Frequency response substantially flat from 2 to 160,000 cycles
- ★ Ease of mounting
- ★ Handles records, tape, radio and microphone

DIMENSIONS:

PF 91 $13\frac{1}{2}$ " x 10" x 7". 34.5 x 25.4 x 17.7 cms. **PF 91A** $10\frac{3}{2}$ " x $3\frac{7}{6}$ " x 4". 25.6 x 9.2 x 10.2 cms.

5 Master controls give extreme flexibility

SELECTOR BASS TREBLE FILTER VOLUME 10 indicated stages (5 cut, 5 boost), over 27 dbs. range. No distor-Cuts treble at 4,000, 7,000, and 12,000 cycles. This non-distorting Six positions-tape, radio, 10 indicated stages (5 Continuous volume conmicrophone and correc-tion for all types of cut, 5 boost), over 27 dbs. range. No distortrol and on/off switch. records tion. tion. device enables surface noise, high frequency interference, heterodyne whistle, etc., to be reduced. Pye Corporation Pye-Canada Ltd., Pye (Ireland) Ltd., Pye Radio & Television of America, 270., Park Avenue, New York, Dublin, (Pty.) Ltd., Johannesburg, Alax. Canada. Eire. South Africa. Pye (New Zealand) Ltd., Pye Electronic Pty. Ltd., Pye Limited. Pye Limited, Tucuman 829, Auckland C.I. New Zealand Melbourne, Mexico Australia. City. Buenos Aires. PYE LIMITED CAMBRIDGE ENGLAND .

NO EXTERNAL CHANNELLING EQUIPMENT !



Very High Frequency

radio link



Six Telephone or Teleprinter Channels, plus Independent Order Wire Circuit. Full Supervisory and Control Facilities. Alternative Radio Frequency Band.

available for early delivery

complete in one cabinet

Write for leaflet No. 198/45.



Standard Telephones and Cables Limited

Registered Office : Connaught House, Aldwych, London, W.C.2

49

RADIO DIVISION Oakleigh Road • New Southgate • London • N.II

50

SEPTEMBER, 1955

ORYX MINIATURE

Selling briskly in more than 16 foreign countries where S U P E R I O R quality and efficiency are also appreciated.

THE ELEMENT

5 MODELS : BIT SIZES FROM $\frac{1}{16}$ to $\frac{3}{16}$ VOLTAGES : 6, 12, 24 or 50. PRICE 25/-



why engineers specify EGEN potentiometers –

Egen Potentiometers are based on long experience of requirements of television and electronic equipment manufacturers. In design, dependability, accuracy and freedom from wear they are *outstanding*, but, above all, they are completely NOISELESS.



DUAL POTENTIOMETERS with concentric operating spindles. The new Egen Dual Potentiometers incorporate all these outstanding design features — multiple contact rotors, smooth easy movement, thorough screening between sections, plus a convenient soldering tag for earthing screened connec-

tions on each metal case. Switch and Potentiometer soldering tags are of high-grade brass heavily silver plated for easy soldering; they are positively located and withstand soldering heat and bending without loss of rigidity. Control spindles can be supplied to suit customers' requirements.

PRE-SET POTENTIOMETERS. Completely enclosed in high-grade phenolic mouldings. Solder tags heavily silver plated for quick soldering. Fully insulated spindles with integral control knobs. Tapped for 2-hole 6 B.A. fixing on ³/⁴ centres. Type 126, wire-wound. Type 127, carbon.



PRE-SET RESISTOR. This has a wire-wound resistance element, traversed by a nickel-silver slider. Adjustment is effected by a worm drive spindle fitted with a knurled and slotted knob. This

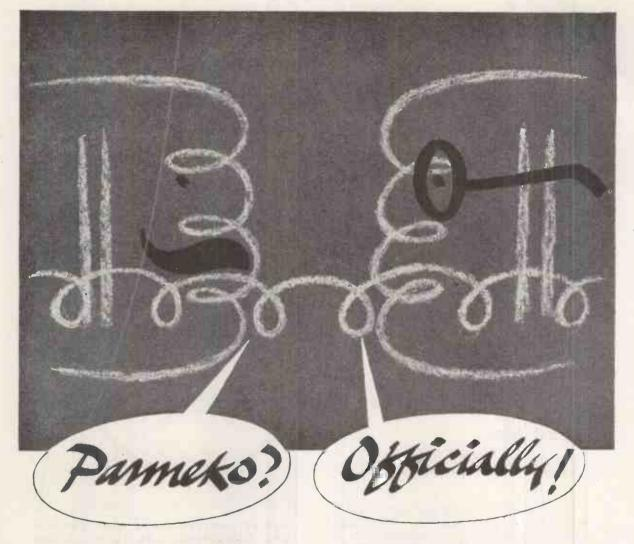
component is smooth and noiseless in action and is designed to meet the many and varied requirements of the Electronic Industry. Egen pre-set resistors can be supplied in multi-bank assemblies to suit individual requirements. There are also twin-track models, and types with an electrically divided slider, giving adjustment on two resistors with one operation.

EGEN ELECTRIC LTD. Charfleet Industrial Estate, Canvey Island, Essex · Phone: Canvey Island 691/2



STANDARD GARBON POTENTIO-METERS. Made by an entirely new method ensuring a highly stable resistance element, which is also very durable. Silent and smooth in operation, these controls offer both mechanical and electrical reliability. Soldering tags are heavily silver plated to resist oxidisation, and the mains switch has an efficient quick make-and-break action.





I say, George. Sir!

By jove! You do sound official.

I am—after our last appearance there have been requests for the official description of a transductor.

And you're going to give it.

Exactly. A transductor is a device consisting of one or more ferro-magnetic cores with windings, by means of which an A.C. voltage or current can be varied by an independent voltage or current, utilizing saturation phenomena in the magnet.^C circuit.

By jove! That sounds impressive, George.

Almost as impressive as the performance of Parmeko transductors—the popularity of which is displayed in other types of 'Saturation phenomena'—bulging order books.

PARMEKO of LEICESTER

MAKERS OF TRANSFORMERS FOR THE ELECTRONIC AND ELECTRICAL INDUSTRY

an open

Invitation

to all manufacturers



Photo Flash Equipment

Deaf Aids

Private Telephone Installations Amplifiers

D.C. Power Units

Spot Welding Equipment

Test Gear

Magnetisation Equipment

You are invited to regard the TECHNICIANS at DALY as a part of your own technical staff. Non-standard components are invariably a source of worry, therefore the Electrical Industry find the DALY "made-to-measure" service for individual requirements specially helpful and a great time-saver.

For URGENT problems a telephone request will bring us post haste to your factory for consultation without obligation—and you will find our readiness to help both valuable and economic.

DALY ELECTROLYTICS for ELECTRONICS and COMMUNICATIONS ... MOTOR START ... RADIO and T.Y... are in great demand throughout the world; send for appropriate pamphlet.



ELECTROLYTIC CAPACITORS

CONDENSER SPECIALISTS FOR OVER 20 YEARS

DALY (CONDENSERS) LTD., WEST LODGE WORKS, THE GREEN, EALING, LONDON, W.5

Phone : EALing 3127-8-9. Cables : DALYCON, LONDON





OUNCES LIGHTER - GIVING MORE COMFORT AND CONV&NIENCE AND BETTER SOUND

A new development in headphones which will save many a headache and hair-do. Weighing less than 2 ounces, TELECLIP suspends from the ears *under the chin*, leaving ample clearance for speaking. The earphones, cushioned with foam nylon plugs, have a high sensitivity and wide frequency range. TELECLIP is hygienically finished in aluminium grey plastic, is inconspicuous in use and can be worn for hours without fatigue.

SOME OF ITS USES

By telephone operators, receptionists and dictaphone typists.... In hospitals, churches, lecture rooms, beauty parlours and hairdressing salons... for military communications... by radio operators and constructors. Send for leaflet fully describing TELECLIP and its many applications, also for quotations and terms."



ELECTRO-ACOUSTIC ENGINEERS ARDENTE ACOUSTIC LABORATORIES LIMITED SPRINGFIELD WORKS, HORN LANE, ACTON, LONDON W.3 TELEPHONES: ACORN 4161-1282

=RELAYS=

AMERICAN RELAYS FOR OFFSHORE CONTRACTS

We are already tooled to manufacture many types of these relays, and through our association with the Guardian Electric Manufacturing Company of Chicago, we have access to full information on other types.

ENQUIRIES ARE INVITED.

TELEPHONE: NEWMARKET 3181-2-3

TELEGRAMS: MAGNETIC, NEWMARKET


MD.7.

EXNING ROAD, NEWMARKET

53

SEPTEMBER, 1955

IF THE PROBLEM IS VIBRATION INVESTIGATION







VIBRATION GENERATORS

Today the significance of vibration—its cause and effect—is more pronounced by reason of ever faster speeds of aircraft, automobiles and many mechanisms in Industry. The higher frequencies encountered bring new problems, not the least important of which is the nature of metal fatigue. Goodmans Vibration Generators have given yeoman service in this sphere of investigation. These equipments are daily being applied to fatigue testing, electronic component testing, valve microphony testing, torsional and flexure testing in metals and plastics, etc.

> If vibration presents a problem to your products—consult Goodmans. Write for technical data to "Vibration Dept. W."

GOODMANS INDUSTRIES LIMITED

AXIOM WORKS - WEMBLEY - MIDDX.

Telephone : Wembley 1200 (8 lines)



FAMOUS MICROPHONES

Ronette microphones can be supplied in a great variety of models and frequency response curves. Ask us for detailed description.

Hand Microphone

oronation

This hand microphone has allround sensitivity, fine frequency response (30-13000 c/s) as well as a good "grip". It is threaded either for international 5/8 -27 stands or for British 1/2 -26 stands, to your order. Coronation 53 microphones are supplied with a screened cable of 61/2 ft length. Highly polished black Polopas moulding.

Sole distributors for Gt. Britain: TRIANON ELECTRIC Ltd. LONDON NW10

Telephone Willesden 2116

95, Cobbold Rd., Willesden

Ronette



We specialise in Hi-Fi and Tape Recording equipment. And that means that we stock all the newest and the best pieces of equipment, and we know exactly what performance they can give, and why.

More than that—we can give comparative demonstrations to help the customer appreciate the difference. A manufacturer will naturally recommend his own product, but we give our customers unbiased advice on the best equipment for the results they require. You could travel a long way, visit many manufacturers, and even then miss some of the best equipment. We've got it here, under one roof—an Audio Fair that stays up to date and is open all the year round.

We can send equipment anywhere in the world, *That's* why people come to Classic. For friendly advice, and friendly H.P. terms and

for fair play all the time




352 - 364 LOWER

ELECTRICAL CO. LTD. THE "HI-FI" SPECIALISTS, ER ADDISCOMBE ROAD, CROYDON, SURREY. Telephone: ADDiscombe 6061

SEPTEMBER, 1955

MULTITONE SPECIALIZE in equipment for the DEAF and for PHYSIOTHERAPY



Actual Size of the A.V.C. Instrument (Covers removed).

AUTOMATIC VOLUME COMPRESSION

now available in the sub-miniature 4-stage

Transistor "MINUET" Hearing Aid

Multitone were the first to introduce A.V.C. in Hearing Aids in 1936. It has proved essential for:---

- 1. Cases of deafness with recruitment (Non-linear deafness).
- 2. The Quality-Conscious deaf who are unable to tolerate overload distortion.

With the Minuet, two degrees of compression can be selected by the user. In addition the instrument is adjusted during fitting to take variations in individual optimum volume requirements.

Weighs only $l\frac{1}{2}$ ounces complete with battery





HARTLEY-TURNER SOUND EQUIPMENT

Introducing

THE HARTLEY-TURNER "315" LOUDSPEAKER

Here is the latest product from H. A. HARTLEY COMPANY LIMITED. After many months of tests we are now proud to announce our new "315" Loudspeaker.

This is a 12in. diameter unit with a frequency range from 20 c/s to 15 Kc/s obtained from a special coil and cone assembly. The voice coil impedance is 4 ohms and the power handling capacity is 15 watts. The frequency response is substantially flat over the range 30 c/s— 18 Kc/s.

The speaker employs a die cast frame and is manufactured to the same exacting specifications that have made Hartley-Turner products renowned throughout the world.

Modern methods of production enable us to offer this new speaker

10 GUINEAS

Full details sent free on request to:

H. A. HARTLEY CO. LTD. 152, HAMMERSMITH ROAD, HAMMERSMITH, LONDON, W.6.

Telephone: RIVerside 7387

2-3 kW/Channelised Transmitter

The GFT.560/2 is a 2-3 kW channelised transmitter with a frequency range of 1.5-30 Mc/s. It consists of three basic cabinets—r.f. unit, modulator unit, and power supply unit-combinations of which can be used to provide multi-frequency working as well as a number of different types of emission. The wave change facilities of the transmitter are both rapid and reliable—a valuable asset when the operating frequency is changed many times each day. The GFT.560/2 is fully tropicalised, and its unit construction facilitates future expansion of the initial installation, should the need arise.

For use in conjunction with the GFT.560/2 there are ancillary units that enable the transmitter to be remotely controlled over a two wire telephone circuit: operational adjustments are dialled to the transmitter.


The versatility and reliability of this new Mullard transmitter make it particularly suitable for h.f. en-route, ground-to-air services and point-to-point communication networks. A team of Mullard communication engineers is available to advise on the use of the GFT.560/2 in such applications.

ABRIDGED DATA Frequency Range 1.5—30 MC/8 Frequency Stability To Atlantic City 1947 standards Power Output 3kW. c.w., 2kW m.c.w. or r/t Types of Emission c.w., m.c.w., telephony, frequency shift A,1, A2, A3, F1 Output Impedance 600 ohms balanced twin feeder Power Supply 400V, 50-60 c/s, 3-phase.



SPECIALISED ELECTRONIC EQUIPMENT

MULLARD LIMITED · EQUIPMENT DIVISION · CENTURY HOUSE · SHAFTESBURY AVENUE · LONDON · WC2 (M1469)



IS THE REGISTERED TRADE MARK OF AN OLD AND Q ESTABLISHED HOUSE AND IS YOUR GUARANTEE OF LATEST DEVELOPMENT AND QUALITY.

IF you purchased our Scanning Equipment and Coils for the "Magna-View," "Supervisor," "Universal," etc., you will be pleased to know that they are still suitable and offer wonderful results with the new "Brimar" 21 inch C21HM Tube. We have seen and proved this undreamed of luxury that will turn your old receiver into a wide screen cinema.

F.M.-This advertisement isn't large enough to print the testimonials and congratulations we have received about this equipment which was the first available to the public and which is still selling faster than we can make.

SHORTLY will be available a home constructors' kit for commercial television converter, complete with power supply and cabinet at around £6 or lower.

WE do not believe in offering you a free or cheap Catalogue by covering the cost in higher priced or inferior components, we therefore request 1/- in stamps, which saves you postal order poundage and covers return postage, but please don't forget that if you live near a first-class reputable component retailer he will be a stockist of "MAXI-Q" products.

DENCO (CLACTON) LTD. 357/9 Old Road, Clacton-on-Sea, Essex

STOP PRESS:

"OSRAM 912 PLUS AMPLIFIER" Gold finished front panel with brown control markings, 7/6. Completely punched aluminium chassis, 14/6. Pre-Amplifier chassis, 6/-. "MULLARD FIVE-TEN AMPLIFIER" Chassis and Bronze finished Front Panel, 21/-.



Laboratory Instruments


V.H.F. Impedance Bridge Type B.801

For balanced and unbalanced measurement from 1-100 Mc/s. Susceptance: Equivalent Conductance: 0-100 mmho. to ±230 pF.

Accuracy: $\pm 2\%$, ± 0.5 pF.

Accuracy: $\pm 2\%$, ± 0.1 mmho.

This is one of a range of bridges for use with external source and detector for the measurement of aerials, cables, feeders, and a variety of components and materials between 15 kc/s and 250 Mc/s. Bridge sources and detectors are available for use between 1-100 Mc/s and 50-250 Mc/s.





Component Bridge Type B.121

A moderately priced 50 c/s instrument with a very wide range, capable of 3-terminal and a variety of in situ measurements.

R: 3Ω to 1000 mΩ, C: 1 pF to 1000 mF, L: 100 mH to 10,000 H.

Portable Wave Analyser Type A.321

To measure the relative levels of the components of a complex waveform over a range of 75 db between 50 c/s and 20 kc/s. Input impedance 100K() unbalanced or > 25K Ω balanced. In transportable case as shown, or for standard 19' mounting.



FOR DETAILS OF THE RANGE WHICH INCLUDES

AF HF and VHF Bridges Signal Sources Component Test Gear Microwave Apparatus Special Purpose Equipment

WRITE OR TELEPHONE

THE WAYNE KERR LABORATORIES LTD NEW MALDEN SURREY MALDEN 2202





SEPTEMBER, 1955



WITH VARIABLE SPEED ADJUSTMENT

Engineered by Swiss Master craftsmen for the discerning listener.

FEATURES AA IN

Speed continuously variable from above 78 r.p.m. to below 16 r.p.m. Pre-set adjustable "click-in " positions for 78, 45, 33 and 16 r.p.m. These features are invaluable for:

Playing old celebrity discs requiring speeds above 78 r.p.m. Tuning record pitch to a musical instrument. Correcting for mains frequency variations.

- Accurately balanced heavy precision made turntable eliminates Wow and Flutter.
- Unique VERTICAL EDGE-DRIVE PULLEY principle eliminates Rumble.
- Less than 1% change in speed for up to 13% change in Line Voltage.
- Large resilient 4-pole constant velocity motor.
- External adjustment provided for precision diecast arm with plug-in shell. Fitted as standard with the superb Goldring Variabl : Reluctance Cartridge No. 500

(Diamond Styli are available on request)

Type GL50-4 Four speed. Price £15/15/0 P.T. £5/2/7 110-250 volts, 50 cycles.

Type GL50-3 Three Speed. Price £15/15/0 P.T. £5/2/7 100-250 volts, 40-60 cycles.

CLissold 3434-5-6

Sole Concessionaires for Great Britain and the British Commonwealth.

49-51a, DE BEAUVOIR ROAD, LONDON, N.I.

GOLDRING Manufacturing Company (Great Britain)

SEPTEMBER, 1955

Transfer labels for marking electronic equipment • **)** H() A MAINS DUTY CYCLE SYNC PULSE 055 0 LAMPERES

★ Good appearance ★ Ea sily applied + No background + Long lasting

NEW

PVC DECALS Transfer labels for mark-

ing P.V.C. cables Direct

(no sleeves).

0

Decals are available in the following sets.

TRANSFORMER CO. LTD

110013

Standard Mk. II, 4/9, 3d. post. Approx. 750 titles, covering all aspects of Electronics. Amateur Mk. II, 3/6, 3d. post. Approx. 300 titles, covering radio reception, transmission, recording, TV, etc.

Dials and Scales, 1/3, 3d. post. 12 Dial scales for small pointer knobs. Letters and numbers ref. 24, 1/6, 3d. post.

the

All above in Black or White, please state which is required.

PLUG6

Unaffected by Moisture, hydraulic fluids, petrol, acids, etc. Easily applied. Good appearance, hard wearing, economical. Supplied to manufacturers only, details and samples on request. Deliveries 14 days to any part of the world.

THE MURRAY-HILL CO., Link Hill, Nr. Hawkhurst, Kent. Phone: Sandhurst 276

Inw

Rigidly

Better Quality TRANSFORMERS exacting duties for

A Woden Transformer will fulfil the most exacting specification, combining high precision and utmost reliability in service. Both research and production are centred on the manufacture of first-class equipment at the lowest possible cost consistent with quality materials and workmanship.

Absolute reliability RANSFO D E N T

BILSTON . STAFFS Tel: BILSTON 41959

C 0



first cost

tested

Robust construction

Excellent workmanship

WIRELESS WORLD

SPECTONE MULLARD 5-10 AMPLIFIER

This remarkable development will meet the most exacting high fidelity requirements at an extremely low price.

Meticulous inspection at each stage ensures that the Spectone Mullard 5-10 Amplifier fully meets Mullards specification.

TWO INPUTS One for radio tuner, microphone, etc., and one for pickup. The pickup input has two switch positions for equalisation—L.P. and Standard. Plug-in equalisers are available to suit various pickups.

CONTROLS

MAXIMUM OUTPUT

POWER OUTLET for pre-amplifier 300 volts at 12 milli-amps. 6.3 volts at 2 amps.

Besides the input and equalisation selection switch, volume, treble and bass controls are provided. The treble control is continuously variable from ± 10 db to -10db and the bass ± 11 db to -5db.

-73db referred to 10 watts.

OUTPUT IMPEDANCE 15 ohms + 0.5db i0 c/s to 20,000 c/s.

TOTAL HARMONIC DISTORTION at 10 watts.

OPERATING VOLTAGE 200/250 volts A.C. 110/115 volt model available to special order. at 1,000 c/s is 0.9 ohm.

PRICE

£18 - 18 - 0

Pick-up Equaliser Plug 12/6

DAMPING FACTOR approximately 17.

Less than 0.4% at 40 c/s. Less than 0.2% at 400 c/s. Less than 0.3% at 2,000 c/s.

15 volt at 1,000 c/s is 0.9 order.

RADIO SHOW

EARLS COURT Aug 24- Sept 3

STAND 206

SPECTONE Magnetic Tape Reproducers for playing Tape Records to the C.C.I.R. characteristic with the highest fidelity. The modern method of hearing good music falthfully reproduced. Leaflets on request.

Manufacturers of the

SPECTO LTD. Vale Rd Windsor

63



A unique range of extremely robust cabinets, designed by instrument engineers to give first-class appearance for a very modest outlay. Cast aluminium frames ensure that equipment is held rigidly and afford a maximum of protection against damage in transit. Any quantity supplied, carriage free in the United Kingdom.

As a result of increased production, we are now able to offer our superior instrument cabinets at greatly reduced prices (approximately 30%) with further substantial reductions for quantities of 25 or more. We shall be pleased to quote on receipt of particulars of your requirements or to send you a leaflet giving dimensions and details of this range of outstanding cabinets.

BOULTON ELECTRONICS PAUL Boulton Paul Aircraft Limited, Wolverhampton Telephone : Fordhouses 3191 (Ext. 99)

A

PRODUC



TAPE RECORDER COMPONENTS AND ACCESSORIES

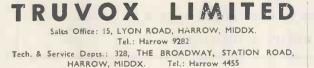
TAPE DECKS MARK IIIU SERIES

Technically identical with the world-famous Deck supplied, in bulk, to Recorder Manufacturers. With B.S.S. sense of tracking, it is fully approved for playback of pre-recorded tapes. List Price remains at 22 gns.

Details of complete recorders Incorporating the TRUVOX Tape Deck are available on request.

The full range of Truvox Tape Recorder Components and Accessories is listed below—send for fully descriptive leaflets.

TAPE DECKS · AMPLIFIER · RADIO JACKS · FOOT CONTROL · TELEPHONE ADAPTOR · MONOSET & STETHOSET HEADPHONES · CORNER DIFFUSION SPEAKER





For the Latest News on . . T.V. Aerials (Band1&111)

Convertors

Downleads


Aerial Accessories Radio & F.M. Aerials



AERIALITE LTD.

CASTLE WORKS, STALYBRIDGE CHESHIRE

Depots at London, Bristol, Birmingham, Manchester, Newcastle, Glasgow. G123JY.



It has been stated by experts that assuming they meet certain specifications, any amplifier would sound muchlike any other amplifier. Now by and large we agree with this statement—although we know that hundreds of people who have heard the A10 stoutly maintain that it sounds much better than X or Y Amplifier. We would however remark in passing that very few amplifiers at any price have all the specifications of the

Armstrong A10 and we would like to draw your attention to some of its features.

- Ultra-linear output stage handles peak power outputs with the least possible distortion.
- Harmonic distortion below 0.1% at 8 watts.
- High degree of negative feedback for outstanding transient performance, clean bass, and smooth treble.
- 6 position filter for optimum performance.
- We also manufacture AM and FM Tuner Units attractively finished in Florentine Bronze to match the A10 Control Unit.

(See page 72).



and the price? The Control Unit is £9.15.0 and the Amplifier £19.15.0

Where you can hear the A.10 Webbs Radio, 14 Soho St., London, W.1. Imhofs, 112 New Oxford St., W.1. B.K. Partners, 229 Regent St., W.1.

Hivag Ltd

Classic Electrical, 352 Lower Addiscombe Rd., Croydon. Musicrati, 20 High St., Southall. Lancaster High Fidelity, 29 Lancaster Terrace, Manchester. Holleys, Southall, Middlesex.

or at our Holloway Shourooms which are open on weekdays from 9 a.m. 16 9 p.m. (Sals. until 5 p.m.). Special "Hi Fi'' demonstration nights Thura, at 7 p.m. If you are unable to visit us please write for booklet WS.

ARMSTRONG WIRELESS & TELEVISION CO. LTD., WARLTERS RD., LONDON, N.7 Telephone: NORth 3213/4

BRITI	VALVE	DE	dir r	ectle adie	y he	eate eque	d vo ency	eq	s fo	or use ment	IN
ТҮРЕ	DESCRIPTION	U.S. EQUIV-	FILAM Volts	IENT Ma	Anode Volts	Screen Volts	Grid Volts	Anode Ma	Screen Ma	Mutual Conductance	Power Output
X FRI*	R.F. Amplifier	IAD4*	1.25	100	45	45	0	3.0	0.9	2 mA/V	
X FR2*	R.F. Amplifier	5678*	1.25	50	67.5	67.5	0	1.8	0.5	I.I mA/V	
X FR3	H.F. Triode	5676	1.25	120	135		5.	4.0		1.65 mA/V	
X FYI4	Output Pentode	5672	1.25	50	67.5	67.5	-6.5	3.J	0.95	0.65 mA/V	50 mW1

STONEFIELD WAY, VICTORIA ROAD,

SOUTH RUISLIP, MIDDLESEX

Ruislip 3366

VID

Telephone :

THE NEW MARCONI SIGNAL GENERATOR TYPE TF 801B

FREQUENCY RANGE 10 to 500 Mc/s

NORMAL OUTPUT : 0.1 uV to 0.5 volt, c.w. or modulated to 30%, available under all conditions; 90% modulation at most carrier frequencies.

HIGH OUTPUT: up to 2 volts c.w., or I volt modulated, at most carrier frequencies. Sine a.m.: 1000-c/s internal or 30 c/s to 20 kc/s external. For external pulse modulation, r.f. band width extends to 3 Mc/s. Output impedance: 50 ohms. A.C. mains operated.

MARCONI INSTRUMENTS

CIGNAL GENERATORS BRIDGES VALVE VOLTMETERS Q METERS WAVEMETERS FREQUENCY STANDARDS WAVE ANALYSERS BEAT FREQUENCY OSCILLATORS

 MARCONI INSTRUMENTS LTD
 ST. ALBANS
 HERTS
 TELEPHONE : ST. ALBANS
 6160/9

 30 Albion St., Kingston-upon-Hull
 Phone : Hull Central 16144
 19 The Parade, Learnington Spa
 Phone : 1408

 Managing Agents in Export :

 MARCONI'S WIRELESS TELEGRAPH COMPANY LIMITED
 MARCONI HOUSE
 STRAND
 LONDON
 W.C.2

ARCONI'S WIRELESS TELEGRAPH COMPANY LIMITED · MARCONI HOUSE · STRAND · LONDON · W.C.2 TC 68

SEPTEMBER, 1955

The High Fidelity CITY SALE & EXCHANGE LTD Specialists

WE OFFER FROM STOCK : TUNERS

AMPLIFIERS

Leak I.L.10 with point I pre-amplifier	£28	7	1
Or with Vari-slope Mark 2	£34	13	(
Acoustical Quad II with control unit	£42	0	(
Lowther T.P.10 with master control unit Mark 1		0	(

SECONDHAND

Rogers Baby amplifier with jnr. pre- amplifier	£18	0	0
Charles amplifier and control unit 2 KT 66 output valves	£9	9	0
Decca Decola amplifier and control unit. Perfect order	£17	0	C
Decca P.A.6 in portable case	£13	13	C
Decca P.A.3 in portable case	£10	10	C

PART EXCHANGE is our speciality, write, phone or call for estimated allowance.

LOUDSPEAKERS Tannoy 12 inch dual concentric 0 G.E.C. Octagonal Cabinet. £14 U U Speaker.....£18 IS 0 Salex 12in. corner baffle, handsomely veneered, priced at.....£11 0 0 Suggested speaker units for above: Goodmans 150 Mark 2....£10 15 6 Tannoy direct radiator. £12 0 0 Wharfedale Super CS/AL...£17 10 0 R.D. Uniflex 12in. reflex cabinet...£18 17 6 R.D. Corner, Horn....£18 17 6 Pye Cantata Hi Fi....£36 15 0

SECONDHAND

Tannoy 15in. base unit	£9	0	
Wharfedale Super 8 CS/AL unit	£4	10	
W.B. HF10-12 15ohms	£2	19	
R.A. I0in. Hi Flux	£3	10	
Lowther Hegoman in perfect order	£78	15	
Wharfedale 2 speaker system, mahog-			
any case	£37	10	

FREE VAN DELIVERY within 20 miles of our shop.

Chapman F.M.81 magic eye £21 0 0 Chapman S5/FM combined AM/FM £32 10 0 Chapman S.6 AM Tuner, 6 stages..... £30 0 0 Sound Sales A to Z FM unit £20 18 2 Jason FM Tuner £15 17 0 Dynatron pre-tuned FM Tuner with automatic frequency control £23 7 0

SECONDHAND

Leak U.S. Tuner, in perfect order	£17	0	0			
Chapman S.5, with R.F. stage, as new	£12	12	0			
Acoustical 4 station pre-set TRF	٤H	0	0			
Bell Sound FM Tuner	£4	0	0			
Decca P.A.6 Variable Selectivity magic						
eye, handsome case	£14	0	0			
Charles TRF/Superhet	£9	9	0			

SIMPLE EASY PAYMENTS arranged on goods over £10.

93-94, FLEET STREET, LONDON, E.C.4

Phone: FLEet St. 9391/2

Allouis - Ankara

B.B.C. - Bound Brook Delhi - Dacca

Feldberg - Fortaleza

Karachi — Kuldiga

Lusaka - Lagos

Moscow - Madrid

Oslo - Osaka Sydney - Stalingrad Teheran — Tokio

Vatican City - Valencia

Over 2500 stations listed in all parts of the world

everyone with a radio set for

GUIDE TO BROADCASTING STATIONS, 1955/56

All European long- and medium-wave broadcasting stations and over 1,600 short-wave transmitters in 125 countries are listed both geographically and in order of frequency and wavelength in this enlarged edition. The information, checked against measurements made at the B.B.C. receiving station at Tatsfield, has been corrected to mid-July. Frequencies of over 300 v.h.f. broadcasting stations in Europe, operating details of European television stations and a time-conversion table are also included.

NOW ON SALE GET YOUR COPY TO-DAY 2/6 net By Post

Published for "Wireless World"

Obtainable from booksellers or direct from :-

Illffe & Sons Ltd · Dorset House · Stamford Street ·

London · S.E.I.

68

trol				Wharfedale Super 8 CS/AL u
	£17	0	0	W.B. HF10-12 15ohms
				R.A. IOin. Hi Flux
	£13	13	0	Lowther Hegoman in perfect
				Wharfedale 2 speaker system,
	£10	10	0	any case

BICC ellular loythene T/V DOWNLEADS

BICC

Cellular Polythene TELEVISION DOWNLEAD CABLES

A new range of television downleads is described in this booklet. They have been developed by BICC using Cellular Polythene as the dielectric to provide minimum attenuation, and resistance to moisture ingression. Write to-day for your copy of this Publication (No. 357)



21 BLOOMSBURY STREET, LONDON, W.C.I

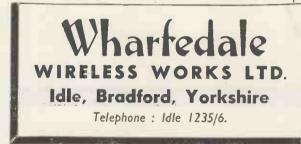
Another LETTER FROM AMERICA !



GOOD BASS from W15/CS

Price of speaker £17.10.0 tax free. Total flux 180,000 lines. Coil impedance 12/15 ohms. Peak input 15 watts. Chassis diameter 14¹/₂ins.

The W15/CS with heavy cone and long speech coil is designed for smooth response between 25 and 2,000 c/s. It is the ideal bass speaker for 2 or 3 speaker systems.



3101 Leeds Road, Columbus 21, Ohio, U.S.A. June 4, 1955

Last week I had occasion to demonstrate highfidelity equipment in a room 45ft. long, 32ft. wide and 13ft. high; we brought along my sand-filled wallcorner cabinet with a W15/CS in it and an Altec-Lansing tweeter crossing over at 800 c/s. The crisp low bass of the Wharfedale unit put to shame all but the largest theatre horn speaker systems; even suspected that the Wharfedale could hold its own against more elaborate systems in large rooms but this is the first time I have had a chance to put it to the test.

The high-fidelity dealer who sponsored the demonstration was rather unhappy as he is unable to obtain Wharfedale equipment.

The demonstration also struck a blow against the ubiquitous corner "horns" and caused many people to reappraise the values of SOLID bass-reflex cabinets. The only trouble I had was that the sandfilled is too solid, weighing about 250 lb. with bottom and back; it is quite a chore to carry it up and down stairs even with a stair climbing hand truck.

Ross F. Firestone



The problem of overcoming the electrostatic charge in gramophone records (which attracts dust from all directions spoiling reproduction and damaging the surface) actually accentuated by most record cleaners, has been worrying manufacturers and gramophiles for years.


POINT STUDIOS (Acoustics Division) have developed "DE-STAT" solution, the completely new answer to record protection which can only be used in conjunction with our record cleaning system.

One application of "DE-STAT" not only removes the surface dust, but also imparts a mono-molecular film making the record completely anti-static.

The "DE-STAT" record cleaning kit comprises, cleaning, pad (as illustrated), plastic charging bottle of 'DE-STAT', and applicator complete in a recessed stand. With full instructions at 13/6 inclusive. *Trade terms on application to:*—

POINT STUDIOS (ACOUSTICS DIVISION) 122, WARDOUR STREET · LONDON · W.1 · Telephone; GER 1612 If you have difficulty in obtaining the "DE-STAT" from your dealer, cut out this coupon NOW.

POINT STUDIOS (ACOUSTICS DIVISION) 122, WARDOUR ST., LONDON, W.1						
Please send me without obligation details of the "DE-STAT" record cleaner (1 enclose S.A.E.).						
Please send me DE-STAT						
CLEANER(S) at 13/6 each.						
I enclose P.O/CHEQUE for £ . s. d.						
NAME						
ADDRESS						



TIME IS RUNNING SHORT!

Independent TV begins on September 22

Round up your "unconverted" TV customers **now**—before this happens

Despite the success of our advertising campaign, there are *still* many viewers who have done nothing about conversion of their sets and aerials. Some of *your* customers are going to wake up on September 22nd and expect you to get their sets ready to receive the new programme that same evening—unless you round them up now! So let's make a special final effort to keep things on the move.

DEFERRED PAYMENT

71

The news that deferred payments can be arranged for conversion work should help you a lot. Many people who, for financial reasons, were putting off having their sets and aerials converted, will now be able to see you at once.

Then, with most of your conversion work behind you, you'll be able to sit back on September 22nd and enjoy the new programmes yourself !

Tuneable V.H.F.

Medium Wave 1

Medium Wave 2.

Long Wave.

Gramophone.

PRICE £38

SEPTEMBER, 1955

DESIGNED AND BUILT BY

Britain's Leading VHF ENGINEERS

The NEW

EDDYSTONE '820 V.H.F UNIT

WEBB'S are proud to present this efficient unit. built with PRECISION ENGINEERING SKILL to give highest possible quality from the B.B.C. FM stations, combined with the convenience of reception on medium and long waves. The EDDYSTONE " 820 " is self-powered to work from A.C. mains, a feature which makes it particularly easy to install with any amplifier.

THE TECHNICIAN WILL NOTE - with approval

- ON VHF/FM All three input circuits tuned by unique 3-gang condenser, a design detail contributing to high sensitivity, whereby the "820 " will often give satisfactory operation well outside the normal service area. Uses Foster Seeley discriminator for absolute minimum distortion. "Straight-through " Gram. position simplifies incorporation with amplifier.
- ON MED. AND LONG WAVES Uses normal mixer-IFdetector circuit giving useful gain and Selectivity. Switch position " MW1 " pre-sets any station between 960-1550 kc/s; position " MW2 " 610-960 kc/s; and long waves 150-250 kc/s.



- Tunes 87.5 to 100 mc/s. Includes entire existing and projected B.B.C. V.H.F. range. Precision slow motion drive with handsome dial and .
- panel High sensitivity, suitable for both near and " Fringe"
- reception No external power problems, self-powered for A.C. .
- mains
- manus Medium and long-wave positions can be pre-sel lo desired regional or continental stations Super-het circuit on medium and long-waves Best possible quality on VHF

THE EDDYSTONE "820" IS AVAILABLE FROM STOCK AT WEBB'S RADIO

Also available on Webb's "6 months No Interest Credit Plan "— deposit $\pounds 7/12/$ - and 6 payments of $\pounds 5/1/4$ by Bankers order. OR on extended terms—deposit $\pounds 7/12/$ - and 12 payments of $\pounds 2/15/9$ or 18 of $\pounds 1/18/11$. Please ask Webb's for forms.

WEBB'S RADIO 14 SOHO. ST., LONDON, W.I. Phone : GERrard 2089



• Independent Bass and Treble, lift and cut controls

- Magic Eye Tuning
- 4 colour illuminated dial (horizontal or vertical)
- Fly wheel drive

PRICE £23.18.0 (inc. tax)

GUARANTEE: All our models are sold under full and unconditional money-back guarantee of satisfaction. HIRE PURCHASE facilities are available. TRIAL IN YOUR OWN HOME. Your money will be returned if for any reason you are not satisfied after 7 days trial.

transmissions. Special attention has been paid to the design of the audio stages and every worthwhile refine-ment has been incorporated. The Push Pull Tetrode output stage will give more than 8 watts output with a frequency range from 20-20,000 C.P.S. and due to the Negative Feed Back employed, distortion is negligible and Transient Response exceptionally good—a

We shall be glad to give a full demonstration of this and other models in our range at our Warlters Road showrooms (open 9-6 p.m. week-days and Saturdays). If you are unable to visit us please write for descriptive literature WS.

ARMSTRONG WIRELESS & TELEVISION CO. LTD., WARLTERS RD., HOLLOWAY, N.7 Telephone : NORth 3213/4

separately as and when required. Price £21 (see page 66). The chassis is exceptionally easy to fit and

requires no special skill; four fixing holes are provided and all connections are clearly marked on the back of the chassis.

72

5 BIG REASONS why you should own this oscilloscope






The Tektronix Type 531 Oscilloscope is far ahead in performance characteristics, and is capable of a much wider range of applications than the ordinary general-purpose laboratory oscilloscope.

TYPE 531 EXCELS in vertical amplifier characteristics — with the Type 53B Plug-In Preamplifier it offers accurately calibrated sensitivity to 0.05 v/cm from dc to 10 mc, 0.035- μ sec risetime... to 0.005 v/cm from 5 cycles to 9 mc, 0.04- μ sec risetime.

TYPE 531 EXCELS in sweep characteristics —Miller-runup circuitry generates linear sweeps in the extremely wide range of $0.02 \ \mu sec/cm$ to 12 sec/cm (600,000,000-to-1 ratio), with 24 accurately calibrated sweeps from 0.1 $\mu sec/cm$ to 5 sec/cm. 5x magnifier is accurate on all ranges.

TYPE 531 EXCELS in triggering facilities — offering amplitude-level selection, automatic triggering, and 30-mc sync in addition to all standard triggering modes.



Type 531 Oscilloscope \$995, £ 384

Type 53B Plug-In Unit \$125, £ 49

plus duty if applicable

f.o.b. Portland (Beaverton), Oregon, U.S.A.

Write for 16-page booklet.

TYPE 531 EXCELS in writing characteristics — new Tektronix precision metallized crt with 10-kv accelerating potential provides high brightness, improved focus, and excellent linearity. (Recorded writing rate exceds 175 cm/µsec).

5 TYPE 531 EXCELS in versatility – Quick change plug-in preamplifiers and inherent oscilloscope capabilities combine to convert the Type 531 to applications normally requiring separate highly-specialized instruments. Available plugin units provide for dual-trace...low-level differential... wide-band differntial... and microsensitive applications in addition to wide-band high-gain applications. Current development work promises greatly-extended capabilities through new designs in plug-in units.



P. O. BOX 831D, PORTLAND 7, OREGON CYpress 2-2611 • Cable: TEKTRONIX



TWO-SPEED UNIT MK VI £18.10.0 Less Attractive Discount

to Quantity Buyers

- * Three high-grade motors.
- Single knob control, electrically and mechanically interlocked.
- Drop-in tape loading.
- * Automatic brakes.
- ★ 2 speed 7½in./sec. 3¾in./sec.
- Speed change at turn of a key. +
- Twin track. +
 - British Standard Specification.

Write for full details to

VERDIK SALES LTD. 8, RUPERT COURT, WARDOUR STREET, LUNDON, W.I. GERrard 8266

Protection against damage from IMPACT and VIBRATION

TYPE GBC 1000

TYPE GBC 2000

" BARRYMOUNT " cup-type isolators are designed primarily to absorb high-impact shocks with concurrent isolation of frequencies above 40 c.p.s. and general sound isolation. Utilisation of rubber in compression with substantially equal stiffness in all directions provides a smooth load-deflection curve.

Load ratings indicated for Mobile Applications (including shipboard installations) are such as to ensure a vertical natural frequency between 25 and 35 c.p.s. The design and assembly of the metal parts are such that they are self-captivating for maximum security.

Samples are available immediately ex stock

There are also air-damped types available for the protection of airborne equipment. "Barrymount" isolators are made in England under licence from Barry Controls Incorporated of U.S.A.

BARRY



CEMENTATION (MUFFELITE) LTD., 39 VICTORIA STREET, LONDON, S.W.1

CRO

DESIGNED FOR:-

MOBILE electronic and elec-

MILITARY and GUIDED

MISSILE instrumentation. SHIPBORNE sensitive equip-

trical equipment.

PROVIDING the optimum combination of impact iso

lation, vibration isolation, noise reduction, stability for

the mounted unit.



Williamson Amplifiers (below) Type illustrated is the GW12 fitted with large 'C' core output transformer. Price GW18 £33:15:0 with 'C' core £38:5:0 GW12 £27:10:0 with 'C' core £32:0:0

Please write for latest list.

Type PFA pre-amplifiers (above) The latest PFA unit is built especially for use with our range of Williamson Amplifiers. Separate bass and treble control in equaliser section. Low noise—high gain. 5 mv. input. 6 valves. Price £20.

★ FM receivers from £13:17:6 plus tax. Tape pre-amplifier with PFA and for use with Wearite 'B' deck £45.

GOODSELL LTD.

40 Gardner Street · Brighton I · Sussex Tel. : Brighton 26735

LINE OUTPUT TRANSFORMER



"L.O. 352" IS THE TYPE NUMBER OF AN ENTIRELY NEW ALLEN LINE OUTPUT AUTO-TRANSFORMER NOW AVAILABLE.

- Note the following "Star" features:
- * E.H.T.: 14 to 18 KV.
- ★ E.H.T. Regulation: Better than 5 M.Ω
- * Audible Whistle: Negligible.
- ★ Application: Self-running, Square-wave or Sawtooth driven.
- * Associated Valves: PL81, PY81.
- * Associated Yoke: Allen Type DC605/C.
- + H.T. Rail: 190 volts for 14KV
- * Core Material: Mullard Ferroxcube (earthed).
- * Scanning Angle: 72 degrees.
- ★ Suitable C.R.T.s: Any "wide-angle" tube, from 14 to 21in.

Manufacturers are invited to write for further details and prices. Home-Constructors: Please send S.A.E. for recommended circuit diagram and details.

	COIL	S FOR WIRELESS WORLD F.M. TU	NER	
FMC	102	Aerial Coil		each
FMC	103	R.F. Inter-valve Coil		each
FMC	104	Oscillator Coil		each
FMC	101	I.F. Transformer		each
FMC	151	Ratio Detector Transformers	25/-	each

(Crystal Diodes built-in)

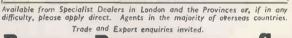
(Specialists in high-grade television components)

ALLEN COMPONENTS LTD. 197, LOWER RICHMOND ROAD, RICHMOND, SURREY



Primarily designed to house the exceptional Goodmans Axiom 102 speaker, the Junior Corner Horn combines excellent bass response with virtually perfect treble diffusion to provide a standard of performance far superior to that suggested by its modest price. Compact in size it is the ideal re-producer for domestic use and the perfect companion for the RD JUNIOR mobilies amplifier.

BASIC PRICE, less speaker and side panels, £18/17/6 (carriage extra). Louvred side panels £3 per pair. Goodmans AXIOM 102 £9/18/1 incl. Illustrated literature post free on request.



12-page Illustrated Booklet post free on request.



Covent Gdn. 1703 Cables: Modcharex, London.

MODERN ELECTRICS LT Tel.: TEMple Bar 7587.

1.

164 Charing Cross Road, London, W.C.2.

Export enquiries welcomed.

mmediate	delivery	from	stock
----------	----------	------	-------

Export enquiries welcomed,	IntheQuate Serv	Prompt attention to post orders.	
TAPE RECORDERS GRUNDIG TK12 70 gns. GRUNDIG TK5 45 gns.	Model 2010 PX £18 11 11 RCS4 £13 4 2	TEST EQUIPMENT AVO 623 10 0 Model 8 623 10 0 Model 7 (latest) 619 10 0 Uniminor Mk, Il 610 0 0	LEAK PICK UP 2 Heads with Dia- mond Stylus
GRUNDIG TK819 95 gns. GRUNDIG TK820/ 3D 98 gns. FERROGRAPH 2A/ N 76 gns. VORTEXION 2A 80 gns. VORTEXION 2B £99	GARRARD UNITS RC80M AC £17 9 6 RC80M AC/DC £26 3 5 301 Transcrip £25 3 6 Type TA/AC £10 16 0 Type TA/B with Decca heads £14 0 11	Electronic Meter	MICROPHONES ACOS Mic inserts for above £1 0 0 Mic inserts for above £1 0 0 Mic inserts for above £1 0 0 Mic inserts for above £1 0 0 Mic inserts for above £1 0 0 Mic inserts for above £1 0 0 Mic inserts for above £1 0 0 Mic inserts for above £1 0 0 £2 10 0 Mic inserts for above £1 5 0 £1 5 0 LUSTRAPHONE Mic High Imp. £5 15 6 LFV59 Dynamic £8 18 6 6
The following Recording Tapes are available from stock. 1,750ft. 1,200ft. 600ft. FERROGRAPH £3/3/-	W.B. STENTORIAN HF.610 £2 10 6 HF.810 £3 0 6 HF.912 £3 9 6 HF.1012 tapped coil, 53 9	H.1 (Sig/Gen) £28 0 0 E.2 (Sig/Gen) £32 10 0 P.1	RESLO 27 5 URA Ribbon 27 5 0 RVA Ribbon 49 0 0 VMC (low imp.) 26 0 FILM INDUSTRIES Ribbon 28 15 0 MICROPHONE STANDS 28 15 0
FERROGRAPH 45/- 26/9 GRUNDIG BASF 40/- 25/- SCOTCH BOY 35/- 21/- EMI 77 48/- EMI 88 35/- 21/- AGFA 37/6 22/6 GAEVERT 35/- 21/- PURETONE 20/- FERROVOICE 32/6	Axiom ISO Mk. II £10 5 6 Axiom 102 £9 18 2 Axiom 101 £6 12 1 Axiom 22 £14 14 0 WHARFEDALE WHSCS £17 10 WUSCS £17 10 0 Super 12 CS/AL £17 10 0 W12CS £9 15 0 Golden 10 CSB £8 6 13	TAYLOR All new Taylor Test Gear in stock. PICK-UPS ACOS HGP20	Floor, 3 extensions £3 12 6 Table Stand £1 5 0 LEAK AMPLIFIERS TL TL.10 complete £28 7 0 Point 1, TL.12 £28 7 0 Point 2, TL.25 £34 7 0 GUAD, Mk. II. £42 0 0 MULLARD £18 18 0 E.A.R., 4 watt £9 0 TRIX, 4 watt £16 10 0
SOUNDMIRROR 30/ Empty Spools for all the above 3in. up to 8\$in.	Bronze 10in £4 12 9 Bronze 8in £3 4 0 W.B. Crossover Unit £1 10 0 W.B. Tweeter Unit £4 4 0	Spare Heads £3 7 10 COLLARO STUDIO Type O or P £3 14 8	SEUR, DECCA and COLLARO HEADS, SAPPHIRE and DIAMOND STYLI for the above HEADS NOW AVAILABLE

CATRODE NAT

SECOND THOUGHTS

RADIO THEORY

for the student ... a helpful textbook

for the engineer a useful refresher course

> for all enthusiasts ... an invaluable source of reference

"Cathode Ray" explains ...

For over twenty years, "Cathode Ray" has been making radio theory—even its mathematics—intelligible and interesting in the pages of "Wireless World." More than forty of his most useful articles are now republished in this invaluable book, throwing new light on basic electrical ideas, circuit elements and calculations. Such things are too often glossed over by the student—and this book shows there is more to them than may be suspected ! Order your copy NOW ! Size 8³/₄in. x 5¹/₂in. 412 pp.

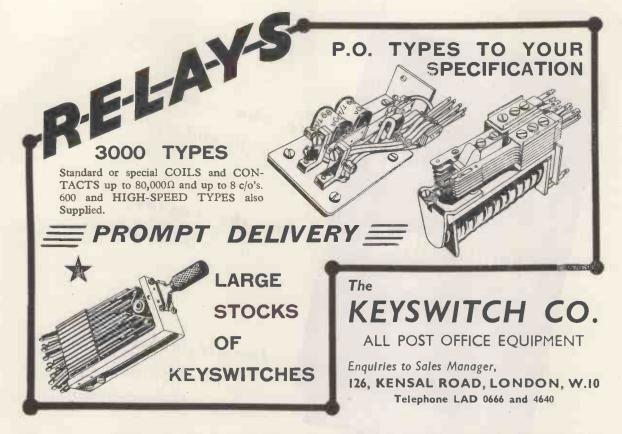
SECOND THOUGHTS ON RADIO THEORY

Published for "Wireless World"

CONTENTS INCLUDE

Basic Ideas Harmonics Modulation Resonance Curves The Coupling Capacitor The Cathode Follower Negative Feedback and Hum Attenuators Smoothing Circuits Super-Regenerative Receivers Cavity Resonators The Differential Calculus The Valve " Equivalent Generator" Thévenin's Theorem Reactance Sketches Tolerances and Errors Answers to Problems

SEPTEMBER, 1955





-best value in quality Tape Decks WITH ALL THE FEATURES -at a price anyone can afford

18 GNS

- Heavy Duralumin Baseplate 15" x 11¹/₂" Three independent motors
- Three speeds: 3³/₄, 7¹/₂ and 15 i.p.s.
- Twin-track recording, 7" reels (1,200 ft.)
- · Foolproof "drop in" tape loading
- Simple two-knob control

- Positive mechanical braking
- Interlocked switching
- Visual playing time indication
- · Fast forward or reverse in 45 seconds
- · Plays all makes of pre-recorded Tapes
- Azimuth adjustment to Record/Playback Head

From your Wireless Dealer or in case of difficulty write to sole manufacturers:

BRENELL RECORDING AMPLIFIER ALSO AVAILABLE 164 GNS BRENELL ENGINEERING CO. LTD., 2 NORTHINGTON, ST., LONDON, W.C.I.

WIRELESS WORLD



Leading Exporters of all types of Radio Receiving and Transmitting Tubes. Over 1,200 types in large quantities, available ex-stock. Contractors to British Commonwealth and Foreign Governments for Army, Navy and Air Forces, Post Offices, Civil Air Lines, etc. Ask for Export List.

Acc 323 6B5 6N70T 7ET 16A5 77 808 4020A CM078 b/k32 1A3 3024 8B6G 6F70 7N7 1723 75 809 4021A CM078 DL64 1 1A30T 3045 8B7 6F70 7N7 1723 75 809 4021A CM078 DL64 1 1A76T 3045 8B7 6F70 7N7 19A35 80/5 811 404A CM078 DL64 1 1A76T 3D0129 6B86T 6F70 7W7 19X3 83 814 406A CV94 DL84 1 1B26 3D71 6B64 6F70 7W7 19X3 83 815 4205E CV43 DL64 1 1C6G 3L74 6B64 6877 724 21A6 83 828 420A CV675 DRMBE 0 1D6 36460T 6B64 6877 724 <th>K</th> <th>CI</th> <th>TO</th> <th>S</th> <th>IN</th> <th>E D</th> <th>RI</th> <th>AR</th> <th>S C</th> <th>YPE</th> <th>Т</th> <th>HE</th> <th>Т</th> <th>DF</th> <th>E (</th> <th>OM</th> <th></th>	K	CI	TO	S	IN	E D	RI	AR	S C	YPE	Т	HE	Т	DF	E (OM	
125(9) 334 032/01 034/01 020/01 021/01 1172/07 8808 4490 0772 21185 1185 127/6 304 032/01 021/01 1172/07 8808 4490 0772 21185 1185 1187 127/67 4027 080% 6877 10 0516/07 1172/07 8808 4490 0772 21185 1180	EL91 EZ40 FG17 FG27A FG67 FX215 G650 GDT4B GEX00 GEX34 GEX34 GEX35		DL63		CMG28 CMV6	4020A 4021A			77 78	16A5 1773		787	6N7GT			9023	14C6
125(9) 334 032/01 034/01 020/01 021/01 1172/07 8808 4490 0772 21185 1185 127/6 304 032/01 021/01 1172/07 8808 4490 0772 21185 1185 1187 127/67 4027 080% 6877 10 0516/07 1172/07 8808 4490 0772 21185 1180	EZ40		DLoo		CMV28	4033A		910	80	10		797	6Q7G		6B7	3C45	1A5GT
125(9) 334 032/01 034/01 020/01 021/01 1172/07 8808 4490 0772 21185 1185 127/6 304 032/01 021/01 1172/07 8808 4490 0772 21185 1185 1187 127/67 4027 080% 6877 10 0516/07 1172/07 8808 4490 0772 21185 1180	FG17		DL82		CV3	4045A		811	80/S	19AQ5		7R7	6Q7GT		688	3CP1	1A70
125(9) 334 032/01 034/01 020/01 021/01 1172/07 8808 4490 0772 21185 1185 127/6 304 032/01 021/01 1172/07 8808 4490 0772 21185 1185 1187 127/67 4027 080% 6877 10 0516/07 1172/07 8808 4490 0772 21185 1180	FG27A FG87		DL92 DL93		CV24	4060A		813	81	1952	,	787	6R7		6B8G	3D6/129	1A7GT
125(9) 334 032/01 034/01 020/01 021/01 1172/07 8808 4490 0772 21185 1185 127/6 304 032/01 021/01 1172/07 8808 4490 0772 21185 1185 1187 127/67 4027 080% 6877 10 0516/07 1172/07 8808 4490 0772 21185 1180	FX215		DL94		CV43	4205E		815	83	1973		7¥4	6R7GT		6BA6	3FP7	1827
125(9) 334 032/01 034/01 020/01 021/01 1172/07 8808 4490 0772 21185 1185 127/6 304 032/01 021/01 1172/07 8808 4490 0772 21185 1185 1187 127/67 4027 080% 6877 10 0516/07 1172/07 8808 4490 0772 21185 1180	G650		DRM1B		CV52	4212E		816	83▼	21A6		724	687		6BE6	3LF4	1C5G
125(9) 334 032/01 034/01 020/01 021/01 1172/07 8808 4490 0772 21185 1185 127/6 304 032/01 021/01 1172/07 8808 4490 0772 21185 1185 1187 127/67 4027 080% 6877 10 0516/07 1172/07 8808 4490 0772 21185 1180	GET4B		DRM2B		CV57	4260A 4313C		826	84	23D			6SA7		6BG6G	304	1C5GT
125(9) 334 032/01 034/01 020/01 021/01 1172/07 8808 4490 0772 21185 1185 127/6 304 032/01 021/01 1172/07 8808 4490 0772 21185 1185 1187 127/67 4027 080% 6877 10 0516/07 1172/07 8808 4490 0772 21185 1180	GEX34		E444S		CV64	4328D		929A	89(¥)	25A6/G		9D2	6SC5		6BJ6	3Q5GT	105
1276 3V4 6BS7 6BV76 9ELP7 25.6 117L/071 830B 4090 0772 E1135 1276 4029 6BW6 6SF5 10 256.6GT 117L/071 830B 4090 0772 E1135 1190 1256 4029 6BW7 6SF5 10 255.4GT 117Z6GT 832.A 7183 CT83 E1190 0 164GT 4D1 6BW6 6SF7 10D1 25N76T 117Z6GT 832.A 7473 CT83 E1192 0 1656 4153 604 6SB17 11D3 25Z5 210SPT 837 8012.A CT982 E1248 0 166/67 4TFA 6C5 6S17GT 12A6GT 25Z5 210SPT 833 8013A CT902 E1248 0 11566 4TFB 6C56 6S37 12A6GT 25Z64 210SPT 833 8013A CT910 E1246 0 11566 5AP1 6C56 6S37 12A6GT 22A6GT 212E 843 8013 07101<			E1148		CV87	4378		929B	100727	25A6GT		9D6	6SC7GT		6BR7	384	1D8/GT
164GT 4D1 6BX6 6SG7 10D1 25X6 210EL 833/853A 2475 CV83 E1192 C 1656 4153 8C4 6SG7 1D3 25X4 210EL 833/853A 2475 CV83 E1192 C 1656 4153 8C4 6SG7 1D3 25Z4G 210EP 837 8012A CV83 E1231 C 166(0T 4TTHA 8C5 6S17 12A6 25Z4G 210EPT 837 8012A CV93 E1244 C 1256 4TTB 8C5GT 6S17T 12A6GT 25Z4GT 212E 841 8016 CV101 E1284 C 1266 SA/102 8C6 6S17T 12A6GT 25Z6GT 212E 841 8016 CV118 E1284 C 1266 SA/102 6C6 6S17T 12A8GT 235G 850 9001 CV112 E1231 C 1266 SB702A 6CD	GEX44/1		E1155		CV72	4690		830.8	117L7GT	2516	7	9HP7	6SD7GT			3V4	1E7G
164GT 4D1 6BX6 6SG7 10D1 25X6 210EL 833/853A 2475 CV83 E1192 C 1656 4153 8C4 6SG7 1D3 25X4 210EL 833/853A 2475 CV83 E1192 C 1656 4153 8C4 6SG7 1D3 25Z4G 210EP 837 8012A CV83 E1231 C 166(0T 4TTHA 8C5 6S17 12A6 25Z4G 210EPT 837 8012A CV93 E1244 C 1256 4TTB 8C5GT 6S17T 12A6GT 25Z4GT 212E 841 8016 CV101 E1284 C 1266 SA/102 8C6 6S17T 12A6GT 25Z6GT 212E 841 8016 CV118 E1284 C 1266 SA/102 6C6 6S17T 12A8GT 235G 850 9001 CV112 E1231 C 1266 SB702A 6CD	GEX45/1 GEX54		E1191		CV83	7193		832A	117Z6GT	258N7GT		107	6SF7		SRW7	4027	1E/GT
IP5GT 5GP1 6F5G 6T7G 12B26 35TG 262A/B 869B ACT6 CV980 E1468 I IQ5GT 5JP4 6F5GT 6U5G 12BE7 35W4 279A 872A ACT17 CV983 E1474 I IR4 5L35 6F6 6U5/665 12C8 35Z3 282A 874 APP4B CV1491 E1481 I	GEX54/3		E1192		CV85	7475	3A	833/83	210HL	OSVE	1	10D1	6507		6BX6	4D1	1646T
IP5GT 5GP1 6F5G 6T7G 12B26 35TG 262A/B 869B ACT6 CV980 E1468 I IQ5GT 5JP4 6F5GT 6U5G 12BE7 35W4 279A 872A ACT17 CV983 E1474 I IR4 5L35 6F6 6U5/665 12C8 35Z3 282A 874 APP4B CV1491 E1481 I	GEX54/4 GEX54/5		E1231		0709	8018		836	210SPG	25Z4G	3	11D3	6SH7		6C4	4J53	1050
IP5GT 5GP1 6F5G 6T7G 12B26 35TG 262A/B 869B ACT6 CV980 E1468 I IQ5GT 5JP4 6F5GT 6U5G 12BE7 35W4 279A 872A ACT17 CV983 E1474 I IR4 5L35 6F6 6U5/665 12C8 35Z3 282A 874 APP4B CV1491 E1481 I	GEX55/1		E1240		CV100			838	210 SP1 210 VPT	25Z80	8	12A6	RGI7		6C5G	4THA 4TPB	196/9T 1956
IP5GT 5GP1 6F5G 6T7G 12B26 35TG 262A/B 869B ACT6 CV980 E1468 I IQ5GT 5JP4 6F5GT 6U5G 12BE7 35W4 279A 872A ACT17 CV983 E1474 I IR4 5L35 6F6 6U5/665 12C8 35Z3 282A 874 APP4B CV1491 E1481 I			E1265		CV101	8016		841	212E	25Z6GT	6GT	12A6G	6SJ7GT		BC5 GT	5AP1	1H5GT
IP5GT 5GP1 6F5G 6T7G 12B26 35TG 262A/B 869B ACT6 CV980 E1468 I IQ5GT 5JP4 6F5GT 6U5G 12BE7 35W4 279A 872A ACT17 CV983 E1474 I IR4 5L35 6F6 6U5/665 12C8 35Z3 282A 874 APP4B CV1491 E1481 I	GEX66		E1266		CV118	8019		843	215P	27	SGT	12A8G	6SJ7Y		6C6	5A/102D	1 H6G
IP5GT 5GP1 6F5G 6T7G 12B26 35TG 262A/B 869B ACT6 CV980 E1468 I IQ5GT 5JP4 6F5GT 6U5G 12BE7 35W4 279A 872A ACT17 CV983 E1474 I IR4 5L35 6F6 6U5/665 12C8 35Z3 282A 874 APP4B CV1491 E1481 I	GL468A		E1273			9001		860	2170	30	H8	1248	BSK7GT		6021	518/509 A	11.46
IP5GT 5GP1 6F5G 6T7G 12B26 35TG 262A/B 869B ACT6 CV980 E1468 I IQ5GT 5JP4 6F5GT 6U5G 12BE7 35W4 279A 872A ACT17 CV983 E1474 I IR4 5L35 6F6 6U5/665 12C8 35Z3 282A 874 APP4B CV1491 E1481 I	GL451		E1320		CV172	9002		861	220B	32	T6	12AT6	6SL7GT		6CH6	5BP1	1LC6
IP5GT 5GP1 6F5G 6T7G 12B26 35TG 262A/B 869B ACT6 CV980 E1468 I IQ5GT 5JP4 6F5GT 6U5G 12BE7 35W4 279A 872A ACT17 CV983 E1474 I IR4 5L35 6F6 6U5/665 12C8 35Z3 282A 874 APP4B CV1491 E1481 I	GT10		E1323		CV174	9003		863	220P	33	T7	12AT7	6SN7GT		6D6	5CP1	1LD5
IP5GT 5GP1 6F5G 6T7G 12B26 35TG 262A/B 869B ACT6 CV980 E1468 I IQ5GT 5JP4 6F5GT 6U5G 12BE7 35W4 279A 872A ACT17 CV983 E1474 I IR4 5L35 6F6 6U5/665 12C8 35Z3 282A 874 APP4B CV1491 E1481 I	GU21		E1368		CV192	9008		865	220 TH	35A5	06	12A UG	6SQ7		BD7 BE5	5CP7	11.114
IP5GT 5GP1 6F5G 6T7G 12B26 35TG 262A/B 869B ACT6 CV980 E1468 I IQ5GT 5JP4 6F5GT 6U5G 12BE7 35W4 279A 872A ACT17 CV983 E1474 I IR4 5L35 6F6 6U5/665 12C8 35Z3 282A 874 APP4B CV1491 E1481 I	GU50		E1379		CV415	AC4/PEN		866A	231D	35L6GT	X7	12AX7	6S57		6E6	5D21	1N5G
125GT 5JP4 6F5GT 6U5G 12BE7 35W4 279A 872A ACT17 CV988 E1474 1 184 5L35 6F6 6U5/6G5 12C8 35Z3 232A 874 APP4B CV1481 E1481 F	H30		E1436		CV967	ACP4		866J R	250TH	35T			6ST7		6F5	5FP7	1N5GT
1R4 5L35 6F6 6U5/6G5 12U8 3023 282A 874 AFF45 UV1401 E1481 F	H63 HD14		E1474		CV988	ACT17		872A	279A	35W4	H7	128H7	6U5G		6F5GT	5.1P4	105GT
	175-20		E1481		CV1481 CV1583	APP4B		874	282A	35Z3	8	5 12C8	6 U5 /6G5		6F6	5L35	1R4
1R5 5LP1 6F6G 6U7G 12C3GT 35Z4GT 304TH,TL 875A APP4G CV1683 E1494 I IS4 5R4GY 6F6GT 6V6 12DP7 35Z5GT 307A 878 APP4G CV1583 E1496 I	HL2 HL2K		E1494		OV1083	APP40		875A 876	304TH, TL	35Z4GT	3GT	1208G	6U7G		6F6G	5LP1	185
105 CTTA ATT? ATTAC 1916 36 310A 978A AR12 UV1596 FA50 1	HL4		EA50		CV1598	AR12		878A	310A	36	8	19176	6V6G			5 T4	155
1TA 5ITAG 6F7E 8V6GT 12/5GT 37 310B 884 A.6.13 UV0000 EB34 1	HL23		EB34			AR13		884	310B	37	jGT	12J5G	6V6GT		6F7E	5U4G	1T4
IT4 J040 DF/E OVOT1 L2301 J7 J105 S047 AR300 C701 EB91 I IU5 5746 6F66 6W2 1276T 38 311A 905A AR300A C701 EB91 I IV 5X46 6F66T 6W7G 12K7GT 39/44 313C 923 AR4101 C732 EB07 I 2A3 5Y3G 6656 6X4 12K86T 40 323A 931A ARP3 D1 EBC33 I 2A46 5Y3GT 6666 6X5 12K86T 41 327A 954 AR24 D15 EBC41 I	HP210		EBCS		CY32	AR4101			3130	39/44	7GT	12576	6W2 6W7G		SF8GT	5¥40	105
100 5740 6180 6747 6187 6874 3130 923 AR4101 CT32 EBC3 1 2A3 5730 6656 6X4 12K30 3130 923 AR4101 CT32 EBC3 1 2A46 57307 6666 6X5 12K307 41 327A 954 ARP3 D1 EBC33 1 2A45 57306 6666 6X5 12K307 41 327A 954 ARP4 D15 EBC31 1 2A45 5736 6H66 6X56 129767 41M7 327A 955 ARP13 D41 EC64 1 2A5 5736 6H66 6X567 128A7 317A 956 ARP13 D41 EC64 1 2A6 523 6H66 6X567 128A7 317A 956 ARP38 D42 ECC81 1 2A7 524 6H664 6X667 128A7 3547 <t< td=""><td>HR210</td><td></td><td>EBC33</td><td></td><td>D1</td><td>ARP3</td><td></td><td>931A</td><td>323A</td><td>40</td><td>8</td><td>12K8</td><td>6X4</td><td></td><td>6656</td><td>5¥3G</td><td>2A3</td></t<>	HR210		EBC33		D1	ARP3		931A	323A	40	8	12K8	6X4		6656	5¥3G	2A3
ZA4G 5X3GT 6G6G 6X5 12E8GT 41 327A 954 AEP4 D15 EBC41 1 2A5 5Y4G 6H6 6X5G 12Q7GT 41MP 328A/4328A 955 AEP13 D41 EC54 1	KMV6 KR3		EBC41 EC54		D15 D41	ARP13		954	327A	41 41MP	SGT	12K8G	6X5		6G6G	5Y3OT	2A4G
2A5 5YAG 6H6 6X5G 1297GT 41MP 328A/328A 955 AEP13 D41 EC64 D43 2A6 5Z3 6H6G 6X5GT 128A7 41MPT 337A 956 AEP38 D42 ECC81 D43 2A7 5Z4 6H6GT 6Y6G 128A7GT 41MPL 354Y 957 AE36 D43 ECC82 D43 ECC82 D43 ECC82 D43 ECC82 D43 ECC82 D43 ECC82 D443 ECC82 D43 ECC82 D443 ECC84 D	KR6/3		ECC81					956	337A	41MPT	A7	12SA7	6X5GT		6H6G	572	245
A7 524 6H66T 6X66 128A76T 41MTL 354V 957 ARS6 D43 ECC62	KRN2		ECC82		D43	ARS6		957		41MTL	A7GT	12SA7	6Y6G		6 H 6 G T	5Z4	3A7
2A4G 5Y30T 8660 6X5 12880T 41 327A 904 AEF 3 D45 EBC31 1 2A5 5Y30F 6666 6X56 12880T 41MP 327A 904 AEF 3 D45 EBC31 1 ECC41 1 2A5 5X36 6H66 6X561 128A7 41MP 337A 956 AEF 3 D45 ECC41 1 2A6 5Z36 6H66T 6X661 128A7 41MTL 337A 956 AEF 3 D42 ECC81 1 2B7 5Z46 6H66T 6X56 128C7 41MTL 354V 957 AR36 D43 ECC82 1 2C986 5Z46T 6156 627 128G7 418TH 38A 956 A715 D77 ECC81 1 2C364 6A3 6156T 7A2 12817 4287T 386A 1290A AT44 DA60 EC623 1 2C34	HL41 HP210 HR210 KMV6 KR3 KR6/3 KR02 KT2 KT2 KT8 KT8 KT24 KT30		ECC91		D77	AT15		958A 959	368A	41STH	57 67	12807	677G		635 635G	5Z4G 5Z4GT	2B7 2096
2026 5246T 635G 625 12867 415TH 388A 959 AT15 D77 ECC91 1 2026A 6A3 6J5GT 7A2 128H7 42 380A 991 AT40 DA30 ECH22	KT24		ECH22		DA30	AT40			380A	49	87	12SH7	7A2		6J5GT	6A3	2C26A
			ECH35 ECH49		DAGO	ATP4 ATS70		1299A	388A 394A	42SPT	T T C L C L C L C L C L C L C L C L C L	100770	7A4			6A6	2034
2C40 6A7 6J7 7A5 12SJ7GT 43 394A 1616 ATS70 DA90 ECH42 1 2C43 6A86 8J7G 7A6 12SA7 45 450TL 1619 AU5 DA100 ECL80	KT32		ECL80		DA100			1619	450TL	45	A7	12SA7	7A6		6J7G	6A8G	2043
2C43 6A7 647 7A3 125/01 45 35471 1010 A170 DA100 ECLAS 2C43 6A66 8476 7A7 125477 45 560TL 1619 A05 DA100 ECLAS 1201 2D21 6A86T 61767 7A7 1255747 455FEC 703A 1622 A07 DA790 ECE2 1 2E22 6A87 6396 7B6 123L76T 46 705A 1624 AZ1 DDR25 EF36 1 2121A 6A88 6K66T 7B7 125N70T 500D96 707A/B 1625 AZ31 DET9 EF37 2134 6A89 6K66T 7B7 125N70T 500D96 7078A 1625 AZ31 DET9 EF37A	KT33C		ICF22		DAF91	AU7		1622	703A	45SPEC	K7GT	12SK7	7A7		6J7 GT	6A8GT	2D21
2522 6AB7 6J36 7B6 125L70T 46 705A 1624 AZI DDR35 EF36 1 2321A 6AB8 6K66 7B7 125N70T 505 207A/B 1625 AZI DET5 EF36 1	KT61		EF37		DET5	AZ31		1625	707A/B	50C5	S7GT	12SL70	780		SISG	6AB7 6AB9	2E22
ZE22 6AB7 6J3G 7B6 128L7GT 46 705A 1624 AZ1 DDR25 EF36 2121A 6AB8 6K6G 7B7 128N70T 50C5 707A/B 1625 AZ31 DE75 EF37 1 2134 6A07 6K6GT 7B7 128N70T 50CD6G 708A 1625 AZ31 DE75 EF37 1 2134 6AP6G 6K7 7B72 128Q7GT 50L6GT 709A 1629 AZ11 DE79 EF37A	KT66		EF37A		DET9	AZ41		1626	708A	50CD8G	27	12807	7B7E		6K6GT	6A07	2J34
	KTW81		EF39 EF41			B21		1629	109A	50L8GT	37GT	12507	7BP7		6K7		2136
2339 6A65 6K7G 7C4 12SR7 50Y6GT 713A 1635 B30 DE115 EF41 1 2348 6AG7 6K7GT 7C5 12U5G 53A 714AY 1842 BL63 DE116 EF50	KT31 KT32 KT33C KT44 KT61 KT66 KT71 KTW61 KTW61 KTW62		EF50			BL63		1642	71447	53A	50	12050	705		6K7GT	6AG7	2148
2148 6AG7 6K707 7C5 12056 53A 714AY 1642 BL63 DE110 EF50 2154 6AJ7 6K8 7C6 12X3 53KU 717A 1648 BT45 DET19 EF54 2154B 6AK5 6K86 7C7 12X3 54 723A/B 1815 C6B DET25 EF80	KTW63 KTZ41		EF54			BT45		1648	717A	53KU	3	12X3	706		6K8	6AJ7	2J54
21548 6AK5 6K66 7C7 12Y4 54 723A/B 1815 C6B DET25 EF80 212(879 6AK6 6K8GT 7D5 14B6 57 724A 1851 C10 DF91 EF91	KTZ63 KTZ73		EF91		DF91	C1C		1851	7244	57			707		6K8GT	6AK5	2J54B
2X2A 6AL5 6L5G 7D7 14E7 58 725A 1960 C9A DF92 EF92	KTZ73		EF92			C9A		1960	725A	58	7	14E7	7D7		6L5G	6AL5	2X2A
3A4 6AM5 6L6 7D8 14H7 59 728A 2030 CA023 DA05 EF95	L2 L30		EF93 EF94		UA03	CAV25		2000	726A 800	59 61P	7	14H7	708		6L6	6AM5	3A4
3R7/1291 6A05 6L6GA 7E5 14R7 71A 801 2151 CK1005 DH77 EF95	L63		EF95		DH77	CK1005		2151	801	71A	7	14R7	7E5		6L6GA	6A05	3B7/1291
3E24 6AT6 6L7 7E6 1487 72 SULA 3951 CL33 DH81 EL22	L77 L610		EL22			CL33		3951	801A	72	7	1457	7E6		6L7	6AT6	3B24
2P/151A 6AV6 6N7 7F7 15E 75 805 4019A CMG22 DH107 EL33	LD210		EL33		DH107	CMG22				75					6L7G	6AU6	
38P1 684G 607G 7G7 15R 76 807 4019B CMG25 DK91 EL41	LD410		EL41		DK91			4019B	807	76					6N7G	6 B4G	3BP1

L ELECTRIC

HOUSE, 49-55

LONDON

Tel.: Ambassador 1041 (5 lines)



N HALTRON

ΗΔΙ

N.W.1.

Cables: Hallectric, London

LISSON GROVE,

LTD

HALTRON

HALTROND

SEPTEMBER, 1955

QUALITY PLUS ECONOMY

Is that possible? YES! The answer is to be found in the now complete range of "BAKERS Quality Speakers " comprising some 14 models covering the requirements of both the "Quality " enthusiast and the more general purpose Public Address. Further information on the above, including constructional details of suitable enclosures, will be gladly forwarded on request.

> THE 12" 15W. DE LUXE MK. 1 & MK. 11

ALL EXPORT enquiries to :--JOHN LIONNET & COMPANY, 62-63, Queen Street, London, E.C.4. PROMPT QUOTATIONS WILL BE SUBMITTED ON REQUEST

Please write for full details to:

24 DINGWALL ROAD, CROYDON, SURREY.

Croydon 2271/2




High quality material and dimensional precision are attributes of Bullers diepressed products. Prompt delivery at competitive prices.



RADIO



We specialise in the manufacture of -- PORCELAIN



for general insulation REFRACTORIES for high-temperature insulation FREQUELEX for high-frequency insulation PERMALEX & TEMPLEX for capacitors



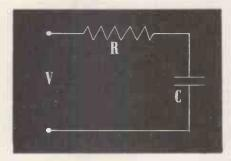


Integration

In the hour glass, and

the egg timer, the falling of a grain of sand marks the

unit of time, and this is summated to measure longer periods. A contemporary analogy is a succession of electrical pulses integrated by a capacitor as used, for example, in fundamental particle counters and analogue computors. The Suflex Polystyrene Capacitor ensures the high insulation resistance and low dielectric absorption essential for accuracy, and is



specified for these and many similar applications by even the most hard-boiled engineers.

Suflex Polystyrene Capacitors


- High insulation resistance
- Low dielectric absorption
- Good capacitance stability
 - A quality component which may be economically used in commercial equipment



35 BAKERSTREET, LONDONW1 Telephone: WELbeck 0791 Cables: Suflex London

WEYRAD

COMPONENTS FOR FREQUENCY MODULATION



COMBINED AM/FM COIL PACK. **TYPE B.60**, Provides AM reception on Long and Medium waves and

FM in the 84-96 Mc/s. band. Completely assembled with 4-position switch, valve holders,

screens and all associated components. Designed for use with valves types 8AM6 (R.F. amplifier on FM only) and 8BE6 Frequency Changer (AM and FM).

Dimensions: Width $5\frac{1}{4}$ in. Length $4\frac{1}{2}$ in. (plus switch spindle). Overall depth 41in.

The tuning condenser is a twin gang, 2-section type and can also be supplied with the Coil Pack.

PRICE: Coil Pack 71/9. Plus 23/4 P.T. Tuning Condenser 22/-.

I.F. TRANSFORMERS AND RATIO DETECTOR. Type P.21/1 470 kc/s and 10.7 Mc/s 1.F. Transformers. Type P.21/2 470 Kc/s. 1.F. and Ratio Detector. Iron-cored assemblies mounted in aluminium cans, core adjustment at opposite sides of can. Size lain. square, 34in. high. Recommended valves are-6BE6, 6BA6 and EABC80. PRICE P.21/1, 12/6 each. P.21/2, 14/2 each.

TELEPHONE :---WEYMOUTH 701

WEYMOUTH RADIO MFG., CO., LTD. TELEGRAMS :---WEYRAD. CRESCENT STREET, WEYMOUTH, DORSET WEYMOUTH.

M. R. SUPPLIES Ltd.

For the right goods at the right price. Full and fair descriptions. Immediate delivery carefully packed. Prices nett.

Carefully packed. Frices met. HIGH DUTY MAINS TRANSFORMERS (54 kvA.). Very fine offer of £40 units ex. Phillps. Brand new, ex. cancelled order. Primary tapped 200/250 v., 50 c. 1 phase. Secondary providing taps up to 180 volts 30 amps (or 360 volts 15 amps). Taps;-d, 8, 12, 16, 20, 42, 63, 90, 120, 140 and 180 volts (two identical secondary windings). Dimensions:--ISIN. Migh by 10in. width by 19in, length, weight approx. 1 cwt. Double wound, tropical specification. We have 25 only at 512/10/- sach nett. ex. this address. Suitable for use with high-current rediffers, mains isolation, and general laboratory use. We prefer that these be picked up from here but can quote (or despatch. Suitable rectifiers for above, if required, are in stock.

(or despatch. Suitable rectifiers for above, if required, are in stock. Lv. HIGH DURRENT TRANSFORMERS (st. above cancelled order). Brand new. Frim-200/220 v. 60 c. 1 ph. Sec.-Two identical windings of 1 volt 40 anps. Windings in parallel produce 1 volt 80 anps. A tev at 28/6 (depatch 2/6). SYNCHRONOUS TIME SWITCHES. 200/250 v. 50 c. Can be set to switch on and off at any desired time of the day. Load capacity 4 anps A.C. (250 v.). In wall mount metal housing with glass window. Secondhand, perfect, 58/6 (des 2/8). The timest bargain in first-grade Time Switches. ROTARY TRANSFORMERS (Perm. magnet field-for stepping up or down). Three commutators, 6 and 12 volt to 250 v. D.C., 65 mA., or will deliver 6 or 12 volts from 200/250 v. D.C. mains for model railways, or 200/250 v. D.C. from car battery for electric razors. Very handy units, in new condition, 12/6 (des. 2/).

sleattic razors. Very handy units, in new condition, 12/6 (des. 2/-), STUD SWITCHES, with 20 stud taps, make before break, 5in. eq. by 2h. deep, with laminated with arm, brand new, boxed, 9/6 (des. 1/-). MAINS MOTORS. Best capacitor/induction type, for 230/250 v. 50 c. 1 ph. (capacitor fitted to motor) 1,425 r.pm. reversible. One-quarter H.P. \$24/18/6 (des. 5/-). Also One-ball H.P., same type, ball bearings, 27/5/- (des. 7/6). These are brand new. F.H.P. GEARED MOTORS—we are the largest stockists in London and we invite laterested firms to send for our nett list CM/355 giving full details of many models from stock. Final speeds from 1 r.p.m. to 160 r.p.m., final torques from 3 lbs./ims.to To lbs./ibs. Prices from 25/17/6 lbmensional drawings available. SMALL GEAR BOXES. Double worm gear, 300/1 reduction. In dic-cast housing $24 \times 24 \times 210$. Final shot 41. di. by 14h. proj. Ball bearings, transmission up to 1/10th H.P., 45/- (des. 1/6).

PUSH-BUTTON SWITCHES. Two-button, push-on, push-off. Dlamond H, capacity, 5 amps (250 v.), 2/6 (des. 6d.). Details on requests-Philips Variable Transformers, Stuart Electric Pumps, B.P.L. Measuring Instrumenta, Thermostats, Extractor Fans.

measuring instruments, intermostats, Extractor Fans. SYNCHENONDUS ELECTRIC CLOCK MOVENMENTS. Owing to certain delays caused by the great domand for this popular offer we have not again advertised these until we have substantial atocks immediately available. We promise delivery by return. For 200/250 volts 50 cycles, with spindles for hours, minutes and seconds hands, in plastic dust cover 34 in. din. 24n. deep, with figs ready for use, 27/6 (des. 1/-). Set of 3 hands, in good style, for 6/71n. dial, 2/-.

VERY MINIATURE L.V. MOTORS for Models, 6/12 v. operation 0.25 amp. Well made with P.M. field, reversible, only 12 × 1 × 1 in. with shaft proj. 11... 8/6 (post naid).

M. R. SUPPLIES, Ltd., 68 New Oxford St., London, W.C.1 Telephone: MUSeum 2958

Fractional H.P. MOTOR UNITS



for actuating valves, dampers. rheostats, geneva movements, rocking baths, flashing signs, illuminated models, soldering and welding fixtures, rotating tables, automatic light strip feed, lubricating and other small pumps, small machines, animated displays, vibrators. developing baths. agitators, fans, aspirators, etc.

The DRAYTON R.Q. is a miniature capacitor induction type motor with a current consumption at 230 volts, 50 cycles of 0.09 amps pf. 0.9.

RQG GEARLESS

Running at 2,700 r.p.m. con-tinuously or intermittently in either direction or continuously reversed.

RQR GEARED

For continuous or intermittent running or reversing at speeds from 27 mins, per rev. to 600 revs. per min., with or without self-switching up to 2 1/3 r.p.m.

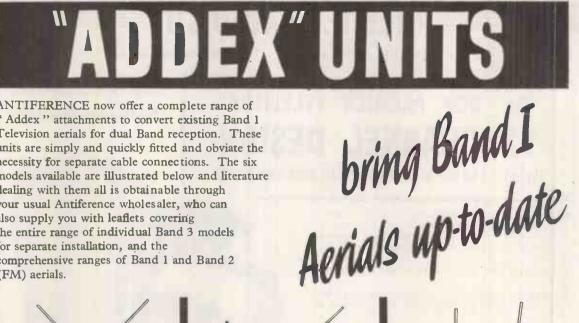
RQH GEARED

For high final shaft speeds for continuous or intermittent running. forward or reverse.

Send for List No. , N. 302-1.



The Drayton Regulator & Instrument Co. Ltd., West Drayton, Middlesex




ANTIFERENCE now offer a complete range of "Addex " attachments to convert existing Band 1 Television aerials for dual Band reception. These units are simply and quickly fitted and obviate the necessity for separate cable connections. The six models available are illustrated below and literature dealing with them all is obtainable through your usual Antiference wholesaler, who can also supply you with leaflets covering the entire range of individual Band 3 models for separate installation, and the comprehensive ranges of Band 1 and Band 2 (FM) aerials.

" ADDEX " Type 'X' List Price 15/-The "Addex" Type 'X' for fitment to a Band 1 aerial and suitable for Channels 1 and 2. This kit comprises 4 "grip-on"

rod units for attachment to aerials of §in. or §in. dia. rod elements.

"ADDEX" Type 'D'

or zin. dia. rods.




"ADDEX " Type 'BX ' List Price 7/6. 2 units only (for Channel 4) "ADDEX" Type 'H' List Price 15/-

Comprising two "grip-on" rod units and one "reflector" unit with universal boom fitting. Suit-able for all "H" aerials with fin. or fin. dia. rods.

List Price 7/6 For use on single dipole aerials and comprising two "grip-on" units. Suitable for all dipoles with §in. " ADDEX " Type ' DR List Price 22/6

For attachment to single Dipole or 'H' aerial for Band 3 reception over greater distances.



For attachment to single Dipole or H' aerial for Band 3 reception over greater distances.

Visit us at the RADIO SHOW at Earls Court on STAND 64.



Sales Division: Bicester Road, Aylesbury, Bucks. Telephone : Aylesbury 1467/8/9

SEPTEMBER, 1955



WIRELESS WORLD



Valve line-up 6SL7, 6V6 and 6X5, FOR A.C. MAINS 200/250 VOLTS. Oxtput Transformer suitable for either 3 ohm or 15 ohm Speakers. Negative feed-back is applied from the secondary of the output Transformer over the whole Amplifier to the input stage giving an excellent frequency response. Due to the high gain and wide range tone controls any type of pick-up may be used. Overall size 9X7×50... Price of Amplifier complete, tested and ready for use, 25/5/-, plus 3/6 pkg, and carr. Steel case finished black crackle with engraved panel. 21/- extra.

INSTRUCTION BOOK, 1/- (Post Free) which includes Assembly and wiring diagram, also a detailed Stock List of priced components.

QUALITY ENTHUSIASTS

Electrostatic H.F. Speaker type LSH75 Gain of 20 db over the range of 7-18 kcs., inherent capacity 800 pf, maximum polarising voltage 300 D.C., operative A.C. polarising voltage suu D.C., operative A.C., voltage 60, suitable for outputs of up to 5 watts, size 2 in. x 2 in. x 1 in., price 12/6. Type LS100, details as above, inherent capacity 1100 pf., suitable for outputs of up to 20 watts, size 5in. x 3in. x 1 in., price 21/2

Will add sparkle to the top response of any equipment,

X

		TIFIERS	
		il Type S.T.C.	
Гуре К3/25		1 mA	
	3.2 kV.	1 mA	
K3/45 K3/50	3.6 kV. 4 kV.	1 mA.	
K8/100	8 kV.	3 m.A.	
N3/160	12 kV.	1 mA	21/6
,, K3/180	14.4 kV.	1 mA	24/6
	H.T. Ty	e S.T.C.	
Type RM1			4/-
RM2	125 ▼.	120 mA	4/e
., RM3	125 v. 250 v.	LOU BLAN	
., RM4	250 9.	250 mA.	18/-
	L.T. Type F	ull Wave	
2 v. 1 amp.		• • • • • • • • • • <mark>• • • •</mark> • • • •	
2 v. 2 amp. 2 v. 4 amp.			
w v. a antip.			18/0
ARAN	IGE OF P	AND 3'ANI	DEM
		BAND 3'ANI	
		IOW AVAIL	
AERIA	LS IS N	IOW AVAIL	ABLE
AERIA Feletron	LS IS N Ferrite R	od Aerials.	ABLE
AERIA Feletron	LS IS N Ferrite R	IOW AVAIL	ABLE
AERIA Feletron Wave '8/9.	LS IS N Ferrite R Medium	od Aerials. n/Long Wave	ABLE Medjum 12/9.
AERIA Feletron Wave '8/9.	LS IS N Ferrite R Medium ed list a	OW AVAIL od Aerials. n/Long Wave vailable glvi	ABLE Medjum 12/9.
AERIA Feletron Wave '8/9.	LS IS N Ferrite R Medium ed list a	od Aerials. n/Long Wave	ABLE Medjum 12/9.
AERIA Feletron Wave '8/9.	LS IS N Ferrite R Medium ed list a	OW AVAIL od Aerials. n/Long Wave vailable glvi	ABLE Medjum 12/9.

Substantially sides:	made	from	Bright	Aluminium	with	four
7×5}×2in. 7×31×2in.		3/9		$0 \times 9 \times 3in.$ $2 \times 10 \times 3in.$		
91 × 41 × 2in.		/3	1	4 × 10 × 3in.	۰.	7/11
$10 \times 8 \times 2$ lin. $12 \times 9 \times 2$ lin.		5/6 7/-		$6 \times 10 \times 3$ in. $6 \times 8 \times 2$ in.		8/3
$14 \times 9 \times 2$ in.	•• `	7/6				

ALUMINIUM PANELS 18 s.w.g. 110 7 ... 11-

	9}×6in.	 1/8	94 × 4in.	
	10×9in.		10 x 7in.	
	12 × 91n.	2/8	12 × 71n.	
	14 × 9in.	3/2	14 x 7in.	
1	16×9ip.	 3/8	16 × 7in.	
	20×9in.		20 x 7in.	
	22×9in.	 5/2	22 x 7in.	 4/11

	Model PC/I
	Brown Rexine covered
	15/11 Overall dimensions
	15lp. × 13in. × 5in.
	Clearance under lid
	when closed 21 in.
	Model PC/2
	Grey Lizard Rexine
	covered 45/-
	Overall dimensions
	15in. × 13in. × 6in. Clearance under lid
	when closed Sin.
	Madel BC/2
	Model PC/3 Rexine type covering
	in various cols., 69/6.
	Overall dimensions 16gin. x 14gin. x 10gin.
	Clearance under lid when closed 64in.
	All the above Cabinets are supplied with Panel. Carrying
1	Handle and Clips.
	Packing and Postage 2/6.
	FREQUENCY MODULATION
	V.H.F. Tuning Unit type UT340 permea-
	bility tuned, coverage 86-103 mcs. stage
	gain Aerial to output of 1st I.F. (contained
	in Unit) approximately 350. Maximum frequency drift 0-70 degrees centigrade
	30 kcs. Radiation less than 26 microvolts
ł	per metre price 59/5, (including tax).
	Valve UCC85.
	I.F. type U.F.376 inter-stage, 10.7 mes., C-110. Coupling
	lactor unity. price 7/
1	
	Ratio Fliter type URF377 Q1-75, Q2-105, price 10/6
	Overall bandwidth of the above Units 200 kes.
f	
	Complete Handbook containing full details of construc- tion and point-to-point wiring diagrams including also details of K.M. Aerials 2/6 post free.

CABINETS-PORTABLE

#QUALITY CRYSTAL PICK-UP ROTHER-MEL TYPE U48 26'-. Plus 1/6 Pkg. and Carr.



- + DROP-IN TAPE LOADING.
- * EASY FORWARD OR RE-WIND WITHOUT REMOVING TAPE.
- ★ ONE KNOB DECK OPERA-TION.
- AMPLIFIER MAY BE USED FOR RECORD REPRODUC-TION OF HIGH QUALITY.
- COMPARTMENT FOR HOUS-ING MICROPHONE. \star
- SPECIALLY DESIGNED MIC-ROPHONE BY A LEADING MANUFACTURER. *



SEPARATE UNITS CAN BE SUPPLIED AS LISTED BELOW :---

Amplifier (built, wired and tested with Speaker). £14/15/4, plus postage and carriage 7/6.

Hire Purchase Terms, Deposit £3/15/- and 11 monthly payments

New Lane 2-speed Tape Unit Mark 6. £18/10/- plus packing and carriage 7/6. Hire Purchase terms, Deposit £4/11/9 and 12 monthly payments

Portable Cabinet (rexine covered). £4/19/6, plus postage and carriage 5/-.

Microphone, £2/15/-, plus postage and carriage 1/-.

Reel Scotch Boy Tape MC2-111 (1,200ft.), £1/15/-, plus packing and carriage 1/-.

Instruction Booklet. 2/6. Post free.


SEPTEMBER, 1955



PREMIER RADIO COMPANY



We carry a comprehensive stock of components by all leading Manufacturers.



MINIATURE TUNING CONDENSERS

.. 6/9

2-gang .0005 mfd. with trimmers

Universal praise for Volume 1.

"... worth double its cost. Thi book is highly recommended."-The Practical Radio Engineer. This

66 . a very valuable book, excellently written, illustrated and produced."-Journal of the British Institution of Radio Engineers.

"The Book succeeds where others have failed."-Marconi Review,

and carriage 7/6. GRUNDIG TK12. Cash price £73/10/-. H.P. Terms: Deposit £18/6/-. 12 monthly payments at £5/1/2. Packing and carriage 21/-.

Television Receiver

Completes a standard work for Television Engineers

Servicing: Volume 2

Receiver and Power Supply Circuits

By E. W. A. Spreadbury M.BRIT.I.R.E. Volume 2 of this unique work follows on logically where Volume 1 left off. It covers the video circuits, vision tuning and detector circuits and includes methods of multi-channel tuning, the sound channel and power-supply circuits. There is also a chapter on television aerials and another on the technique of circuit alignment.

With Volume 1 this book provides the experienced service engineer a complete picture of the problems likely to be encountered in television service work.

ON SALE - GET YOUR COPY TO-DAY NOW Published for "Wireless & Electrical Trader"

From booksellers or direct from Dorset House, Stamford Street, London, S.E.I.

The answer to set designers' headache

Who ever heard of a set designer with no headaches? We haven't. But we do know of many with considerably fewer headaches since they discovered the Monarch Automatic Record Changer.

Many manufacturers have, in fact, found the Monarch to be so completely reliable they have eliminated their own tests !

Any designer with more than his fair share of headaches would do well to examine the Monarch carefully. His critical appraisal will reveal a changer with many virtues, no vices—and no headaches.

The Monarch is now fitted as standard equipment by the majority of the world's leading set makers.

special features

- Exclusive 'Magidisk' automatically selects 7 in., 10 in. and 12 in. records, intermixed.
 - Plays up to 10 records at 33¹/₃, 45 or 78 r.p.m.
 - High compliance crystal cartridge fitted with dual sapphire styli.
- 'Rotocam' centralized control is simple, foolproof and trouble-free.
- Independently tested Monarchs have completed equivalent of over 90 years' faultless performance.





IRMINGHAM SOUND REPRODUCERS LTD . OLD HILL . ENGLAND

Managing Editor: HUGH S. POCOCK, M.I.E.E. Editor: H. F. SMITH

In This Issue

VOLUME 61 NO. 9 PRICE: TWO SHILLINGS

FORTY-FIFTH YEAR

OF PUBLICATION

Wireless World

RADIO, ELECTRONICS, TELEVISION

Editorial Comment	405
Rocket Sounding in the Upper Air. By Sir Edward	
Appleton	406
Differentiating Speech and Music	407
World of Wireless	408
National Radio Show	412
Guide to the Stands	414
Letters to the Editor	427
Neon F.M. Tuning Indicator. By John D. Collinson	428
Toronto Audio Show. By P. G. A. H. Voigt	43 0
Language Translation by Electronics. By J. P. Cleave and	
B. Zacharov	433
Etched Foil Printed Circuits. By H. G. Manfield	436
American Oscilloscope Technique. By A. J. Reynolds	441
Transistor Equivalent Circuits—3. By W. T. Cocking	444
Books Received	448
Design of Tchebycheff Filters. By G. H. Burchill	449
Simplified G.C.A	451
Vertical Pattern of V.H.F. Aerials. By E. G. Hamer	45 2
Fourier—Fact or Fiction? By " Cathode Ray "	455
Ultrasonic Fish Detection	458
Standard Chassis. By T. K. Cowell	459
Short-wave Conditions	460
Aerial Circuit Magnification. By S. Kannan	461
Rugby Radio Extension	463
Random Radiations. By "Diallist "	464
Unbiased. By "Free Grid"	466



33. MW53-80: A 90° TELEVISION PICTURE TUBE

REASONS FOR 90° SCANNING

The screen size of direct-viewing picture tubes has grown rapidly since the television service was restarted after the war. The 9-inch circular tube of 1946 has been supplanted by progressively larger

tubes, the latest of which has a rectangular face with a 21-inch diagonal. If these larger tubes had been merely expanded versions of the 9-inch tube, the problem of cabinet depth, which was present even in 1946, would have been very much aggravated. Tube lengths, however, have been kept within reasonable limits by the introduction of greater scanning angles. If, for a given screen size, the scanning angle of the electron beam is increased, it follows that the gun and the deflection coils will be moved in towards the screen, and the overall length of the tube will be reduced. The effectiveness of this solution to the problem is shown by the fact that a 21-inch tube with the same scanning angle as a 9-inch

tube would be half as long again as it actually is. The new Mullard 21-inch, 90° tube type MW53-80, which is shown in the photograph, is, in fact, about three inches shorter than a 70° tube of the same screen size.

CIRCUIT AND TUBE PROBLEMS

Wide angle scanning eases cabinet design, but it brings problems of its own. The most serious is the disproportionate increase in the deflection coil power requirements. If the scanning angle is changed from 70° to 90°, the power which must be supplied by the line timebase output transformer is increased by 50 per cent. A second complication is that the beam at maximum deflection is liable to be intercepted by the envelope of the tube, producing corner cutting



of the picture. Thirdly, in tubes with approximately flat faces, the deflected beam strikes the screen at increasingly acute angles, and the spot may be markedly defocused at the edges of the screen.

These difficulties have been countered by improv-

ing the efficiency of the scanning system and its associated circuits, so that the increase in power drain is not out of proportion to the gain in useful picture size. A practical line scanning circuit, in which the efficiency is improved by the use of the full h.t. line potential in conjunction with tuning of the leakage inductance of the output transformer, will be described in a further advertisement in this series.

Deflection defocusing and corner cutting are overcome by careful tube and deflection unit design. In particular, the scanning coils and the front of the yoke are shaped to fit the cone of the picture tube giving optimum sensitivity.

A NEW PICTURE TUBE

The Mullard MW53-80 is an indirectly heated direct-viewing tube with a 90° deflection angle and a rectangular screen with a 21-inch diagonal. The metal-backed grey glass screen, with white fluorescence, has a useful area of 378mm by 482mm. The tube incorporates an ion trap, and the electron gun is designed to give uniform focus over the whole screen. Magnetic focusing and double magnetic deflection are used. The capacitance formed by the external conductive coating and the final anode may be used to provide smoothing for the e.h.t. supply. The 6.3V, 300mA heater is suitable for parallel or series connection. The overall length of the tube is $507 \pm 10mm$.

Operating data for the MW53-80 will be included in the reprint of this advertisement.

Reprints of all the advertisements in the "Valves, Tubes, and Circuits" series, with additional notes, are available without charge from the address given below.

MULLARD LTD . TECHNICAL SERVICE DEPT., CENTURY HOUSE . SHAFTESBURY AVENUE . LONDON W.C.2

MVM 333

3914

0104

MAH

ANUAL

LATEST EDITION

272 Pages

TELETUBE DATA

formulae

Up-to-date substitution list of American

and

Valves and teletubes.

NEW

of VALVE and

CIRCUITRY

COMPONENTS

E SPECIAL

Equivalents and C.V. numbers.

Valuable information on Transistors.

Details of Trustworthy types.

Radio engineering

Brimarize section.

circuits.

types.

The

has

BROMALS Radio Valve and Teletube Manual No.6

Get your new

RADIO VALVES TELETUBES METAL RECTIFIERS GERMANIUM DIODES BRIMISTORS TRANSISTORS

PRICE FIVE SHILLINGS

still only 54

SUMMARY OF CONTENTS

Valve ratings and base connection symbols.

Classified list of nearly 300 valves, teletubes and selenium rectifiers,

Germanium diode section Including ratings in various circuits.

Brimistors section.

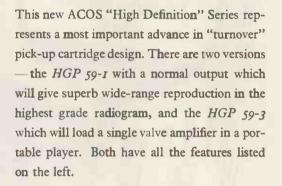
In other

Send 5/- for your copy, to :

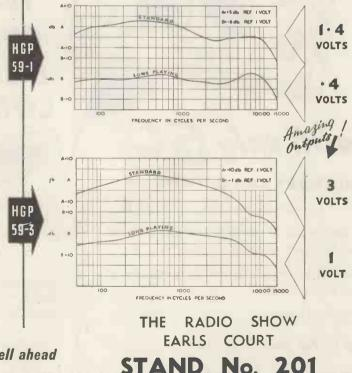
Standard Telephones and Cables Limited Publicity Dept.: FOOTSCRAY · SIDCUP · KENT

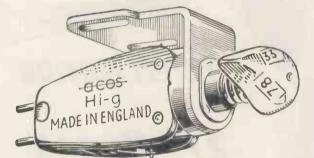
FOOtscray 3333

NEW- QUITE EXCEPTIONAL IN DEFINITION AND QUALITY OF REPRODUCTION **OF REPRODUCTION** P 59 Series The **Turnover Pick-up**



Cartridges





Salient Features

Extremely smooth response with no peaks to colour or mar reproduction.

New type stylus mounting reduces all Pick-up distortion to an absolute minimum. sk

Extremely light stylus pressure.

 s_{i} Very compliant stylus-superb transient response, low record and sapphire wear.

Sapphire styli replaced very simply without any tools whatsoever.

Positive turnover mechanism with a neutral position.

Precision sapphires made by the finest precious stone lapidiaries. Individually inspected under 500x magnification.

Each unit very carefully checked for sensitivity and response and finally subjected to a critical listening test before being despatched from the factory.




ACOS devices are protected by patents, patent applications and registered designs in Great Britain and abroad. LIMITED · ENFIELD · MIDDX · TEL; ENField 4022 COSMOCORD

"BELLING-LEE" NOTES

G9AED CROYDON

Within a week of publication of this issue of the "Wireless World," the "Belling-Lee" band III experimental transmitter at Croydon will have closed down. We would like to thank all those readers who have assisted us by sending in reception reports. We have also been very pleased to receive letters of appreciation from so many dealers and others in the Trade. So far as we are concerned, we are grateful to those members of our staff who have carried out the duties of station operators. Up to the time of writing the station has kept to schedule with only a one minute breakdown from the starting date of April 1st. The only other times the station has been "off the air" during scheduled hours has been due to co-operation with I.T.A. engineers testing on dummy load etc. G9AED Croydon now closing down.



NOW CLOSING DOWN!

SEAMED v. EXTRUDED **TUBES** for **TELEVISION** and AERIAL ELEMENTS V.H.F.

Some people are rather inclined to look upon the use of all forms of seamed tube as a means to achieve cheapness, but it is significant that one prominent maker of television aerials is changing over from extruded to seamed tube as quickly as possible, and perusal of the findings of the research project into this question removes all doubt as to reasons why.

In the manufacture of extruded tube, the alloy in a "semi-plastic" condition is forced through a die, and the resulting grain structure is short. Any flaw in the element may result in fracture, and such a flaw may appear anywhere along its length.

In the manufacture of a close seamed rolled tube, a strip is cut along the grain from a sheet of the correct alloy; this strip is rolled to form a tube. The grain is along the length of the tube which is work hardened during the process.

The tables showing tensile tests show the seamed tubes to be superior under all headings; tons per sq. inch, 0.1%, proof stress, ultimate tensile stress, elongation and Young's modulus. stress,

Deflection tests also favour the seamed tube.

The table showing Fatigue tests show the most astonishing figures. Here the elements in their normal housings were subjected to vibration tests. Both types of element being tested horizontally and vertically until fatigue cracks appeared. The advantage of the seamed tube over the extruded tube is in the region of 4:1.

Authorities are satisfied that in general it is not high wind that causes aerial elements to snap, but fatigue.

These tests were carried out on elements manufactured from standard alloy specifications commonly used in good practice.

Drawn tube B.S.1471 HT.10WP. and

Seamed tube B.S.1470 HS.10.

It is important to note that manganese is generally omitted from billets used for extrusion, as it slows down the rate, but the presence of this metal in significant quantities in the sheet from which the seamed tubes are rolled, has the effect of retarding corrosion.

There is insufficient capacity in the country to supply the requirements of the one manufacturer using this method of construction.

Finally, no claims are made for the use of seamed tube under conditions of tortional stress, as in crossarms, booms or masts. This would definitely be a wrong application.

From careful consideration of the facts it would appear that there is quite a lot in favour of rolled seamed elements correctly manufactured. Belling & Lee Ltd., Great Cambridge Road,

Enfield.

Middlesex.

NDB/EFW 15.7.55.

> A NEW **HIGH-GAIN 3-ELEMENT**




This further addition to the " Belling-Lee" band III range was designed specifically as an inexpensive high arrangements and listed under L923.

Advertisement of **BELLING & LEE LTD.** Great Cambridge Rd., Enfield, Middx. Written 24th July, 1955









These non-reversible, screened connectors accommodate cables up to 0.24 in. overall diameter and are available for I

to 3 ways. Points to note :- A springloaded locking ring is now incorporated giving vibration-proof locking; resilient skirt maintains screen contact even if locking ring is left undone; contacts assembled on moisture resistant, nylon-filled, phenolic moulded insulant; rubber cable support to minimise wear at clamping point; housing designed so that the moulded inserts can be interposed, i.e. fixed or free plug, etc.; flange permits use on panels of any thickness.

New type plugs (L.788, L.789 or L.790 range) will mate with old type sockets (L.722, L.625 or L.715 range) locking as formerly, and old type plugs will mate with new type sockets but will not lock in as the ring is not spring-loaded. Apart from this both ranges are interchangeable mechanically and electrically.

Contact Resistance: -less than 2 milliohms per pole.

Working Voltage: 150 v. d.c. or a.c. peak.

Insulation Resistance :- 60,000 megohms at 500 v. d.c. between contacts and from contacts to housing.



-

Marconi VHF Multi-Channel Equipment TYPE HM 181

Multi-channel radio links are not only recognised economic alternatives to line and cable routes wherever the latter are costly because of intensive urban development or the wild nature of the terrain; they are frequently preferable in their own right. The type HM 181 equipment has been designed for comparatively simple schemes using two terminals working point-to-point or with a limited number of repeaters. It operates in the frequency range 150-200 M/cs, employs frequency modulation and gives high performance with low distortion.

It provides the following facilities:-

- 8, 16 or 24 channels
- Repeaters with easy channel dropping facilities
- Unattended operation
- Engineers' order wire
- Ease of access for maintenance

Over 80 countries now have Marconi equipped telegraph and communication systems. Many of these are still giving trouble free service after more than twenty years in operation




Lifeline of communication

MARCONIS Surveyed, planned, installed, maintained MARCONI'S WIRELESS TELEGRAPH CO., LTD., CHELMSFORD, ESSEX Partners in progress with The 'ENGLISH ELECTRIC' Company Ltd.

ইন

NEW, THE PRACTICAL WAY of learning RADIO • TELEVISION • ELECTRONICS



Power Supply unit

Complete 5 valve Superhet wave band receiver suitable for A.M. or F.M. reception

COMPLETE EXPERIMENTAL COURSE in RADIO ENGINEERING and SERVICING

Special units

Instructional esson manuals

An entirely new series of courses designed to teach Radio, Television and Electronics more quickly and thoroughly than any other method. Specially prepared sets of radio parts are supplied and with these we teach you, in your own home, the working of fundamental electronic circuits and bring you easily to the point when you can construct and service radio receivers, etc.

2-stage receiver

Whether you are a student for an examination; starting a new hobby; intent upon a career in industry; or running your own business - these Practical Courses are ideal and may be yours at very moderate cost.

With these outfits, which you receive upon enrolment and which remain your property, you are instructed how to build basic Electronic Circuits (Amplifiers, Oscillators, Power Units, etc.) leading to designing, testing and servicing of complete Radio and Television Receivers.

NEW TELEVISION COURSE including a complete set of equipment dealing with the design, construction and servicing of a high quality television receiver.

Courses (with equipment) also available in many other engineering subjects. COURSES FROM 15/- PER MONTH





Dept. 127X, Grove Park Road, London, W.4.						
Please send me your FREE book on Practical	Courses.					
Subject(s) of interest						
NAME	*****					
ADDRESS	********					
SEPTEMBER/55	IC.68A					

Why Ediswan Clix P.T.F.E. Valveholders are widely used in B.B.C. Television equipment

Large quantities of Ediswan Clix P.T.F.E. Valveholders are used in **B.B.**C. Television equipment. Only the combination of the finest insulation— P.T.F.E., the most efficient contact material— Berylium copper— and Ediswan Clix design and manufacture can match the requirements of efficiency and reliability in this and all other stringent valveholder applications. Ediswan Clix P.T.F.E. Valveholders are fully type approved for Services Grade 1, Class 1 conditions. Full details of these valveholders and other components in the Ediswan range are given in catalogue CR. 1681. Manufacturers and Development Groups may have a copy on request.



RADIO, TELEVISION & ELECTRONIC COMPONENTS

THE EDISON SWAN ELECTRIC COMPANY LIMITED, Member of the A.E.I. Group of Companies 155 Charing Cross Road, London, W.C.2 and Branches. Telephone: Gerrard 8660. Telegrams: Ediswan, Westcent, London CR3


MARCONI-SIEMENS Five Band Split Privacy Radio Telephone Equipment

This equipment, which may be switched in or out of use at the radio terminal, provides a very high degree of privacy for speech on a radio-telephone circuit by:-(1) splitting the speech band of 250-3000 c/s into five sub-bands of 550 c/s and recombining them in different relative positions,

(2) inverting the frequency range of any one or more of the sub-bands, and

(3) rearranging the combination of the sub-bands simultaneously at both ends of the radio-circuit in accordance with a pre-arranged sequence at controlled intervals between 4 and 20 seconds.

The resulting speech band, which modulates the transmitter, is unintelligible and the frequent regrouping of the sub-bands, with or without inversion precludes any simple method of interception. A reversal of the process at the distant terminal restores the original speech. The processes involved are reversible, thus common channel equipment can be used for both transmission and reception. Amplifiers in the privacy path compensate for the losses in band splitting and recombining. The simultaneous switching system, operates by means of relays under the control of a synchronous motor driven by a high precision crystal oscillator, this does away with the need for a transmitter pilot tone.





THE LINK BETWEEN RADIO AND LINE COMMUNICATIONS

Full technical details of this and other Marconi-Siemens equipment, which provides completely integrated radio and line telegraph and telephone systems may be obtained from either

MARCONI'S WIRELESS TELEGRAPH COMPANY LIMITED, CHELMSFORD, ESSEX OR SIEMENS BROTHERS AND COMPANY LIMITED, WOOLWICH, LONDON, S.E.18

POST THE COUPON TODAY FOR OUR BROCHURE ON THE LATEST METHODS OF HOME TRAINING FOR OVER 150 CAREERS AND HOBBIES

THE ADVANTAGES OF E.M.I. TRAINING

- The teaching methods are planned to meet modern industrial requirements.
- ★ We offer training in all subjects which provide lucrative jobs or interesting hobbies.
- ★ The student is taken carefully and thoroughly through his chosen subject.
- A tutor is personally allotted by name to ensure private and individual tuition.
- Free advice covering all aspects of training is given to students before and after enrolment with us.

PRIVATE AND INDIVIDUAL TUITION IN YOUR OWN HOME

Accountancy Advertising Aeronautical Engineering Automobile Engineering Banking Book-keeping Building Business Management Carpentry Chemistry **Civil Service** Civil Engineering **Commercial Subjects** Commercial Art &

Drawing

Customs & **Exclose Officer** Draughtsmanship Economics Electrical Engineering Electronics **Fashion Drawing** Heating & Ventilating Engineering Industrial Administration Journalism Languages Marine Engineering Mathematics

M.C.A. Licences Mechanical Engineering Motor Engineering Photography P.M.G. Licences Police Production Engineering Public Speaking Radar Radio & Television Servicina Radio Engineering Refrigeration Retall Shop Management Salesmanship Sanitation

Secretaryship Shorthand & Typing Sound Recording Structural Engineering Telecommunications Television Time & Motion Study Tracing Welding Writing Workshop Practice Works Management and many others.

Also courses for University Degrees, General Certificate of Education, B.Sc.Eng., A.M.I.Mech.E., L.I.O.B., A.C.C.A., A.C.I.S., A.M.Brit.I.R.E., A.M.I.I.A., City & Guilds Examinations, R.S.A. Certificates, etc.

Courses from 15/- per month

POST THIS COUPON TODAY

Please send without obligation your FREE book. E.M.I. INSTITUTES Dept. 127k,

Grove Park Road, London, W.4.

NAME

ADDRESS

SUBJECT(S) OF INTEREST (We shall not worry you with personal visits)

SEPTEMBER

IC38a

NEW

PROSPECTUS

LEARN THE PRACTICAL WAY - Courses with Equipment

With many courses we supply actual equipment thus combining theory and practice in the correct educational sequence. The equipment, specially prepared and designed, remains your property. Courses include: Radio, Television, Electronics, Draughtsmanship, Carpentry, Photography and Commercial Art.

Amateur S.W. Radio, Electricity, Languages, Mechanics, etc.

remains your property.

Equipment supplied upon enrolment and

EMI

THE ONLY POSTAL COLLEGE WHICH IS PART OF A WORLD-WIDE INDUSTRIAL ORGANISATION

new world-beating TCHBOY Regd. Trade Mark extra-play magnetic recording tape **190m**

Tough, thin, polyester base

GIVES UP TO **6 HOURS** PLAYING TIME

-packs 1,800 feet on normal 1,200-foot reel.

THE FINEST BASE-FILM EVER MADE

The astonishing new polvester base-film for 'Scotch Boy 190M,' is so much stronger than other tape bases that it can be made 331% thinner—and still be stronger. This means you get 50% more length-and 50% EXTRA PLAYING TIMEon the same-sized reel.

Polyester film is a naturally limp and flexible material, and is little affected by temperature and humidity changes. 'Scotch Boy 190M' tape conforms snugly to recorder heads, is easy to handle, winds trimly, and tracks smoothly. It has an indefinite life in storage, and is an ideal tape for archive purposes.

NEW THIN COATING

The new and potent oxide coating of 'Scotch Boy 190M' tape gives clear, crisp reproduction of every frequency in the audible range. High-frequency response shows a specially notable improvement. Output variations from reel to reel and within each reel are remarkably small and, as with all Scotch Boy tapes, background noise is negligible.

THE WORLD'S FINEST TAPE

'Scotch Boy 190M' has been developed and produced in Britain by the 3M Company. Its appearance in Britain is its first appearance in the world. This is a landmark in the development of tape recording.



ANOTHER CONDUCT MINNESOTA MINING & MANUFACTURING CO. LTD. LONDON, BIRMINGHAM, MANCHESTER AND GLASGOW.

STABILISED POWER SUPPLY UNIT FOR PHOTO-MULTIPLIERS

EDISWAN

Ediswan now have available a new stabilised power supply unit which has been specially designed to feed Photo-Multipliers. It is particularly suitable as a supply unit for Ediswan Mazda Photo-Multipliers type 27.M1, 27.M2 and 27.M3.

BRIEF SPECIFICATION TYPE RI184						
INPUT	OUTPUT	STABILITY	OUTPUT RESISTANCE	RIPPLE		
200 – 250 v., 40 – 100 c.p.s.	High stability low ripple D.C. supply variable be- tween 300 and 1,100 volts. Max. current 2 mA. Pos. or neg. may be earthed.	A 10% change in mains input voltage results in a change of less than 0.1% between 1,100 volts and 600 volts output.	Approximately 1,500.ohms.	Less than 0.01% R.M.S.		



a New

PRICE - £48

Further information is available. on request



RADIO DIVISION • THE EDISON SWAN ELECTRIC COMPANY LIMITED 155 Charing Cross Road, London, W.C.2. Telephone: Gerrard 8660. Telegrams: Ediswan, Westcent, London Member of the A.E.I. Group of Companies

Marconi Complete TELEVISION SYSTEMS from Camera to Aerial

Both for studio and outside broadcasting of television programmes Marconi equipment is required at every stage of production and transmission. Cameras, Picture and Waveform Monitors, Vision Mixers, Telecine Equipment where film sequences are included, Microwave Links, Transmitters and Aerial must all be matched as components of a completely integrated system with a designed performance. The long experience and advanced technical knowledge of the Company's Broadcasting Division are at the disposal of all who are responsible for television, throughout the world.

Shown above is the Marconi
Mk. III Camera for 4 ¹ / ₂ " or 3"
image orthicon tube. It com-
bines technical excellence
with optimum operating
facilities. On the right
is a typical Marconi
Television Aerial
array.

Marconi Television Equipment is installed in every one of the B.B.C.'s Television stations and has been supplied to countries in North and South America, Europe and Asia. Compatible colour television was first demonstrated in Britain by Marconi's.



Lifeline of communication

MARCONI Complete Broadcasting and Television Systems

MARCONI'S WIRELESS TELEGRAPH CO. LTD., CHELMSFORD, ESSEX Partners in progress with the 'ENGLISH ELECTRIC' Company Limited



WESTON ELECTRICAL INSTRUMENTS INCLUDE :---LABORATORY STANDARDS + PRECISION GRADE INSTRUMENTS INDUSTRIAL GRADE INSTRUMENTS PORTABLE. ROUND. RECTANGULAR AND **EDGEWISE** SWITCHBOARD AND PANEL MODELS . PORTABLE TEST SETS : RELAYS ; AIRCRAFT INSTRUMENTS

THE WESTON RANGE OF RECTANGULAR INSTRUMENTS

Supplied as D.C. moving coil, A.C. rectifier and H.F. thermocouple types; also A.C./D.C. moving iron types. Four sizes are available with scale lengths of 2.5in., 3.2in., 4.2in. and 6.25in.

Front of panel or back of panel mounting may be adopted as desired, and if the former method is used there is complete interchangeability with existing round models. The 3.2in. and 4.2in. scale instruments are available with either illuminated or non-illuminated dials; the 2.5in. and 6.25in. scale instruments being available only with non-illuminated dials.

WESTON

Measuring Instruments

SANGAMO WESTON LIMITED

Enfield, Middlesex. Tel: Enfield 3434 (6 lines) & 1242 (6 lines) Grams: Sanwest, Enfield

Scottish Factory: Port Glasgow, Renfrewshire, Port Glasgow 41151. Branches: London, CHAncery 4971 Glasgow, Central 6208 Manchester, Central 7904 Newcastle-on-Tyne, Newcastle 26867 Leeds, Josof Liverpool, Central 0230 Wolverhampton, Wolverhampton 21912 Nottingham, Nottingham 42403 Bristol, Bristol 21781 Southampton, Soton 23328 Brighton, Brighton 28497

Why I bought a GRUNDIG

People like myself are inveterate listeners. For us, music and other pleasures of the mind-drama, discussion, verseare as necessary as food.

In my case I found a need to "capture and keep" the memory of things that delighted my ear-to record the peerless performance or the subtle interchange

between accomplished speakers.

For this, my Grundig Tape Recorder is perfect. It has a wide range, high fidelity reproduction and simple controls with looks that match its performance.




The Grundig TK 12 70gns. plus microphone from 61gns. Attractive H.P. terms available

GRUNDIG THE FINEST TAPE RECORDERS IN THE WORLD

See your nearest Grundig dealer or write to us for full details. GRUNDIG (GT. BRITAIN) LTD. (Dept. W) 39/41 NEW OXFORD STREET, W.C.1. (Electronics Division, Gas Purification & Chemical Co. Ltd.) G/TK 105

VORTEXION



The amplifier, speaker and case, with detachable lid, measures $8\frac{1}{4}$ in. x $22\frac{1}{2}$ in. x $15\frac{3}{4}$ in. and weighs 30 lb.

PRICE, complete with WEARITE TAPE DECK .. £84 0 0

TAPE RECORDER

★ The total hum and noise at 7½ inches per second 50-12,000 c.p.s. unweighted is better than 50 dbs.

The meter fitted for reading signal level will also read bias voltage to enable a level response to be obtained under all circumstances. A control is provided for bias adjustment to compensate low mains or ageing valves.

* A lower bias lifts the treble response and increases distortion. A high bias attenuates the treble and reduces distortion. The normal setting is inscribed for each instrument

* The distortion of the recording amplifier under recording conditions is too low to be accurately measured and is negligible.

* A heavy mu-metal shielded microphone transformer is built in for 15-30 ohms balanced and screened line, and requires only 7 micro-volts approximately to fully load. This is equivalent to 20ft. from a ribbon microphone and the cable may be extended 440 yds. without appreciable loss.

The .5 megohm input is fully loaded by 18 millivolts and is suitable for crystal P.U.s, microphone or radio inputs.

A power plug is provided for a radio feeder unit, etc. Variable bass and treble controls are fitted for control of the play back signal.

The power output is 3.5 watts heavily damped by negative feedback and an oval internal speaker is built in for monitoring purposes.

★ The play back amplifier may be used as a microphone or gramophone amplifier separately or whilst recording is being made. The unit may be left running on record or play back, even with 1,750ft. reels, with the lid closed.

POWER SUPPLY UNIT to work from 12 volt Battery with an output of 230 v., 120 watts, 50 cycles within 1%. Suppressed for use with Tape Recorder. **PRICE £18 0 0.**

We supply and recommend the Jason F.M. Feeder Unit. PRICE £15 17 0, including Purchase Tax.

3-WAY MIXER AND PEAK PROGRAMME METER

FOR RECORDING AND LARGE SOUND INSTALLATIONS, ETC.

One milliwatt output on 600 ohm line (.775V) for an input of 30 micro-volts on 7.5-30 ohm balanced input.

Output balanced or unbalanced by internal switch. The meter reading is obtained by a valve voltmeter with I second time constant, which reads programme level, and responds to transient peaks.

Calibration in 2 db steps, to plus 12 db and minus 20 db referred to zero level. Special low field internal power pack supplies 8 valves including stabilising and selenium rectifier, consumption 23 watts.



Manufactured by

VORTEXION LIMITED, 257-263, The Broadway, Wimbledon, London, S.W.19

Telephones: LIBerty 2814 and 6242-3

Telegrams: "Vortexion, Wimble, London."

104

SEPTEMBER, 1955



SOUND SALES LIMITED

"Manufacturers of all A-Z Products ('A-Z' Regd. Trade Mark)"

Works and Acoustic Laboratories :----WEST STREET, FARNHAM, SURREY, ENGLAND

"Grams : Sounsense Farnham "

Tel. Farnham 6461 (3 lines)

SINGLE HEADSET with BOOM MICROPHONE for :--

S.G. Brown

Cables: Xtals, London.

TELEPHONE CONFERENCE BROADCASTING

rown,

SHAKESPEARE STREET, WATFORD, HERTS.


Scale.

OPERATORS INTERPRETERS **TECHNICIANS**


phones and associated equipment for all known purposes. Brochure 'W' sent on request.

Telephone:

Watford 7241



Earpad and Microphone housings moulded from dermatitis-proof rubber. Designed to withstand very heavy wear. (Available with two earpieces if desired.)




SCOTCH BOY Electrical Tapes NOW with Thermosetting Adhesive


In the field of component assembly, 'Scotch Boy' electrical tapes have long been unrivalled for strength, ease of application, and excellent dielectric properties.

Now a new range of 'Scotch Boy' electrical tapes, with thermosetting adhesive, has been introduced. These remarkable new paper, glass cloth, and acetate cloth tapes have the same ability to stick at a touch, but the adhesive cures firm when components are subjected to the normal drying cycles.


The cured adhesive has greatly increased solvent resistance, and soft spots are eliminated. The new tapes are, therefore, ideal for use with solventless varnishes and casting resins.

HERE ARE	TYPICAL APPLICATIONS :
CENTRE RIGHT	No. 27 Glass Cloth Tape holds the leads and insulates the lead wire splice of a lighting transformer
TOP RIGHT	No. 38 Paper Tape is used to anchor, start, and finish wires
TOP LEFT	No. 38 Paper Tape binds and insulates motor field coils
BOTTOM RIGHT	No. 28 Acetate Cloth Tape anchors leads in second- ary windings, and No. 38 Paper Tape holds fibre load pads of a transformer









FOR SPEED AND ECONOMY IN COIL ASSEMBLY



ANOTHER

BIRMINGHAM

PRODUCT

MANCHESTER · GLASGOW

THE LEAK

DYNAMIC PICKUP

This new pickup results from five years continuous development of our first moving coil design. Reports from users during the first few months of its sales have justified our earlier belief that the pickup might earn recognition as the best in the world.

PRICES

The arm : £2/15/-, plus 19/3 Purchase Tax. L.P. head with diamond stylus : £5/15/-, plus £2/0/3 Purchase Tax. 78 head with diamond stylus : £5/15/-, plus £2/0/3 Purchase Tax. Mumetal-cased transformer : £1/15/-.

The motor-board has \mathbf{k} been cut away to show the simplicity of mounting.

SPECIFICATION

THE ARM

This is of advanced design having very low inertia. Friction is kept to a minimum by using a single pivot bearing. The arm is counter-weighted and has provision for plug-in interchangeable heads. An arm-rest is provided.

* GENERATING SYSTEM

Dynamic (moving-coil). Coil impedance approximately 6 ohms, 1,000 c/s. No magnetic material is embodied in the moving parts, and the pickup is free from the inherent distortion of moving iron (magnetic variable reluctance) types. These distortions are also inherent in those dynamic pickups in which the moving coll is wound on a magnetic core.

* STYLUS

Material : Diamond, guaranteed unconditionally not to chlp or break. Stylus sizes : L.P. 0.001 in. radius \pm nothing -0.0001 in. 78, 0.0025 in. radius \pm 0.0001 in.

* PLAYING WEIGHTS

Between 2 and 3 grammes for L.P. Between 5 and 6 grammes for 78. Automatically adjusted by the weight of the head.

* RECORD AND STYLUS WEAR

These are lower than on any pickup of which we have cognisance. **★MOUNTING** Diamond has a playing life of approx. 100 times longer than sapphire, and because it will take a higher polish than any other material it therefore be accurately lo causes less record wear.

***** OUTPUT

The shielded step-up transformer delivers an output of 8 mV for each **TRANSFORMER** sensitivity of 40 mV at 1,000 c/s will be easily loaded by the pickup from commercial records commercial records.

* FREQUENCY RESPONSE

Total variation \pm 1 db 20,000 c/s to 40 c/s with the LP head, including transformer (recorded velocity 1.2 cms/sec. r.m.s. above turnover). Low frequency resonance : 20 c/s \pm 5 c/s with our very lightweight arm. High frequency response to $210 \text{ c/s} \pm 2,000 \text{ c/s}$ 0.001 in. radius on Vynil, 21,000 c/s $\pm 2,000 \text{ c/s}$. 0.0025 in. radius on shellac, above 27,000 c/s. The frequency response does not change with temperature.

It is not possible to specify this important ratio without stipulating the strength of the interfering fields. These fields will, of course, vary according to the installation. However, for the purpose of comparison measurements have been taken under working conditions, i.e. with various pickups mounted normally within inches of the electric turntable motor and within two feet of a power transformer in an amplifier. The results show that the Leak Dynamic Pickup has a lower hum content than a single turn moving cold (i.e. "ribbon") pickup. This confirms what would be expected from theoretical considerations.

* DIMENSIONS

From the centre of the fixing stem to the front of the pickup head, 94 in. rom the centre of the fixing stem to the rear of the arm, 2 in. The height of the pickup is adjustable and it can be used with any turntable.

A template of original Leak design is supplied, enabling the pickup to be accurately located on the turntable mounting board. There is a single fixing hole and the stem contains a miniature socket which accepts the plug leading to the transformer (see illustration).

The transformer has a step-up ratio of 1.80 and is heavily shielded in mu-metal. The primary lead is terminated in a plug and a shielded mu-metal. The primary l secondary lead is supplied.

* Write for illustrated leaflet 'W'.

Sole distributors for H. J. LEAK & CO. LTD.

Telephone: REGent 5659

AUDIO TRANSDUCERS LTD., PICCADILLY HOUSE, 33-37 REGENT STREET, LONDON, S.W.I Telegrams: HIFI, PHONE, LONDON

1955), by H. J. Leak, summarising his work and findings on Electrostatic and Dynamic Loud-

ELECTROSTATIC LOUDSPEAKERS Reprints of "The Gramophone" article (May,

speakers, are available on request, free of charge

Cables: HIFI. LONDON

The first 21 years . . .

On Monday, September 14th, 1934, Mr. H. J. Leak left his employment as a sound-film engineer and founded our company. The beginning was modest. The aim of the founder was to earn a living in the way which appeared to hold the best promise of a happy life; by making soundreproducing equipment better, if possible, than anyone else. To-day, twenty-one years later, the objective is exactly the same and is approached with the same enthusiasm, but the circumstances have vastly altered. The company is known throughout the world, and owns a fine post-war factory and office buildings, designed for the most efficient production of audio products, with ample spare land for periodic expansion. The company's steady growth has been achieved without any surrender of independence, for the final direction and control, both engineering and commercial, remains with the founder, who is assisted and advised by an efficient and enthusiastic nucleus of executives each having fourteen or more years of service.

During the first eleven years of the company's life the main products were audio amplifiers of many types, the company remaining somewhat anonymous because these amplifiers, though they were of Leak design, were supplied to large organisations for sale under their own names, or to government departments. Wider recognition came in 1945 when, as the result of war-time research in our laboratories, we were able to offer audio amplifiers with a distortion content as low as 0.1%. A survey of engineering literature will confirm that we were the first manufacturers in the world to design and market amplifiers with such a small distortion content, and the magnitude of this advance can be gauged when it is remembered that the then accepted standard for laboratory amplifiers was 2% distortion. Our figure of 0.1% was received with incredulity, but it was subsequently confirmed by the National Physical Laboratory, and this criterion is still an accepted world-wide standard.

With this clear lead on low-distortion amplifiers we were able to build up an export market much greater than the domestic one, and the increased volume of manufacture resulted in lower prices which, in turn, brought real high-fidelity amplifiers within the reach of the music lover at home. We also further popularized high-fidelity by lecturing throughout the country and giving demonstrations of comparisons between live and recorded voices and music.

During all these years we have carried out constant research and development on transducers, and our first moving-coil pickup (1948) was widely greeted as a distinct advance over the available magnetic and crystal types. This pickup is still in use all over the world in many recording studios for dubbing and play-back work. Our latest "Dynamic" pickup is a development of the earlier model and has found a ready market throughout the world among those who demand the highest quality of record reproduction.

Until very recently all our work on loudspeakers had not enabled us to offer products markedly superior and cheaper than those obtainable elsewhere, and we therefore refrained from entering this market. However, final designs are in the process of tooling, and within the next few months we shall market loudspeaker transducers giving very obvious improvements in listening quality. These loudspeaker motors will initially comprise a 15" moving-coil bass reproducer employing novel constructions and materials, resulting in an enhanced steady state and transient performance as compared with conventional loudspeakers. There will also be a balanced-push-pull electrostatic loudspeaker having astonishingly low harmonic and transient distortions. In combination these motors give an advance in listening quality comparable with the advance made by our introduction of low-distortion amplifiers ten years ago.

Within a month or so details of the Leak "Trough-Line" FM tuner will be announced. Most of the conventional bases of present-day FM tuners have been abandoned for solutions resting on firmer engineering grounds, and many features of the tuner may well become standard practices of the future, just as happened with the original "Point One" amplifier.

Our grateful thanks are due to very many people. To our suppliers for giving us the high-quality materials and finishes on which we insist; to our agents and dealers overseas and at home for their service to our customers and ourselves; and to our customers for their support and recommendation— the basis on which the company has grown. Finally, a special word of thanks to fellow engineers for the knowledge which they spread by the written and spoken word.

It has been an exciting and happy twenty-one years. The founder, who is in his forties, is the oldest executive, so we are still a *young* company in outlook, with the enthusiasm of youth tempered by the experience of survival and achievement. We therefore look forward exuberantly to the future and we hope that you will share with us the pleasures resulting from the undoubted advances yet to come in the art and science of sound reproduction.

SEPTEMBER, 1955

ADDITA-BAND III CONVERTOR



T.V. E.H.T. GENERATOR

Gives 6 to 9 k.v. output-draws its power supplies (6.3 volt .8 amp. 250 volts 59 mA.) from the set. 69/6 plus 2/6 post.

1in. MICROMETER



-

e-

F

-

MIDROWFIER Exceptional purchase en-ables us to offer a lin-precision micrometer at the very low price of 10/-. A micrometer is an essential part of an engineer's equipment. You will have found the need for one on many occasions in the past for measuring wire gauge. measuring wire gauge, etc. Price 10/-, post free. Note.—We now have a waiting list for this: orders in rotation.

INSTANT HEAT CONVECTOR

The heater with the lowest possible thermal capacity, 4t. long: maids from heavy gauge shect steel (galvanised), 26/-or with thermostat, 23/15/-. Note.--The thermostat mounts separately and will control up to three heaters.

CLEVELAND CAR BATTERY CHARGER



Gives 11 amp charge-uses even charge-uses ever-fer and robust transformerin metal transformerin

TRANSFORMER PRIMARIES

THANSTORMER PRIMARIES These are transformers with wound, primaries tapped 200, 220 and 240 but with no secondaries. There is ample winding of secondary to suit your own requirements. Size required depends upon amps. taken out and the voltage: e.g. if 10 amps. at 10 volts is required then a 100-wat primary is meeded. 50 amps. at 5 volts requires 250 watt, ctc., etc. Transformers are complete with clamps and feet. Watts Price Post & Pkg.

Watts	Price	Post & Pkg.
80	7/6	1/6
100	10/-	2/2
120	12/6	2/8
250	12/6	2/6
500	25/-	4/6
1,000	40/-	6/6
2,000	60/-	8/6

CHANCE OF A LIFETIME



Corner Console. A massive cabinet but being corner fitted is not out of place even in a modern small living-room. Overail dimensions of this cabinet are 47in. wide x 31in. (deep to corner) x 50in. high. Made to house "15" Tele-visor. Radio Unit, Amplifer, Tape Deck, et. Originally £18—our price £10, plus 30/- carriage.



Our convertor has given very satisfactory results from the experimental Beulah Hill station, and we have had many satisfying reports regarding its performance.

It is a very neat-looking unit and fits to the side or the back of the televisor. It is designed to convert any T.V. superhet or T.R.F. and no internal modifications of any kind are no internal modifications of any since are required. Simply plug in the aerials, con-nect to the mains, and you have Band I or Band III at the flick of a switch. Standard models are set for London working but the unit is completely tunable for any combination of stations.

Build it Yourself

You can save at least £2 on the above if you build the convertor yourself. Price of all components including stove enamelied case and even transfers for the front, is $\pounds(2)(10)$, plus 2β (post, or $\pounds f(2)(10)$ - it mains components also required. Data is included free with the parts or available separately price 2/6.

BAND 3 AERIAL KIT

An interesting aerial, "The Folded V," was described in the July number of a T.V. magazine. We tried this and found it to be most efficient, both for interference reducing and increasing reception strength. It is simple to make. We, therefore, offer this aerial as a constructor's kit. The kit comprises allow elements and connectors, neat plastic centre plece with polythene insulators and saddle for mounting on existing mast or in loft, window frame, drain pipe, etc., etc. 8/6. Construction data free with parts or available separately, price 1/-.

W.W. (May 1954 Band III Kit)-One of the most successful circuits sequently offer a complete kit of for Band III conversion was published in the "Wireless World," May 1954. The results we have received in our of the circuit diagram. Price only more than satisfactory and we con-ponents if required 25/- extra.

bracket

53/6

67/-69/-83/6

94/6

178/6



AFRIALS

3 element array with swan neck mast with "U" bolt clamp for fitting to existing masts from §in. to 2in dia 3 element array with cranked mast and wall mounting 41/6 42/6 3-element array with cranked mast and chimney lashing quipment 65/equipment 5-element array with swan-neck mast and "U" bolt clamp for fitting existing mast from $\frac{1}{2}$ has to 21n dia. 5-element array with cranked mast and wall mounting breaked 52/6

bracket.

AERIALS Determined array with cranked mast and wall mounting Date arrials have selement array with cranked nast and chimney lashing the arrials have selement array with swan neek mast and "U" bolt the arrials have selement array with oranked mast and shinney lashing thene low-loss in the arrial of the selement array with the mast each "U" bolt thene low-loss in the array duty single chimney lashing coulpment. BAND III DOWN 10-element array with film. mast each, 10ft. mast and heavy duty single chimney lashing equipment. Berlow loss 14 heavy duty single chimney lashing equipment. Berlow loss 14 heavy duty single chimney lashing equipment. Berlow loss 14 heavy duty single chimney lashing equipment. Berlow Duty double chimney lashing equipment. Berlow Dut

134/-145/-

Ready Built for Band III-59/6

We have a very limited quantity of a ready built convertors intended for Band I to Band III conversion at aerial frequency. This is a two-valve circuit and it's frequency can be set any-where within the 186-196 mc/s Band. It will convert 40-48 mc/s. Input arranged for standard coaxial feeders.

Band III—59/6 It uses two valves, EF80 as R.F. input and ECC81 double triode as local oscillator and mixer. It draws its power supplies from the receiver (requires approx. 200 volts at 25 m.a. and 6.3 at .6 a.). Efficient input filter and very simple to adjust. Pre-aligned so no instruments required for aligning. Size approxi-mately $4\frac{1}{2}\times2^{1}\times2$. 59/6 post and packing 2/6.



Will provide the signal for tuning to any Band III station.
 Can be used as a grid-dip meter for checking the frequency of Band III T.V.

2. Can be used as a grid-dip meter for checking the frequency of Band III T.V. nerlais, Colls, etc.
3. Can be made to give a pattern on T.V. Receiver screen.
4. Can be accurately calibrated with Include equipment.
All the parts including valves, tuning condenser and metal chassis are available as a Kit at 25/- post free. Construction data free with Kit or available separately price 2/6.

OF BAND III DEMONSTRATIONS EQUIPMENT

CABINETS FOR ALL We confidently believe we carry the best stock of cabinets in London. The one illustrated is the Bureau, a really beautiful cabinet eigently veneered in wainut and finely polished. The control board is revealed when the front is dropped. Both radio board and motor board are left. un-cut to suit your own equipment. Price is 16 guineas, carriage 12/6. We have many other trave in shock. Pay ne a viet or other types in stock. Pay us a visit or send for Cabinet List.



THE CLEVELAND ORGANTONE



Five valve 3 waveband

Five valve 3 with the second second

THE CLEVELAND "TREMENDO" THE CLEVELAND "TREMENDO" The Cleveland Organtone was good, but this one is really superb. It has a 7-valve clicruit with 6-wait output, fitted with independent bass and treble controls. It is really an efficient B.F. circuit coupled to a high fidelity amplifer. The chassis size is the same as the Organtone, namely 12 \times 7 \times 7 with the 10 $\frac{1}{2}$ \times 44 multi-coloured scale, and it is built to the same exacting specification as the Organtone. Price 215/10/-, carriage and packing 7/6. Terms £2/5/- deposit.





3-SPEED BY MOST FAMOUS MAKER Plays all records 7in., 10in. and

12in.

Records may be mixed. '7in., 10in. and 12in. Uses famous Acos, Hi-G turnover

Uses famous Acos, HI-G furnover Sapphire e'dge. Brand new, in maker's carton Free 12 months' guarantee Normal price £16/10/-. Hug purchase enables us to offer these at £9/17/6 or £4 deposit and seven monthly parameters and seven monthly payments of £1 each. Non-callers please add 7/6 for carriage and insurance.



CHASSIS ASSEMBLY

cabinet

Old customers please note our post order and inquiry depart-ment is now being run from Eastbourne and we can promise a much better service than of late.

MULLARD AMPLIFIER "510 " A High Quality Amplifler designed by Wullard engineers. Robust high fidelity with a power output exceeding 10 watts and a harmonic distorion less than .4% at 10 watts. Its frequency response is extremely wide and level being almost fat from 10 to 20,000 C.P.S.--three controls are provided and the whole unit is very suitable for use with the Collaro Studio and most other good pick-ups. The price of the unit completely made up and ready to work is £12/10/-, puis 10/-carriage and insurance. Alternatively, if you wish to make up the unit your-self we shall be giad to aupply the com-ponents separately, Gend for the Mullard amplifier shopping list. MULLARD AMPLIFIER "510 "



OCTAGONAL SPEAKER CABINET Conforming eractly to the designer's specification-for G.E.C. metal cone speaker: also suitable any good 8in. speaker. Price 212/10/- or 37/6 deposit, carriage and insurance 7/6 extra. G.E.C. metal come (extra octave) speaker 28/15/-.

We also carry a range of G.E.C. What's date and Goodmans Hi-Pi apeakers. **PICKUPS** ACOS HI-G HEADS for use with Garrard of Collaro plag-la units is brown or ivory, 22. each. THE B.J. AEM, new type to give correct tracking over the whole recording. Extra lightweight, suitable for Decca, Garrard ACOS GP20 HI-G with the new HI-G play the suitable of the second state and Chancery heads. £21948. ACOS GP20 HI-G with the new HI-G play in heads, all designed to obtain the searcest to perfect reproduction—pressure only 8 grammes. Complete with either head. £37/6. Extra head £2192. THE NEW LEAK TL-10 AMPLIFIER WITH " POINT-ONE" PRE-AMP. In the amplifier world the name Leak probably stands highest. It is symbolic probably stands highest have state and with its probably stands highest. It is symbolic prickup. A continuously variable light these of erzystal, moving iron or moving pickup. A continuously variable input these of erzystal, moving iron or moving pickup. A continuously variable input these of erzystal, moving iron or moving pickup. A continuously variable input these of erzystal, moving iron or moving pickup. A continuously variable input these of erzystal, moving iron or moving pickup. A contain is made for tape or index on the from panel for speed phock-up. Decentle content is for speed phock-up. Decentle content is speed phock-up. Decentle content is speed phock-up. The content of the speed phock-up. The content of the speed phock-up. The content is the pre-amplifier with pre-moving on the speed phock-up. The content of the speed phock-the speed phock-the speed phock-the speed phock-the speed phock-the speed phock-the speed pho

249-Kilburn High Road,

Kilburn Phone: MAI 4921

Half-day Thursday

TABLE RADIO CABINET

Due to a special purchase, we are able to offer this very fine cabinet, size approx. 15% × 14 × 6% m. Walnut veneered and satin finished, 37%, carriage and packing 3%. Note—This cabinet is the correct one for the Windsor chassis above with 64in. spcaker.

ELECTRONIC PRECISION

42-46 Windmill Hill, Ruislip,



152-153 Fleet St., E.C.4

THREE-SPEED GRAM MOTOR

This set, as most will know, is con-sidered to be one of the inest com-munications receiv-ers available today. The frequency range is 75 kc/s to 18 Mc/s. It is com-plete with 10 valves and is fitted in a

completely overhauled and guaranteed in perfect working order. PEICES; Grade 2 27/19/8. Grade 1 29/19/6. Or will be sent against deposit of 30-. If you cannot call be collect plesse include an additional 15/ to cover cost of transit and case carriage. This partly returnable to you if and when you return the transit case.

MAINS POWER PACK FOR R1155 With Pentode output stage. Plugs into socket on receiver so no internal modifica-tions are required. Ptice £5/10'- complete with speaker ready to work, carriage 3/6. Or in cabinet £6/15/-. Carriage 5/-.

ENTIRELY NEW CIRCUIT Redesigned and developed and built by the Cleveland Company-very good reports received.

THE "WINDSOR 5"

received. This is a 5-raive A.C. superhet cover-ing the usual long, medium and short wavebands. It has a par-ticularly fine clear dial with an extra long pointer travel. The latest type lockal valves are used and the chassis is complete and ready to operate. Chassis size 15 x 6 x 61 n. Price 29/19/16complete with 81 n. speaker. Car-riage and insurance 10/-. H.P. terms if required.



This is a complete fluorescent lighting fitting. It has built-in ballast and starter, -stove enamelied while and ready to work. It is an ideal unit for the kitchen over the work-bench, and in similar locations. It uses two 20-watt hamps. Price, complete less tubes, 29/6, or with two tubes, 39/6. Post and insurance 2/6. Extra 20-watt tubes 7/6 each. 22% FLUORESCENT C 40 WATT



Complete kit comprises 40-watt contro unit, starter lamp, lamp holders, clips and wiring diagrams. Price, less tubes, 22/6, plus 1/6 post. With tube, 30/-, plus 3/6 carr.



AMAZING MINI-RADIO

Uses high-efficiency colls-covers long and medium wavebands and fits into the neat white or brown bakelite cabinet -Hmiled quantity only. All the parts, including cabinet, valves, in fact, every-thing, 23/19/8, plus 2/ post. Con-structional data free with the parts, or available separately 1/8.

Part and



The Multi-Meter Illustration meas-res A.C./D.C. volts and D.C. mlamps. Sensitivity of 200 ohms the sequely suitable for the sensitivity of 200 ohms sensitivity of 200 ohms the sequely suitable for the sensitivity of 200 ohms in moving coll meter, selected resistors, and full instructions for making are available as a kit, price 19/8 plus 9d. VALVE MOLDER

VALVE HOLDER PLUGS




Each is fitted with a rubber shroud. For B7G button base and type 2 for B9A Price 2/- each discounts for quantities.

BEETHOVEN CHASSIS



and unused.



29 Stroud Green Road, Finsbury Park, N.4 Phone: ARCHWAY 1049 Half-day Thursday

Phone: FLEET 2833 Half-day Saturday

EQUIPMENT

Middlesex Phone: RUISLIP 5780 Half-day Wednesday Post orders should be marked "Dept. 2" and addressed to E.P.E. LTD., 123, TERMINUS ROAD, EASTBOURNE. All enquiries to Eastbourne address and please enclose S.A.E., terms are cash with order.



extremely good and tuning most simple. The tuner draws its power supply from the set or amplifier, its valve

heaters are not connected to earth With only a simple indoor aerial made by parting the ends of ordinary flexible cable this tuner works very well at Eastbourne (over 60 mles from London) and we await reports from even greater distances. Cost of all parts including valves, prepared metal chasis, wound coils and stove enamelled scale, slow motion drive, pointer, tuning knob, in fact everything needed to make the complete unit, is £6/12/6. Data is included free with the parts or is available separatel/ price 2/-. Extra parts for fringe area model 20/-.

THIS MONTH'S SNIP-

200-240 A.C. mains-operated, com-plete with turntable-plays 33, 45 and 78 r.p.m. records. Post and insurance 3/6.

59/6 COMMUNICATIONS RECEIVER R1155

THE CLEVELAND F.M. TUNER This tuner is based upon the I his tuner is based upon the very successful circuit in the booklet published by Data Publications, sometimes in-correctly known as "Jason" circuit. We have made up models at all branches and will be glad to demonstrate.

Four valves and two crystals are used. Two crystals are used in the ratio detector to avoid heater-cathode hum so often encountered with valve ratio detectors. Stability is

heaters are not connected to earth

109

R

N

R

hui

K





110

-

-

_

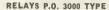
_

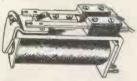
POTTED MAINS TRANSFORMERS POTTED MAINS TRANSFORMERS These are of realy mojerior construction filled. Terminals come to ebonite base-board. All are upright mounding and have 220/230 normal 50 cycle mains input and fully soremed primary. Type 5FL, 265-0-265 at 300 mA: 6.3 v. at 7 amp; 1.4 v. at 2.5 amp; Frice 35/-plus 3/6 carriage. Type 5F2, 365-0-365 at 150 mA.; 4 v. at 2.5 a; 6.5 v. at 4.2 a. Frice 32/6, carriage and packing 3/6.

2.3 s.; 0.9 v. at 4.2 a. Frice 32/6, carriage and packing 3/6. Type 5F3. 1540 v. 2 v. at 2 a.; 4 v. at 1 a.; This is an ideal transformer for televisors and scopes using V.C.R. 97, etc. Price 25/-, carriage 2/6.

POTTED CHOKES

These choics are in similar type cases and therefore match the above transformers. Type 574.5 H. at 300 mA. Price 10/-, carriage and packing 2/6. Post and packing 2/6.





Ref. 5.41. 2,000 ohm, slow close coll plat. contacts, one break, two make. Price 12/6 each. Ref. 5.42. 2,000 ohm. standard coll, plat. contacts, change over make before break, two make, 1 break. Price 15/s. Ref. 5.43. 200 ohms. standard coll plat. contacts, two make. Price 7/6 each. Ref. 5.43. 200 ohms. standard coll, one pair plat. contacts, also mounted but not operated by the relay, are thermal change-over contacts, make before break. Price 8/6 each. 8/6 each

WELD TYPE WIRE JOINTER

This jointer melts the wires and causes the metal of each to run together, thus making a strong and permanent weld. It obviously is not intended to replace the solitering iron but nevertheless is ideal for making joints that have, for instance, to withstand heat, vibra-tion, chemical action. etc. together, thus making a

In many cases also this method is faster than soldering and there can be a considerable saving be a considerable saving of current. Price 9/6. Or complete with en-closed mainstransformer.



For working American equip-ment off our main etc., etc., input tapped 200-240 v. Output 115 v. In addition to those listed be-low we have special this month 150/200 wat totally enclosed in metal box with input and output leads. Frice 47/6, plus 2/- post and packing.

AUTO

TRANS

FORMERS

F

Totally enclo	Bell	2110	scre	eneu.	
				Price	Carr
50 watt				\$1/2/6	1/6
100 watt				£1/16/-	1/6
				£3	2/-
				£4/10/-	2/6
				£5/10/-	2/6
				20120	
Unscreened					
1 KVA (1,000	w.)			26/10/-	5/-
1.5 KVA (1,50	30 🗰	.)		£7/17/6	5/-
2 KVA (2,000	w.)		1	£10/17/8	7/6
3 KVA (3,000				£12/7/6	10/-
5 KVA (5,000				219/5/-	12/6
				120101	

Ohms	Amps.	Price
.5	30-40	35/-
1	20-25	35/-
1.2	10-15	15/-
3	7-10	15/-
11	3-5	22/-
50	21-4	45/~
100	2-3	45/-

MAINLY FOR THE INDUSTRIAL USER UNITS FOR CONTROLLED AUTOMATIC ROTATION

<text><text><text><text><text><text>

R.F. HEATERS CONSTRUCTOR'S KIT

THE ELPREQ R.F. HEATER The Elpreq R.F. Heater has been planned to fill the need in industry for a reasonably priced unit to be need in the works or for developme

development. The heater is supplied in kit form, mainly to keep the cost low but also as it is thought that many users will wish to assemble the units within special casings to be close to the production line. As it is not possible to have one frequency which is equally efficient for both dielectric and inductive heating a frequency efficient for dielectric work has been chosen. It being feit that this fills the greater need

THE POWER PACK

The POWER FAUR The Power Pack used is the "Elpreq Variable 500" which is fully described in another section, this gives ten variations of power to a maximum of 500 mA, at 1,000 V.— continuous rating.

THE R.F. UNIT

Two carbon ande, high power triodes working into a push-pull circuit act as R.F. generators. The R.F. outputtothe" work "lataken from the tank coil. Two meters are provided. The one in the main H.T. line shows the total milliamps being drawn by the R.F. unit. The other in the R.F. pupput stage indicates the R.F. current into that circuit. The output frequency is approximately 15 mergerous but this off

current into that circuit. The output frequency is approximately 15 megacycles but this will vary with the work and can be deliberately changed by tuning or by altering the size of the tank coll. Connection to the work is through two substantial pillar terminals brought out to the front panel. Size is approximately 16410. × 1310. × 1410. and weight is approximately 25 10. Price of all components including metal chassis to make power pack and R.F. units \$40 Or wired up ready to work \$55.

RACKS AND RACKING EQUIPMENT ALL EX-MINISTRY EQUIPMENT

STANDARD RACK

6ft. high and 19in. wide, heavy steel construc-tion. Holes drilled and tapped at the standardized spacings. Price 24/15/plus carr

ENGLOSED RACK

As above but rectangular and with sheet metal enclosed sides (venter), fitted handle and closing bars. Price \$7/15/- or £6/15/-depending on condition, plus carringe. MOUNTING PLATES

MOUNTING PLATES to fit above racks. Heavy jin, steel plates (drilled at standard intervals and 19in. centres) with chassis mounting brackets. Ref. 5A5-19×14 front plate with chassis brackets, 17/6. Ref. 5A6-19×12 front plate with chassis brackets, 18/8. Ref. 5A7-19×10j front plate with chassis brackets but drilled for meters and other items 8/8.

items, 8/8. SAFETY SWITCH

When fitted this switch will cut off the mains as rack door is opened. 5/6.

Feed this Switchboard through a Mains Transformer and Rectifier giving 24 voit D.C, up to 50 amps, and you have an excellent multi-circuit charger for simultaneously charging several batteries at different currents. This is an ex-Government switchboard rated at 550 watts 18 yolts fitted into steel cases with doors. It contains three reverse rated at 300 watch ab voice field must be cases with doors. It contains three referse unrent relaxy, one voltmeter, one main ammeter, two secondary ammeters and three variable resistors for controlling circuits. These are brand new, in original cases $Price \frac{24}{30}/0.4$, carriage 10/. We can supply a 12 volt, 50 amp. Mains Transformer at $\frac{24}{5}/5$, plus 5/- carriage





HIGH POWER TRANSFORMERS



For R.F. Heaters, transmitters, etc., etc. These are open wound type for inaximum cooling and have the normal 200-250 primary fully screened. Type 578, 1,000 v. at $\frac{1}{2}$ arm, e.g., 5. K.V.A. Price 28/10/-, carriage and packing 5/-, carriage

packing 5/-. Type 5F7A. 2,200 v. at 1 amp., e.g., 2 K.V.A. Price £15, carriage and packing

K.V.A. FILE 210, 000 v, at 1.5 amps., 7/6. Type 5M1. 1000-1000 v, at 1.5 amps., e.g. 14 K.V.A. Price £12/10/s, carriage and packing 7/6. Type 5M2, 1000-0-1000 v, at 500 mA. and 4 v. at 4 a. Price £7/10/s, carriage and 1 v. tat 4.

Type 5M2, 1000-0-1000 v, as 500 mm. For 4v, at 4 a. Price 27/10/-, carriage and packing 4/6. Type 5M3, 375-0-375 v, at 250 mA. and 4 v. at 4 a. Frice 37/6, carriage and packing 3/6. Type 5J, 500-0-500 v. at 500 mA., 6.3 v at 6 a., 45/-, carriage and packing 3/f

POWER FILAMENT TRANSFORMERS

IKANSPURMERS Type 5M4, 4 v, at 4 a. 2-0-2 v, at 10 a. Price 18/6, carriage and packing 3/6 Type 5M5, 3.15-0-3.15 at 10 a. 4-0-4 at 10 a. 4-0-4 at 2. at 44 a. 2.5-0-2.5 at 3 a. Price 27/6, plux carriage and packing 3/6. Type 5M6, 34 v, at 2 a. tapped 32 v. 30 v. and 28 v., for relays, etc., 22/(6, plux 3/6 carriage and packing. Type 532. This has four 4 v. 10 amp. centre tapped secondaries 35/-. Plus 3/6 packing and post.

POWER CHOKES. Open wound type and feet with clamps.

			пешгу				
Туре	5M8	20	Henry	at	500	mA.,	32/6
Туре	5M9	15	Henry	at	500	mA.,	27/6
Type	5M10	10	Henry	at	500	mA.,	22/6
Туре	5M11	25	Henry	at	250	mA.	18/6
Тура	5M12	3	Henry	at	10 a	mps	18/6
			0 Henr				



end.

0

P

0 RELAYS 10 Extra light weight, extra sensitive for high speed or radio control work, weight

only 11 oz., closes on 2 mA., solid platinum changeover contacts, adjustable pressure. Price 12/6.

TELEPHONE JACK PLUGS

0

As Illustrated 7d. each. Sockets to suit, 10d. each.

AUTOMATIC MOTOR STARTER



For remote con-trol of D.O. motor between 1 and 3 kw., adjustment for 100%, or 230v, Unused and in Arst-class condi-tion complete tion, complete with metal and wired glass cover, Price £10. car-



DUTY



EX-ROYAL NAVY SOUND POWERED TELEPHONE

POWERED TELEPHONE These require no batteries, and will go for long periods without attention. Complete with generators and scunder which gives a high pitched note, easily beard above any other noise. Also fitted with an indicator lamp which in quiet situations can be used instead of the sounder, or where several telephones are used to gether will indicate which one is being called. Size 7§in. x 9in. x 7§in. y ali mounting, designed for ablor use but equally multable for home, office, ware-bouse, factory, garage, etc. Price 57/6 each, plus 4/6 carriage.

BLOCK CONDENSERS



SENSITIVE ALTIMETER

These contain aner-oid barometer move-inent and useful gears. Price 7/8 each. Post 1/-.

Note.-Also a few in good working order, available at 22/6.

SCRAMBLER-TELEPHONE EQUIPMENT

As used by Ministries and Forces for holding secret conversations. Works in conjunction with normal telephone equipment.

equipment. Hems available, all new and unused, arc:— Prequency Changer, Type 6AC, Ref. No. YBO2700, price 55. Standard G.P.O. desk type instrument with scrambler switch, complete with lead and junction box, price $\pounds 2/10/.$ Hand-ringing generator in wooden box, 15/.. Junction box with three multiple relays and cable strips, 35/. Bank of three drop in-dicators in box, 15/.. Instruction book £1 refunded if returned within 14 days.



10 flexible copper conductors well in-sulated sultable for mains work. Covered Overall with hard rubber, 1/6 per yard.



500 WATT 2,000 v. (VARIABLE)

The maximum continuous rating of this is 250 milliamps at 2,000 volts. Rectification is half wave. Specification otherwise as for the variable 500/1,000 v.

1,000 WATT 2,000 v. (VARIABLE) The continuous power rating of this is 500 milliamps at 2,000 volts. But the tapped choke and selectors witch enables this to be reduced in ten steps. Weight approximately 120 lb., size 15 jin. x 13 in. Frice £37/10/- in kit form, or made np ready to use £47/10/-.

1,000 WATT 1,000 v. (VARIABLE)

The maximum continuous rating of this is 1 amp. at 1,000 volta. Rectification is full wave, output is variable. Weight approximately 120 lb., size 164in. x 13in. x 13in. Frice 2371(10) - in kit form, or \$4711(0) - made up realy to work.

FIXED MODELS

HEAVY

Any of the models mentioned above can be supplied without the tapped choke and selector switch. The prices are as follows:--Fixed 500/1,000 v. £22/10/- in kit form, or £30 made up Fixed 500/2,000 v. £22/10/- in kit form, or £30 made up Fixed 501/2,000 v. £32/10/- in kit form, or £40 made up Fixed 5.00/2,000 v. £32/10/- in kit form, or £40 made up

CEILING FAN

This model, made by Revo, incorporates a series-wound totally enclosed ball-bearing motor of robust construction and noiseless operation. The fan has a blade diameter of 36in. and is supplied with 20in. suspension tube and celling canopy. All finished white cellulose enamel. The voltage

working is 230-250 v. D.C. Revo catalogue number D12288 Price £10/10/-

SPECIAL PURPOSE VALVES

Triode Type CV 1098-this is a high-power air-cooled Specification of which is as follows; Filament voltage 8.2 v., filament current 35 amps., anode dissipation 750 watts. Maximum anode voltage 23 kV

This valve is very suitable for R.F. heating at high frequencies and two of these in push-pull under Class C conditions would have an output of approximately 2 kilowatts. Brand new, still in original shockproof packing, price £15 each

TETRODE' TYPE VT31

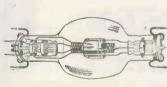
040-090

25-0

50 8

1

TETRODE TYPE VT31 This is a bigh-powered air-cooled tetrode. Specification of which is as follows-- Heater voltas 1.25, heater current a amp, maximum anode voltas 6 kV., anode dissipation 250 watts, size approximately Haitn long and 6 jin across the bulb. Limited quantity only at 24 each, still in original packing.



WATCH THESE COLUMNS FOR DETAILS OF VARIOUS OTHER INDUSTRIAL TYPE VALVES. ALTERNATIVELY SEND US YOUR ENQUIRIES.

HIGH CYCLE MOTOR ALTERNATOR TYPE 1. Has a motor 230 v., 50 cycle single phase 2,800 r.p.m., coupled to a generator output 250 v., 1,728 cycles at .24 amps. Good condition. with wiring diagram, £3/10/-. plus 7/6 carriage

TTPE 2. Has a motor 230 v. 50 cycle single phase, coupled to an alternator output 250 v. 625 cycles .24 amps. Price 23/10/-, plus 7/6 carriage.





 $24^{\circ} \times 1^{\circ} \times 1^{\circ}$ bigh. Ussful for the control of appliances such as convectors, gluepots vulcanisers, hot plates, etc. This thermostat is adjustable to operate over the temperature range 50-550 dgs. F, fitted with heavy (5 amp. A.C.) silver contacts size 1§in. long \times §in. wide, price 8/6, post 6d. 1 amp. type 3/6. 2 amp type 5/6.



citu. riuso mountany								
0-30 mA. moving coll .							10	6
0-300 mA. moving col	È.		l	ļ,			10	16
0-500 mA. moving coil			Ĵ,				10	16
5-0-5 mA. moving coli.		. 1					17	16
0-1 amp. moving coil .						4	17	16
2in. Finsh mounting								
0-2 amp. R.F. thermo.		1						16
0-3 amp. R.F. thermo.								16
0-5 amp R.F. thermo.								16
0-5 mA. moving coil .							8	16
0-3 mA. moving coil .							8	6
0.20 amp. moving coil.							10	16
0-40 amp, moving coil.					•		12	/6
Hot Wire Amp. Meters								
0-9 amp. 24in. flush ,							12	6
0-10 amp. 5in. surface.							25	1-

PYREX AERIAL INSULATORS

Ideal for aerial con-nections through cabin walls or through pan-els. Consists of glass dome with threaded rod and terminal ends and metal fixing flange. Price 2/- each fixing





This brass cased ping and socket is extremely robust and ideal for P.A. or outside work. Ideal also for taking power to units as it insulates the ends of the wires. Contacts are quite suitable for carrying up to 10 amps. so this can be used for lighting or power. Price 2/6 per pair per pair



JUMBO VALVE BASES Ceramie 4-pln for transmitting valves. 805, etc. Price 3/6 each.

FLEXIBLE COUPLINGS

These are some-dimes known as because they will extend as well as bend. They are ideal for joining shafts which are out of alg-ment and for slig tuning controls where the core has to come in and out. Price



1/9 each.

30 AMP ROTARY SWITCH

Ringle poleON/OFF, a very robust switch. made by one of our most famous firms. Will give life-time of service. Price complete with pointer knob, 4/9.

111

15

ical.

R



GRUBB



1	PERFORMANCE DATA
tability	\pm 0.05% for input voltage changes of at
	least \pm 10% at all loads and for normal
	frequency variations.
egulation	Within $\pm 0.1\%$ for changes from no load
	to full load.
aveform	Total introduced harmonic content within
	3% (Mainly 3rd and 5th) under average
	conditions.
eactive Loads	Above performance maintained for loads
	of P.F. from 0.8 to unity, lagging or leading.
put Volts	(Nominal) 210, 220, 230, 240 and 250,
	switch selected.

PARSONS A.C. STABILISER NEW & IMPROVED MODEL

- + Even greater constancy of output voltage than with earlier model.
- Increased output-up to 1 amp. +
- Safety device incorporated to avoid any dangerous rise in output $\mathbf{+}$ voltage in event of failure of any part of the unit.
- + Optional provision of voltmeter and ammeter to measure input and output voltages and output current.
- * Stabiliser can be adapted at small cost to stabilise the radiation emission from light sources such as filament lamps and Nernst filaments

SIR HOWARD GRUBB, PARSONS & COMPANY NEWCASTLE **UPON TYNE 6** WALKER GATE. COMPANY & LIMITED

PROPRIETORS : C.

PARSONS

T/V TECHNOLOGY RADIO ENGINEERING ELECTRONICS RADIO SERVICING

There's a big future in T/V and Radio Act now! Increase your knowledge. Back up experience with a sound theoretical background. I.C.S. offer courses of instruction in-

T/V TECHNOLOGY ADVANCED SHORT-WAVE RADIO RADIO ENGINEERING RADIO SERVICE ENGINEERING RADAR BASIC ELECTRONICS FREQUENCY MODULATION.

I.C.S. will also coach you for the following examinations:-B.I.R.E.; P.M.G. Certificate for Wireless Operators; Radio Servicing Certificate (R.T.E.B.); C. & G. Telecommunications, etc., etc.


DON'T DELAY-SEND COUPON TODAY for free descriptive booklet, stating which subject or examination interests you. Fees include all books needed. Examination students coached until successful.

Reduced terms for H.M. Forces. Dept. 223D, I.C.S., 71 Kingsway, W.C.2.

INTERNATIONAL CORRESPONDENCE SCHOOLS. Dept. 223D, International Buildings, Kingsway, London, W.C.2.

Please send Booklet on subject	•••••••••••••••••••••••••••••••••••••••
Name (Block letters, please)	Age

Address.....



STL TRANSFORMERS

incorporate sound design and are manufactured to the highest standards called for in the electronic and communication fields. **Consult** us for your next transformer requirements.

STEWART TRANSFORMERS Ltd.

75 KILBURN LANE, LONDON, W.10 . LADbroke 2296/7

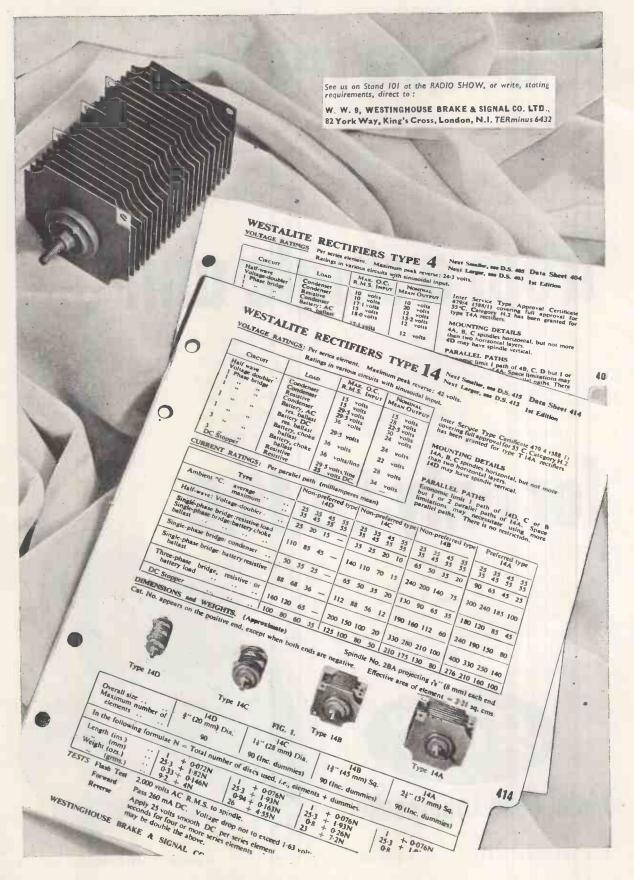
St

R

W

R

In



9 Octave realism

The G.E.C. metal cone loudspeaker gives lifelike reproduction of any type of sound over a range of 9 octaves. This includes the whole musical fundamental range with overtones. This gives the true tonal quality and character that all music lovers demand.

from a single unit

Sound engineers will appreciate the simplification—and the improvement in performance—which has been achieved by combining these qualities in a single unit—*smooth response • over a range of 9 octaves with extremely good low frequency response . . . *negligible inter-modulation . . . *unequalled transient response due to special coil and cone construction.

for only £8.15.0

This is a professional instrument but its remarkably low price makes it particularly valuable to the home constructor. It must be used under the correct conditions to obtain optimum results. Cabinets have been specially designed for use with this speaker. Home constructors are invited to write for details.



Metal Cone Loudspeaker

THE GENERAL ELECTRIC COMPANY LTD., MAGNET HOUSE, KINGSWAY, W.C.2



the most successful amplifier design

sra

NOW

A high quality amplifier for the ome constructor

nine-one-two PLUS

Six position fully screened Selector Switch, with or without pre-amplifier, to cater for all types of record, various types of pick-up, radio and microphone inputs.

This book gives details of how to modernise this popular Amplifier. Stage by stage wiring instructions are included for the improved '912', and there are many additional valuable features. By purchasing this book, you can read how to bring up-to-date your existing Osram '912' or obtain full details for constructing this versatile and remarkable Amplifier for High Quality Sound Reproduction. It costs 4s. 0d. from your dealer or by post 3d. extra from Osram Valve & Electronics Dept.

sram nine one two PLUS

RECORDE A STO

RECORDS 'EARS IS .

Pick-up and

ord comp

amplifie

microphone and

e recorder

radio.

inputs

THE GENERAL ELECTRIC CO. LTD., MAGNET HOUSE, KINGSWAY, LONDON, W.C.2.

INSTRUMENT **CONTROL KNOBS**

superb quality - competitive prices — reasonable delivery.

Perfectly moulded with a high polish finish, our range includes a design for practically every purpose. Contact us NOW for fullest information.

All mouldings will accept lin. spindle.

Available from your local component stockist. If in difficulty please write direct to :---

UNCLES, BLISS & CO. LTD.. NEW PARADE . CHERRY ORCHARD RD., EAST CROYDON . SURREY Telephone : CROydon 3379, 6390, 6770


17 ; (1) ELECTRO YTC

We can supply the complete range of: Subminiature. Minilyt Mico and Panelimatic Condensers.

Your enquiries are nvited.

Technical specification and catalogues on demand





TYPE "A"

1§in. dia.×§in. deep. Large ribbed knob in walnut, ivory or black. 4 B.A. grub screw and locknut screw fixing Can be engraved to

suit your requirements.

TYPE.1322/X7 Top 1 in. dia, Base 1 in. dia, jin. deep. Flanged instrument knob with white pointer. Brass insert. Fixing: 2 grubscrews. TYPE P.1322/X11 Top: 1 kin. dia Top: 1 sin. dia. Base 2 in. dla.

deep. Small ribbed knob in

TYPE "B"

1gin. dia. × §in.

Small ribbed knob in walnut, ivory or black. 4 B.A. grub screw and locknut fixing. A gold en-graving for every purpose.

TYPE 5060

14in. long, 1in, wide,

14 in. long, and Jein, deep. Useful pointer con-trol knob in black with white nose Fixing. Fixing

with white nose marking. Fixing: grub screw and lock-

ňut.

14in. dia, × §in. deep. Medium-sized fluted knob in black or white. Brass insert and one 4 B.A. grub screw for fixing.

TYPE 324

TYPE 327


14in. long, §in. wide, 4in. deep. Popular instrument knob in black or white with suitable nose marking. Moulded with brass insert. Fixing: one 4 B.A. grub screw.

TYPE X5/P.1325 lin. dia. × §in. deep Black fluted instrument knob with brass insert. Fixing: two 2 B.A. grub screws. TYPE X9/P.1375

14in. dia. × fin. deep. Identical to Type X5/P.1325. Ideal for test apparatus, etc.

TYPE D.2265

11in. long, 3in. wide fin. deep. A particularly attractive cream pointer knob with black nose marking. Positive fixing by means of one 4 B.A. grub screw.



Instruments manufactured in Moving Coil and rectifier types to B.S. 89-1954.



SMALL PANEL INSTRUMENTS



2in., 21/2in. and 31/2in. enclosed in cases of black moulded insulating material and provided with scales printed in black on matt white enamelled metal dials.

Available as Ammeters, Voltmeters, Milliammeters and Microammeters.

WEIR ELECTRICAL INSTRUMENTS CO. LTD. BRADFORD-ON-AVON WILTSHIRE TELEPHONE 2378


WIRELESS WORLD

SEPTEMBER, 1955



SEPTEMBER, 1955



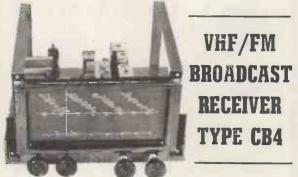


MODEL "S" FOR STRIP WINDING

ALSO MANUFACTURERS OF

AUTOMATIC AND HAND COIL WINDING MACHINES





Constructed to VHF standards throughout. Covers the band 2 with RF, Mixer, 2-IF, and ratio detector stages. Provision is made for single or push pull output, or added Short Waveband. Although "hand built " in small quantities, an attractive price Is maintained.

Model "A," FM tuner. A popular and small unit, with good sensitivity. These are in use from Bognor to Ely, and little changed since first described by Amos and Johnstone in the "WIreless World." New "hammer" finish front plate and tuning scale carries a magic eye; this and power unit are optional.

Our new Linear Amplifier is condensed to only 12 x 5in. plan with symmetrical front layout Linear Hi-Fidelity Amplifier £14 10 0.

CB4 FM/MW feeder unit, mains driven	€21	0	0
CB4/2, with push pull output	£26	0	0
"A" basic tuner	€11	17	6
"A " tuning scale, magic eye	€2	0	0
"A" power unit	£3	0	0

Welcome to MARLBOROUGH YARD, N.19, evening demonstrations also arranged

BEL SOUND PRODUCTS CO. ARC. 5078

A page to remember — WOOLLEYS **UNUSED RADIO & COMPONENT BARGAINS**




Illustration is with covers removed.

BRAND NEW POTS

POTS, 100K, 4 spindle	ea.	1/-
POTS, 1 meg., 4 spindle	ea.	1/-
POTS, 3 gang each, 70K	ea.	1/-
HUMDINGER POTS,	100 ohm.	
Miniature wire wound	ea.	2/-
POTS, COLVERN, 200 o	hms 5 watts.	
Wire wound, N.P. case	ea.	2/-
100K MINIATURE POTS	ea.	1/-

RESISTORS

ERIE Resistors, 47K, 2-watt, boxed in 50's and 5's. Also 150K, 70K, 1-watt. Price: 2 w., 3d. ea. 1 w., 2d. ea.

Wire Wound Vitreous 10-watt, wire ends 500 Ω, 9d. ea.

Voltage Regulators 110/30 ma. 4 pin base. Two in series for 230 volts. 3/- ea.

SLEEVING

We are able to offer for immediate delivery Sleeving in various grades, such as Permanoid, Micoflex Plastic and Tenaplas Silk covered. Prices are 20% below present trade

SLEEVING various colours, 1 mm. and 1.5 mm. Permanoid, in coils of approx. 144 yds. 8/6 per coil.

TENAPLAS SLEEVING silk covered in 1 gross reels 1.5 mm. 15/- per gross yds.

MICOFLEX, Plastic, in 3 gross reels 1.5 mm. 13/- per gross yds.

PERIBRAID Sleeving 1.5 mm. 1,000 yd. reels 15/- per gross yds.

SLEEVING in 3 ft. lengths × 18 mm. dia. 6d. per length.

SLEEVING in 3 ft. lengths × 20 mm. dia. 9d. per length.

We are offering AS NEW, COMPLETE TR.1196 TRANSCEIVERS, as illustrated. Outfit comprises, 6 valve Superhet, 3 Valve Transmitter, Power Unit and Relay Unit. All complete on Chassis. Present range 4-6.5 mc/s. and output 2 watts. Can be easily converted to cover 1.5 mc/s.-7mc/s and power output up to 8 watts. It has a most versatile Receiver which can be easily adapted to cover any band of frequencies from medium broadcast to 30 mc/s. The Transmitter range can also be easily extended and by simply adding 200 pf. condenser to tank circuit will cover 1.5 mc/s. Circuit and conversion details included with each unit.

Each outfit is despatched in transit case at the amazingly low price of £3/-/- plus carriage 10/-. If despatched without Transit Case, £2/10/- plus carriage 8/6.

And why not build up the complete mobile outfit, ideal for ship to shore work and convert to 1.5 mcs. to 4 mcs.

Illustration shows converted equipment already in use and passed by P.M.G.

REMEMBER !! 9 Standard Valves, 2 Standard 460 Kc. IF's. 3 relays, a motor generator and a host of useful equipment and for breaking up we have a few with soiled cases but otherwise perfect and complete at £2 each, plus carriage 8/6.



COIL MICROPHONES

No. 600 C. with built in matching transformer for direct connection to grid of amplifier valve. These mikes are ex the famous BC.610 transmitter and have an excellent overall frequency response, they are all brand new with 9 ft. screen lead and 3 pin plug, packed in original carton. Price £2 plus 1/6 postage and packing.

MISCELLANEOUS NEW ITEMS

Ferranti mc. meters boxed 0-5 m/a. flush square 2". 9/- ea.

Valve Holders UX5 Amphenol. 5/- doz.

Valve Holders B9G Paxolin. 4/- doz.

Valve Holders Jumbo Giant UX boxed. 2/6 ea.

Zenith 50 w. Bleeders 500 S. 2/- ea.

All above items postage extra.

Foreign orders, please verify correct amount from U.K. to destination.









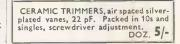
VARIABLE CON-DENSERS, 100 pF. ceramic insulation. EA. 2/-



EA. 2/6



WAVE CHANGE, 2wafer 6-pole 3-way Switches. EA. 1/3



WOOLLEYS RADIO & ELECTRICAL SUPPLIES LTD. 615 BORDESLEY GREEN, BIRMINGHAM, 9 Phone: VIC 2078

119

SEPTEMBER, 1955



Conforming to A.I.D. and C.I.E.M.E. standards PROTOTYPE Relays made to specification. POST OFFICE TYPE KEYS supplied to specification. Speedy Deliveries— Enquiries Invited

A.D.S. RELAYS LTD. Dept.W.W. 12. STORE STREET, LONDON, W.C.I. Tel.: MUSeum 2453

HUNTON LIMITED Phoenix Works, 114-116, Euston Road, London, N.W.I Tel.: EUSton 1477 (3 lines). Grams: Untonexh, London,

VISIT US ON STAND No. 3

Grand Hall Gallery, Olympia Engineering, Marine & Welding Exhibition

SEPT. Ist - SEPT. 15th

throat, high vertical gap and

projecting base make this machine adaptable for eye-

letting radio chassis, cylindrical shells, spinnings, mouldings,

etc.

121

EMITAPE in ever-increasing demand

3 (§ 6

MIPA DI

Emitape is used by the great recording companies -- "His Master's Voice ", Columbia and Parlophone — and by the world's leading broadcasting organisations, because of its fidelity, sensitivity and length of life. This easy-to-use tape is also being increasingly employed in laboratories, factories and domestically - in fact, wherever true-to-life recording is required. It is made in a variety of spool lengths wound on plastic or aluminium spools to meet the requirements of professional and domestic recorders with differing hubs.

Special Features

- . HIGH SENSITIVITY . HIGH TENSILE STRENGTH
- . P.V.G. BASE . ANTI-STATIC
- FREEDOM FROM CURL
- . EDITING LEADER AND

TRAILER STRIPS

TAPE ACCESSORIES

7" EMPTY PLASTIC SPOOL IN CARTON AP.87 5/6

5" EMPTY PLASTIC SPOOL IN CARTON AP.85 4/6

3" EMPTY PLASTIC SPOOL IN CARTON AP.93 3/-

Non-Magnetic Scissors AP.39 Price 16/-





Magnetic Tape Jointing Block AP.46 Price 8/-



P.V.C. Tape Jointing Compound AP.77 Price 4/6

600 ft . . . 5 In.

PLASTIC SPOOL

(88/6) ... 21





1200 ft . . . 7 in.

PLASTIC SPOOL

(88/12) . . 35]-

ENUTENDE



VISIT STAND 215 AT THE RADIO SHOW, EARLS COURT

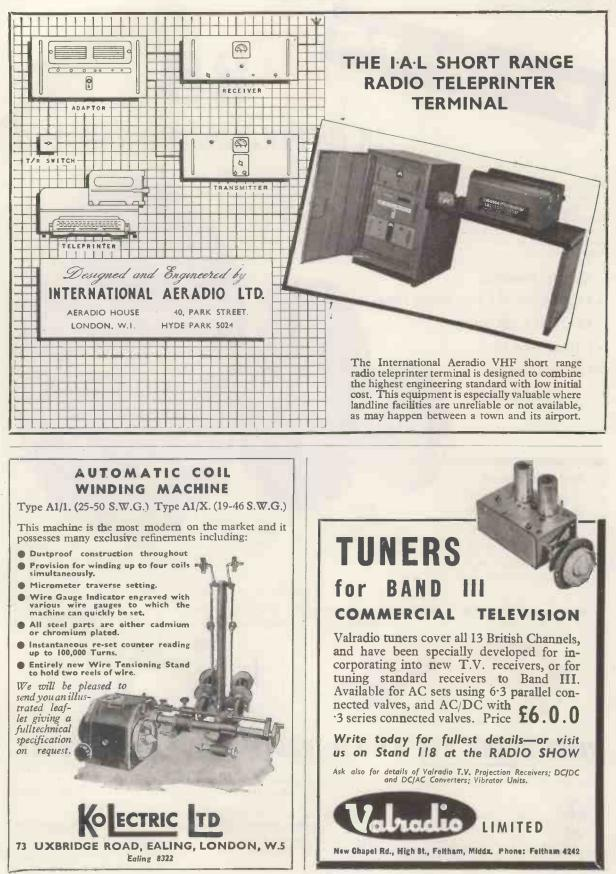
Used by the leading Broadcasting Organisations and for recording the world's greatest artists on "HIS MASTER'S VOICE," COLUMBIA AND PARLOPHONE RECORDS



Full particulars of Emitape and editing accessories together with literature are obtainable at your local dealer or from:---E. M. I. SALES & SERVICE LTD. RECORDING EQUIPMENT DIVISION, HAYES, MIDDLESEX. Telephone: SOUTHALL 2468 Export Enquiries for products mentioned in this advertisement should be addressed to : E.M.I. INTERNATIONAL LTD. (also at Hayes). ES.85



SEPTEMBER, 1955



Taking the 'Trial' and costly errors from VACUUM LEAK-TESTING

The cost of a mass-spectrometer is not within the reach of every manufacturer of hermetically-sealed vacuum instruments, such as mercury-arc rectifiers, electron tubes, etc., but wherever ultrasensitive leak detection facilities combined with simplicity and low costs are required EDWARDS PALLADIUM-BARRIER LEAK DETECTOR meets the most critical needs.

* A range of other detection units are available to suit every type of vacuum system. The instrument is capable of detecting leaks of the order of 10^{-4} litre microns/second.



EDWARDS (HIGH VACUUM)LTD. ... FOR BETTER VACUUM SERVICE

MANOR ROYAL · CRAWLEY · SUSSEX CRAWLEY 1500 (10 lines) EDCOHIVAC CRAWLEY BRANCHES: GLASGOW & TORONTO AGENTS THROUGHOUT THE WORLD

REAL HIGH FIDELITY at modest cost

Manufacturer-to-Consumer policy saves you at least one-third cost !

We are now specialising in the supply of units for making up high fidelity Radio and Record-reproducing Equipment for use in the Home, small Halls, Schools and Gramophone Societies and single items for replacing in existing equipments and

Our Chief Engineer, who is operating a Technical Guidance Service, is available

SEND NOW for your free copy of our Bargain Catalogue giving details of the undermentioned and other interesting lines. It is bound to save you money !

NO. I "SYMPHONY" AMPLIFIER is a 3-channel 5-watt Gram/Radio Amplifier with astonishingly flexible tone-control. You can lift the treble, the bass, or-and here is the unique feature—the middle frequencies to suit your own ear characteristics and the record or radio programme being heard. It is thus possible to arrange the frequency-response of the amplifier to a curve equal and opposite to the resultant curve of the other items in the chain, so that what finally registers in the brain is as per original. This flexibility of control is even more important than the nominal linear response of the amplifier, than the nominal linear response of the amplifier, as the pickup, speaker, etc., are not linear. Independent Scractch-cut is also fitted and special negative feedback circuit employed. The Ampli-fier can accommodate a wide variety of records from old 78s to new LPs. Input is for all types of pickup of 0.1 v. output or more and there is full provision (and power) for Radio Tuner. It Is available to match 2/3 or 15 ohms speakers. Price II gns. (carriage 5/-). Fitted in Portable Steel Cabinet 2 gns. extra. NO, 2 "SYMPHONY" AMPLIFIER. As No. 1 but with 10-watt Push-Pull Triode output and Triodes throughout. 16 gns. (carriage 5/-). Fitted in Portable Steel Cabinet, 2 gns. extra. "SYMPHONY" AMPLIFIERS WITH RE-MOTE CONTROL. To enable either amplifier to be set anywhere in cabinet with controls separate in convenient position. Extra cost 2 gns.

daily including Saturdays from 10 a.m. to 6 p.m., or will deal with enquiries by return of post. Our new illustrated Catalogue and Supplement will be a great boon to those desiring quality equipment for modest expenditure. Send two 21d. stamps for your copy now. It may well save you pounds!

STUDIO "SYMPHONY" AND DECCA AMPLIFIERS, Models I and 2. As above but incorporating extra pre-amp. Stage and precise Std. and LP correction circuits for Collaro Studio and Decca XMS Heads respectively. No. I, 13 gns. No. 2, 18 gns., arr. 5/-. Remote Control 3 gns. extra if required.

GARRARD, COLLARO AND B.S.R. IM-MEDIATE DELIVERY. Model TA with Acos HGP37 Head, £10/14/-. Model TB less Heads, £8/11/- or with 2 Decca XMS £14 or 2 Acos HGP55, £12/15/-.

MODEL RC80M AUTOCHANGER. £15/5/-or with GC2 or HGP37, £17/7/6 or 2 Decca XMS, £20/15/- or 2 latest Acos HGP55, £19/10/-.

COLLARO 3-SPEED SINGLE RECORD UNIT AC3/554 and COLLARO 3-SPEED MIXED RECORD AUTOCHANGER RC 54 with Studio "O" or "P" Head, £8/18/4 and £13/4/2 respectively.

COLLARO TRANSCRIPTION UNIT. Model 2010, including Transcription Pickup and PX cartridge, £18/12/-, less pick-up £14/4/2 carr. 5/-. NEW CONNOISSEUR MOTOR. Variable speed on all 3 speeds. £25/15/5. GARRARD MODEL 301. 3 speeds (variable), 29(3)4

CARRARD MODEL 301. 3 speeds (Variable), 253/3/6. B.S.R. MONARCH 3-SPEED MIXER-CHANGER with new Acos Hi-g Head, £13/10/-, "SYMPHONY" BASS REFLEX CABINET KITS. 8-in. speaker model, 85/-; 10-in. speaker model, 87/6; 12-in. speaker model, £5/7/6. Carriage 7/6. Ready built 10/6 extra.designed for absolutely maximum results from speakers

"SYMPHONY" BASS REFLEX CABINETS. "SYMPHONY "BASS REFLEX CABINETS. Fully finished in figured walnut, oak or mahogany 12-in. speaker model, £11/10/-; 10-in. £11; 8-in., £10/10/-. Carriage according to area. The 10-in. model is ideal for WB HF 1012 (see "The Gramophone" review, March 1954), each size gets the best possible response out of appro-priate size speaker and provides full, rich, bass. GOODMANS CORNER CABINETS for the VIOM 150 Model Of Price accorden the in

AXIOM 150 Mark 2.° Price: complete kit in plain board with fin. thick felt, 8 gns Price-ready built, 10 gns. Finished in figured walnut,

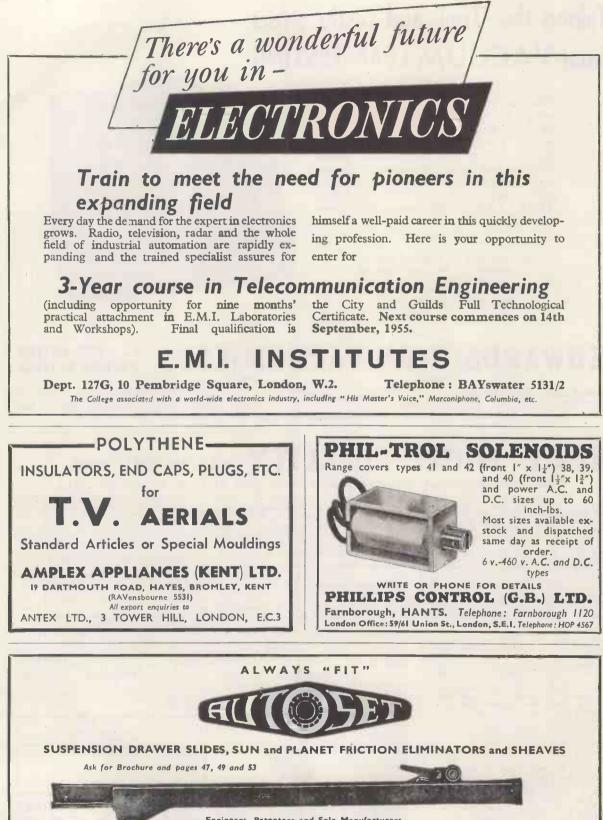
CONSOLE AMPLIFIER CABINETS. To take any gram unit, amp, pre-amp, and tuner. De luxe veneer, II gns. Designed to house all your equipment except speaker. "SYMPHONY" RADIO FEEDER UNITS.

"SYMPHONY" RADIO FEEDER UNITS. NO 1 "SYMPHONY" TUNER. L. & M. wave TRF top quality, 7 gns., carriage 5/-NO, 2 "SYMPHONY" SUPERHET TUNER L. M. & S. wave Superhet, 11 gns. NO, 2/VS "SYMPHONY" SUPERHET TUNER. As No. 2 but incorporating on the wave-change switch an extra position for radio, giving TRF band-width. Price 13 gns. Carriage and packing 5/and packing 5/-.

"SYMPHONY" FM TUNER. Wizard quality, 14 gns. Carriage and packing 5/-.

HIRE PURCHASE FACILITIES NOW AVAILABLE on orders of £15 or over. Send one-third deposit with order, balance over 6 or 12 monthly instalments. State which required. ог order.

NORTHERN RADIO SERVICES II KINGS COLLEGE RD., ADELAIDE RD., LONDON, N.W.3. Phone : PRImrose Tubes : Swiss Cottage and Chalk Farm. Buses : 2, 13, 31, 113 and 187. Phone : PRImrose 8314:



Engineers, Patentees and Sole Manufacturers. AUTOSET (PRODUCTION) LTD:, DEPT. "H", STOUR STREET, BIRMINGHAM 18 Tel.: EDG 1143 (3 lines). Please mention Wireless World ESTD. ever 35 years

BRITAIN'S FINEST AUDIO REPRODUCER

* Built as a musical instrument, sounds like a musical instrument.

+ Entirely new development in electrical-mechanicalacoustical system.

+ The most efficient reproducer of audio frequencies in the world with a single drive unit/compound horn housing. * Indispensable for studio monitoring, or where definition and quality of reproduction is required.

6 ě O LOWTHER ĕ F.M. TUNER õ ŏ ۲ Tunable over ŏ V.H.F. Band II. ۲ recep-Quality ۲ guaranteed ē tion ۲ Wrotham from 6 ŏ and other sites 0 when ready.



125

Type T.P.I. £96 as illustrated. Finished walnut or light oak. Ex works.

CCLAIMED.





PUBLISHED MONTHLY

FREQUENCY MODULATION COMES TO TOWN-VIA SIMPLE CONSTRUCTIONAL SUPER 'Q' CUP COILS

For

A for

OSMOR have won laurels for their coils, O SMOR have won laurels for their cous, which played such a major part in the established success of Frequency Modulation. Osmor High "Q" Coils are the outcome of manufacturing experience, technical skill and constant experiment . . . the universal preference of technical experts and experi-mentalists proves their unquestionable uncertaint superiority!

OSMOR 'Q' COIL PACKS Size only 1[‡] x 3[‡] x 2[‡] with variable iron-dust cores and Polystyrene formers. Built-in trimmers. Tropicalised. Prealigned Receiver-tested and guaranteed.



sed. Prealigned Re-naranteed. Only 5 connections to make. All types for Mains and Battery Superhets and T.R.F. receivers. Ideal for the reliable construction of new sets, also for con-version of the 21 Receiver. TR1196, Type 18, Wartime Type 18, Warti Utility and others.

The NEW Osmor SWITCH PACK'

Complete and Prealigned full circuit included. State which station required. 2 M.W., 1 L.W. or 3 M.W. 48/- Inc. P. Tax.

VOL. 1. No. 5.

OSMOR RADIO Limited (Dept. W69) 418 BRIGHTON ROAD, SOUTH CROYDON, SURREY. CROydon 5148/9 (Trade Enquires Invited)

SEPTEMBER 1955

New Coils to our Range

SCRATCH FILTER type QSF1, 6/9. To get the best from your records.

WHISTLE FILTER, type QWF1, with circuit, 6/9. Cut out the whistle on the Home Station.

TAPE RECORDER 45 kc/s. Osc. Coil, type QT8, 7/6.

DUAL-RANGE High "Q" Coils for T.R.F., 10/6 pair.

Selective DUAL-RANGE Coil type QCD2, for Crystal Set operation, 5/-

OSMOR STATION 7/6 COMPLETE SEPARATOR

The Separator may easily be **tuned** to eliminate any one station within the ranges stated and fitting takes only a fitting takes only a TYPE METRES TYPE METRES

	100
hl	
R	Plugs
	into

receiver few seconds. Sharp tuning is e adjusting the brass screw provided. Sharp tuning is effected by

TYPE METRES 7-1450-1550 319 4-319-405 5-395-492 6-455-567 8-410-550 k/c.

Special Separator to clear Radio Luxembourg, 10/6 each.



Send 5d. (stamps) for fully descriptive literature including Circuit and practical Drawings, F.M. efficient 5-valve

Tuner "The really efficient 5-valve Superhet," 6-valve s'het., 3-valve (plus rectifier) T.R.F. circuit. Battery portable Superhet circuit, Coil and Collpack leaflets, and full radio and component lists, and interesting miniature circuits, etc.



SIGNAL LAMPS NEW ARCOLECTRIC

For Low Voltage or Mains

Illustrated are a few signal lamps taken from our wide range. The insulation of every Arcolectric signal lamp will resist a flash test of 1,500 volts A.C. The S.L.90 illustrated here is a typical Arcolectric low voltage signal lampholder. It is designed to accept popular M.E.S. bulbs. The bulb is accessible from front or rear of panel. The domed plastic lens surrounded by a polished chrome bezel gives a most attractive panel appearance. This holder can be fixed in a single $\frac{3}{4}$ in. hole. The mains voltage signal lamp SL88/N is supplied complete with an M.E.S. neon tube and a suitable series resistance.

Write for Catalogue No. 130







S.L.90



S.L.86



S.L.92

S.L.82

TELEPHONE: MOLESEY 4336 (3 LINES.) CENTRAL AVENUE, WEST MOLESEY, SURREY.

IMPREGNATE your coils with ease

BLICKVAC

High Vacuum Impregnators meet the most stringent specifications and yet are easy to handle. Full range of models available to meet the needs of the large-scale producer, the research laboratory or the small Rewind shop.

Outstanding Features:

- Ease in control.
- Ease in cleaning.
- Elimination of vibration.
- Unequalled flexibility and performance.
- Simple attachment of auxiliary autoclaves.
- Units available suitable for Varnish, Wax, Bit-umen and Potting Resins.

Users include M.O.S., N.C.B., G.E.C., Pye, Mar-coni, Metro-Vick.

If your problem is COIL IMPREGNATION or impregnating or casting with Potting Resins consult:

BLICKVAC ENGINEERING LTD. Bede Trading Estate, Jarrow, Co. Durham. 96/100 Aidersgate Street, London, E.C.!. Jarrow 89/7155 Monarch 6256/8

TAPE PRE-AMPLIFIER

. for those who want the best . .

Used with the WEARITE 2B DECK, our Tape Pre-Used with the wEARTHE DECK, our table the amplified 4/WRB/2b is capable of giving recorded quality to the highest professional standards; yet at moderate cost.

- Completely separate recording and replay chains with direct/replay monitor com-parison switching.
- ★ Correct pre- and post-equalization to C.C.I.R. standards.
- * Peak-programme signal metering.
- * Positive metering of bias and erase voltages.
- ★ Designed mainly for WEARITE 2B Tape Deck—uses all the facilities provided on this deck.

Price 55 gns. For full details, write or telephone:

ARIEL SOUND LTD.,

57, LANCASTER MEWS, LONDON, W.2. Telephone: PADDINGTON 5092







(Postage & packing 3/6) to be carried out. SEND FOR FULL DETAILS OF THIS AND OTHER INSTRUMENTS EASY PAYMENT TERMS AVAILABLE HOMELAB INSTRUMENTS LIMITED, 615-617, High Road, London, E.10 Phone; LEY 5651

The Manning-Carr P.53C MINIATURE POLARISED RELAY

Manufacturers to H.M. Govt. Depts. and leading Contractors

<u>L. É. SIMMONDS LTD.</u>

Telephone : Harrow 2524 - 0315

RON ROAD, HARROW, MIDDX.

Now in dust-proof heavy gauge anodised aluminium can and with miniature 5 or 9-pin base for plugging in.

(Original version still available.) BOTH TYPES FITTED WITH PLATINUM POINTS IF SPECIFIED

Data - A Sensitivity of 25 milli-watts and capable of handling mains voltage on the contacts with alternating currents up to 0.25 amps. Being polarised it has the advantage that the Armature contact can be biased to lock in either direction by suitable adjustment of the contact screws which provides a useful facility where pulse operation is required. Speed of operation is high and the Relay will follow frequencies appreciably higher than 50 c.p.s. Resistance up to 7,000 ohms which is acceptable for Anode circuits. Alternatives to specification if required Sole Concessionnaires

POST OFFICE

dmBP.47

TYPES 3,000 & 600 RELAYS TO SPECIFICATION Tropicalising, Impregnating and Services jungle finish if required. Delivery 3-4 weeks.



HANNEY OF BATH

OSRAM 912. Lab. resistors, 32/4; T.G.C. condensers, 55/-: PARTRIDGE Com-ponents with losse lead terminations. Mains trans., 44/-: Choke, 29/6; Output trans., 76/9 (price includes Partridge carriage/packing charge). Denco 16 S.W.G. Ali. chassis with bronze printed panel, 21/-; W.B. output trans., 32/-; A.B. Switches, 14/- pr: YALVES: 2.799, 23/3; U.Y09, 13/7; B.309, 23/3; Trov N.700 matched, 34/6. Small parts (each), T.I.7, 5d; L.734, 2/6; L.356, 3/6; L.1001/W, 4/6 pr: K.370, 1/6; VBF/330/0, 2/-; D.170/B, 2/6; P.73, 4/6; P.437, 6/6; C.114, 4/-; S.300 PD, 6/-; McMurdo valveholders, 1/-

Complete kit of parts for the 912, as above, £21.

MULLARD 510. Eric resistor/pots. 37/6; T.G.C. Condensers. 45/-; Elstone mains trans. 36/-; Elstone output trans. (6000 or 80001). 45/-; Denco drilled chassis, 14/6; Printed front panel, 6/6; YALVES: EFA6, 23/3; ECC.83, 23/3; CZ.30, 13/11; EZ.30, 13/11; Two EL.84, matched, 34/6; simal parts (Bulgin and Belling-Lee).— each. Knois with dial, 3/-; Mains witch, 3/9; Fuse holder, 4/-; Pilot hamp holders 2/6; Mains P/skt, 4/6; Input P/8, 2/6; Output P/8, 4/-; V.1 tag board, 2/3; V2-3-4 tag board, 4/-; Molurdov valveholders, 1/-. Complete set of parts for the Mullard 510, as above, £14/14/-.

WILLIAMSON AMPLIFIER. All parts available as previously advertised.

MAXI-Q-DENCO F.M. FEEDER UNIT. Chassis set 7/6; Coliset, 11/9; 10.7 Mc/s IF's, 6/- each; Ratio discrim. trans 12/6; Phase discrim. trans., 9/-, Technical Bulletin giving aircuit, point-to-point wiring, etc., 1/9 P.F.

COLLPACKS. DENCO, CP 4/L and CP 4/M, 33/4; CP 3/370 pf. and CP 3/500 pf., 42/8. OSMOB "Q' HO. 43/-; LM, 40/-; Batt., 50/-; TRF, 40/-; HF stage for HO pack, 20/-; ETA 4-stabion pack, 43/8. We stock COILS by Weymouth, Osmor, Wearite, Denco and R.E.P.

WIDE ANGLE COMPONENTS. ALLEN. Teleking Chassis, 50/-; Collects (TK and Super-Visor), 44/6; LO.305, 40/-; PO.305, 21/-; DC.300c., 33/6; FC302, 31/-; OL16 and 18, 7/6 cach; SC 312, 21/-; AT.310, 30/-; OP.117, 9/-; BT.314, 15/-; DENGO Chassis Magnaview, 37/6; Chassis, Super-Visor, 51/6; Coll sets Magnaview, 41/2; WA/DOA1, 43/-; WA/FOA1, 31/-; WA/LCI and WOI, 7/6 each; WA/FMA1, 21/-; WA/LOT1, 42/-; WA/FBA1, 16/~

SUNDRIES. Pre-set controls, 3-wait wire wound, all values 100 to 30K 0, 3/-each. Ditto i-wait carbon, 50K 0 to 2M 0, 3/- each. Denco MTO.1 Test Oscillator with valve, 75/- Denco TPA.1 vV pre-amp, with valve, 29(6. Also over 100 values in close tolerance Bilver Micas. 20,000 Eric resistors ex-stock in all preferred values and wattage.

Send 8.A.E. for list. Please add 2/- to all orders under £3 (any excess returned)





Designed for those who seek the superlative in fidelity reproduction -



marks an advance in pick-up Arm technique.

BURNE-JONES & CO. LTD., HOUSE, LONDON,

ENGLAND

MAGNUM

Magnetophonband

ASP





MAGNETIC RECORDING



GIVES ALL for that little extra...

1,000 metre for professional use 1,200 ft. on plastic spool 600 ft. on plastic spool 300 ft. on plastic spool 150 ft. miniature tape for postal recordings Special tapes for GRUNDIG TK.9, TK.819 and STENORETTE and The New Thin Long Playing Tape on the same spool, giving 50% more tape.

FABRIE



... because it possesses ALL the qualities essential to a product that is outstanding in its field. This PVC based recording tape is naturally a little more expensive than some other makes ... but the initial cost is more than offset by its performance and extra-long life.

F. A. HUGHES & CO. LTD

DEVONSHIRE HOUSE · PICCADILLY · LONDON · W1 Telephone: Mayfair 8867

Trade only supplied



SEPTEMBER, 1955





The Celsonic High Fidelity Magnetic Tape Recorder gives you precise reproduction with the advantages of Superimposing device for recording words over music. Synchronising unit for converting silent films to "talkies."

4,920ft. of tape at one session.

Two hours, ten minutes uninterrupted playback.

Send for details of this unique instrument to:

EXCEL SOUND SERVICES LTD., (Dept. W.D.Y.), Celsonic Works, Garfield Avenue, Bradford. 8. Tel.: 45027. H.P. Terms now available from HOLDINGS OF BLACKBURN LTD. Please PRINT your name and address

JASON for F.M.

STANDARD TUNER £15.17.0 (including tax)

Four valves type Osram Z.77, one being used as a limiter. This tuner has better than average sensitivity, and the tuning drift is negligible. Useful range at least 60 miles from Wrotham.

Ask your local high fidelity dealer for a demonstration or visit

- Arthurs (Arthur Gray Ltd.), 150-152, Charing Cross Road, W.C.2. TEMple Bar 5833. City Sale & Exchange Ltd., 93-94, Fleet Street, E.C.4. CENtral 9391.
- Classic Electrical Co. Ltd., 352/364, Lower Addiscombe Road, Croydon, Surrey. ADDiscombe 6061. Clyne Radio Ltd., 18, Tottenham Court Road, W.1. MUSeum 5929. H. C. Harridge, 8, Moor Street, W.1. GERrard 7108. Holley's Radio, 285, Camberwell Road, S.E.5. RODney

- 4988. Home Radio of Mitcham, 187, London Road, Mitcham
- Home Radio of Mitcham, 187, London Road, Flitcham MITcham 3282. A. Imhof Ltd., 112-116, New Oxford St., W.C.I. MUS 7878. Lanes Radio, 11, Gardner St., Brighton. Brighton 20773 Rogers Developments Co., 116, Blackheath Road, S.E.10. TiDeway 1723. Tele-Radio (1943) Ltd., 189, Edgware Road, W.2. PAD
- 4455. The Gramophone Exchange Ltd., Astra House, 121-123. Shaftesbury Avenue, W.C.2. TEM 3007. Vortexion Ltd., 257-263, The Broadway, Wimbledon, S.W.19
- LIBerty 2814. Webbs Radio, 100, Dean St., W.1. GER 7308.



"You can rely on us"=

Stockists of all Radio and Electronic components for manufacturers, laboratories, Educational authorities, and the amateur.

Stockists of Bulgin, Denco, Hunt, T.C.C., Belling and Lee, W.B., Whiteley, Wharfedale, etc., etc.

Mullard 510 amplifier and G.E.C. 912 amplifier—all parts stocked and available on H.P.

Taylor and Avo instruments from stock. (H.P. terms available.)

RADIO SERVICING COMPANY

82, SOUTH EALING ROAD, LONDON, W.5. Next to South Ealing Tube (TURN LEFT) 9 to 6 p.m. Wed. 1 o'clock.

Connoisseut VARIABLE 3-SPEED GRAMOPHONE MOTOR



NEW SUPER LIGHTWEIGHT PICKUP MARK II giving an extended frequency range on L.P. disc. Head only (Standard or Microgroove) £7 + P.T. £2 9s. 10d Total £9 9s. 10d. Pickup with one head £9 3s. 0d. + P.T. £3 5s. 2d. Total £12 8s. 2d.

A. R. SUGDEN & CO. (Engineers) LTD. WELL GREEN LANE : BRIGHOUSE : YORKSHIRE Phone : Halifax 69169. Grams : Connoiseur, Brighouse We present an entirely new three-speed unit operating at 334, 45 and 78 r.p.m. The full 12in. turntable is latheturned and manufactured of non-ferrous material. The main spindle is precision ground and lapped to mirror finish and runs in phosphor bronze bearings. The synchronous motor is dynamically balanced and resiliently mounted, making it virtually vibrationless, with low noise level and low hum induction.

Telephone: EAL. 5737

The speed change is arranged mechanically and gives a 2% variation on all speeds, the synchronous motor running at constant speed at all settings. No braking action is employed to obtain speed change.

It is suitable for playing standard transcription and microgroove recordings. Input voltages 200/250 v. A.C. 50 cycles or, as specified to order for 200/250 v. A.C. 60 cycles, or 110 v. A.C. 50 or 60 cycles. Mounted on jin. die-cast board 15§in. × 13Jin. with 3Jin. clearance distance below motorboard. Speed selector turret is fitted at left rear of motorboard. On-off switch at left front also releases pressure on the rubber drive assembly. All motorboards are drilled to take Connoisseur Standard and Super Lightweight Pickups unless otherwise ordered. When used with these pickups mounted in position, 3Jin. clearance above motorboard is recommended.

Price: £20 + P.T. £7 2s. 6d. Total £27 2s. 6d.

OVERSEAS AGENTS: S. Africa: W. L. Proctor (Pty.) Ltd., 63 Strand Street, Cape Town. Australia: J. H. Magrath & Co. (Pty.) Ltd., 208 Little Lonsiale Street, Melbourne. Canada: The Astra Electric Co. Ltd., 44 Danforth Road, Toronto 13, Ontario. New Zealand: Turnbull & Jones Ltd., Head Office, 12/14 Courtenary Pixce, Wellharton. Hong Kong: The Radio People Ltd., 31 Nathan Road, Hong Kong. Malaya: (Main Distributory) Eastland Trading Co., 1 Prince Street, Singapore. U.S.A.: (Main Distributors) Danby Radio Corporation, 19 South 21st Street, Philadelphia, 3. Pa. Audio Supply Laboratorles, Nickels Arcade Buildings, Ann Arbor, Michigan.

SEPTEMBER, 1955

MUREX 'SINCOMAX' MAGNETS are used in this EVERETT, EDGCUMBE **MOVING COIL MILLIAMMETER**

VPE M

A further example of the use of Murex 'Sincomax' Magnets where a high energy product with high magnetic stability is essential.

Murex 'Sincomax' Magnets, with an alloyed bond between magnet and soft iron, continue to give accurate and reliable service in this and many other applications.

MUREX LIMITED (Powder Metallurgy Division) RAINHAM · ESSEX · Rainham, Essex 3322 Telex: London 8632. Telegraphic Address: Murex, Rainham, Romford Telex. LONDON SALES OFFICE: CENTRAL HOUSE UPPER WOBURN PLACE, W.C.I EUSton 8265




Photograph of 31" Moving Coil Milliammeter by courtesy of Everett, Edgcumbe & Co. Ltd.

NOT JUST ANOTHER HIGH FIDELITY AMPLIFIER

EVERTY FLECOURE

The STANLEY Model HFI25 is a scientifically designed instrument which will provide perfection of sound reproduction. Read the Brief Specification :---

Frequency response 10-20,000 c/s within less than Idb. Total harmonic distortion 0.2% at 400 c/s. 0.1% at 5,000 c/s. Hum and noise -74 db. Power output 12 watts, bass and treble controls providing 10 db. lift and cut. Input impedance 1M ohm. Power supply 110/250v. 40/100 c/s. A.C. Provision for connection of tuner unit.



Our technical department is at your service. Send for details of this trilliant instrument to-day.

LIST 18 GNS. PRICE **STANLEY SOUND & VISION PRODUCTS LTD.** Stanley Works, The Green, Pirbright, Surrey, Phone: Pirbright 1426

WIRELESS WORLD

Sub-Audio to Supersonic in ONE INSTRUMENT

SINE OR SOUARE WAVE

1.4 c/s to 30 kc/s. Constant output, controllable from Imv to 10v. Low harmonic content.

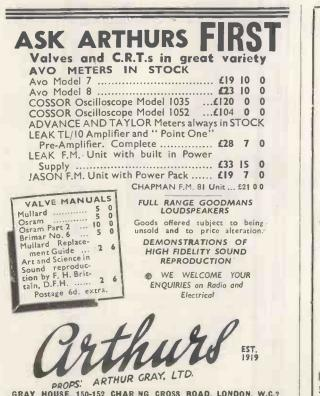
Rapid rise time (1 µsec) on square waves.



WIDE BAND L.F. OSCILLATOR TYPE G425 £60

Furzehill

Eurzehill Laboratories



GRAY HOUSE, 150-152 CHAR.NG CROSS ROAD, LONDON, W.C.2 TEMple Bar 5833/4 and 4765 Cables: TELEGRAY, LONDON

57 Clarendon Road, WATFORD, HERTS.

Gadebrook 4686



 available on attractive Hire Purchase terms
 Deposit
 Monthly

 840A
 £49
 0
 £19
 0
 £2
 15
 0

 750
 £68
 0
 £23
 0
 £4
 2
 6

 680X
 £106
 0
 £36
 0
 £6
 5

 CARRIAGE PAID
 CARRIAGE PAID
 5
 5
 5
 5

Model 840A, is for A.C. or D.C. 110/250 v. making it especially suitable for universal use. 750 and 680X 110/240 v. A.C. The very large tuning dials are clearly marked with band spread logging. Silky gear driven flywheel loaded tuning mechanism. These sets are the choice of the discerning professional and amateur users. Descriptive literature gladly forwarded.







ELECTRONICS DEVELOPMENT ENGINEER REQUIRED

An excellent permanent position occurs with a well-known electrical manufacturing company for an experienced Development Engineer for the home field. The applicant will be solely concerned with the development of sound recording and reproducing instruments of a leading U.S.A. company which will be manufactured in the U.K. by an old-established British firm. The position is progressive, congenial and highly interesting to a man of vision. A background of modern production methods is desirable. Salary will depend on experience and qualifications. The factory is situated on the outskirts of London.

Write, giving full details of experience and type of work on which at present employed to Box 5534.

CHAFFEY CABINET CO.



THE CHAFFEY TROLLEY

Made to the highest standards of materials, workmanship and finish. Size 32in. wide, 29½in. high, Iśin. deep. Motor board Iśin. x 13½in. © Separate Iids.

- Back veneered and pol.
- Ample record storage.

Oak, Mahogany or Walnut, Natural, Medium or Dark. (III. Contemporary Oak.)

> PRICE £22-10-0

OTHER CHAFFEY QUALITY CABINETS

Player and Tape Recorder Consoles from £11.

Sand-filled Baffles-for 8in. L.S. £8, 10in. and 12in. £11. Reflex cabinets-e.g., for 12in. L.S. £11.

Queen Anne Bureau cabinets—every refinement—from 35 gns. Instrument cases to specification.

All types of cabinets and cases to specification, including Demonstration, Show, Record Storage, Display, etc.

PLEASE SEND SPECIFICATION OR SKETCH FOR QUOTATION.

Examples of Chaffey cabinets for HI-FI can be seen at CITY SALE & EXCHANGE LTD., FLEET STREET, E.C.4.

THE CHAFFEY CABINET COMPANY 63a, CHELTENHAM ROAD, LONDON, S.E.15 NEW CROSS 4766



Please write to :- Z. & I. AERO SERVICES LTD. 19, BUCKINGHAM STREET, LONDON, W.C.2







DENCO F.M. FEEDER UNIT

All components and valves in stock. Uses 6AM6, 12AH8, EB91, and two 6BA6. COMPLETE **£6/7/6** £6/7/6 PARCEL Post extra. DATA BOOK, 1/6 post free. All components available separately.

DENCO F.M. COMPONENTS

Coils, each 3/11 I.Fs., each 7/-Ratio Discriminator, 12/6 Chassis and Screens, 7/6 Dial and Drive, 9/-Valves, complete set of five, 42/6. Post 1/-

JASON F.M. FEEDER

Special Parcel containing Data Booklet, chassis, front plate, dial, drive, tuning condenser, full set of coils, I.Fs., ratio detector, etc., 68/9. Post 2/6 Data Book only 2/- post free.

TELETRON BAND III CONVERTER COLLSET. For use with TRF and superhet Band 1 TV receivers. Used two Z719. Circuit, wiring diagram, alignments, full details with each set. 15/-. Post 1/6.

VALRADIO BAND III TUNERS. Full range in stock. Price £6.

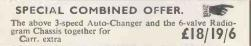
CERAMIC CONDENSERS for F.M. A11 values, 1/- each, 10/6 per doz. Post extra.



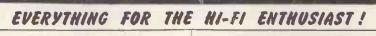
AUTO CHANGERS LATEST 1955 MODEL, NEW & UNUSED Takes 10 records of all sizes (mixed) in one loading. HGP.37 crystal turnover-pick up. Hand-some cream finish. Supplied complete in maker's carton

FAMOUS MAKE 3 - SPD.

LASKY'S PRICE £9/19/6 Post free








The fullest range of W/B, Stentorian, Wharfdale, G.E.C., Goodmans, Baker, etc., all sizes, 3-15 ohms. We have the one to suit your purpose and pocket.

HI-FI AMPLIFIERS

A very large and comprehensive range. A very targe at the second sec

HI-FI at a price you can afford



"TWEETERS" Electrostatic H.F. Speakers for use with amplifiers or sets. Supplied with full data and circuit diagrams.

LSH75. (As left illus.) 7-18 kc/s, 20 dbs, inherent cap. 800 p.f. Polarising voltage 300v D.C., maximum A.C. voltage 60v. For outputs up to 7 watts. Slze $2\frac{1}{2} \times 2\frac{1}{2} \times \frac{1}{2}$ in. 12/6

LSH100 (As right illus.) As above, inherent cap. 1100 p.f. For outputs up to 20 watts. Size $5 \times 3 \times \frac{3}{4}$ in, 21/- Post Free.

12 CHANNEL T.V. TUNER

....

Famous make. Covers Bands I & III. Com-plete with valves EF80 and ECC81. Ceramic valveholders, finest quality com-ponents, precision made. Switch and fine tuning. I.F. output 20-25 & 40-50 Mc/s. Freq. coverage 50-87 Mc/s & 175-215 Mc/s. Supplied with full details and circuit diagram. diagram.

LASKY'S PRICE 89/6

Post 3/6. Knobs, 2/9 extra



CONTINENTAL F.M. COMPONENTS

UT.340 (as illustrated). A self-contained V.H.F. front end Unit incorporating a grounded grid amplifier, mixer oscillator (ECC85) and first LF. amplifier. Completely wired and tested, 59/9. (Valve extra).

UT.341. As above but with baseplate and 2-gang condenser incorporating 1.3 reduction drive. Supplied pre-aligned 95/5.

TA.350. 6-button Coil Pack for long, med. and short waves, gram and off, together with a F.M. position which incorporates switching for change over from A.M. to F.M. Designed for use with UT.340 or UT.341. 85/-.

Ratio Discriminator Coils, URF, 10/- each.

10.7 mc/s. I.F. Trans., UF376, 7/- each.

SET OF 3 COMBINED I.F. TRANS., for A.M. and F.M. 456/470 Kc/s. A.M.; 10.7 Mc/s. F.M. Variable selectivity on A.M., ratio dis-criminator on F.M. The set of 3 (KF360, KRF362, KSF361), 42/-.

As above but for 2 stages of I.F. amplification. No variable selectivity on A.M. Types KF363 and KRF364, the pair, 26/3.

"WIRELESS WORLD" F. M. Feeder (Amos & Johnson) Reprint. . 2/- post free.

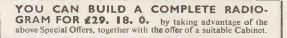
THE "UNIVERTER" A new book just published, givtng full details of a new Band III Converter for any TV receiver home constructed or factory made. All components and valves in stock, prices on request. Also available as a complete unit. Uses two 6AM6. one 12AT7, one 6X4. Contains its own power supplies. THE BOOK, containing full circuit diagram, wiring instructions and component lists. 3/6 nost free. THE "UNIVERTER" 3/6 post free.

> 6-VALVE RADIOGRAM CHASSIS COMPLETE WITH VALVES

Famous Manufacturer's Surplus. 6 valve 3-wave Superhet, 13-50 m. short, 200-550 m. medium, 1,000-2,000 m. long. Brand new Mullard valves: ECH42, EF41, L63, EB41, 6V6 g.t., EZ40, and finest quality components. Gram. switch, 465 Kc/s I.F., tone control, 3-colour dial. Overall size: 13½ × 5, height 12½. Aperture required for dial and controls 11 × 3½in. Com-plete with valves, output trans., knobs



output trans., knobs etc.



MORE MONEY-SAVING LASKY BARGAINS ON NEXT PAGE



.



MORE MONEY-SAVING LASKY BARGAINS ON NEXT PAGE

WIRELESS WORLD



CONDENSERS & RESISTORS Full range of types in stock.

FOR CALLERS ONLY. Sale of VCR97 C.R. Tubes, 6½in., electro-static. To clear, each 5/11

R1155 RECEIVERS now available on Easy Terms. Ask for details.



12in. MOULDED IMPLOSION GUARDS, 7/6. Post extra.

(HARROW RD.) LTD.

TV CARINETS





Outside dim.: 34jin. high, 21jin. wide, 21jin. deep. Inside dim.: 18jin. wide, 19jin. deep. Size of top; 22j × 21jin. Thickness jin.

H.P. Terms. Deposit £3/10/- plus carriage charge. Balance plus charges spread over charge. B 12 months.

THE ROTHESAY CABINET WITH FULL-LENGTH DOORS veneered both sides, polished to match the cabinet and mounted with full-length piano hinges. Price £14/9/6.



139

SEPTEMBER, 1955



140

THE "TELETRON" BAND III CON-VERTER' 11 This converter which is built around two valves type EF80 (2719) is for use with T.R.F. or Superhet band 1 Television receivers. Complete set of TELETRON coils only, with practical and theoretical wiring diagram 15/- post free Chassis measuring 7 in × 3in × 14in. ready drilled to specification, 3/9 plus 9d. packing and post. Alternatively con-struction details only with separate Ind-vidually priced parts list, 6d. post put of the above with, separate Ind-vidually priced parts list, 6d. post put of the above with, separate Ind-vidually priced parts list, 6d. post put of the above with, separate Ind-vidually priced parts list, 6d. post put of the above with, separate Ind-vidually priced parts list, 6d. post put of the above with, separate Ind-vidually priced parts list, 6d. post put of the above with, separate Ind-vidually priced parts list, 6d. post put of the above with separate Ind-ting of Band III arcials by Acrialite. Belling Lee, Telerection, etc. Please state your requirements.

State your requirements. No. 17 MK. II TRANSMITTER/RE-CEIVER, Built into a strong wooden cabinet 15in.x 14in.x 9in. Complete with headphones and microphone. Range 5-8 miles with simple actial 4-61 m/cs. (5-7 metres). Uses standard 120 v. H.T. and 2 v. L.T. batteries. Illustrated instruction book supplied with each unit. 50/- each plus 7/6 post and nacting.


with each unit. SUP each pils 7/8 point and packing. U.S.A. PACKARD-BELL PRE-AMPLIFER. Incorporating valves. 65L7GT, 28D7GT, relay-plugs, sockets, condensers, etc. Brand new, with instruction booklet, 12/6 only. MAINS TRANSPORMER BAR-GAINS 1 Limited quantities. Manu-facturers' Surplus 350-0-350. 80 mA., 6,3 v, 3 a., 5 v, 2 a. Half shrouded, drop-through, 14/6 only. Juls 31/6 P. & P. 110/210/240 v. Input. 350-0-350. 80 mA., 6,3 v, 3 a., 5 v, 2 a. Half shrouded, drop-through, 14/6 only. Juls 31/6 P. & P. 110/210/240 v. Input. 350-0-350. 80 mA., 6,3 v, 3 a., 5 v, 2 a. Half shrouded, drop-through, 12/6 only. Juls 31/6 P. & P. 110/210/240 v. Input. 350-0-350. 80 mA., 6,3 v, 3 a., 4 v, 2 a. Tropicalised drop-through type, 916 only, plus 1/6 P. & P. 110/210 v. Auto 100-6300 80 mA., 6,3 v, 3 A., 4 v, 2 A. Tropicalised drop-through type, 916 only, plus 1/6 P. & P. 110/210 v. Auto 100-350 130 mA. Tapped filament winding 6 v, 3 A., 15 v. 3 A., 21.5 v. 6 A., also 5 v. 2 A. Tropicalised drop-through type, 21/1- plus 21/6 P. & P. 210-uny, 110/230 v. Auto 10ad 230 v. 750 plus 11/6 P. & P. L.T. TRANSFORMER — ADMI-RALTX, Heavy duty type, 180 230 v. Input, 4.2 v. plus 4.2 v. at 10 amp. 25/-only, plus 1/6 P. & P. Also the supplus 1/6 P. & A. S. K.A.F. dinghy transmitter mast. Total length when extended. 17(t. Collapses into two exections cach approx. 24in. Complete with dies and lashings, Ight-weight duralumin construction, dia. at thickest point. 1 Hin. approx., tapering to in. New condition, 32/6, plus 2/-post and packing. TRA.NSISTORS. Mullard Type OC71 available form stock. 40/- post free. AMERICAN INDICATOB UNIT TYFE BC29A. Brand new incorporat-ing of the above tubes. TRANSISTORS. Mullard Type OC71 available from stock 40/e post free. AMERICAN INDICATOB UNIT TYFE BC29A. Brand new incorporat-ing acking, and tested before despatch. Please add 2/6 packing and carrtage for any of the above tubes. TR

Frequencies of the provided of



F.M. !! (Frequency Modulation)

The Jason F.M. Tuner Kit!



This kit has been based on the booklet by Data Publications, price 2/- post free. With each booklet is enclosed our individually priced parts list. The construction and alignment of this tumer are no more augment of this tuner are no more difficult than a normal medium wave tuner. It is highly sensitive and free from drift. Incorporates 4 valves type 6AM6 and 2 specially graded G.E.C. Crystals. The kit supplied includes drilled chassis with hung conductors real exciting the different tuning condenser, scale calibrated in megacycles, and attractive bronze stove enamelled front plate already mounted (as illustrated) front plate

mounted (as illustrated) front plate size $\sin \times in.$, chassis size $7in. \times 4\frac{1}{2}in. \times 1\frac{1}{2}in.$ N.B. The standard model is at present operating satisfactorily up to 80 miles from Wrotham. Our price for the complete standard kit is $\frac{1}{2}(15)$ - only ! Plus $\frac{2}{6}$ D. & D. Fringe area model including extra valve, coil, etc. (results could be expected up to 150 miles from Wrotham!), is $\frac{1}{2}7/15/$ -, plus $\frac{2}{6}$ D. & D. The Standard Model Tuner can be supplied ready built, aligned, tested and manufactured by the Jason Motor and Electronic Company at a price of $\frac{1}{2}15/17/$ -, purchase tax paid.

N.B.—THESE TUNERS ARE BEING DEMONSTRATED AT 18 TOTTEN-HAM COURT ROAD.

F.M. AERIALS. Indoor two-element type by Lumex. Brand new 11/6 each only, plus 2/- postage and packing. Other types available.

F.M. POWER PACK KIT.—We can now supply complete kit for power pack suitable for either of the above F.M. tuners or any other similar type. Price for the complete kit is 42/- only, or 52/6 for ready assembled unit. This pack is extremely small incorporating valve rectifier type 6X4 and built on chassis size only $6in \times 4in \times 13$ in. Optional extra for power pack, Builgin Octal Plug 2/3.

		ME	TERS	
F.S.D.	Size	Туре	Fitting	Price
50 microamp	D.C. 2in.	M.C.	R.P.	
50 microamp	D.C. 2+in.	M.C.	F.R	
100 microamp	D.C. 2+in.	M.C.	F.R	
500 microamp	D.C. 2in.	M.C.	R.P.	13/6
500 microamp	D.C. 2in.	M.C.	F.R	18/6
1 mA.	D.C. 2in.	M.C.	F.R	17/6
1 mA.	D.C. 2in.	M.C.	F. Sq	22/6
1 mA.	D.C. 24in.	M.C.	F.R	27/6
1 mA.	D.C. 2+in.	M.C.	Desk Type	30/-
5 mA.	D.C. 2in.	M.C.	F. Sq.	7/6
10 mA.	D.C. 24in.	M.C.	R.P.	8/-
10 mA.	D.C. 21in.	M.C.	F.R	10/-
50 mA.	D.C. 2in.	M.C.	F. Sq.	8/6
150 mA.	D.C. 2in.	M.C.	F. Sq	7/6
200 mA.	D.C. 21in.	M.C.	R.P	10/-
1 amp.	R.F. 2+in.	Thermo	R.P	10/-
3 amp.	R.F. 2in.	Thermo	F. Sq	6/
5 amp.	D.C. 2in.	M.C.	F. Sq	13/6
6 amp.	R.F. 21in.	M.C.	Thermo F.R.	7/6
20 amp.	D.C. 2in.		R.P. (with shunt)	10/6
25 amp.	D.C. 21in.	M.L.	F.R	6/6
30 amp.	D.C. 21in.	M.L	F.R	12/6
15 volt	A.C. 21in.	M.I.	F.R	10/-
20 volt, 5 mA.	D.C. 24n.	M.C.	F. Sq	7/6
15-0-15 volt	D.C. 21in.	M.C.	F.R	
150 volt	D.C. 2in.	M.C.	F.R	15/-
300 volt	A.C. 21in.	M.C.	F.R	351-
R.P. == Round	Projection. M	$\mathbf{C} = \mathbf{M}$	oving Coil. Thermo = Thermo-co	unled
F. Sq. = Flush	Square. F.R.	= Flush	Round, M.I. = Moving Iron.	-p
			.C., at 8/6, also 5 mA. by Westing	house

HIRE PURCHASE

HIRE PURCHASE We are pleased to announce advan-tageous bire purchase facilities on any single ltem over £5. Ask for details, mentioning what you are interested in. We recret we cannot extend this facility to kits.

nitreested in. We regret we cannot extend this facility to kits. R1155A RECEIVERS guaranteed ser-viceable in original packing cases, 27/19/6. Fully assembled Power Pack and output stage, to plug straight into R1155 for A.C. 200/250 volis at 79/6. We have a few brand any R1185 for A.C. 200/250 volis at 79/6. We have a few brand any R1185 for Taylor and the straight into Packar a few brand any R1185 for Taylor and the straight and R1124 RECEIVER UNIT. Coverage 910/- packing and carriage. R1124 RECEIVER UNIT. Coverage 910/- 1 each 8D2, 15D2 and 4D1--912, 1 each 8D2, 15D2 and 4D1--912, 1 each 8D2, 15D2 and 4D1--912, 1 each 8D2, 15D2 and 4D1--oulty plug 3/6 packing and postage. RECEIVER TYPE 25/73. (The receiver section of R1196). Supplied complete with full data for conversion to 3-wave superbet receiver. Unit is complete with 6 valves 2-EF39, 2-EF36, FK32 and PEC33, also standard 1F.T's 465 Kc/s. Price 27/6 plus 2/6 P. and P. TR196 TRANSMITTER PORTION. We can also supply the transmitter por-tion of the above receiver incorporating valves, EL32, EF50, CVS01. Type 600 relay transformer, colls, switches, etc. Limited quantity at 12/6 only, plus 2/6 P. and P. CO-AXIAL CABLE. Standard 80 ohms.

Price only 30/- each. ALL these units Post Free ! LF. TRANSFORMERS SPECIAL OFFER. All iron-cored 465 Kc/s. By Invicta --- Cylindrical 24in.x13/in. diam., 8/6 pr. Also our own special uitra midget size 13/n.x13/iloin.x13/ 16/in. Only 9/9 pr. By Wcarite. Type 501 and 502 12/6 pr. M800 12/6 pair. AMERICAN CONTROL UNIT C58/ APTI. Box measures only 5/in.x34/in.x 2/in. Incorporating 2/is. round 0-1 mA. meter 200 ohm pot. 2 toggle switches, indicator lamp, etc. Price 22/6 post free. HEADPHONES. Brand new. ex-Govt., by S. G. Brown. Type CLR. Low resist-ance, 7/6 per pair. Type CHR high resistance. 12/6 per pair. No. 38 TRANSMITTER/RECEIVER WALKIE-TALKIE. Range approx. 5 miles. Coverage 7.4-9 Mc/s. The set only complete with valves at 30/-, in very good condition.



Valve line-up, 6V6GT, 6SG7, meial 6X5GT, Negaive feedback, Built on stove enamelled steel chassis, measur-ing only Sinx Xain. X lain. Four en-graved cream knobs are included in the price of the complete Klit with all necessary practical and theoretical diagrams, at £4/5/. only, plus 21 diagrams, at £4/5/. post freel-bid, man dpost, of Instruction Book, This illustrated, for 1/-, post free-bid, tested, and ready for use at \$2/5/-, plus p. and p. Hearing is believing !

The R.E.P. ONE-VALVE BATTERY RECEIVER KIT. Simple one-valve all dry battery receiver for head-phones, easily built in one evening. All required components including headphones, can be supplied at inclu-sive cost of 42/- plus 2/- p. and p. Operated by Ever-Ready B114 type battery available separately at seven details available separately at 9d. plus 3d. post.

T.S.L. ELECTROSTATIC LOUD-SPEAKERS 1 A much-wanted need in High Fidelity reproduction! Model LSH75. Size only in.x3in.x4in. Weight 1402, only. Capacity 800 pf. DC. voltage, 60 volts max. effective. Test voltage, 60 volts max. effective. Test voltage, 60 volts max. effective. Test voltage, 60 volts production Model LSH100. Size Sin.x4in.X4in. Capacity 1100 pf. Response identical to LSH75. Weight 3402. Price 21/-, plus 1/- p. and p. Fitting an electro-static speaker to an ordinary loud-speaker system merely entails the use of two condensers and two resistors. These speakers have a high efficiency in the range of 5,000-20,000 cycles, and are a must for F.M., high quality recordings, and T.V. sound 1 Each speaker is supplied with full technical data, response curve. and wiring diagram. data, re diagram.

PLAYING DESK! Two-speed 33 and 78 t.p.m. player by famous manufacturer. Complete with turn-over crystal pick-up. Already mounted on platform, ready to use, £5/19/6 only, plus 5/- P. and P.





Carrying cases in black leatherette finish. Carrying cases in black leatherette finish. An extremely well-made case with chrome locks and corner-pieces for extra strength. This cabinet will house any 12in. Hi-Fi speaker, but can be put to a number of uses. Front panel and lid are removable. Size 184 in.x 104 in.x 164 in. high, 47/6, plus 5/- post and packing. N.B. To the many previous purchasers of this cabinet at 55/- we are now no longer able to supply the baffle with cabinet. Thus the reduction 1 EABC80

EBC41 10/-

EBF8011/6

ECC81 9/-

ECC82 9/-

ECC83 9/-

ECH4211/6

ECH8111/6

ECL8011/6

EF80 10/6 **PL83**

EF85

EF89 10/-

FB41

EB91

10/-

LATEST IMPORTED F.M. COMPONENTS UT.340. A self-contained V.H.F. front end Unit incorporating a grounded grid amplifier, mixer oscillator (ECC85) and first I.F. amplifier. Completely wired and tested. 59/0. oscillator (ECC85) and first I.F. amplifier. Completely wired and tested, 59/9. UT.341. As above but with base-plate and 2-gang condenser incor-porating 1.3 reduction drive. Supplied pre-aligned, 95/5. TA.350. 6-button Coll Pack for long, med. and short waves, gram and off, together with a F.M. position which incorporates switch-ing for change over from A.M. to ing for change over from A.M. to F.M. Designed for use with UT.340 or UT.341, 85/-. Ratio Discriminator Colls, URF

10/- cach. 10.7 mc/s. I.F. Trans., UF376, 7/-

each. AM/FM. We are now demonstrating the Chapman all wave FM/AM Tuner at £32/10/- tax pald. For those unable to call, illustrated literature is available. H.P. terms \$8/10/- deposit, 12 monthly pay-ments of 44/-. Also FM Tuner model FM81 by Chapman at £21. Model FM85 by Armstrong, also £21. H.P. Terms available. Terms available.



THE "SUPERIOR" FOUR KIT. Our new four-valve receiver. A.C. mains, 200/250 v. M. and Long waves. As with our very successful "Economy Four" all required components are supplied. Valve line-up: 2 & SG7, 6 X5GT and 6 V6GT. Chassls ready drilled. Cabinet size, 104 in. X loin. wide. Maximum depth at base Sin. tapering to 34 in. at top. Sloping front. Very attractively finished in light wainut and peach. Each component brand new and tested prior to pack-ing. Complete instruction booklet with practical and theoretical dia-grams is provided. Booklet available at 1/6 post free. Our price for com-plete kit. 56/9/6 19 Hease add 2/6 pack-ing ad carriage. If preferred, we can pusply Cabinet Assembly only, com-prising Cabinet and bracket wave-change switch, dial, pointer, drum pulleys, drive spindle, drive spring and carriage. N.B.-Our kits are even sup-lied with sufficient solder for the job.

VALVES We have perhaps the most up-to-date valve stocks in the trade. A stamp will bring complete list but the following is a selection only of brand new imported valve types, fully guaranteed. Purchase Tax Paid.

EL41 10/6 PY81 10/-

9/6

10/6

91-

8/6

81-

9/6

8/6

9/--

8/6

7/6

PY83 11/6

UBC41 10/6

UCH4211/6

UF41 10/6

6A05

6BA6

EL84 11/6 PY82

(small) 12/6 UL41

EZ40 8/6 UY41

PCF8212/6 6AU6

PL81 13/6 6BE6

10/6 PY80 10/6 etc., etc.

11/6 6X4

7/6 EM80 9/-7/6 EY51

EY51

EZ80 8/6

ECC8510/- PCF80 12/6 6AT6

EF41 10/6 PL82 10/6 6BW6

(large) 11/-

PCC84 12/6

N.B. All our T.R.F. Kit circuits now include specially wound Denco "Maxi-Q" colls on polystyrene formers, improved performance ! Price remains the same.

THE "ECONOMY FOUR" T.R.F. KIT A three-valve plus metal rectifier receiver. A.C. mains 200/250 v. Medium and Long waves. We can supply all required compo-ments right down to the last nut and bolt. Valve line-up 6K7 617 and 6V6. Chassis ready drilled—Cabinet size 12in. long by 6in. Bakelite, or wooden. wainut finish cabinet. Compiete Instruction booktet with practical and theore or wooden. wainut finish cabinet. Deprice £5/10/- compiete—Remember this sail is being demonstrated at our shop premises We proudy claim that our fully llustrated instruction booktet is the most comprehensive available for this type of receiver —Booktet available at 1/6 post free. This is allowed if kit is purchased later. Please, 216 packing and carriage for complete kit. THE "ECONOMY FOUR" T.R.F. KIT



Booklet available at 1/6 post free. This is allowed if kit is purchased later.
 Please, 2/6 packing and carriage for complete kit.
 THE R.C. GRAM REPLACEMENT CHASSIS KIT
 To meet the very great demand for this type of receiver, we have produced this unit. For Long, Medlum and Short Waves. Valve line-up: 6K8 Frequency changer, 6K7, LF. Amplifier, 6Q7 ist Audio Detector and A.V.C. 6V6 Output, 6X5 Full-wave rectifier. For A.C. mains 200/250 volts. 4 watts output. Excellent 200/250 volts. 4 watts 200/250 volts. 4 volts 200/250 vol

ARMSTRONG F.C.48. Their very latest high quality replacement chassis having provision for F.M. feeder unit, 8 valves, 4 wavebands. Independent bas and treble with unique thermometer visual indicator. Ready for use £23/18/-plus 5/- package and postage or £5/18/- deposit and 12 monthly payments at 33/9. Illustrated leaflet available.

DULCI RADIO/RADIOGRAM CHASSIS. All latest models including F.3 and F.3 push-pull are in stock. Cash or H.P. Ask for illustrated leaflet. COLLARO 2010. Transcription motor with Studio Pick-up. This very popular unit can now be supplied from stock. £18/5/3 cash or 95/3 deposit, and 12 payments of 25/8.

London's largest selection of Amplifiers, Recording equipment, etc., etc.



THE R.C. RAMBLER ALL-DRY DRTABLE KI Ful assembly details with practical and theoretical diarrams can be supplied at 1/6 post free. This rully professional 4-valve supplies at -all dry-for medium and long waves. A cream plastic loop panel, with dial engraved in red and green and the very imposing appear-ance of this model which is housed in an altractive cream and grey leatheretic covered attache-case type cablicat; measuring only 9/n. X 7/in. X 5/in. Weight less batteries 41b, with batteries 64b. This set really has everything ! Built-in frame aerial, high quality, extremely sensitive, and very adequate volume from the 5/n. Speaker. Valve line-up 3V4, IR5, IS5, IT4. Also the re-quired components, exactly as specified, including cabinet, can be upplied from stock at the special inclusive price of £7/7/- plus 2/6 , and p. (less batteries). Uses Ever-Ready 90 v. H.T. type B126 at 9/3. Also L.T. 1.5 v. A.D. 35 at 1/4.



RAMBLER MAINS UNIT! At last we are able to offer our special mains units kit for using our popular all-dry "Rambler" on A.C. Mains. Complete kit, which when assembled fits snugly into battery compariment, can be supplied at 47,67, plus 1/6 packing and postage. Price includes all required components, and ful assembly instructions. N.B.—This metal box measuring Tin X211. I have a supplied with the super-transformer of the super-supertransformer of the super-supertransformer of the super-transformer of the supertransformer of the super-transformer of the supertransformer of the super-transformer of the supertransformer of the supertransfor



SUPER-COLLITY 6-VALVE RADIOGRAM CHASSIS Very limited quantity by Britain's leading quality manufacturers. 3 wavehand, superhet, valve lite-up BEC41, Com-bened Teke and present and AF, amplifier madio and Gram. Employs a special circuit for gramophone pre-amplification. Large class dial horizontal tuning measuring lin. X3iin. Chassis measurer-ment: 14X-9X-8in. This is a superior thassis designed to sell originally in a Radiogram costing £79. Our price is 212/19/6 only, tax paid, plus 5/- packing and carriage. We will gladly demonstrate lis chassis or any other working item from our stocks, to personal callers !





deep. Price £9/19/6 plus 10/- p. and p. H.P. terms available.



18, Tottenham Court Road, London, W.I.

RADIO

YNE

5/6 4/11

42	
SELENIUM RECTIFIERS LT. Types H.T. Type H.W. 2/6 v. \fracchi a.h.w. 1/9 2/6 v. \fracchi a.h.w. 2/9 250 v. 50 mA 5/9 250 v. 80 mA 7/9 F.W. Bridge Types 250 v. 150 mA 6/12 v. 1 a. 6/12 v. 2 a. 1/9 300 v. 275 mA. 12/11 CO-AXIAL CABLE. 75 ohms \fractin., 7d. yard. Twin screened feeder, 10d. yard. 3ud. SILVER MICA CONDENSERS. 5, 10, 15, 20, 25	MAI Prim FUL 250- M 350- 250- 250- 250- 250- fc
SILVER MICA CONDENSERS. 5, 10, 15, 20, 25, 30, 35, 50, 100, 120, 150, 180, 200, 230, 300, 330, 400, 470, 500, 1,000 pfd. (.001μF), .002 mfd. (2,000 pfd.). All at 5d. each, 3/9 dozen one type.	300- 300- 0- 350-
$\begin{array}{c ccccccccccccccccccccccccccccccccccc$	3500 0- 3500 3500 5 4255 4255 4450 2500 2500 2500 2500 3500 00 3500 00 3500 00 3500 2000 2000
WIRE WOUND POTS: 20 ohms, 500 ohms, 5K, 20K, 100K (medium length spindles), 2/9. 220 ohms, 2K, 10K, 20K. Preset type, 1/9 each.	THE
VIBRATORS. Wearite 12 v. 4 pin. Non- synchronous, 6/9. Oak 2 v. 7 pin, synchro- nous, 7/9. EX GOV. E.H.T. SMOOTHING CONDENSERS .25 mfd., 2,500 v. Blocks	Acrece
1.5 mfd., 4,000 v. Blocks 5/9 EX GOVT. METAL BLOCK PAPER CONDENSERS 6-6 mfd. 450 v 5/9 2 mfd. 800 v 1/9 6-6 mfd. 450 v 5/9 4 mfd. 500 v 2/9 8 mfd. 500 v 5/9 4 mfd. 1,000 v 4/3 8-8 mfd. 500 v 5/1 4 mfd. 1,500 v 4/9 15 mfd. 500 v 5/1 4 mfd. 1,000 v 4/3 8-8 mfd. 500 v 5/1 4 mfd. 1,000 v 4/3 8-8 mfd. 500 v 7/9 4 mfd. 400 v. plus 2 mfd. 250 v	valv for is diag rece incl bak
4 mfd. 400 v. plus 2 mfd. 250 v 1/11	
 4 mfd. 400 v. plus 2 mfd. 250 v 1/11 EX GOVT. VALVES. VR137 11d., EA50, EB34, 12H6, 9d. EX GOV. UNITS, type RF26 in original scaled cartons 39/6. Transmitter Receivers type TR9D complete with all valves 45/-, Carr. 6/6. 	P.M. 6 ¹ / ₂ ir 16/1 with
EX GOVT. VALVES. VR137 11d., EA50, EB34, 12H6, 9d. EX GOV. UNITS, type RF26 in original scaled cartons 39/6. Transmitter Receivers type TR9D	P.M 6½ir 16/1

HEAVY DUTY BATTERY CHARGER For normal 200/250 v. A.C. mains input. To charge 12 v. battery. Variable charge rate of up to 10 amps. Fitted Meter and Fuses. Guaranteed 12 months. Carr. 10/-. £6/19/6.

OIL FILLED BLOCK CONDENSERS

Bryce 11-7 mfd. 500 v. New unused Govt. surplus, only 5/9 each.

H.T. ELIMINATOR AND TRICKLE CHARGER KIT with louvred crackle finished case. Mains input 200-250 v. Output 120 v. 40 mA., and 2 v. $\frac{1}{2}$ a. Price with circuit, 29/6. Or in working order, 37/6.

R.S.C. TRAP	ISFORMERS
FULLY GUARANTEED, INTER	LEAVED AND IMPREGNATED
MAINS TRANSFORMERS Primaries 200-230-250 v. 50 c/s. FULLY SHROUDED UPRIGHT MOUNTING 250-0-250 v. 60 mA. 6.3 v. 2 a., 5 v. 2 a., Midget type, 24-3-3in. Midget type, 24-3-3in. 100 mark for the state of the s	FILAMENT TRANSFORMERS Primaries 200-250 v. 50 c/s. 0-4-6.3 v. 2 a. 7/9 6.3 v. 1.5 a. 5/9 0-2-4-5-6.3 v. 4 a. 16/9 6.3 v. 3 a. 8/11 6.3 v. 6 a. 17/6 12 v. 1 a. 7/9 12 v. 3 a. or 24 v. 6.3 v. 2 a. 17/6 CHARGER TRANSFORMERS All with 200-230-250 v. 50 c/s. Primaries: 0-9-15 v. 100-230-250 v. 50 c/s. Primaries: 0-9-15 v.
250-0-250 v. 100 mA., 6.3 v. 6 a., 5 v. 3 a.,	11 a., 11/9; 0-9-15 v. 3 a., 0-3.5-9-17 v. 4 a., 18/9.
for R1355 conversion	0-9-15 v. 5 a., 19/9; 0-9-15 v. 6 a., 23/9.
300-0-300 v. 100 mA., 6.3 v. 4 a., 5 v. 3 a 23/9 300-0-300 v. 100 mA., 6.3 v. 4 v. 4 a., c.t., 0-4-5 v. 3 a	ELIMINATOR TRANSFORMERS Primaries 200-250 v. 50 c/s. 120 v. 40 mA. 7/11 130 v. 50 mA., 6.3 v. 3 a. 14/9 120 v. 40 mA., 5-0-5 v. 1 a. 14/9 90 v. 15 mA., 6-0-6 v., 250 mA. 9/11
350-0-350 v. 150 mA., 6.3 v. 4 a., 5 v. 3 a 33/9	OUTPUT TRANSFORMERS
350-0-350 v, 150 mA., 6.3 v. 2 a., 6.3 v. 2 a.,	Midget Battery Pentode 66:1 for 3S4, etc 3/6
5 v. 3 a	Small Pentode, $5,000\Omega$ to 3Ω $3/9$ Standard Pentode, $5,000\Omega$ to 3Ω $4/9$
4 a., c.t., 5 v. 3 a., suitable Williamson	Standard Pentode, $5,000\Omega$ to 3Ω $4/9$ Standard Pentode, $8,000$ to 3Ω $4/9$
Amplifier, etc. 49/9 450-0-450 v. 250 mA., 6.3 v. 6 a., 6.3 v. 6 a., 5 v. 3 a. 69/6 TOP SHROUDED DROP-THROUGH TYPE	Battery Pentode, 10,000 ohms to 3 ohms. 4/9 Multi-ratio 40 mA. 30:1, 45:1, 60:1, 90:1,
TOP SHROUDED DROP-THROUGH TYPE	Class B Push-Pull
250-0-250 v. 70 mA., 6.3 v. 2.5 a	Push-Pull 8 Watts 6V6 to 3 ohms \dots 8/9 Push-Pull 10-12 Watts 6V6 to 3 Ω to 15 Ω .
260-0-260 v. 70 mA., 6.3 v. 2 a., 5 v. 2 a 16/9	sectionally wound
350-0-350 v. 80 mA., 6.3 v. 2 a., 5 v. 2 a 18/9 250-0-250 v. 100 mA., 6.3 v. 4 a., 5 v. 3 a 22/9	Push-Pull 10-12 Watts to match 6V6 to
300-0-300 v. 100 mA., 6.3 v4 v. 4 a., c.t.	$3-5-8 \text{ or } 15\Omega$ Push-Pull 15-18 Watt, sectionally wound,
0-4-5 v. 3 a	6L6, KT66, etc., to 3 or 15 ohms
350-0-350 v. 100 mA., 6.3 v. 4 a., c.t., 5 v. 3 a. 350-0-350 v. 100 mA., 6.3 v4 v. 4 a., c.t.,	Push-Pull 20 Watt high-quality sectionally wound, 606, KT66, etc., to 3 or 15Ω 47/9
0.4-5 v. 3 a	SMOOTHING CHOKES 11/9 250 mA., 3 H., 100 ohms 11/9 150 mA., 7-10 H., 250 ohms 11/9 100 mA., 10 H., 150 ohms potted 9/9 100 mA., 10 H., 200 ohms 8/9



and the second s	and the second s		and the second se	-
	7			Contra L
	There			
		111	State States	
Contraction of the local division of the loc			and a state of the	A. Law
	UNR -		THE .	
4/9				300-

M. SPEAKERS, All 2-3 ohms. 64in. R.A. 13/9. n. Plessy with 5,000 ohm output transformer, 11. 8in. Rola Heavy Magnet, 19/9. 10in. Rola h Trans., 29/6.

BATTERY CHARGER KITS. For mains



.C.

to charge 6 v. or 12 v. battery at 4 a., 49/9. **ABOVE KITS CONSIST** OF GREEN CRACKLE LOUVRED STEEL CASE, MAINS TRANS-

RMER, FULL WAVE METAL RECTIFIER, FUSES, FUSE-HOLDERS AND CIRCUIT. Any type assembled and tested for 6/9 extra.

R.S.C. 6 v. or 12 v. BA For normal A.C. mains input 200-230-250 v., 50 c/s. Selector panel for 6 v. or 12 v. charging. Variable charge rate of up to 4 AMPS. Fused, and with ammeter Well BATTERY CHARGER and with ammeter. Well ventilated metal case with 0 attractive crackle finish. Guaranteed for 12 months, 69/6. Carriage 2/6.

and the second second	All 230 v. 50 c/s. input, 48 v. 1 a.	
	8.8 v. 4 a.	9/9
2013	978 v. 200 mA.	7/9
Non services	Carriage on following types 5/-	extra.
	0-11-22 v. 30 a,	72/6
	16-18-20 v. 35 a	79/6
Let		25/9
and the second sec		27/9
and the second s	300-0-300 v. 150 mA., 610-0-610 v. 150 mA.,	
	1,200 v. 250 mA.	29/6
A.C. Mains	400 v. C.T. 150 mA. 4 v. 5 a., 6.3 v. 6 a.,	
 allocations int. 	63 4 0.60 4 4 60 4 4 60 4 4 20	

EX GOVI. AUTO TRANSFORMERS	
15-10-5-0-195-215-235 v. 500 Watts	27/9
Double wound 10-0-200-240 v. to 10-0-275-	
295-315 v. 1,000 watts	69/6
Double wound 0-110-240 v, to 0-130-140-	
150-160-170 v. 1,500 watts	69/6
Carriage on any of above 5/- extra.	

EX GOVT. SMOOTHING CHOKES		
250 mA., 10 H., 50 ohms		14/9
250 mA., 10 H., 100 ohms		14/9
250 mA., 3 H., 50 ohms		8/9
150 mA., 10 H., 50 ohms		10/11
100 mA., 10 H., 100 ohms, Tropicalised		6/9
100 mA., 5 H., 100 ohms, Tropicalised		3/11
50 mA., 50 H., 1,000 ohms, Potted	12	8/11
90/100 mA., 10 H., 100 ohms, Potted		8/9
50 mA., 5-10 H.		2/9
L.T. type 1 amp.		2/9
		/-

SPECIAL OFFER

Potted Mains Transformer, (Ex New Equip.), Primary 0-10-80-180-200-220-240 v., 50 c/cs. secs, 250-0-250 v. 60 mA, 6-3 v. 2a., 5. v. 2a. Size approximately $3\frac{1}{2} \times 3 \times 4\frac{1}{2}$ in. ... 10/11

CHASSIS

CHASSIS	
18 s.w.g. undrilled alu- minium amplifier type (4-sided). 14in.×10in.×3in. 7/11 16in.×10in.×3in. 8/3	16 s.w.g. aluminium receiver type, 12 $in. \times 8in. \times 2\frac{1}{2}in. 5/3$ 16 $in. \times 8in. \times 2\frac{1}{2}in. 7/6$ 20 $in. \times 8in. \times 2\frac{1}{2}in. 8/11$
$\begin{array}{c} 18 \text{ s.w.g. aluminium receiver type.} \\ 6in. \times 3\frac{1}{8}in. \times 1\frac{1}{2}in. 1/11 \\ 7\frac{1}{8}in. \times 4\frac{1}{4}in. \times 2in. 2/9 \\ 10in. \times 5\frac{1}{8}in. \times 2in. 3/3 \\ 11in. \times 6in. \times 2\frac{1}{2}in. 3/11 \end{array}$	16 s.w.g. aluminium amplifier type, 4-sided. 12in.×8in.×2½in. 7/11 16in×8in.×2½in. 10/11 20in.×8in.×2½in.13/6 14in.×10in.×3in.13/6



R.S.C. HIGH FIDELIT watt AMPLIFIER 25 **A4** Hum level 66 D.B. down. Certified total

A NEW DESIGN FOR 1955 HIGH GAIN "PUSH PULL OUT-PUT". BUILT-IN PRE-AMP. TONE CONTROL STAGES. INCLUDES valves, sectionally wound output transformer, block paper reservoir con-denser, and reliable small components. AN INPUT OF ONLY 20 millivolts IS REQUIRED FOR FULL OUTPUT. THIS MEANS THAT ANY TYPE OF MICROPHONE OR PICK-UP IS SUITABLE. Two separate inputs controlled by separate volume controls allow simultaneous use of "Mike" and Gram., or Tape and Radio, etc., etc. Individual controls for Bass and Treble "lift" and "cut". Six negative feedback loops giving total

harmonic distortion of only 0.35% measured at 10 watts. Comparable with the very best designs. SUITABLE FOR SMALL HOMES OR LARGE HALLS, GARDEN PARTIES, CLUBS, DANCE HALLS, etc., etc. For ELEC-TRONIC ORGAN OR GUITAR. For STANDARD OR LONG PLAYING **RECORDS.** Size $12 \times 10 \times 9$ in. For mains A.C. 200-250 v. 50 c/s. Power consumption 175 watts. Outputs for 3 and 15 ohm speakers. The kit is com-plete in every detail. Chassis is fully punched. Easy to follow point-to-point wiring diagrams are supplied. EXTRA HIGH SENSITIVITY, HIGHEST QUALITY for **9 Gns.**

of 24 D.B. Frequency response ± 3 D.B. 30-20,000 c/s. Or assembled ready for use 50/- extra.

H.P. Terms on assembled units. Deposit 26/- and 12 monthly payments of £1. Plus carr. 10/-: Terms to include cover, mike, speakers, etc., on request. Cover as illustrated if required, price 17/6 extra.



BRAND NEW B.S.R. MONARCH 3-SPEED MIXER AUTO-CHANG-ERS. Wilt crystal pick-up and dual point sapphire styll for standard or long playing records. Plays ten 7/In., 10/In. or 12/In. inter-mixed. For A.C. mains 200-250 v. 50 c/cs. Sup-piled in sealed cartons with template and opcrat-deposit and 11 monthly payments 17/6.

A PUSH PULL 3-4 WATT HIGH GAIN ASSEMBLED AMPLIFIER FOR £3/19/6. For mains input 200-250 v. 50 c/s. Complete kit of parts, including point-to-point wiring diagrams and instructions. Amplifier can be used with any type of feeder unit or pick-up. This is not A.C./D.C. with "live" chassis but A.C. only with 400-0-400 v. Trans. Output is for 2-30 nm speaker. Supplied ready for use. £3/19/6. Full descriptive leaflet 6d.

H.M.V. LONG PLAYING RECORD TURN-TABLE COMPLETE WITH CRYSTAL PICK-US (SAPPHIRE STYLUS), Speed 33 r.p.m. BRAND NEW, CARTONED. Only £3/19/6 (approx. half price). Carr. 5/- (for 200-250 v. A.C. Mains).

price). Carr. 5/- (107 200-250 V, A.C. Mains).
R.S.C. A7 3-4 WATT QUALITY AMPLIFIER A highly sensitive 4-valve amplifier using negative feedback and having an excellent frequency response. Pre-amplifier and Tune Control stages are incorpor-ated with separate Base and Treble controls giving (ull one compensation for Long Playing records, Suitable for any kind of pick-up including latest high fiddle types. H.T. of 250 v. 20 mA. and L.T. 6.3 v. 1a. avail-able for supply of Radio Feeder Unit, etc. ONLY 40 millivoits input required for full output. Fully isolated chassis with baseplate. For A.C. mains 200-250 v. 50 cycles, Output for 2-3 ohm speaker. Complete kit of parts with point-to-point wiring diagrams and instructions. Only £3/15/-.

R.S.C. 4-5 WATT HIGH GAIN AMPLIFIER TYPE A5



R.S.C. 4-3 WATL HIGH CALLANE AMPLIFIER TYPE AS A highly sensitive 4-valve quality amplified to be etc. Only 50 millivolts input is re-quired for full output is re-quired for full output is re-quired for full output is re-neads, in addition to all other types of pick-ups and practically all mikes. Separate Base and Trebie controls are provided. These give full long playing record equal-isation. Hum level is negligible being 71 D.B, down-15 D.B, of negative feedback is used. H.T. of 300 v. 55 mA. and L.T. of 6.3 v. 1.5 a. Is available for the supply of a Radio Feeder Unit, or Tape Deck pre-mplifier. For A.C. mains input of 200-230-250 v. 50 c/s, Output for 2-3 ohm speaker. Chassis is not alive. Kit is complete in every detail and includes fully punched chassis (with baseplate), with green erackle finish, and point-o-point wiring diagrams and instructions. Exceptional value at only £4/15/-, or assembled ready for use 25/- extra, plus 3/6 carrlage

COLLARO HIGH FIDELITY MAGNETIC PICK-UPS. High impedance type, Limited number, brand new, boxed and perfect at fraction of normal price. Only 35/-.

COLLARO 3-SPEED AUTO-CHANGERS. New guaranteed units. Fitted "Plug in' crystal plek-up beads for standard or long playing records. Very limited number available at approx. haif price. For A.C. mains 200-230 v. 50 cfcs. Only 27/19/6. Carr. 7/6

DEFIANT RECORD PLAYING TURNTABLE COMPLETE WITH MAGNETIC PICK-UP. Pick-up is high impedance type. Unit is housed in a beaut-ful walnut vencered cabinet of attractive design. For all standard records (78 r.p.m.). Limite Brand new, cartoned, £5/19/6. Carr. 7/6. Limited number.

ACOS HIGH FIDELITY CRYSTAL MICRO-PHONES. Type 22-2. Complete with table stand. Normal price 4 gns. Limited stocks, brand new, boxed £2/19/6.




R.S.C. MASTER INTERCOMM. UNIT. with provision for up to 4 "Listen-Taik Back Units" indi-vidually switched. A high gain amplifier enables speech and other sounds emanating from the rooms containing remote control units to be heard at the master control. Supplied with walnut vencered wood or brown backlite cabinet. Mains input is 200-250 v. 50 c/s. H.T. line 300 v. CHASSIS IS NOT "ALIVE." Ideal for use as "Baby Alarm." Sound amplification 4 watts. Price only £7/15/-. "Listen-Taik Back Unit." in bakelite or walnut vencered cabinet, can be supplied at 35/- each.



ALL DRY RECEIVER BATTERY SUPER-SEDER KIT

BATTERY SET CONVERTER KIT. All parts for converting any type of battery receiver to all mains. A.C. 200-250 v. 50 (c)s. Klt will supply fully smoothed H.T. of 120 v., 90 v. or 60 v. at up to 40 mA. and fully smoothed L.T. of 2 v. at 0.4 a. to 1 a. Price complete with circuit and instructions only 48/9. Supplied ready for use for 8/9 extra.





Large safety factors in every component A.C. and H.T. fuses, punched chassis with baseplate, screened input plugs, 6 valves, and with easy-to-follow point-to-point wiring diagrams. Everything supplied to last nut. Two independent inputs are provided with two associated independent volume controls so that pro-grammes can be mixed together if desired, such as microphone, announcements superimposed on a musical programme, or two independently controlled microphones, or even just gramophone/rafio, fading over from one to the other. Variable base lift and cut with variable troble lift and cut tone controls so futed, giving full long. They are also provided so that uncorrected pick-ups. They are also provided so that the user can alter the tonal value to suit his personal taste and surroundings. Terminals are provided for 3 ohm and 15 ohm loudspeakers. H.T. and L.T. available to the supply of Radlo Feeder Unit. Sto hullivoits input only 200 Frequery response 50-20.000 cycles. Negligible hum and disortion. For A.C. mains input 200/230/250 v. 50 c/s.

COMPLETE Kit of Parts 7 GNS, (carriage 7/6). Supplied, assembled and tested for 45/- extra. Cover as for A4 amplifier 11/6 extra. Ever as for A4 amplifier 11/6 extra. If required. H.P. TERMS on assembled units. Deposit 23/6 and 9 monthly payments 21/-.

9 monthly payments 21/-. FOUR-STAGE RADIO FEEDER UNIT Design of a HIGH FIDELITY L, and M, wave T.R.F. Unit with self-contained heater supply and thorough H.T. decoupling. Only 250-400 v. 15-20 mA. H.T. required from main amplifier. Three valves and Low Distortion Germanium Diode Detector. Flat topped response characteristic, Loaded H.F. colls. Two variable Mu controlled H.F. stages, 3 gang con-denser tuning. Cathode follower output stage. Switch position for Gram. and Gram. input and output sockets, Performance comparable with the best in Feeder Units. For A.C. mains 200-230-250 v. opera-tion. Size 11-6-7kin. Illustration, full set of casy-to-follow wiring diagrams and instructions and Indi-vidually priced parts list 2/6. This unit can be built for only 23/15/-. including Dial and Drive Knobs and every item required.

W.B. "STENTORIAN" HIGH FIDELITY P.M. SPEAKERS. HF1012, 10 watts, 15 ohm (or 3 ohm) speech coil. Where a reality good quality speaker at a low price is required we highly recommend this unit with an amazing performance, £3/17/6.

MICROPHONES, Crystal, hand or Desk type, high fidelity Acos, 50/9. Stand type with base and adjust-able stem, £6/19/6. Both suitable for use with our amplifiers,

GOLDRING MAGNETIC PICK-UPS. Due to a fortunate purchase we can offer these popular high impedance pick-ups. Brand new, boxed, at only 23/9

SEPTEMBER, 1955



109 a 115 FLEET ST

LONDON. E.C.4. Phone: CENTRAL 5812-3-4

145 High Fidelity **RADIO TUNING** AMPLIFIERS UNITS **ASSEMBLED** or A.M. & F.M. DESIGNS Reproduction **KITS OF PARTS** STERN'S" HIGH QUALITY 8-10 WATT AMPLIFIER "STERN'S" 12 WATT "HIGH FIDELITY" Push-Pull A very high quality Unit attractively finished in deep gold with each control clearly identified on the front panel. Comprising a Main Annulifier Chassis and a Remote Control Pre-Amplifier-Tone Control Unit. The remote control int measures only $9 \times 4 \times 2j$ in. and contains four controls, being: Bass-Treble-Volume and a Radlo, Gram, Microphone Switch control It incorporates its own feed-back circuit on the Bass Channel. Loop negative feed-back is remployed on the Having a front panel which is very attractively finished in deep gold, and on which the controls are AMPLIFIER clearly identified. The ideal amplifier for gen-eral home use and for small hails, etg. Price of COMPLETE KIT £7/10/-including Valves and Drilled Chassis, etc. (Plus 2/6 carr. and ins.) We will supply it Completely Built Cha for (Plus 5)-Carr. & Ins.) H.P. Terms 22/10/0 Deposit. 8 months at 19/9. Designed for high quality reproduction on to an output level of 10 wats, having 6V6s in Push-Pull and incorporating negative feedback. It is suitable for use with all of Pick-ups and most types of microphones and the transformer provides for use of 3 and 15 ohm speakers. BREF FEATURES £9/10/back is employed on the Main Amplifier which has a valve line-up of 6J5-6N7-5U4 with two PX25s in push-pull and 6J5 and 68N7 are used in the remote control unit. or the ups and hose operations and the source of a metopolous was even output transformer provides for use of 3 and 15 ohm speakers. BRIEF FEATURES Valve line-up 525, 68N7, 52A, with 6405 in push-pull. The undistorted output level of up to 10 watts is produced from an input of .25 THE COMPLETE KIT IS AVAILABLE FOR (Carr. & Ins. 6/ extra.) £14/0/0 • The £17/0/0 THE COMPLETE UNIT ASSEMBLED AND READY FOR USE H.P. Terms £4/5/- Deposit, 12 Months at £1/3/5. (Carr. & Ins. 7/6 extra.) First class reproduction of Radio (where a Tuning Unit is used) and Record Playing. Separate Bass Boost and Treble Controls provide an excellent range of frequency If it, terms $\Sigma_{A(3)}^{-1}$ deposit, it should at $\Sigma_{A(3)}^{-1}$. (call a line (p) exchanges the magnetic frequency range of the amplifier with this unit shows an excellent response from 14,000 cycles down to 20 oyules, the bass and treble controls allowing independent control of gain at both ends of the frequency range from zero to a gain 0 500. It can be seen, therefore, that ample correction is provided to sult any type of pick-up with any type of recording. Input voltage for maximum output is 70 mV and 6.3 volts at 2 amps, and 30 mA. H.T. Is provided for tuning unit, etc. This Amplifier compares well with the Williamson and similar designs as a fraction of their cost. The complete set of assembly instructions is available for 2/r. control Very satisfactory results are obtained with an average type of high impedance Moving Coil or Crystal Microphone, a clear speech level of approx. 5 watts output . being obtained. being obtained. • Power supplies (117 and LT) are available for a Tuning Unit. • Por operation on A.C. Mains 200-250 volts 50 cycles. THE ASSEMBLY MANUAL is available for 1/- and includes detailed layouts and component Price List. A COMPLETELY ASSEMBLED The NEW "LEAK" TL/10 AMPLI-"HIGH FIDELITY" PUSH-PULL FIER and "Point One" PRE-AMPLIFIER This Amplifier has a maximum output of 10 Amplifier has a maximum output of 10 watts and maintains in every ropect the world renowned LEAK reputation for precision eugineering; fine appearance and fastidious wiring. The Pre-Amplifier will operate from any make or type of pick-up. A continuously variable input attenuator at the rear of the Pre-amp-permits the instantaneous use of crystal, moving iron and moving coll pick-ups. H.T. and L.T. supplies are available for a Radio Tuning Unit. An input attenuator is fitted. B.A.E. for descriptive leallet. AMPLIFICK. Supplied Complete with THE STERN'S DUAL CHANNEL TONE CONTROL PRE-AMPLIFIER UNIT FOR ONLY £13/13/-(plus 7/6 Carr. & Ins.) H.P. TERMS DEFOSIT £3/8/- and 12 monthly payments of 18/10. We are able to offer this equipment at such an attractive price only because of a bulk purchase of PARMEKO TRANSFORMERS, CHOKES and **PRICES** : purchase of PA CHOKES. etc. CHOKES, etc. It is designed for really good reproduction employing two 6F6s in push-puil for approximately 10 watts output. A total of 7 valves are employed, the main Amplifier hwing 6J5-65N7 - two 6F6s and 5 Voit Rectifier and the separate Control Unit, which is identical to that supplied with the 12 Watt "Hi FI" Amplifier described above has types 6J5 and 6SN7. Loop Feedback is employed over the whole of the main Amplifier and the PARMEKO OUTPUT TRANSFORMER ensures really good reproduction. Power take-onf socket is provided for an external Radio Tuning Unit, the POWER SUPPLY AVAILABLE being 200 to 250 Volts at 45 mA. and 6.3 Volts at 14 amps. (a) The COMPLETE AMPLIFIER WITH PRE-AMPLIFIER £28/7/- or £7/2/-Deposit and 12 months at £1/19/-. (b) The TL/10 MAIN AMPLIFIER ONLY: £17/17/-, or £4/7/- Deposit and 12 month t £1/4/9 (c) The "POINT ONE" PRE-AMPLIFIER ONLY: £10/10/-, or £2/12/6 Deposit and 9 months at 19/6. at 14 amps. WHEN ORDERING PLEASE STATE WHETHER FOR 3 OR 15 ohm SPEAKER BARGAIN OFFER ļļ STERN'S AMA WE HAVE BOUGHT THE ENTIRE STOCK OF THE FAMOUS RADIOGRAM CHASSIS **B3PP** RADIO MODEL or arcse Receiver Chassis have undoubtedly proved to be about the most popular and successful yet offered. They are designed to the most modern specification with great attention having heen given to the quality of reproduction which gives really excellent clarity of speech and music or both Radio and Gram. WAVEBAND SUPERHET with VALVE 3 PUSH-PULL OUTPUT Thousands of these successful and very popular Receiver Chassis have been sold for £15/15/- each. WE CAN NOW OFFER THEM FOR £11'19'6 (plus 7/6 carriage and in-urance) THEY ARE THE IDEAL REPLACEMENT CHASSIS FOR THAT "OLD RADIOGRAM." of 17/10. ETC of 17/10.
GENERAL DETAILS
For use on A.C. Mains 100/110 Volts and 200/250 volts.
Employs the latest Valves 6BE6, 6BA6, 6AT6, two B6W6s in push-pull and 6X4 (or similar) Rectifier.
I thas a Mains socket on the chassis for connection to Gram unit.
Incorporates extension speaker and Pick-un sockets. GUARANTEED FOR 12 MONTHS (B.V.A. VALVES 90 DAYS). 900 to 2,000 metres.
 Has four controls: (1) Volume Control with on-off switch. (2) Tone Control (operative on Gram and Radio). (3) with Gram position. (4) Taning Control (Flywheet type drive).
 Negative Feedback is employed over the entire audio stages.
 Excellent reproduction up to approximately 6 wats output.

WILLIAMSON AMPLIFIERS BY GOODSELL These Amplifiers hardly need enlarging upon, being sufficient to say that they have become the accepted standard for quality reproduction by which all others where the accepted standard for quality reproduction by which all others are judged. Two Models are available. BEND S.A.E. FOB ILLUSTRATED Excellent reproduction up to approximately 6 wats output. up sockets. Overall size of Chassis is 11in. × 71in. a Slin, high Dial size $8\frac{1}{2}\ln \times 4\frac{1}{2}\ln$. (A Bronze coloured Dial Escutcheon is SPECIAL Bronze coloured ailable for 4/6.) PRICE REDUCTIONS

SELECT ANY TUNING UNIT (see page 147) and an assembled AMPLIFIER (or a TUNING UNIT, AMPLIFIER and RECORD PLAYER) and we will quote you a REDUCED PRICE for the combined order. H.P. TERMS ALSO QUOTED . . . As an example we offer. (a) STERN'S 8-10 WATT AMPLIFIER and the Model CP34 (or DENCO F.M. TUNER) all assembled for £17/-/- (plus 10/- carriage & insurance). H.P. TERMS. Deposit £5/14/-12 months of £1/0/-9. (b) The above Units with the R.S.R. MONARCH 3-SPEED CHANGER for . . . £26/10/-. H.P. TERMS. Deposit £5/17/-. 12 months of £1/12/5. EQUIPMENT OF THIS NATURE ENSURES "FIDELITY" REPRODUCTION ON BOTH BADIO AND GRAM.

SEPTEMBER, 1955



WIRELESS WORLD

!! A SELECTION OF HIGH QUALITY TUNING UNITS!! THE DENCO F.M.



FEEDER UNIT INCORPORATING AN R.F. STAGE

A 5 VALVE SUPERHET DESIGN having a frequency coverage of 85 to 100 mc/s. This F.M. Receiver is designed to operate with any type of Amplither and most liadlo Receivers. It incorporates R.F.-F/Changer and two I.F. Stages followed by a Ratio Discriminator, the valve line-up being 6AM6 -12AH8-two 6BA6s and 6AQ5. Overall size of asseinbled Chassis 7in.x5jin.x 7in.x5jin.x4jin. high with power supply ahing Circuit Diagram and Component Lay-SUPPLY ALL SPECIFICD COMPONENTS.

Alin. high excluding power supply, or 7in. × 8/in. × 4/in. high with power supply The CONSTRUCTOR'S MANUAL, containing Circuit Diagram and Component Lay-out, etc., is available for 1/8 dn WE CAN SUPPLY ALL SPECIFIED COMPONENTS including Valves and Drilled Chasels for Assembly as Illustrated. 6/13/6 (plus 2/6 carriage and ins.)

WE WILL ALSO SUPPLY IT

- (a) Assembled and Ready for use, excluding Dial.Assembly, £8/17/6.
 (b) Assembled and Ready for use including Dial Assembly (as illustrated). £9/10/ (c) Assembled and ready for use, with Dial Assembly and "Magic Eye" Indicator mounted in centre of Dial, £10/10/-.
 (d) We can also even be the base of th
- (d) We can also supply (a), (b), and (c) with and including an HT/LT Power Supply for an additional £2/17/6. The Supply Unit is also available as a separate Unit, slze 64n, × 3in, × 5in, high. Provides 250 volts at 50 mA, and 6.3 volts at 2 amps.

THE DULCI F.M. TUNER

This Unit will be available early in September. It is a completely self-contained Tuner of outstanding performance providing F.M. coverage and incorporating;— (a) The very efficient GERLER INDUCTANCE type TUNING HEART. (b) Its own Power Supply artangement. (c) PICK UP SOCKEFS for direct connection to Record Player. (d) "Magie Eye" Tuning Indicator. (e) Latest valve line-up-EABC.80, ECC85, two EFS9's, 6x4 (Rectifier) and E.M.80. Complete details of the Tuner are not available at time of going to press but will be to hand early in September—send S.A.E. for leaflet.



SHAFTESBURY PORTABLE AMPLIFIER



Suitable for home use and small Hails. Has matched inputs for both Record Players and Microphone. Also pro-vides for the "mixing" and "fading" of both Gram, and speech as request. COMPRISING

COMPRESING COMPRESING (a) A 4-Valve High Gain Amplifier for use on A.C. or D.C. mains. 200-250 volts with 5 watts output. Incorporating independent Volume Controls for Mike and Gram, either of which can be faded at will, a variable Tone Control and independent Input sockets for Mike and Gram. (b) A Transverse Carbon microphone which obtains its polarizing current rife are necessary.

3.

from the amplifier—no batteries are necessary.
 (c) A 81n. Goodmans P.M. Speaker with the "Ticonal" magnet for first-class reproduction.

THE COMPLETE EQUIPMENT is all contained in the PORTABLE CARRYING CASE £18'0

Having been reduced from £30/9/-. HIRE PURCHASE TERMS DEPOSIT £4/10/- and 12 monthly payments of £1/4/9.

A DUAL-CHANNEL PRE-AMPLIFIER and

TONE CONTROL UNIT

TONE CONTROL UNIT Attractively finished in "Old Gold", and providing full control of BASS and TREERLE in conjunction with a main volume control. It can be used with any amplifier and with any pick up, the range of frequency control provided by the unit affording angle compen-ation for all types of pick ups and all matures of recordings, i.e., English, Amorican and long playing without recourse to pick up correction. The extreme freekbility of the hass and treble control is such that the level of bass and treble can be set to suit any conditions irrespective of the rolume output of the amplifier. Response characteristics are eitern in 12 watt amplifier and can be accommodiated either on or away from the main amplifier, i.e., on the front panel of a cabinet or any other position. Their einduding affield chassis, vaires (68). and GJD, S216(9). Complete assembly data are available separately for χ_{i^+} . Com-pictly assembled and ready for use, $2515i^+$.



"STERN'S" MODEL CP3G/AM 3 WAVEBAND SUPÉRHET TUNING UNIT

A highly sensitive A.C. Mains Tuning Unit providing for excellent reception of stations on the short wavebands (16-50 metres) medium waveband (200-550 metres) and the long wave-band (200-2,000 metres). Vaive line-up: 6KSG (Frequency Changer), 6KK7g (I.F. Amplifier), 6Q7g (Detector, A.V.C. and 1st A.F. Amplifier), and 5Z4g (rectifier).

(rectifier). A gramophone position is incorporated with the wavechange switch. This tuner is normally supplied with four controls—Tuning. Volume, Tone and the Wavelength Switch. (Tone and Volume Operate as both Radio and Gram.)—Duilty our Amphifer already has the Tone and Volume Controls we can omit both. When ordering please state what is required. O verall chassis dimensions are 12in.×84in.×81n. including the full vision dial. Size 84in.×44in. Price completely assembled and including boult-in power supply £10/10/-. H.P. Terms. Deposit £3/10/-, 8 months at 19/9. Price completely assembled excluding Power Supply £9. Carringe and Insurance 7/6 extra. (Dial Escutcheon 1s 4/6 extra.)



"PERSONAL SET" BATTERY ELIMINATOR



A complete Kit of parts to build a Midget "Aldry" Battery Eliminator, giving approx. 69 voits at 10 mA. and 14 voits at 250 mA. This eliminator is for use on A.C. mains and is suitable for any 4-valve Superhet Receiver, requiring H.T. and L.T. voitage as above, or approx. to 69 voits. The Kit is quite easily and quickly assembled and is housed in a light aluminium case size 4 fin. xljin. xljin. Price of complete Kit with easy-to-follow assembly instructions, 42/6. In addition we can offer a similar COMPLETE KIT to provide approx. 90 voit sat 10 mA, and 1.4 voits at 250 mA. Size of assembled unit 7in. x2jin. xljin. Price 47/6.

Price £9/9/-. VALRADIO TUNER. A turret type Converter (without case) for direct incorporation into au existing T/V receiver. In this instance it is essential that, when ordering, we are advised of either the I.F. frequency or the make and model number of the T/V receiver. Frice £6. YOU CAN BUILD A COMPLETE PORTABLE RECORD PLAYER £11/9/6

The Controls on the Unit are;— (a) Station Selector Switch which immediately selects either Transmi¹ting Station. (b) An $0.n-0.0^{16}$ Switch which also switches the T/V Receiver on or off. (c) Band III Station Tuning Control.



(plus 10/- carriage and insurance) or separately CASE ONLY £1/5/- (plus 7/6 carriage and Insura

CASE UNLY 2.173/- Club // 0 Cerriage and The Portable Case is robustly constructed and finished in good quality grey resize. It will accommodate the R.C.54 Autochange and a small amplifier. The case is physically undaranged but the outer and internal covering are solied. The MODEL R.C.54 is Collarv's latest 3-speed "mixer." Autochanger incorporating the famous Studie "O "" Crystal Pick Up. These offered'are not physically damaged but were subjected to dampness and need throughly cleaning. It will be understood that they are not covered by a susrantee, but WE ENSURE THAT EACH AUTOCHANGEE IS WORKING SATISFACTORILY BEFORE WE SUPPLY. We can also offer a 3 valve A.C. MAINS AMPLIFIER complete with P.M. SPEAKER for 24/10/- (plus 5/- carr. and ins.). This will fit the Amplifier compartment of the above Portable Case and is designed to produce approx.3 wates from a 6K6 output value. It incorporates separate TONE and VOLUME CONTROLS, and a pilot indicator lamp. Accordingiv a complete sortable record glaver can be made up for £11-9-6

Accordingly a complete portable record player can be made up for £11-9-6



147





Well known Radio & T.V. firm require highly qualified man as Service Manager. The company consider this a highly responsible position and the appointed man will join the Management team.

Essential qualifications are:-

- 1. Good education, manner and personality.
- 2. Outstanding technical ability.

3. Wide experience in business management.

If you can SELECT, CO-ORDINATE, and ENCOURAGE all levels of staff and have the ability to ORGANISE & CONTROL a business then you are invited to write for further particulars and application form.

Apply Box No. 5523



148

Britain Best Buy

RECEIVER R1132A covers 100-124 Mc/s with variable tuning. Ideal for conversion to F.M. Complete with II valves and circuit diagram. Brand new condition. Requires external power supply. Regret owing to limited number these are only available for callers. Price 65/-.

COMMUNICATION RECEIVER

PCR2 ex-government surplus manu-Line-up: RF-EF39, FC-X61, 2 IF's-EF39, Det., AVC, Ist AF-EBC33, Output 6V6. In black case size 17½in. X 91in. X 8in., with crackle front, illuminated calibrated dial, fly wheel tuning, aerial trimmer. Requires power supply and low impedance speaker. In first class condition, complete with all valves, £4/19/6 plus 10/6 carriage. SPECIAL OFFER—can be supplied with built-in A.C. mains power pack, fully re-aligned and tested for £3 extra.

RECEIVER 25/73 (TRII96) superhet receiver with 465 kc/s I.F.s. Complete receiver with 465 kc/s I.F.s. with all valves-2-EF39, I-EK32, 2-EF36, I-EBC33. BRAND NEW with full conversion data. Price 30/- plus 2/6 post.

COMMUNICATIONS RECEIVER ADMIRALTY TYPE B.28 (MARCONI CR.100). Valve IIne up 2 RF, F.C. separate local Osc., 3 I.F.s. 2nd Det., Output, B.F.O. and rectifier. Self contained power supply 200/250 volts A.C. So c/s. Variable selectivity (crystal filter). 6,000, 3,000, 1,200, 300 and 100 cycles. Frequency coverage 60 kc/s to 30 Mc/s in six ranges, continuous except for gap between 420 to 500 kc/s. Size I6in. X 13½in. X 12in. Weight 82 lb. The set for the serious operator. Thoroughly overhauled in superb condition, complete with new valves and air tested prior to despatch. A real bargain at only £30 plus £1 carriage. COMMUNICATIONS RECEIVER

TRANSMITTER TYPE 12. Frequency coverage 1.2 to 17.5 Mc/s in four bands. M.O., Buffer, P.A., 2 stage Modulator, built-in stabilised A.C. mains power pack, P.A. Anode current meter M.C.W., C.W., and R.T. operation. V.F.O. or crystal controlled. Super "Table Topper" size 24in. x 124in. X 174in. Weight 134lb. Complete with all valves ready for operation. In first-class condition and tested before despatch, with circuit and full instructions. Only £20 plus £1 carriage. Can be demonstrated to callers.

AMPLIFIERS R.C.A. MODEL M1-11220



- * Manufactured by world famous Radio Corporation of America.
- * Brand new and unused.
- * Power output 12 watts at 5-7.5-15-600Ω.
- * Valve line up, 2 of 6L6, 4 of 6J7, 1 of 5U4.
- * Tapped transformer for use on 190-250 volts A.C.
- ★ Grey crackled case, size 17×11×9in.

SUPPLIED. ONLY £9. 19. 6. Plus 10/6 carriage (LESS VALVES, AS SHIPPED BY MAKERS) F VALVES, NEW, BOXED, 59/6 POST FREE. SET OF

COMMUNICATIONS RECEIVER

R1155. BRAND NEW "MINT" condition, R1155A. £11/19/6. R1155B with super slow-motion drive, £12/10/-. R1155A, shop soiled models, as new, £9/19/6. Used models £7/19/6. Carriage on all models 10/6 extra. Re-aligned and aerial-tested before despatch and gladly demonstrated to callers. Send S.A.E. for full details of power packs and receivers or 1/3 for booklet. D/F. Loops and Visual Indicator Metaer available Meters available.

A.C. MAINS POWER PACKS AND OUTPUT STAGE. All our power packs are guaranteed for 6 months. Type A. in smart black metal case, size

Type A. In smart black metal case, size $8\frac{1}{4}$ In. $\times 4\frac{1}{2}$ in. $\times 6\frac{1}{4}$ in. less speaker, price $\pounds 4/10/$ - plus 3/6 carriage.

Type B. With built-in 5in. speaker in black metal case size 131/2in. X 51/2in. X 71/2in. Price £5/5/- plus 3/6 carriage.

Type C. With an 8in. speaker in specially designed beautiful black crackle cabinet to match receiver, size 11 jin. x 10 jin. x 6in. A de Luxe job. Price £6/10/- plus 3/6 carriage. NOTE: 10/- REDUCTION WHEN PUR-CHASING ANY OF THE ABOVE POWER CHASING ANY OF THE PACKS WITH RECEIVER.

AVO "ALL DRY" BATTERY ELI-AVO "ALL DRY" BATTERY ELI-MINATOR-government surplus. For A.C. mains 200/250 volts, output I.4 volts at 300 mA and 65 volts at 10 mA. Employs metal rectifiers and VS70 stabiliser. Size 8§in. x 5in. x 3§in. Suitable for all personal portable type sets, full instructions unabled blow in gracene and all encoded supplied. New, in cartons and all tested prior to despatch. Price 39/6 plus 2/6 postage.

X'TALS 465 kc/s S.T.C., 200 kc/s American G.E.C., ±in. pins, brand new and boxed at 10/-each. 100 kc/s žin. pins, Brltish at 15/each. 1,000 kc/s £in. pins, British standard 0.01% at 19/6 each.

DU MONT OSCILLOSCOPES. 5in. CRT, standard controls, 50 cycle mains operation. A de Luxe instrument suitable for laboratory use. Price £35. A few only Sylvania 'scopes, as advertised previously, still available at £30.

MARCONI SIGNAL GENERATORS Type TF390G. Brand new with spares, instruction manual and charts. Price £25.

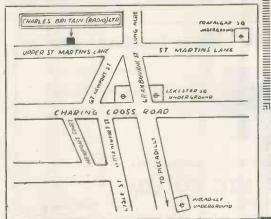
HIGH VOLTAGE POWER PACKS ex U.S.A. Brand new. Input 115 volts A.C., output 1,000 volts at 250 mA. Brand new complete with two 1616 valves, double choke and paper smoothing. £5/5/- plus 15/. carrier 15/- carriage.

HEAVY DUTY L.T. TRANSFORMERS. Standard tapped primary. Type A, 30 v, 36-amp. or Type B, 50 v. 16 amp. Size 6in. x 5½m. x 8in. high. Weight 241b. BRAND NEW, not ex.-Govt. Suitable for soil heating, rectifiers, chargers etc., special offer, 55/- each, plus 5/- carriage.

EX-ADMIRALTY. Primary 250 v. 50 c/s. Secondary 5-0-5 v., 5-0-5 v., and 5-0-5v., all at 5 amps., each winding. This means, in effect that you can have 5, 10, 15, 20, 25, 30 v. at 5 amps. or other possible combina-tions. Size $4\frac{3}{2}$ in. $\times 4\frac{1}{2}$ in. \times 6in. high. Weight 121b. BRAND NEW. A very useful trans-former at only 39/6.

EX-ADMIRALTY. Primary 230 v. 50 c/s Secondary 620-550-375-0-375-550-620 v. (620 v' at 200 mA., 550 v. at 250 mA.). Two rectifier windings at 5 v. 3 amps. each. Total rating 278 vA. Upright mtg., weight 24lb. BRAND NEW, 42/6.

METER BARGAINS, ALL BRAND NEW
15 v. (50~) mov. iron 21in. pnl. mtg 8/6
3,500 volts moving coil 3½in. projection 10/- 150 milli-amp. 2in. sq. pnl. mtg
5 milli-amp. moving coil 2in. sq. pnl. mtg. 7/6
20 amp. moving coil 2 in. dia 7/6
mA. 25in. barrel flush pnl. mtg 22/6
1 milli-amp, 21 in. barrel desk type 25/-
100 micro-amps, barrel pnl. mtg. scaled
0-1,500 in 15 clear divisions. Only 42/6
500 mA. Thermo Couple 2in. sq. pnl. mtg. 5/-



HEAVY DUTY SLIDING **RESISTORS.** 250 watts rated to carry 25 amps., resistance 0.4 ohms, suitable for physics labs., charging board, etc. Laboratory type with worm drive, on metal stand, size 9in.x4in.x6in. high. Price 7/6 each. BRAND NEW.

B.F.O.s. Ganging Oscillators, 18-19-21 & 22 sets; 1403 Trans-mitters, Indicators 233, Valve voltmeters at Clearance Prices.




METER RECTIFIERS. I mA. Salford Instru-ments, 8/6;5 mA. Salford Instruments, 6/9; 2 mA., S.T.C. as used in E.M.I. Output Meter, 5/6. All are full wave bridge and brand new. BARGAINS, BARGAINS, BARGAINS, HUGE STOCKS OF COMPONENTS, RECEIVERS, VALVES, AT SPECIAL REDUCED PRICES FOR CALLERS. CHARLES BRITAIN (Radio) Ltd. 11 UPPER SAINT MARTIN'S LANE

> One Minute from Leicester Sq. Station (up Cranbourn St.) Shop Hours: 9-6 p.m. (9-1 p.m. Thursday)

Open all day Saturday

TEMple Bar 0545







SUTTON

CHAPEL STREET, LEVENSHULME, MANCHESTER.

Tel.: Rusholme 4613

ENGINEERS

Will accept wide range of panel thicknesses.

panel mounting. Send for leaflet 12.

SHORTLY AVAILABLE THE KNOB-LOCK for panel mounting.

Clifton Street, Sutton Coldfield, 'phone SUT 5666

COLDFIELD ELECTRICAL

TYPE C

TYPE P

Very attractive appearance for SEPTEMBER, 1955

151



WIRELESS WORLD.

SEPTEMBER, 1955

SAVE £££'s!

Packing and Carriage for either chassis 12/6

> UNBEATABLE VALUE! TAPE DECK

In a superbly fitted Morroccan grained carrying case, this instrument is the very finest of its class, regardless of price. Latest type TRUVOX twin-speed Tapedeck. Input for Radio, Gram, and Microphone. Built-in, selected elliptical speaker of the very finest quality. Recording (with Recording level indicator) or Play-back. 200/250 v. 50 cycles, A.C. only. Supplied complete with selected Microphone and Recording Tape.



RADIO RECEIVER CHASSIS

Built to the highest specifications, these chassis offer the finest value to the enthusiast. Supplied with set of selected knobs. Socket panels for aerial, earth, speaker, Fick-up and Gram motor. 200/250v 50 crede colu

50 cycles only. Type A: 5 valves Type B: 7 valves

Superhef with Superhet with full negative specially de-feedback and signed Push-pull A.V.C. Built-in output stage. Ferrite antenna. Separate Bass Full range tone and Treble con-control £12.12.0 trol £17.17.0

Superhet

wavebands 3 - wavebands het with Superhet with

BUY DIRECT FROM A FAMOUS MANUFACTURER

CABINETS



The magnificent Bureau type Cabinet illustrated is in specially selected walnut vencered exterior with light Sycamore interior with matching Rexine lining. Two full-sized compartments. Overall measurements: $34in. \times 17in. \times 33in. high.$ Price £17.0.0

Other high quality cabinets are available at prices ranging from 10 gns.

Packing and Carr. 15/-.

SPECIALLY RECOMMENDED DISC PLAYER

DISC FLATER Specially designed for the amateur builder, these Disc Players consist of the latest three-speed Automatic Record Changers, complete with crystal turn-over pickup head for long-playing and standard records, mounted on Sycamore lined base. Supplied complete with fitted Mains lead and screened pick-up lead, ready for connecting up. \$10.16.0 Parking and Carr 716 Packing and Carr. 7/6.



Write now for fully illustrated catalogue of the complete range of equipment which contains full details of our generous Hire Purchase Terms applicable to all goods above £15.

DOMESTIC DIRECT SALES LIMITED **36. SOUTHAMPTON ST. STRAND LONDON W.C.2**

ALL FULLY GUARANTEED

GENEROUS HIRE PURCHASE TERMS

CONSTANT VOLTAGE TRANSFORMERS

MANUFACTURED BY

SOLA OF CHICAGO, U.S.A.

(Catalogue No. 30710)

PRIMARY 90-125v or 190-250v.

SECONDARY 115v precisely at 2 KVA. adjustable for 50 or 60 cycle operation.

Primary and secondary are completely isolated.

For 230v output two can be used with secondaries in series.

FULLY GUARANTEED

Size approx. 20" x 15" x 10" Gross weight approx. 2 cwt.

PRICE £21 EACH or £40 PER PAIR

UNIVERSAL ELECTRICAL INSTRUMENTS CORPN 138 GRAY'S INN ROAD, LONDON, W.C.I 'Phone: TER, 7937

PRESSURE

DIE-CASTING CAPACITY OFFERED BY EXPERTS

Enquiries are invited for the production of long runs of Mazak Castings up to 5 ozs. Capacity also available for perspex routing.

HOPE & WATERLOW LTD

BEACONSFIELD ROAD · HAYES · MIDDLESEX

Tel: HAYES 0442/3/4

152

"MUST HAVE" BARGAINS!

BC.610 MODULATION TRANS FORMERS. Brand New spares for this famous American Transmitter, In Makers Original Cases. ONLY **£5** each.

RF UNITS TYPE 26. For use with KP ONITS TYPE 20. For use with the R.1355 or any receiver with a 6.3 v. supply. This is the variable tuning unit which uses 2 valves EF54 and 1 of EC52. Covers 65-50 Mc/s (5-6 metres). Com-plete with valves, and BRAND NEW IN MAKER'S CARTONS. ONLY 29/6 each.

"PYE" 45 MC/S I.F. STRIP. Ready made for London Vision Channel, this 5-stage strip contains 6 valves EF50 and I EA50. Supplied with circuit and details of very slight mods. required. BRAND NEW, ONLY 69/6 or less valves 50/6 valves 50/-.

TRANSFORMERS. Manufactured to our specification and fully guaranteed. Upright mounting, fully shrouded, normal primaries.

normal primaries. 425 v.-0-425 v. 250 mA., 6.3 v. 4 a., 6.3 v. 4 a., 5 v. 3 a., 65/-. 350 v.-0-350 v. 160 mA., 6.3 v. 6 a., 6.3 v. 3 a., 5 v. 3 a., 47/6. 350 v.-0-350 v. 150 mA., 6.3 v. 5 a., 0-4-5 v. 3 a., 37/6. 250 v.-0-250 v. 100 mA., 6.3 v. 6 a., 5 v. 3 a. 37/6.

5 v. 3 a., 37/6. 250 v.-0-250 v. 60 mA., 6.3 v. 3 a.,

5 v. 2 a., 21/-.

Please add 2/- per transformer postage.

TRANSFORMERS, FILAMENT. 6.3 v. 2 a., 7/6, 6.3 v. 3 a., 10/6 (postage 1/-).

TRANSFORMERS, EHT. Upright mounting.

EHT for VCR97 Tube 2,500 v. 5 mA. 2 v.-0-2 v. 1.1 a., 2 v.-0-2 v. 2 a., 42/6. EHT 5,500 v. 5 mA., 2 v. 1 a., 79/6. EHT 7,000 v. 5 mA., 2 v. 1 a., 89/6. EHT 7,000 v. 5 mA., 4 v. 1 a., 89/6. Please add 2/- per transformer postage.

TRANSFORMER EHT. Unrepeat-able "snip" 250 v. primary, secondary 2,000 v. R.M.S. (approx. 2,800 v. D.C.). Size 2½ x 2½ x 3in. H. + žin. for tag panel. ONLY 15/- (post, etc. 2/-).

TRANSFORMERS, EX W.D. AND ADMIRALTY, built to more than 50 per cent. safety factor with normal A.C. mains primaries. Brand New and unused. 330-0-330 v. 100 mA. 4 v. 3 a., 22/6.

L.T. 6.3 v. 7.7 amp., 4.2 v. 2.5 amp. 4 v. 1 amp., 19/6.

L.T. HEAVY DUTY. Has 3 separate windings of 5 v. 0-5 v. at 5 amps., and by using combinations will give various voltages at high current. ONLY 39/6. Please add 2/6 per transformer postage.

SPECIAL OFFER. Ex-Admiralty L.T. TRANSFORMER. Normal mains input, output 4 v. 20 amps. C.T. New and unused, these have become damaged, but are still usable, the damage being confined to broken fixing lugs, and/or broken bakelite terminal panels. Formerly sold at 30/-, terminal panels. Formerly sold at 30/-, now offered at 17/6 (post, etc., 2/6).

COMMUNICATIONS RECEIVER R.1155

The famous ex-Bomber Command Receiver known the world over to be supreme in its class. Covers 5 wave ranges : 18.5-7.5 Mc/s., 7.5-30 Mc/s., 1,500-600 kc/s., 500-200 kc/s., 200-75 kc/s., and is easily and simply adapted for normal mains use. full details being supplied. Aerial tested before despatch, BRAND NEW AND UNUSED IN MAKER'S TRANSIT CASES, ONLY £111/19/6. BRAND NEW BUT SHOP-SOILED, also tested working before despatch, £9/19/6 (carriage 10/6). A.C. MAINS POWER PACK OUTPUT STAGE, in black metal case, enabling the receiver to be operated immediately, by just plugging in, without any modification. Can be supplied The famous ex-Bomber Command Receiver known the world

by just pluging in, without any modification. Can be supplied as follows, WITH built-in 6; in. P.M. Speaker, £5/5/-, LESS speaker, £4/10/- (carriage 3/6). DEDUCT 10/- IF PURCHASING RECEIVER AND POWER PACK TOGETHER. Send S.A.E. for illustrated leaflet, or 1/3 for 14 page booklet,

which gives technical information, circuits, etc., and is supplied free with each receiver.

V.H.F. RECEIVER R.II32.A

An II-valve receiver, covering 100-124 Mc/s. Has large tuning dial with slow motion drive, R.F. and L.F. gain controls, phone and line output sockets, and 0-5 mA, tuning meter. In grey enamelled metal case with plated handles, size 18in. x 10in. x Ilin. Complete with valves, circuit diagram and calibration chart. ONLY 65/- (carriage 10/6).

POWER UNIT TYPE 3

Made for use with the R.1132.A, this is a standard rack mount-Made for use with the R.1132.A, this is a standard rack mounting job to match the receiver, and is for 200/250 v. 50-cycle mains with outputs of 250 v. D.C. 100 mA., and 6.3 v. 4 amps. Fitted with H.T. current meter and voltmeter, this is a first-class unit, and can be used for a variety of receivers. Used, but tested working before despatch. ONLY 90/- (carriage, etc., 5/-). Connecting Cable with Jones Plugs for receiver and power unit, 10/-.

COMMUNICATIONS RECEIVER P.C.R.2

Manufactured by Pye. 3 switched wave bands ; 12-49 meters, 200-600 meters, 800-2100 meters. Valve line up 3 of EF39, I each 200-600 meters, 800-2100 meters. Valve line up 3 of EF3, 1 each 6K8, EBC33,6V6. Has large calibrated dial with slow motion tuning, aerial trimmer control and tone control. Output sockets provided for 3 ohms speaker. Requires normal 6.3v. and 250v. supply. Used, tested working before despatch. ONLY £4/19/6 (carriage, etc., 10/6). OR A.C. Mains version £7.5.0 (plus carriage).

BENDIX TRANSMITTER TA-12-C. A magnificent item of American equipment. Wave ranges are 300/600 kc/s 3,000/4,800 kc/s, 4,800/7,680 k/cs. 7,680/12,000 kc/s, and I spot frequency on each can be selected. Valves employed are 3 of 807 and 4 of 125K7. A superb buy at ONLY £4/19/6 (carriage, etc. 10/6).

"ALL DRY " RECEIVER MAINS UNIT. If your battery portable uses midget 1.4 v. valves of the IS4-IT4-IR5-354 series. then this will save you pounds in batteries. Delivers LT and HT from normal mains. Manufactured by "AVO" for the Ministry of Supply. Fused on mains side, and ready to work. Size 8½in. x 5½in. x 3½in. BRAND NEW. ONLY 39/6 (carriage, etc. 2/6).

METERS

F.S.D. SI						RICE
		tin. Flush circula				12/6
		in. Flush square				7/6
500 ,, 1		in. Proj. circular			• •	
20 amps.		in. Proj. circular				7/6
40 amps.		in. Proj. circular			• •	
30-0-30 amps. I		ar type moving				
15 volts.	A.C. 2	zin. Flush, circ.,	mov. ir	on		8/6
All meters B	rand Ne	w in Maker's C	Cartons			

MODEL MAKERS MOTOR. Reversible poles. Only 2 in. long and 14 in. diameter, with 4 in. long spindle. Will operate on 4, 6, 12 or 24 volts D.C. ONLY 10/6.

100 MICROAMPS METERS. 2½in. circular flush mounting. Widely cali-brated scale of 15 divisions marked "yards" which can be rewritten to suit requirements. These movements are almost unobtainable today and being BRAND NEW IN MAKER'S CARTONS are a snip at ONLY 42/6.

POCKET VOLTMETERS. Not Ex-Govt. Read 0-15 v. and 0-300 v. A.C. or D.C. BRAND NEW AND UN-USED. ONLY 18/6.

TRIPLETT UNIVERSAL TEST METER.—Made by the famous American meter manufacturers. Size 73in. x can meter manufacturers. Size 73in. x 64in. x 47 inc. and incorporates a unique tilting bakelite container size*54in. x 33in. which has two meters, a 5,000 ohms per volt moving coil for D.C. measurements, and a first grade moving iron for A.C. Resistance readings up to 7.5 megohms, A.C. and D.C. volts to 1,000 D.C. current to 250 ma. In addition A.C. meter can be used as an Output meter. Completely portable, with protective face cover. Thoroughly reconditioned. ONLY £9.19.6.

WALKIE TALKIE TYPE 18. Covers 6.0-9.0 Mc/s. Complete with valves, and transmitting and receiving units in metal case. In excellent condition. ONLY 79/6 (carriage, etc., 10/6).

TRANSMITTER RECEIVER TYPE 19 MK. 2. The famous mobile unit as 19 MK. 2. The famous mobile unit as used in tanks, armoured cars, etc., Wave ranges 2.0-8.0 Mc/s in two switched bands. Complete with all valves and 12 v. Power Unit on carrier. In first class condition. ONLY £9.19.6. CALLERS ONLY.

AVOMINOR CARRYING CASES. Size Sin. x Sin.

CRYSTALS. British Standard 2-pin 500 kc/s. 15/-. Miniature 200 kc/s. and 465 kc/s. 10/- each.

SPEAKERS. P.M., 641n. less trans., 19/6; 8in., less trans., 16/6; 10in. with trans., 27/6 (postage 2/- ea.).

CHOKES. 10H 60 mA., 4/-, 5H 200 mA., 7/6, 20H 120 mA., 10/6 (post 1/- ea.).

MU-METAL SCREEN FOR VCR97 TUBE, etc., ONLY 8/6.

CABLE. CLEARANCE OFFER of 16/.012 twin polythene. Weatherproof, and suitable for outdoor use, 39/6 per 100 yard coil (carriage, etc., 3/6). S.A.E. for sample, trade enquiries invited invited.

Cash with order please, and print name and address clearly

U.E.I. CORPORATION

Radio Corner, 138, Gray's Inn Road, London, W.C.I. Phone: TERMINUS 7937

(Open until 1 p.m. Saturdays. We are 2 mins. from High Holborn (Chancery Lane Station) and 5 mins. by bus from King's Cross).

RADIO TRADERS LTD. 23 WARDOUR ST., LONDON, W.I. (Coventry Street end)

Phone No. GERrard 3977/8 Grams : "Radiotrade"
BARGAIN OFFER OF BATTERIES $4\frac{1}{2}$ v. Heavy Duty Bell Battery. Size $6\frac{1}{2} \times 4\frac{1}{2} \times 2\frac{1}{2}$ in. $4/6$ 72 v. H.T. 1.5 v. L.T. Size $6 \times 5 \times 1\frac{3}{6}$ in. $5/6$ 150 v. H.T. Size $2\frac{3}{2} \times 5\frac{1}{2} \times 1\frac{3}{8}$ in. $5/6$ $67\frac{1}{2}$ v. Size $2\frac{3}{2} \times 1\frac{3}{8} \times 3\frac{3}{8}$ in. $6/6$ All batteries sealed and unused. All plus 1/6 post and pkg. Special reduction for quantities.
ELECTROLYTIC CONDENSERS Per doz. 16 m fd. 375 v., 2/- each 21/- 16 x 24 m fd. 350 v. 2/6 each 27/- 20 x 20 m fd. 275 v. 2/3 each 24/-
24 mfd. 350 v. 1/6 each
50 mfd. 12 v. Single Hole Fixing J/- each 10/6 100 mfd. 6 v. Tag End 10d. each 9/- 100 mfd. 2 v. Tag End 1/3 each 12/- BLOCK PAPER CONDENSERS 4 mfd. 400 v. D.C. 3/6 each.
invited. 6/- LARGE ASSORTMENT OF TUBULAR CONDENSERS 6/- MIDGET MICA CONDENSERS. .0001, .0002, .0003, .0004, .0005 200 Assorted Moulded Micas. Popular Values £2 10 0 200 Assorted Silver Micas. Popular Values £2 10 0 200 Assorted Carbon Resistors: 4, 4 and 1 watt. Good selection £1 10 0 200 Assorted Carbon Resistors: 4, 4 and 1 watt. Good selection £1 10 0 200 Assorted Carbon Resistors: 4, 4 and 1 watt. Good selection £1 10 0
Width 3jin. Depth 2jin. Fixing Centres 4in. Plus I/- post 5/6
18 x 4 ¹ / ₂ x 1/16in., 1/- each; 10 x 10 x 1/16in., 1/6 each; 20 x 10 x 1/32in 1/6 each; 20 x 10 x 1/16in., 3/- each. RESISTORS Carbon ¹ / ₂ watt 2/6; ¹ / ₂ watt 3/-; 1 watt 4/-; 2 watt 6/- per doz. WIRE WOUND AND VITREOUS. 5 watt 1/6; 10 watt 2/6; 15 watt
J; 20 watt 3/6 each. HIGH STABILITY. ± watt 5% 6d.; ± watt 5% 9d.; 1 watt 5% 1/3 each. A few values in 1% and 2% still available. ALL ORDERS FOR RESISTORS C.O.D. PLEASE AS WE CANNOT GUARANTEE TO STOCK ALL VALUES. W.W. VICONTROLS. ALL WELL-KNOWN MAKES. Pre-set 2/6 each Spindle types 3/- each. Values from 5 ohms to 50k. V/CONTROLS WITH SWITCH 5k, 50k, ± meg., 1 meg 3/6 each V/Controls Less Switch. Most values spindle and preset 2/- each
V/Controls Less Switch. Most values spindle and preset
0-500 mA. 24in. Flush Mounting. Brand new. Guaranteed 10/6 each TWIN GANG.0005 Less Trimmers 6/6 each 4-Way push button units 2/6 each 21/- doz. Push Button Knobs 3/- doz. SLEEVING. 2 mm.2/6; 3 mm.3/6; 4 mm.4/6; 5 mm
spindle 7/6 doz. WANDER PLUGS. Red and Black 2/- doz. PHILIPS TRIMMER TOOLS. 1/- each 10/6 doz. BELLING LEE FUSE HOLDERS. Type L.356 (Pnl. Mtg.)
VALVE HOLDER FITTED WITH I.OWER CAN 1/6 per doz. extra. Screening Cans for B7G and B9A
7-pin. 3/- doz. STANDARD SCREENING CANS 3-piece 1/- each; Spring Loaded 1/- each BELLING LEE PLUGS AND SOCKETS, 5-pin 1/9; 7-pin 2/-; 10-pin 2/- 2/6 each
AIR SPACED TRIMMERS 5, 10, 15, 20, 25, 50 and 75 of pre- set and spindle types 1/6 each 15/- doz. PYE PLUGS AND SOCKETS 1/6 per pair, "Tee" pieced GROMMETS 1 grs. assorted grommets ±in. to 1in. 8/6 gross.
POST OFFICE LÄMP JACKS No. 10 I/- each 9/- doz. Lamp covers for same 3/- doz. WESTINGHOUSE KHI Half-wave Rectifier, rating 6 v. at 10 mA., 2/6 each 27/6 doz.
OUTPUT TRANSFORMERS. Multi-ratio, 5/- each; Pentode or power 4/- each DRUM DRIVES, 3 in. 1/- each 9/- each WESTECTORS, WX6, WX12, W1, W12, W4, 1/- each 9/- doc.
SIGNAL LAMP HOLDERS. Panel mounting, complete with adjusting lampholder, 1/9 each 18/- doz. NUTS 8 BA 3/-; 6BA 2/6; 4BA 3/-; 2BA 4/- per gross SOLDER TAGS 2/6 per gross; Shakeproof Washers'
CASH WITH ORDER OR C.O.D. ALL ORDERS DEPT. W.1 ALL ORDERS FOR LESS THAN \$2 ADD POSTAGE We invite your enquiries for items not listed
Trade Counter open 9 to 6 Monday to Friday Callers Welcomed WHOLESALE, MANUFACTURERS' AND EXPORT ENQUIRIES INVITED



PRECISION HI-FIDELITY

MAGNETIC SOUND HEADS

HALF TRACK HEADS AVAILABLE:

Model 5RP Record/Play Head	£3	5	0
Model 6RP Super Fidelity Record/Play Heads	£3	15	0
Model 5R Record Head			
(Used in conjunction with 6RP head)	£3	5	0
Model 5E Erase Head		5	0
Commercial "friction "type mounting stems	4/-	ext	:ra
Standard Heads-High Impedance, Low Impedance	, i		
Heads and Special Heads made to order.			


SCREENING CANS:

All Mumetal	
Composite (Steel/Mumetal)	4/6 each
We specialise-that is why deck manufacturers	standardise
our heads.	

Model 5 range of desks to take 7in,, $9\frac{3}{6}$ in. or $10\frac{1}{2}$ in. Reels. Push-button control-three heads-two speeds-three motors.

Write for details. Private or Trade supplied

BRADMATIC LIMITED Station Road, Aston, Birmingham 6. Telephone: East 2881-2. Telegrams: Bradmatic, Birmingham.



CAP. L.E.S. to British Standard 98/E5. Diameter 5mm. Length 8mm.

8mm. BALLOONS. Tubular 5mm. Spherical 7.5mm. OVERALL LENGTH (Balloon and Cap). Tubular 15mm. ± 1mm. Spherical 16mm. ± 1mm. RATINGS. All standard voltages up to 24 volts. Amperage from 0.3 on low voltages to 0.06 on higher voltages.

VITALITY L.E.S. BULBS

Vitality Bulbs Ltd., Neville House, Neville Place, London, N.22.

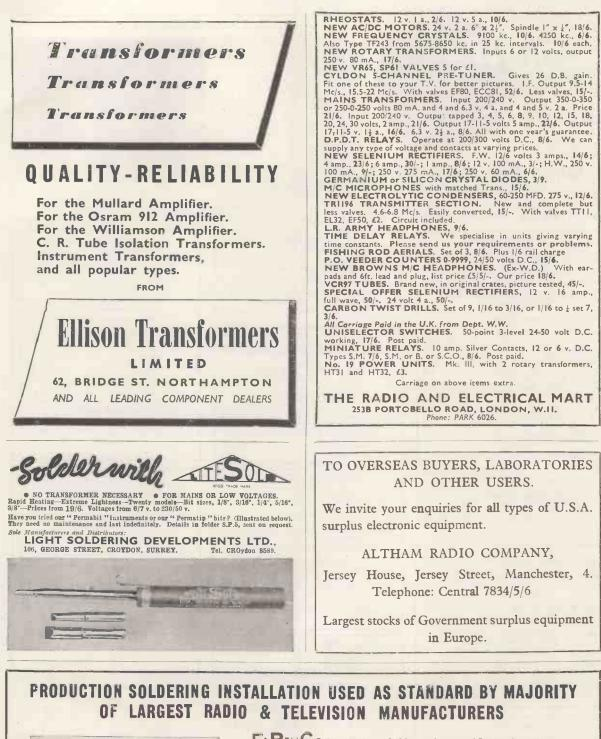
"R.F. 26" F.M. CONVERTOR UNIT-88/100 Mc/s. We can now offer this self-contained Unit comprising 6 Valves-2-8BA6, EB91, VR137, EF64, EF64. two LF. stages and separate local oscillator also Muirhead graduated vernier drive assuring easy tuning. animeso gradiated vermer dive asuring easy luning. COMPONENTS OFFERED TO COM-PLETE F.M. UNIT New RP26 Unit with 3 valves VR137, RF34, EF54, E1/15/-. Complete set of all components for conversion including 2 6BA6 and EB91, tuning condenser, I.F.T.G. Soc. and coils. Resistors and fixed condensers, plus wire and tag strips. 24/12/6. Instruction Book with technical circuit and complete lay-out diagrams. 1/6. Voltage required 250 v. 50 mA. 6.3 2 ang. Brecial offer of all above items and RF26, including for the string. ALL TREMS SOLD SEPARATEM Charge tor alignment when completed. RADIO COMPONENTS ELECTRONIC & TELEPHONE (RADIO LTD.) EQUIPMENT Harrow Road, Paddington, W.2 PADdington 1008/9 and 0401 Charge for alignment when completed. Assembled, aligned and ready for use. Call for demonstration. Call for demonstration. £8 10 0 OPEN MONDAY to SAT. 9-6. THURS. I o'clock SEND STAMPS FOR NEW 1955 28 - PAGE CATALOGUE 62A INDICATOR UNIT Containing VCR97 with Mu-Metal Screen 21 valves:- 12-EF50, 4-SP61, 3-EA50, 2-EB34. Plus Pots, Switches, H.V. Cond., Resistors, Muirhead S/M. Dial, Xtal, Double Deck Chassis. BRAND NEW ORIGINAL CASES 67/6d, carr. 7/6d. PHOTO-CELLS MEGGERS EVERSHED WEE-MEGGER 0-20 meg. American 4-pin U.X. base. GS18, 71A and 868. 250 wold web-mcbOck 0.20 meg. 50 0 RECORD 4 MINOR 0.20 meg. 500 volt 28 0 0 BOWTHORPE CONTINUTY METER 0 500 Ω and 100-200,000 Ω. 53 5 0 All in new condition and guaranteed. Brand new, 17/6. BRAND NEW AMERICAN EQUIPMENT T.C.C. .1 mfd. 5/7,000 v. wkg., type CP58Q0, Bakelite case, 7/8 each. U.S.A. DYNAMOTORS VIBRATOR PACKS, ETC. Input 12 v., output 300 v. at 100 mA... Input 6 v., output 180 v. at 40 mA... Vibrator Transformers 6 v. 180 v. 40 mA... Vibrator Transformers 12 v. 250 v. 80 mA... Vibrator Transformers 12 v. 250 v. 80 mA... Vibrators 6 12 or 24 v. 4 pin... Vibrators 6 v. 7 pin synchronous. Vibrators 2 v. 7 pin synchronous. Vibrators 2 v. 7 pin synchronous. Input 12 v., output 250 v. 60 m/a., 22/6. Input 12 v., output 350 v. 180 m/a., 45/-. 25/-21/-7/6 8/6 8/6 **B.S.R. RECORD CHANGERS** AMERICAN OIL-FILLED CONDENSERS 3-speed Auto-changer. Plays mixed records, cream finish. Crystal Turnover Pick-up. Listed £16/10/-. 5/-12/6 12/6 7/6 2 mfd. 600 v. wkg..... 4 mfd. 600 v. wkg..... 8+8+4 mfd., 600 v. wkg..... 3/6 12/6 OUR PRICE, £7/19/6 CARR. PD. ALSO 8+8 475 v. wkg., tub can..... 10 mfd., 475 v. wkg., tub can..... 4/-BC966A 1.F.F. Containing 13 valves 3-7103, 7-65H7, 3-6H6 metal. 18 v. dynamotor and fan output 450 v. 60 mA. with three speed geared motor plus 4 relays, condensers and resistors, in good condition. 35/-, carr 5/-AM/APA-1 CATHODE RAY INDICATOR AMPLIFIER UNIT. Complete, comprising 3BP1 C.R.T., 7-68N&gds, 1-6H4, 1-66G, 1-222, 1-625, valves. Brand new, £4/19/6 plus carriage 7/6. Telephone Handset (Press Talk)..... 25/-Co-Axial Conversion Plug. Converts U.S.A. to British Pye-plug 2/-"426" CONTROL UNIT Containing 4-Red EF50. 2-8P61, 2-EA50, 1-EB34, 2-Single-gang.0005 Condensers, W/W Volume Controls and Switches, etc. Size 12×9×5in. 35/- carr, 3/-HALLICRAFTER Mike Transformer 5/ U.S.A. INDICATOR UNIT Type BC929A D.S.A. INDICATOR OF UT 1996 BC374 These Units are in absolutely new condition. In black crackle cabinet 14jin. × 9in. × 9in. Complete with 3 BP1 CfR Tube, 8)-leid and Holder, 2-68NGT 2 6H60T: 1 6X56T: 1 2X2: 1 6G6, V/controls, con-densers, etc. Ideal for scope. 65/-. Carr. Pd. HALLICRAFTER Output Transformer HALLICRAFTER Modulation Trans. 5/-5/-HALLICRAFTER 3 gang Condenser INDICATOR UNIT TYPE 182A Unit contains VCR517 Cathole Ray 61. tube, complete with Mu-metal screen, 3 EF69, 4 SP61, and 1 5U46 valres, 9 wire-wound volume controls and quantity of resistors and condensers. Suitable either for basis of television (full picture guaranteed) of Oscilloscope. Offered BRAND NEW (less relay) In original packing cases at 67(7.6). Pins 7(6 carr. "Radio-Constructor" 'scope circuit included. JENSEN 5in. P.M. Speaker 21/-TRANSMITTER/RECEIVER RELAY UNIT TYPE BC442 17/6 "38" WALKIE TALKIE SETS We have purchased large quantity of the above "38" Sets, and can now offer same complete in case with 5 valves 4-VP23 and ATP4. Throat Microphone, Headphones, Junction Box and Collapsible Aerial in absolutely new condition and guaranteed Air Tested. Freq. range 7.4 to 9 Mc/a. Range approx. 5 miles. Voltage 150 v. and 3 v. L.T. 59/6. Carr. 5/-EF50 (VR9IA) The selected EF50, Red Sylvania, original boxes, 10/- each, 90/- for ten. **R.F. UNITS** R.F.24 20/30 Mc/s... R.F.25 40/50 Mc/s... R.F.26 50/65 Mc/s... R.F.27 60/80 Mc/s... 12/6 15/-PYE 45 Mc/s. STRIP TYPE 3583 UNITS Plessey 21in. P.M. Speaker, 10/-. Set 4 miniature Valves IR5, 185, 174, 384 (or 3V4 or 184), 27/6. Miniature 2-gang .0005 condenser, 5/-. 35/-Size 15in. x Sin. x 2in. Complete with 45 Mc/s. Pye Strip, 12 valves 10 EF50, EB34 and EA50, volume controls, and hosts of Resistors and Condensers. Sound and vision can be incorporated on this chassis with minimum space. New condition. Modification data supplied. Price 69/6d. Carriage paid. Brand new, carr. free. HS30 LIGHTWEIGHT HEADPHONES RT40/APNIX (Tail End Charlie) 12/6 pair U.S.A. Althmeter containing 13 valves. 3-128J7, 4-128H7, 1-12H6, VR180'30, 2-555, 2-9004, plus 4 relaxs, magnetic sounder condensers and precision resistors. Also 12 volt dynamotor output 285 v. 75m/a. BRAND NEW ORIGINAL OARTONS 65/-CRYSTAL MICROPHONE INSERTS CRYSTALS 200 kc/s., 2 pin, U.S.A..... 465 kc/s., 2 pin, U.S.A.... 500 kc/s., 2 pin, British..... Holders for U.S.A. Types 1/6. 10/--10/-CATHODE RAY TUBES 15/-8'6 8′6 00 £1 15 0 0 (carr. 2/-) £2 0 0 VCR517C. Guaranteed full T/V picture... £1 15 0 MU-METAL SCREENS for VCR97 or 517. P.P.1/8. 10 0 6in. ENLARGER for VOR97 or 517. P.P.1/8. 10 0 00 POST FREE POST FREE PHILIPS COMMUNICATION RECEIVER P.C.R.3 0 Brand New, In original cartons, Valves, Frequency 12/560 metros. Less power unit. Can be adapted for mains at cost of 35/-. £10/10/-, Carr. 7/6. 17 6 15 0 £1 10 0 P.P. 1/6 VCB97. Slight cut-off. Carr. 2/-..... 3BP1 Brand New.... Ideal for tape recording and amplifiers. No matching transformer required. ALL GOODS POST FREE UNLESS OTHERWISE STATED.

WIRELESS WORLD

155

WIRELESS WORLD

SEPTEMBER, 1955



ELREMCO Low Voltage Soldering Irons and Busbar Installation makes possible plugging-in of Soldering Irons anywhere along assembly line, assures safety from electric shock.

LV20 Soldering Irons weighing 3 oz. and rated 40 w. have the performance of average 65 w. Soldering Irons. Replacement elements cost under 2s.





HIGH FIDELITY PLUS HIGH VERSATIL

Behind the new RCA High Fidelity Amplifier stands nearly a quarter of a century's skill and experience in designing professional sound reproducing equip-This Amplifier includes several exclusive ment. features entirely new to audio engineering, thus making it many years ahead of its time both in design and construction.

The resulting performance will be found to give a new meaning to high fidelity reception and a new realism to recorded music.

The RCA High Fidelity Amplifier can be incorporated successfully into any existing home audio system. The versatility of its input and output facilities coupled with the wide measure of control afforded by the Pre-Amplifier means that it can be used in conjunction with most high quality audio equipment.





RCA PHOTOPHONE LIMITED Lincoln Way, Windmill Road, Sunbury-on-Thames, Middlesex.

PRE-AMPLIFIER

INPUTS-Magnetic Pickup

B.78. 16 my input for rated output. 300 c/s Turnover. 6 DB Roll-off at 10 Kc/s.

A.78. 14 mv input for rated output. 500 c/s Turnover,

16 DB Roll-off at 10 Kc/s. L.P. 13.5 mv input for rated output. 500 c/s Turnover. 12 DB Roll-off at 10 Kc/s. Flattened LF at 50 c/s to

+ 13 DB. R.I.A.A. 11.5 mv input for rated output. 500 c/s Turn-over. 14 DB Roll-off at 10 Kc/s. 3 DB Flattening at 50 c/s.

Crystal Pickup. .35 volt with inbuilt equalisation from constant amplitude to constant velocity output enabling switched replaying characteristics to be accurately employed.

Radio/Tape High Level 200 mv. Flat characteristic. Low Level 50 mv. Flat characteristic.

Microphone 6.5 my for rated output. Flat characteristic.

Mixer Facilities for microphone input, with radio/tape/ gramo inputs.

OUTPUT. 1.2 volts from cathode follower stage.

TAPE RECORDING OUTPUT. 1.2 volts cathode follower independent of monitoring.

BASS & TREBLE. Plus and minus 14 DB at 50 c/s and 10,000 c/s.

VOLUME. Twin ganged control giving correct gradation.

LOW-PASS FILTER. Switched 10 Kc/s, 7 Kc/s, 5 Kc/s and Flat.

HIGH-PASS FILTER. Inbuilt, attenuating below 20 c/s.

FILTER SLOPE. Variable to 35 DB per octave. POWER REQUIREMENTS. 375 v/7 ma, 6.3 v/ amp.

MAIN AMPLIFIER

OUTPUT. 12 watts rated. Peak in excess of 20 watts over 20-25,000 c/s.

DISTORTION. Total harmonic less than .1% at 10 watts-700 cycles.

NOISE LEVEL. 85 DB below rated output.

DAMPING FACTOR. 50-also variable from positive to negative values.

FREQUENCY RESPONSE. Within 0.2 DB 20-25,000 c/s ± 0.5 DB 10-60,000 c/s.

FEEDBACK. 40 DB total.

OUTPUT IMPEDANCES. 4 ohms, 7 ohms, 15 ohms.

INPUT VOLTAGE. 1.2 v for rated output.

ANCILLARY POWER SUPPLIES. 375 volts 45 milliamps, 6.3 volts 2.5 amps available for VHF Tuner, Pre-amplifier and Tape Reproducer amplifier. POWER CONSUMPTION. 130 VA at full load. AC input 100/150 and 200/250 volts.

PRICE £48.0.0 COMPLETE.



FULLY INTERLEAVED

MARSONATED ALL GUARANTEED

SCREENED AND IMPREGNATED. ALL GUARANT	EEU
ALL PRIMARIES ARE 200/250 v. Half Shrouded	
HSM 63 (Midget). Output 250-0-250 v. 60 m/a., 6.3 v. at 3 amps., 5 v. at 2 amps.	16/3
HS63. Output 250-0-250 v. 60 m/a., 6.3 v. at 3 amps., 5 v. at 2 amps.	16/6
Output. HS2, 250-0-250 v. 80 m/a. HS3, 350-0-250 v. 80 m/a., 19/-, HS30, 300-0-300 v. 80 m/a	19/
HS2X. 250-0-250 v. 100 m/a., 21/ HS75. 275-0-275 v. 100	19/
m/a. HS30X. 300-0-300 v. 100 m/a., 21/ HS3X. 350-0-350 v.	21/
100 m/a.	21/-
Fully Shrouded	
FSM63 (Midget). Output 250-0-250 v. 60 m/a., 6.3 v. at 3 amps.,	
5 v. 2 amps. FSM66 (Midget). Output 250-0-250 v. at 60 m/a., 6.3 v. at 3	16/9
amps., 6.3 v. at 2 amps.	17/3
FS2. 250-0-250 v. 80 m/a	21/-
FS30. 300-0-300 v. 80 m/a., 21/ FS3. 350-0-350 v. 80 m/a FS2X. 250-0-250 v. 100 m/a., 23/ FS75. 275-0-275 v. 100 m/a.	21/- 23/-
FS30X. 300-0-300 v. 100 m/a., 23/ FS3X. 350-0-350 v. 100 m/a.	23/-
All the above have 6.3 4-0 v. at 4 amps., 5-4-0 at 2 amps. FS43. Output 425-0-425 v200 m/a., 6.3 v. 4 amps., C.T. 6.3 v.	1
4 amps., C.T. 5 v. 3 amps. Fully shrouded FS50, Output 450-0-450 v. 250 m/a., 6.3 v. 2 amps., C.T. 6.3 v.	47/6
4 amps., C.T. 5 v. 3 amps. Fully shrouded F35 X. Output 350-0-350 v. 250 m/a., 6.3 v. 6 amps., 4 v. 8 amps.,	67/6
4 v. 3 amps., 0-2-6.3 v. 2 amps. Fully shrouded	65/
FS160X. Output 350-0-350 v. 160 m/a., 6.3 v. 6 amps., 6.3 v. 3 amps., 5 v. 3 amps. Fully shrouded	44/
HS6. Output 250-0-250 v. 100 m/a., 6.3 v. 6 amps., C.T. 5 v. 3 amps. For receiver R1355. Half shrouded	26/6
HS150. Output 350-0-350 v. 150 m/a., 6.3 v. 3 amps., C.T. 5 v. 3 amps. Half shrouded	27/9
F36. Output 250-0-250 v. 100 m/a., 6.3 v. 6 amps., C.T. 5 v. 3 amps. Fully shrouded.	29/6
FS120. Output 350-0-350 v. 120 m/a., 6.3 v. 2 amps., C.T. 6.3 v.	
2 amps., C.T. 5 v. 3 amps. Fully shrouded FS150X. Output 350-0-350 v. at 150 m/a., 6.3 v. at 2 amps.,	29/9

C.T. 6.3 v. at 2 amps., C.T. 5 v. at 3 amps. Fully shrouded..... The above have inputs of 200/250 v. 31/6

OUTPUT TRANSFORMERS

MIDGET OP. $5,000\Omega$ to 3Ω	3/9	ł
	3/9 3/9	
	17/9	
OP30. 30 watts output. 20 ratios on Full and Half Primary 2	25/9	ł
Williamson's O.P. Transformer to Author's specification £4/1	3/6	ł
Chokes for Williamson's Amplifier, 30 H. at 20 m/a I	6/6	,
10 H. at 150 m/a 3	2/-	

FILAMENT TRANSFORMERS

All 200/250 v. Input

5/9
7/6
7/9
16/6
23/6
17/9
17/6
17/6
21/-
26/6
29/-
4/10/-
1001
34/

by suitable series and parallel connections up to 6.3 v. @ 20 51/6 amps.

Ouotations, etc., stamped addressed envelope please

C.W.O. (add 1/6 in £ for carriage)

Export enquiries invited

H. ASHWORTH (Dept. W.W), 676, Gt. Horton Road, Bradford 7, Yorks.



post free. Provision has been allowed on chassis for small power pack and AE switching. Power Pack Components, including Mains transf., 30/- extra.

BAND 3 T.V.

5 VALVE, SUPERHET, LATEST B.V.A. MIDGET SERIES VALVES RADIO - GRAM CHASSIS

3 WAVEBANDS :--- L.W. 800m-2000m, M.W. 200m-550m, S.W. 16m-50m. Chassis size Jajin. x 5jin. x 2jin. Attractive Glass Dial Jöin. X 4 lin. dee lit by 2 pilot lamps. Horizontal or Vertical Station Names and 4 control knobs, walnut or iorry to choice. 4 position W/C switch, L.M. S. and Gram. P.U. sockets. Modern oircoitry, all coils adjustable dust cored and only quality components used throughout. Delayed A.V.C. and neg. feed-back. A.C. mains 200/250 v. Double wound transf. isolates chassis from mains. Aligned and calibrated ready for use.

BRAND NEW & GUARANTEED £9.15.0 Carr. and ins. 4/6.

3-ohm speakers suitable for this chassis available 8" 19/6, 10" 25/-

This chassis is a genuine bargain and delivery is reasonably good.

BEST EVER VALUE IN RECORD **PLAYERS**

Latest B.S.R. Model. 3 speed Autochanger Mixer Unit. Famous Magidise 7in., 10in. and 12in. record selector. Modern cream styling. Dual X(al cartridge stylus for high fidelity reproduction. As used by leading Radiogram Manufacturers. Complete with full instructions and template.

OUR BARGAIN PRICE 9 gns. post free.


ELECTROLYTICS Leading Makes New Stock

TUBULAR	CAN TYPES	80 CABLE CO-AXIAL
25/25 v., 50/12 v. 1/9	8+8/450 v 4/8	CABLE CO ANTAL
50/50 v. 4/500 v. 2/-	8+16/450 v 5/-	SPECIAL Semi-air spaced polythene-
100/25 v 2/-	16+16/275 v 4/6	standard hin. diam. Stranded core-
8/500 v 2/8	16+16/450 v 5/6	Feeder losses cut 50%. 9d. yd.
8+8/500 v 4/8	16+16/450 v 6/-	COAX PLUGS
8+18/450 v 5/-	32/350 v 4/-	COUPLERS
16/450 v 3/6	32+32/450 v 6/6	OUTLET BOXES 4/6
16+16/450 v 5/6	60+250 v 6/6	BALANCED TWIN FEEDER per yd.
32/350 v 4/-	60+100/350 v. 11/6	(80 ohms) 6d. TWIN SCREENED FEEDER per yd.
32/500 v 5/-	60+250/275 v. 12/6	(80 ohms) 1/-
32+32/350 ▼ 5/6	100+200/275 v. 12/8	50 OHM COAX CABLE 8d. per yd. in.
32+32/500 ▼ 7/6	1000+1000/6 v. 6/8	dia.
CONDENSERSMica, mics. All pref. values	S. Mica, cera-	
6d. ea. Tubulars, 450 v		PEAKER FRET.—Expanded Bronze modised metal Sin. × Sin., 2/3; 12in. ×
.0005, .001, .005, .01,	.02 and .1 350 v., 8	lin., 3/-; 12in. × 12in., 4/3; 12in. ×
9d05, .1 500 v. Hunt	s, 1/25 Hunts, 1	6in., 6/-; 24in. × 12in., 8/6. etc.
1/65 Hunts, 1/9.	ł	

JASON F.M. TUNER UNIT 87-105 mc/s

Kit of parts to build this modern and highly Kit of parts to build this modern and highly successful unit complete with drilled chassis and J.B. dial, wound coils and screening cans, 40VA ministure valves, and all necessary quality components etc., for only $\pounds^0(10)$ post free. Superior dial cali-brated mol/s., edge lit by 2 pilot lamps, 12/6 extra. Power Pack components kit, including double wound mains transformer, $\pounds^0(5)$. facture for the second second





WIRE WOUND TYPES

Wire ends. Silicone coated, 25 ohms-10000 ohms, 5 w., 1/3; 10 w., 1/6; 15 w., 2/-. 15000 ohms--33000 ohms, 5 w., 1/9; 10 w., 2/3. **ALUMINIUM CHASSIS**

18 g. Plain undrilled. Folded 4 sides, rlveted corners. lattice fixing holes. Depth $2\frac{1}{2}$ in. 7in. \times 41n., 4/6; 9 in. \times 6in., 5/9; 11in. \times 71n., 6/9; 13in. \times 9in., 8/6; 14in. \times 11in., 10/6, etc.

S.T.C. RECTIFIERS

K3/25 2 kV, 4/3; K3/40 3.2 kV, 6/-K3/45 3.6 kV. 6/6; K3/50 4 kV, 7/3. K3/100 8 kV., 12/6; K3/160 14 kV; 18/-; RM1 125 v, 60 mA, 4/-; RM2 125 v, 100 mA, 4/9; RM3 125 v, 120 mA, 5/6; RM4 250 v, 255 mA, 16/-; HT59 250 v, 200 mA, 26/6.

PRE-SET W/W POTS T.V. knurled slotted knob type. 25 ohms to 30000 ohms, 3/-; 50000 ohms, 4/-; 50000 ohms to 2 Megohms (carbon) 3/-.

VOLUME CONTROLS liu. semi Midget Type, Long spindles. All values 10000 ohms to 2 Megohms. Less sw., 3/-; S.P. sw., 4/-; D.P. sw., 4/9. All individually boxed. Guar. 12 months.



70 BRIGSTOCK RD., THORNTON HEATH, SURREY

Phone: THO 2188 Hours 9 am-6 pm. | pm. Wed. Open all day Saturday. BY THORNTON HEATH STATION. BUSES 130A, 133, 159, 166, 190. Terms: C.W.O. or C.O.D. Post & Pseking up to jlb., 6d., 1ib., 1/-, 3lb., 1/6, 5lb., 2/-, 10lb., 2/6. Sead for our Bargain Lists, 3d.

SEPTEMBER, 1955

WIRELESS WORLD



The Walk-around Shop presents the AN/APN I.

The AN/APN 1 Unit was originally designed for installation in aircraft and provided measurement of altitude during flight. It comprises the following:---



In addition it also contains a vast amount of useful components including:--- 3 Relays, one being a 4-pole changeover type. 3 1 megohm 1 per cent wire-wound resistors. One $8 \times 8 \times 20$ mfd. $350 \times 350 \times 150$ V D.C. condenser, 2 Panel mounting Fuse holders. 3 Twin-gang Potentiometers and several other components.

VALVE Line-up: --5×12SH7; 2×12SJ7; 2×955; 2×9004; 1×VR150/30; 2×12H6. Total of 14 valves, most of them are suitable for Car Radios.

THE COMPLETE UNIT is attractively housed in a black crackle metal case, suitable for rack or bench mounting; size $18'' \times 7'' \times 6''$. PRICE Complete (less dynamotor) 42/6



ABSORPTION WAVEMETER

Easily converted to 2 metres or 70 cm. In Copper-plated metal case $3\frac{1}{2}^{*} \times 4\frac{1}{2}^{''} \times 5\frac{1}{2}^{''}$ with dial calibrated 0-100 and 120V Neon Tube. Coverage approx. 190-210 Mc/s. New. 6/6 each post paid.

OSCILLOSCOPE CATHODE RAY TUBES

Type 3 BP 1., 3" short persistence, complete with Mumetal screen and base. Only 22/6 NEW. Post paid.

Miniature POCKET RADIO

fitted with small bayonet cap holder. Size 5 inches in

REFLECTOR

in bakelite case



2/6 post paid

ACCUMULATORS

Of well known manufacture. 2 volt, 10 ampere/hour. Lead Acid.

5/- Post and packing paid.

diameter by 3 inches deep.



00

Incorporating high "Q" technique using the New Ferrite rod. Made possible by simple conversion of an ex-Govt. Hearing Aid.

Technical Details. A Germanium Diode Detector circuit followed by the existing 3 valve Amplifier, giving adequate amplification throughout the medium wave band.

This conversion can be carried out in approximately 30 minutes.

BROS. LTD.

LONDON

NOTE: As the crystal microphone is not used in the Pocket Radio, it can, if desired, be used as a general microphone and it does not require a matching transformer. SEE and HEAR this Miniature POCKET RADIO demonstrated.

W.I.

NOTE : Orders and Enquiries to Dept. "W."

52 TOTTENHAM COURT ROAD

Shop hours : 9 a.m. to 6 p.m. Thursday : 9 a.m. to 1 p.m.

OPEN ALL DAY SATURDAY

Telephone : LANgham 0141

The Walk-around Shop

(1) R.F. TRANSMITTER

A sub-chassis $3\frac{1}{2}'' \times 6\frac{3}{4}'' \times 2\frac{1}{4}''$ containing a R.F. Transmitter operating 67.42 cm. (445 Mc/s) with a bandwidth of 40 Mc/s. Modulation of its carrier is by means of a Moving Coil Transducer with a metal diaphragm. The proximity of the diaphragm effectively changes the resonant frequency of its tuned circuit, to produce frequency modulation. This transmitter utilises TWO 955 (VT 121) valves, and can quickly be converted for Radio Controlled Models; the frequency for this purpose being in the band, or for PRICE, post paid 18/6 70 cm. work.

(2) RECEIVER

A sub-chassis $3\frac{1}{2}$ " $\times 6\frac{1}{4}$ " $\times 2\frac{1}{4}$ " houses a Receiver tuned to the transmitting frequency. Contains TWO 9004 valves. For use in 70 cm. band.

PRICE, post paid 12/6

(3) A.F. AMPLIFIER

An Audio Frequency Amplifier in a sub-chassis $5'' \times 3'' \times 3\frac{1}{4}''$ R/C coupled, using TWO 12SH7 and ONE 12SJ7 valves; and can be used for Telephone Intercom., Pre-Amplifiers, etc.

PRICE, post paid 15/-





160

MAINS TRANSFORMERS Primary, 200-250 v. P. & P. 2/-. 300-0-300, 100 mA. 6 v. 3 amp. 5 v. 2 amp., 22/6.

Semi-Shrouded, drop-through 380.0. 380 v., 120 mA., 6.3 v. 4 amp., 5 v. 2.5 amp., 22/6.

Drop thro' 350-0-350 v. 70 mA. 6 v. 2.5 amp., 5 v. 2 amp., 14/6.

Chassis mounting or drop-thro'. Pri. 110 250 v. Sec. 350-0-350, 250 mA., 6.3 v. 7 amp., 6.3 v. 0.5 amp., 5 v. C.T., 0.5 amp. 4 v. 4 amp. P. & P. 3/6, 32/6

Chassis mounted and fully shrouded, 80 mA., 6 v. 3 amp., 5 v. 2 amp., 14/6. 250-0-250 80 mA., 6 v. 4 amp., 14/-.

Drop thro' 270-0-270, 80 mA. 6 v 3 amp., 4 v. 1.5 amp., 13/6. Drop thro' 270-0-270 60 mA., 6 v. 1p., 11/6.

250 v. 350 m.A., 6.3 v. 4 a., twice 2 v 2 a., 19/6.

Anto-trans. Output 200/250 H.T. 500 v 250 mA., 6 v. 4 a., twice, 2 v. 2 a., 19.6. 250-0-250, 60 mA., 60 0-5-6.3 v. 1.5 a., 10/6. 6.3 v. 1.5 a.,

Auto Trans. Input 200/250. H.T. 350 v. 350 mA. Separate L.T. 6.3 v. 7 a., 6.3 v. 1¹/₂ amp., 5 v. 3 amp., 25/-. P. & P. 3/-.

Primary, 230 v., fully shrouded, screened primary, 13 v. 1 amp., 7/6.

Pri. 200 v. Sec. 500-0-500 and 500-0-500 250 mA., both windings. 4 v. 3 amp. 4 v. 3 amp., 39/6. P. & P. 5/-.

4 v. 3 amp., 39/6, F. & F. 5/-, Mains Transformer, fully impregnated. Input 210, 220, 230, 240. Sec. 350-0-350 100 mA., with separate heater trans-former. Pri. 210, 220, 230, 240. Sec. 6.3 v. 2 amp., 6.3 v. 3 amp., 4 v. 6 amp. and 5 v. 2 amp., 30/-, P. & P. 6/-, 970-0 200, 7 math 200, P. & P. 6/-, 350-0-350 75 mA. 6.3 v. 3 a. tap 4 v. 6.3 v. 1 a., 13/6.

500-0-500 125 mA. 4 v. C.T. 4 : C.T. 4 a., 4 v. C.T. 2.5 a., 27/6. 4 a., 4 v.

500-0-500 250 mA. 4 v. C.T. 4 a., 4 v C.T. 5 a., 4 v. C.T. 4 a., 39/6. 6hin. M.E. Speaker, 1,000 ohm field.

R. & A. T.V. energised 61in. speake with O.P. trans, field coll, 175 ohm 9/6. P. & P. 2/6.

B. & A. 61in. M.E. speaker, with O.P. trans. field 440 ohms, 10/6. P. & P. 2/6. Volume Controls. Long spindles less switch, 50K, 500K, 1 meg., 2/6 each. P. & P. 3d. each.

Volume Controls. Long spindle and switch, $\frac{1}{2}$, $\frac{1}{7}$, 1 and 2 meg., $\frac{4}{7}$ each. 10K and 50K, $\frac{3}{78}$ each. $\frac{1}{78}$ and 1 meg., long spindle double pole switch, minia-ture, $\frac{5}{7}$ P. & P. 3d. each.

Trimmers, 5-40 pf., 5d 10-110, 10-250, 10-450 pf., 10d.

Twin-Gang .0005 Tuning Condenser; 5/-With trimmers, 7/6.

Twin Gang. .0005, with feet, size $3\frac{1}{2} \times 3 \times 1\frac{1}{2}$ in., 6/6.

3-gang .0005, with feet, size 42×3× 14in., 7/6.

T.V. Coils, moulded former, iron-cored wound for re-winding purposes only. Ali-can 1% x 1% n., 1/- esch, 2 iron-core Ali-can 2% % in., 1/6 each.

Used Metal Rectifier, 250 v. 150 mA., 6/6. Metal Rectifier, 230 v. 45 mA., 6/-. Metal Rectifier, RM2, 125 v. 100 mA., 3/6


OUTPUT TRANSFORMERS. Standard OUTPUT TRANSFORMERS. Blandard Kype 5,000 ohns limp., 4/9; 42-1 with extra feed-back windings, 4/3. Minia-ture 42-1, 3/3. Multi-ratio 3,600, 7,000 and 14,000, 5/6. 10-watt push-pull, 6/6 matching, 7/s. 90-1 3 ohm speech coll, 6/6.

PUSH-BACK CONNECTING WIRE. Doz. yds., 1'6. Post paid.

STANDARD WAVE-CHANGE

SHADJAGD WAVE-CHANGE SWITCHES. 4-pole 3-way, 1/9: 5-pole, 3-way, 1/9: 3-pole, "away 1/9: 0-pole 3-way, 3/6: Miniature type, long spitale 3-pole 4-way, 4-pole 3-way and 4-pole 2-way, 2/6 cach. 2-pole 11-way, twin-wafer 5/-; 1-pole 12-way single wafer 5/-, P. & P. 3d.





Introduction of the second states, to search and the second state of the second states. Frequency can be set to any channel within the 186-196 Mc/s band. I.F. will work into any existing T.V receiver between 24-68 Mc/s. Input arranged for 80 ohm feeder. EF80 as BF amplifier ECC31 as local oscillator and mixer. The gain of the first stage, R.F. amplifier 10DB. Required power supply of 200 D.C. at 32 mA, 63 v. A.C. at 0.6 amp. Input filter ensuring freedom from unvanted signals. Simple adjustments only, no Instruments required for triuming. Will work into any T.R.F. or superbet. Size $4 \times 24 \times 10^{-1}$ R. et A. 26, 6 20/18/6. Double wound mains transformer, 200/250 v. metal rectifier, and smoothing condenser to suit above 18/6.

WIRELESS WORLD

R.F. E.H.T. OSCILLATOR COLL. 6-9 KV with EV51 recifier windur, and circuit discrements. As above but complete with 6V6, EV51 and associated resistors and condensers. Circuit disgram, 37(6, As above but complete with line 0.P. transformer, scan colls and frame 0.P. transformer, E2(19)6. F. & P. 3).

SP109. As above complete with the Orient PLASTIC GABINET, as illustrated, 11jin. × 6jin. x 5jin., in Walnut and Orcean, also in polished Walnut complete with T.R.F. ohassis, 2 waveband scale, station names, new wave-band, back-plate, drum. pointer, spring, drive spindle, 3 knobs and back. 22(6, P. & P. 3/6, AS ABOVE, with superhet chassis, 22(6, P. & P. 3/6, Elther of the above items complete with 5° P.M. speaker und O.P. transformer, 17/6 extra. Used metal rectilier, 230 v. 30 mA. 3/62 gang with trimmers, 6 cf. M. and L.T.R.F. colls, 5/-; 3 obsoitet ex-Gort. valves, 3 v/h and circuit, 4/6; heater, trans. 3/+; volume control with switch, 3/6; wave-change switch, 2/+; 33×33 mf.4/-; blas condenser. 1/-; resistor kit, 2/-; condenser kit, 4/-Veed A.C. mains 200/230 volts, 4 valve plus n

Used A.C. mains 200/250 volts, 4 valve plus metal rectifier, medium wave superhet in polished walnut cabinet, size 14 x 9] x 74°_{\circ} complete with valves 6K8, 6K7 6Q7 and 6F6. 6_{3} P.M. speaker. Fully guaranteed. P. & P. 7(6. $\pm 3/15/$.

P. M. SPEAKERS. 61" closed field 18/6. 8" closed field 20/6. 10" closed field 25/-. 31" 16/6-P. & P. on each 2/-.

EXTENSION SPEAKER in polished walnut, complete with 8in. P.M. P. & P. 3/-. 24/6. SINGLE SPEED PLAYER. A.C. mains 200/250 v., complete with needle armature pick-up in a really wonderful polished waint cabinet, will take up to a 12 inch record. Pall-out draw on steel runners. Original list price 85/17(6, our price 24/19/6, post and packing 10/-.

Three speed automatic changer by a very famous manufacturer, current model. W. 7in., 10in. or 12in. records mixed. Turnover crystal head. Cream finish. VERY LIMITED QUANTITS. A.C. Mains 200/250. £7/19/6. P. & P. 4/6. Will take

1,200 ft. High impedance recording tape on aluminium spool. 12/6 post paid. CUB one-sixth h.p. A.O. 220/230 v. by Brook Motors. Reversible for continuous running, £4/9/6 Post and pkg. 7/6.

Radiogram Chassis, 5 valve A.C./D.Q. 3 wave-band superhet 195/255 v. 19-49, 200-550 and 1,000-2,000 metres, I.F. 470 Ko, size of chassis 13 × 6¹/₂ × 2¹/₂in., size of scale 7¹/₂ × 3¹/₂in. Valve Une-up 10C1, 10F9, 01.D11, U404 and 10P14. Twin mains filter input, 2 dial lights and 8in. P.M., £8/17/6. P. & P. 5/-.

SPECIAL OFFER 8in. P.M. speakers, removed from chassis, fully guaranteed. All by famous manufacturers. P. & P. 1/6. 12/6.

CONSTRUCTOR'S PARCEL, medium and long wave A.C. mains 230/250 2-valvé plus metal constructions of the second seco

CONSTRUCTOR'S PARCEL, comprising chassle 121 x 8 x 21in, cad. plated, 15 gauge, v/h., LF, and trans. out-outs, back-plate, 2 supporting brackets, 3 wave-band scale, new wavelength stations names. Size of scale 114 x 48in, vire, vp, drum, 2 pulleys, pointer, 2 bub holders, 5 part, 16, v/h., 4 knobs and pair of 460 L/2 , start, range, 15 K mid. 300 with, a knobs and pair of 460 L/2, start, range, 15 K mid. 200 with, starts, and pair of 460 L/2, starts, and 64in. M.E. speaker with 0.F. trans. 39/6, F. & F. 3/6.

CE100 Coil packs in first-class condition less oscillator section, complete with 4-gang tuning condenser, 19/6. P. & P. 3/6.

CR100 465 Kc. I.F.s, types 3, 4 and 5 and F.B.O., new condition, 7/6 each. 465 Kc. Xtal for CR100, 12/6

4-gang tuning condenser for CR100, 9/6.

Track turning concenter for GA200, 870. POLISHING ATTACHNENT for electric drills. Quarter inch spindle, chromlum plated 5in. brush, 3 polishing cloths and one sheepskin mop mounted on a 3in. rubber cup. Post and pkg. 1.6. 12/6. Spare sheepskin mops. 2/6 such. POTATO AND VEGETABLE PEELER By Iamons manufacturer. To suit models A200 and A700. Capacity 41bs, complete with water pump. All aluminium construction, while store-enamelled minh. Originally intended for adaptation on an electric lood-mixer, can be easily con-verted for hand operation, 39/6. P. & P. 3/-.

USED A.C. MAINS 5 VALVE, 3 WAVE-BAND SUPERHET CHASSIS

Size 11) x 8; 31n. complete with 3 wave-band cale, size 104 x 51n. pair of 455 Ke/s IPs. tuning condenser, mains transformer, volume control with witch, tone control. 3 waveband condensers and resistors and biasing condensers. 19/6. Fost & Pkg. 3/6. 40-WATT FUORESCENT KIT, A.C. mains 230/240. Comprising choke, power-factor con-denser, 2 tube holders, starter and starter-holder. P. & P. 3/-. 17/6.

20 watt A.C. or D.C. 200/250 v. FLUORESCENT KIT comprising trough in white stoved enamel finish, two tube holders, starter and holder and barreter. Post and packing 1/6, 12/6.



GOODS NOT DESPATCHED WHERE CUSTOMS DECLARATION IS APPLICABLE Terms of Business : Cash with order. Despatch of goods within 3 days from receipt of order. Where post and packing charge is not stated please add 1/6 up to 101-, 21- up to £1. and 2/6 up to £2. All enquiries S.A.E., lists 5d. each.



Mains Droppers. 0.3 amps., 460 ohms. tapped 280 and 410, 1/6; 0.2 amp., 717 ohms, tapped at 100 ohms, vibrous, 1/6; 0.3 amps. 580 ohms, tapped 700 and 251, 2/6; 0.2 anup. 1,000 ohms, vibrous, tapped 2/6; vibrous, 0.3 amp., 700 tapped 680, 640, 600, 3/6. P. & P. on each 3d.

T.V. Width Controls, 3/6. PERSONAL SHOPPERS ONLY. Enlarger, 17/6: 12in. 27/6.

Germanium Crystal Diode, 1/6, post paid Used 9in. Tube with ion burn, 17/6,

post paid.

Line O.P. Transformer in aluminium can mounted in rubber, 12/6. Speaker Matching Unit on aluminium chassis, 3-15 ohms reversible, 12-6.

Speaker Matching Unit on alumnluum chassis, 3-15 ohms reversible, 12:6. Line and E.H.T. Transformer, 14 Kv., using forrocart core, complete with line and width control, and corona shelds U37 rectiler winding, 35/-. Line and E.H.T. Transformer, 9 Kv., usisg ferrocart core, complete with built-in line and width control. Mounted on small all-chassis. Overall size 43×1jin. EVSI rec. winding, 27(8. Scan poils low line low immedance Scan coils, low line low impedance frame, complete with frame transformer, to match above, 27,6. P. & P. 2/-. to instal BERT. Transformer, 9 Kv. ferrocart core, EY51, heater winding, complete with scan colls and frame output transformer, and line and width control. $\pounds 2^{15}/$ - P. & P. 3/-.

As above, but complete with line and frame blocking transformers. 5 Henry 250 mA. choke, 100 mfd. and 150 mfd. 250 wkg. 380 mA. A.C. rippls. £2/19/6. P. & P. 3/-.

Valve Holders, moulded octal Mazda and loctal, 7d. each. Paxolin, occal Mazda and loctal, 4d. each. Moulde-1 B7G, B8A and B9A, 7d. each. B79 moulded and B9A with screening can 1/6 each.

32 mfd. 350 wkg		
16 x 24, 350 wkg	4/	-
4 mfd., 200 wkg	1/	3
16×8 mfd., 500 wkg.	4/	
16×16 mfd., 500 wkg.		
16×16 mfd., 450 wkg.	3	
32 × 32 mfd., 350 wkg.	4/	
25 mid., 25 wkg	···· · · · · · · · · · · · · · · · · ·	1d.
250 mfd., 12 v. wkg.	ti	
16 mfd., 500 wkg., wil		
8 mfd., 500 v. wkg., wi		
8 mfd., 350 v. wkg., ta		
50 mfd., 25 v. wkg., wi		9
100 mfd., 350 wkg		-
100 mfd., 450 v. wkg.,	280 mA.,	
A.C. ripple	3/	11
150 mfd., 350 v. wkg.,	280 mA.	
A.C. ripple		6
200 mfd., 275 wkg		
16+16 mfd., 350 wkg.		
50 mfd., 180 wkg	1/	
65 mfd., 220 wkg	1/	
8 mfd., 150 wkg	····· 1/	
60 1 100 m/d 880 ml	····· 1/	
60+100 mfd., 280 wk	(g 7/	
50 mfd., 12 wkg	· · · · · · · · · ·	1d.
50 mfd., 50 wkg	· · · · · · · 1/	9

Miniature wire ends moulded, 100 pf., 500 pf., and .001, each, 7d.

Combined 12in. mask and escutcheon, in lightly tinted Perspex. New aspect edged in brown. Fits on front of cabinet, 12/6. As above for 15 in. tube, of 17/6.

Frame Oscillator Blocking Trans., 4/6. Line Osc. Blocking Trans., 4/6.

Line 03. J. CHOKES: 2-20 Hen. 150 mA., 15/-. P. & P. 3/-. 6 Hen., 275 mA., 15/-. P. & P. 3/-. 100 Hen., 40 mA., 15/-. P. & P. 3/-. 2 henry 150 mA. 3/6: 250 mA. 10 henry. 10/6; 5 henry 230 mA., 60 ohms., 6/6

Wide Angle P.M. Focus Units. Vernier adj. state tube, 15/-.

Energised Focus Coil, low resistance mounting bracket, 17/6. Ion Traps for Mullard or English Electric tubes, 5/-, post pald.

Standard 465 Kc. iron-cored I.F.s., 4×1 $\frac{1}{2}$ ×1 $\frac{1}{2}$ in, per pr., 7/6. Wearite standard, iron-cored, 465 Kc. I.F.s., $\frac{1}{2}$ ×1 $\frac{1}{2}$ ×1 $\frac{1}{2}$ in., per pr., 9/6.

Iron-Cored 465 Kc. Whistle Filter, 2/6. 465 KC. MIDGET I.F.s. Q.120 size Jin. long, lin. wide, jin. deep by very famous manufacturer. Prc-aligned adjustable iron-dust cores, per pair, adjust 12/6.



oth

SAMSON'S SURPLUS STORES LONDON'S GREATEST DEALERS IN RADIO AND ELECTRONIC EQUIPMENT

HEAVY DUTY TRANSFORMERS by famous Manufacturers. All tropically rated. Pri. 230 v., Sec. 50 v., 20 amp. completely enclosed. £6/10/-

Sec. 50 v., 20 unit. Pri. 230 v., Sec. 11 v. 150 amp. £7/19/-, plus carr. Pri. 115 v., Sec. 17.5 v. 15 amp., and 2.2 v. 18 amp., 35/-, carr. 4/-. Sec. 8.2 v. CT 10 amp., 25/-, carr.

Pri. 200-250 Sec. tapped 10-12 v., 16 amp., 32/6, carr. 4/-.

A.M. H.T. Transformers, Pri. 230 v., Sec. 1,500 v., 1.6 KVA, 65/-, carr. 7/6.

1154 TX HT Transformers, Pri. 200-250 v., Sec. tapped 1250-1300 v., 350 mA., 35/-, carr. 4/-. Smoothing chokes to match, 10/6, carr. 2/-.

HEAVY DUTY SLIDING RESISTORS. We have London's largest selection. Listed below are a few types of our range.

are atter types clour range. 5.3 ohms, 8 amp. with geared control, 35/-, 0.4 ohm. 25 amp. with geared control, 17/6. 1 ohm. 12 amp. Slider control, 12/6. 7.5 ohm. 4 amp. geared control, 15/-. 50 ohm. 1 amp. very fine slow motion control, 8/5. 100 ohm. 1.5 amp. slider control, 22/6. Carr. on all resistors, 2/-.

ALKALINE BATTERIES. Crates of five cells giving 6 v. at 58 A.H. Size of wood crate 15 \times 53 \times 114 inches, £5/19/6, plus carr. 7/6. Single cells 2.4 v. 18/20 A.H. Size 41 \times 6 \times 33 inches, 15/-, carr. 2/-. Brand new meters by famous Makers, 4in. Round Flush MI Ammeters, 0-40 amp., 500 c/s. Maker's tolerance slightly less at 50 c/s., 35/-, P.P. 2/-. 34 in. Round Flush MC 0-400 MA, 30/-, P.P. 2/-. 34 in. Round Flush 500 MA, 100 MA, 50 MA, 15/- ea. P.P. 1/6. 0-20 c. A.C. 50 c/s. 24 in. Round Flush Blank Scale or Calibrated 10/6. P.P. 1/6. 0.5 amp. RF 2in. Sq. Flush, 8/6. P.P. 1/-. Many other types of High Grade Meters available. Let us know your requirements. ALKALINE BATTERIES. Crates of five cells

Let us know your requirements.

H.T. SUPPLY KIT includes Transformer, pri. 200-250 v., and Metal Rectifiers to give 220 v. D.C. 110 m/A, as used in the A.M. 1155 Receiver power supply unit, 17/6, pp. 2/-.

COMMANDO ASSAULT TELEPHONE CABLE, P.V.C., 1,000 yard drums, Ideal tele-phone cable and very useful for the home and graden, 12/6 per drum, P.P. 1/6.

EXIDE 10 VOLT 5 A.H. GLASS ACCUMU-LATORS. Size: 7in. x 2jin. x 5in. Suitable for H.T. unit construction and models, etc. Brand new in maker's cartons, 7/6, pp. 1/6.

WILLARD 24 V. 11 A.H. AIRCRAFT BAT-TERIES. Size: 8in. x 7±1n. x 7±in., 47/6, carr. 7/6.

ARMY FIELD TELEPHONES, TYPE DS. Buzzer calling, complete with hand set and bat-teries. Built-in strong metal cases. Suitable for teries. Built-in strong metal cases. Suitable (farms, building sites, workshops, etc., 49/6,

INSTRUMENTS, ADMIRALTY INTEGRA TORS, TYPE A S91. Incorporating very fine Galvo movement, coil 40 ohms. Centre zero to F.D. 1 microamp. Small mirror one metre radius. A very useful laboratory instrument, 65/e, carr. 2/6. METRO-VICKERS MASTER VOLTMETERS, 0-20 volts A.C. 50 cy. M.I 6in. mirrored scale, 25/-, P.P. 1/6.

30FT. AERIAL MASTS. Comprising nine tubular steel sections, length 4ft., dia. 2in. Top plate and base. Pickets and guys not supplied. £5/10/-, carr. 7/6.

HEAVY DUTY CANADIAN ADMIRALTY 6in. BLOWERS. Motor Spec. 220 A.C. D.C. I h.p. R.P.M. 2,600. Series wound, continuous rating. £11/10/-, plus carr.

ALL MAIL ORDERS TO OUR EDGWARE ROAD BRANCH PLEASE. THIS IS OPEN ALL DAY SATURDAY. HOURS 9-6. 9-1 THURSDAY.



Very powerful $5\frac{1}{2}$ in. blades, overall length $7\frac{1}{2}$ in. Will operate on 15-20 volts. A.C. Brand new at a fraction of maker's price. 35/-, P.P. 2/-.

AMERICAN MINIATURE GEARED MOTORS



Overall length of motor 7¹/₂in. 39/6, P.P. 2/-. Brand New.

CROYDON ENG. CO., GEARED CAPACITOR/INDUCTION MOTORS



1154 TX H.T. TRANSFORMERS. Pri. 200-250 v. Sec. 1250-1300 v. 350 mA., 35/-, carr. 4/-

CONSTANT VOLTAGE TRANSFORMERS BY SOLA, U.S.A. Pri, 90-125 v. or 190-250 v. Sec. 115 v. at 2 kVA. Prl, and Sec. are completely isolated for 50 or 60 cycle operation. Approx. weight 2001b., £19/10/- each, £37/10/- per pair, carriage according to distance, limited supply only.

S.T.C. D.C. SUPPLY UNITS. A.C. input 200-250 volts, D.C. output 220 volts 1.5 amps. at 50 degrees C. Built in strong metal grey cabinet completely fused, £15, plus carr.

S.T.C. HEAVY DUTY D.C. SUPPLY UNIT. A.C. input 200-240 volt, output D.C. 50 volts 24 amps. with ammeter, fuses and control switch-ing. Built in strong grey metal cabinet size 2ft. 6in. × Ift. 7in. £27/10/-, plus carr.



ROLLS-ROYCE COOLANT PUMPS. heavy duty Turbine type pump driven directly from a splined socket 1,000-1,500 G.P.H. 14in. bore outlet. Brand new in maker's carton, 47/6.

12in. COPPER PLATED AERIAL RODS. Push-in sleeve joint, 8/6 per half gross, 15/- per gross. P.P. 1/6. SPECIAL PRICE FOR LARGER OUANTITIES.

LOOK! CO-AXIAL CABLE-LOWEST PRICE EVER. Super quality Ex Govt. 80 ohm. 100 yards, 50/-, carr. 4/-. 1,000 yards £17/10/-, carr. 15/-.

Amazing offer! First time on Surplus Market. MINIATURE ACCUMULATORS made by Willard Co., 36 v. 0.2 amp. Size $3\frac{3}{8} \times 1\frac{3}{8} \times \frac{3}{4}$. Weight $5\frac{1}{9}$ oz. $5\frac{1}{7}$, P.P. 6d. 6 v. 1.2 amp. Size $3\frac{3}{8} \times 1\frac{1}{4} \times \frac{3}{6}$. Weight $4\frac{1}{9}$ oz. 7/6, P.P. 6d.; or set of three 36 v. and one 6 v. In sealed container, £1, P.P. 1/3. Brand new and uncharged. Easily Olled with burgdermic suringe filled with hypodermic syringe.

NEW EX-ARMY HYPODERMIC S. Complete with 1 needle. 4/9 P.P. BRAND SYRINGES. Complete 6d. Extra needles 6d. ea.

PAINTON ATTENUATORS. Standard din. dia.spindle 500 ohm or 5,000 ohm, 10/6, P.P. 1/ BANKS OF FOUR RESISTANCE MATS. 690, 150 and two at 80 ohms. Size of each mat 8 x 63in, 10/6 per set, P.P. 1/6. U.S.A. 20 Amp. OVERLOAD SWITCHES, 5/6, P.P. 6d. VARLEY 6 VOLT DELAY SWITCHES, 5/-, P.P. 6d. SUNVIC CONTROL TYPE 602A, 4 pin Hot Wire replacement tubes, 7/6, P.P. 9d. FERRANTI 5 AMP KWH METERS, Jess case, brand new, 13/6, P.P. 1/6. less case, brand new, 13/6, P.P. 1/6.

BRAND NEW A.M. CONDENSERS BY FAMOUS MAKERS. 6 mfd. 1,500 v. wkg. Tropical, \$/-, carr. 1/6. 2.25 mfd. 2,000 v. wkg. tropical, \$/-, P.P. 1/6. 4 mfd. 800 v. wkg., 160 deg. F., 9/6. P.P. 6d. 4 mfd. 800 v. wkg. at 160 deg. F., 3/-, P.P. 6d. 4 mfd. 350 v. wkg. at 160 deg. F., 3/-, P.P. 6d. 4 mfd. 350 v. wkg. tropical, 2/6, P.P. 6d. 2 mfd. 1,000 v. wkg. 140 deg. F., 2/9, P.P. 6d. 0.01 mfd. cubular 5,000 v. wkg. 60 deg. C., 2/-, P.P. 6d.

FAMOUS MANUFACTURER'S EXPORT SPECIAL SETS. SETS. FAMOUS MANUFACTURER'S EXPORT SURPLUS. Includes Master and two extensions built in highly polished wood cabinets in Oak or Mahogany. Operates from 200-250 volts A.C. Valve line-up I UF41, UL42, and metal rectifier. The Master is designed to operate four extensions. Brand new in Maker's cartons with Installation instructions. £8/19/6, originally sold at 16 gns. Extra Extensions 27/6 each.

WESTINGHOUSE HEAVY DUTY CHAR-GERS. A.C. input 200-250 v. D.C. output 144 volts 6 amps. Built in metal cabinets, size 2/ft. × 1/ft. 10in. × 1/ft. 8in. With ammeter. Fine and coarse switch. Variable control fuses, and mains switch. £18/10/-, plus carr.

BRAND NEW EX-ARMY TELEPHONE LOUDSPEAKING UNITS. Type 4, YA4930 in makers' cartons. Comprising wall-mounting Speaker unit with Breast Mike, one Telephone unit with Handset, and one Telephone unit with Hand-mike and Headphones. Any pair of units Hand-mike and Headphones. Any pair of units can be used for two-way communication, or all three for a multi-station link-up. Ideal for Fairground announcing, Garages, Workshops, Sports events, etc., etc. Will operate over a distance of 5 miles with the utmost efficiency. No calling device is incorporated, but a simple buzzer circuit can easily be installed. Complete with full working instructions and batteries. Complete, $\delta T | 10^-$, Carr. 10/-. OR stations B and C only, £6, carr. 7/6. OR two type A stations, ideal for two-way telephone communication, $\delta 3/10/-$, carr. 5/-. Callers welcomed for demon-stration at either branch.

ORDERS ACCOME. PERSONAL SHOPPERS ACCEPTED M/A FROM COLLEGES, SCHOOLS, LABORATORIES, ETC.

169/171 EDGWARE ROAD, LONDON, W.2. TEL. : PAD 7851 AND **125 TOTTENHAM COURT** ROAD, W.1. TEL. : EUS 4982

SEPTEMBER, 1955

SEPTEMBER, 1955	
ALPHA	OFFER A
OF COVERNM	SELECTION
VALVEC ALL T	TOTED DECODE
DESP	ATCH
OZ4 6/- 6K7GT .	mp. Complete catalogue 6d.
IA5G1 0/0 6K/M IA7 II/6 6K8G IC5GT 8/= 6K8GT	8/- 35Z4GT 8/6
1L4 7/6 6L6G 1N5 10/- 6L7M	9/- AC6/PEN 5/6 7/6 ATP4 6/6
1R5 7/6 6N7 1S5 7/6 6Q7G 7/6 6Q7G	7/6 EI148 2/- 9/- EBC41 11/-
105	8/- ECL80 12/6 7/6 EF80 11/-
2A3 6/9 6SH7 2X2 5/- 6SJ7GT	6/- EL41 11/6 8/- EY51 13/6
3Q4 9/- 65L7 3Q5 10/- 65N7GT	8/- GZ32 12/6 9/- H30 5/-
3D6 5/9 6SQ7 3S4 8/6 6SS7	ATCH mp. Complete catalogue 6d. 6/6 25Z4G 9/- 6/9 35L6GT 8/9 8/- 35Z4GT 8/6 9/- AC6/PEN 5/6 9/- AC6/PEN 5/6 7/6 ATP4 6/6 7/6 ATP4 6/6 7/6 E1148 2/- 9/- ECL40 11/- 8/- ECL42 10/6 8/- ECL42 10/6 8/- ECL40 11/- 6/- EL41 11/- 6/- EL41 11/- 6/- EL41 11/- 6/- EL41 11/- 6/- ECL40 10/- 8/- GZ32 12/6 9/- H30 5/- 9/- H123DD 7/6 8/- KT2 5/- 14/- KT33C 11/6 8/6 KT66 10/6 9/- MS/PEN 5/- 7/6 PCF80 11/- 7/6 PCF80 11/- 8/6 VR53(EBC33) 7/6 8/6 VR53(EBC3) 6/6 8/6 VR53(EBC3) 7/6 8/6 VR53(EBC3) 7/6 8/6 VR53(EBC3) 7/6 8/6 VR53(EBC3) 7/6 8/6 VR53(EBC3) 7/6 8/6 VR53(EBC3) 7/6 8/6 VR55(EBC3) 7/6 8/6 VR55(E
4D1 9/- 6U4 4D1 3/- 6U5G	8/6 KT66 10/6 9/- MS/PEN 5/-
5U4 8/6 6V6G 5Y3GT 8/6 6V6GT	7/6 PCC84 11/6 7/6 PCF80 11/-
5Z3 8/6 6X5GT 5Z4G 8/6 7B7	
6A7 10/6 7C5 6A8G 10/6 7C6 6AC7 6/6 7H7	8/6 PEN220A 4/- 8/- PM12M 10/-
6AG5 7/6 7Q7 6AJ5 9/- 7R7	8/- OP21 7/6 8/6 \$130 8/6
6AK5 7/- 7S7 6AL5 7/- 7Y4	
6AM6 7/6 807 6AQ5 8/6 8D2	7/6 VR56(EF36) 6/- 2/9 VR57(EK32) 8/-
6AT6 8/- 9001 6B4 5/- 9002	
6B8G 4/= 9003 6BA6 8/6 9004 6BE6 8/= 9006	5/6 VR91(EF50) 6/- 6/- VR91(EF50Syl) 8/-
6BR7 9/6 954 6BW6 8/6 955	2/- VR92(EA50) 2/- 4/9 VR105/30(OC3) 5/6
6C4 8/- 956 6C5GT 7/6 12A6	
6CD6G 13/6 12AU7 . 6D3 7/6 12AX7 .	9/- VR136(EF54) 7/- 10/- VR137(EC52) 6/3
6D6 7/3 12C8 6F6G 7/6 12H6	8/- VR150/30(OD3) 9/- 5/- VP23
6F8G 7/- 12K7 6G6G 6/6 12K8GT	9/- VT501(TT11) 6/- 9/- VU39(MU12/14) 8/6
6H6 3/6 12Q7GT . 6J5G 5/- 12\$J7	9/- VU64(U12) 8/6 8/6 VU111(V1907) 3/6
6J5GT 5/6 12SK7 . 6J5M 6/6 12SQ7 .	. 8/6 X65 10/- 7/6 X65 11/6
6J7G 6/6 25A6G 6K6GT 6/6 25L6GT	. 10/6 Y63
6K7G 6/- 25Y5G .	9/- Atlas 150A 4/0
Wire Wound Controls R.C.A. Pre Set 25 ohms	CRYSTAL DIODES Plastle case, wire ends, 2 for 2/1.
Colvern CLE 1232/268 500 ohms 2/6 Colvern 1,000 ohms, spindle in. 2/6 Each	"Another Alpha Kit for you to build."
HEATER TRANSFORMERS 230 v. Input 2 volt .5 amp. 4/6	
230 v. Input 2 volt 3.0 amp. 7/9 230 v. Input 4 volt 1.5 amp. 5/- 230 v. Input 4 volt 3.0 amp. 10/-	
230 v. Input 5 volt 2.0 amp. 10/- 230 v. Input 6.3 volt .5 amp. 5/- 230 v. Input 6.3 volt 1.5 amp. 6/-	1000 P
230 v. Input 6.3 volt 3.0 amp. 9/- 230 v. Input 12 volt .75 amp. 5/-	3 Valve (6K7, 6J7, 6V6GT) Plus, Metal Rectifier, 2 Wave Band
SENTERCEL RECTIFIERS RM1, 3/9 ca.: RM2, 4/2 ca.: RM3,	Midget radio A.C. Mains, complete in every detail, full instructions, circuit diagram and shopping list
5/- ea.: RM4. 16/- ea. METAL RECTIFIERS	1/6. Complete kit down to nuts, bolts and solder £5/10/ Post 2/6
12 v. 1 amp., 1/6 ca.: 12 v. 1 amp., A 6 ca.: 2 v. 1 amp., 3/- ca.: 250 v. 45 mA., 6/3 ca.: 250 v. 75 mA., 7/6 ca.: 300 v. 60 mA., 7/6 ca.	POCKET TEST METER Ex-Govt. volt meter two ranges 0-15 v.: 0-250 v. D.C. Complete
	In case, 17/6 each.

1

СНА

NCES

WIRFLESS WORLD

<page-header></page-header>		And the strength of the
	WIRELESS WORLD	163
	IRON ELEMENTS	MAINS TRANSFORMERS
	Standard adaptable type, 230 v. 450 w., 1/8 ca. Morphy Bichards.	3-WAY MOUNTING TYPE
PURCIATION TO ANALY	replacement type, 3/9 ca. H.M.V. replacement type 3/- ca.	Primary; 200-220-240 v. Secondaries; 275-0-275 v. 80 mA. 0-6.3 v. 4 amp.
		MT2
	Midget Badio Construction	Becondaries: 350-0-350 v. 80 mA. 0-6.3 v. 4 amp.
	tape recorder	0-5 v. 2 amp. Both tapped at 4 v 17/6 ca.
	Oscilloscope 2/6	K3/25 5/8; K3/40, 7/6; K3/45, 8/2; K3/50, 8/8; K3/60, 9/8;
	Practical Circuits Manual 3/6	
		8 × 8 mid 450 = 4 - 99 × 99 mid 450 = 8/11
	Each	8 x 16 mfd. 450 v 4 - 32 x 32 x 8 mfd. 350 v. 5/6 8 x 24 mfd. 350 v 3/- 32 x 32 mfd. 350 v.
	L.E.M. Silver Mica 1,000 pF 10% 34d. L.E.N. Silver Mica 100 pF. 5% 34d.	$12 \times 4 \text{ mfd. } 450 \text{ v.} \dots 2/9$
	L.E.M. Silver Mica 300 pF. 10% 34d.	
	L.E.M. Silver Mica 350 pF. 176 31d.	16 x 16 x 8 mfd. 350 v. 3/6 BR. 1650. 16 mfd. 500 v. 3/3 20 x 20 mfd. 500 v
	F.C.C. Silver Mica 1,000 pF. 10% 3id.	24×16 mfd. 350 v 3/6 8×8 mfd. 500 v 4/-
		32 mfd. 460 v 3/- 32 × 8 mfd. 350 v 3/6 16 × 16 mfd. 500 v 5/-
	Taxley Switch 1 pole 8 way 14in.	OCHOR DOL BACKS
Brandard Hu. Browners 200 of Mail 2000 v: 0.1 aff. 0.000 v: 0.0 aff. 0.000 v: 0.	rrow Toggle Slotted Dolly S.P. 1/9	Type H.O., 48/- each. Type L.M., 40/- each. Type T.B., 50/-
Bar Mana Dropper 725 ohm Om Id, 800 v: 10 mid, 1000 v: 1 mid, 350 v: .02 mid, 750 v Miller Monided Mics AP .000 414 Second S	Each	SPRAGUE CONDENSERS
	Tric Mains Dropper 725 ohms	.05 mfd., 500 v.: 0.1 mfd., 1,000 v.: .1 mfd., 350 v.: .02 mfd., 750 v. All 9/~ doz.
Under Chips Disc. With State Chips Disc. With State Chips Disc. State Chips Disc. And Constructional Cocka Valve Ender Disc. And Cocka Valve Ender Disc. And Cocka Valve Ender Disc. Minimum Lassboard state requires Disc. State Cocka Valve Ender Disc. Minimum Lassboard state requires Disc. State Cocka Valve Ender Disc. Minimum Lassboard state requires Disc. State Cocka Valve Ender Disc. Minimum Lassboard state requires Disc. State Cocka Valve Ender Disc. Minimum Lassboard state requires Disc. State Cocka Valve Ender Disc. State Cocka Valve Ender<	1F File Wound Chokes 1/-	
$\begin{array}{c} \begin{array}{c} \begin{array}{c} \begin{array}{c} \begin{array}{c} \begin{array}{c} \begin{array}{c} \begin{array}{c} $	Dubilier Nitrogol B45 12 mfd.	
20. W. S.L.W. SCHWEIGHT MET. 1/1 R.S. MONACH ATTENTION 1/1 R.S. MONACH ATTENT 1/1 R.S. MONACH ATTENT 1/1 Rese mate will autochange on all the peedse The second of the	350 v	*
	Atreous Enamelled Resistors	*
RECORD CHAVER There apped XILADCER There speeds, Th., 10in, and 12in. There property XILED THE., 10in, and 20in. Records. William Control and Sile. View Status 20in.		* 1100 *
 three speeds. 7L., 101n. and 12in. 2010. and 2010.	RECORD CHANGER	
They have separate applying for LB. The attractive walnut finished is available in the fore file. A bills, with being baseboard. The attractive walnut finished is available in the fore file. A bills purchase enables us to fore file. A bills purchase the attractive walnut finished is available in the fore file. A bills purchase the attractive walnut finished is a second purchase the attractive walnut file attractive walnut fi	three speeds, 7in., 10in. and 12in. They play MIXED 7in., 10in, and	*
Minimum Daseboard size required binx 213, and height below baseboard offer these RAND NEW UNITS at the sceptional price. These units the sceptional price. These units came baseboard bits for a creat came with creat bakelits arr. OMMLETE WITH STULL IN. STRUCTIONS, 20/10/6. * The attractive walnut finished cabinet is available to folla, or Sin, speaker units. Metal speaker fret. Sin, tree baseboard bits back and rubber feet. * OMMLETE WITH STULL IN. STRUCTIONS, 20/10/6. * * * * * * * * Sin, or Sin, speaker units. Metal speaker fret. STRUCTIONS, 20/10/6. *	They have separate sapphire for L.P.	*
A built purchase enables use for the second of the the SRADD NEW WINTS at the sceptional price. These units the sceptional price. The scent price and sceptional price. The scent price and sceptional price. The scent price and scent price and scent price. The scent price and scent price. The scent price and scent price. The scent price and scent price and scent price. The scent price and scent price and scent price. The scent price and scent price and scent price. The scent price and scent price and scent price and scent price and scent price. The scent price and	and 70 r.p.m. which are moved into position by a simple switch.	
 24.16. A bolk purchase enables us to offer these RAND NEW UNITS at the secoptional price. These units of 64.16.16.10.10.10.10.10.10.10.10.10.10.10.10.10.	14in.x12in., with height above	
this exceptional prior. These units that the base is beautifully finding the creating and with cream bakelite arm. The fire 16/6 each. Since the fir	2 in. A bulk purchase enables us to offer these BRAND NEW UNITS at	for film or Sin, speaker units. Metal speaker fret,
CONTRUCTIONS, 29/19/6. AMERICAN IND ICATOR UNIT TYPE BOSSA Brand new Incorporating Sin. tube SBR1, with mu-metal shield, 2-2, GRN707, 2-oH607, 6X66, 2X2, 6G66, 9 potentiometers, 24 v. artin switch motor, transformer, and a hot of anal components. The whole unit which measures only 8/1n. Sin. X13/Bu. is brand new enclosed in black crackle box, and can be supplied at 65/- plus 0/- a de fin. Sin. Brown Knobs, per lines enclosed in black crackle box, and can be supplied at 65/- plus 0/- a de fin. Sin. Brown Knobs, per lines enclosed in black crackle box, and can be supplied at 65/- plus 0/- a de fin. Sin. Sin. Highweight unit files of all in. Speaker files enclosed fin. with transformer lines enclosed fin. with transformer files of all in. Speaker files enclosed fin. with transformer lines enclosed fin. with transformer files of all in. Speaker files enclosed fin. with transformer files of anal components. See A 101n. Sin & Sin Rightweight unit file close of all in. with enclosed fin. with residence file with deline enclosed file with deline enclosed file with enclosed fin. with components, assorted, per dozen. file hole of wing edance badphone units (inaert in lead) enclose file with charge sextra, as follows; of orders value 10/- add 9d.; 20/- add 1/6; file file with class of a de file with charge sextra, as follows; of orders value 10/- add 9d.; 20/- add 1/6; file file man Packing charges extra, as follows; of orders value 10/- add 9d.; 20/- add 1/6; file file add 1/6; file add 2/- unless otherwise stated Minimum C.O.D. fee and post- age 2/3. MAIL ORDER ONLY DIDIO SUPPPLY CO.J. fee and post of a male contor, eds. A. D. Son down when building the stated Minimum C.O.D. fee and post- age 2/3. MAIL ORDER ONLY Wenn on building the order of a male statele for all file file add 2/- unless otherwise of a male contor, eds. A. D. Son down when building the stat	this exceptional price. These units are beautifully finished in cream.	* 6jin. type: Measures 8jin. x 8jin. x 4jin. at base. *
AMERICAN ENDIGATOR UNIT TYPE BOSSEABand new filcoroprating lin, with Service appropriation with and the service of	COMPLETE WITH FULL IN-	4. Sin, type: Measures 10; in. x 10; in. x 5in., at base.
TYPE BC8984 Brand new incorporating Sin. tube SBP1 or the		
3BP1, with mumetal shield, 2- 668707. 2-64807. 6360, 22., 6666, 9 potentiometers, 24 v. aerial switch motor, transformer, and a hout of anall components. The whole unit witch measures out 9 81a. X. 81a. X1281a. Is brand new enclosed in black crackle box, and can be amplied at 65/- plus 5/- F. & ?. If a fine standard type 12/6 ex. 12/6 ex. 12/7 ex. 12/6 ex. 12/7 ex. 12/6 ex. 12/7 ex. 12/6 ex. 12/6 ex. 12/6 ex. 12/6 ex. 12/7 ex. 12/6 ex. 12/7 ex. 12/	TYPE BC929A	
switch motor, transformer, and a hoet of small components. The whole shin x13in is brand new enclosed in black crackle box, and can be supplied at 65/- plus 57/8 can. Bakelite case. Double coll Buz Zeris, each Alter type Bakelite case. Double coll Buz Zeris, each High to low impedance beadphone units (incert in lead) acch mandemarks, assorted, per dozen. Bakelite Needle cups, each Bakelite Needle	3BP1 with musmetal shield, 2-	Dala Sin Granken
determ 5/8 Backelite case. Double coil Buz 5/8 Backelite case. Double coil Buz 2/8 Backelite case. Double coil Buz 2/8 Attiminium Undrilled with Reinforced corners. Available in the following iter. Science and proper 1,340 ohms, iso ohms, each. 2/6 Box, 4 BA Nuts and Boiles, each. 2/6 Intervalve Transformers & Sr. Equip, each. 2/6 Bubber groundense backphone units (Inacet in lead) 3/6 Bubber groundes. 3/6 Backelite Needle cups, each. 1/6 Yalve Switch, 1 Pole. 9 Way, each	6G6G, 9 potentiometers, 24 v. aerial switch motor, transformer, and a host	Plessey 64in. lightweight unit
determ 5/8 Backelite case. Double coil Buz 5/8 Backelite case. Double coil Buz 2/8 Backelite case. Double coil Buz 2/8 Attiminium Undrilled with Reinforced corners. Available in the following iter. Science and proper 1,340 ohms, iso ohms, each. 2/6 Box, 4 BA Nuts and Boiles, each. 2/6 Intervalve Transformers & Sr. Equip, each. 2/6 Bubber groundense backphone units (Inacet in lead) 3/6 Bubber groundes. 3/6 Backelite Needle cups, each. 1/6 Yalve Switch, 1 Pole. 9 Way, each	unit which measures only Sain. X	Lectrona 6 in. with transformer
dezen 5/8 Bakelite case. Double coll Buz. 5/8 Bakelite case. Double coll Buz. 2/8 Atuminium Undrilled with Reinforced zers, each. 2/6 Box. 4 BA Nuts and Bolts, each. 2/6 Bitervalve Transformers & S.r. Equip, each. 3/6 Bitervalve Transformers, asserted, per dozen. 3/6 Bakelite Needle cups, each. 1/6 Valver Switch, 1 P.ole, 9 Way, each. 1/6 Yalver Switch, 1 P.ole, 9 Way, each. 1/6 Valver Switch, 1 P.ole, 9 Way, each. 1/6 Orders value 10/- add 9/6; 20/- add 1/6; 40/- add 1/6; 40/- add 9/6; 20/- add 1/2; 2/1 Orders value 10/- add 9/4; 20/- add 1/2; 2/1 2/1 MAIL ORDER ONLY Ext GOVERNMENT AND SURPLY and Song down when building the value for all former or Song down when building the value for all 1/2 each. MAIL ORDER ONLY	in black crackle box, and can be	Plessey 8in. lightweight unit
dezen 5/8 Bakelite case. Double coll Buz. 5/8 Bakelite case. Double coll Buz. 2/8 Atuminium Undrilled with Reinforced zers, each. 2/6 Box. 4 BA Nuts and Bolts, each. 2/6 Bitervalve Transformers & S.r. Equip, each. 3/6 Bitervalve Transformers, asserted, per dozen. 3/6 Bakelite Needle cups, each. 1/6 Valver Switch, 1 P.ole, 9 Way, each. 1/6 Yalver Switch, 1 P.ole, 9 Way, each. 1/6 Valver Switch, 1 P.ole, 9 Way, each. 1/6 Orders value 10/- add 9/6; 20/- add 1/6; 40/- add 1/6; 40/- add 9/6; 20/- add 1/2; 2/1 Orders value 10/- add 9/4; 20/- add 1/2; 2/1 2/1 MAIL ORDER ONLY Ext GOVERNMENT AND SURPLY and Song down when building the value for all former or Song down when building the value for all 1/2 each. MAIL ORDER ONLY		Mains energised Sin unit, 1,000 21/10 ea.
Bakelite case. Double coll Bizz Bakelite case. Double coll Bizz Bars, cach 276 Bars, cach 276 Bris Dropper, 1, 340 ohms, 150 ohms, each 276 Box, 4 BA Nuts and Bolks, each 276 Binz Yuks And Bolks, each 276 Babbilte Neadle crups, each 176 Babbilte Neadle crups, each 176 Waxler Switch, 1 Pole, 9 Way, each 176 Yaxley Switch, 1 Pole, 9 Way, each 176 Westectorr, WX122, W4, WX6, each 276 Orders value 10/- add 9d.; 20/- add 1/-; 276 Add 1/6; £5 add 2/- unless otherwise 276 TREMS: Cash with order or C.O.D. Post- 386 age 2/3. MAIL ORDER ONLY M AIL ORDER	dozen	CHASSIS
Intervalve Transformers & z. Equip. each. 766 Hand Microphone Bakelite switch in handle. each. 766 High to low Impedance headphone units (inart in lead) Bubber grommets, assorted, per dozen. 64 Bubber grow solution. 76 Failer, 54 Auge Stated Packing charges extra, as follows: Orders value 10/- add 9d.; 20/- add 1/-; 40/- add 1/6; £5 add 2/- unless otherwise age 2/3. MAIL ORDER ONLY Bubber grommets, and bubber grows, 600, 1000 dowber by pe. 2 KO, 5 KO, 100 KO, 20 KO, 20 KO, 100 KO, 20 KO,	Bakelite case. Double coil Buz-	Aluminium Tradvillad with Daistaneed
Bubber grommets, assorted, per dozen. 316 Bubber grommets, assorted, per dozen. 316 Bakelite Needle crups, each. 14 Bakelite Needle crups, each. 14 Mains Bwitch, 2 hole faxing, 8.P., each. 16 Yaxley Switch, 1 Pole, 9 Way, each. 16 Wasted Carton, 8 M.P.D., 450 v., each. 16 Wasted Carton, 8 M.P.D., 450 v., each. 16 Wasted Carton, 8 M.P.D., 450 v., each. 16 Ollaro HI FI Pickup, each. 16 TERMS: Cash with order or C.O.D. Postage and Packing charges extra, as follows: 326 Orders value 10/- add 9d; 20/- add 1/-; 10 40/- add 1/6; £5 add 2/- unless otherwise 116 Yange Switch, 1 Pole, 9 Way, each. 126 Man B Acking Charges extra, as follows: 116 Orders value 10/- add 9d; 20/- add 1/-; 116 40/- add 1/6; £5 add 2/- unless otherwise 116 Yange Switch, 100 C.D. fee and postage 2/3. 116 M AIL ORDER ON LY 117 DIO SUPPPLY 116 CO.D. Store 00 KD.0 KD.1 Meg. 117 Yange Switch, 100 KD.2 Meg. 116 Yange Switch, 100 KD.2 Meg. 116	Box. 4 BA Nuts and Bolts, each	1/- 6in. x 4in. x 2jin. 4/6 ea.
TERMS: Cash with order or C.O.D. Postage and Packing charges extra. as follows: Orders value 10/- add 9d.; 20/- add 1/-; 40/- add 1/6; £5 add 2/- unless otherwise stated Minimum C.O.D. fee and postage 2/3. MAIL ORDER ONLY MAIL ORDER ONLY TOTO SUPPLY CO.	Hand Microphone Bakelite switch in ha High to low impedance headphone unit	and le. each
TERMS: Cash with order or C.O.D. Postage and Packing charges extra. as follows: Orders value 10/- add 9d.; 20/- add 1/-; 40/- add 1/6; £5 add 2/- unless otherwise stated Minimum C.O.D. fee and postage 2/3. MAIL ORDER ONLY MAIL ORDER ONLY TOTO SUPPLY CO.	each Rubber grommets, assorted, per dozen	3/6 14in. x 8in. x 2i in. 9/6 ea. 64. 16in. x 9in. x 2i in. 12/- ea.
TERMS: Cash with order or C.O.D. Post- age and Packing charges extra, as follows: Orders value [0/- add 9d.; 20/- add 1/- 40/- add 1/6; £5 add 2/- unless otherwise stated Minimum C.O.D. fee and post- age 2/3. MAIL ORDER ONLY MAIL ORDER ONLY DIO SUPPLY CO. Therefore, and the source of the suitable for all table 5000, 6000, 1,5000 double type, 2 K0, 5 K0, 10 K0, 20	Bakefite Needle cups, each	14. All are four sided—ideal for radic receivers — amplifiers — powerpacks.
TERMS: Cash with order or C.O.D. Post- age and Packing charges extra, as follows: Orders value [0/- add 9d.; 20/- add 1/-; 40/- add 1/6; £5 add 2/- unless otherwise stated Minimum C.O.D. fee and post- age 2/3. MAIL ORDER ONLY MAIL ORDER ONLY DIO SUPPLY CO. MACH, 2006, 2007, 2	Yaxley Switch, 3 P., 3 B., 3 W., each Yaxley Switch, 1 Pole, 9 Way, each	
TERMS: Cash with order or C.O.D. Post- age and Packing charges extra, as follows: Orders value [0/- add 9d.; 20/- add 1/-; 40/- add 1/6; £5 add 2/- unless otherwise stated Minimum C.O.D. fee and post- age 2/3. MAIL ORDER ONLY MAIL ORDER ONLY DIO SUPPLY CO. MACH, 2006, 2007, 2	Waxed Carton, 8 M.F.D., 450 v., each Westectors, WX12, W4, WX6, each	1/9 Incorporates escutcheon and filter. 9d. 12in, true 11/6 ea: 18in ture
BIRPLUS CONTROLS BIRPLUS CONT	Collaro HI FI Pickup, each	32/6 14/6 ea.
The popular mage is suitable for all The popular mage is suitable for all Television structors, etc. Keep your costs down when building the "stated minimum C.O.D. fee and postage 2/3. MAIL ORDER ONLY MAIL ORDER ONLY MAIL ORDER ONLY MUCTOPIA SOURPPLY CO.		SURPLUS CONTROLS
DIO SUPPLY CO. WHEN ORDERING PLEASE QUOTE	Orders value 10/- add 9d.	
DIO SUPPLY CO. WHEN ORDERING PLEASE QUOTE	40/- add 1/6; £5 add 2/- un stated Minimum C.O.D.	fee and post-
DIO SUPPLY CO. WHEN ORDERING PLEASE QUOTE	age 2/3.	$\begin{array}{c} \textbf{A variable 2001}, \ 60011, \ 1,0000 \ double \\ type, 2 \ K\Omega, 5 \ K\Omega, 10 \ K\Omega, 20 \ K\Omega. \\ 25 \ K\Omega, 50 \ K\Omega, 200 \ K\Omega, 100 \ K\Omega, 100 \ K\Omega. \\ \end{array}$
IDIO SUPPLY CO. WHEN ORDERING PLEASE QUOTE	MAIL OKDER	$\begin{array}{c} \textbf{O} \textbf{N} \textbf{L} \textbf{I} \\ \textbf{G}, \textbf{f} \text{ meg. } \textbf{O}. \textbf{I} \text{ meg. } \textbf{O}, \textbf{2} \text{ meg. } \textbf{O}, \textbf{50} \\ \textbf{K} \Omega \text{ double type.} \textbf{All 1/2 each.} \end{array}$
DIO SUPPLY CU. ORDERING PLEASEQUOTE		
EDS VICTORIA SOUAPE LEEDS 1 PLEASEQUOTE	INIA CIID	PT.V CO WHEN
EDS VICTORIA SOUARE LEEDS 1		DI FASE OUOTE
	ERS, VICTORIA S	OHADE LEEDA 1

WIRELESS WORLD

SEPTEMBER, 1955

OPENING FOR A

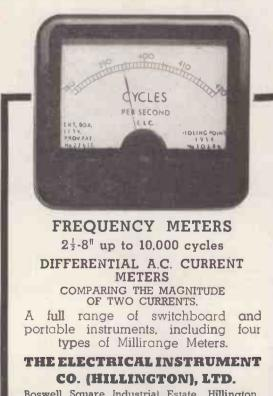
young electronic brain

If yours is a knowledgeable mind in the ways of modern ELECTRICAL AND ELECTRONIC PRODUCTION METHODS and if you seek to apply that knowledge more fruitfully in an organisation whose resources and activities are as broad as its horizons—then let us hear from you.

Men of the right calibre will find this opportunity unusually rewarding both in salary, and opportunity. And as a matter of additional interest to prospective personnel, many of the people engaged in this specialised work at Plessey are given the chance to travel extensively in the world's large industrial centres in search of new and better production methods.

> Write in the first instance, to the PERSONNEL MANAGER

THE PLESSEY COMPANY LIMITED ILFORD · ESSEX



Boswell Square Industrial Estate, Hillington, Glasgow, S.W.2. Halfway 1166 and 2194



SEPTEMBER, 1755	
C.R.T. ISOLATION TRANSFORMERS	
For Cathode Ray Tubes having Heater/Cathode abort circuit or for C.B. Tubes with falling emission. Type A. Low leakage windings. Ratio 11:25 giving a 25% boost on Secondary. 2 volt 10/6 each With Tag	
4 volt 10/6 each Panel and	
0.8 volt 10/6 each 10/6 each 13.3 volt 10/6 each 13.4 volt 10/6 each Ditto with mains primaries 12 6 each. No Boost. Type B. Mains Input 220/240 volts. Multi Output 2, 4, 6, 3, 7.3, 10 and 13 volts. Input has two taps which increase output volts by 25% and 50%, respectively. This transformer is suitable for most Cathode Ray Tubes. With Tag Panel 21/- each. Type C, Low capacity wound transformer for use with 2 volt Tubes with failing emission. Input 230/	
increase output volts by 25% and 50% respectively. This transformer is suitable for most Cathode Ray Tubes. With Tag Panel 21/- each.	ľ
Type G. Low capacity wound transformer for use with 2 volt Tubes with failing emission. Input 230/ 240 volts. Output 2-21-21-21-27 volts at 2 amps. With tag Panel 17/6 each. All Jaolation Transformers are individually boxed, labelled and clearly marked with relevant data.	81
	12/1
RESISTORS. All values. 10 ohms to 10 meg., $\frac{1}{2}$ w., $4d.$; $\frac{1}{2}$ w., $6d.$; 1 w., $8d.$; 2 w., $1/$ ENGH STABILITY. $\frac{1}{2}$ w. 1%, 2/ Preferred values 100 ohms to 10 meg.	v V ii
$ \begin{array}{c} 5 \text{ watt} \\ 10 \text{ watt} \\ 15 \text{ watt} \end{array} \right\} \begin{array}{c} \text{WIRE-WOUND RESISTORS} \\ 25 \text{ ohms} -10,000 \text{ ohms} \dots \dots \\ 1/6 \\ 2/ \dots \end{array} \left\{ \begin{array}{c} 1/3 \\ 2/ \dots \end{array} \right. $	-
15,000 ohms-50,000 ohms, 5 w., 1/9; 10 w. 2/3 WIRE-WOUND POTS. 3 WATT LAB. COLVERN, ETC. Pre-Set Min. T.V. Type Standard Size Pots, 2\$in. Kaurice Slotted Knob. Spindle High Grade. All	L
All values 25 ohms to 30 Values, 100 ohms to 50 K., K., 3/- ea. 50 K., 4/ 5/6; 100 K., 6/6. Ditte Carbon Track 50 K. W/W EXT. SPEAKER	L
to 2 meg. 3/ O/P TRANSFORMERS. Heavy Duty 50 mA. 4/6. Ditto, tapped primary, 4/9. Multimito, push pul, 6/6. Tapped mail pentode, 3/9. Miniature 384, etc., 3/9.	
L.F. CHOKES 15/10 H. 60/65 mA., 5/-; 25/20 H. 100/120 mA., 11/6; 20/15 H. 120/150 mA., 12/6.	
5 v. tapped 4 v. 2 a., ditto 250-0-250, 21/ MIDGET TRANS. 250-0-250 v. 50 mA. 6.3 v. 2 a., 12/6.	L
7/6; tapped sec. 2, 4, 0.3 v., 1; amp., 8/6. 0.3 v. 3 amp., 10/6.	1
CRYSTAL MIKE INSERT. Famous make, precision engineered. Size only $14 \times \frac{1}{16}$ in. Bargain Price 6/6. No transformer required.	1 1 1
EXT. L.S. Switched Socket, on/off and parallel switching- complete with plug, 2 COPPER PLATED AERIAL RODS. $\frac{1}{2} \times 12in$, push fitting. 2/6 doz., p. & p. 9d.	F
COPPER PLATED AERIAL RODS, 2×1210. push fitting. 2/6 doz., p. & p. 9d. AERIALITE EAERTH RODS, 4/~, ALADDIN FORMERS and cores, §in., 8d.; §in., 10d SLOW MOTION DRIVES. Epicyalic ratio 6:1, 2/3. TYANA. Midget Soldering Iron. 200/220 v. or 230/250 v. 14/11. TYANA TRIPLE THEREE. Complete with detach- ble hereh stand 19/6, 200/220 v. or 230/250 v.	A 2 F F
14/11. TYANA TRIPLE THREE. Complete with detach- able bench stand. 19/6. 200/220 v. or 230/250 v. NEW SOLON MIDGET IRON. 25 w., 22/ IDEAL FOR PADIO CONSTRUCTORS 200/220 v. or 230/250 v.	B A
TYANA. Midget Soldering Iron. 200/220 v. of 230/250 v., 14/11. TXAN TREPLE THERE Complete with detach- able bench stand. 19/6. 200/220 v. or 230/250 v. NEW SOLON MIDGET IRON. 25 w. 22/s. IDEAL FOB BADIO CONSTRUCTORS. 200/220 v. or 230/250 v. MIKE TRANSF. Ratio 50:1, 3/9 e.a., new and boxed. MAINS DROPPERS 3x1th. Adj. Silders, .3 amp. 750 ohms, 4/3. 2 amp., 60 ohms, 4/3. LINE CORD. 3 amp., 60 ohms, 16/6. 6jin. 17/6. Goodmans elliptical 7 v4 18/6. 6in. 19/6. 101n. 25/- 5jin. Goodmans with trans. 21/s. Famous make 10nn. 10 wath heavy duty sneakers. 3 ohm. Aimmilium volce coil.	Ē
LINE CORD. 3 amp., 60 ohms, per foot, .2 amp., 100 ohms per foot, 2 way, 6d. per foot, 3-way, 7d. per foot. LOUDSPEAKERS P.M. 3 OHM. 5in. 16/6. 6jin. 17/6. Goodmans Elliptical 7 × 4 18/6. 8in. 19/6. 10in. 25/	
641n. Goodmans with trans. 21/ Famous make 101n., 10 watt heavy duty speakers, 3 ohm, Aluminium volce coil, 39(6. 81n. Mains energised 2.5 K or 2 K. ohm field, with	
10 watt heavy duty speakers, 3 onn, Aluminum voice coir, 39Kc, 8in, Mains energised 2.5 K or 2 K ohm field, with tapped output trans., 24(8; less trans. 21/-, CRYSTAL DIODE. G.E.C. 3/8. Circuit Book 1/-, H.R. PHONES. (Hi-grade Amer) 15/6 pr. 5. G, BAOWN'S. 4,000 ohms 15/6 pr.	
to 28 s.w.g. 2/6; 30 to 40 s.w.g. 3/6.	ľ
TWIN GANG TUNING CONDENSERS0005 mfd. midget with trimmers 8/6; 375 pf. midget less trimmers 6/6; .0005 Standard size with trimmers and feet 9/-; less trim- mers 8/-; ditto, solied, 2/6.	1
RECORDING TAPE	T 8 T
1,200 ft. on standard fittin: 7" Plastic reels. Brand new boxed 17/6	
VALVE HOLDERS, Pax. Int. Oct. 4d., EF60, EA50 6d., B12A. CRT, 1/3. Eng. and Amer. 4, 5, 6, 7 and 9 pln, 1/-, MOULDED Maxda and Int. Oct. 6d., B7G, B8A, B8G. B9A 9d., B7G with can 1/6, VCR97 2/6.	
CERAMIC. EF50, B7G, B9A, Int. Oct. 1/-, B7G with can 1/9, B9A with can 2/6.	
SPEAKER FRET. Woven Plastic TYGAN. Walnut tone. 121n. wide. 2/- per foot. Expanded metal, gold or alver, 94in. x 121n. 2/- per piece.	
7/6 VALVE SALE 7/6 New Imported and ex Government. All guaranteed by us. 185 174 184 384, 394, 6M6, 6F12, 6BE6.	
New Imported and ex Government. All guaranteed by ns. 1R5, 185, 174 184, 384, 3V4, 6AM6, 6F12, 6BE6, 6BW6, 6KYM, 6K8, 68A7, 68L7, 6V6, 6X4, 6X5, 787, 8D3, 12AX7, 807, EC91, EF39, EF91, EF92, EL32, HVR2A, PEN25, U22, UF41, AT 8/6: 3U4, 325, 6AK5, 6AT6, SC9, 6L3, 627, 68N7, 80, ECH42, Sylvania EF50, MU14, AT 10/6: ECL40, EF80 EL41.	
5AKO, 5AIU, 509, 5LO, 607, 5SN7, 80, ECH42, Sylvania EF50, MU14. AT 10/6: ECL80, EF80 EL41.	



	AS ABOVE less POWER PACK. Requires 200 v. 20 ma. H.T. 6.3 v. 1 a. L.T. £2/5/
	PUNCHED CHASSIS and WOUND COILS, com- ponent list, circuit diagram, wiring plans, only 19/6-
S	T/V PRE-AMP. Channel 1. Easily modified for other Channels or Converter use. Midget Chassis 41×21×11. Complete with EP42 or 6713 valve. coaxial lead, Belling plug and Octal plug. Ready for use. Brand new Mirs. Surplus. Listed 82/16/. Special Clearance Price 21/ Buy Yours NOW.
A.C.	Volume Controls 80 chm Coaxial
am. ssis l or obs, issis nout	Long spindles. Guaran- teed 1 year. All values 10,000 ohms to 2 Meg. No Bw S.P.Sw. D.P.Sw. 3/- 4/- 4/9 EXT. SPKR. TYPE 3/- to Coarial. 7d. yd.
SIS	COAXIAL PLUGS 1/- DOUBLE SOCKET 1/- SOCKETS 1/- OUTLET BOXES 3/6
//0	T.V. AERIALS. Aerialite, all channels in stock. Indoor ioft type Inv. T., 13/6. BAND III ADAPTORS, 7/6 pr.
	BALANCED TWIN FEEDER per yd 6d. 500 or 300 0 TWIN SCREENED HALANCED FEEDER 9d. yd. 90 ohma: 50 HM COAAIAL CAELE 8d. per yd. 11m. dia. TRIMMERS, Ceramic, 30, 60, 70 pl., 9d. 100 pl., 150 pl 13; 250 pl. 16; 500 pl. 350 pl. 1/9.
5	PYE Aerial Plug and Socket 1/6 pr. 5in. RADIO SCREWDRIVERS. 41d. each. NEON MAINS TESTEE SCREWDRIVER, 5/6.
	CONDENSERS. New stock001 mid. 7 kV. T.C.C., 5/6. Ditto, 12.5 kV., 9/6; 2 pf. to 500 pf. Micas, 6d., Tubular 500 v001 to .01 mid., 9d., 05 .1, 1/-: .25 1/6; .5 1/9; .1/350 v. 9d.; .1/600 v. 1/3; .1/1,500 v. C/6.
6	CERAMIC CONDENSERS, 500 v3 pf. to .01 mfd., 1/
Unit lead ords. lin.	SILVER MICA COTDENSERS. 10%, 500 v. 5 pf. to 500 pf., 1/- 600 pf. to 3,000 pf., 1/3. DITTO 1%, 500 v. 1.5 pf. to 500 pf., 1/9. 515 pf. to 5,000 pf., 2/
with lays aces itop. 'rice	$\begin{array}{c c c c c c c c c c c c c c c c c c c $
ER.	2/6 SPECIAL CLEARANCE 2/6 BRAND NEW SUB MINIATURE VALVES.
2in. 9/6,	Ex Deaf Aid Apparatus. BF PENTODES 0.65% FUL 1.5% FUL 1.5% FUL
1	XFW10 HIVAC XFV11 XFW20 HIVAC XFV32 DF66 DF70 MULLARD DL62 DF70 MULLARD \$003AX 505AX RAYTHEON \$007AX
	ALUMINIUM CHASSIS, 18 s.w.g. Plan, indefilied, folded 4 sides and riveted corners attice fining holes. Strong and soundly constructed with 23in, sides. 7×4im 4/6; 11×7im, 6/9; 13×8in, 8/~; 14×11in, 10/6; and 18×19×31h, 16/6.
desk 1 78 lever	SENTERCEL RECTIFIERS. E.H.T. TYPE FLY-BACK VOLTAGES, K3/25 2 kV., 4/3; K3/40 3.2 kV., 6'-; K3/45, 3.6 kV., 6/6; K3/05 4 kV., 7/3; K3/100 k kV., 12/6; K3/160 14 kV., 16/-, MAINS TYPE, RM1, 125 v., 60 mA., 4/-; RM2, 100 mA., 4/9; RM3, 120 mA., 5/9; RM4 250 v. 275 mA., 16/-, Westinghouse Miniature 250 v. 25 ma., 7/6.
s in	FULL WAVE BRIDGE SELENIUM RECTIFIERS. 2, 6 or 12 v. 1 amp. 8/9; 2 a. 11/3 4 a. 17/8.
24 ×	CHARGER TRANSFORMERS. Tapped input 200/250 v. for charging at 2, 6 or 12 v. 1 amp., 13/6, 4 amp. 21/-
COD-	ACID HYDROMETER. New Ex Govt. Unbreakable. Facked in metal case 7x1jin. dia. 4/6.
Coll	H.F. MIDGET CHOKES. 14 M.H. 2/6 each. WAVECHANGE SWITCHES
dic/s. cir- uner ts.	5 p. 4-way 2 wafer. 6/6 2 p. 2-way, 3 p. 2-way. 2/6 2 p. 6-way, 4 p. 2-way. 3/6 7 p. 4-way, 1 p. 12-way. 3/6
dget tock each.	KNOBS, GOLD ENGRAVED. Walnut or ivory, 13in. diam., 1/6 each. "Focus." "Contrast." "Bril- liance,""Brilliance-On1/0f." "On-Off." Volume," "VolOn-Off." "Truing," "Trobe," "Bass." "Wavecharge," "Radio Gram." 'S. M. L. Gram." "Record-Play." "Brightness," Ditto. not engraved 1/- each.
450-	"Bass." "Wavechange," "Radio Gram." 'S. M. L. Gram," "Record-Play," "Brightness," Ditto. not engraved 1/- each.

OPEN ALL DAY-(Wed, I p.m.) 10 pp. list S.A.E. P. & P., 6d. El orders post free. C.Q.D. Service 1/6

BAND 3 T.V. CONVERTER KIT Ready wound colls, B.V.A. valves, all components' punched chassis, circuit diagram, wiring plans, COMPLETE KIT for mains operation 200-250 v.

A.C.

£3/10/0.

We have no connection with any other firm. 307 WHITEHORSE RD., WEST CROYDON EC

IAL

48-hour postal Service.

SP

NENT

P

Phone THO 1665, after 6 p.m. 4198. Buses 133 or 68 pass door.

WIRELESS WORLD

SEPTEMBER, 1955



SMALL ORDERS PROMPTLY DESPATCHED.

LARGE STOCKS.

POST RADIO SUPPLIES

33 BOURNE GARDENS, LONDON, E.4. Telephone : CLISSOLD 4688.

MARCONI'S WIRELESS TELEGRAPH COMPANY LIMITED

CHELMSFORD · **ESSEX**

LEADERS IN THE DESIGN AND MANUFACTURE OF ELECTRONIC EQUIPMENT are expanding their development activities. Excellent opportunities therefore exist for both Junior and Senior Engineers and Physicists to make careers in this famous organisation for work on wide range of interesting projects.

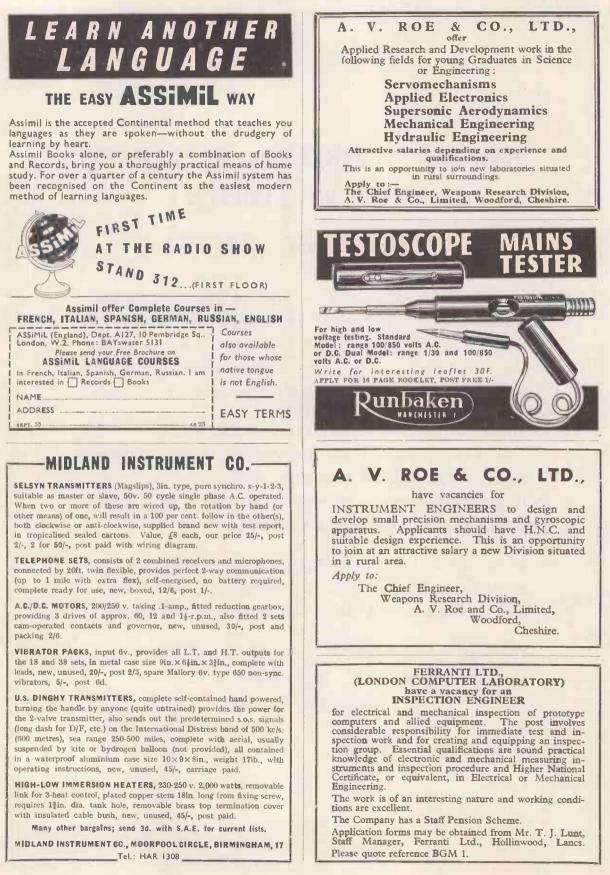
In particular there are vacancies in connection with the development of Television Cameras, Transmitters, Telecine and other associated equipment for both black, white pictures and colour. In addition there are also opportunities for working in the field of Marine Radar and Communication equipment.

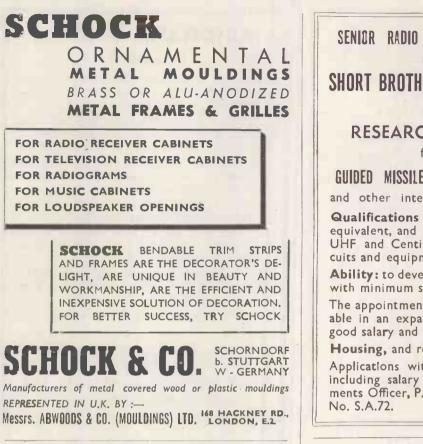
All the appointments are permanent and pensionable and offer excellent prospects of promotion. In addition, training at the world famous Marconi College will be given to selected applicants.

Please apply giving full details of qualifications and experience to Dept. C.P.S., 336/7, Strand, W.C.2. Quoting Ref. S.A. 55C.



SEPTEMBER, 1955







AMBASSADOR VISCOUNT Radiogramophone

a New

Write for full information:

AMBASSADOR RADIO & TELEVISION LTD. PRINCESS WORKS, BRIGHOUSE, YORKSHIRE, ENGLAND SENIOR RADIO ENGINEER (DEVELOPMENT) required by

SHORT BROTHERS & HARLAND LIMITED

in the

RESEARCH DEPARTMENT

for work on

GUIDED MISSILES, NAVIGATIONAL SYSTEMS

and other interesting advanced projects.

Qualifications : University Degree, or equivalent, and several years' experience of UHF and Centimetric Radio or Radar circuits and equipment.

Ability: to develop equipment to prototype with minimum supervision.

The appointment is permanent and pensionable in an expanding organisation offering good salary and prospects.

Housing, and removal, assistance.

Applications with all relevant details, and including salary required, to Staff Appointments Officer, P.O. Box 241, Belfast, quoting No. S.A.72.



ADVANCE COMPONENTS LIMITED

Design Engineer

for electronic instruments capable of designing complete instruments to production stage. Experience necessary and a knowledge of production problems desirable. Academic qualifications degree national diploma, or equivalent. Permanent situation covered by Company's pension scheme.

> Apply to Technical Director, Advance Components Limited, Marlowe Road, Walthamstow, London, E.17.

ERIAL FITTINGS

ESPECIALLY DESIGNED FOR CONSTR BAND I and BAND III TELEVISION AERIALS COVERING ALSO THE CONSTRUCTION OF F.M. and other S.W. aerials.

All fittings are fully guaranteed, being die-cast from high quality aluminium alloys.

Send 9d. in stamps for our illustrated catalogue of fittings, chimney & wall lashings, alloy tubing etc. to :--

FRINGEVISION LTD. MARLBOROUGH, WILTS. Phone 605

TECHNICAL WRITING

Ferranti Ltd., have a vacancy which will provide the opportunity for a YOUNG GRADUATE in ELEC-TRICAL ENGINEERING or PHYSICS interested in TECHNICAL WRITING to pursue this career at a high level of technical interest.

The vacancy occurs in the PATENTS DEPT. of the Company and involves close contact with research and development work in the many and varied sections of the Ferranti organization. There would be particular Ferranti organization. There emphasis on ELECTRONICS.

Training would be given in this specialised branch of technical writing and the successful candidate would be encouraged to qualify as a PATENT AGENT. Permanent staff appointment with Pension benefits. Application forms may be obtained from Mr. T. J. Lunt, Staff Manager, Ferranti Ltd., Hollinwood, Lancs. Please quote reference PD.

AUTOMATIC CONTROL

Development

Interesting systems for Aircraft and Missiles of advanced design. Our Research Department requires for this development:-

SENIOR ENGINEERS: with University Degree, five years' relevant development experience, and ability to control a project involving a team.

ENGINEERS: with degree, relevant experience and ability to develop equipment to prototype stage with minimum supervision.

TECHNICAL ASSISTANTS: with H.N.C. or equivalent and relevant experience.

EXPERIENCE of at least one of: Servomechanisms, auto-pilots or auto-stabilisers, analogue computing devices.

These positions are permanent and pensionable. The organisation is expanding and offers good salaries and prospects.

Assistance with removal and with housing.

Applications with relevant details including required salary to-Staff Appointments Officer,

SHORT BROTHERS & HARLAND LTD., P.O. Box 241, Belfast, quoting No. S.A.74.



10,000 Gauss

Horn loaded.	
* Equivalent	3.00 gms
moving-coil units	5 x 10 ^s dynes/gm
Weight	

Exclusive world-wide distribution by

THERMIONIC PRODUCTS LIMITED HYTHE, SOUTHAMPTON, HANTS. Tel.: Hythe 3265

TECHNICAL WRITERS

are required by the

INDUSTRIAL ELECTRONICS DIVISION

of "ENGLISH ELECTRIC"

Subjects covered include INDUSTRIAL CONTROL SYSTEMS, INDUCTION HEATERS, COMPUTORS and general electronic devices.

General qualifications are an interest in industrial electronics and writing, coupled with a background of Electronic Engin-eering. Houses are available to the successful applicants. This is a rapidly expanding field of engineering and offers first-class opportunities to ambitious people.

Write to Dept. C.P.S., 336/7, Strand, W.C.2

quoting Ref. No. 1377A.

The Patent Department of THE GENERAL ELECTRIC CO. LTD. at their Research Laboratories. East Lane, North Wembley, Middlesex, have openings for young

PHYSICISTS or ELECTRICAL ENGINEERS

The successful candidates will be given opportunities of being trained to qualify as Patent Agents. Previous experience of Patent work is desirable but not essential. Applicants should have some background and interests in the electronic field, telecommunications or radar.

These appointments carry excellent prospects, and a high level of remuneration can be expected on gualification. Candidates should be free of National Service commitments if under 26 years of age.

Apply in writing to the Staff Manager (ref.: RLO/34) giving full particulars of experience, qualifications and age.

This Month's **Bargains**

THE IDEAL POWER TRANSFORMER FOR THE TABLE

This Parmeko-made transformer has the following conservative ratings: Primary, 230 v. 50 c/s. Secondary, 620/550/375/0/375/550/ 620 V. Rated at 275 VA. It will give 620 or 550 volts at 200 mA. Simultaneously with 375 V. at 250 mA. All the H.T. you require for R.F. and Modulator. Also 2-5 v. 3 A. windings for suitable rec-tifiers such as 5R4GY, 523, 83, 504, etc. Weight 24jbb. Size 64 x 64 x 54in. high. Worth at least 67. Our price 43 only. Carr. Paid. C.W.O. only, no C.O.D. We regret that we cannot accept orders for these from EIRE or abroad.

METERS: 24in. Scale Flush Mounting. 0-10 mA. Ditto 0-30 mA., ditto 0-100 mA., 12/6 each. 2in. Scale Square Flush Mounting 0-50 mA. Ditto 0-150 mA., ditto 0-3 Amp. Thermo., ditto 0-20 V. d.e., ditto 20/0/20 Amp. d.e., 7/6 each. 2in. Scale Round Flush 0-4 Amp. R.F., ditto 0-350 mA. Thermo., 7/6.

SPECIAL VALVE OFFER: TZ40, 35/-; 6L6G, 10/6; QV06/20 (6146) 35/-; 829/3E29, 60/-; 100TH, 90/-; 866A, 17/6 or 30/-PHOTO MULTIPLIERS Type 931A. 35/- each or 2 for £3.

STREAMLINED BUG KEYS by famous maker. Brand new in original cartons. List over £4. Our price only 45/-.

AR88 SPARES. Cabinets £4/15/-. Packing and carr. 7/6. Complete set of 14 valves £5/10/-. Output Transformer 37/6. Mains Trans-former £3/10/-. P. & P. 2/6. "D" Type I.F.S. 12/6. CONDENSERS: 8UF 600 V. Trop. 750 V. normal condensers. New ex-W.D. stock, 5/6, p. & p. 1/6.

Carriage paid on all orders over £1 except where stated. Please include small amount for orders under £1.



THE OUTPUT MUST BE RESTRICTED

to maintain the waveform, so say all the books. But not so with the HATFIELD oscillator, nor is it necessary to work near the point of instability

COMPLETE STABILITY, LESS THAN 0.28 of 1% distortion, R.M.S. output voltage 50% greater than the H.T. voltage, I valve, I coil, simple circuit

simple circuit. Sounds, incredible, but it is GUARANTEED. Send for copy of N.P.L. report and see our ad. in April issue of "W.W." The HATFIELD oscillator is now made with 3 output impedances to suit any Head on the market. 45 Kc/s to 50 Kc/s.

TAPE RECORDISTS! Are you Completely satisfied with your recordings? Bad waveform in an oscillator can cause DISTORTION due to intermodulation, NOISY BACKGROUND due to D.C. component in an asymmetrical waveform and INTERFERENCE with radio due to harmonics beating with incoming signal. The fundamental cannot do this!

COIL, complete with circuit, 10/6 post 'ree. Patent app. for.

BIAS REJECTOR COILS

Even a small amount of bias frequency getting into the amplifier can cause a lot of trouble, and nearly all tape recorders need a rejector to prevent this.

COIL, complete with instructions, 5/6 post paid.

MOTEK TAPE DECKS

The famous K6 deck; twin track, two speed, with push buttons and electronic braking, is a beautifully finished job at only £19/19/-Post free. Or £3 down and 12 monthly payments of £1/10/-.

TAPE AMPLIFIERS The HATFIELD amplifier is complete with oscillator as above, and magic eye, less speaker, at $\pounds 12/15/=$. Or $\pounds 2/10/=$ down.

COMPLETE RECORDERS

The HERGA recorder incorporates ALL the above items together with a first-class crystal mike and one reel of SCOTCH BOY tape in an attractive two-tone portable cabinet, absolutely complete at 39 gns. Or £7 down and 12 payments of £3.

Further details and H.P. forms from:



IF YOU LIVE IN THE NORTH OF ENGLAND LANCASTER HI-FIDELITY

GRAM PICKUPS

Ferranti Ribbon

Goldring Variluctance

Connoisseur Mk. II Decca "H" Collaro Studio

Leak Dynamic Acos Hi-g Lowther Moving coil

B J Arm (both types)

MOTORS

(transcription)

Connoisseur

Garrard Collaro

Jasons

AUTO-CHANGE

UNITS

Garrard RC 80 & 90

Collaro

TAPE DECKS

Truvox

Wearite

of Quality Sound Equipment in your area

I

AMPLIFIERS

and Pre-Amps.

Acoustical Quad II

Leak TL/10 and TL/12 Pamphonic 1002

Rogers

Armstrong A 10 Goodsell

Hartley-Turner Mullard 510

Osram 912 Unitelex

E.A.R. RADIO TUNER UNITS

Sound Sales

Chapman

Quad

and others

RADIOGRAM

CHASSIS

Armstrong FC 48

Have the most comprehensive selection

LOUDSPEAKERS Wharfedale 3 speaker Assembly **Tannov Dual** concentric Acoustical Corner Pamphonic

Victor Goodmans 2 speaker System Barker Duode Decca Corner GEC Metal Cone Sound Sales "P I "

Whiteley HF 1012

in addition to the above speakers we STOCK ALL the Wharfedale range and ALL the Goodmans range.

Tweeters: large selection, including the new KELLY RIBBON Service after Sales.

Burgovne Dulci range Hire Purchase Terms if desired. PLEASE NOTE CHANGE OF

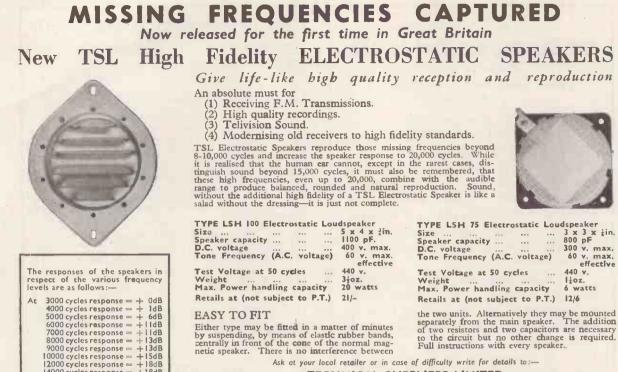
ADDRESS of the North's Sound Reproduction Specialists

Now at 144 OXFORD ROAD MANCHESTER 13

LANCASTER HI-FIDELITY ACOUSTICAL EQUIPMENT COMPANY

WIRELESS WORLD

SEPTEMBER, 1955



Ask at your local retailer or in case of difficulty write for details to :-

TECHNICAL SUPPLIERS LIMITED.

HUDSON HOUSE, 63, GOLDHAWK ROAD, LONDON, W.I2.

Telephone : SHEpherds Bush 2581 & 4794

MARCONI COLLEGE

14000 cycles response = + 18dB 16000 cycles response = + 18dB

18000 cycles response = + 13dB 20000 cycles response = + 10dB

Applications are invited for posts on the

LECTURING STAFF

of

MARCONI COLLEGE **CHELMSFORD**

The appointments will be to the radio engineering section and candidates should have had experience in modern communications techniques, although applications will be considered from engineers trained in other branches of electronics.

Successful applicants will be required to instruct graduate engineers.

The posts are permanent and pensionable. 5 day week. Excellent working conditions in new building.

Please reply giving full details of age, qualifications and experience and quoting Ref. 2910 to Marconi's Wireless Tele-graph Co. Ltd., Dept. C.P.S., 336/7, Strand, W.C.2.

A. V. ROE & CO., LTD.

have the following vacancies in their WEAPONS RESEARCH DIVISION

at

WOODFORD

TECHNICIANS

For design and development work in a guided weapon project. At least 3 years' experience in elec-tronics or H.N.C. is necessary.

JUNIOR AND SENIOR DRAUGHTSMEN

For design work in precision instrumentation. At least 3 years' experience in design precision engineering or H.N.C. is necessary.

GOOD SALARIES AND PROSPECTS PENSIONS AND LIFE **ASSURANCE SCHEME**

Application giving full particulars of age, qualifications and experience to be addressed to:

A. V. ROE & CO. LTD., WEAPONS RESEARCH DIVISION, WOODFORD, CHESHIRE.

The Northern Polytechnic Holloway Road, London, N.7.

Principal: T. J. Drakeley, C.B D.Sc., Ph.D., F.R.I.C., F.I.R.I. C.B.E.

Department of Telecommunications Engineering

Full-time Day and Evening Courses in Telecommunications Engineering in preparation for the Full Technological Certificate of the City and Guids of London Institute, and Graduateship of the British Institution of Radio Engineers.

Full-time one year course in Radio Servicing and full-time one year course in Television Servicing, also part-time day release and evening classes are held in these subjects in preparation for the City and Guilds of London Institute and the Radio Trades Examination Board's Certificates.

Special short courses are available for qualified Service Engineers interested in Band III Television and Frequency Modulated Sound broadcasting.

All the above courses include practical laboratory and workshop experience.

London fees: £28 per year, or £10 per term, plus £2 registration fee, for fulltime courses. (No fee for students under 18 years of age.)

Evening class fees range from 35/- to 50/-. Enrolment for day classes by appointment.

Enrolment for evening classes, 5.30-7.30 p.m. 19th and 20th September, 1955.

New term commences 26th September, 1955. PROSPECTUS FREE on application

to the Secretary.



VICKERS-ARMSTRONGS (AIRCRAFT) LIMITED,

have the following vacancies in their Guided Weapons Development Department:----

- (x) CALIBRATION ENGINEER. An Engineer is required for work on calibration of electrical and electronic instruments and to investigate associated measurement techniques. Applicants for this position should have a degree or equivalent in engineering or physics and preferably have experience in electrical measurement and allied techniques.
- (y) ENGINEER DRAUGHTSMAN (Electronic). A Draughtsman is required to engineer equipment from laboratory circuit information to prototype stage. Adequate facilities are available for the development of original techniques. A knowledge of M.O.S. requirements is desirable. The minimum academic qualification required is Higher National Certificate in Electrical Engineering or equivalent.
- (2) DRAUGHTSMEN (Electrical). 2 Draughtsmen are required to engineer prototype electronic equipment under the direction of an engineer draughtsman. A knowledge of M.O.S. requirements is desirable. Minimum qualification Ordinary National Certificate or equivalent.

Applications, quoting date and prefix letter of advertisement, to: Employment Manager, Vickers-Armstrongs (Aircraft) Limited, Weybridge Works, Weybridge, Surrey.

Weybridge is 30 minutes from London on the main Waterloo/Portsmouth Line.

Additional 'buses operate to and from the Works at starting and finishing times.

Canteen facilities.

Applicants should be in a position to arrange their own housing accommodation. Assistance can only be given with individual lodgings.

Holidays already arranged by applicants this year taken into account.

THE MULLARD RADIO VALVE COMPANY LIMITED

has a number of vacancies for Technical Assistants in the following Divisions at its Mitcham factory:

> Cathode Ray Tube Division Valve Making Division Semi-Conductor Division Valve Applications and Measurements Division Gas Discharge Valve and Photo Electric Cell Division

In each field of work vacancies exist in the Production Development and Technical Departments. Applications are invited from persons holding the General Certificate of Education at Ordinary level in science subjects and at Advanced level, and others who possess either the Ordinary or Higher National Certificate in Electrical Engineering.

The posts give an opportunity for further training in the electronic field and there are facilities for further study leading to higher qualifications. There are, in addition, considerable opportunities for promotion in varying and expanding fields of electronic work.

Commencing salaries will be according to age, experience and qualifications and can be considered as progressive. There is a Company Pension Scheme and Long Service Holiday Plan.

Applications in writing, which will be treated with the strictest confidence, should be addressed to the Personnel Officer, The Mullard Radio Valve Co. Ltd., New Road, Mitcham Junction, Surrey, quoting reference JFC/ TECH/GEN.

B.O.P.E. Ltd. RESEARCH, DEVELOPMENT AND DESIGN ENGINEERS

British Optical and Precision Engineers Ltd., is a group of companies within the J. Arthur Rank Organisation. The B.O.P.E. group manufactures high quality precision mechanical, optical and electronic, including sound recording, equipment for the cinematograph and television industries, as well as specialised measuring instruments, radiation instruments and machine tools for industry in general. In addition, research and development work n many fields is carried out under Contract to the Government.

The three muin manufacturing companies of B.O.P.E. are British Acoustic Films of London, Taylor, Taylor & Hobson of Leicester, and A. Kershaw & Sons of Leeds. The group is expanding rapidly in selected fields allied to its present work and is increasing its research, development and design staffs at all three centres. In addition, a Central Research Laboratory is being established in West London.

Vacancies are available for first-rate ENGIN-EERS with good qualifications and experience in the fields of servo-mechanisms of all types, small precision mechanism design, measuring instruments and associated electronics.

Some junior posts are also available for ASSIS-TANT ENGINEERS and RECENTLY QUALIFIED GRADUATES.

Several senior posts require to be filled and excellent salaries will be paid for good men. The planned expansion offers opportunities for advancement for all grades, and all positions are pensionable.



Please apply to the Personnel Manager, Research & Development Department: BRITISH OPTICAL & PRECISION ENGINEERS LTD. Mortimer House, 37/41, Mortimer Street, London, W.1.

INTRODUCING: SHORT WAVE TRANSMITTING/RECEIVING INSTALLATIONS T/R-50 SERIES



AUTO-ALARM SYSTEM-can be supplied on special quantity orders.

ACCESSORIES & SPARE PARTS-All accessories and equipment spares for 3-5 years' operation are supplied with the equipment.

Write for catalogues of our Broadcast Trans-mitters MI-8167-BRS & MI-8167-BRM.

We still have very large stocks of ex-Govt. Radio, Radar, Signal and aircraft equipment and spares for disposal at very low prices.

Complete in every detail for immediate operation Use: MARINE · MOBILE · FIXED STATIONS

The performance of these installations is of the highest order and meets the requirements of commercial telecommunication working in all climates and conditions.

Every design feature has been incorporated to ensure: RELIABILITY - ACCESSIBILITY -EASE OF SERVICING.

Brlef Specification :-

TRANSMITTER

TRANSMITTER FINAL AMPLIFIER PLATE INPUT POWER =80 WATTS. FREQUENCY RANGE: 1,500 Kc/s. to 12,500 Kc/s. in 3 bands V.F.O. or CRYSTAL CONTROL with choice of five crystal positions. EMISSIONS: (a) Radiotelephone (voice) with facilities for full press-to-talk operation. (b) Radiotelegraph (code) with provision for full preak-in keying. break-in keying.

RECEIVER

SUPERHETERODYNE: I.R.F., Mixer, Local Oscillator, 2-I.F.'s, 2nd Detector and 1st Audio, B.F.O., Power Output Stage with built-in Speaker and additional 500-ohm line connections. Note: The R-50 Mark II can be provided with a muting control (full or partial) on special order.

POWER SUPPLIES

12 v. Dynamotor Unit or A.C. Mains Supply Unit (manufactured to customers' requirement).

BRITISH SAROZAL LIMITED ELECTRONIC WORKS 1-3 MARYLEBONE PASSAGE - MARGARET STREET - LONDON - W.I

Cables: SAROZAL, LONDON

Telephone : (LANgham 9351 (3 lines) A.I.D. and A.R.B. Approved.



THE MULLARD RADIO VALVE COMPANY LIMITED

has a number of Senior Staff vacancies in the Television Tube

Production Department

of its Cathode Ray Tube Division. These posts are for

PRODUCTION ENGINEERS

who, in each case, will later be responsible for the overall efficiency of their section, including a complete range of duties within the production and management function against a highly technical background.

It is felt that these posts would have a particular appeal for young men who possess a good Honours Degree in the Physical Sciences or Engineering, coupled with a short period of industrial experience (or who may be completing National Service), and now feel they wish to further their career in the production field.

There are opportunities for promotion in this expanding field of Company activity.

The commencing salary will be according to individual age, experience and qualifications and can be considered to be progressive.

The hours of work will be forty-four in a five-day week. The Company provides a progressive Holiday Plan and Pension Scheme.

Applications in writing, which will be treated with the strictest confidence, should be addressed to the Personnel Officer, The Mullard Radio Valve Co. Ltd., New Road, Mitcham, Surrey.

Wireless World Classified Advertisements

Rate 7/- tor 2 lines or less and 3/6 lor every additiona time or part thereof, average lines 6 words. Box Numbers 2 words plus 1/-. (Address replies: Box 0000 6/0 'Wireless World'' Dorset House, Siamlord St., London, S.E.1.) Trade discount details available on application. Press Day: October 1955 issue, Thursday, September 1st. No re-sponsibility accepted for errors.

WARNING

Readers are warned that Government surplus Readers are warned that Government surplus components and valves which may be offered for sale through our displayed or classified columns carry no manufacturers' guarantee: Many of these items will have been designed for special purposes making them unsuitable for civilian use, or may have deteriorated as a result of the conditions under which they have been stored. We cannot undertake to deal with any complaints regarding any such Items pur-chased. chased.

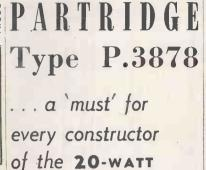
Chased. New RECEIVERS AND AMPLIFIERS C JE ELECTRICAL & ELECTRONIC DEVELOPMENT, Lid., Bickford Rd., Wit-on, Birmincham, 6. Tel. East 0622. SPECIALIZE in 6. Tel. East 0622. SPECIALIZE in 6. Tel. East 0622. WILLIAMSON Amplifiers, Tone Control Stages with variable Steep Cut Filters, Cross-over Units, High Fidelity Portable Tape Recording equipments ideally suitable for replaying the new EMI pre-recorded tapes. Professional Recording Amplifiers, Microphone Mixing Units, etc. Send for details and leafiets. 0005 SHIRLEY LABORATORIES, Ltd., 12. 10105 SHILEY LABORATORIES, Ltd., 12. 10105 SHILEY LABORATORIES, Ltd., 12. 10105 SHILEY LABORATORIES, Ltd., 14. Cond 2006 (1997). Stages with 3 position witched input filter 1987s, also the Jupiter reproducers at Stages, the WB/U 6-watt amplifier, 12gns; the mem Mulard 20. watt 6424 amplifier, tape amplifiers to osuit most decks; specialized amplifiers to order for the musical and scien-tife 1980 and scienter of the stages of the stage of the stages of the stages of the stage of the stages of the stage of the stage

smilliers to order for the musical and scien-tific industries. Tel. Worthing 513. 5371. 10095 RECEIVERS AND AMPLIFIERS-SURPLUS AND SECONDHAND Ribio, 0.14/20 W/c battery, double S. Het., power pack and A.C.C. available; offers... Gow THER DT5 tuner, 4 bands, variable osed, London, after 6 p.m. 5064 CHAPMAN FMBI tuner, 15gns; Seal Vari-slope Mark II, 12gns; both latest types, as new...Box 5493. RO, RA's and colls in stock, also AR88. BCAGR, C. Albor, etc...Requirements please to R. T. & I. Service, 254. Grove Green Rd. London, E.I. Lev 4936 WIRELESS WORLD 2R.F. 3-valve quality full smoothed power supply unit, unused, ideal for use with all high fidelity amplifiers; E7. Including 4 valves, approx. hull original price; limited number bargain...Box 2974. ISO0 First offer secures wirtually unused Chap-mynhony amplified, £9; or complete in stove paramets teel cabinet with engraved face panel speaker, E35...Box 5112. INST offer secures wirtually charge para stove steel cabinet with engraved face panel primets de tuner, £21: NRS No. I studio speaker, E35...Box 5112. INST offer secures wirtually charge para speaker and separate stentorian Heigh speaker, E35...Box 5112. INST offer secures wirtually charge para speaker, E35...Box 5112. INST offer secures wirtually charge panel primets of studies, store parated face panel speaker, E35...Box 5112. INST offer secures wirtually charge panel speaker, E35...Box 5112. INST offer secures wirtually charge panel speaker, E35...Box 5000 Hand Marten. UNGENTLY required, short wave receivers; stating 103. Open saturdays. IABOS BLORDENCES.SURPLUS AND Sciences.SURPLUS AND Sciences.SURPLUS AND

LOUDSPEAKERS-SURPLUS AND SECOND-HAND WHARFEDALE, W.10 C.S.B., £8/10; Wharfedale Golden C.S.B., £6: both as new.-Box 5303. [5070

T.V. signal intensity meter (S.I.M.) for aerial checks and installation, etc. Send for full details. Radio-Aids. Ltd., 29, Market St., Watford. Tel. Watford 5988. [5068

full details, Radio-Aids, Ltd., 29, Market St., Watford, Tel. Watford 5988. [5068]
TEST EQUIPMENT-SURPLUS AND SECONDHAND
BC221 £24, Avo 40 9 gns., Avo 7 11 gns.-Lawrence, 46, Alpha Rd., Bristol, 3. [5006]
PEEDIVAC pumps, Edwards, type 1. with Breast and the second YARIACS, type 80C, In: 2002-200, Soc. Out. 2200, 714 amps, £5/10; Type 500L-26; In: 1800, 500c; Out: 0-1800, 7+7 amps, £14. CONSTANT voltage transformers by Advance. In: 204-276v. Out: 2400, 5500W, £10.
ATTOMATIO voltage stabilizers for 200-250v AC mains. Ferranti moving coll; 64/-Kva £70. 1440Va less relay, £28. Ditto 480Va, £18.
MICROAMMETERS, 24/in, M.C., flush, round. centre zero, 250-0-250ua, 22/6 p.1.
ROTTARY converters. In: 24 v DC. Out: 50v AC, 1 ph. 50c 9 amps, 450W, £7.
MAGSLIPS always In stock. Also Velodynes. Amplidynes, Fervo-Motors. Selsyns, Torque-Amplidynes, Toro cord potentiometers, etc. P. B. CRAWSHAY, 94, Pixmore Way, Letch-worth, Herts. Tel. Letchworth 1851. [007]



HIGH-QUALITY AMPLIFIER

designed by W. A. Ferguson *



Optimum conditions are obtained in the form of output stage used in this amplifier when about 40% of the primary winding of the output transformer is common to anode and screen grid circuits. The Partridge Type P.3878 is of C-core design with tappings of 43% of primary turns, and is specified by the designer for this amplifier.

* "Design for a 20-Watt High Quality Amplifier" by
 W. A. Ferguson, B.Sc. (Eng.,).
 A.C.G.I., Grad. I.E.E., Wireless World, June.

Two other Partridge components are necessary for this circuit:

Mains Transformer Type P.3877 Smoothing Choke Type P.3879

RELEVANT LITERATURE IS AVAILABLE ON REQUEST

PARTRIDGE TRANSFORMERS LTD SURREY TOLWORTH

Phone: ELMbridge 6737/8

TEST EQUIPMENT-SURPLUS AND SECOND-HAND OSCILLOSCOPE, Cassor Model 3332; £20.--Carlisle, 32, Rangefield Rd., Bromley, 15024

SIGNAL generators, oscilloscopes, output meters, valve voltmeters, frequency meters, multi-range meters in stock; your enguirles are invited.—Requirements to R.T. & I. Service, 254, Grove Green Rd., Iondon, E.11. Ley, 4986.

NEW TV COMPONENTS FOR sale, brand new and unused, one G.E.C. 4603 electrostatic 12in tube, surplus to re-guirements.—Offers to M.T.R.S., 20, White Hart St., Mansfield, Notts, Tel. Mansfield 15076

NEW DYNAMOS, MOTORS, ETC. NEW DYNAMOS, MOTORS, ETC. Sycles altenators 2KVA, 80v. – E.W.S. 1500 Co 69. Church Rd., Moselev. Bir-

J.A.P. No. 2A 1.2hp petrol engine. air-cooled. 4-stroke, starting rope, tools. Instruction book: £17/10 delivered. T. W. PEARCE, 66, Great Percy St., W.C.H (near Angel).

(near Angel). DYNAMOS, MOTORS, ETC.-SURPLUS AND SECOND-HAND 2,000c/s motor-alternator sets, input 220v d.c., output 80v, Iph, 2,000c/s, 6,25amps, 500VA, complete with starter, fuses, control panel and woltmeter, all mounted in ventilated steel cabinet 14in/26in/240in high, new im original Gasses HAZ, Gart, extra. F. B. Graws, HAZ, Gart, extra. NEW GRAMOPHONE AND SOUND NEW GRAMOPHONE AND SOUND FERROGRAPH magnetic tape recorde-MEAD THE tang dest and component

FERROGRAPH magnetic tape 76gms. WEARITE tape decks and component parts. DISC recording machines and blank discs. LEAK amplifiers, low £17/17; preamp £10/10 GOODSELL, 5w £13/10, preamp £10/10. RESLO fibon microphones and stands. EVERYTHING for the professional recording studio and quality dealers. SOUND DISCS (SUPPLIES), Ltd., 178, Bis-pham Rd., Southport, Lancs. Tel. 86153. [4731]

studio and quality dealers. SOUND DISCS (SUPPLIES). Ltd., 178, Bis-pham Rd., Southport, Lancs. Tel. 88153. TA781 TRANSISTOR pre-amps for tape playback. Syns, valve types from £3/15. TAFE recording amps, 12gns (mag. eye) or 18gns (meter ind.), inc. p. pack: complete T/R amps, 12watts, p.p., 18gns; Swatts, £14; others. U/ output, £25. REFLECCIOCRAPH decks; £31 (Lodestar). JGRUNDICM, kits; £744, or bulk £15/17. GRUNDICM, kits; £744, or contains and electronic, carried out by specialists, all accessories available from £5. HPERFOGRAPH tape recording equipment. THE MAGNEGRAPH tape recording form a 7in reel; transfer yoir tapes to our wide dynamic L.P.; Gararad 301 turntable, used once, £2 off list price. "EROICA' Recording Services (1949). Peel St., Eccles, Manchester, Eccles 1524. Director: Thurlow Smith, A.R.M.C.M CINE-VOX disc recording equipments, type formal she as a collapse to form a 7in reel; transfer yoir tapes to our wide dynamic L.P.; Garard 301 turntable, used once, £2 off list price. "EROICA' Recording Services (1949). Peel St., Eccles, Manchester, Eccles 1524. Director: Thurlow Smith, A.R.M.C.M CINE-VOX disc recording equipments, type formal she as a collapset quality

CRAMOPHONE AND SOUND EQUIPMENT —SURPLUS AND SECOND.HAND H. M.V. 2300H disc recorder complete, micro-phone, four-channel mixer; nearest offer £140 secures.—Snellgrove, 3, Third Acre Rise, Oxford. [5005]



position types. Single, Ganged, Tandem Units. Characteristics : linear, log., semi-log., noninductive, etc. Full details on request.



POTENTIOMETERS

176

Wire-wound and Com-



RELIANCE MNFG., CO. (SOUTHWARK), LTD., THERLAND BOAD, HIGHAM HILL, WALTHAMSTO

AERIAL MASTS. American Yagi Selement array AS-46/APG. 30ft. one piece 4in. dia. hollow wood masts. 36ft. 3 section 2in. dia. tubular steel masts. 45ft. 9 section 1 jin. dia. American steel masts. MS-44. 50ft. Bendix plywood masts MT-7A. 70ft. American ply-mold masts. 200 mc/s. Birdcage "H" array. 20ft. American tripod base aluminium masts ASTPX. 9ft. one piece American police whips. 18ft. BC-610 6 section whips. DIRECTION FINDERS. SCR-206, SCR-291, SCR-503, DFG-20, DFG-24, etc. TELEPHONE AND TELEGRAPH APPARATUS. 1 + 1 terminals and by-pass filters; 1 + 3 terminals; 1 + 4 terminals and repeaters, S and SX, S and DX, filters; power bays; repeaters; V.F. ringers; perfor-ators; Wheatstone equipment; teleprinters; updulators; s witchboards; rectifiers; EE-65,

undulators; switchboards; rectifiers; EE-65

AUDIO EQUIPMENT. R.C.A. squadron announcers (12-25 watt speakers). R.C.A. 25 watt high power speakers. Portable megaphones PA-4. CONTROL UNITS. RM-6, 7, 12, 13, 21,

25, 29, 42. AMERICAN TRANSMITTING TRANS-

FORMERS AND CHOKES. A large variety by Amertran, Kenyon, R.C.A., Thordason, etc., etc. TRIPLE DIVERSITY RECEIVERS.

1.5 to

TRIPLE DIVERSITY RECEIVERS. 1.5 to 30 mc/s. Self contained on rack with all refinements. Full details available. 100 WATT BROADCASTING TRANS-MITTERS by Woden. Self contained in 4ft. 6in. cabinet £22/10/- with valves. RACKS, de luxe. 19 inches wide channel iron sides, 3 x 2, 3ft. 6in., 40/-; carr. 10/-.

Many other items too numerous to mention.

Send your requirements. Lists available. All packing and shipping facilities.



New COMPONENTS Rable now; BEL, FM and transistor pioneers. -Mariborough Yard, London Archway, N.19. Arc. 5078.

Arc. 5078. [D185] TRANSFORMERS 230v d/w tapped at 4v. 6v. 10v. 16v and 24v at 2 amps, 18/6; carbon microphone inserts, 2/6; push-button red and black motor switches suitable up to 1½ bp. s/phase, 12/6; 11b reels cord solder, 9/6; every var battery kept in stock fully charged less than half ring prices. KINGSTON ELECTRICAL SUPPLIES, 134, London Rd., Kingston-on-Thames. [4995]

car battery kept in stock fully charged less than half ring prices. RINGSTON ELECTRICAL SUPPLIES, 134, London Rd., Kingston-on-Thames. [4995 COMPONENTS-SURPLUS AND SEGOND-HAND R Court Rd. London, W.I. Tel. Museum 9188. ELECTROLYTICS. capacity. voltage. size, type of mounting, price post paid. 400, 6v. 1×21n. lug. 1/6: 250-4250, 6v. 1×21n. lug. 1/6: 25. 25v. %x134. W/E. 1/6: 500, 12v. %x14, W/E. 2/-; 1000+2000, 6v. 1×3. clip. 3/9; 250, 12v. %x134. clip. 1/9; 10, 25v. %x14, clip. 1/3; 500, 50v. 1×3. clip. 3/9; 50+50, 150v. 14x2. clip. 2/9; 100, 275v. 14x3. clip. 3/9; c60+250. 275/350v. 1%x2. clip. 3/9; 50+50, 150v. 14x2. clip. 2/9; 100, 275v. 14x2. clip. 3/9; 120+3/2; 2/-2; clip. 3/3; 24, 275v. 14x2, clip. 3/-6; c6+250. 275/350v. 1%x2. clip. 3/3; 64+120. 275v. 14x2. clip. 5/9; 100, 275v. 14x2. clip. 3/6; c6+250. 275/350v. 1%x2. clip. 3/4; 54+120. 275v. 14x2. clip. 5/9; 100, 275v. 14x2. clip. 3/6; 16+3. 350/425v. 14x2. clip. 3/3; 50+120. 175v. 14x2. clip. 3/3; 100+200. 350v. 2×44/9; clip. 6/9; 16+3. 24. 550/14x2. clip. 3/5; e4+6, 350/9 24. 2/5; 0+10, 4/5; 0+4/5; 16+16+8. 350/425v. 14x2. clip. 3/5; 8+60. clip. 3/3; 20+10, 4/5; 0+4/5; 16+16+8. 350/425v. 14x2. clip. 3/5; 8+60. clip. 3/3; 20+10, 4/5; 0+4/5; 16+16+8. 350/425v. 14x2. clip. 3/5; 8+60. clip. 3/3; 20+10, 4/5; 0+4/5; 16+3. 24. 2/6; 0+40. 250v. 1x2. clip. 4/-; 18+15. 24. 2/6; 0+10, 4/50. 10, 200. 250v. 12/- 04. clip. 3/3; 20+10. 450v. 1x3. clip. 4/-; 0+18. 24. 2/6; 0+10, 210-220-250v. 80ma 6.3v. 2.5A. clip. 5/6, 004. pri 0-210-220-250v. 80ma 6.3v. 2.5A. clip. 5/6, 004. pri 0-210-220-250v. 80ma 6.3v. 2.5A. clip. 5/6, 004. pri 0-210-220-250v. 80ma 6.3v. 2.5A. clip. 5/6, 005 paid. 50AN 8/6. MAINS trans. 250-0-250v. 80ma 6.3v. 2.5A. clip. 4/4:13v24/in. complete with -13 valve paid; 50mA 8/6. MAINS trans. 250-0-250v. 80ma 6.3v. 2.5A. clip. 50AN 8/6. MAINS trans. 250-0-250v. 80ma 6.3v. 2.5A. clip. 50AN 8/6. MAINS trans. 250-0-250v. 80ma 6.3v. 2.5A. clip. 40405 stip. 19/6, post paid. 50ANING colis. sive. clip. 407. t

EXTRUSIONS by Marley.

BUYERS requiring rigid and flexible tubes and sections in thermoplastic materials should ask for a quotation from Marley Extrusions, Dept. 129, Lenham, Maidstone, Kent. Harrietsham 381.

WANTED, receivers A.P.R.4, also T.N.16, 17, WANTED, receivers A.P.R.4, also T.N.16, 17, LESLIE DIXON & Co., 214, Queenstown Rd., Battersea, S.W.8, Macaulay 2159, [0176] 30000 type P.O. relays with 5,000hm colls wanted in quantity.—Box 4623, [14880]

14880 PROFESSIONAL standard tape equipment, max. 74/in.—Box 5159. WANTED.—Acoustical amplifier, 12v D.C., 110v A.C., 50w output.—J. Spector, 1.C.T.A., Trinidad, B.W.I. WANTED, tuning units, TN17, TN18, TN19, WANTED, 400, TAPE Reorder for school, Barn-staple. WANTED, tuning units, TN17, TN18, TN19, for R54/APR4 £50 each offered. -Box (0261) 10261 4963.

10261 WANTED, set manufacturers' or ex-Govern-ment radio equipment, large or small quantitles of valves, electrolytics, speakers, meters, also components, LOWE BROS., 9a, Diana Place, Euston Rd., N.W.I. Eus, 1636/7. Valverne, Marchan Place, Euston Rd.

WANTED, HRO coils, Rxs, etc., A.R.88s, BS348s, S27s, etc.—Details to R.T. & I. Service, 254, Grove Green Rd., London, E 11. Ley, 4986.

Ley, 4986 WANTED communication equipment tape recorders, test equipment, valves, radio, amplifiers, etc.—Ger. 8542, Leed Radio, 39a, Lisle St., Leicester Sq., W.O.2. WANTED, B.C.610 Halicrafters, E.T.4336 transmitters, and spare parts for same; best prices.—P.C.A. Radio, Beavor Lane, Ham-persmith, W.6.

SEPTEMBER, 1955

Specially designed for soldering operations in the compact assemblies used in present day radio, relevision and electronic industries. Weight 31 oz. excluding flexible. Length 9in. 25 Watts. Voltage range. 12 .50

24/-

100-240 0

22/-

THE

Ð Interesting features I. Bit 3." dia-neter, simple meter, sto replace. 2. Steel cased element, also replace-

able. 3. Detachable hook for suspending iron when not in use. Moulded two part 4 handle, remains cool in use.

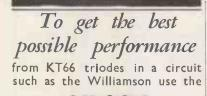
5. Six ft. Henley Flexible.

W. T. HENLEY'S TELEGRAPH WORKS CO. LTD. 51/53, Hatton Garden, London, E.C.1

FLECTRIC SOLDERING IRONS



incorporating: S-VALVE SUPERHET, 3-speed Plessy Autochanger and 10in. W.B. Speaker 8-VALVE ARMSTRONG F.C.48, £48.0.3 3-speed Collaro Autochanger and 10in. W.B. Speaker 14-VALVE ARMSTRONG £60.14.8 EXP 125/c. 3-speed Garrard Autochanger and 12in. Goodmans speaker £95.5.11 and IZIn. Goodmans speaker **L73.3.11** Alternative arrangements of Chuesis, Speaker and Autochanger can be supplied. Send I/- for complete Catalogue of Cabineta, Chassis, Autochangers and Speakers (refunded on receipt of order). H.P. can be arranged. **LEWIS RADIO COMPANY 120, GREEN LANES, PALMERS GREEN, LONDON, N.13.** BOWas Park 6064 SEPTEMBER, 1955



GUSON 15-30 WATT TRIODE OUTPUT

RANSFORMER

REF. WO794



FEATURES:

A 30-watt size core of grain oriented laminations

A 30-watt size core of grain oriented laminations. Approx. 0.05% core harmonic distortion which figure will be still further reduced by the applica-tion of negative feed-back. Level response ± 1042 c/s to 30 Kc/s at 0.15 w. Zf 2 c/s 20 K Ω , 1 Kc 400 K Ω , 30 Kc/s at 0.15 w. Low winding capacitance. Ratio 10 K Ω A-A, 8 x 0.97 Ω or 8 x 3.7 Ω sec. sections. Max. D.C. 120 mA each anode. Adequate insulation, voltage energy 3 KV peek overall proof, 3 KV peak overall.

For

Unexcelled performance

from your

OSRAM 912 AMPLIFIER use the

GILSON ULTRA LINEAR OUTPUT TRANSFORMER REF. WO710

specially designed for this circuit FEATURES:

An adequate core of grain oriented laminations. Low winding capacitance. High primary induc-tance. Very low harmonic distortion. Very low intermodulation distortion. Complete stability under all conditions.

Modest cost.

List price £2.12.6

Please write for informative leaflets on the above R. F. GILSON LTD. 11a ST. GEORGE'S RD., WIMBLEDON, S.W.19

Phone: WIMbledon 5695 MAKERS OF NEON SIGN TRANSFORMERS Specialists in the design and manufacture of small transformers for power and audio frequencies.

Contractors to Admiralty, etc., A.I.D. Approved

4in. x 4in. x 4in. 5in. x 5in. x 8in.. 6in. x 6in. x 12in.

WANTED, EXCHANGE, ETC. WANTED, signal generators types TF144G. TF517F, TF762A, frequency meters type 60221, TS174, TS175; also receivers types raises and R1294.—Send price and details to Hatfield Instruments, Ltd., 175, Uxbridge Rd. Hanwell, W.7. Tel. Balling 0779/9857. (0037 A LL U.S.A. V.H.F. test and communication requipment; TS174, TS175, TS47, B.C.221 freq. meters; receivers 1294, 1559, Hallicrafters S.27, S.27CA, U.S.A.; APFA4 and tuning units TT16, 17, 18 and 19, RCA AR88D-LF, Halli-crafters SX28; valves 707A-707B, 2K28, 2K39, 2K33, 2K41; highest offers given by return.— Ger. 8410 and 4447. Universal Electronics, 22. Lisle St. Leterster Sq., London, W.C.2. (0229 VALVES WANTED Net Valves required for cash, all types, quan-New Pk. Rd., London, S.W.2. CABINETS New Pk. Rd., London, S.W.2. (4030 CABINETS L EWIS RADIO have the best selection and finest finish.—See page 176. (0224 EXOCUGSIVE sale of cabinets in bakelite for television apparatus offered to constructors for different countries.—Apply Box 4928. [4947 WALNUT radiogram and television cabinets, soundly constructed; stamp for details.— R. Shaw, 69. Fairlop Rd., Leytonstone, E.11. [4330]

[4330 WE urgently require meters of all types, meter components, test equipment, etc.; any quantity, large or small; prompt cash. ANDERS ELECTRONICS, Ltd., 91, Hampstead Rd., London, N.W.1. Euston 1639. [4663

Rd., London, N.W.I. Euston 1639. [4663 REPAIRS AND SERVICE MAINS transformers rewound, new trans-formers to any specification. MOTOR rewinds and complete overhaults; first-class workmanship; fully guaranteed. F.M. ELECTRIC C.O., Ltd., Potters Bidgs., Warser Gate, Nottingham. Est. 1917. Tel. 478595. Warser Gate, Nottingham. Est. 1917. Tel. 478595. MAINS transformers, E.H.T.S. choker, pel-vandor, etc., promptly and efficiently vandors, etc., promptly and efficiently MAINS transformers, E.H.T.S. choker, pel-Marrow Rd. London, N.W.10. SERVICE sheets for hire or sale, over 2.000 Smodels, radio and television, s.a.e. enquiries. Always at your service.-W. Gibert, 24, Fritb. ville Gardens, London, W.12. Tel. She. 3(2) ETPANEROEMER

ville Gardéns, London, W.12. Tel. She. 3052. TRANSFORMER rewind service, mains, Letter transformers and chokes, prompt delivery, range of replacement types ex-stock or manufactured to your specification. METROPOLITAN RADIO SERVICE Co., 75. Kilburn Lane. London, W.10. Ladbroke 2296. NOTICE that Melton Electronics, Ltd., 387. Asblev Rd Parkstone Poole Dorset.

NOTICE that Melton Electronics, Ltd., 387, Ashley Rd., Parkstone Poole, Dorset, manufacture transformers, chokes, line and frame outputs, R.F. and E.H.T. coils, and a complete range of "C" core types. YOUR enculries for rewinding all Commercial Types will receive immediate attention. [4910 R EWINDS and conversions to mains and out-put trans., pick-ups. fields, clock coils, put trans., pick-ups. fields, clock coils, etc., from 4/6; P.P. equipment a speciality; all work guaranteed.-N. L. Rewinds. 173. High Mcd., Willesden Green, N.W.10. Tel. Words-worth 7791. [5033]

worth 7791. [5033 24-HOUR service. 6 months' guarantee, any f.s., etc.; all types of new trans., etc., sup-piled to specification; business heading or ser-vice card for trade prices.—Majestic Winding Co., 180. Windham Rd., Bournemouth. [4268 D. speaker, specialists on heavy and P.A. types; cone assemblies. field coils, repair acces-sordes, resource units. microphones; trans-formers rewound and to specification; motor rewinds.—Lumby 8t., Manchester Rd., Brad-ford Tel 22838. A. RMATURE rewinding service to the trade.

ford Tel 22838. [017] ARMATURE rewinding service to the trade. vacuums, drilis, grinders, hood dryers, dental motors, vacuum cleaners, armatures re-placed from stock; 24 hours' service; every job guaranteed we also specialize in complete over-hauls and rebuilds of vacuum cleaners; all vacuum cleaner parts, hoses, bearings, fans, brushes for any make in stock.—Regam Elec-tric, 95. Park Lane. Leeds. 1. [0028]

WORK WANTED ELECTRONIC development. small qty. assy.; [0219] [0219]

WIRING and assembly carried out to A.I.D standards; large or small orders accepted. --W.H.D., 43, Lawrence Drive, Ickenham. 1nam, [5074 Middx.

CAPACITY available for small plastic moulds and stamping tools; highest limits, clean work, reasonable prices; speciality; hearing aids and electronic components.—Tool maker. 25b, St. Stephens Ave., London, W.12. Ap-pointment by phone, She. 7069. [0064

pointment by phone. Sne. 1099. [0009] CAPACITY AVAILABLE DUE to further expansion of our works and immediate capacity is available for the manu-facture of transformers, chokes, and induct-ances, including wave-winding of all types. HADFIELDS solventless varnish vacuum im-pregnation and enveloping processes to approved specifications. MACHINE engraving on metal and plastics.— Enquiries to Melton Electronics, Ltd., 387, Ashley Rd., Parkstone, Dorset. Tel. Parkstone 23. [4911

SMALL STEEL TEST METER CAS WITH ALUMINIUM PANEL	SES
4in. x 4in. x 2jin. 6in. x 4in. x 3in. 8in. x 6in. x 3in. 10in. x 6in. x 2jin.	8/- 10/- 12/-
STANDARD STEEL CASES WITH	
$\begin{array}{llllllllllllllllllllllllllllllllllll$	45/- 51/6 58/-
$\begin{array}{c ccccccccccccccccccccccccccccccccccc$	11/-
18 S.W.G. STEEL CHASSIS 14in.×8in.×24in. 9/8 14in.×10in.×24in. 17in.×10in.×2in. 17in.×10in.×3in. 17in.×10in.×3in.	11/3 12/6
FULLY DRILLED CHASSIS FOR WILLIAMSON AMPLIFIER	27/6
G.E.C. OSRAM 912 AMPLIFIER DRILLED CHASSIS	21/-
G.E.C. OSRAM 912 FRONT PANEL	14/6
"PANL" CRACKLE PAINT, BLACK, GREEN OR BROWN, 3/- per tin.	
SUNDRIES	
0-15 v. A.C. Meter 0-30 M.A. Meter London Channel T.V. Pre-amplifier (1 valve EF42 or equivalent.)	10/6 7/6 21/-
813 Valve Bases (new) 280 v. 80 mA. Half-wave Metal Rectifier 40 H. 50 mA. Woden Chokes 5-pin P/S. Belling Lee, 6 for	10/- 7/6 12/6 10/-
7-pin P/S. Belling Lee, 6 for E.M.I. Variable Selectivity I.F.T.s, pair 4K Colvern Preset Wire-wound	10/-→ 6/6
Potentiometers, 6 for 6K Colvern Preset Potentlometers, 6 for	9/- 9/-
2K Colvern 15-watt Precision Potentio- meters	8/6
E.M.I. 100-1 Microphone Transformer,	
heavy screen PEN46. New and boxed 866A. New and boxed	7/6
HVR2A. New and boxed	10/ 8/6

-TELE-RADIO (1943),


STEEL METER CASES WITH ALUMINIUM PANEL, SLOPING FRONT

Mains Transformer, drop through, 350-0-350 v. 60 mA., 6.3 v. 2.5 a. 5 v. 2 a. Standard Primary 14/6

ELLISON TRANSFORMERS ALL UPRIGHT MOUNTING

ALL UPRIGHT MOUNTING P20. 200/250 v. Pri. Sec. 250 v. 20 m/a., 6.3 v. 1 a., 5 v. 1.5 a. P21. 200/250 v. Pri. Sec. 250 v. 30 m/a., 6.3 v. 2 a., 5 v. 2 a. MT162. 200/250 v. Pri. Sec. 250-0. 250 v. 60 m/a. 6.3 v. 7 a., 5 v. 2 a. MT137. 200/250 v. Pri. Sec. 250-0. 250 v. 120 m/a., 6.3 v. 7 a., 5 v. 3 a... MT123. 200/250 v. Pri. Sec. 300-0. 300 v. 110 m/a., 6.3 v. 2 a. C.T., 0-5-6.3 v. 2 a. MT190. 200/250 v. Pri. Sec. 350-0. 350 v. 120 m/a., 6.3 v. 5 a. C.T., 5 v. 3 a. 23/-24/9 25/4 40/6 43/-5 v. 3 a. MT178. 200/250 v. Pri. Sec. 350-0-350 v. 150 m/a., 6.3 v. 5 a. C.T., 5 v. 5 a. 43/9 53/-

FULL RANGE OF TELETRON COILS Postage & Packing extra. C.W.O. or C.O.D.



13/6 22/6

WIRELESS WORLD

-THE MODERN BOOK CO.---

Britain's Largest Stockists of British and American Technical Books

Servomechanisms and Regulating System Design Vol. II by H. Chestnut and R. W. Mayer. 68s. Postage Free.

Frequency Modulation Tuner Units for Fringe and Local Area Reception, a Data Publication by G. Blundell. 2s. Postage 3d.

Practical Wireless Service Manual by F. J. Camm. 17s. 6d. Postage 6d.

An Introduction to Colour Television by G. G. Gouriet. 8s. 6d. Postage 4d.

Electronic Musical Instruments by R. H. Dorf. 55s. Postage Is.

The Radio Amateur's Handbook, 1955 by A.R.R.L. 30s. Postage Is.

Television Engineers' Pocket Book edited by E. Molloy and J. P. Hawker. 10s. 6d. Postage 4d.

Mullard 5 Valve 10 Watt High Quality Amplifier Circuit. 2s. 6d. Postage 3d.

Sound Recording and Reproduction by J. W. Godfrey and S. W. Amos. 30s. Postage 6d.

Fundamentals of Transistors by L. M. Krugman. 21s. Postage 6d.

Radio Valve Data compiled by "Wireless World." 3s. 6d. Postage 3d.

Principles of Radar by J. F. Reintjes and G. T. Coate. 55s. 6d. Postage Is.

Please write or call for our catalogue.

19-23 PRAED STREET (Dept. W.6)

LONDON, W.2

'Phone: PADdington 4185

Open 6 days 9-6 p.m.



BRAND NEW ÖRIGINAL CARTONS E.F. UNITS. TYPES 26 of 27, 27/6; 24 10/-. (Postage 2/6.) RF25, Solie C. Approx. Appl. 2007 (10) - DYNAMOTORS, D.C. Approx. Appl. 2007 (10) - DYNAMOTORS, D.C. Approx. Appl. Edsystems: A.M. Beid Y, John L. 200 v. 600 (10) - 2007 BRAND NEW ORIGINAL CARTONS R.F. UNITS.

METERS BRAND NEW-BOXED

14.15	+ EINS D	IL AND	WE W-L	OALD	
FSD 500uA 2mA 10mA 10mA	Scale	Size 34in. 2in. 34in. 44in.	MC MC	Fl. Rd. Pr. Rd. Fl. Rd.	25/- 10/6 7/-
20mA 25mA 30mA 40 & 120mA 100mA 200mA	200A 50A 300mA	3‡in. 3‡in. 2in. 2in. 2in.	MC MC MC MC MC	Fl. Rd. Fl. Rd. Pr. Rd.	71- 71- 61- 716 51- 71-
List and en with order.	nquiries. Postage	S.A.E extra.	. please! 1mmeo	Terms; liate deag	Cash patch.
Callers a W A BENS 308 Rathbo Liverpool 13 STO 1604.	ne Rd.,	5	S U P (W'chap Whitech	Callers E R A I cel) LTD. apel, 1 ROY	, 116 Liver-

PAINTS. CELLULOSE. ETC. PAINT spraying handbook, 3/6 post free, cellulose and synthetic paints and all spray-ing requisites supplied: catalogues free.-Leo-nard Brooks, 53, Harold Wood, Romford. [0207 BUSINESS OPPORTUNITIES FINANCE available for television/radio, or take shares.-Box 5463. [506]

BUSINESS OPPORTUNITIES FIXANCE available for television/radio, or MISCELLANEOUS MISCELLANEOUS AUTOMATIC dual coll winding machines, range from 22 to 44 S.W.G.-Hawkins, 70. Witton Rd, Aston, Birningham, 6. [50]9 CopPER winding wires ex stock, competitive prices, 17 to 48 syns, plain enamel, tinned, synthetic, silk, rayon, cotton covered and Litz (ABI) METALWORK, all types cabinets, chassis, capacity available for small milling and cap-stat, work up to lin bar. PHILPOIT'S METAL WORKS, Ltd., (G4BI)-Chapman St., Loughborough, transferred and the synthesis of the state of the state of the synthesis of the state of the synthesis of the synthesis rapacity available for small milling and cap-state work up to lin bar. PHILPOIT'S METAL WORKS, Ltd., (G4BI)-Chapman St., Loughborough, transferred and the synthesis of the synthesis of the synthesis rate Recording Studios, 125, Queens way with the synthesis of the synthesis of the synthesis provide the synthesis of the synthesis of the synthesis respective mantesnance and servicing (957) Bogeration maintenance and servicing (957) The synthesis of the synthesynthesis of the synthesis of the synt

St., Wolverhampton. [0145 NOTICES BRITISH SOUND RECORDING ASSOCIA-TION. Details of membership, open to the professional sound recording high quality reproduction and other branches of audio engineering, together with details of the Lon-don lecture programme and the Manchester, Portsmouth and Cardin Centres, may be ob-tained from the Hon. Membership Secretary. H.J. Houlgate, A.M.LE.E., 12, Strongbow Rd., Eltham, S.E.9. SITUATIONS VACANT

The engagement of persons answering these advertisements must be made through the local office of the Ministry of Labour and National Service, etc., if the applicant is a man aged 18-64 or a woman aged 18-59 inclusive, unless the office of the Ministry of Labour of Vacancies or the employer is excepted from the portion of the employer is excepted from the portion of the Ministry of Vacancies MULLARD, Ltd.

MULLARD, Ltd. AN opportunity occurs for an Engineer, 25-30 years of age, to enter an expanding commercial engineering office handling magnetic materials and electrical and radio components. The post would suit a man educated to Grad. LE.E. standard with good technical background who wishes to enter the commercial side of engineer-ing. Starting salary will be not less than E620 p.a. with full employee benefits and scope for advancement in an expanding field.—Appli-cations in writing should be addressed to the Personnel Officer. Century House, Shaftesbury Avenue, London, W.C.2. ISON

PYE, Ltd., Cambridge. THE above company has vacancies in its Engineering and Research Laboratories for Design and Detail Draughtsmen, mechanical and electrical, also Engineering Tracers, for interesting work on a variety of projects. Applicants must have had drawing office ex-perience, but experience in the electronics in-dustry is not in every case essential. SALARLES will be on a generous scale in accor-dance with qualifications and experience and there are good prospects of advancement for persons of suitable ability. PLEASE write in confidence to Chief Engineer, Pye, Ltd., St. Andrew's Rd., Cambridge, giv-ing brief details of atkainments to date and stating which type of work Interests you most. D ADIO and television engineer (fully event.

(4983) enced) required: house available for right man.—Box 5510. TELEVISION engineer, fully qualified, able to drive; good wages for the right man.— Radio & Electrical Services, 35, Westbury Ave., Wood Green, N.22. Bowes Park 2068. (5030)

"AUTOMAT " CHARGERS and POWER PACKS

as supplied to Ministries, Airline Co.s, etc., up to 600 watts. Correct design, best materials and workmanship. Selenium rectifier stacks, 40 ma, to 10 amp., with

or without transformers.



"A UTOMAT" SELF REGULATING CHARGERS "Export" model as illus. for 6 v./12 v. 5 amps., using S.T.C. selenium rectiusing S.T.C. selenium recti-fier, damp-prod, ultra reliable, wt. 16ib., for 215/245 v. A.C. 26/5/-Carr. 4/6 extra. C6/5/-Carr. 4/6 extra. C6/5/-12 mouths. Also our well known 12 v. 3 amp. charger with protective ballast and glow Indicator, 69/6, ditto, 6 v. 2 amp./ 12 v. 2 amp., 68/6.

ditto, 12 v. 1 amp., 42/6, postage 1/10, vt. 51b.
FOOLPROOF CHARGER KITS. Genuinely trouble free and ultra reliable. As sold for 11 years through "W.W." with full data sheet and Instructions. No. 1 Kit. Westallte 3 amp, rectifier, 65 watt tapped, impregnated trans, ballast bulb, for 2 v. 6 v., 12 v. charger, all rectifier troubles eliminated, 46/v. pp. 1/10. Handsome steel case, ready punched, louvred, enamelied, 12/6. No. 2 Kit. 3 a. rectifier, 65 watt trans, ballast, res., ammeter for 2 v., 6 v., 12 v., 3 a., 52/6, pp. 1/10. No. 2 Kit. 12 v. 2 amp, rect., 45 watt trans, ballast, res., ammeter for 2 v., 6 v., 12 v., charger, 36/6. Case 12/6, pp. 1/10. W. 81b. with case. Minor Kit, 6 v. 2 amp, 32/-, pp. 1/10, case 12/6 extra. Senior Model, for v./12 v. at 4 to 5 amp, 12 v. 5 amp, 51.7C. rect., 85 watt trans., ballast bulb, 64/-, pp. 2/-. Slider Kit, 20 watt trans., ballast bulb, 64/-, pp. 2/-. Slider Kit, 20 wattor res., high grade ammeter, wt. 171b., for 6 v./12 v. charger, £4/13/-, cart. 4/-.

charger, 2413/*, carr. **. SELENIUM RECTIFIESS, new stock not surplus, 6 *, 1 a., 4/-, 2 a., 7/6, 4 a., 15/-, 12 *, 0.5 a., 5/-, 1 a., 7/6; 2 a., 9/6, all p.p. 6d. 12 *, 1/4 *, 3 a. to 3.4 a., 15/6; 6 a., 22/-, Large funct 6 a., 32/-, p.p. 10d. 24 *, 50 mA., 2/9, 24 *, 0.3 a., 9/-, 15 a., 15/-, 3 a., 27/-, 5 m.A., 2/-, 8 a., 62/-, all p.p. 10d. 50 *, 1 a., 23/-, 2 a., 47/-, 230 * 1 a., 97/-, p.p. 1/6, H.T. rectifiers, 120 *, 60 mA., 7/-, 230 * 1 a., 97/-, p.p. 1/6, H.T. rectifiers, 120 *, 60 mA., 7/-, 230 * 1 a., 97/-, p.p. 1/6, H.T. rectifiers, 120 *, 60 mA., 7/-, 230 * 10 mA. bridge; 14/6, All p.p. 6d. Many other L.T. and H.T. types in stock.

CHAMPION PRODUCTS 43, Uplands Way, LONDON, N.21. Phone LAB 4457

Wireless **Fundamentals**

E. Armitage, M.A. (Cantab.), Lond.). This important book B.Sc. (Lond.). This important book develops the theory of radio from the fundamentals to an explanation of the superheterodyne principle. The physical and experimental side is kept to the fore throughout the book, while purely mathematical treatment of the more theoretical parts of the subject is provided in the Appendixes. 335 illustrationer 200 335 illustrations. 20s.

.

. .

.

.

•

.

di i


٠

The Principles of Television Reception

By A. W. Keen, M.I.R.E., A.M.Brit. I.R.E. An important book by a practising electronic research en-gineer. The entire receiving system is examined stage by stage, complete circuits are given of four up-to-date commercial receivers, and the prob-lems of colour television are fully discussed. With over 200 illustrations. 30s. net.







Specialists in High Quality Reproduction for over 20 years.

Invite you to complete your tour of inspection with a visit to their DEMONSTRATION ROOM at WARLTERS ROAD, HOLLOWAY.

We are quite near to Nags Head Corner, and the Piccadilly Line will bring you direct from EARLS COURT to HOLLO-WAY ROAD Station, which is only a few minutes walk from our premises.

BUS No. 43 from the City or BUS No. 29 from the West End pass the door.

TROLLEY BUSES from Moorgates Holborn Circus and Tottenham Court Road all come to Nags Head Corner.

DEMONSTRATION ROOM OUR OUR DEMONSTRATION ROOM OPEN DAILY FROM 9 a.m. to 6 p.m. (Saturdays until 5 p.m.) AND WE SHALL BE DELIGHTED TO DEMONSTRATE OUR CHASSIS, RADIOGRAMS AND AMPLIFIER AS DESCRIBED ON PAGES 66 AND 72.

Special High Fidelity Demonstrations of the A.10 Amplifier and FM 56 Tuner are given every Thursday evening from 7 p.m. If you are unable to visit us please write for descriptive literature mentioning W.W.



Price

- £2 (inc. tax)
 - PERMEABILITY TUNING FREEDOM FROM DRIFT
 - AUTOMATIC LIMITING
 - MAGIC EYE TUNING

COVERAGE: 85-95 Mc/s. IMAGE RE-JECTION: 26 dB. LF. REJECTION; 60 dB. CIRCUIT: A low noise triode R.F. Stage is coupled to a high stability frequency changer. This is followed by two LF. Stages and a triple diode triode ratio detector and A.F. Stage. VALVES: Mullard ECC85, EF85, EF85, EABC80, EM34.

GUARANTEE: All our models are sold GUARAN I LE: All our models are sold under full and unconditional money-back guarantee of satisfaction, and we will refund your money if for ANY reason you are not satisfied after 7 DAYS TRIAL IN YOUR HOME.

HIRE PURCHASE terms of ONE-THIRD deposit and balance payable over 12 months are available for all models.

ARMSTRONG WIRELESS & CO. LTD.

WARLTERS ROAD, HOLLOWAY, LONDON, N.7

Telephone: NORth 3213/4

ELECTRONIC Engineer.

L INTERESTING post in new and expanding division of a large Co., for an energetic en-gineer to lead a small team on design and development of pulse generators, wide band amplifiers, oscilloscopes and other instruments; West London suburb, commencing salary £1,000 per annum.—Box 5113. [4990]

MICROWAVE Engineers

ARE required by Decca Radar, Ltd., for work on advanced microwave and millimetric aerial design in a rapidly expanding Aerial Group. Applications are invited from Electrical Engi-neers and Physicists of H.N.C. standard or above, having practical experience in micro-wave components; the prospects for men of ability are considerable. There is a pension scheme in operation. British Nationality essen-tial.—Please write, quoting reference RLA.108, to Decca Radar, Ltd., 2. Tolworth Rise, Sur-biton, Surrey. CNGINERS & Physicists ENGINEERS & Physicists.

E FERRANTI, Ltd., in their new Laboratories are engaged in a programme of electronic de-velopment of great industrial importance. The work involves the use of digital computers to control machines and industrial processes and covers a wide and cxpanding field of applica-tion, offering long-term interest to those en-gaged in it.

TECHNICAL ASSISTANTS.

TECHNICAL ASSISTANTS. ELECTRONIC, to undertake development work of a varied and interesting nature, in a Missile Guidance laboratory now undergoing expan-sion. Types of work include micro-wave and pulse circuitry, field work on aerials, test gear and power supplies. Applicants should have electronic experience, preferably of radar, com-munication or telemetry work and hold, or be studying for, H.N.C. or equivalent. Service experience may be a qualification. Excellent salary with bonus, Pension Scheme. Pre-arranged holiday may be taken...-Apply. quot-ing Ref. WW/15, with full details of experi-ence, to the Assistant Manager. THE FAIRY AVIATION Co., Ltd., Weapon Division, Heston Aerodrome, Hounslow, Middx. [4985]


CINEMA TELEVISION, Ltd.

CINEMA TELEVISION, Ltd. HAVE vacancies in the VACUUM Tube Development Laboratory at Lower Sydenham. FOR personnel in several fields of work, in-cluding cathode ray tubes, photocells and signal generating tubes; previous experience of simi-iar vacuum work an advantage, but not essen-tial; applications for interview giving details of age, qualifications and previous experience. are invited from suitable men and women; men applicants should be free from National Service obligations. . CHEMIST or Physical-Chemist. GRADUATE to work on cathode ray tube phos-phor screening processes and investigation of phosphor characteristics. J. LABORATORY Assistants. GUALIFICATIONS to G.C.E. advanced level in general science or with ordinary national certificate; successful applicants will be expected to continue studies at evening classes. J. LABORATORY Technicians. GUALIFICATIONS to G.C.E. ordinary level in science and mathematics; must have capacity for careful and detailed work and have con-atophere in mention and production electrode assembly; basic training in workshop practice, experience on smill bench work and sood manual dexterity essential. S. SIENTIFIC Glass Blowers. WITH at least 2 years experience of smach and lathe work and the preparation of small metal to glass vacuum seals. 6. FINISHED Tube Inspector. TO carry out performance checks on a wide range of vacuum tubes, manufactured on a laboratory scale; education approaching G.C.E. Advanced level in general science essential. TTEM 1. 39 hour week; items 2-6, 44 hour week; PENSION scheme, canteen facilities, 25 minutes Charing Cross.

week. PENSION scheme, canteen facilities, 25 minutes Charing Cross. APPLY to Personnel Department. CINEMA-TELEVISION, Ltd., WORSLEY Bridge Road, Lower Sydenham, S.E.26. [5026]

R ADIO and/or television engineer required for bench and outside repairs, driver; ref-erences. age. experience. salary expected.-Field's Radio, Ltd., 52, Hall Gate, Doncaster, [3542]

[554] ELECTRICAL SERVICE (EDGWARE), Ltd. require' good service engineer, bench an outside; clear licence; top salary; permanent congenial.—93, Edgware Rd., W.2. Pad. 2342 and



Whatever may happen to the stock market this autumn, and whether bulls or bears fare best, one thing is absolutely certain—all who invest in Duode Units will have a grand season of appreciation with ample assured interest for years to come. As we have often said, a Duode is the finest long term sound investment you can set. you can get.

You may see and hear much at the Radio Show if you are fortunate enough to be within reach of it, but those of us who are even more fortunate in owning Duodes already—and we are many, spanning the World from Australia Hong Kong through Malaya, India and Africa to Europe and across to the Americas; then beyond to the Pacific Isles-we know that our evenings will definitely go on being the best time of every day.

So the best advice we can give, or you can possibly take, is to-

INVEST IN A DUODE DUODE 12A

A full 12 inch unit with the famous dual drive, built-in crossover, feed back and individual care which have made the and individual care which have made the Barker and Duode names so world known for NATURAL sound. Fitted with a magnet system giving about 11,000 gauss. List price £10. Full value—no tax. **DUODE 128** The same cone and drive assembly with a better magnet giving about 14,000 gauss and similar performance to that of the standard Duode of the past two years. List price £14. Full value—no tax.

DUODE 12C

A very special unit, similar to the well-known 150 but now fitted with a cloth outer suspension and selected cone. Its outer suspension and selected cone. Its bass range extends well down to 25 cps., almost sub-sonic, and the extreme top, to over 16,000 cps.—almost ultra-sonic. The large magnet gives about 17,000 gauss; which, with the Duode built-in damping, holds all transients and the bass register in the firmest grip. Definition throughout the entire range is superb. We believe the Duode 12C is the finest high quality Sound Unit available at any price to-day. List price £20, Full value—no tax.

Any recognised music or radio dealer can, if he wishes, buy Duode Units from us for his stock and demonstration. If yours will not do this for you, we will help by offering you the facility of trying a Duode at home, under very falr and reasonable conditions.

Write for details today.

Duode Sound Reproducers 3, Newman Yd., London, W.1



including wave winding of all types.

HADFIELDS solventless varnish vacuum impregnation and enveloping processes to approved specifications.

MACHINE ENGRAVING on metal and plastics.



CIRCUIT Design Engineers

CIRCUIT Design Engineers ARE required by Decca Radar for positions oreated by the continued expansion of their Research Laboratories. These cover work in a wide field, embracting high and low power pulse, receiver, A.F.C., radar display, and test ture form. Applicate should refer ably be of degree or H.N.C. standard, and have had previous experience in this field. A pension scheme is in operation. British Nationality essential.-Please write to Decca Radar, Ltd., 2. Toiworth Rise, Surbiton, Surrey, quoting reference RLA.103. [0167] GUIDED missiles in Canada.

GUIDED missiles in Canada. A MAJOR company and leaders in the field of guided missiles development in Canada REQUIRES immediately a SENIOR Electronics Engineer FOR a Top Level Supervisory Position. ESSENITAL qualifications include wide experi-ence in the telecommunications and/or elec-tronics field, together with recent supervisory experience in a modern and currently active missile project; specialised knowledge in guid-ance and control, servo mechanisms, telemetry and test equipment is preferred. THE candidate should also hold a Degree or H.N.C. in electrical, electronics or telecom-munications or the equivalent A.M.I.E.E., etc. THE appointment will be on a contract basis and carries an excellent salary. The appointment were salary, will provide a very destrability transportation addretter with the generous salary, will provide a very destrability transition to the new life. THIS is an exceptional opportunity to take up a position as one of the leaders in the pro-fession.

a position as one of the leaders in the pro-fession. ALL applications will be treated in strictest confidence unless permission is given other-

wise. WRIT.: to Box No. C.M., c/o Canadian Dept. of Labour, 61, Green St., London, W.1. [5066 FEDERATION OF MALAYA.

FEDERATION OF MALAYA. ASSISTANT CONTROLLERS OF TELECOM-MUNICATIONS (ENGINEERING). Duties include staff management and respon-sibility for the maintenance. installation and operation of telecommunications equipment. In-cluding exchanges, carrier equipment and minor radio stations. Constructions and experience of the statistic statistic radio stations. Constructions and experience allowance also payable. Substantial gratuity: free pas-sages; quarters provided, if available, at low rental or rent allowance in Heu; generous leave. Candidates, under 40 years of the Institu-tion of Electrical Engineers of the Institu-tion of Electrical Engineers of the Institu-tion of Electrical Engineers of the Director of Recruitment, Colonial Office, Great Smith Street, London, S.W.I, in writing give brief details of age, qualifications and experience and quoting reference number ECD 133/23/03/ Closing date for receipt of initial inquires Sept. 17, 1955. [399]

FOR the maintenance of Multi-Channel Links. Previous telephone and radio experience Previous essential. APPLY

essential. APPLY giving full details of experience to Personnel Manager. Pye Telecommunications, Ltd., Ditton Works, Cambridge. (4891 RADIO technician required by the

Idd. Ditton Works, Cambridge. (499)
ADIO technician required by the
Government, OF KENYA for service as for one our of three years with possibility of salary conditions to prevent temporary allowance of 35% of salary conditions to previous experience in scale 7796 rising to £1.354 a year. Cratuity (at least 200 maried and 200 maried and



THE "FLUXITE QUINS" AT WORK "Quick! Turn off our fountain!" cried EH "We've a big job for FLUXITE today Niagara's not in it We'll be swamped in a minute And there's ructions three gardens away!"

Make a quick success of that soldering iob-use Fluxite Paste. Suitable for all metals, except aluminium. Even solders and "tins" dirty metals! And, remember, Fluxite " wipes " joints that other methods won't touch.

Used for generations in Government Works and by leading Engineers and Manu-facturers. Of all Ironmongers in tins from 1/- upwards.



SEPTEMBER, 1955

RADIO'S SOUTHERN

WIRELESS BARGAINS

Type "38" (Walkie-TRANSRECEIVERS. Talkie). Complete with 5 valves. In metal carry-ing case. Ready for use. Less external attachments. 30/

ATTACHMENTS for use with " 38 " ATTACHMENTS for use with "38" TRANS-RECEIVER: HEADHONES IS/6; THROAT MICROPHONE with lead and plug, 4/6; JUNCTION BOX 2/6; AERIAL 2/6; SPECIAL OFFER of used "38" TRANS-RECEIVERS less valves but complete with ALL COMPONENTS. Excellent for SPARES. II/6 per set. P. & P. 2/-. TRANSRECEIVERS. Type "18" Mark III. TWO UNITS (receiver and sender) contained in metal case. Complete with six valves, micro-ammeter- etc. LESS EXTERNAL ATTACH-

in metal case. Complete with six valves, micro-ammeter, etc. LESS EXTERNAL ATTACH-MENTS, £4/10/-. RECEIVERS. Type "109." 8 Valve S.W. receiver with VIBRATOR PACK for 6 volts. Built-in speaker. METAL CASE. £5. BOMBSIGHT COMPUTERS. Ex R.A.F. BRAND NEW. A wealth of components. GYRO MOTORS; REV. COUNTERS; GEAR WHEELS; etc. str. Ideal for model makers, experimenters. etc., etc. Ideal for model makers, experimenters,

etc. £3. LUFBRA HOLE CUTTERS. Adjustable fin. LUFBRA HOLE CUTTERS. Adjustable §In. to 3}in. For metal, wood, plastic, etc. 6/6. RESISTANCES. 100 ASSORTED USEFUL VALUES. Wire ended. 12/6 per 100. CONDENSERS. 100 ASSORTED. Mica, metal tubular, etc. 15/- per 100. PLASTIC CASES. 14 x 10§in. Transparent. Ideal for maps, display, etc. 5/6.

PLASTIC CASES. 14 x 102in. Transparent. Ideal for maps, display, etc. 5/6. STAR IDENTIFIERS. Type 1 A-N. Covers both hemispheres. In case. 5/6. CONTACTOR TIME SWITCHES. In sound-proof case. Clockwork movement, 2 impulses per sec., thermostatic control. 11/6. REMOTE CONTACTORS for use with above. 7/6

7/6. MORSE TAPPERS. Standard 3/6. Midget 2/9. Postage or carriage extra. Full list of RADIO BOOKS 21d.

II LITTLE NEWPORT STREET SOUTHERN Gerrard 6653

NEW S.T.C. AND "WESTALITE' SELENIUM RECTIFIERS, Largest L.T' range in Great Britain. Latest Current Products NOT Surplus.



DEDUCT 15% FROM S.T. & C. PRICES S.T. & C. E.H.T. K3/15, 4/5; K3/45, 8/2: K3/50, 8/8; K3/100, 14/8; all post 4/d. extra BRIDGE CONNECTED FULL WAVE. 17 v. 1.2 a., 16/4; 1.6 a., 26/-; 2.5 a., 27/-; 3 a., 30/-; 4 a., 34/6; 5 a., 37/6; all post 6/d. 33 v. 0.7 a., 24/3; 1 a., 28/-; 1.5 a., 45/-; 2 a., 59/-; 3 a., 52/-; 4 a., 62/-; 5 a., 67/-; all post 1/e. 54 v., 1 a., 38/6; 1.5 a., 62/-; 2 a., 69/-; 3 a., 70/-; 5 a., 12/-; 5 a., 12/-; 1.5 a., 78/-; 2 a., 81/-; 3 a., 92/-; 5 a., 12/-; 5 a., 174/-; all post 1/4. BRIDGE CONNECTED WITH 7[‡]in. SQUARE COOLING FINS. 17 v. 6 a..

BRIDGE CONNECTED WITH 721n. SQUARE COOLING FINS. 17 v. 6 a.. 49/6; 10 a., 56/-; post 1/10. BRIDGE CONNECTED HEAVY DUTY FUNNEL COOLED, or 72in. SQUARE COOLING FINS. Both types, same price. (7 v. 12 a., 102/-; 20 a., 118/+; 30 a., 164/-; 12 a., 168/-; 20 a., 188/-; 54 v. 6 a. 120/+; 10 a., 168/-; 20 a., 188/-; 54 v. 6 a. 120/+; 10 a., 142/-; 72 v. 6 a., 154/-; 10 a., 164/-; 12 a., 168/-; 20 a., 188/-; 54 v. 6 a. 120/+; 10 a., 142/-; 72 v. 6 a., 154/-; 10 a., 164/-; 12 a., 168/-; 10 a., 612/15/-; all post 2/-.

 WESTALITE" (BRIDGE), 12-15 v.
 D.C., 1.2 a., 15/10; 2.5 a., 27/8; 5 a., 31/9;
 10 a., 54/6; 20 a., 99/6; 30 a., 144/10; 50 a., 235/-; 24 v. 1.2 a., 15/10; 2.5 a., 27/8; 5 a., 51/-; 10 a., 92/8; 20 a., 176/2; 36 v. 1.2 a., 27/8; 2.5 a., 51/-; 5 a., 69/10; 10 a., 130/9;
 10 v. 2.5 a., 104/10; 5 a., 178/-; 10 a., 356/-; E.H.T. RECTS., 14D, 134, 22/-; 36 E.H.T.60, 31/10, 18RA, 1-1-16-1 11/-. All Post extra. "WESTALITE"

Wholesale and Retail. Special Price for Export and Quantity.

T. W. PEARCE 66 GREAT PERCY STREET, LONDON, W.C.1

Of Pentonville Rd. Between King's Cross and Angel

SIEMENS BROTHERS & Co., Ltd.

Recent and prospective Graduates.
 H.N.C. Electrical or Telecom Engineering or A.M.I.E.E.
 O.N.C. or equivalent City and Guilds Certificates with practical industrial contentione

ALL are pensionable staff posts with good pros-pects of advancement. SALARY according to qualifications and ex-

APPLY in writing to Siemens Brothers & Co., APPLY in writing to Siemens Brothers & Co., Ltd., Ref. 744/21, Woolwich, S.E.18, stating age, educational qualifications, experience and large required required. . COLE Ltd. (Malmesbury Division) E


In the second sec

APPLICATIONS are invited for the following

The second secon

experience. Mention the reference number BCD 178/8/05. STLVANKA THORN COLOUR TELEVISION LABORATORIES, Ltd., require CIRCUIT Engineers for research work on colour television systems, especially receiver display devices

devices. 1. SENIOR Engineers. Must have had a num-ber of years' experience of actual design work on electronic circuits, but not necessarily for television. Academic qualifications to degree signatari preferred. Men of inventive character capable of making their ideas work are re-output



BUILT TO YOUR SPECIFICATION-EARLY DELIVERY-QUOTATION BY RETURN-PLEASE STATE RESISTANCE OF COIL REQUIRED AND CONTACT BUILD UP. COIL

MICROAMMETERS. 250 FSD 34in, FLUSH MODEL


MICROAMMETERS, 250 F5D 3jin, FLUSH MODEL 537. Specially scaled for test meters. Knife edge pointers, magnetic shield. Brand new, 554-BLOWER MOTORS. Dual voltage 12-24 volts. Re-commended for car cooling of hesting, 254. Fost 2/-. RECEIVER R1155. BRAND NEW. AERIAL TESTED. In maker's original transit case. Now is the chance to get one from the best delivery we have had from the Ministry. Carr. 10/6. Sql1/19/6. Send S.A.E. for further details or 1/3 for publication giving circuit diagrams etc.

diagrams etc. 45 Mois FYE IF STRIP. These vision units are brand new and complete with 6 EF50 valves and EA50. Our price only 65/-. Post 2/6.

TELEPHONE SETS

TELEPHONE SETS FOR PERFECT COMMUNICATION BETWEEN 2 OR MORE POSITION WALL TYPE. One, pair of units, 25. Batteries 5/6. Twin wire 5d, 24. Post 2/8. DESK TYPE now available. latest modern style. Two complete units with battery, ready for use, 29/17/6. Score fiex required at 5d, per y id. RACKS P.O. STANDARD for 19in, pauels. Stee. channel sides, correctly drilled. Heav angle base Height. 4ft. 10in. or 6ft. VACUUM PUMPS or Rolary Blowers. Exr.R.A.F. Pand new 7 cu. ft. per min. 10ib. pe soi. La. 1,200 r.p.m. Ideal for a braxing forch. ta. Size 6in. < 4in., shaft 2 × 4in., 22/6 each. Post 2/-SLOW MOTION DIALS. 6in. Scaled 0-10 J reduction 200 to 1 or direct. 5/6 each. Post 1/6. VOLTMETERS. 0/200 for A.C. Mains 50. 240. fush. 15/6.

bill, and Gort, other total and a square with external resistance. 10/6; post I/-. Easily converted to read A.O. by using a 5 Milliamp meter rectifier. at 7/6. Post 6d. VOLTMETERS. 0-20 M.O.2. Flush 10/6 eas. P vet 1/-, also 0/300 241a. round with 1 Mi/A movement 30/-. AMMETERS. 21a. Flush 0/20, 10/6 each. 20-0-20, 12/6 each. 0/30 10/6 each. Moving Coll D.O. INSTRUMETR RECTIFIERS. Peal Wave Bridge. Lm/A. 8/6 each. 5 m/A., 7/6 ea., 50 m/A., 5/- ea.

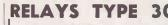


ELECTRO MAGNETIC COUNTERS, Post Office type 11A, counting up to 9,969, 2 to 6 volts D.C. 3 ohm coll, 12/6 each, Post 1/- Many other types in stock, lists eent with order or small S.A.K. HEADPHONES. HIGH RESISTANCE. 4,000 ohms. Type CHR. New. 12/6 pair. Post 1/6. ACFIL PUMPS, These pumps enable you to fill all accumulators on the bench with the carboy at floor level. Brand new. only 30/4. Post 2/-. ROTARY CONVERTERS, Input 24 wolts D.C., out-put 230 volts A.C. 50 cycles. 100 watt, 92/6 each car. 7/6. LISTS AVAILABLE. Meters. Potentiornetars. Resist.

carr. 705. LISTS AVAILABLE. Meters, Potentiometars, Resist-ances. All types including Wigh Stability Carbon and Wire wound. Send large S.A.E.



181



WIRELESS WORLD

AUTOMATIC TELEPHONE & ELECTRIC COMPANY LTD. LIVERPOOL, 7.

COMMUNICATION ENGINEERS AND DRAUGHSTMEN

The Transmission Department invite applications in senior, and junior, categories for LINE TRANSMISSION LABORATORY ENGINEERS, and APPARATUS DESIGN ENGINEERS, and also DRAUGHTSMEN with experience in telecommunication and light current engineering. Expanding programmes offer progressive opportunities in interesting work.

Specialist experience in any branch of line transmission engineering is desirable for some of the posts.

The positions offered are on the Company staff, with contributory Pension Fund, and usual staff conditions. Assistance in estab-lishment in the Liverpool area will be given in approved cases.

Applicants should write to the Personnel Manager, Automatic Telephone & Electric Co., Ltd., Strowger Works, Edge Lane, Liverpool, 7, giving full details of age, experience and qualifications.

WIRELESS WORLD

E.M.I. ENGINEERING DEVELOPMENT, Ltd.

E AND ENGLETING DEFIDION MANY, ENGL A VACANCY has arisen at the Feitham labora-tories of this active company for an engineer to work on transformer design and develop-ment; the person we are looking for will have at least Ordinary National and preferably have had some experience in the field; but this is not a pre-requisite for consideration; the post is pensionable, and prospects are excellent.— Please send your first reply to Personnel Dept. Hayes, Middx. [5083]

ELECTRONIC Wiremen and Radar Mechanics

ARE required by Decca Radar to fill posi-tions as Technical Assistants in their Research Division. These positions carry excellent rates of pay and the possibility of promotion to staff appointments. The work is of a varied and interesting nature, concerned with the develop-ment of modern navigational adds, There are good canteen facilities. British Nationality essential.—Write, quoting reference RLA.101, to Decca Radar, Ltd., 2, Tolworth Rise, Sur-biton, Surrey.

HER MAJESTY'S OVERSEA CIVIL SERVICE

APPLICATIONS are invited for the following

post:— TELECOMMUNICATIONS Engineer. POSTS and Telegraphs Department, Sierra

PUSIS and the provided and provided and the provided and provided and

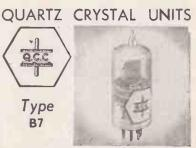
plaint: an opparatus, and point-to-point radio net-works. APPOINTMENT is either pensionable in the salary range £822-£1,562 p.a. gross or on con-tract for two tours of 18-24 months each. In the salary range £886-£1,738 p.a. gross, plus a gratuity of £25 to £37 los for each completed 3 months salary range £886-£1,738 p.a. gross, plus a gratuity of £25 to £37 los for each completed 3 months salatistactory service. Free first class passages for the offloor, his wite, and up to two children: under 10 years of age. Govern-ments quarkers are provided, if a valable, at low reast of reach when the decision and the rate of 7 days for each when the decision are rate of 7 days for each when the decision are the rate of cANDIDATES should be AMILEE. To rave passed or be exempt from Parts A and B of the Institution's examination. A sound know-ledge of the theory of telecommunications en-gineering is necessary and extensive experience of its application. A sound know-perience. Mention the reference number (BCD 108/15/03). Closing date for the recept of initial applications 17th September. 1955. [498] UNIOR Wireless Operators required by the

TUNIOR Wireless Operators required by

JUNION WIRELES OPERATORS REQUIRED by the FALKLAND ISLANDS DEPENDENCIES AD-MINISTRATION for service in South Georgia for one tour of 30 or 35 months. Commencing salary in the scale \$330 rising to \$420 a year. Free board and accommodation Free passages. Leave on full salary. Candidates, unmarried, must possess a P.M.G. Certificate of Proficency in Wirel'ss Telegraphy and should have some knowledge of postal telegraphs and ships W/T services. Wirth to the Crown Agents. 4. Mill-bank, London, S.W.1. State age, name in block letters, full qualifications and experience and quote M2C/41076/WF. [5034

autor M2C/41076/WF. [503 B RITISH RAILWAYS-modernisation plan; signal engineering. APPLICATIONS are invited from suitably qualified men for a vacancy for TELECOMMUNICATIONS Assistant in the Headquarters of the Signal Engineer's Depart-ment, Eastern Region, at King's Cross. The post is mainly concerned with telecommunica-tions development work under the Railway Modernisation Plan and offers an interesting pareer to a suitable man. Applicants must have a sound knowledge of electronics, also thorough knowledge and experience of multi-dimention of the signal elephony, radio AM and FM. Vir telegraphy, public address toulpment, all ype of the Academic qualifications computors desire commencing salary will be 21.050 per annin. Certain residential and other travel concessions fiven. Applications should be addressed to the Signal Engineer, British Railways, Eastern Region, King's Cross Station, London, N.I., siving full details of experience and qualifi-cations. Letters should be marked "D.4." (Store

giving full details of experience and qualifi-cations. Letters should be marked "D.4." [5009 Sales Engineer required with a good know-materials to the following:--ULTRASONIC equipment. RADAR equipment. GUIDEE missiles. PREFERABLY with commercial background in addition; salary in accordance with ex-perience; excellent opportunity for progress. In a rapidly expanding organisation.--Box 5514. ElectroNIC Engineer required with car low frequency tuned circuits.--In first instance apply Box 5111. RADIO Testers and Mechanics required for Permanent Lod, 45.5 Bayham Place, London, N.W.1. Tel. Eus. 7841/6.



The type B7 unit is mounted in the standard B7G valve envelope and is hermetically sealed and fully evacuated.

fully evacuated. Available for the frequency ranges from 100 kc/s. to 500 kc/s. and from 3 Mc/s. to 16 Mc/s. Gold electrodes applied by cathodic sputtering give permanence of calibration. Normal adjustment. accuracy 0.01% Max. adjustment accuracy 0.003%

Early delivery can be given of some frequen-cies, and we will be pleased to quote for your specific requirements.

THE QUARTZ CRYSTAL Co. Ltd.

63-71 Kingston Road, NEW MALDEN, SURREY

LAF AA	PIALDER, SORRET
Telephone:	Cables, etc.
MALden 0334	QUARTZCO NEW MALDEN



design ..

Excellence in

miniature Telecommuni-cation Components. STAND OFF

Specialists in Sub

INSULATOR For 1,500 volt working. Overall height 1.1" Over chassis .86" Silver plated spill .35". 6BA hexagon stud

chromium plated.

These are reproduced (approx.) actual size

MINITRIMMER

Standard maximum capacities up to 13pF. Voltage 500 DC. Base 1" square with fixing centres for 10 BA f" apart,

Details from-







SEPTEMBER, 1955

WAFER SWITCHES

for the







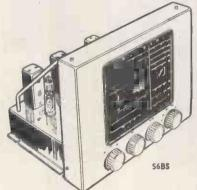
Our FM tuners provide excellent reproduc-Our PM tuners provide excellent reproduc-tion with absence of background noise and are tunable between 87,5 Mc/s-100 Mc/s and will receive the proposed National B.B.C. Frequency Modulated V.H.F. trans-missions as and when installed within approx-imately 60 miles of the transmitter.

Using the latest valves and techniques they are available in three forms:

FM81 illustrated above, £21 tax paid.

FM82 with pre-set station selection, output I-2 volts, self-powered 200-250 volts, £24 tax paid.

S5/FM all waves AM and FM tuner, £32/10 tax paid.



- SGBS 9 Band (6 Electrical band spread) with K.F. F.C. 2 I.F. Delayed Amplified A.V.C. Variable Selectivity. Fly Wheel Tuning. Tropicalised. Suitable for use with any High Quality Amplifier. £44. Tax paid.
- A new model similar to the well-known S6BS but only 3 Wave Bands; 16m-50m. 195m-550m, 800m-2,000m. £30. Tax paid **S6**
- SOE As 56 but 4 Wave Bands: 12.5m-37m 35m-100m, 90m-250m, 190m-550m. £30 Tax paid.
- 3 Wave Bands. 16m-2,000m, R.F. pre-Amplifier, variable selectivity I.F. Delayed Amplified A.V.C. very low distortion. £21/6/8. Tax paid. \$5
- S5E As 55 but 12.5m-550m. £21/6/8. Tax paid.
- Standard high-quality Feeder Unit cification as S5 but without R.F. The
- Specification as S5 but amplifier. £16. Tax paid.

A modified version of all models is available for use with Leak, Acoustical and other High Quality Amplifiers.

C. T. CHAPMAN (Reproducers) LTD.

RILEY WKS., RILEY ST., CHELSEA, S.W.IO

FLAxman 4577/8

Export Enguiries Invited

SITUATIONS VACANT THE GENERAL ELECTRIC Co., Ltd., has vacancies for: 1. TRANSFORMER Designers for a number of development projects including guided missiles. The work involves design of a wide range of types including small power transformers— at mains or audio frequencies—and pulse trans-formers.

formers. 2. ENGINEERS for work on magnetic amplifier

transductors. APPLICANTS should have experience of the design and development of the above types of electronic components and possess H.N.C. C. & G. certificates or equivalent qualifications. APPLICATIONS will also be considered from ex-Naval R.E.A.S. R.E.s and R.A.F. radar fitters who have reached the required technical stan-dord

APPLY stating age and experience to the Per-sonnel Manager. The General Electric Co., Ltd., Brown's Lane. Allesley, Coventry, Ref. RG. [4994]

GOLD COAST GOVERNMENT. Broadcasting APPLICATIONE invited for one vacancy in seeh nost cf.

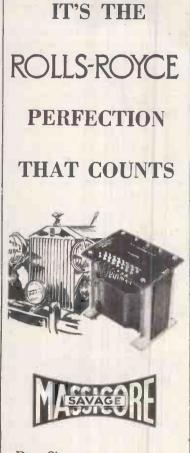
Ar Fiburation acch post of Engineering Training. A. HEAD of Engineering Training (Radio B. ASSIGTANT in Engineering Training (Audio C. ASSIGTANT in Engineering Training (Audio

APPLIGATIONE invited for one vacancy in each post of:—

 A. HEAD of Engineering Training.
 B. ASSITANT in Engineering Training (Audio Frequency).
 C. ASSITANT in Engineering Training (Audio Frequency).
 DUTIES: Post A. Responsible for formulating and carrying through a training scheme in radio engineering for new entrants to the service, courses of training "on the job" for existing staff, and a course and examination for Technical Assistants two wish to qualify for promotion into the Sentor Technical Assistants two wish to qualify for promotion into the Sentor Technical Assistant Grade.
 POST B. Responsible for the training of pupils stattered in small groups over wide areas by leatures and postal courses up to approximately the standard of the B.B.C.'s Grade C examination with emphasis on radio frequency subjects and on the theory and operation of radio frequency equipment. Will also be required to carry out some operational duties.
 POST C. Responsible under Head of Engineering Training for the training of pupils scattered in small groups over wide areas by lectures and postal courses up to approximately the standard of the B.B.C.'s Grade C examination with emphasis on audio frequency and power frequency and operation of audio frequency and wired broadcasting equipment used in a broadcasting organization. Will also the sections A and B of the Associate Membership examination of the Institution of a broadcasting engineering chandles should have a section they be able to organize the training sections A and B of the requirements for the engineering Candidates whould have a sound knowledge of the requirements for the engineering Candidates should have a through knowledge of the requirements for the engineering Candidates of so qualified may be considered for appointment. Candidates should have a through knowledge of the requirements for the engineering. Candidates of so qua

address. [5065 address.] ELECTRONIC Development Engineers required by well-known North London company. In-cluding specialist vacancy for test engineering department. Above average salaries for ex-perienced qualified engineers.—Write Box 5114, [4889]

TELEVISION: leading and progressive Murphy dealers need men with good theory background and able to drive, even if little practical experience. Good Salary, con-ditions and prospects.—Singer's, Pad. 7915 foca



183

Dear Sirs.

I am a customer, having two of your Transformers, which I believe are the best in the world....

G. L. A. B., Washington, U.S.A.

Savage " Massicore " Transformers are meeting more exacting electronic needs than ever before-including those of Rolls-Royce, makers of the best car in the world.



WIRELESS WORLD



EVERETT AND EDGCUMBE METROHM BRIDGE. A resistance box to work in conjunction with Megger. All ranges. £2/10/-, carr. paid.

AC/DC VOLTMETER by G.E.C. 0-150, 0-300 volt, moving iron, 6in scale. In perfect condition. In case with carrying handle. Size $7\frac{1}{2} \times 7\frac{1}{2}$ in £3/5/-, paid.

HEAVY DUTY WIREWOUND POTS. 190 ohms at 24 volts. 4/6, p.p. HAND GENERATORS. For telephone bell ringing etc. Brand new condition. 9/6, p.p.

HAND MIKES. Carbon Type No. 7 or Moving Coil Type No. 4, 7/6 each.

NIFE CELLS. 1.5 volt, 6 amp. hour. Size 7 \times 1 \times 1 jin. 5/6, p.p. 2.5 volt, 15 amp. hour. Size 9 \times 2 \times 2 in. 10/8, p.p.

5-CORE RUBBER COVERED CABLE. 4 amp. Suitable for all purposes. 9/6 per dozen yards. P. & P. 1/6. COODMAN'S P.M. SPEAKERS. 81n., 11/6. P. & P.

PHILCO BADIO SETS. 3-wave 5-valve. Fully re-conditioned and tested. Incorporating 2 speed taning. In walnut cabinet. A.C. or Universal Mains. Approx. size: 18 × 14 × 94. £5/10/-, carr. paid.

23 LISLE ST. (GER. 2969) LONDON, W.C.2 Closed Thursday 1 p.m. Open all day Saturday



Contractors to the Ministry of Supply and General Post Office Repairs by skilled craftamen of all makes and types of Voltmeters, Anmeters, Microammeters, Multirange Test meters, Electrical Thermometers, Recording Instrumenta, etc. Quick deliveries-for speedy estimate send defective instrumenta by registered post to



L. CLASER & CO. LTD. Electrical Instrument Repairers 96-100 ALDERSGATE STREET, E.C.I (Tel.: MONarch 6822)

FIVE STAR HIGH-FIDELITY PROGRAMME

- + F.M. and A.M. RADIO UNITS by Chapman, Armstrong, Lowther Sound Sales and Jason. Prices from £15/17/-.
- AMPLIFIERS: Quad, Leak, Rogers, Sound Sales, Pamphonic Cape. From £20. * AMPLIFIERS: Quad,
- + AUDIO FURNITURE to house all types of equipment. Prices from £3/10/-. Also Speaker Cabinets to take 12in. units ready polished from £9/19/6. Call or send S.A.E. for details.
- SPEAKERS. New Models by Goodmans, Wharfedale, W.B., Tannoy, G.E.C., Pam-phonic, Sound Sales.
- TRANSCRIPTION GRAM UNITS-By Garrard, Collaro, Jason, Connoisseur Goldring, Decca. Prices from 13 gns. Demonstrations Daily at:

HOLLEY'S RADIO 285 Camberwell Road, London, S.E.S. Phone: RODney 4988. Hire Purchase terms arranged. Open all day Saturday.

STUATIONS VACANT AT DRUGHTSMAN with mechanical design ACTIONICS Division of Saunders-Roe, Ltd. Applications are invited from suitably qualified men, especially those with a basic knowledge of the principles of electronica plus experience in the design of electronica plus experience servomechanisms and electronic assemblies. HOUSING assistance, pension and assurance schemes and other amenities can be offered. THOSE Interested should write, quoting ref. WW/36, and giving details of age, experience. tc. to the PERSONNEL Officer, Saunders-Roe, Ltd., East Cowes, L.O.W. Evolution radar fitters. APPLICATIONS are invited for employment on development and prototype testing of radar and scope for enthusiastic men with initiative and ability: the work is interesting and working conditions are good; the positions offered are permanent and are covered by a contributory pension scheme; salary according to age and experience.

experience. APPLICATIONS should be made to the Per-sonnel Manager, The General Electric Co., Ltd., Brown's Lane, Allesley, Coventry. Ref. RG/B [4710]

TECHNICAL writer (radar) required by manu-facturer in the London area to compile literature on rada: equipment. A GOOD general educational and engineering background is necessary, with H.N.C. (includ-ing electronics) as the minimum technical standard.

standard. The minimum technical THE principal requirement, however, is the ability to assimilate information supplied by laboratory technicians and to prepare this in a clear logical sequence suitable for publication as a handbook. SALARY will be commensue to face and eville.

a clear logical sequence sultable for publication as a handbook. SALARY will be commensurate with experi-ence and ability, but a minimum of £750 per annum is offered and, for a qualified redar en-gineer who is able to meet the requirements described above, there is scope beyond the position now vacant WRITE, in confidence, guilfications, age and salary required, to Box 4624. [4882] TECHNICAL writers required ty large preci-sion instrument manufacturers in the follow-ing fields— BOULER house and process control gear. Avia-tion instruments. Radar and other electronic mavigation equipment. AN engineering background is desirable but not essential, and applicants should be familiar with at least one of the fields mentioned above. and be able to write technical service likera-ant be able to write technical service likera-

ture. SALARIES

ture. SALARIES are in accordance with experience and qualifications but are based on a generous scale. The positions are permanent and favour-able pension and payment during illness arrangements, etc., are in operation. APPLICATIONS, which can be made in the strictest confidence, should be addressed to The Personnel Manger, Reivin & Hughes, Ltd., New North Rd., Barkingside Essex. [4883]

North Rd., Barkinsside Essex. [4883 **R**. B. PULLIN & Co., Ltd., invite applica-tions for the following vacancies in their recently formed and expanding Electronic Development Division:— (a) SENIOR Development Engineers: Applicants should possess an Honours Degree or equiva-lent qualifications, and should have had several vears' experience of the development of elec-tronic circuits, preferably including work on electrical servos and magnetic amplifiers. (b) DEVELOPMENT Engineers: Qualifications to O.N.C. or H.M.C. standard, together with some previous experience of valve circuit design.

design. THE

design. THE positions are of a permanent nature: they offer excellent prospects and the oppor-tunity to work in a newly equipped Laboratory on a variety of projects requiring considerable individual technical responsibility and initia-tive

tive. A COMMENSURATE salary will be paid. Con-tributory pension scheme, canteen and recrea-tional facilities.—Applications will be treated as confidential, and should be made to the Superintendent. Electronic Development Divi-sion. R. B. Pullin & Co., Ltd. Phoenix Works, Great West Rd., Brentford, Middlesex. [0209]

[2009] ENGINEER. experienced radio and L.F. amplifiers for factory installation service. preferably own transport.—Apply Gensign, 73. Great Peter Street, London S.W.I. DRAUGHTSMAN required for detail work on Radio Components. Apply in writing to personnel Manager, A. H. Hurt (Capacitors), Ltd., Bendon Valley, Garratt Lane, S.W.18. [10059] and L.F. nsa nsa

EXPERIENCED fault finders and testers re-quired for work in London on radio and TV. Good positions for right men with one of the most progressive firms in the industry. APPLY, Works Director, Pyc. Ltd., Cambridge,

A VACANCY exists for an engineer to take charge of an expanding department en-saged on the testing of a wide range of elec-tronic equipment. Applicants should have the following qualifications:-(a) ABILITY to organize and control staff. (b) A SOUND technical background, with pre-ferably a H.N.O. (c) EXPERIENCE of V.H.F. and pulse tech-niques.

(c) EXPERIENCE of V.H.F. and pulse tech-niques. (d) EXPERIENCE of A.I.D. and I.E.M.E. pro-

(d) EXPERIENCE of A.S.D. and S.S. Solution and advantage. Apply Airmec, Ltd., High Wycombe, Bucks. [5035]

Some Baraains

PRECISION TEMPERATURE CONTROL **OVENS.** 230 volts 50 cy. for quartz Crystals will give stability with suitable Crystals of better than two parts in one million. Fitted precision thermostat and thermometer. Temperature adjustable 40/60 degrees cent., £9/10/-.

MOTOR ALTERNATORS. 110 volts D.C. MOTOR ALTERNATORS. 110 volts D.C. input 68/125 volts S.P. 500 cycles 1.25 kVA., £30, 28 volts D.C. input 115 volts, 9 kVA. 800 cycles output, £10. 24 volts D.C. input 115 volts input 115 volts 2.4 kVA. 400 cycles output with control panel £25. 24 volts D.C. input 115 volts 115 V.A. 3 ph. 400 cycles output £11/5/-, crg. extra. Write for list giving full details.

NIFE BATTERIES. 1.2 volts 45 A.H. single cell, 30/-, post 2/-. Wood crate con-taining 10 cells for 12 volts 45 A.H. New and uncharged. £12/10/-. Crg. 10/-.

Leslie Dixon & Co.

Dept. A, 214 Queenstown Road, London, S.W.8 Telephone: MACaulay 2159



3-4 wt. 16 S.W.G. al. chass.; neg. fdbk.; vol. and tone controls; A.C. 200-250 v.; voltage panel; 2-42 spkr. socket; new comp-and PLAYING TESTED; B7g 6½ x 5 x 4jin., £41216.

£4/2/6. INT. OCT. 9 x 6 x 4½in., £3/19/6. Carr. 2/6 either model and state type P.U. E.K.E., 47, Arksey Lane, Bentley, Doncaster.



Trays, Tanks, Clips, Shrouds. Chemical, Electronic and Electro Medical apparatus. Used by leading Radio Manufac-turers. Invaluable to Servicing Engineers, Hospitals, Universities and Research Workers.

For 6 page Folder write to:-



Leading Electrical Instrument Repairers

for YOU!

MARCONI'S **WIRELESS** TELEGRAPH CO. LIMITED. invite applications from MECH-ANICAL DESIGNERS and DRAUGHTSMEN with experience in the Electronics field.

Permanent, pensionable and progressive careers are available to suitable applicants both at Chelmsford and London.

Social and Athletic Club.

Modern Canteen.

Write, stating age, experience, qualifications and salary re-quired, to Dept. C.P.S., 336/7, Strand, W.C.2., quoting Ref. 142M.

MARINE Radar and Communication equipment. Marconi's Wire-less Telegraph Company Limited, Chelmsford, have vacancies in their Development laboratories for both Junior and Senior Engineers and Physicists for interesting work in the above field. The appointments are permanent and pensionable are permanent and pensionable and offer excellent prospects for promotion in this world famous organisation. Please apply, quoting ref. no. 2140A, to Dept. C.P.S., 336/7 Strand, W.C.2.

ELECTRONIC ENGINEERS Marconi's Wireless Telegraph Company Limited, Chelmsford

are expanding their activities in the field of black, white and colour television.

There are openings for both Junior and Senior Engineers and Physicists for work in connection with the development of cameras, transmitters, telecine and associated equipment.

These appointments offer excellent opportunities for promotion to suitable applicants. Please apply, quoting Ref. 2220B to Dept. C.P.S., 336/7, Strand, W.C.2.

SITUATIONS VACANT CHIEF Designer required by company manu-facturing electronic and mechanical meas-uring instruments for industrial and aircraft use: salary £1.000-£1.200, housing assistance. pension scheme.—Full particulars to Box 5485. RADIO and TV testing offers scope for an interesting career; young men keen on electronics will be trained and given every opportunity to become qualified testers.—Reply to Pye, Ltd., Personnel Dept., Cambridge. E014

PULSE

Instructure and receiver of programme in an expanding the dard includes:
NAVIGATIONAL aids.
W.H.F. and U.H.F. transmitters and energy of the second of the se

GALPIN'S ELECTRICAL STORES 408 HIGH STREET, LEWISHAM, S.E.13

Tel.: Lee Green 0309. Nr. Lewisham Hospital. TERMS: CASH WITH ORDER (No C.O.D.)

All Goods sent on 7 days approval against cash

Notice: Owing to increases in Freight and Copper Wire prices we have no alternative but to increase our prices accordingly, all prices quoted are carriage paid unless otherwise stated,

Carriage paid unless otherwise stated. MAINS TRANSFORMERS. Input 200/230 Volts OUTPUT 0/9/18 Volts at 3/4 amps. 25/-each; another output 12½/0/12½ volts 2 amps., 25/-each; another suitable for soil heating, garage lighting, etc., 0/14/17½ volts, 20/25 amps., 52/6 each; another 4 volts 20 amps. twice, 35/- each. 1 only 500 WATT TRANSMITTER complete with Valves, Crystals, etc., 13 meters 3/2kW. Variacs Range 6.25 to 12.5 M/cys. 12.5 to 25 M/cys. In very good condition, all fitted into rack approx. weight 5/6 cwt. £100 to clear, buyer collects. **EX-GOVT. ROTARY CONVERTORS 24** volts D.C. Input 50 volts 50 cycles, I phase at 450 Watts. OUTPUT (complete with Step Up Transformer) from 50 volts to 230 volts. £13/10/-each or CONVERTOR only £9/10/- each. **EX-MAUL ROTARY CONVERTORS 110** volts D.C. Input, Output 230 volts 50 cycles I phase 250 watts capable of 50 per cent. overload; in good condition, guaranteed weight approx.

phase 250 watts capable of 50 per cent. overload, in good condition, guaranteed weight approx. 110 lb, £13/10/- each. MAINS TRANSFORMERS all 200/250 volts primarys (New) Heavy duty Output combination of 0/6/12/18/24/30/36 volts 4/5 amps., 38/6 each. Ditto 6/8 amps., 51/6 each. Ditto 15 amps. Output 75/- each. Another with combination of 0/6/12/18/24 volts 6/8 amps., 51/6 each. Ditto 10/12 amps., 58/6 each. Ditto 25/30 amps. Output 85/e each. 85/- each.

83/e each. MEDIUM SPOT WELDER TRANS-FORMERS, Input 200/250 volts, OUTPUT com-bination of 0/2/4/6/8/10/12 volts at 50/70 amps. 217/16 each. Ditto 120/150 amps. Output, £7/10/-

PRE-PAYMENT I/- SLOT METERS 200/250 volts A.C. 10 amp size only, 100 per cent. over-load set at 2d. per unit (guaranteed 12 months), £3/17/6 each. Ditto credit type 10 amps. only. 25/- each.

43/17/6 each. Ditto credit type 10 amps. only. 25/- each.
RECTIFIERS FOR CHARGERS 6 or 12 volts
Output 2 amps., 9/6 each, 4 amps., 22/6 each, 6 amps., 36/- each. MAINS TRANSFORMERS to suit, 25/-, 30/- and 46/6 each respectively.
EX-CANADIAN EX - GOVT. ROTARY TRANSFORMERS for No. 19 receiver, Input 12 volts D.C. OUTPUTS 275 volts 110 M/amps.; also another output of 500 volts 50 M/amps.; AUTO WOUND Voltage changer TRANS-FORMERS. Tapped 0/110/200/230/250 volts 200 Watts, 48/6 each; 350 watts, 57/6 each; 1,500 watts, f6/6 each; 1,000 watts, £6/5/- each; 1,500 watts, f6/5/- each; 3,000 watts, £17/10/- each.
EX-RANSFORMERS D.C. OUTPUT. 1,200 volts 70 M/amps.; hour rating, 10/- each. Ditto 18/24 volts D.C. Input 450 volts 50 M/amps. Qutput constant, 25/- each. These latter ones can be used as motors off A.C. mains with a little alteration. alteration

alteration. LARGE RECTIFIERS output 50 volts I amp. with an input of 70/75 volts A.C., 10/- each. Ex-R.A.F. MORSE TAPPING KEYS, 5/- each. SINGLE EARPHONE with carbon micro-phone 40 Ohms, 8/6 each. ROTARY CONVERTORS. Input 24 volts D.C. Output 50 or 100 volts A.C. 500 cycles I phase at 300 Watts. 68/10/- each. DESK-TYPE TELEPHONES for office inter-tion with employed dials 554 each.

COM. with numbered dials, 55/- each. Moving Coil VOLTMETERS Switchboard type, 6 inch scale 0 to 200 volts, 25/- each. Ditto 0 to 100 volts, 25/- each.

25/- each. EX-R.A.F. II54 TRANSMITTERS complete with valves. Complete in TRANSIT CASE. AS NEW. 45/-EX-GOVT. E.H.T. TRANSFORMERS. Large type. Two transformers in one case in Oil input 230 volts OUTPUTS 4 or 5.5 K.V. at 30 M/amps., 6.3 volts OUTPUTS 4 or 5.5 K.V. at 30 volts 2 amps. These transformers can be used separately out of the case size dismantled, approx. 3410 x 310 x 310 and 5410 x 510 x 410. (415) 311n. x 3in. x 3in. and 51in. x 5in. x 41in., £4/5/

Any **TRANSFORMERS** made to order within 7 days from date of order. Please ask for quote. Numerous other items in stock. Please ask for

quotation. Clients in Eire & Northern Ireland, please ask for quotation as to carriage charges. The above charges only apply to England.

WIRELESS WORLD



offer the following, which are surplus to normal stock requirements:---

ί.	100,000 Ω Green Vitreous Enamel Resistors, clip-in type, $9\frac{3}{4} \times 1$ in.			
2	Also 800 Ω per doz.	£t	0	0
۷.	right case, 21 x 11 x 11in., 1,500V.			
	D.C. wkg per 100		0	
	.005 µf ditto 2 x 2 1 x 11/16 in per 100 .1µf Mansbridge type Capacitors,	2,9	0	0
٠,	inverted mounting, 6½ x 3½ x 2½in.,			
	5,000V. D.C. wkg per doz.	£L	10	0
5.	Durawire "SCS" 14/36 Black Co-			
	axial Cable, wall .6, O.D. 4.5, grade			
	S1012per 500 yards.	£8	10	0
6.	Glass Tuning Scales, 16-50, 180-550,			
	1,000-2,000 metres, current wave-	~		0
7	lengths	67	10	0
	-			
Q	uotations for smaller quantities on	re	que	SE.
H	. L. SMITH & CO.	Ľ	TD	
78	1/200 EDGWARE POAD LOND	N	-	2

.2 287/289 EDGWARE ROAD, LONDO Telephone: Paddington 5891 Hours 9 till 6 (Thursday, 1 o'clock) Near Edgware Road Stations, Metropolitan & Bakerloo

MORSE CODE Training



COURSES for BEGINNERS and OPERATORS, also a SPECIAL COURSE for passing the G.P.O. Morse Test for AMATEUR'S an securing TRANSMITTING LICENCE.

Send for the Candler BOOK OF FACTS. It gives details of all Courses.

Fees are reasonable.

Terms : Cash or Monthly Payments. THE CANDLER SYSTEM CO. (55W) 52b ABINGDON ROAD, LONDON, W.8 Candler System Co., Denver, Colorado, U.S.A.



CONVERTOR TYPE 26. For conversion CONVERTOR TYPE 26. For conversion from channel 3 to channel I, complete with self-contained power supply unit and totally enclosed in a handsome, well finished steel case. Price complete, £11/17-. Also available in chassis form less HT supply for inclusion in receivers. Price complete, £8. CONVERTOR TYPE AC/4. For weak signal areas. Price complete, £15/15/-. (Leaflets on request.)

SPENCER - WEST, Quay Works, Gt. Yarmouth. Telephone: 3009. 'Grams: Spencer-West, Gt. Yarmouth.

SITUATIONS VACANT A TECHNICAL Assistant is required for secre-ciation in London. Good technical qualifications desirable plus the ability to record accurately and dictate reports, etc. Commencing salary ESSO to £600 p.a.-Apply Box 5431. (504) ELECTRONIC engineer, degree or equivalent. practical design experience of V.H.F. transmitters and receivers essential; small but rapidly expanding organization on South Coast (near Southampton).-Write full details, age, experience and salary expected to Box 5399. Class

rapidly expanding organization on South Coast (near Southampton).-Write full details, age, experience and salary expected to Box 5359. (228) OLD-ESTABLISHED radio and electrical busi-ness, London, requires (a) Television Ser-vice Engineer; (b) Electrician; (c) Trainee for television or electrical work. Driving experience essential. Good prospects for capacite men. State age and details of career.-Box 5440. State age and details of career.-Box 5440. Career.-Box 5440. State age and details of career.-Box 5440. State age and dull details of ex-radar or wireless fitting with be suitable: must be capable of working projects, ex-perience, Messrs. J. Langham Thompson, Ltd. 86. High Rd., Bushey Heath. ESDEARCH investigator to work on develop-ment of new batteries and allide projects: starting salary in the range £600. £600, accord-ing to experience; F.S.C. or H.N.C. for Pediaptent using transistors. Work in Blough. Mariow area. 5-day week, canteen, pension scheme.-Mide scope for energetic, versatile man with progressive ideas.-Full details of age, ex-perience, salary required to Box 5430. [5050] And agentismen, perferably with mechanical and electrical experience, for work on special privious crucitors, Ltd., require due crucit construction is required. I manget, A. H. Hand (Capacitors) of a group working on a missile system, some experience of electronics and circuit construction is required to the re-search laboratory of a group working on a missile system, some experience of electronics and circuit construction is required to the re-search laboratory of a group working on a missile system, some experience of electronics and past experience quoting Ref. 71, to The Ferson

Personnel manager tid. Hatfield. Herts. 15047 ELECTRONIC Laboratory Assistant required measurements; subperannuation scheme; write, stating age, qualifications and/or experience and salary required to—Personnel Manager, The The Telegraph Condenser Co., Ltd., North Acton, W.3. GRADUATE wishing to enter the field of guided missiles is offered a post in the system research laboratory of an advanced zuided weapon project, theoretical knowledge of general electronics. transistors, or servo mechanism is required, some practical know-ledge would be an advantage. WRITE in detail, quoting Ref. 70 to—The Per-sonnel Manager (Technical Employment), de Haviliand Propelies, Ltd., Hatheld, Hison E a Technical Selsman to operate from the address helow. The work will include liaison

sonnel Manager (Technical Employment), de Havilland Propellers, Ltd., Hatheld. Herts. EDISON SWAN ELECTRIC Co., Ltd., require a Technical Salesman to operate from the address below. The work will include liaison with customers of the Company's industrial sondon to the company in the company in the customer sequence K.S.F. Cross (4979) SENIOR Engineers required for development of television with large manufacturing com-ment establishment, four-figure salary, pen-slonable position.--Write in confidence giving details of experience to Box 5423. IS043 E LECTRONIC/Electrical engineer required by London component manufacturers for test gear development and supervision of maintenance; minimum age 50; a good salary can be offered to engineer with definite prac-tical ability, write full details, experience and present remuneration.--Box 4568. SedioR and unoutled the the electronics frawing office of the British Thomson-Houston Company, Elackbird Road, Lelcester, Piease apply in writing to Manager, Drawing Offices. British Thomson-Houston Company, Ltd. Rugby, giving details of age. experience. etc. (AB90

Rugby, giving details of age, experience, etc. [4890 OODND recording equipment maintenance and operating staff required; essential qualif-cations; Higher National Certificate or equiva-lent, plus experience servicing amplifiers and allied equipment; 5-day week, pension scheme, permanent employment, generous salary.--Write giving full particulars to Box 5393. [5028 APPLICATIONS are invited from senior pro-forte manufacture of electrical and mechanical products; applicants should have a good technical experience of tool design and plan-ing and be capable of putting new projects on a sound production basis; these vacancies offer excellent opportunities to men seeking permanent and progressive positions; London rea.-Applications, which will be treated in confidence, should give full details of experi-ence and salary required and be addressed to Box 4395. [4227

l	ON RADIO & TELEVISIO	N
	Practical T.V. Aerial Manuals for Bands I and III, by E. Laidlaw Radio Amateurs Handbook A.R.R.L.	4/9
	An Introduction to Colour Television, by G. G. Gouriet, 62 pages, 12 dia-	31/-
	grams, etc. World Radio Handbook, by Lund Johansen	9/6 10/
	Practical F.M. circuits for the home constructor, by R. Deschepper Valve and T.V. Tube Equivalents, by	5/3
	Babani British, U.S.A., European and Service Types Simple Electronic Muscial Instruments	5/4
	for the constructor, by Alan Douglas New Brimar Valve and Teletube Manual No. 6	5/3 5/3
	Radio Controlled Models for Amateurs, by J. M. Kerney, Bernards Series No. 133	5/3
	T.V. Engineers Pocket Book, by E. Molloy Fundamentals of Transistors, by L.	10/10
	ALL POST FREE. Write for New Lis ENGLISH AND AMERICAN BOOKS	
	PERIODICALS	
	12 LITTLE NEWPORT STREE LONDON, W.C.2 (adjoining Liste	Τ.
Ł		

NEW BOOKS

WEBB'S SERVICE DEPARTMENT

for complete renovation of complex communications receivers of any make

Test report issued showing sensitivity, selectivity, signal/noise equal to, or better than, makers' original figures.

WEBB'S RADIO. 14, SOHO STREET, LONDON, W.1

EUREKA	& CONS	TANTAN		
RESIST		VIRES		
SWG Enam. C 16 1/6 17 1/6 18 1/6 19 1/6 20 1/6 21 1/6 23 1/6 24 1/8 25 1/10 26 2/- 27 2/-	rices per ounce DASC. SVVG 1/6 28 1/6 29 1/6 30 1/6 31 1/6 32 1/6 33 1/8 34 1/10 35 2/- 36 2/2 37 2/4 38 2/4 40 to 50 swg ava	Enam. DASC. 2/1 2/6 2/2 2/6 2/3 2/8 2/3 2/8 2/3 2/9 2/4 3/- 2/6 3/- 2/8 3/3 2/9 3/6 3/- 3/9 3/3 4/3 3/6 4/9		
COPPER INSTRUMENT WIRE ENAMELLED, TINNED, LITZ, COTTON AND SILK COVERED. All gauges available. B.A. SCREWS, NUTS, WASHERS, soldering tags, eyelets and rivets. EBONITE AND BAKELITE PANELS, TUFNOL ROD, PAXOLIN TYPE COIL FORMERS AND TUBES. ALL DIAMETERS. SEND STAMP FOR LIST. TRADE SUPPLIED. POST RADIO SUPPLIES 33 Bourne Gardens, London, E.4				

FERRANTI LTD. LONDON COMPUTER LABORATORY

The Company invites applications for important positions in a new and rapidly expanding DEVELOP-MENT ESTABLISHMENT IN LONDON THE HE LONDON AREA from ENGINEERING DESIGN

DRAUGHTSMEN

(Mechanical and Electrical) (age 25-40) for work on commercial and Government projects. The positions offer ample scope for initiative and eventual advancement to

ENGINEER STATUS

in the Engineering Design Group.

The work is in the following fields:-

- 1. Process and Manufacturing Automatic Control Equipment, involving servo-mechanisms, gear systems, clutches, etc.
- 2. Experimental and Production Machines for automatic and semiautomatic circuit assembly.
- 3. Analogue and Digital Computers.
- 4. Computer Construction techniques.
- 5. Magnetic Recording Equipment.
- 6. Digital Conversion Mechanisms.
- 7. Circuit Design and Lavout Engineering.

8. Information Storage Mechanisms

Desirable qualifications are possession of Higher or Ordinary National Certificate, or equivalent, some practical workshop experience and experience or interest in one or more of the above fields. A staff Pension Scheme is in operation.

Salaries will depend on age, qualifications and experience but will in general be based on excellent scales.

Application forms from Mr. T. J. Lunt, Staff Manager, Ferranti Ltd., Hollinwood, Lancs.

Please quote reference WSE/10/3.



Decca 78 r.p.m. variable speed record players, fitted centre drive Garrard motors, ffrr plug-in heads, sapphire styl, Revine case. List price \$21218/5. Our price £8/18/6. Packing, carriage, Insurance, etc., 10/6.

Send stamp for bargain list of record players.

RONALD WILSON & Co. 12, BRIDGE ST., WORCESTER

SITUATIONS VACANT JUNIOR Engineers required for development of television with large manufacturing com-pany in N. London area, excellent prospects for promotion in a large research and develop-ment establishment, salary according to ex-perience, pensionable position .--Write in confi-dence giving details of experience to Box 5422. 15042

SENIOR Engineers required for development of electronic instruments with large manual facturing company in N. Indoa are engineers and development establishment, four-figure salary, pensionable position,—Write in confi-dence giving details of experience to Box 5421. ELECTRONIC engineers are wanted in large unified and experience delectronic engineers, senior and junior for rapidly expanding labora-tory engaged upon measurement and experience fully in confidence to Box problems.—State age, qualifications and ex-perience fully in confidence to Box 3686. [4676 UNICR engineers required for development projetinas. Fully in confidence to Box 3686. [40/c JUNIOR engineers required for development of electronic instruments with large manu-facturing company in N. London area, excellent prospects for promotion in a large research and development establishment, salary according to experience; pensionable position...Write for a salary according to confidence giving details of experience to fox 5402.

confidence giving details on experience food Box 5402. ELECTRONIC valve engineer required for new rescarch laboratory in north London area. Keen Junior Graduate of Higher National Certificate man. First year to be spent under-taking full time post-graduate course in applied electron physics at Imperial College, with full pay — Reply, giving full particulars, to 504

electron physics at imperial College, with fail pay.—Reply, giving full particulars, to Boo 5194. DEVELOPMENT engineers; a leading manu-incurrer of domestic radie and television equipment invites applications from qualified men with experience in this field for remon-shile positions in the laborated details of qualifications and synchronic states of manager (NT for enhical service departs A ment of leading radio value manufacturers in central London, Would suit Nat. Cert. or pleted National Service. Salary according to age and experience, good prospects, pension scheme.—Box 864, Dorland Advertising, Ltd., 18-20, Regent St., London, Sw.1. Dirder for mention of small trans-tormers for electronic industry, required by progressive firm in West Country; applicant must have initiative, ability to control staf, and ambiliton to take departmental respon-sibility; write, with full details of age, expect-ence and salary required, to—Box 5467. (506)

mist have fullative, ability to control staff, and ambilion to take departmental respon-sublity; write, with full details of age, experi-ence and salary required, to-Box 5467. Wreat field at our various depots. Ap-pleants should possess First Class P.M.G. Wireless Certificate or Ministry of Transport Radar Certificate. Applications from long-service Naval personnel welcomed, --Reply to W. H. Smith & C.O. Electrical Engineers. Ltd. 68, Grosvenor St., Manchester, J. BLECTRONIC engineers and physicists reqd. 69, Grosvenor St., Manchester, J. 69, Grosvenor St., Manchester, J. 60, Grosvenor St., Manchester, J. 61, Grosvenor St., Manchester, J. 61, Grosvenor St., Manchester, J. 62, Grosvenor St., Manchester, J. 64, Grosvenor St., Manchester, J. 65, Grosvenor St., Manchester, J. 66, Grosvenor St., Manchester, J. 67, Grosvenor St., Manchester, J. 68, Grosvenor St., Manchester, J. 69, Grosvenor St., Manchester, J. 69, Grosvenor St., Manchester, J. 60, Grosvenor V. 60, Grosvenor St., Manchester, J. 60, Grosvenor St. 61, B. Sc. Or H.N.C. Standard-Write Storn 61, B. Sc. J. 61, B. Sc. J. 61, Grosvenor required by radio com-61, Sc. 61, B. Sc. J. 62, J. 63, J. 64, J. 64, Alied Industries, Ltd., Birwaus Industria 64, Alied Industries, Ltd., Hirwaus Industria 65, Sterner, Glam, Staff, Sta

A SENIOR mechanical designer is required by a Midlands manufacturer engaged in the complete engineering and production of a variety of electronic products. —First-class men with experience of design work in the light engineering field are invited to write giving brief details of career and gualifications, to the Personnel Manager (Ref. S.M.D.), Box 4595.



T.V. 12in. CHASSIS. 97/6. Complete chassis by famous manufacturer. R.F. E.H.T. Unit included. Drawing FREE. Easily fitted to Table or Console model. Owing to this chassis being in three separate units (Power, Sound and Vision, Timebase) inter-connected THIS CHASSIS IS LESS VALVES AND TUBE, but see our catalogue for cheap valves, Our £5 Tube fits this Chassis. List of valves by request. Carr. 5/- London. 10/- Provinces. T.V. TIME BASES. 10/6. Containing scan-ning coil, focus unit, line trans. 10 controls, etc.; famous mnfr. Drawing FREE. Post 2.6. **POWER PACK**. 29/6. 5KV. EHT. 325V. 250 m.a. smoothed H.T. heaters 6V, Samp., 4V, 5 amp., 4V, 5 amp., with extra winding for 2- or 4-volt tubes. Carr. 4/6. T.V. SOUND AND VISION. 27/6. S/het, complete sound and vision strip, lo-valve holders. Post 1/6.

valve holders. Post 1/6.

V.H.F. 1125 RECEIVER. 7/9. Complete with valves. New X.W.D. Post 2/3. V.H.F. 24 RECEIVER. 10/6. New X.W.D. Complete with valves. Post 2/3.

"DENCO" RADIOGRAM CHASSIS 45/17/6. S/het. Famous turret coil pack. Modern international octal valves included. Front controls. 5 valve 4 w/band. 8in. P.M. speaker with O.P. trans to match 12 6 extra. Post 4/6.

Post 9/6. **RADIOGRAM CHASSIS.** 29/9. Including Bin. speaker. 5-valve s/het, 3 w/band, A.C. mains. Complete less valves. Tested, guar-anteed. FREE drawing with order. Post 4/6. Set of knobs 1/6 extra.

Set of knobs 1/8 extra. RADIOGRAM CHASSIS. 14/9. A.C. or universal s/het, 3 band, 465, I.F.s. Less dial, electrolitics and valves. Otherwise believed to be in working order. Post 3/6. SPEAKERS. 10/9. 8in. P.M. standard 2-5 ohms. Post 1/9.

TRANSFORMERS. E.H.T. 5 K.V. 2V.

TRANSFORMERS. E.H.T. 5 K.V. 2V. Heater. 29/6. Post 2/6. MAINS POWER TRANS. 325-0-325V., 250 m.a. 6V. heater, 5 amp., 4V., 5 amp., 4V., 5 amp., with extra winding for 2- or 4-volt tubes. 29/6. Post 2/6.

TRANS, 350-0-350V, 80 ma. 9/9. 6v. + 5V. heaters. Post 2/3. TRANS, 5/9. 350-0-350V. 12v. + 4v. heaters. Post 2/3.

350-0-350V. 12v. + 4v.

TRANS. 3/9. 350-0-350V. 4V. + 4V. heaters. Post 2/3.

Post 2/3. O.P. TRANS. 1/9, Standard 2-3 O.M. Post 9d. Salvage, guaranteed. 2 GANG CONDENSERS. Standard size. 2/9. Salvage, guaranteed. Post 9d. COLL PACKS. 9/9. 3 band, including 465, I.F.s. Post 9d.



VACANCIES FOR SKILLED **CRAFTSMEN IN GOVERNMENT** DEPARTMENT AT CHELTENHAM

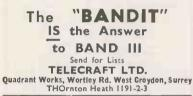
Applicants required with experience of -

- (a) Maintenance and Installation of Teleprinters, Auto-transmitters, Perforators, Re-perforators or experienced in
- (b) Cabling, Wiring, Distribution frames, Jack fields or a knowledge of
- (c) Long distance radio communication systems, Line telegraph systems (e.g. V.F.) Multiplex and five-unit telegraph code,

BASIC PAY: £7/18/10 plus merit pay up to $\pounds 2/10/-$, assessed at interview, based on ability and experience. Opportunities for permanent and pensionable posts.

5-day week—good working conditions—single accommodation available.

Apply to: Personnel Officer, G.C.H.Q. (Foreign Office), 53 Clarence Street, Cheltenham,



VACANCIES IN GOVERNMENT SERVICE AT CHELTENHAM

- Instrument Makers with fitting and machine shop experience in light engineering. 1. Instrument
- 2. Radio and Ele and Assembler Electronic Mechanics Testers with experience of telecommunications equipment.

BASIC PAY £7/18/10 plus merit pay up to £2/10/-, assessed at interview, based on ability and experience.

Opportunities for permanent and pen-

sionable posts. Apply to: Personnel Officer, G.C.H.Q. (Foreign Office), 53, Clarence Street, Cheltenham.

BASS REFLEX CABINETS Walaut, Mahogaoy or Oak, veneered, 30-in, high, For B-in, Speakers, 10-in, Speakers, 12-in, Speakers, 59-0-0d, £9-10-0d, £10-0-0d, cartinge paid.

FOR BUYERS ABROAD We now have a collapsible Tropic Proof Model of our Standard Bass Reflex Cabinet. (Patent Pending)

GOODMANS & G.E.C. Full range of cabinets for these speakers.

You can see your cabinet being made in our cabinet - making workshop.

in our counce. Cabinets made to order. Armstrong Chassis and Amplifier. The Leak TL/10 Amplifier. LOUDSPEAKERS.

Open till 5.30 Saturdays A. DAVIES & CO. (Cabinet Makers) 3 Parkhill Place, off Parkhill Road, London N.W.3. GULLIVER 5775.

SITUATIONS VACANT ELECTRONIC Engineer with good knowledge of H.F. measurements and interference suppression required for work in connection with measurement of radio and television in-terference; superannuation scheme; write giv-ing full details of age, qualifications, experience and salary required to-Personnel Manager. The Telegraph Condenser Co., Ltd., North Acton, W.3. Existence of the second scheme in the second full details of age, qualifications, experience and salary required to the second scheme in the Acton, W.3. Existence of the second scheme in the second further training will be given where necessary; 5-day week; excellent prospects. Apply, giving details of experience to date, to the Personnel Manager (Hef. E.S.R.), Box 4592. Second Schemer Manager Merice Schemer Schemer Manager termine training will be given where the Personnel Manager (Hef. E.S.R.), Box 4592. Second Manager Merice Schemer Manager (1487).

4592. DEVELOPMENT Engineer.-Muirhead & Co., DEVELOPMENT Engineer.-Muirhead & Co., Vor Physicist or Electrical Engineer (with degree or similar qualifications) on the development of data transmission devices, miniature motors and instrument servo mecha-isms, salary according to experience, pension scheme.--Apply in writing to Personnel Man-ager.

Isins, salary according to experience, pension ager. - Apply in writing to Personnel Man-ager - Apply in the design and development of X-ray apparatus; higher national or equivalent qualification essential, and test room experience in X-ray or similar industry desirable; an un-usual opportunity offering scope to an engineer of imagination.-Write to Watson & Sons (Electro-Medical), Ltd., G.E.C. Estate, North Wembley, Middlesse. ISO25 UNIOR Electronic Engineers/Radio Mech-tanles wanted for installation, maintenance and operation small radio transmitting stations in U.K. and abroad; candidates must have good basic training in radio and some industrial experiance; must be single and medically fit and prepared to travel abroad; excellent pros-pects; U.K. salary up to ESO0 after training row and radio chief of test; progressive posi-not. K. salary up to ESO0 after training row and radio sets; qualifications to include C. & G. Telecom. III or equivalent, substantial practical experience of production testing row and radio sets; qualifications to include c. & G. Telecom. III or equivalent, substantial practical experience of test equipment de-sign or maintenance desirable; substantial selary and prospects of promotion. REPLY to Ref. 246 Pye, Ltd., Personnel Dept. Cambridge. 1966

Cambridge. 1496 Pyet, Luc., Personnel Delya (Cambridge. 14969) E XPERLENCED senior and junior engineers. technicians, mechanics and wiremen at all levels required urgently for a rapidly expand-ing Telecommunications Dept. of a factory situated in the Oxford Circus Area; exception-ally interesting work on new types of tele-communications equipment; excellent working conditions and possibility of rapid advance-ment; apply in writing to--Box 5524. [5065 S ENIOR radio engineers required for the divelopment of domestic radio receivers, in-cluding portables; applicants should have had at least 5 years' previous experience and be capable of progressing designs up to production stage; knowledge of AM FM technique advan-gualifications and salary expected to --Personnet Manager, Vidor/Surndept, Ltd. West St. Erith, Kent. [5056]

Erith, Kent. [5056] **C** LECTRONIC engineer.—An electronic en-laboratory on a guided weapon project. De-gree or H.N.C. preferable. The applicant should be capable of working on his own initia-tive with a minimum of supervision. Exper-tence of pulse circuitry an advantage.—Write in detail, quoting Ref. 65, to The Personnel Manager (Technical Employment), de Havilland Propellers, Ltd., Hatfield, Herts. [5013]

Propellers, Ltd., Hatfield, Heris. [5013 R ADIO technicians required by International Aeradio, Ltd., for overseas service: perma-nent and pensionable positions, inclusive salary from £624 per annum to £1,375 per annum, tacomine, and the service of the service generous U.K. Ltd. avoid for and the service generous U.K. and the service and the service ucuting RT to Personnel Officer, 40, Park St. W.1.

W.1. [0262 DRAUGHTSMAN.—Vacancies occur for two Intermediate grade young draughtsmen in medium-sized Drawing Office in established electronic manufacturing firm in West Middle-sex area. Applicents with general basic experi-ence in light electro-mechanical devices or Instruments can be considered provided they have some knowledge in electronics. Good salaries and prospects in an expanding organi-state age, training and pension scheme. Please state age, training and experience.—Box 5171.

state age, training and experience.—Box 5171. 15001 TECHNICAL Sales/Service Managers required for British West African branches of large British company distributing domestic radio receivers, V.H.F. radiotelephone equipment, intercommunication telephones, domestic and commercial refrigerators, air conditioners, and office equipment Good technical radio back-ground essential. Refrigeration experience de-sirable. Familiarization course arranged with U.K. manufacturers prior to departure for Africa. First class passage. sea/air, free fur-mished quarters, till pay on leave after approximately 18 months tours, pension scheme. Apply in own handwriting stating age (preferably between 21 and 30, whether married or stingle, full details education, qualifications, National Service and business experience. Original references should not be sent.—Apply T.S.D., Box 5489.

ELECTRONIC ENGINEERS

The British Tabulating Machine Co., Ltd., Letchworth, Herts, manu-facturers of "HOLLERITH" highspeed punched card accounting and speed particle card accounting and statistical machinery, offer excellent prospects to men wishing to find employment on the application of Electronics to CALCULATING and COMPUTING MACHINES.

This is an expanding and progressive organisation, employing over 5,000 personnel under congenial working conditions

Qualifications required include a University Degree in Electrical En-gineering, Physics or Mathematics, Higher National Certificate or equivalent.

Salaries will be commensurate with experience and qualifications. Housing assistance may be given. Pension Fund. Write giving personal history to the Personnel Superintendent, quoting Ref. WW/19.

Cape Electrophonics

LTD.

Manufacturers of highest quality reproducing



ALL TYPES and MAKES Single and Multi-Range METERS SUPPLIED FROM STOCK OR CONVERTED TO ANY RANGE

Phone for immediate service THE ELECTRICAL INSTRUMENT **REPAIR SERVICE** 329 Kilburn Lane, London, W.9

Tel.: LADbroke 4168



will be gladly sent on request. DEPT, "W.W."

Oddie, Bradbury & Cull Ltd., Southampton Tel.: 55883 Cables: Fasteners, Southampton

MALVYN ENGINEERING WORKS

Precision Engineers Manufacturers of : Chassis, Small Pressings, Machined Components, Wiring and Mechanical Assemblies, to specification. Single and Production Quantities. Enquiries Invited.

100 PARK ROAD, WARE, HERTS. Telephone : Ware 465

ENGINEERS

Whatever your age or experience, you must read "ENGINEERING OPPORTUNITES." Full details of the easiest way to pass A.M.IMEOLE, A.M.IGE C. & G. (Electrical, etc.), General Cert., etc., on "NO PASS-NO FEE"



General Cert., etc., on "NO PASS-NO FEE" terms and details of Coursee in all branches of Englacering — Mechanical, Electrical, Civil, Auto, Aero., Radio, etc., Building, etc. Il you're earning less than £15 aweek, kell us what Interests you and write for your copy of "ENGINEERING OPPORTUNI TIES" today-FREE

B.I.E.T. 387 College House, 29-31, Wright's Lane, London, W.8.

BRITISH INSTITUTE OF ENDINCEDING TECHNOLOGY

FERRANTI LTD. LONDON COMPUTER LABORATORY **RADIO MECHANICS &**

WIREMEN

are urgently required for interesting work on the development and assembly of prototype Electronic Computers and Allied Equipment.

Good rates of pay and excellent working conditions. Lunch voucher scheme. Write for application form to 21, Portland Place, London, W.1.

WIRELESS WORLD

SURPLESS WORLD Straph Condenser Co., Ltd., North Actor, Warshell, Straph Condenser, Straph Straph Condenser Co., Ltd., North Actor, Warshell, Straph Condenser, Straph Straph Condenser Co., Ltd., North Actor, Warshell, Straph Condenser, Straph Straph Condenser, Co., Ltd., North Actor, Warshell, Straph Condenser, Straph Straph Straph Condenser, Straph Condenser, Condenser, Straph Condenser, Actor Straph Straph Condenser, Straph Condenser, Straph St

man, "Diamond H" Switches, Mid., Gunnersbury Ave., W.4. Chiswick 64/4.
 Gunnersbury Ave., W.4. Chiswick 64/4.
 Gomponersburg, W.4. Chiswick 64/4.
 Components Laison engineer. A vacancy has arisen at our Feltham branch for a man, prelerably with a H.N.C. or Inter-B.Sc. and without N.S. commitments, who will be prepared and able, after a suitable training period to discuss components for radio and electronic equipment with Senior Engineers and outside suppliers. The salary and opportunities in this pensionable post are good. Apply in the first instance to Personnel Dept. (ED/260).
 E.M.I. Engineering Development. Ltd. Blyth Rd., Hayes, Middx.
 THE General Post Office has vacancles for Radio Operators at its coast radio stations and applications are invited from men between 21 and 35 years of age who hold the Postmaster General's First Class Certificate of Proficiency in Radiotelegraphy. Selected candidates will be considered later for permanent pensionable posts. Applications should be made to The Inspector of Wireless Telegraph. Radio and Accommodation Department, Wireless Telegraph Section. Union House, St. Martins Ie Grand. London. E C1.
 TECHNICAL Publications, vacancles exist in and radar technicians. The work consists of preparing servicing, installations and operational manuals for radar equipment. Applicants should have a sound basic knowledge of radio and radar theory, and be able to express themselves in good clear English. Similar experience would have a sound basic knowledge of radio and radiorat theory. And be able to express themselves in good clear English. Similar experience would have a sound basic knowledge of radio and radar theory, and be able to express themselves in good clear English. Similar experience would have a sound basic knowledge of radio and radar theory. And be able to express themselves in good clear English. Similar experience would be an adventage, but is not essential. Apply in writing to addr

London S.W.I. [4987] **E**LECTRONIC engineer.—An opportunity exists In the Guided Missile Section for an elec-tronic engineer to take control of small design group dealing with power production and utilisation; sound electronic knowledge essen-tial and good background of electro-mechanical and mechanical experience an undoubted advan-tage. Candidates should have practical ex-perience of commercial electronic design and manufacture. A degree is not essential. Work is interesting and varied, working conditions good and prospects excellent Write in detail, quoting Ref. 66, to The Personnel Manager [Technical Employment]. de Havilland Propel-lers. Ltd., Hatfield, Herts. [5017]

Hers, Lida, Hatfield, Herts. [5017] MINISTRY of Transport and Civil Aviation. Radio Technicians (men only) required at aerodromes and radio stations in various parts of U.K. Special training courses for keen technicians with basic quals. Interesting work providing and maintaining aeronautical tele-communications and electronic navigational aids. Prospects of permanent pensionable posts and advancement Rates of pay (London) from (Sad2/10 at age 19, to £467/10 at 25, rising (subject to qualifying test) to £565. Rates slightly lower in provinces. Shift and night duty allowances from 2/- to 5/- also payable. Candidates aged 19 or over with practical ex-perience in maintenance of radio or radar equipment should apply to any Employment Ex-change quoting Westminster 6627. [4981]



SITUATIONS VACANT SERVOMECHANISMS applied to guided missiles, an experienced engineer is re-quired to work on the research and design of a complex servo forming part of a missile system, a sound theoretical knowledge, coupled with practical experience. is required; the work is of great interest and requires the use of advanced analysis and computing techniques. WRITE giving full details of qualifications and past experience quoting Ref. 72, to The Personnel Manager (Technical Employment). de Havilland Propellers, Ltd., Hatfield. Hertis 1504

de Havilland Propellers. Ltd., Haunen, 15048 DeSIGN engineer for electronic instruments capable of designing complete instruments to production stage; experience necessary and a knowledge of production problems desirable. Academic qualifications degree, national diploma, or equivalent. Permanent situation covered by company's pension scheme. Apply to Technical Director, Advance Components, Ltd., Marlowe Rd., Walthamstow, London, E.17. EULECTRONIC Engineer required by a large

to Technical Director, Advance Components, Ltd., Marlowe Rd., Welthamstow, London, E.17.
 ELECTRONIC Engineer required by a large food concern in London for the development and application of various forms of process control; must have the ability to plan the layout, draw up specifications and supervise the installation; experience in the design of electronic control and measuring equipment is desirable together with some workshop experi-tions; contruby or period and the supervise the installation; experience in the design of electronic control and measuring equipment is desirable together with some workshop experi-tions; contruby period and the supervise the installation; experience in the design of box 5513.
 Teane, Allesiey, Coventry, requires mech-anical development engineers, designer draughtsmen and draughtsmen, preferably with experience of radar-type equipments for work on guided weapons and like projects; also re-quired, senior and junior electronic develop-ment engineers, particularly in the field of microwave and pulse applications; salary ac-cording to age, qualifications and experience. In DNOUCRS graduate in Physics or Electrical experience of the research and development on frequency control problems relating to com-munication systems. The position, which is in the South of Engined, is open to men and women and affords excellent oportunities for detailed study of the theoretical and practical aspects of the subjects. Living accommoda-ion, for single or married persons, comoda-made available.--Write Box VJ2147, Ar. Avev. 212a, Shattesbury Ave., London, 2025

Advg. 212a, Shaltesbury Ave., Education (4853) **ELECTRONIC** engineer—an experienced en-gineer is required for the research and design of circuits with application to a guided missile system, he should have at least two years experience and preferably be of degree standard, although applicants with H.N.C. or C. & G. will be considered; the work is of great interest and importance, offering respon-sibility and good opportunities for promotion.— Write in detail, quoting Ref. 68, to The Personnel Manager (Technical Employment) de Havilland Propellers, Ltd., Hatfield, Herts. [5046]

de Havilland Propellers, Ltd., Hatheld. Herts. 15046 DRAUGHTSMAN required for interesting work on electrical layouts and installational in monotone works and installational chemical in the first instance, to devote his efforts to the electrical test equipment of a new large turbo-alternator factory, where a good deal of personal initiative and drive will be expected; National Certificate or equivalent essential; salary in accordance with age and experience.—Apply in writing to Box A535 T. & G., 167, High Holborn. London, W.C.1. [5016]

essential: salary in accounding with as and experience...Apoly in writing to Dox (A). T. & G., 167, High Holborn, London, W. (A). PHYSICISTS and Electrical Engineers are required for advanced work in a research latoratory on the outskirts of London dealing with women pylying for the posts must have studied mathematics to a post-graduate stage. The work involved is of great interest, and ready promotion is available to the person hav-studied mathematics to a post-graduate stage. The work involved is of great interest, and ready promotion is available to the person hav-ing the necessary ability. Housing accommo-dation could be made available to the success-ful applicant...Write Box WU2113, A.K. Advg. 212a, Shattesbury Ave., London, W.C.2. [4851] HONOURS graduates in Physics or Electrical In a Quartz Crystal Laboratory situated in the South of England. The positions offered afford excellent opportunities for men and women to specialize in the study of piezoelectric materials from both the theoretical and practical view-points. An interest in mathematics and selec-tion work of the graduate stafford avanced www.W2127, A.K. Advg. 212a, Shattesbury Ave. Londom, W.C.2. Advg. 212a, Shattesburg Ave. Londom, W.C.2. Advg. 212a, Shattesburg

	SERIES	100	
- and a state	TEST	METER	
2.1	ACIOC	10,000 n/v	
	21	RANGES	
• /	Au OOI	to .1000 V	

PULLIN

COMPLETE IN DIE-CAST CASE WITH TEST LEADS 0 CLIPS AND PROD 10 m FULLY GUARANTEED SENT POST FREE FOR \$2.103. deposit & eleven further monthly payments of £1. Cash Price £12.7.6. Frith PHONE 58927 RADIOCRAFT 69.71 CHURCH GATE LEICESTER

⁴ DE LUXE⁴ OUTPUT TRANSFORMERS 22/15/-. Fully shrouded potted construction, all windings fully impregnated, main primary and secondary connection by feetible leads. Selection of required primary and secondary loads effected by innerting plugs in shock-proof adjusting panel. Dimensions, W. 3[10], H. 9th. D. 34[10], FC. 54[10], X. 21[10], WT: 4 lbs. 6 ozs. Supplied In individual boxes, complete with data sheet. Primary; To suit single or push-pull PX4, 6L6 or 6V6 valves, CT. (Optimum loads if rom 4KΩ for 10KΩ) rated 90 mA. D.C. each half. Becondary: Rated 50 watts. To match 0, 40, 80, 70, 150 Speech Colls. This Transformer provides II alternative ratios from 154 ; 1 to 78 : 1. CROYDON TRANSFORMERS,

11 alternative ratios from 154 : 1 to 78 : 1. CROYDON TRANSFORMERS, 2 PAWSONS RD., WEST CROYDON. THO. 1665.



containing over 400 items price 1/6d.

containing over 400 items price 1/00. post free. 2/6d. overseas seamail. ARTHUR T. SALLIS (W.W.) 73 NORTH ROAD, BRIGHTON, SUSSEX. Tel.: BRIGHTON 25806

ARC 1 VHF Transmitter/Receivers installations. R89B/ARN5 Glide Slope Receivers. ARN7 Radio Compass installations. The above and many other American radio equipments in stock at Croydon Airport. PHONE, WRITE OR CALL: AVIONICS LIMITED, **CROYDON AIRPORT, SURREY** Telephone: CBOydon 8396/7/8. 'Grams: Aeradio, Croydon.

·Radiospares'

Quality Parts

The

Service Engineer's

First Choice

 CABLE
 CHEAPER IN SMALL COLLS

 All coils 20-49 yds. In length, unless requested shorter.
 101 yd. coils are available add 6% to any price.

 100 yd. coils are available add 6% to any price.
 30020

 TWIN FLAT
 1/044 3/029
 W/IE

 Wither coll
 100 yd. 100

-PRECISION SHEET METALWORK-

We specialise In manufacturing of Chassis in all metals, large or small quantities to your own specifications.

V. W. BEAMISH

Shardeloes Garage, Shardeloes Rd., New Cross London, S.E.14. -Telephone: TIDeway 4795-

Purchase or hire your VORTEXION TAPE RECORDER' & ASSOC. EQUIPMENT FROM GRIFFITHS HANSEN (Recordings) LTD. 32/33 GOSFIELD ST., LONDON, W.1. MUSeum 0642/2771.

BRASS, COPPER, DURAL, ALUMINIUM, BRONZE ROD, BAR, SHEET, TUBE, STRIP, WIRE 3,000 STANDARD STOCK SIZES No Quantity too Small. List on application. H. ROLLET & Co., Ltd. 6 Chesham Place, S.W.1. SLOane 3463 ALSO AT LIVERFOOL, BIRMINGHAM, MANCHESTER, LEEDS

Vitavox Public Address Multicellular Horns Shand complete with new 15 Ohm Pressure Unit, £12/10/-. Secondhand 81n. Speakers in Cabinet 5 Ohm, 21/-. New Fluorescent Quick Start Ballast Units to operate 2 40w. Tubes, state voltage, 19/5 each. 100 yd. coils, Twin Plastic Cable, 35/- coil.

Please add postage. HAROLD MORRIS LTD. 423 Green Lanes, London, N.4. MOU. 5241/2 SEPTEMBER, 1955



Our wide experience in fitting converters to all types of sets throughout the London area enables us to offer a reliable converter that you can easily fit yourself.

Suitable for any set, including old non-superhets. Includes own power supply and wave-change switch. Only necessary to connect mains and aerials. Will accept common aerial lead-in or separate leads. Price complete S5/15/6 post paid.

KIT. All components supplied, with drilled chassis and defailed assembly instructions. Easily aligned on station. 4 gas, post paid. We can supply a light soldering iron, with sufficient solder, for 19/6.

To avoid disappointment order NOW stating voltage

Band 3 aerial information supplied. Installations at usual rates if required.

COMMERCIAL TELEVISION CONVERSIONS 20, CONDUIT STREET, LONDON, W.1 MAYfair 6043



FERRITE ROD AERIALS Wound on high permeability Ferroxcube rod, Medium wave 8/9 Dual wave 12/9. HAX

VIL

Туре Selective Type HAX. Selective crystal diode coil for tape and Ouality amplifiers. High Q & Litz wound Dust cored. 3/- ea. HAX.L. (LW), 3/6 ea. Dual wave TRF. coils,

Uual wave TRF. coils, matched pairs (as illus-trated) 7/- pr. Transistor coils-LF.T.S, etc., etc. BAND III Convertor Coil Set 15/- Gircuit and Wirling Diagram 3d. Available from leading stockists. Stamp for complete data and circuits. THE TELETRON CO.

Stamp for complete data and circuits. THE TELETRON CO. LTD. 266, Nightingale Road, London, N.9. EOW 2527

<text>

The second secon



LYCONS RADIO Ltd. BADIO EXHIBITION. Once again we are holding our SPECIAL SALE, starting August 24th, to co-incide with the commencement of the Badio Ex-vibition. Our premises are only a litle over a mile from Farls Court, so if in town why not pay us a visit and secure some of the many bargains which will be displayed at CLEABANCE PEICES. Examples: I.1164 chassis less metern from G/G, chassis incor-porting A.C. mains Power Packs from 25/-, R.1155 models "A" and "B" chassis for break-down from 2/6, and Hterally hundreds of others. Despatch of purchases gladly arranged. Please DON' write of phone for further details as we must restrict this SALE to PERSONAL SHOPPERS. BAND III CONVERTER. Complete coll kit by Tele-tron Co. with circuit, point to point wiring diagram, alignment instructions, etc. Provides the basis for an efficient, easy to make, two valve converter for use with TBF or Superhet Band I TV receivers. PEICE 15/- post 6d. ELECTROSTATIC LOUDSPEAKERS. Designed to reproduce the higher frequencies and when connec-led across an existing speaker of the moving coll

3/9 post 6d. ELECTROSTATIC LOUDSPEAKERS. Designed to reproduce the higher frequencies and when connec-bed across an existing speaker of the moving coil type combines to produce that high quality reproduc-tion essential when receiving FM transmissions or reproducing high quality recordings and TV sound. Type LSH73 size $3\times 3\times 4$ in. for outputs up to 6 watts. PRICE 12/0.6 ize $5\times 4\times 3$ in. for outputs up to 20 watts. PRICE 21/-.

Type LBHH00 size $\infty X 4 \times 1 n$. for outputs up to averate. PRICE 21/-RESIN CORED SOLDER. A big purchase enables us to offer this 5 cored resin radio solder by famous maker in economical colls of 41b. for only 379 bib for only 7/- or 11b. for only 12/9 post paid.

3 GOLDHAWK ROAD (Dept. M.W.) SHEPHERDS BUSH, LONDON, W.12 Telephone : Shepherds Bush 1729

TECHNICAL, TRAINING LEARN It as you do it—we provide practical requipment combined with instruction in radio, television, electricity, mechanics, chemis-try, photography, etc.—Write for full details to E.M.I. Institutes, Dept. WW.47, London, W.4. E.M.I. Institutes, Dept. ww.47, London, w.4. CITY and Guilds (Electrical, etc.) on "No Pass-No Fee" terms; over 95% successes -For full details of modern courses in all branches of Electrical Technology send for our 144-page handbook, free and post free, B.I.E.T. (Dept. 388A), 29, Wright's Lane, London, W.8.

NOTHING succeeds lke success! What we have done a thousand times w? can do again for you-see the B.N.R.S. advt. page 174, [0172

MANUFACTURERS TO THE RADIO TRADE

CHASSIS for **RADIO & RADIOGRAMS**

New range of Models with latest features. Ferrite Rod Aerial. Miniature (BVA) Valves. A/C. 200/250 volts 3 wavebands Fully guaranteed.

ASSEMBLED AND	READY FOR USE.
5 VALVES chassis, 4-	7 VALVES PUSHPULL
watt output, wide	chassis, 6-watt output, separate bass and
range tone control.	treble controls.

TELEVISION CONVERTERS 2nd A.M./F/M BANDIII. TUNERS. TAPE RECORDERS. TUNING UNITS/CRYSTAL RECEIVERS. AMPLIFIERS for TAPE RECORDERS. AMPLIFIERS for GRAM. PLAYERS.

HIGHEST OUALITY STANDARDS FULL TRADE FACILITIES.

For Detailed List and Specifications write or phone: THE DULCI CO. LTD. VILLIERS ROAD, LONDON, N.W.2 Telephone: WILLESDEN 6678.

WIRELESS WORLD

OLDHAM EDUCATION COMMITTEE.

 OLDHAM EDUCATION COMMITTEE.

 MUNICIPAL Technical College.

 THE electrical engineering department pro-poses to run the following courses in light current engineering during the coming session:

 1. PART-TIME day and evening courses in television leading to R.T.E.B. certificate.

 2. PART-TIME day and evening courses in television leading to R.T.E.B. certificate.

 3. PART-TIME day and evening courses in television leading to R.T.E.B. certificate.

 4. PART-TIME day and evening courses in telecommunications meeting the requirements of the City and Guilds syllabus.

 4. PART-TIME day and evening courses in telecommunications meeting the necessary sub-idents for Redio Heship of the British Institu-ions for Redio Heship of the British Institu-tor for radio ameteurs, leading to the radio amateurs exami-nation if required.

 SMROLMENT dates: September 6th, 7th and 8th; classes commence September 16th, 1955.

 MAURICE HARRISON, Director of Education. [5029

FULL-TIME courses for P.M.G. Certs., C.G.L.I. Telecommunications, Radar Main-tenance Cert. and B.Sc. (Eng.); prospectus free. —Technical College, Hull. [011]

WIRELESS —See the world as a radio officer in the Merchant Navy; short training period; low fees; scholarships, etc., available; boarling and day students; stamp for prospec-tus.—Wireless College, Colwyn Bay.

A. M.I.Mech.E., A.M.Brit.I.R.E., City and Guilds, etc., on "No Pass-No Fee" terms: over 95% successes.-or Cetails of Exams and courses in all branches of Engineer-ing, Building, etc., write for 144-page Hand-book--Free B.I.E.T. (Dept. 387B), 29, Wright's Lane, London, W.8. [0118

T/V & Radio.—A.M.Brit.I.R.E., City & Guilds, R.T.E.B. Cert., etc., on "No Pass -No Fee" terms; over 95% successes.—De-tails of Exams, and Home Training Courses in all branches of Radio and T/V, write for 144-page Handbook—Free, B.I.E.T. (Dept. 387A), 29, Wright's Lane, London, W.8. [01]6

THE institute of Practical Radio Engineers have available home study courses in every phase of radio and television engineering, specialising in the practical training of appen-tices in the retail trade, enrolments limited, fees moderate. —The Syllabus of Instructional Text may be obtained post free from the Secretary, LP.R.E., Fairfield House, 20. Fairfield Rd., Crouch End, Lordon, N.8. [0088]

FREEI-Brochure glving details of Home Study Training in Radio, Television, and all branches of electronics, courses for the hobby enthusiast, or for those alming at the A.M.Brit.I.R.E., City and Guilds, R.T.E.B., and other professional examinations; train with the College operated by Britain's largest elec-tronics organisation; moderate fees.—Write to E.M.I. Institutes. Dept. WW28. London. W.4.

WRELESS telegraphy.—Merchant Navy offers to youths 16 upwards after quali-fication. hucrative positions as radio officers.— App y British School of Telegraphy 179. Clap-ham Rd., S.W.9. (Est. 1906). Recognised by Ministry of Education, moderate fees, modern equipment, day and evening tuition; elso postal courses in theory of wireless telegraphy for P.M.G. Certs and Amateur Transmitting Licence. [0124]

SEPTEMBER, 1955

TUITION WIRELESS operating: attendance and postal courses.—Stamp for reply to Manager, The Wireless School Manor Gdns, London, N.7. BOOSS, INSTRUCIONS, ETC Imment Peaks for Superheterodynes, 5/9, post free, data for constructing TV aerial strength meter, 7/6, sample copy The Practical Radio Engineer," quarterly publications, the Institute 2/-; membership and examination data, 1/-. Sec., I.P.R.E., 20, Fairfield Rd., London, N.8. BOOKS WANTED WANTED for binding, "Wireless World," struments. Ltd., 99, Uxbridge Rd., Ealing, London, W.5, Tel, Ealing 6215 (3 lines). [5073

RADIO COMPONENTS

THE PLESSEY COMPANY LIMITED. ILFORD. ESSEX. COMPONENTS DIVISION

Vacancies exist for Technical Design Staff with experience in the following fields:

- 1. T.V. and F.M. Tuner Design
- 2. Relays and Vibrators
- 3. Radio and T.V. Circuit Application Work
- 4. Acoustics
- 5. Variable Condensers and Switches
- 6. Senior Design Draughtsmen

Invitations are extended to applicants with the requisite experience to meet representatives of the company, without prior appointment, at the Charing Cross Hotel, Strand, W.C.2, for a confidential and informal interview. The representatives will be available on Saturdays, the 27th August, 3rd September and 10th September, from 9.30 a.m. until 12.30 p.m.



AERONAUTICAL OPPORTUNITIES GUIDED WEAPONS

A well-known firm in the aircraft industry is starting a new project in a London Office. It is anxious to recruit staff to form an Assessment Group.

Vacancies with unusual opportunities for rapid promotion exist to meet the following approximate requirements:---

Assessment Group.

- Group Leader. Age 30/37, Science or Engineering degree standard, experienced in aircraft, or G.W. project or assessment groups, with knowledge of performance and servo-mechanism problems and analysis of flight and laboratory tests. Personality is important.
- Section Leaders. Ages 27/35, Science or Engineering degree standard, general experience as for Group Leader but to a lesser extent.
- Staff to fill these sections, with various capabilities from Computing to Honours degrees in Science or Engineering.

The age groups specified are given for guidance only and need not deter candidates outside these limits. Monthly staff appointments carry a compulsory Pension Scheme and Weekly staff a voluntary Superannuation scheme.

Write in confidence, giving full details of age, previous experience, qualifications held, etc.; to:— Box A.C. 09762, Samson Clark, 57/61, Mortimer St., London, W.1.

ELECTRICAL ENGINEERS AND PHYSICISTS FERRANTI LIMITED.

in EDINBURGH, is engaged in a programme of Electronic Development of great industrial importance. The work involves the use of digital computers to control machines and industrial processes, and covers a wide and expanding field of application, offering long-term interest.

Development activity for these projects is taking place in the fields of electronic circuitry (including pulse techniques) digital computers, magnetic recording, magnetic amplifiers and servo-mechanisms.

Electrical Engineers and Physicists having experience as wel, as interest in one or more of these subjects are invited to apply.

The appointments are permanent and offer full scope for initiative in an expanding organisation.

Salaries paid will be commensurate with experience and qualifications, and there is a Staff Pension Scheme.

Application forms will be sent on request (quoting Ref: 59/EP/AL/2) to the Personnel Officer. Ferranti Limited. Ferry Road, Edinburgh 5.

V. ROE & CO., Α. LTD..

offer interesting vacancies for Technicians in the following fields:-

Servomechanisms Applied Electronics Mechanical Engineering

Hydraulic Engineering Normal qualification H.N.C. or the equivalent, but young applicants without qualifications in the above fields will be considered. This is an opportunity to join a newlyformed Division whose laboratories are situated in a rural area.

Weapons Research Division, A. V. Roe & Co., Limited, Woodford, Cheshire.

NAME

ADDRESS.....

CLASSIFIED ADVERTISEMENTS Use this Form for your Sales and Wants

To "Wireless World" Classified Advertisement Dept., Dorset House, Stamford Street, London, S.E.I

PLEASE INSERT THE ADVERTISEMENT INDICATED ON FORM BELOW

- RATE : 7/- for TWO LINES. 3/6 Line. Average six words per line. 3/6 every Additional
- Name and address to be included in charge if used in advertisement.
- Box No. Allow two words, plus I/-.
- Cheques, etc., payable to lliffe & Sons Ltd., and crossed "& Co."
- Press Day, September 1st for October issue.

REMITTANCE VALUE..... ENCLOSED

Please write in block letters with ball pen or pencil.

NUMBER OF INSERTIONS

INDEX TO ADVERTISERS

A.A. Tools Page Acoustical Mfg. Co., Ltd. 29 Acru Electric Tool Mfg. Co., Ltd., The 150 Actola Products, Ltd. 20 A.D.S. Relays, Ltd. 20 Advance Components, Ltd. 4. 36	E.M.I. Institutes	Pearce, T. W. Page Pitman, Sir Isaac, & Son, Ltd. 181 Point Studios 70 Post Radio Supplies 166, 186 Power Controls, Ltd. 34 Pownall 191
Aerialite, Ltd. 65 Aero Research, Ltd. 37 Airmec, Ltd. 32 Allen Components, Ltd. 75 Alpha Radio Supply Co., The 163 Altham Radio Co. 156	Ferranti, Ltd. 17 Fisher Electronics Co., Ltd. 33 Fisher, J. T. 140 Pluxite, Ltd. 180 Foyle, W. & G., Ltd. 150 Fringevision, Ltd. 150 Pringevision, Ltd. 170 Prith Radiocraft, Ltd. 190 Purzehill Laboratories, Ltd. 133	Pownall 191 Premier Radio Co. 84, 85, 86, 87 Proops Bros., Ltd. 159 Pye, Ltd. 38, 48 Pye, W. G., Ltd. 35 Quartz Crystal Co., Ltd. 182
Ambassador Radio 169 Amplex Appliances (Kent), Ltd. 130 Anders Electronics, Ltd. 166 Antex 50		Radio & Electrical Mart, The 156
Antiference, Ltd 83 Appointments Vacant 164, 167, 158, 169, 170, 171, 172, 173, 185, 187, 188, 189, 192, 193 Arcolectric Switches, Ltd. 126 Ardenie Acoustic Laboratories, Ltd. 52, 117 Arlel Sound, Ltd. 126	Galpins 185 Gardners Radio, Ltd. 58 Garrard Engineering & Mig. Co., Ltd. 46 Gee Bross, Radio, Ltd. 144 General Electric Co., Ltd. 114, 115 Glaser, L., & Co. 184 Goldring Manufacturing (Gt. Britain), 16 Ltd. 15, 54 Goodsell, Ltd. 75	Hadio & T.V. Components (Acton). Ltd. 161 Radio Component Specialists 165 Radio Corporation of America 39 Radio Striks, Inc. 157 Radio Servicing Co. 131 Radio Supply Co. 142. Radio Traders, Ltd. 190 Reliance Mfg. Co. (Southwark), Ltd. 176 Rogers Development Co. 76 Rota Clestion, Ltd. 10
Armstrong Wireless & Television Co., Ltd. 66, 72, 179 Ashworth, H. 158 Associated Rediffusion, Ltd. 71 Audio Transducers, Ltd. 106 Automatic Coll, Winder & Electrical Equip-	Gray, Arthur, Ltd. 135 Grayshaw Instruments, Ltd. 160 Griffiths Hansen (Recordings), Ltd. 190 Grundig (Gt. Britain), Ltd. 102	Rogers Development Co. 76 Rola Celestion, Ltd. 10 Rollet, H., & Co., Ltd. 190 Rudman Darlington (Electronics), Ltd. 27 Runbaken 168
ment Co., Ltd., The 1 Automatic Telephone & Electrical Co., 11 Ltd. 11 Autoset (Production), Ltd. 124 Avionics, Ltd. 190	Hall Electric, Ltd. 79 Hanney, L. F. 128 Harris, P. 176 Hartis, P. 176 Hartis, P. 176 Hartiey, H. A., Co., Ltd. 130 Hatter & Davis, Ltd. 130 Hatter & Davis, Ltd. 192 Henley's, W. T., Telegraph Works Co., 146 Ltd. 155 Hivac, Ltd. 66	Sallord Electrical Instruments, Ltd. 45 Sallis, A. T. 190 Samsons Surplus Stores 162 Sangamo Weston, Ltd. 102 Savage Transformers, Ltd. 183 Schock & Co. 169 Sherman's Supply Co. 189
Baker's Selhurst Radio 80 Beamish, V. W. 190 Belcher (Radio Services), Ltd. 22 Belling & Lee, Ltd. 93 Bell, John, & Croyden 148	Holleys Radio	Short Brothers & Harland, Ltd. 130 Simmonds, L. E., Ltd. 127 Simmon Sound Service, Ltd. 23 Skymasts 192 Smith, G. W. (Radio), Ltd. 186 Smith, H. L., & Co., Ltd. 186
Bel Sound Products, Ltd. 118 Benson, W. A. 178 Berry's (Short Wave), Ltd. 60 Birmingham Sound Reproducers. Ltd. 88 B. K. Partners, Ltd. 129 Bilckvac Engineering, Ltd. 128 Boulton, Paul, Altcratt, Ltd. 64 Boulton, Paul, Altcratt, Ltd. 64	Homerab Instruments, Ltd. 127 Home Radio 166 Hope & Waterlow, Ltd. 152 H.P. Radio Services, Ltd. 133 Hudson Electronic Devices, Ltd. 9 Hughes, F.A., & Co., Ltd. 129 Hunt, A. H. (Capacitors), Ltd. 8 Hunton, Ltd. 120	Spencer West
Branell Engineering Co., Ltd. 78 Brenell Engineering Co., Ltd. 149 British Communications Corpn., Ltd. 18 British Distributing Co. 190 British Institute of Engineering Tech- British Institute of Engineering Tech-	Iliffe and Sons Ltd. 68, 77, 87 Imhof, Alfred, Ltd. 68, 77, 18 International Aeradio, Ltd. 122 International Correspondence Schools 112	Standard Telephones & Cables, Ltd. 28, 49, 91 Standard Telephones & Cables, Ltd. 28, 49, 91 Stanley Sound & Vision Products, Ltd. 132 Stern Radio, Ltd. 144, 145, 146, 147 Stewart Transformers, Ltd. 112 Suffex, Ltd. 81 Supacolis 191 Super-Vision, Ltd. 150 Super-Vision, Ltd. 169 Supertor Radio Supplies 150
British Insulated Callender's Cables, Ltd. 69 British National Radio School 174 British Sarozal, Ltd. 174 Brookes Crystals, Ltd. 104 Brookes Crystals, Ltd. 104 Bulgin, A. F., & Co., Ltd. Edit. 465 Bull, J., & Sons 28 Burne-Jones & Co., Ltd. 128	Jason Motor & Electronic Co	
	Koskie, B. 148 Labgear (Cambridge), Ltd. 60 Lancaster Hi-Fidelity, Ltd. 171 Lafco Compounds, Ltd. 192 Lasky's Radio 136, 137, 138, 139	Tektronix, Inc. 73 Telecraft, Ltd. 188 Telegraph Condenser Co., Ltd. Cover iii Telegraph Construction & Maintenance 20 Co. Ltd. 120 Telequipment, Ltd. 16 Telequidio (1943), Ltd. 177
Candler System Co. 186 Cape Electrophonics, Ltd. 188 Cementation (Muffelite), Ltd. 74 Chaffey Cabinet Co. 134 Chanpion Products 178 Chapman, C. T. (Reproducers), Ltd. 183 Cinema Television, Ltd. 68 Classic Electrical Co., Ltd. 68 Commercial Television Conversions 191	Labgear (Cambridge), Ltd. 60 Lancaster Hi-Fidelity, Ltd. 171 Lafco Compounds, Ltd. 136, 137, 138, 139 Leak, M. J., & Co., Ltd. 136, 137, 138, 139 Leak, M. J., & Co., Ltd. 164 Lewis Saloric, 176 Lockwood & Co. Developments, Ltd. 176 Lockwood & Co. 190 London Central Radio Stores 180 Lowther Mfg. Co. 125 L. R. Supply Co. Ltd. 191 Lyons Radio, Ltd. 191	Tannoy Products, Ltd.12Taylor Electrical Instruments, Ltd.14Taylor Tunnicliff (Refractories), Ltd.41Technical Suppliers, Ltd.172Tektronix, Inc.73Telegraph Condenser Co., Ltd.188Telegraph Construction & Maintenance100Co., Ltd.101Teleraftic (1943), Ltd.161Telegraph Condenser Co., Ltd.160Telegraph Condenser Co., Ltd.161Teleraftic (1943), Ltd.161Teleraftic (1943), Ltd.161Teleraftic (1943), Ltd.161Teleraftic (1943), Ltd.161Thermonic Products, Ltd.170Trianon Electric, Ltd.54Trix Electrical Co., Ltd.Edit. 463TR.S.158Truvox, Ltd.65
Commercial Television Conversions 191 Commercial Television Conversions 191 Cosmocord, Ltd. 140 Cosmocord, Ltd. 92 Cossor, A. C. Ltd. 24, 25 Coventry Radio 24, 25 Coventry Radio 190	Magneto Devices, Ltd. 53 Mail Order Supply Co. 21 Malvyn Eng. Co. 189 Marconi Instruments, Ltd. 67 Marconi's Wireless Telegraph Co. Ltd.	Universal Electrical Instruments Corpn. Universal Electronics
Daly (Condensers), Ltd. 52 Davies, A., & Co. 188 Denco (Clacton), Ltd. 58 Dependable Radio Supplies 134 Direct T.V. Replacements 6 Dixon, L., & Co. 184 Domestic Sales, Ltd. 152 Danestic Seles, Ltd. 152	Martin, J. H. McMurdo Instruments Co., Ltd. 118 Melton Laboratories 180	Valradio, Ltd. 122 Verdik Sales, Ltd. 74 V.E.S. Wholesale Services, Ltd. 164 Vitality Bulbs 154 Vortexion, Ltd. 103
Domestic Sales, Ltd. 152 Domestic Sales, Ltd. 191 Drayton Regulator & Instrument Co., Ltd. 82 Duke & Co. 187 Dulct Co., Ltd. The 192 Duode Natural Reproducers 179	Midland Instrument Co. 168 Minnesota Minling & Manufacturing Co. 120 Lid. 99 105 Modern Book Co. 178 Modern Techniques 129 Morris, H. 190 M.R. Supples, Ltd. 82 Multitore Solders, Ltd. 543, 57, 90 Mutitioner Solders, Ltd. 56 Murray Hill Co. 62	Watts, Cecil E. 190 Wayne Kerr Laboratories, Ltd., The 59 Weboor (Great Britain), Ltd. 134 Webber, R. A. 136 Webr Station 72 Webr Station 72 Webr Station 72 Webr Station 72 Weir Electrical Co. 113 Weymouth Radio Mfg. Co., Ltd. 113 Weymouth Radio Mfg. Co., Ltd., The 82 Wharfedale Wireless Works 70 Wharton Instruments 156
Easco Electrical Holdings, Ltd. 191 Edison Swan Electric Co., Ltd. 100 Edwards (High Vacuum), Ltd. 123 Egen Electric, Ltd. 50 E,K.E. 184	Murex, Ltd. 132 Murray Hill Co. 62 Northern Radio Services 123 Northern Polytechnic 172	Weymouth Radio Mfg. Co., Ltd., The 82 Wharfedale Wireless Works 70 Wharton Instruments 166 Whitaker, H. 156 White, S. S., Co. of Gt. Britain, Ltd., The 64 Whitely Electrical Radio Co., Ltd. 30, 31 Wilkinson, L. (Croydon), Ltd. 181 Wilson Ronald 187
Eren Electric, Ltd. 50 E.K.E. 184 Electrical Instrument Repair Service, The 188 180 Electrical Remote Control Co., Ltd. 160 Electro-Acoustic Developments 180 Electro-Acoustic Industries, Ltd. 2 Electro-Winds, Ltd. 15, 26 Electronic Instruments (H'ton), Ltd. 164 Electronic Precision Eculument 164	Oddie, Bradbury & Cull. Ltd	Whiteley Electrical Radio Co., Ltd. 30, 31 Wilkinson, L. (Croydon), Ltd. 181 Wilson, Ronald 187 Woden Transformers, Ltd. 62 Woolleys Radio & Electrical Supplies 119 Wright & Weaire, Ltd. 5
Electro-Methods, Ltd. 1, 20 Electro-Winds, Ltd. 1, 20 Electronic Instruments (H'ton), Ltd. 1, 20 Electronic Precision Equipment 108, 109, 110, 111 Ellison Transformers, Ltd. 156	Parmeko, Ltd. 51 Parsonage, W. F., & Co., Ltd. 182 Parsons, C. A., & Co., Ltd. 112 Partridge Transformers, Ltd. 175	Young, C. H 171
	P.C.A. Radio	Z. & I. Aero Services, Ltd 135

Printed in Great Britain for the Publishers, LLEVE & SONS LTD., Dorset House, Stamford St., London, 9.E.1, by CORRWALL PRESS LTD., Parls Garden, London, S.E.1 Wireless World can be obtained abroad from the following: Australia and New Zealard : Gordon & Gotch, Ltd. India: A. H. Wheeler & Co. Canada: The Win, Dawson Subscription Service Ltd.; Gordon & Gotch, Ltd. Sourn Arkica: Central News Agency, Ltd., William Dawson & Sons (S.A.), Ltd. UNITED STATES: The International News Co.

SEPTEMBER, 1955

DC. WK

16-16 JF DC. WKO PCE180

It needs courage and imagination, backed by sound judgment, to be continually 'out in front' pioneering new developments. But this is how we at T.C.C. interpret the responsibility of Leadership.

INTED

GIRCUITS Service

Year by Year an increasing proportion of our resources is being devoted to Research and, in-particular, to the evolution of new Condensers to satisfy the expanding requirements of the electronic industry.

Printed Circuitry—for which special T.C.C. Condensers are now available—is a major development offering manufacturers substantial savings in space, materials and labour.

We invite designers and engineers of Companies within the industry to make use of the experience gained by our technicians in the production of printed circuits for radio, television, and allied applications.



THE TELEGRAPH CONDENSER CO LTD SPECIAL PRODUCTS DIVISION North Acton · London W.3 · Telephone ACORN 0061

Wireless World

SEPTEMBER, 1955

Soldering? MULTICORE SOLDERS LTD. THE FINEST SOLDERS AND ACCESSORIES

7 lb Reels

Ersin Multicore 5-core Solder is supplied on 7 lb. reels for factory use. It is approved by A.1.D., G.P.O., A.R.B., D.T.D. 599., R.C.S. 1000 and meets all pertinent U.S.



Government specifications.

GAUGES

10, 12, 13, 14, 16 and 18 gauges are supplied on 1 lb. and 7 lb. reels. 19, 20 and 22 gauges are supplied on 1 lb. reels only.

ALLOYS

The following alloys are available: 60/40, 50/50, 45/55, 40/60, 30/70 and 20/80. Other alloys are supplied to special order.

FLUXES

The A.I.D. approved type 362 flux is supplied as standard in Ersin Multicore 5-core Solder, but an even faster flux (type 366)can be incorporated if desired. They are both Pentacol derivative fluxes and their residue is completely noncorrosive.

Special Alloys

T.G.L. (Tin / Lead / Cadmium) melting point 145°C. L.M.P. (with 2% silver content) melting

point 179°C. P.T. (Pure Tin) melting point 232°C.

COMSOL (high melting point solder) melting point 296°C.



on 1 lb. reels in gauges as fine as 22 s.w.g. and on ½ lb. reels in even gauges between 24 and 34 s.w.g.



SOLDER RINGS

Butt jointed solder rings $\frac{1}{4}$ "-2" dia. and 10-22 s.w.g. are made from Ersin and Arax Multicore Solder at no extra cost, for bulk ouantities.

Printed Circuits

A complete process for the efficient soldering of printed circuits has been developed by Multicore Laboratories. Engineering staffs of electronic equipment manufacturers are invited to write on their firm's notepaper for Publication P.C.101.

SOLDER THERMOMETER

This simple form of pyrometer will enable users to determine quickly the temperature of solder on a soldering iron or in a solder bath. The instrument will measure temperatures up to 400° C. £6.12.6 retail.

AUTOMATIC SOLDERING HEAD

This machine feeds $1/32''-\frac{3}{4}''$ of 13 to 19 s.w.g. Multicore Solder each time the iron descends. Three models available.





Radio & T/V Service Engineers' 1 lb. Reel This special economy pack for service engineers contains approximately 167 ft. of 18 s.w.g. 50/50 alloy Ersin Multicore 5 - core Solder. 15/- each, retail.

Arax MULTICORE SOLDER Specially recommended for metal fabrication, this solder has a nonrosin flux. On 7lb. and 1b. reels and 5/- cartons.



ons.

SIZE 1 CARTON

This handy pack, especially popular among service engineers and radio enthusiasts, contains Ersin Multicore Solder in 4 specifications. 5/- EACH RETAIL

Catalogue Ref. No.	Alloy Tin Lead	S.W.G.	App. length per carton
C 16014	60/40	14	21 feet
C 16018	60/40	18	55 feet
C 14013	40/60	13	19 feet
C 14016	4J 60	16	38 feet



Tape SOLDER

Needs no soldering iron; melts with a match. Available on $3\frac{1}{2}$ lb. reels for factory use and on 1/- cards.

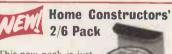
Bib wire stripper & cutter

Strips insulation, cuts wire, splits plastic extruded twin flex. Adjustable to most wire thicknesses. 3/6 each, retail.





enables recording tape to be jointed quickly and accurately without breaks or 'clicks'. It incorporates many new detail refinements. 18/6 each, retail.



This new pack is just the right size for the home constructor. It contains 20 ft. of 18 s.w.g. 60 40 high tin content alloy Ersin Multicore Solder wound on a reel.





MULTICORE SOLDERS LTD., MULTICORE WORKS, HEMEL HEMPSTEAD, HERTS

(BOXMOOR 3636)