FRACTICAL WIRELESS

APRIL 1971

 $17\frac{1}{2}$ p (3/6)

EXTRA

pw WORKSHOP OSCILLOSCOPE

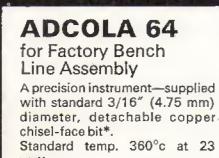


GINF II Test Instruments



ALSI:
HIGH
IMPEDANCE
VOLTMETER

ADCOLA Soldering Instruments add to your efficiency



Special temps. from 250°c-410°c.

*Additional Stock Bits

(illustrated) available

COPPER
B'38 1 - 3.2 mm CHISEL FACE
B 14 32 - 2.4 mm CHISEL FACE
B 14 32 - 2.4 Hills Chief Face
B 24 3 4.75 mm SCREWDRIVER
B 12 3" — 4.75 mm EYELET BIT
B 58 4 - 6.34 mm CHISEL FACE
LONG LIFE
B 42 LL 1 - 4.75 mm CHISEL FACE
B 38 LL 1' - 3.2 mm CHISEL FACE
B 14 LL 37 - 2.4 mm CHISEL FACE

Don't take chances. We don't. All our ADCOLA Soldering Instruments are of impeccable quality. You can depend on ADCOLA day after day. That's why they're so popular. You get consistent good service . . . reliability . . . from our famous thermally controlled ADCOLA Element and the tough steel construction of this ideal production tool.

B 44 LL 3 - 4.75 mm SCREWDRIVER FACE



Write for price list and catalogue

ADCOLA PRODUCTS LTD.

(Dept. M), ADCOLA HOUSE, GAUDEN RD., LONDON, S.W.4. Telephone: 01-622 0291/3 · Telegrams: Soljoint London Telex ◆Telex: Adcola London 21851



for fast, easy,

Contains 5 cores of non-corrosive flux, instantly cleaning heavily oxidised surfaces. No extra flux

SAVBIT ALLOY **ALSO REDUCES** COPPER BIT WEAR.

Ecomically packed for



general electrical and electronic soldering, 75ft. 18 gauge on plastic reel. Recommended retail price 75p.

THIN GAUGE SOLDER. **ESSENTIAL FOR**

soldering small components and thin wires. High tin



content, low melting point, 60/40 alloy, 170ft. 22 gauge on plastic reel. Recommended retail price 75p

A RANGE OF SOLDERS IN HANDY DISPENSERS.

REF. ALLOY SWG

4A 60/40 18 150 * Size 5 ustra- Savbit ted) 18 15p * 60/40 22 20p * 15

*Recommended Price

INVALUABLE FOR STRIPPING FLEX, THE NEW AUTOMATIC **OPENING BIB WIRE STRIPPER** AND CUTTER, easily



adjustable for all standard diameters. Plastic covered handles can also be used as wire cutter. Recommended retail price 50p



From Electrical and Hardware shops. If unobtainable, write to: Multicore Solders Ltd., Hemel Hempstead, Herts.


EX-RENTAL TELEVISIONS TWO-YEAR GUARANTEE

17" SLIMLINE £11.95

19" SLIMLINE 405/625 £29.95

Carriage and Insurance £1.50

FREE ILLUSTRATED LIST OF TELEVISIONS 17"-19"-21"-23" WIDE RANGE OF MODELS DEMONSTRATIONS DAILY



SPEAKERS 50np, $2\frac{1}{2}$ 8 Ω , 4° 10Ω BRAND NEW P. & P. 10np.

Transistors: Mullard matched output kit 37np. OC81D-2 OC81's, P. & P.

Translator Radio Cases: 25np each. Size $9\frac{1}{2}$ " \times $6\frac{1}{2}$ " \times $3\frac{1}{2}$ ". F. & P. 15np.

Ferrite Rods 17np: 6" and 7" complete with LW/MW Coils. P. & P. FREE.

PRESS BUTTON SWITCHING UNITS, 4 Banks 17np, 6 Banks 27np. P. & P. 5np.

TY TUBES REBUILT **GUARANTEED 2 YEARS**



£3.95 17" & 19"—£5.95, 23"—£6.45. 21" & 23"—£6.45. Exchanged Bowls. Carr. 60np.

(DUKE & CO. LONDON) LTD.

621/3 Romford, London, E12

Tel. 01-478 6001/2/3

COMPLET FOR ONLY

PREMIER STEREO SYSTEM "ONE" Consists of an all transistor stereo amplifier. Garrard 2025 T/C automanual record player unit fitted stereo mono cartridge and mounted in teak finish plinth with perspex cover and two matching teak finish loudspeaker systems. Absolutely complete and supplied ready to plug in and play. The 10 transistor amplifier has an output of 5 watts per channel with inputs for pick-up, tape and tuner also tape output socket. Controls: Bass, Treble, Volume, Balance, Selector. Power on off, stereo mono switch. Brushed aluminium front panel Black metal case with teakwood ends: Size 12 × 5½ × 3½in, high (Amplifier available separately if required £14.95 Carr. 40p.)

NOW AVAILABLE - MATCHING FM TUNER £22.05

PREMIER STEREO SYSTEM "TWO" As system 'ONE' above but with Garrard SP25.

PREMIER PRICE


£47 Carr.

MIDLAND AM/FM STEREO TUNER AMPLIFIERS

Two new all solid state receivers from Midland at economical prices. Beautifully styled in slimitue cabinets.



MODEL 19-520



MODEL 19-542

Specifications Semi conductors

Tuning range

Frequency response Power output

Inputs

Speaker impedance Controls

Function selector

PRICE

MODEL 19-520 MODEL 19-542

19 transistors, 12 diodes, 2 varistors FM 88-108 MHz FM Stereo Multiplex AM 535-1635 kHz AM 030-1630 KH Internal AM and external FM 50-17,000 Hz 2½ watts rms per channel (8 watts music power) Ceramio phono

4-8 ohm Power on/off, Volume, tone, balance, tuning, AFC, Stereo indicator

AM, FM, FM Stereo, Phone (Stereo Phono (Stereo indicator light)
15" x 8 4" x 34"

£30.45

Carr. & Ins. 50p

22 transistors, 12 diodes FM 88-108 mHz FM 88-108 mHz
FM 8tereo Multiplex.
AM 535-1605 kHz
Internal AM and
external FM
35-20,000 Hz
4 watte rms per
channel (18 watte
masic nower) music power)

Magnetic/Ceramic
phono and aux.

8 ohm
On/off, Volume, base
treble, balance,

tuning, AFC. Stereo indicator AM, FM, FM Stereo, Ceramic, Magnetic. Aux. 161" x 91" x 31"

£44

Carr. & Ins. 50p



E.M.I. 13×8in. HI-FI SPEAKERS

Fitted two 21in tweeters and crossover network. Impedance 8 or 15 ohm. Handling capacity 10W. Brand new.

£3.47 P. & P. 40p

VERITAS V-149 MIXER

Battery operated 4-channel audio mixer providing four separate inputs, Size 6 × 3 × 2in, suitable for crystal microphone low impedance microphone, with transformer, radio, tape, etc. Max. input 1-5v. Max. output 2-5v. Gain 6 dB. Standard jack plug socket inputs, phonophus output. Attractive teak wood grain finish case. ood grain finish case

MONO £3

STEREO £3.47 P. & P. 12p



HI-FI STEREO HEADPHONES

Designed to the highest possible standard. Fitted possible standard. Fitted 24in speaker units with soft padded car muffs. Adjustable headband. 8 ohms impedance. Com-plete with 6tt lead and stereo jack plug.

£2.47 P. & P.

STEREO STETHOSCOPE SET Lowimp. £1.25 P. & P. 10p. MONO STETHOSCOPE SET Low imp. 52p. P. & P. 10p.



FOCKET SIZE MULTI-TESTER With wide

FOCKET SIZE MULTI-TESTER With wide angle, jewelled meter movement, ceramic long-life, low-loss switching, tough impact resisting case. Sensitivity 20,000 ohms/volt D.C. 10,000 ohms/volt A.C. 19 Ranges: 0-5-25-50-250-500-2500 volts DC. 0-10-50-100-600-1000 volts AC. 0-50µA-2-5 mA-250 mA DC. 0-6000 ohms-6 megohms, 10µµi-0-001 mid-1 mid-20 to +22dB. Complete battery, test lead and instructions. **24.90** P. & P. 17p.


"VERITONE" RECORDING TAPE



SPECIALLY MANUFACTURED IN U.S.A. FROM EXTRA STRONG PRE-STRETCHED MATERIAL. THE QUALITY IS UNEQUALLED. TRNSILISED to ensure the most permanent base. Highly resistant to breakage, moisture, heat, cold or humidity. High polished splice free finish. Smooth output throughout the entire audio range. Double wrapped-attractively boxed. LP3 3° 250' P.V.C. 28p LP6 52' 1200' P.V.C. 62p TT3 3' 450' POLYESTER 37p DT8 52' 1200' P.V.C. 62p DT3 31' 600' POLYESTER 57p TT6 52' 2400' POLYESTER 21-12 DT3 31' 600' P.V.C. 42p SP7 7' 1200' P.V.C. 62p LP5 5' 900' P.V.C. 50p LP7 7' 1800' P.V.C. 75p DT5 5' 1200' POLYESTER 75p DT7 7' 2400' FOLYESTER £1-25 TAPE SPOLOLS 3' 10p, 5', 51', 7" 3p. TT7 7' 8600' POLYESTER £2-50

TAPE SPOOLS 2' 10p, 5', 5\frac{1}{2}', 7' 9p, TT? 7' 3600' POLYESTER Post and Packing 3' 5p, 5', 5\frac{1}{2}', 8p, 7' 10p. (3 reels and over Post Free).

50 Watt Public Address Amplifier MODEL PA-5000




A top quality amplifier giving 50 watts rms power output (80 waits peak), Incorporates 8 transistors and 4 silicon diodes (silicon output transistors). Inputs for 2 microphones each with individual volume controls, plus radio/aux input. Master volume control and Bass and Treble Controls. Well presented front panel for ease of operation, on/off power flick switch and pilot light. Output impedance 4/8/16 ohms. Mike 1 & 2 sensitivity 2mV (50Kohms). Radio/Aux 300mV (100Kohms). Frequency response 50-20,000 Hz. Fused output and thermal overload protection. A.C. Maine 220-250v, 50/60 Hz, Size 131" × 9" × 5"

PREMIER PRICE

P. & P. 50p

SPECIAL OFFER!



GARRARD SP25 MK II
SINGLE RECORD
PLAYER PITTED
GOLDRING 850
MAGNETIO STEREO
CABTRIDGE COMPLETE IN TEAK
PLINTH WITH RIGID
PEESPEX COVER.

Total list price over £24, PREMIER PRICE

£18.90 P. & P.50p.



TAPE CASSETTES C60 (60 min.) 37p \$1.05 C90 (min.) 62p \$1.80 C120 (min.) 87p \$2.55 P. & P. 5p.

All cassettes can be supplied with library cases at 3b. extra each

10 & 23, TOTTENHAM COURT ROAD, LONDON, W.1 TEL: 01-636 3451/2639 HEAD OFFICE & MAIL ORDER DEPT. 23, TOTTENHAM CT. RD. TEL: 01-636 3451



DISCOSOUND



DISCOSOUND 40 PRE-AMP

The Discosound 40 offers the same specification as the D.J. Disco Amp without the power output stage. Size $16in \times 7in \times 7in$. Self powered and ideal for use with the Discosound 100 Power Amplifier below and one of the outstanding features is that it is capable of running ten of these Power Amplifiers (Total 1,000W).

PRICE £40.50 inc. P & P.

DISCOSOUND 100 POWER AMPLIFIER



A 100W RMS (8 Ohms) High Fidelity power Amplifier which utilises all silicon transistors of modular construction and features full automatic overload protection against short or open circuits. Frequency response 20-20,000Hz±2dB. The High output is ideally suited for discotheques, groups, clubs, etc., or anywhere where reliability and quality are required. This unit is the companion model for use with our control pre-amp Discosound 40, or can be used with any other high quality pre-amp control unit. Completely built and tested on steel Chassis.

PRICE £49.50 inc. P & P.

DJ70S INTEGRATED MIXER-AMPLIFIER



One of the finest units available on the market today, regardless of price. The front end of the unit consists of a four channel mixer with separate inputs and volume controls, plus a separate bass, treble and master volume control. One of the main features of this remarkable amplifier is its elaborate protection against short and open circuit and we can guarantee that it is virtually indestructible. Allied to this is its very high power output (70W R.M.S.), a frequency response (30-20,000Hz±3dB) that is superb, and distortionthat is well below 1% even at full output. The unit is suitable for use with discotheques, groups, P.A., clubs, etc., or anywhere that high quality high output is required. Size: 15½in×5in×6in.

PRICE £63.00 inc. P & P.

Also available DJ105S 30W PA Amplifier. Similar specification to above.

PRICE £41.00 inc. P & P.

For full details of these and all Discosound Products write direct to:-

DISCOSOUND,

122 BALLS POND ROAD, LONDON, N.1. Telephone: 01-254 5779

Full money back guarantee if returned within 10 days.

All Discosound Products are guaranteed for 12 months.

Demonstrations given at any time.

VALVES

SAME DAY SERVICE NEW! TESTED! GUARANTEED

SETS 1R5, 1R5, 1T4, 3S4, 3V4, DAF91, DF91, DK91, DL92, DL94. Bet of 4 for \$1.02, DAF96, DF96, DK96, DL96, 4 for \$1.45.

* * 600	1,075	25U4GT	-57.	DL92	-28.	EL500	-82.	PCL83	-60 i	UBC41	-52
1A7GT		30C1		DL94		EM80	-41	PCL84	-37	UBF80	-84
1H5GT 1N5GT		30C15		DL96	-36	EM81		PCL85	-45	UBF89	-33
1R5	-28	30C17		DY86	-28	EM84	-83	PCL86	-41	UCC84	-85
185	-21	30C18		DY87.	28	EM87	-37	PCL88	•72	UCC85	-36
	-16	30F5		EABC80	-32	EY51	-38	PCL800	-77	UCF80	-36
1T4 384	-28	30FL1		EAF42	-50	EY86	-32	PENA4	-42	UCH42	-62
3V4	-37	30FL12		EB91	-11	EZ40	-43	PEN360	-70	UCH81	•32
5Y3GT		30FL14	-72	EBC33	-40	EZ41		PFL200	-58	UCL82	-35
5Z4G	-87	30L1	32	EBC41		EZ80	-23	PL36	-48	UCL83	-55
6/30L2		30L15		EBC90		EZ81	-24	PL81	-46	UF41	-62
6AL5	-11	30L17	-78	EBF80		GZ32	-48	PL81A	-51	UF89	-88
6AM6	-13	30P4	-65	EBF89	-81	GZ34	-48	PL82	-80	UL41	-60
6AQ5	-26	30P12	-77	FCC81	-18	KT41		PL83	-35	UL44	£1-00
6AT6	-22	30P19		ECC82	-23	KT61	-48	PL84	-32	UL84	-35
6AU6	-22	SOPL1		FCC83	-35	KT66	.83	PL500	-65	UM80	-25
6BA6	-22	30PL13		ECC85		LN319	-63	PL504	-67	UM84	-22
6BE6	-23	30PL14		1:CC804		LN329	-72	PL508	21-17	UY41	-41
6BJ6	-42	30PL15	-72	ECF80	-30	LN339	-63	PM84	-87	UY85	-28
6BW7	-60	SELECT		BCF82	-80	N78	-87	PX25	£1.17	VP4B	-77
6CD6G		35 W 4		10CH35	-30			PY32	- 55	W119	-35
6F14	-45	35Z4GT	-25	18CH42	-63	PABC80	-85	PY33	-55		-22
6F23	-78	807	-45	ECH81	+28	PC86	-51	PY81	-28	Transi	stors_
6F25	-62	6063	-62	33CH83	-41	PC88	-51	PY82	-26		-17
6K7G	-12	AC/VP2	-77	ECH84	-37	PC96		PY83	-28		-18
6K8G	-17	AZ31	-47	ECL80	-35	PC97		PY88	-84		-87
68L7G	T 27	B849	-65	ECL82		PC900	-87		-87		-20
6V6G	-17	B729	-62	ECL86	-40		-32		-37		-20
6V6G7	-32	CCH35	-67	EF39	-23	PCC85	-30		-32	AF117	-20
6X4	-23	CL33	-92		-58		-45		-65		-48
6X5G7	F -28	CY31	-33	EF80	-24	PCC89	-47		-68	AF125	-17
10F18	-35		-86	EF85	-81		-51		-65	AF127	-17
10P13	-60		-21	EF86	-31		-65		-68		-25
	£2.25		-36	EF89	-,26		-32		-85		-12
12AT7			-38		-13		-82		-24		-12
12AU6			-18		-28		-47		-62		-12
12AU7			-36			PCF800	-67		-42		-12
12AX			-22	EH90		PCF801	.83		-72		-12
19BG6			-87		-48		+45		-52		-12
20F2	-67		-28	EL34	-47		-67		-72		
20P3	-85		-42		-55		-60		-98		.12
20P4	-92		86			PCF808	-72				
25L6G	T 25	DL35	-25	EL90	-26	PCL82	•30	UAF42	-51	'OC170	-22

READERS RADIO

85 TORQUAY GARDENS, REDBRIDGE, ILFORD, ESSEX. Tel. 01-550 7441.

Postage on 1 valve 5p, on 2 or more valves 3p per valve extra. Any parcel insured against damage in transit 3p extra.



ALPHA-ARENA • TELETON • H L • A M G • KOSS • APOLLO • SHURE • CELESTION

· LEAK · SINCLAIR · WHARFEDALE · TRIO · LUXOR · PICKERING · PHILIPS WHY PAY MORE? ALL GOODS ARE BRAND NEW & FULLY GUARANTEED FOR 12 MONTHS



TURNTABLES p.p. 60p TURNTABLES 9.p. 80p GARRARD 5100 with Cartridge ... £7.97 GARRARD 2025 TC with Sonatone 9TAHC Diamond Cart ... £8.50 GARRARD 3000 with Sonatone 9TAHC Diamond Cart ... £9.50 GARRARD A70MKII £10.97 GARRARD SP25 MK3 £10.97 GARRARD SP25 MK3 £10.97 GARRARD SL72B £25.00 GARRARD SL72B £25.00 GARRARD SL75B £27.97 GARRARD SL75B £27.97 GARRARD SL95B £30.00 THORENS TD125 £81-00

PICK UP ARMS pp. 35p	11
SME 3009/S2	£25.50
SME 30012/S2	£27.50
GOLDRING LENCO L69	£6 -75

STEREO AMPLIFIERS p.p. 50p	
H.L. SA707 with Scratch Filter	£19.00
METROSOUND ST20	£27.75 £20.97
TELETON SAO208	£18.97
SINCLAIR 3000	£35.00
SINCLAIR PRO 60/2 Z30/PZ5	£15.97
TELETON SAQ 5015	£34 -97 £87.00
ARMSTRONG 521 (Teak cased)	£43.50

TUNER AMPLIFIERS pp. 75p	11 -(
TELETON MX990 WITH SPKS	£48.50
TELETON R800 WITH SPKS	£47.50
TELETON CRIOT WITH SPKS	£29.00
TELETON TFS50	£53.50
TELETON R4200	£33.00
TELETON F2000	£31.00
TELETON 7AT1	£81.00
TELETON R4300	£40.00
TELETON F2300	£40.00
TELETON CR55	690,00
TELETON 10AT1	£105.00
TELETON 7AT20	£.78.00
PHILIPS RH781	£54.00
A.M.C.7500 7 x 7 VHF	£31.00
MICCARD 19.342 AM-FH MPA	£31.00

TUNERS p.p. 50p	11
TELETON GT101	£32.97
TELETON STO 201X	£28.00 £38.97
SINCLAIR 2000	£19.00
SINCLAIR PRO.60	£20.50 £47.00

SUPERB PLYNTHS AND COVERS as illustrated

Suitable for Garrard AT60, SP25, 2000, 2500, 3000, 3500, 5100, 2025, 1025, SL65B and B.S.R. McDonald range. Superbly finished plynth, ready cut for use (fully assembled). Complete with tinted perspex cover. This unit is finished in Teak polish and will blend in any home. Please state deck

when ordering.
SUPERIOR PLYNTHS AND COVERS for Garrard AP75, AP76, SL72B, SL75B and SL95B £4.95+i60p p & p (Recommended list price £10-00).

(£3-50 Plus 50p P & P)

A COMPLETE STEREO SYSTEM FOR



ITS PERFORMANCE CAN BE COMPARED WITH EQUIPMENT COSTING AT LEAST £130 THE APPOLLO 100% MADE IN ENGLAND

This modern compact unit has been specially designed to give the maximum stereo performance in your home. Slenderly designed, the unit employs the latest Garrard 2025TC record deck which enables you to play your records manually or allow the machine to auto-change up to eight records automatically. The Garrard record deck is fitted with a cue and pause control which allows you to manoeuvre the arm of the deck to any chosen track of your record. Also used is a locking device to prevent the arm from moving whilst unit is in transit.

is a locking device to prevent the arm from moving whilst unit is in transit. The amplifier used in this unit will give a true 5 watts (R.M.S.) per channel with maximum performance of base and treble. The controls are of a simple nature and allow you to adjust the balance of sound through each speaker, also the volume required, bass and treble. The two speaker systems supplied with this audio unit are designed to give the best possible sound reproduction, the twin cone base unit will give a good bass response and the parasitic tweeter employed will clarify the high notes in your listening pleasure. Finished in teak, this Hi-Fi compact unit will blend into any modern home and give you hours of listening pleasure in true sterso. 12 months guaranteed SPECIFICATION. Deck—Garrard 2025TC. Cartridge—Garrard G.C.538 with sapphire stylus. Output 5 watts (S.M.S.) per channel. Frequency: 40Hz to 20,000Hz. Speakers: Apolio 66 Three-way general purpose 15-16 ohms. 6" Twin cone base unit: 2½" Parasitic Tweeter: LC Crossover; Sultable acoustic padding. Finish: Polished teak plinth and speaker cabinets: Charcoal tinted Perspex cover; Unit finished silver and black. Size: Unit 14½" x 12½" x 7½". Speakers 14½" x 8" x 6½".

CARTRIDGES (p. & p. 121p.)	
GOLDRING G850	£4 20
GOLDRING G800	£6-99
GOLDRING G800 suner E	£11.00
SONOTONE STAHC	£2.35
SHURE M3d	€4 -95
SHURE M445/7/c SHURE M55	£7 -20 £9 -20
SHURE M75E/11	£15-00
We have the complete SHURE range in	n stock.

SCOOP BUY SMC-101 MOVING MAGNET STEREO CARTRIDGE. PRICE: £3 -25.

MCI-3 HIGH FIDELITY STEREO MOVING MAGNET CARTRIDGE. PRICE: £8 .00.

For complete specification on the above see our March Issue, Page 889.

SPECIAL OFFERS SPEAKERS

Wharfedale — Denton — Triton — Melton — STE — MA. Full range in stock at UP TO 50% DIS-COUNT FOR PERSONAL CALLERS ONLY.

HEADPHONES

For 1 month only we offer 25% OFF, list price of all KOSS models.

Example: PRO4AA. List price £28-00.

OUR PRICE £21-00 plus 37p p. & p.

SAVE OVER 30% ON A COMPLETE SYSTEM

L	lat Price
GARRARD SP 25 MK III	£16-45
PLINTH AND COVER	£6-00
G800 CARTRIDGE	£13-00
HL AUDIO SA 707	£27-00
2 APOLLO 8 SPEAKERS	£27 -50
	£90.0E

OUR PRICE £56-94 + £2-50p. p. & p.

MANY OTHER BARGAINS IN STOCK FOR PERSONAL CALLERS DURING WEEK.

WHY PAY MORE—APOLLO 3-WAY SPEAKER SYSTEMS

The Systems are housed in handsome Slim-Line Cabinets of Modern Design, finished in Polished Teak with Padded Front Panel covered in I.C.I. Vynair Grille.

The APOLLO 3-WAY SPEAKER SYSTEMS are designed and built on the infinite Baffie Principle and are completely Airtight and fully padded to damp out any Panel Resonance. Polished on all sides they can be used either vertically or horizontally and are ideal for Shelf or Wall Mounting.

Below are just a few from the APOLLO comprehensive range starting with:

APOLLO-15 3-WAY SPEAKER SYSTEM Impedance 8 ohms. Power Handling 15 watts. RMS (30 watts peak). Frequency Range: 35 to 18,000Hz. Colour: Teak. Size 21 x 15 x 7½in. PRICE £18 50 each (p. & p. £1 -00).

THE APOLLO-10 3-WAY SPEAKER SYSTEM employs a specially designed 10in. Bass Unit which has a high efficiency Anisotropic Ferrite Magnet and two 4in. Treble Units and LC

Crossover Network. Specification: Impedance 4-8 ohms (15-16 ohms to order). Power Handling 10 watts RMS (20 watts peak). Frequency Range 50 Hz to 18,000 Hz. Size 21 x 11½ x 9½. Finish: Polished Teak.

OUR PRICE £13.47 each (65p. p. & p.).

APOLLO-8 3-WAY SPEAKER SYSTEM As above but 7 watts RMS (14 watts peak), F.R. 55 to 18,000 Hz. Size 20 x 12 x 8in. £10-12 each (50p p. & p.).

APOLLO-66 3-WAY SPEAKER SYSTEM As above but 5 watts RMS (10 watts peak). F.R. 75 to 18,000 Hz. Size 144-x 8 x sin. PRICE £6.97 each (37)p p. & p.).

PERSONAL CALLERS WEL-COME. We are always available to advise on the best system to suit your need and pocket.

OUR OWN CAR PARK (at rear)

You have no parking problems when you pay us a visit.

UNBEATABLE VALUE
The largest and best quality range
of stock at LOWEST POSSIBLE
PRICES is usually available.

The prices shown are current at the time of going to press but are liable to alteration. They supercede any previous offer.

Send Postal Orders, Money Orders, Cheques, etc. to

For information only send stamped addressed envelope

AUDIO SUPPLIES (PW4) 50 STAMFORD HILL LONDON, N.16 (The A.10) Open 9.30 a.m.—6 p.m. Monday to Saturdays. EASY TO FIND. 50 yards from (B.R.) Stoke Newington Station. 67, 149, 247, 76, 243 Buses pass our door. Tel: 01-806 3611

NOTE: Personal callers please note that cheques are only accepted if accompanied by a bank cheque card. (NOTE: NOT BARCLAY CARDS)

The Gerr



Adler Story.

Once upon a time Gerry Adler worked a 25 hour day making and selling valve filament testers. And very efficient they were too.

But at that time the Japanese could make them for about half the price, and sent Gerry one to prove it. It was as good as the ones he was making, so he sold it. And every other one he could get into

the country.

After a time Gerry decided to go one step further. He designed some electronic equipment and had it built to his specification in Japan. Then he sold it here under the brand name 'Eagle'. Nothing particularly remarkable about that. But Gerry couldn't stand the idea of a barrier between him and his manufacturers. So he went to Japan. He poked his nose into all the electronics factories to find out how the Japanese worked. And when he got back he started to learn Japanese, and to study their history, culture and way of life. That way he had fewer communication problems and could get what he wanted.

That's what matters to Gerry. He's very fussy about what goes out under the Eagle banner. Because Eagle aren't in the filament testing business any more. They make just about everything electronic: amplifiers, test equipment, PA systems, intercoms, old uncle substation and all. Eagle is now twelve years old, and has opened offices in New York, Tokyo and

Brussels.

This isn't just so much chest expansion on Gerry's part. He puts his money where his mouth is. If you think one of his products is not as good as a rival's, or it's faulty, or it's not all it should be, Gerry wants to know.

So write to him personally. He'll do something about it. He wants to make sure the Gerry Adler story has a happy

ending.

Eagle International we don't stand still.

Coptic Street, London WC1A 1NR. Telephone 01-636 0961



24kW FAN HEATER

Three position switching to suit changes in the weather. Switch up for full heater (2½ kW), switch down for half heat (1½kW), switch central blows cold for summer cooling—adjustable thermostal acts as auto control and safety cutuat. Complete kit \$3.75. Post and ins. 38p.

12 VOLT BATTERY CHARGER

Made in Japan, this is very small and neat, Regular use will keep your car battery in good trip throughout the winter. Silly price 21-25 plus 23p postage and insurance.

QUICK CUPPA
Mini Immersion Heater, 350w.
200/240v. Boils full cup in about
two minutes. Use any socket or
lamp holder. Have at bedside.
for tes, baby's food, etc. £1.25, post
and insurance 14p. 12v. car model
also available £1.

PLINTH AND COVER

Suitable for most auto-changers, teak base with tinted perspex cover \$4.25 plus \$3p postage.

THYRISTOR LIGHT DIMMERS

Will dim incandescent lighting up to 600 watts from full brilliance to out. Assembled and wired ready to install 23,

AUTO ELECTRIC CAR AERIAL

With dash board control switch extendable to 40° or fully retracted Suitable for 12V positive or Neg. carth supplied complete with fitting instructions and ready wired dash board switch £5.95 plus 25p. p. & p.

COMPUTER TAPE

2,400 ft. of the best magnetic tape money can buy. Made by E.M.L., lin. wide almost unbreakable and on a 10-jin metal computer spool. Users have claimed successful results with video as well as sound recordings £1 plus 33p post. Cassette to hold spool 50p extra.



HORSTMANN "TIME AND SET" SWITCH (A 15 amp Switch). Just the thing if you want to come home to a warm house without it costing you a fortune. You can delay the switch on time of your electric fires, etc., up to 14 hours from setting time or you can use the switch to give a boost period of up to 3 hours. Equally suitable to control processing. Regular price probably around £5. Special suip price £1.50, p. & ins. 23p.

HOUR MINUTE TIMER
Made by famous Smiths company, these have a large clear dial, size 4½ x 3½, which can be set in minutes up to I hour. After preset period the bell rings, Ideal for processing, a memory jogger or, by adding simple lever, would operate micro-switch £1-15.

. EG

THE FULL-FI STEREO SIX

The amplifier

The amplifier sensation of the year you will be amazed at the inliness of reproduction and at the added qualities your records or tuner will reproduce. Built into metal cabinet elegantly styled in simulated teak finished into metal cabinet elegantly styled in simulated teak finished to the two channels. The amplifier is ideal for use with normal pick-ups and tuners, it has a double wound mains transformer and ganged volume and tone controls—also switching for Mono to Stereo, tuner or pick-up. Other controls include "treble lift and cut", "balance" and separate mains on/off switch.

EXAMDARD WAFER SWITCHES

-24					Size		fer—si			
- Marie (1994)	-			act, sta		1" spin	dle 2".	, long-	-with I	ucking
19 10 a				ier and						
Nutrif		11	3	4	5	6	8	9	10	12
Poles		way	way	way	Way	way	way	way	way	way
1 pole		33p	33p	33p	33p	33p	33p	33p	33p	33p
2 poles	* *	83p	23p	33p	33p	33p	33p	33p	55p	550
3 poles		33p	33p	33p	33p	55p	55p	55p	75p	75p
4 poles		33p	33p	33p	55p	55p	55p	55p	95p	95p
# poles	1 "	83p	33p	55p	55p	75p	75p	75p	£1-15	£1·15
6 poles		33p	55p	65p	, 55p	75p	750	75p	£1.35	£1.35
7 poles		55₽	550	55p	75p	95p	95p	95p	£1-55	£1.55
6 poles		55p	55p	อีอีจ	755	95p	95p	95p	21-75	£1.75
9 poles		55p	550	76p	75p	£1-15	£1.15	£1-15	\$1.95	£1.95
10 poles		55p	55p	75p	95p	£1-15	£1.15	£1-15	£2-15	£2·15
11 poles		55p	75p	75p	95p	£1-35	£1-35	\$1.85	£2-85	£2-35
12 poles		65p	75p	75p	95p	£1.35	£1.85	£1-35	\$2.55	£2.55
	-	-	-	-						

Where postage is not stated then orders over £5 are post free. Below £5 add 20p Semi-conductors add 5p post. Over £1. post free, S.A.E. with enquiries please-

SPARTAN Portable RADIO

Long and medium wave, 7 translator, size 6in. X 4in. XII in. with larger 4in. x I in. with larger than usual speaker giving than usual speaker giving very good tone. Built-in ferrite aerial and telescopic aerial for distant stations. A real bargain complete with leather case, carry sling, earling and case 23.75 plus 25p post and ins.

MULTI-SPEED MOTOR

Replacement in many well known food mixers. Six speeds are available, 500, 850 and 1100 r.p.m. from either or both of the vion sockets (Where the beaters

nyion socketa (Where the beaters of the food mixers normally go) and 8,000, 12,000 and 15,000 r.p.m. (ideal polishing speeds) from the main drive shaft. Very powerful and useful motor size apportain. diameter, 5in. long. Price 90p plus 23p, p. & ins, 12 or more post free.

MAINS OPERATED CONTACTOR

220/240v. 50 cycle solenoid with laminated core so very silent in operation. Closes 4 circuits each rated at 10 amps. Extremely well made by a Extremely well made by a German Electrical Company. Overall size 2} × 2 × 2in.



DOUBLE ENDED MAINS MOTOR

On feet with holes for screw down fixing. To drive models, oven, blower heater, etc. 50p each, plus 18p post and insurance, 6 or more post



0.005mFd TUNING CONDENSER

Proved design, ideal for straight or reflex circuits 13p each, £1-29 dox.



P. & P. 88b

ELECTRONICS (CROYDON)

Dept PW 266 London Road, Croydon CRO-2TH Also 102/3 Tamworth Road, Croydon

BOOKS FOR RSGB YOU

AMATEUR RADIO CALL BOOK

1971 edition

Includes details of new callsigns issued by MPT up to 31 August 1970, and more than 2,100 changes of address compared with the 1970 edition. 128 pages, including 14 pages of valuable supplementary infor-52p post paid mation.

AMATEUR RADIO TECHNIQUES

By Pat Hawker, G3VA

Third edition. A source of many useful circuits and aerials incorporating the latest amateur techniques. Contains 208 pages and nearly 500 diagrams.

£1.13 post paid

A GUIDE TO AMATEUR RADIO

By Pat Hawker, G3VA

Fourteenth edition. 100 pages.

The latest edition of this indispensable aid to all who want to know more about amateur radio. Designed to assist the newcomer to this unique hobby. Revised and expanded. 47p post paid

These are three of a complete range of technical publications, log books and maps, all obtainable from:

RADIO SOCIETY of GREAT BRITAIN

35 DOUGHTY STREET, LONDON, WC1N 2AE

STIC BARGAIN OFFER!

Transistorised Stereophonic High Fidelity AM/FM Tuner Amplifier System.



This system includes this elegantly styled solid state Teak finished cabinet tuner/amplifier. Covering VHF/FM. Medium and long wavebands. The latest 4 Speed 8.S.R. Mono/Stereo record changer with 2-10in. x 6in. matching elliptical speakers. A complete Hi-Fi Stereo Radiogram at less than half normal price. SPECIAL OFFER

Easily fitted no technical knowledge necessary.

Credit Terms avail-able. First monthly payment of £5-83 fol-lowed by 9 monthly payments of £4-95. Total Credit Sale Price £49-50, Send £5-83 today able.

FABULOUS VALUE

Transistorised Stereo Hi-Fi Record Player Build your own Hi-Fi Record Player with the Serenade fully tran-sistorised amplifier which comes complete with 2-10in. x 6in. speakers and the latest 4 Speed BSR Speed Stereo/Mono Record Changer.

Credit terms lst monthly payment £4.26 fol-100 P. & P. lowed by 9 monthly payments of £3.38 (Total 88p c/s price £33.08), Send £4.26 today. EASY TO INSTALL NO TECHNICAL KNOWLEDGE REQUIRED. CALLERS WELCOME

Post coupon NOW for ... FREE leaflets

PLEASE SEND ME FREE DETAILS OF YOUR RANGE Name AddressP41

|LEWIS radio | 100, Chase Side London N.14 | Tel: 01-886 3733/9666

ELECTRIC CLOCK WITH 25 AMP SWITCH

WITH 25 AMP SWITCH
Made by Smith's, these units are
as fitted to many top quality
cookers to control the oven. The
clock is mains driven and frequency controlled so it is extremely accurate. The two small
dials enable switch on and off
times to be accurately set. Ideal
for switching on tape recorders. Offered at only a
fraction of the regular price—new and unused
only £2, less than the value of the clock alone—
post and insurance 14p.

FLUORESCENT CONTROL KITS

FLUORESCENT CONTROL KITS
Each kit comprises seven items—Choke, 2
tube ends, starter, starter holder and 2 tube
elips, with wiring instructions. Suitable for
normal fluorescent tubes or the new "Grolux"
tubes for fish tanks and indoor plants. Chokes
are super-silent, mostly resin filled Kit A
—15-20 w. £1 Kit B—30-40 w. £1 Kit
C—80 w. £1-20. Kit E—65 w. £1-20. Kit K
for 8ft. 125 w. tube £1.75. Kit MF1 is for
6in., 9in. and 12in. miniature tube £1.
Kit MF2 for 21in. 13 w. miniature tube £1.
Postage on Kits A and B 23p for one or two
kits then 23p for each two kits ordered.
Kits C, D and E 23p on first kit then 18p
for each kit ordered. Kit MF1 18p on first kit
then 15p on each two kits ordered.

BLANKET SWITCH

Double pole with neon let into side so luminous in dark, ideal for dark room light or for use with waterproof element, new plastic case 30p each. 3 heat model 40p.

BLANKET SIMMERSTAT

Although looking like, and fitted as an ordinary blanket switch, this is in fact a device for switching on for varying time periods, thus giving a complete control from off to full heat. Although suitable for controlling the temperature of any other appliances using up to 1 amp. Listed at 21.40 each we offer these while our stocks last at only 65p, each.

Glass encased, switches operated by external magnet—gold welded contacts. We can now offer

magnet—gold welded contacts. We can now offer \$ types:

Miniature. Iin. long × approximately †in. diameter. Will make and break up to †A up to 300 volts. Price 13p each. £1.20 dozen.

Standard. 2in long × 3/16in. diameter. This will break currents of up to 1A, voltages up to 250 volts. Price 10p each. 90p per dozen.

Fiat. Fiat type, 2in. long, just over 1/16in. thick, approximately †in. wide. The Standard Type flattened out, so that it can be fitted into a smaller space or a larger quantity may be packed into a square solenoid. Rating 1 amp 200 volts. Price 30p each. £3 per dozen.

Small ceramic magnets to operate these reed switches 9p each. 90p per dozen.

HIGH CAPACITY ELECTROLYTICS

HIGH CAPACITY ELECTROLYTICS

HIGH CAPACITY ELECTROLY
Brand new, not ex-equipment.

100 mf.d 25v., 6p each. 60p doz.

250 mfd. 50v., 16p each. 21.65 doz.

400 mfd. 40v., 22p each. 22.30 doz.

500 mfd. 25v., 18p each. 21.80 doz.

500 mfd. 25v., 18p each. 21.80 doz.

500 mfd. 50v., 23p each. 24.50 doz.

1000 mfd. 50v., 23p each. 24.50 doz.

1000 mfd. 12v., 15p each. 21.50 doz.

1000 mfd. 12v., 15p each. 21.50 doz.

1000 mfd. 64v., 37p each. 24.60z.

1000 mfd. 50v., 23p each. 22.95 doz.

1000 mfd. 6v., 23p each. 23.95 doz.

10,000 mfd. 5v., 23p each. 25.05z.

10,000 mfd. 15v., 43p each. 24.50 doz.

10,000 mfd. 15v., 43p each. 24.50 doz.

10,000 mfd. 15v., 22p each. 25.00z.

10,000 mfd. 15v., 22p each. 25.00z.

10,000 mfd. 15v., 22p each. 25.00z.

10,000 mfd. 18v., 42p each. 24.50 doz.

10,000 mfd. 18v., 42p each. 24.50 doz.

10,000 mfd. 18v., 42p each. 25.00z.

10,000 mfd. 18v., 42p each. 25.00z.

3 amp 12v Battery Charger Kit—comprising 230/40 mains transformer with 3 amp secondary and 3 amp rectifier £1·15 plus 23p post.

12 volt 1;v amp Power Pack. This comprises double-wound 230/240V mains transformer with full wave rectifier and 2000 m/f/d/smoothing. Price 21-40.

Sonotone Stereo Cartidge, Turnover type, ret. No. 19 Tl. This fits most British pick-ups and is a really excellent reproducer. Limited quantity, \$1.5 amp 3 pin Sockets, These are always good clock, you never know when you will need some. Famous make, brown bakelite, standard size, 12 for 65p pits 23p post. you never known make, brown blue 23p post.

Ditto but with switch. 12 for £1 plus 23p post-13 amp sockets, fush mounting. Bakelite, cream-less switch. 6 for £1.

less switch. 6 for £1.

Bakelite Panels, many thicknesses. We have just taken delivery of approximately 10 tons of bakelite in varying thicknesses from 2in. to a few thou. If you have a need for any of this then we would be glad to supply. The thickest is very heavy and could be used, for instance, as a bed for a motorised unit. Medium thickness is useful for front panels of instrument, etc., etc. Cut to your size price is 30p per lb. plus 30p cutting charge plus carriage. 2 amp 3 pin Switched sockets for surface mounting, brown bakelite. Made by famous maker, 13p each or £1-20 dozen. or \$1.20 dozen.

100 Assorted Silicon Rectifiers G.P. and switching diodes. Small and very small sizes. A real saip for experimenters, 65p per 100.

20 AMP ELECTRICAL, PROGRAMMER

Learn in your sleep: Have Radio playing and kettle boiling as you awake—switch-on lights to ward off intrucers—have warm house to come home to. All these and many other things you can do if you invest in an Electrical Programmer. Made by the famous Smiths Instrument Company. This is essentially a 230/240 voit mains operated Clock and a 20 amp Switch, the switch-off time of which can be delayed up to 12 hours (continuously variable not stepped). Similarly the switch-on time can be delayed. This is a beautiful unit, size 5½ × 3½ × 2½m, deep, Metal encased, glass fronted with chrome surround. Offered at \$2.40 plus 23p postage and insurance.

HI-FI SPEAKERS (15, 30, 40 & 100W)

FULL F112 INCH LOUDSPEAKER. This is undoubtedly one of the finest loudspeakers that we have ever officred, produced by one of the country's most famous makers. It has a die-cast metal frame and is strongly recommended for Hi-Fi load and Ehythm Guitar and public address. Flux Density 11,000 gauss—Total Flux 44,000 Maxwells—Fower Handling 15 watts R.M.S. Cone Moulded fibre—Freq. response 30-10,000 c.p.s.—Specify 3 or 15 ohms—Mains resonance 60 c.p.s.—Chasis Diam. 12in.—12in.

over mounting lugs—Baffie hole 11in. Diam.—Mounting holes 4, holes—jin. diam. on pitch circle 11jin. diam.—Overall height 5jin. A £6 speaker offered for only £4 plus 37p p. & p. 12in. 40 watt £7 carr. 43p. 15in. 25 watt £8 carr. 53p. 18in. 100 watt £19-50 carr. £1-50.

INTEGRATED CIRCUIT BARGAIN

A parcel of integrated circuits made by the famous Plessey Company, A once-in-a-lifetime offer of Micro-electronic devices well below cost of manufacture. The parcel contains 5 ICs all new and perfect, first-grade device, definitely not sub-standard or seconds. 4 of the ICs are single sillcon chip GP amplifiers. The 5th is a monolithic NPN matched pair. Regular price of parcel well over 25. Full circuit details of the ICs are included and in addition you will receive a list of many different ICs available at bargain prices 5!- upwards with circuits and technical data of each. Complete parcel only 21 post paid. DON'T MISS THIS TERRIPIO BARGAIN.

Made by Smiths, these are AC mains operated, NOT CLOCKWORK. Ideal for mounting on rack or shelf or can be built into box with 13A socket. 2 completely adjustable time periods per 24 hours, 5 amp changeover contacts will switch circuit on or off during these periods. \$2.50 post and ins. 23p. Additional time contacts 50p pair

4444331

00000000

SA W

DISTRIBUTION PANELS

Just what you need for work bench or lab.

4 × 13 amp sockets in metal box to take
standard 13 amp fused plugs and on/off switch with neon warning light. Suppled
complete with 7 feet of heavy cable. Wired up ready to work, \$2 less plug
\$2.25 with fitted 13 amp plug; \$2.40 with fitted 15 amp plug, plus \$39 P. & L.

BARGAIN OF THE YEAR.

7 transistor Keychain Radio in very pretty ease, size 2½ x 2½ x 1½in.—complete with soft leather zipped bag. Specification:—Circuit: 7 transistor superheterodyne.
Prequency range: 530 to 1600 Ke/s. Sensitivity: 5 mv/m. Intermediate frequency:
465 Ke/s or 455 Ke/s. Power output:
40mW. Antenna: ferrite rod. Loudspeaker:
Permanent magnet type.
In transit from the East these sets suffered slight corrosion as the batteries were left in them but when this corrosion is cleared away they should work perfectly—offered without guarantee except that they are new. Price only 21-25 less batteries plus 13p. post 6 for £7 post free. Pair of rechargeable batteries and charger £5p.

MICROSONIC KEYCHAIN RADIO

4 AMP VARIAC CONTROLLERS

With this you can vary the voltage applied to your circuit from zero to full mains without generating undue heat. One obvious application therefore is to dim lighting. Ex equipment but little used-as good as new offered at approx. half price. \$5 plus 75p. post and ins.

19 PIECE SOCKET SETS

Complete with wall or bench rack. Most useful sizes from † * to † * 80p plus 23p post and insurance.

HONEYWELL PROGRAMMER

This is a drum type timing device, the drum being calibrated in equal divisions for switch setting purposes with trips which are infinitely adjustable for position. They are also arranged to allow 2 operations per switch per rotation. There are 15 changeover micro switches each of 10 amp type operated by the trips thus 15 circuits may be changed per revolution. Drive motor is mains operated 5 revs per min. Some of the many uses of this timer are Machinery control, Boiler firing, Dispensing and Vending machines, Display lighting animated and signs, Signalling, etc. Price from makers probably over £10 each. Special snip price £5.75 plus 25p post and insurance. Don't miss this terrific bargain.

Where postage is not stated then orders over £5 are post free. Below £5 add 20p. Semi-conductors add 5p post. Over £1 post free. S.A.E. with enquiries please.

Mains Connector

Mains Connector
A quick way to connect
equipment to the mains
safely and firmly—L, N,
and E, coded to new
colour scheme; disconnection by plugs prevents
accidental switching on:
has sockets which allow
insertion of meter without disconnection; cable
intets firmly hold one hair wire on up to four
7.029 cables, 65p each.

DRILL CONTROLLER

Electronically changes speed from approximately 10 revs, to maximum. Full power at all speeds by finger-tip control. Kit includes all parts, case, everything and full instructions. £1:50 plus 13p post and insurance. Made up model also available, £1:90 plus 13p post & p. CONTROL DRILL SPEEDS

BALANCED ARMATURE UNIT

500 ohm. operates epeaker or micro-phone, so useful in intercom or similar circuits. 33p ca. 25.30 doz.



FROM THERMAL RUNAWAY OR OVER - HEATING: Thyristors, rectifiers, transistors, etc., which use heat-sinks can easily be protected. Simply make the contact thermostat part of the heat sink. Motors and equipmake the contact thermostates in strategic spots on the casing. Our contact thermostat has a calibrated dial for setting between 90deg. to 190 deg. F. or with the dial removed range setting is between 80 to 800deg. F. Price 50p.

THERMOSTAT WITH PROBE

This has a sensor attached to a 15A

attached to a 15A
switch by a 14n.
length of fexible
capillary tubing—control range is
20°F to 150°F so
it is suitable to control soil heating and liquid
heating especially when in buckets or portable
vessels as the sensor can be raised out and lowered
to sound a bell or other alarm when critical temp.
is reached in stack or heap subject to spontaneous
combustion or if liquid is being heated by gas or
other means not controllable by the switch. Made
by the famous Teddington Co., we offer these at
63p each. Postage and insurance 14p.

MAINS MOTOR

Precision made — as used in record decks and tape recorders—ideal also for extractor fan, blower, heaters, etc. New and perfect. Snip at 50p. Postage 15p for first one then 5p for each one ordered.

NEED A SPECIAL SWITCH?
Double Leaf Contact. Very slight pressure closes both contacts. 6p each, 60p doz. Plastle pushered suitable for operating, 5p each, 45p doz. °0

MINIATURE WAFER SWITCHES

2 pole, 2 way—4 pole, 2 way—3 pole, 3 way—4 pole, 3 way—3 pole, 4 way—3 pole, 4 way—2 pole 6 way—1 pole, 12 way. All at 189 each, £1.80 dozen, your assortment.

WATERPROOF HEATING ELEMENT 26 yards length 70W. Self-regulating temperature control. 50p post free.

MICRO SWITCH

5 amp. changeover contacts, 9p each, £1 doz. 15 amp. Model 10p each or £1.05 doz.



ELECTRONICS (CROYDON) Dept. PW, 266 London Rd., Croydon CRO 2TH Also 102/3 Tamworth Road, Croydon

Train for tomorrow's world in Radio and Television at The Pembridge College of Electronics

Your first day on Television: 21st April 1971



M. & B. COMPONENTS (LEEDS) LTD.

(INCORPORATING M. & B. RADIO)

38 BRIDGE END, LEEDS 1

Telephone 0532-35649

GEIGER COUNTERS GEIGER COUNTERS
Well-known contamination meter comprised of
main unit fitted with
meter marked in 'Milli
Rontgens/Hour', probe,
lead and carrying case.
A very sensitive set which
will give a good reading
from most pocket will give a good reading from most pocket watches. Very low battery consumption. Audio out-put available from socket on front panel. Supplied new or condition. as



condition.

Model 1. Supplied with internal vibrator power supply unit, enabling set to work from 4 pen cell batteries £4.47½ plus 37½p. p.p.

Model 2. Requires 2 HT batteries (not included) £3.75 plus 37½p p.p.

TRANSISTOR MODULATOR FRONT END 4 transistor modulator pre-amp panel 2½"×4½". Fitted with preset microphone gain control and mod, filter. Originally used to drive an NKT404 which drove a pair of NKT404s. Supplied brand new with circuit of complete modulator £1.12½ plus 7½p p.p.

TRANSISTOR INVERTERS. Both models are brand new.

Model 1. 12 vdc input 270 vdc at 150mA approx. output. £3.25 plus 20p p.p.

20p p.p. Model 2, 12 vdc input 330 vdc at 330mA approx output. £5-75 plus

Model 2. 12 vac input 350 vac at 350 km appears 25p p.p.

VHF RECEIVER UNIT TYPE R1933A. 18 miniature valve vhf receiver ideal for 2 metres, 4 metres or aircraft band. Requires p.s.u. and oscillator. £2.25 plus 30p p.p.

300 UNTESTED UNMARKED TRANSISTORS. £1.00 plus 10p p.p.

600 UNTESTED UNMARKED DIODES, £1.00 plus 10p p.p.

ELECTRO MAGNETIC COUNTERS. 4 digit GPO type counters.
Used but tested. Six for £1.30 plus 3/6d, p.p.

DESK TELEPHONES. GPO type desk telephones complete with dials.
Used but tested. Two for £1.62½ plus 37½p p.p. Four for £3.00 plus

50p p.p.

50p p.p.
CONSTRUCTOR'S PARCEL NO. 1. Contains one 455Kc/s transistor
FM IF panel, new but faulty: 60 untested unmarked diodes: 3 audio osc
and timer I/Cs with circuits: 6 miniature 12 vdc 100gF capacitors:
4 matched diodes: 5 283010 and 5 DT1602s. £1.87‡ post free.

Send for lists of other parcels.
We also have in stock many other items of general interest.
Please send s.a.e. for our latest lists.

BAKER I2in. REGENT

An inexpensive unit for the beginner in high fidelity and for general purposes. May be used to advantage with any Radio, Amplifier or Television receiver.

Maximum Power 15 watts Bass Resonance 45 c.p.s. Flux Density 12, 000 gauss Voice Coil impedance 3 or 8 or 15 ohm models

Useful response 45-13,000 c.p.s. 5 lbs. Nett weight GUITAR MODEL "GROUP 25" 25 watt Latest catalogue I/- with enclosure plans.



Baker Reproducers Ltd

Bensham Manor Road Passage, Thornton Heath, Surrey. 01-684-1665

When in LUTON, BEDS, you must visit the . . .

SELF-SERVICE RADIO COMPONENTS SHOP

Serve yourself from a selection of 1,200 boxes of Manufacturer's surplus stocks and save money.

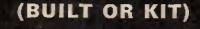
> 9 a.m. to 5.30 p.m. every day. Closed all day Wednesday.

SURPLECTRONICS 216 LEAGRAVE ROAD, LUTON, BEDS

Which ever way you choose

LEWIS AUDIO SYSTEMS

Fine equipment competitively priced





You are going to enjoy better listening for

less cost and greater reliability

ready to play

LEWIS AUDIO SYSTEMS comprise ready built equipment designed and built to advanced technical standards of efficiency and styling. Their prices make true hi-fi available to a wider public than ever. Based on the excellent Lewis Audio SA. 55 stereo amplifier in which FETS are used in the pre-amp to ensure better quality throughout, the range offers choice of free-standing amplifier with separate playing unit in plinth with plastic hard top or the Compact assembly in which the amplifier is built into the base of the plinth and motor assembly. Separate matched speakers are available for either system. Illustrated above is the Lewis S.55 Mk. II Compact System.

LEWIS AUDIO SYSTEMS

SA.55 STEREO AMPLIFIER—6 watts RMS output per ch. Into 15 ohm speakers Controls——Input setector/Vol/Bass/Treble/Balance/ On-Off. Tape Record and replay facilities. DIN socket connections. Modern leak finished cabinet.

R.R.P £18-90

PLINTHS WITH HARD TOPS & FITTED GARRARD UNITS

Garrard 2025T C with Sonotone 9TA/HC R.R.P. £16-50

Garrard, 40B with Sonotone 9TA/HC R.R.P. £20-16 Garrard SP.25 Mk. III less cartridge R.R.P. £20-16

SC.55 Mk. II 'Compact' with Garrard 2025TC and SA.55 amplifier built into plinth R.R.P. £40-32


LOUDSPEAKERS
LS. 16 'Major'—13" x 8" three way
system in American Walnut finished
cabinet. 8 ohms R.R.P. £11-76

LS.176" three way system in teak or Amwainut finish. 15 or 8 ohms R.R.P. £10-80

LS.18 8" three way system in teak or Am. walnut finish 15 or 8 ohms. R.R.P. £12-60

ARTIN AUDIOKI

For the do-it-yourself enthusiast, the return of a great range of hi-fi modules



for the constructor

MARTIN AUDIOKITS were first to make modular unit construction available to the hi-fi enthusiast keen to save by building his own assembly. AUDIOKITS were first to feature "add-on-ability" by which a simple system could be expanded to high performance stereo equipment by the addition of easily added on units. Many who built with MARTIN AUDIOKITS years ago continue to enjoy unsurpassed quality and reliability from them to this day. NOW YOU CAN BUY AUDIOKITS AGAIN to allow you to high fidelity system to your personal choice and which will satisfy completely on performance simplicity of accombly rehystrace and completely on performance, simplicity of assembly, robustness and reliability. These units are beautifully engineered and solidly built for a lifetime of trouble-free service. You can start with mono and add on units to make stereo, or build with stereo throughout.

TYPICAL MARTIN ASSEMBLIES

Five stage matched input selector unit; controls and pre-amp; power amp. (10 watts RMS into 15 ohms) power supply; front escutcheon plate (mono)

Total price £17-58

Similar to above but for stereo.

Total price £23-95

1478SE Similar to above but for stereo.
9748SE Stereo assembly for use with high grade ceramic and low power mag. pick-ups.

All units are obtainable separately. State pick-up when ordering.



- EACH MARTIN AUDIOKIT MODULE IS COMPLETE IN ITSELF AND REQUIRES THE ADDITION OF NO FURTHER COMPONENTS TO IT.
- ALL UNITS INDIVIDUALLY TESTED AND CHECKED BE-FORE LEAVING OUR FACTORY.

TRADE ENQUIRIES WELCOME

Coupon brings information

(ELECTRONICS)

154-155, HIGH STREET, BRENTFORD, MIDDLESEX Telephone 01-560 1161

LOUIS & LEWIS (ELECTRONICS) LTD. 154 HIGH ST. BRENTFORD, MIDDX. MARTIN AUDIOKITS . I am particularly interested in **LEWIS AUDIO SYSTEMS** Please send details, (post free) to: **ADDRESS**

PROFESSIONAL

THE WORLD'S SMALLEST TWO WAVEBAND, 6

TRANSISTOR RADIO Music, news, sport, wherever you are, 7-day money back guarantee if you are not absolutely delighted with the results. Make no mistake, this is a real radio, not a toy or crystal set! Fully built and tested, ready for Immediate use. NO EXTRAS. This minute radio will play anywhere—anytime, beach, garden, park, home, office, school, etc. The super sensitive 6 transistor circuit is fully tuneable over both long and medium wavebands, with built-in ferrite rod aerial to provide excellent selection. The Orion operates from one tiny battery, either mercury or nickel cadmium, for long life and economical running cost. The output is via a crystal-type personal earphone, giving extreme clarity, which prevents disturbing other people when used in public parks, open spaces, etc. The small size of the Orion allows it to be carried easily in the pocket or handbag, and it is also supplied with an attractive presentation case. Complete with earpiece, battery and carrying case.

Specification: Waveband coverage. Medium 525kc/s to 1,605kc/s; Long 150kc/s to 308kc/s. Sensitivity: 35mV/m max. Selectivity (at — 30kc/s detuning)—10dB, Power consumption: 4mA max. Power source: 1 x 1.4V Mercury battery. Mallory type RM625 or equivalent. Mallory battery is not rechargeable.

COMPLETE WITH EARPIECE ONLY POST RECHARGEABLE BATTERY POCKET CARRYING CASE

48 18p

Spare rechargeable battery 18p extra-post FREE with radio.

BARGAIN PACKAGE

COMPRISING-I ORION RADIO I RECHARGEABLE BATTERY AND

POST 20p

BATTERY CHARGER

BATTERY CHARGER

THE BATTERY WE SUPPLY WITH THE ORION IS A RECHARGEABLE TYPE, BATTERY CHARGERS ARE AVAILABLE TO RECHARGE THE BATTERY AGAIN AND AGAIN. OPERATES ON HOME MAINS 200/240 VOLTS

A.C. Battery life is approx. 10 hours. Charging time: 10 hours. A spare battery will enable you to keep your Orion constantly in use.

LASKY'S PRICE 85p. POST FREE WITH RADIO

TM5

MODEL TM-I 1000 ohms/v

MODEL IM-I 1000 onms/v

MINI-TESTER

The first of Lasky's new-look top value meters, the TM-I is a really tiny pocket multimeter providing "big" meter accuracy and performance. Precision movement calibrated to ± 3 % of full scale. Click stop range selection switch. Beautifully designed and made impact resistant black case—with white and metallic red/green figuring. Ohms zero.

DC/V: 0-10-50-250-1,000 at IK/OPV.

AC/V: 0-10-50-250-1,000 at IK/OPV.

COCURRENT: 0-1mA, 100mA.

Resistance: 0-150kΩ.

Oecibels: —10d8 to + 22dB.

Complete with test leads, battery and 3½in. × 2½in. 1½in.

LASKY'S PRICE £1.95



LASKY'S PRICE £1.95 POST 13p

MODEL TM-5 5k OHMS/V POCKET Another new look pocket multimeter from Lasky's providing top quality and value. The "slimline" impact resistant case—size: 4½in. × 21in × 1½in, fitted with extra large 2½in square meter. Readability is superior on all low ranges; making this an excellent instrument for servicing transistorised equipment. Recessed click stop selection switch. Ohms zero adjustment. Buff finish with crystal clear meter cover.

DUTY: 3-15-150-300-1,200 at 5K/OPV.

AC/V: 3-15-150-300-1,200 at 5K/OPV.

AC/V: 6-30-300-600 at 2-5K/OPV.

Current: 0-330μA, 0-300mA.

Resistance: 0-10kΩ, 0-1MΩ.

Decibels: —10dB to +16dB.

Complete with test leads, battery and instructions.

LASKY'S PRICE £2.95 POST 13p

MODEL TM-5 SK OHMS/V POCKET MULTIMETER



MP.60 McDONALD PROFESSIONAL SPEED SINGLE PLAY UNIT

High-precision low-mass fully counterbalanced counterbalanced pick-up arm, heavy balanced turntable, simply operated controls, viscous cueing device, slide-in cartridge carrier, four pole motor.

LASKY'S PRICE



complete with plinth and cover LASKY'S PRICE £15.75 Post 40p **610 AUTOMATIC TURNTABLE**

Same specifications as the 11P60 but with synchronous four pole motor and full automatic change facilities.

LASKY'S PRICE £15.45 Post 35p WITH PLINTH AND COVER £18.75 POST 40p

510 AUTOMATIC TURNTABLE

Counterbalanced pick-up arm, pressed steel turntable, bias compensator, viscous curing and synchronous four pole motor.

LASKY'S PRICE £13.45 POST 35p WITH PLINTH AND COVER £16.95 POST 40p

310 AUTOMATIC TURNTABLE

Low-mass square section pick-up arm, cue and pause lever, visual stylus pressure indicator, slide-in cartridge carrier, four pole motor.

LASKY'S PRICE £9.95 POST 35p

WITH PLINTH AND COVER £13.45 POST 40p

BSR McDONALD PACKAGES

PACKAGE No. 1

LASKY'S PRICE £25.25 POST 40p

ADD £5.50 if M2100/E is preferred ADD £6.50 if Shure M44/5 is preferred

PACKAGE No.2 BSR McDONALD 31(1 4 Speed Autochanger £14.00 AD76K Magnetic Cartridge £ 4.50 BSR Afromosia Plinth with black mounting board £ 5.00 BSR Smoked Perspex Dust Cover £ 3.50

LASKY'S PRICE £23.50
ADD 50p if BSR Ceramic Cartridge is preferred

NOW AVAILABLE LASKY'S EXCLUSIVE

LASKY-McDONALD plinth and cover vailable separately at

£4.75 POST 25p

WAFER TYPE ELECTRO DYNAMIC

This revolutionary idea in sound reproduction functions in a similar manner to the cone loudspeaker system. In place of the conventional paper cone is a flat, rigid plastic panel only a fraction of the depth of the equivalent cone structure. With a flat rectingular panel a larger piston area: is also available thereby reducing the size compared with an equivalent cone loudspeaker.

Power capacity: 20 watts (peak). Freq. range, 40Hz-20,000 Hz. Input imp.: 8 ohms. Size: 112in × 1412in × 172in. Weight: 90z.

LASKY'S PRICE £5.75 each £11 for two. Post 20p each

SONY

BARGAIN

WAVEBAND PORTABLE BATTERY/MAINS RADIO

This is a really top performance, top quality solid state receiver packed with SONY know-how and backed by the outstanding reliability for which SONY are renowned. Now this outstanding set is available from Lasky's at over 27% below the manufacturer's list price making it without a doubt the NUMBER ONE SCOOP of 1971! Just look at these outstanding features. Covers MW, LW and FM (VHF). It transistor circuit for high sensitivity and stability Powerful output to 5° P.M. Dynamic speaker with rich clear tone quality, APC for drift free VHF reception, Pushbutton wavechange selectors and tone control.

Choice of three power sources—9V battery, household mains or car battery with suitable adaptors. Dial light for use in the dark. External jacks for earphone, tape recording, external power input and car aerial. Ultra modern styling and superb finish with padded leatherette covered cabinet for superior sound damping with chrome trim, strong carrying handle.

strong carrying handle.

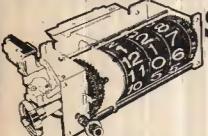
The SONY TFM 8030L will enliven your leisure hours anywhere, anytime with exciting sound, news, sport, music, etc. Technical specification: Freq. range, FM 87-108MHz, LW150-Z85kHz, MW530-1,605kHz. Circuit: 11 transistors, 7 diodes and 2 thermistors. Aerial System: Directional telescopic for FM, internal ferrite bar for LW/MW. Power Output: 1.85W max. Speaker PM Oynamic—4Ωimp. Power Source: 9v power pack battery (Ever-Ready PP9 or equiv.), AC mains with adaptor, Car battery with adaptor. Size: 9½(W) x 8½(H) x 3½(D). Complete with earphone and battery and full instruction manual.

MANUFACTURER'S LIST PRICE £29.75

ASKY'S SPECIAL OFFER PRICE

Optional Extras, SONY AC-90e AC adaptor £4.00 DCC-126 stabilised car battery cord £6.00, Both post FREE if purchased with radio.

Post 35p



MADE ESPECIALLY FOR LASKY'S BY FAMOUS MAKER

MAINS OPERATION

12 HOUR ALARM AUTO "SLEEP" SWITCH HOURS, MINUTES AND SECONDS READ-OFF

FORWARD AND BACK - WARD TIME ADJUSTMENT

SPECIAL QUOTATIONS • BUILT IN ALARM • SILENT OPERATION This unique DIGITAL CLOCK is now available EXCLUSIVELY FROM LASKY'S in chassis form for you to mount in any housing that you choose. All settings are achieved by two dual-concentric controls at the front including: ON-OFF-AUTO and AUTO ALARM, "sleep" switch, 10 minute division "click" set alarm (up to 12-hour delay), time adjustment. Ultra simple mechanism and high quality manufacture guarantee reliable operation and long life. The sleep switch will automatically turn off any appliance—radio, TV, light etc. at any pre-set time up to 60 min, and in conjunction with the AUTO setting will switch on the appliance again next morning. The clock measures 4½ W x 1½ H x 3½ D (overall from front of drum to back of switch) SPEC: 210/240V AC, 50Hz operation; switch rating 250V. 3A. Complete with Instructions. HUNDREDS OF APPLICATIONS. COMPLETE WITH KNOBS

SHOCK AND VIBRATION PROOF

LASKY'S PRICE £6.95

Post 18p

SPECIAL QUOTATIONS FOR QUANTITIES

A completely new design 20,000 O.P.V. pocket multimeter with mirror scale and bullt-in thermal protection. Exceptionally large easy to read meter with D'Arsonval movement. Colour coded scales. Single positive click-in, recessed selection switch for all ranges. Ohms zero adjustment. Range spec. a.c. volts: 0-6-30-300-1,200V at 10K/ohms/V. DC volts: 0-3-15-150-300-1,200V at 20K/ohms/V. Resistance: 0-60K-5megs. DC current: 0-60µA—300 mA. Decibels: -20dB to +17 dB. Extremely high standard of accuracy on all ranges. Uses one {\frac{1}{2}}V penlight battery. Strong Impact resistant plastic cabinet size only 4\frac{1}{2} x 3\frac{1}{2} x 1\frac{1}{2} in. Two colour buff/green finish. Complete with test leads and battery.



LASKY'S PRICE £4.25



Project 60 is a range of modules which connect together to form a complete stereo amplifier. The modules are: 1. Z-30 high gain power amp. 2. Stereo-60 pre-amp. control unit, 3. The PZ-5 unstabilised and PZ-6 stabilised power supplies. A complete system comprises two Z-30's, one Stereo-60 and a PZ-5 or PZ-6.

STEREO 60 SPECIFICATION
Input sensitivities: Radio up to 3mV. Magnetic Pick-up 3mV: correct to R.I.A.A. curve ± 1dB; 20 to 25,000Hz. Ceramic Pick-up to 3mV: Auxiliary up to 3mV • Output: 1 volt • Signal to noise better than 70dB • Front panel: brushed aluminium with black knobs and controls • Size: 5± x 1± x 4m.

Project

aluminium with black knobs and control aluminium with aluminium wi

PACKAGE PRICE For Stereo 60, two

£19.25 Post 50p

LASKY'S NEW 1971 **AUDIO-TRONICS** CATALOGUE

Send your name and address and 13p for post and inclusion on our regular mailing list.

Tel: 01-353 2833

207 EDGWARE ROAD, LONDON, W.Z.

* Tel; 01 -723 3271

33 TOTTENHAM CT. RD, LONDON, WIP 9RB. Tel: 01-636 2605

109 FLEET STREET, LONDON, E.C.4.

Tel: 01 -353 5812

162/3 FLEET STREET, LONDON, E.C.4.

HIGH FIDELITY AUDIO CENTRE

42-45 TOTTENHAM CT. RD, LONDON, WIP 9RD, Tel: 01-580 2573

ALL MAIL ORDERS AND CORRESPONDENCE TO: 3-15 CAVELL STREET, TOWER HAMLETS, LONDON, E1 2BN Tel: 01-790 4821

BENTLEY ACOUSTIC CORPORATION LTD

38 CHALCOT ROAD, CHALK FARM, LONDON, N.W.I THE VALVE SPECIALISTS Telephone 01-722 9090

		17612				
OA2	.80	6F13 .8	10P18 .33		DH76 .28	
OB2	.80	6F18 .4		30FL12 .80	DE77 .20	ECF80 .33
1A7GT	.87	6F23 .7		30FL14 .73	DK40 .55	ECF82 .33
1H5GT	.85	6P24 . 6	12AD6 .40	30L1 .32	DK92 .43	ECF86 .BI
114	.18	6F25 .6			DK96 .37	ECF8042.16
INSGT	. 39		12AT6 .23	30L17 .78	DL96 .87	ECH21 .68
1R5	.28	6H6GT .1	12AT7 .19	30P4MR .98	DM70 .80	ECH85 .29
184	.24	6750 .1		30P12 .69	DMC71 .38	ECH42 .64
185	. 22	6J6 .1	12AU7 .28	30P19/	DW4/	ECHSI .26
1U4	29	6J7G2	12AV8 .28	SOP4 .60	350 .38	
1U5	.48	6J7GT .3	12AX7 .23	30PL1 .69	DW4/ .	ECH94 .88
2D21	.85	6K7G .1		30PL12 .37	500 .38	ECL80 .35
3D6	.19	6K7GT .2		30PL13 .78	DY86/7 .29	ECL82 .38
304	.38	6K8G .2	12BH7 .40	30PL14 .75	DY802 .48	ECL83 .52
SQSGT	.85	6L6GT .3		30PL15 .98	E80F 1.20	ECL84 .60
384	.29	6L7GT .6			E83F 1.20	
3V4	.32	6L18 .4		35W4 .23	E88CC .60	ECL86 .40
5V4G	.38	6LD20 .4		35Z4GT .24	E180F .95	EF22 .68
SYSGT	.28	6N7GT 4		35Z5GT .80	E182CC1.13	EF36 .33
5Z40.	.85	6Q7 4		50L6GT .45	E1148 .53	EF37A .85
6/30L2	.58	607G .3		72 .33	EA50 .18	EF39 .40
6A8G	.83	6R7 .5	128C7 .35	85A2 .43	EA76 .88	EF40 .50
6AC7	.15	6R7G 3	128G7 .23	807 .59		EF41 .50
6AG5	25	68A7GT .3		5763 .50	EAC91 .38	EF42 .33
6AK5	25	68A7M .8		AC2/PEN	EAF42 .50	
6AL5	.12	69C7GT .3	128K7 .24	.98	EB34 .20	
6AQ5	.28	68G7GT .3		AC2/PEN/	EB41 .50	EF80 .23
6AT6	.20	68H7 .5	.60	DD .98	EB91 .12	EF83 .48
6AU6	.25	68J7 .3	1487 1.15	ACSPEN.38		EF85 .28
6AV6	.80	6SK7GT .Z	19AQ5 .24	AC/PEN(7)	EBC81 .33	
6B8G	.13	68Q7GT .3		.98	EBC91 .30	EF89 .20
6BA6	.23	6V6G .1	3 20L1 .98	AC/TH1 .50	EBF80 .34	EF91 .17
6BE6	.24	SV6GT .3			EBF83 .40	EF92 .13
6BH6	.43	6X4 .2	20P3 .90	AL60 .78		EF97 .55
6BJ6	.48	6X5GT .2		ATP4 .12	EBL21 .60	
8BQ7A	.38	7B6 .5	20P5 1.00	AZ1 .40	EC86 .63	EF183 .30
6BR7	.79		25A6G .29	AZ31 .48		EF184 .30
6BR8	.63	706 .3	25L6G .29	AZ41 .53	EC92 .35	
6BW6	.72	7H7 .2	25 Y5 .88	B36 .33	ECC33 1.58	
6BW7	. 65	7R7 .6	25Y5G .43	CY1C .58	ECC40 .60	EL34 .53
6BZ6	.83	9D7 .75	25Z4G .80	CY31 .88	ECC81 .19	EL37 .87
GC9	.78	10C1 1.2		DAC32 .35	ECC82 .23	EL41 .55
6CD6G		10C2 .5	25Z6G .43	DAF91 .22	ECC83 .28	EL42 .53
6CH6	. 38	10F1 .7.		DAF96 .35	BCC84 .30	EL81 .50
6CL6	.48	10F9 .4	80C15 .65	DF83 .89	ECC85 .28	EL83 .88
6CW4	. 63	10F18 .3	30C17 .80	DF91 .14	ECC86 .40	
6F1	.68	10LD11 .53		DF96 .35	ECC189 .48	
6F6	:63	10P13 .6	30F5 .80			
6F6G	- 150	10P14 1.1	30FLI .64	DE09 '90	ECC804 ,58	EL91 .23

	1	N339 1.25	PL802 .60	UF80 '	.85	AC127	.20	BF159	.25	0.4-4-	,,,,,,,,,,,,,,,,,,,,,,,,,,,,,,,,,,,,,,,
		P61 .50	PL500 .68	UF85	.34		.20		.20	OA202	,20
	4 4 4	PABC80 .35	PL504 .68	UF86	.63	AC156	20	BF173	.38	OC22	.88
		PC86 .52	PL505 1.44	UF89	.84	AC157	.25	BF180	.80	OC23	.88
		PC88 .62	PL508 1.40	UL41	.59	AC186	.25	BF181	.40	OC24	.88
		PC95 .53	PL509 1.44	UL84	.33	AC168	.38	BF185	.40	OC25	
		PC97 .40	PL802 .75	UM80	.33	AC176	.55		.23		.38
		PC909 .38	PM84 .39	UYIN	.50	AC177	.28	BFY51	.19	OC26	.25
5	EL95 .35	PCC84 . 32	PX4 1.18	UY21	.55	ACY17	.25	BFY52	20	OC28	.60
3	EM34 .90	PCC85 .88	PX25 1.18	UY41	.38	ACY18	.20	BY100	18	OC29	.63
3	EM80 .38	PCC88 .49	PY32/3 .50	UX85	29	ACY19	.19	BY105	.18	OC35	.32
Š	EM81 .42	PCC89 .48	PY80 .83	T10	.45	ACY20	.18	BY114	.18	OC36	.43
9	EM84 .34	PCC189 .49	PY81 .27	U12/14	.38	ACY21	.19	BY126	.15		
3	EM87 .38	PCC805 .64	PY82 .27	U18/20	.75	ACY22	.16	BY127	.18	OC42	.63
à	EY51 .87	PCF80 .30	PY83 .29		1.73	ACY28	.18	BYY231		OC43	1.18
4	EY81 .35	PCF82 .33	PY88 .34	U22	.89	AD140	.88	BYZ10	.25	OC44	.10
₽	EY83 .55	PCF84 .40	PY500 1.08	U25	.65	AD149	.50	BYZ11	.25	OC45	.13
0	EY84 .50	PCF86 .50	PY800 .88	U26.	.59	AD161	.45	BYZ12	.25	OC46	.15
8	EY86/7 .33	PCF200 .67	PY801 .84	U45 ·	.78	AD162	.45	BYZ13	.25	OC70	
ō	EY88 -43	PCF801 .35	PZ30 .48	17191	.63	ADT140		CG12E	.20		18
8	EY91 .53	PCF802 .45	QQV03/10	17251	.78	AF102	.90	FSY11A		OC71	.13
è	EZ40 .40	PCF805 .64	1.20	17281	:40	AF106	.50	GD9	.20	OC72	.13
0	EZ41 .43	PCF806 .64	QV04/7 .83	17282	.40	AF114	.25	GET113	.20	OC74	.23
5	EZ8023	PCF808 73	R10 .75	1J301 .	.53	AF115	.15	GET116	.40	OC75	.13
O	EZ81 .24	PCH200 .62	R11 .98	17403	.33	AF117	.20	GET118	.20	0076	.15
8	EZ90 .22	PCL82 .37	R16 1.75	17404	* . 28	AF121	.30	GET119	.20		
ä	FW4/500.75	PCL83 .50	B17 .88	17801	.95	AF124	.25	GET573	.38	OC77	27
è	FW4/800.75	PCL84 .28	R19 .33	174020	.38	AF126	.18	GET587	.48	OC78	.15
U	GZ30 .85	PCL805/85	SP42 .75	VP23	.40	AF139	.65		.15	OC78D	.15
U	GZ32 .45	.45	SP61 .83	7P41	.38	AF178	.68	GET887	.23	OC81	.13
u.	GZ33 .70	PCL86 .43	TH4B .50	VR105	.33	AF180	.48	GET897	.23	0081D	.13
Ď	GZ34 .58 GZ37 .75	PCL88 .75	TH233 .98	VR150	.33	AF186	.55		.23	OC82	.13
9	GZ37 .75 HABC80.45	PD500 1.44	TP2620 .98	VT61A	.35	AF239	.38	Ml	.15		
o o	HL23DD.40	PEN4DD .	UABC80.33	VU111	.44	B1181	.60	M3	.15	OC82D	.15
5	HL41DD.98	1.88	UAF42 .52	VU120	.60	BA102	.45	MAT100	.39	OC83	.20
ă	HL42DD.50	PEN36C .75	UBC41 .45	VU120A		BA115	.14	MAT101	.43	OC84	.24
ž	HN309 1.38	PEN45 .85	UBC81 .40	VU133	.35	BA116	.25	MAT120		OC123	.23
š	HVR2 .53	PEN45DD	UBF80 .29	W76	.84	BA129 -	.18	MAT121		OCL39	.23
,	HVR2A .53	PEN46 .20	UBF89 .84	W107	.50	BA130	.10	OA5	-28	OC140	.95
ŝ	KT2 .25		UBL21 .55 UC92 .35	W729	.60	BC107	.13	OA9	.13		
Š	KT8 1.73	PEN453DD		X41 X61	.50	BC108	.13	OA10	.48	OC169	.23
5	KT44 1.00	PENDD-		K65	.50	BCI13	.25	OA47	.10	OC172	. 85
)	KT66 .88	4020 .88	UCC85 .37 UCE80 .42	X66	.50	BC115 BC116	.15	OA70	.15	OC200	.22
)	KT88 1.70	PFL200 .59	UCH21 .80	28323	.50	BC118	.25	OA73	.15	OC201	.88
3	KTW61 .63	PL36 .48	UCH42 .63	AA119	.15	BCY10	.23	OA79	.09	OC202	.48
3	KTW62 .63	PLS1 .48	UCH81 .33	AA120	.15	BCY12	. 45	OA81 OA85	.09	OC203 OC204	.30
3	KTW63 .50	PL81A .63	UCL82 .35	AA129	.15	BCY33	.20	OA90	.08	OC204 OC205	.43
?	MHLD6 .75			AAZ18	.18		.23			ORP12	.53
5					PTO	20100	1200	OASI	* 0 è I	OKT12	.00
п											

.88 OA95 .45 OA200

All valves are naused, boxed, and subject to the standard 90 day guarantee. Terms of business—Cash or cheque with order only. Post/packing 3p per item, subject to a minimum of 9p. Orders over 75.00 post/packing free. Same day despatch by first class mail. Any parcel insured against damage in transit for only 3p extra per order. Complete catalogue with conditions of sale price 7p post paid. Business hours Mon.-Fri. 9-5.30 p.m. Sats. 9-1 p.m.

We do not handle seconds nor rejects, which are often described as "New and Tested" but have a limited and unreliable life. No enquiries answered unless S.A.E. is enclosed for reply.

The Unique MULTI-MINI TWIN-VIGE



An extra "Pair of hands" for those tricky jobs

ASSEMBLY—SOLDERING—
GLUING—WIRING—DRILLING
ETC.

●INDEPENDENT ADJUSTMENT OF THE TWO VICE HEADS TO ANY ANGLE WITH POSITIVE LOCKING. ●JAWS WILL FIRMLY GRIP, ROUND, FLAT, SQUARE, OR HEXAGONAL PARTS.

TWIN VICE: £5.90 (24p P & P) ALSO AVAILABLE

SINGLE VICE: £3.374 (20p P & P) COVENTRY MOVEMENT CO LTD.
BURNSALL ROAD, COVENTRY
CY5 6BU STD 0203-74363





Solve your communication problems with this 4-Station Transistor Intercom system (1 master and 3 Subs), in de-lure plastic cabinets for desk or wall mounting. Call/talk/listen from Master to Subs and Subs to Master. Ideally suitable for Business, Surgery, Schools, Hospital, Office and Home. Operates on one 9V battery. On/off switch, Volume control. Complete with 3 connecting wires each 66ft. and other accessories. P. & P. £0.40.

MAINS INTERCOM

No batteries—no wires, Just plug in the mains for instant two-way, loud and clear communication. On off switch and volume control. Price 212.95. P. & P. £0.45.

Same as 4-Station intercom for two-way instant communication. Ideal as Baby Alarm and Door Phone. Complete with 66ft. connecting wire. Battery £0.12. P. & P. £0.25.



why not boost business efficiency with this incredible De-luxe Telephone Amplifier. Take down long telephone messages or converse without holding the handset. A useful office aid. On/off switch. Volume Control. Battery 20.12 extra. P. & P. & 0.18. Full price refunded if not satisfied in 7 days.

WEST LONDON DIRECT SUPPLIES (PW.1) 169 KENSINGTON HIGH STREET, LONDON, W.S.

NEW RANGE U.H.F. TV AERIALS

All U.H.F. aerials now fitted with tilting bracket and 4 element grid reflectors.

Loft Mounting Arrays. 7 element £2.25.

11 element £2.62½. 14 element £3.00.

18 element £3.50. Wall mounting with Cranked Arm. 7 element £3.25. 11 element £3.75. 14 element £4.12½. 18 element £4.50.

Chimney Mounted Arrays complete. 7 element £4.00. 11 element £4.37½. 14 element £4.75. 18 element £5.25. Complete assembly instructions with every aerial. Low Loss co-axial cable 8½p yd. King Teleboosters—Lab gear U.H.F. Boosters from £3.75. Belling Lee 'Concord' all band V.H.F./U.H.F. mains operated pre-amp £7.50. State clearly channel number required on all orders. p.p. Aerials 40p. Accessories 15p. C.W.O. or C.O.D.

BBC - ITV- FM AERIALS

BBC - ITV- FM AERIALS



BBC - ITV- FM AERIALS

B.B.C. (Band 1) Loft £1·25.

Wall S/D £1·62\frac{1}{2}. 'H' array
£3·00. ITV (Band 3) 5 element loft array £2·25.

7 element £2·75. Wall mounting 5 element £3·25.

Combined BBC/ITV loft 1 + 5 £2·75. 1 + 7 £3·37\frac{1}{2}.

Wall mounting 1+5 £3·87\frac{1}{2}.

Chimney mounted 1 + 5
£4·50. Preamos from £3·75.

Combined BBC/ITV/BBC 2
aerials 1 + 5 + 9 £4·00.

1 + 5 + 14 £4·50. 1 = 7 =

14 £5·00. Available loft only. FM radio loft S/B 97\frac{1}{2}p. 'H' £1·92\frac{1}{2}a. 3 element array
£2·87\frac{1}{2}a. Standard co-axial cable 5p yd.

Coax plugs 8\frac{1}{2}p. Outlet boxes 30p. Diplexer crossover boxes 87\frac{1}{2}p. & p. & p. Acrials 40p; accessories 15p. C.W.O. or C.O.D. (Min C.O.D. charge 17\frac{1}{2}p.) 5p for fully illustrated lists.

Callers welcomed—open all day Saturday.

K.V.A. ELECTRONICS (Dept. P.W.)
40-41 MONARCH PARADE,
LONDON ROAD, MITCHAM,
SURREY 01-648 4884

PHILIPS STEREO AUTOCHANGER £8.75 Post 25p

Precision hi-ti quality



Precision hi-fi quality at bargain price.

Silver and grey deck enamelled finish. 10 lin. dia. turntable. 4 speeds, 16, 33 \(\frac{1}{2}\) 45, and 78 rpm. Plays 7, 10, 12 in. disce which can be mixed. Fitted renowned Philips plug-in Xtal AG3306 with dual sapphire stylus for LP/EP/78. Bensitivity 100mV. Frequency response 300ps-16Ke/s. Lightweight stylus pressure 3-6 grammes. Board space required 14 × 12 \(\frac{1}{2}\) in. Above 4in. Below 2 in. 12 month guarantee. (Also available with GP310 diamond stylus LP Stereo/EP and Sapphire 78. 21 extra).

MATCHED TEAK PLINTH with PLASTIC COVER.
Only 26 extra or Cut-out plywood base board 50p extra.

BSR 4-SPEED SUPERSLIM AUTO RECORD CHANGER

Plays 12", 10" or 7" records. Auto or Manual, A high quality unit backed by BSR reliability with 12 months' guarantee. Size 13† × 11½in. Above motor hoard 3½in. below 2½in. AC 200/250v.

with STEREO/MONO XTAL £7 Post 25p

BSR Minichanger UA50 Stereo/Mono. Plays 12", 10" or 7" records. Size 12 × 8\(\frac{2}{3}\)in. AC 200/250v.

£8 Post 25p

Size 12 × 8in. AC 200/250v. 25p

GARRARD PLAYERS with Sonotone 6TA Cartridges.
Stereo Diamond/Mono Sapphire. SP25 Mk II 215

Model 3000 Stereo/Mono Autochanger £13. Post 25p.

Model 3500 Stereo/Mono Autochanger £14. Post 25p.

RECORD PLAYER PORTABLE CABINET

Space for amplifier and autochanger, Post 25p.

RCS DE-LUXE 3 WATT AMPLIFIER. Ready made with 2-stage triode pentode valve, 3 watts output. Tone and volume controls. Isolated mains transformer, knobs. loudspeaker valves ECL82. EZ80.

Response 50-12,000 cps. Sensitivity 200mV. Post 25p.

E4

RBC 2 WATT AMPLIFIER with loudspeaker and valves UCL82 and UY85 Post 25p.

R.C.S. TEAKWOOD BASE. Ready cut out for mounting (State player make and model)
R.C.S. PLASTIC COVERS FOR ABOVE BASE.
Durable tinted plastic, attractive appearance.

£3.25

EMI PICK-UP ARM with mono xtal and stylus \$1-25 EMI JUNIOR 4 SPEED RECORD PLAYER (2) Post Mains operated motor, turntable and pick up 25p. HI-FI PICK-UP CARTRIDGES. Diamond Stereo/Mono. 9TA £2-90; GP94 £2-75; GP93 £2-25; Mono GP91 £1-50; GC8 £1-25; GP67 95p. ACOS L.P. only 50p. All standard fixing complete with stylus.

WEYRAD P50-TRANSISTOR: COILS

RA2W Ferrite Aerial . 85p Osc. P50/1AC . 30p LF. P50/2CC 470 ke/s. 83p 3rd LF. P50/3CC . 33p P51/1 or P51/2 . 33p P50/3V . 83p Mullard Ferrite Rod 8 × Iin. 20p, 6 × Iin. 25p.

VOLUME CONTROLS Long spindles. Midget Size 6 K. ohms to 2 Meg. LOG or LIN. L/S 15p. D.P. 25p. STEREO L/S 55p. D.P. 75p. Edge 5 K. S.P. Transistor 25p

800hm Coax 4p. yd. BRITISH AERIALITE
AERAXIAI-AIR SPACED
40 yd. 21 40; 60 yd. 22.
FRINGE LOW LOSS | Op yd.
Ideal 625 and colour.

WIRE-WOUND 3-WATT POTS. WIRE-WOUND3-WATT Small type with small knob. STANDARD SIZE POTS. Values 10 Ω to 30 K., Carbon 30 K to 2 meg. 25p LONG SPINDLE 40p

2j × 5in. 19p. 2j × 3jun. 16p. 3j × 3jin. 19p. 3j × 5in. 26p.

EDGE CONNECTORS 16 way 25p; 24 way 38p.

FINS 36 per packet 17p. FACE CUTTERS 38p.

S.R.B.P. Board 0·15 MATRIX

2jin. wide 3p per 1 in.; 5in. side 5p per 1in. (up to 17in.)

8.R.B.P. undrilled ⅓ in, Board 10 × 8in. 16p.

BLANK ALUMINIUM CHASSIS. 18 a.w.g. 2jin. sides.

6 × 4in. 45p; 8 × 6in. 50p; 10 × 7in. 70p; 14 × 9in. 90p;

16 × 6in. 90p; 12 × 8in. 30p.

ALUMINIUM PANELS 13 a.w.g. 6 × 4in. 8p; 8 × 6in. 15p;

16 × 7in. 17p; 12 × 8in. 23p; 14 × 9in. 27p; 12 × 12in. 32p.

1; inch DIAMETER WAVE-CHANGE SWITCHES.
2 p. 2-way, or 2 p. 6-way or 3 p. 4-way 25p each. 1 p. 12-way, or 4 p. 2-way, or 4 p. 3-way 25p each. 1 inch DIAMETER Wavechange "MAKITS" 1 p. 12-way, 2 p. 6-way, 3 p. 4-way, 4 p. 3-way, 6 p. 2-way, 1 waier 60p, 2 waier 90p. 3 waier £1.20, 4 waier £1.50, 5 waier £1.80, 6 waier £2.10 TOGGLE SWITCHES, sp. 14p; dp. 18p; dp. dt. 23p.

ALL PURPOSE HEADPHONES H.B. HEADPHONES 200 ohms Super Sensitive ... LOW RESISTANCE HEADPHONES 3-5 ohms ... DE LUXE STEREO HEADPHONES 8 ohms £1.75 £2.00 £3.25

"THE INSTANT" BULK TAPE ERASER AND RECORDING HEAD DEMAGNETISER



200/250 v. A.C. Leaflet S.A.E. £2.35 Post 15p

GENERAL PURPOSE TRANSISTOR PRE AMPLIFIER BRITISH MADE

for Mike, Tape, P.U., Gustar

Battery 9-12v or H.T. line 200-300v D.C. operation. Size 1½" x 1½" x ½". Response 25 c.p.s. to 25 K5/s. 26db gain. For use with valve or transistor equipment. Full instructions supplied.

Brand new. Guaranteed. Details S.A.E.

90p Post 10p

| NEW TUBULAR ELECTROLYTICS | CAN TYPES | 2/350V . | 14p | 100/25V . | 10p | 16+16/500V . | 55p | 4/350V . | 14p | 250/25V . | 14p | 50+56/350V . | 35p | 8/450V . | 14p | 500/25V . | 20p | 60+160/350V . | 55p | 16/450V | 15p | 8+8/450V | 18p | 32+32/250V . | 18p | 32/450V . | 32p | 32/450V . | 32p | 32/35V . | 32p | 32/35V . | 32p | 50/50V . | 10p | 32+32/350V . | 25p | 100+50+50/350V48p | 100+50+50/350

25/25V 10p 16+16/450V 25p 32+32/350V 43p 50/36V ... 10p 32+32/350V 25p 100+50+50/350V48p 50/36V ... 10p 32+32/350V 25p 100+50+50/350V48p SUB-MIN. ELECTROLYTICS. 1, 2, 4, 5, 8, 16, 25, 30, 50, 100, 200mf 15V 10p; 500, 1000mf 12V 18p; 2000mf 25V 35p, CERAMIC 1pf to 0-01 mf, 4p. Silver Mica 2 to 5000pf, 4p. PAPEE 356V-01 4p. 0-5 13p; 1mf 15p; 2mf 150V 15p. 500V-0-001 to 0-05 4p; 0-1 5p; 0-25 8p; 0-47 25p. 1,000V-0-001, 0-002, 0-0047, 0-01, 0-02, 8p; 0-47, 0-1, 14p. 51LVER, MICA. Close tolerance 1%, 2-2-500pf 8p; 500-2200 pf 10p; 2,700-5,600pf 20p; 8,800pf-0-01, mid 30p; each. TWIN GANG. "0-0" 208pf+178pf, 65p; Slow motion standard 45p; small 3-gang 500pf 21-10,8HORT WAVE. Single 25pf 55p CHROME TELESCOPIC AERIAL, swivel hase, 23in. 20p. TUNING. Solid dielectric. 100pf, 500pf, 35p each. TRIMMERS. Compression 30, 50, 70pf, 5p; 100pf, 150pf, 8p; 250pf, 18p; 600pf, 750pf 10p; 1000 pf 10p. RECITIERS CONTACT COOLED 4 wave 60mA 38p; 85mA 48p. SILICON BYZ13 30p; BY100 50p. Pull wave Bridge Rectifiers 75mA 50p; 150mA 98p. EX-GOVERNMENT RECTIFIERS 250v, 200mA, 30p. NEON PANEL INDICATORS 250v AC/DC Red or Amber 20p. RESISTORS. Preferred values, 10 ohms to 10 meg., 4p. WIRE-WOUND RESISTORS 6 watt, 10 watt, 15 watt, 10 chms to 100K, 10p each; 21 watt, 1 ohm to 8.2 ohms 10p.

Q MAX CHASSIS CUTTER

Complete: a die, a punch, an Allen screw and key §in. 83p | in. 88p | 1\$in. 98p | 1\$in. 21:20 | 2 % in. 22:21 \$in. 83p | lin. 98p | 1\$in. 21:03 | 1\$in. 51:45 | 2\$in. 22:86 \$in. 84p | 1\$in. 98p | 1\$in. 21:08 | 2\$in. \$1:99 | lin.sq.\$1:83

AM-FM/YHF TUNING GANG



Super quality small size $1_1 \times 1_2 \times 1_2$ in., plus spindle $1_2 \times 1_2$ in. 365 + 265 pF with 25 + 25 pF. British made. Geared slow motion drive 6:1. Plastic dust cover. 6BA tapped front vxing. Cast aluminium frame 50p Post Free

MAINS TRANSFORMERS 25p each



E.M I. $13\frac{1}{2} \times 8$ in. LOUDSPEAKERS

With flared tweeter cone and ceramic magnet, 10 watts.
Bass res. 45-60 ops.
Plux 10,000 gauss.
State 3 or 8 or 15 ohm. Post 15p each

Also with twin tweeters. £4
With erossover, 10 watt.
State 3 or 8 or 15 ohm. Post 15p each

Recommended Teak Cabinet Size 16 × 10 × 9in. Post 25p

10W MINI-MODULE £3.25 LOUDSPEAKER KIT Poet 25p

Triple speaker system combining on ready cut baffle. In, chipboard 15 in. × 8? in. Separate Basa, Middle and Treble loudspeakers and crossover condensor. The heavy duty 5 in. Bass Wooter unit has a low resonance cone. The mid-Range unit is specially designed to add drive to the middle register and the tweeter recreates the top end of the musical spectrum. Total response 20-15,000 cps. Full instructions for 3 or 15 chm.

TRAK VENEERED BOOKSHELF ENCLOSURE. 18; × 10; × 6in, Modern Design, dark grey Tygan covered baffle £5 Post 25p

* RADIO BOOKS—LIST S.A.E. *

RETURN OF POST DESPATCH. HI-FI STOCKISTS. COMPONENT SPECIALISTS ALL MODELS "BAKER SPEAKERS" IN STOCK

BAKER IZIN. MAJOR £9



30-14,500 c.p.s., 12in. double cone, woofer and tweeter cone together with a BAKER ceramic magnet assembly having a flux density of 14,000 to zeft latet a ben sensy 145,000 Maxwells. Bass resonance 40 c.p.s. Rated 20 watts. Voice coils 3 or 8 or 15 ohms, Post Free

Module kit, 30-17,000 c.p.s. with tweeter, baffle and £11.50 instructions.

BAKER "BIG—SOUND" SPEAKERS p 25' 'Group 35' 'Gro Group 25' ' Group 50' 12 inch £7 12 inch £9 15 inch £19 3 or 8 or 15 ohm 3 or 8 or 15 ohm 8 or 15 ohm

TEAK HI-FI SPEAKER CABINETS. Fluted wood front For 12in, round Loudspeaker ... £9, Post 25p
For 13 × 8in, Loudspeaker ... £5. Post 25p
For 10 × 6in, round Loudspeaker ... £4. Post 25p LOUDSPEAKER CABINET WADDING 18in, wide, 15p ft.

THIS ELAC CONE TWEETER IS OF THE VERY LATEST DESIGN AND GIVES A HIGHER STANDARD OF PERFORMANCE THAN MORE EXPENSIVE UNITS.



The moving coil diaphragm gives a good radiation pattern to the higher frequencies and a smooth extension of total response from 1,000 cps to 18,000 cps. Size 31 × 81 × 2in. deep. Rating 10 watts. 3 ohm or 15 ohm models.

TWO-WAY XOVER NETWORK 3000 c/s. With variable tweeter attenuator giving accurate high/low frequency balance. Mounted on panel 5½in, × 4in, with control knob, tweeter and weofer leads and input terminals. Suitable for 3 to 8 ohm imp.

input terminals. Suitable for 8 to 8 ohm imp.

Horn Tweeters 2-16kc/s, 10W 8 ohm or 15 ohm \$1-50. De Luxe Horn Tweeters 2-18 Kc/s, 15W, 8 ohm £8. TWO-WAY \$000cps CROSSOVERS 8 or 8 or 15 ohm £8. TWO-WAY \$000cps CROSSOVERS 8 or 8 or 15 ohm £8. SPECIAL OFFER! 80 ohm, 2½a., 2½n., dia.; 38 ohm. 3in. 25 ohm, 3in. dia.; 6 × 4in.; 8 × 5in.

50 ohm, 3in. dia.; 6 × 4in.; 8 × 5in.

60 P EACH TYPE 8 ohm, 6 × 4in., 3 ohm, 2½in, 5in. 5 × 3in. 7 × 4in. LOUDSPEAKERS P.M. 3 OHMS. 5½in. £1.10; 8 × 5in. £1.25; 8 × 2½in. 60p; 8in. £1.75; 10 × 6in. £1.90. 5in. WOOFER 8 watts max. 20-10,000 cps. 8 or 15 ohm £1.80. ELAC 8 in. De Luxe Ceramic 8 ohm or 15 ohm £2.50. ELAC 8 in. De Luxe Ceramic 8 ohm or 15 ohm £2.50. ELAC 8 in. De Luxe Ceramic 8 ohm or 15 ohm £2.50. ELICATE BOUTPUT TRANS. 50 in. £1.25; 8 × 2½in. dia. 4 watt; 10in. dia. 5 watt; 12in. dia. 6 watt 3 or 8 or 15 ohm models £1.95 each. Post 15p. SPEAKER COVERING MATERIALS. Samples Large S.A.E. GOODMAN'S OUTPUT TRANSFORMER 4 watt push-pull for valves ELS4 etc., 3, 8 and 15 ohms 85p. Post 20p.

100 WATT HIGH POWER P.A. AMPLIFIER
4 inputs speech and music. Response 10-30,000
Matches all loudspeakers. Weight only 12 lb.
A.C. mains 200/250V. Details S.A.E. £36 Post

EAGLE PRODUCTS

SUPPLIED AT LOWEST PRICES ILLUSTRATED EAGLE CATALOGUE 25p. Post Free. £4

BARGAIN AM TUNER. Medium Wave. Transistor Superhet. Ferrite aerial. 9 volt.

BARGAIN 4 CHANNEL TRANSISTOR MIXER
Add musical highlights and sound effects to recordings.
Will mix Microphone, records, tape and tuner
with separate controls into single output. 9 volt. £3

BARGAIN FM TUNEE 88-108 Me/s Six Transistor. 9 volt Printed Circuit. Calibrated slide dial tuning. Walnut Cabinet. Size 7 × 5 × 4inch £7.50

BARGAIN FM TUNER as above less cabinet FM STEREO MULTIPLEX ADAPTOR. For above or general use, Ready made with 4 transistors, 6 diodes.

BARGAIN 3 WATT AMPLIFEIR. 4 Transistor Push-Pull Beady built, with volume control. 9v. £3.50

COAXIAL PLUG 6p. PANEL SOCKETS 6p. LINE 18p. OUTLET BOXES, SURFACE OR FLUSH 26p. BALANCED TWIN FEEDERS 5p yd. 80 ohms or 300 ohms. JACK SOCKET 8td. open-circuit 14p, closed circuit 23p; Chrome Lead Socket 38p. Phono Plugs 5p. Phone Socket 5p. JACK PLUGS Std. Chrome 15p; 3-5mm Chrome 14p. DIN SOCKETS Chassis 3-pin 10p; 5-pin 10p, DIN SOCKETS Lead 3-pin 18p; 5-pin 25p. DIN PLUGS 3-pin 18p; 5-pin 25p. VALVE HOLDERS, 5p; CERAMIC 8p; CANS 6p.



E.M.I. TAPE MOTORS 120v. or 240v. AC. 1,200 r.p.m. 4 pole 135mA. Spindle 0-137×0-75in. Size 31×21×21im. (illustrated). Post 15p.

BALFOUR GRAM MOTORS
120y, or 240y. A.C. 1,200 r.p.m. 4 pole
50mA. Spindie 7 × 3/20, Size
21 × 21. × 11in. Post 15p

E1. 25

CALLERS WELCOME

CUSTOMERS FREE CAR PARK. 337 WHITEHORSE ROAD, CROYDO! Open 9-6 p.m. (Wednesdays 9-1 p.m., Saturdays 9-5 p.m. CROYDON List 5p. Written guarantee with every purchase. (Export: Remit cash and extra postage.) Buses 133, 68 pass door. S.R. Stn. Selhurst. Tel. 01-684-1665


There's only one way to buy stereo equipment. Listen to it. Lots of it. Until you find the sound you like for the money you've got.

Sound advice. But try acting on it in 99% of hi-fi dealers and you'll be asked to show the colour of your money. We at Roc think that's unfair. So we fitted out our store in the Edgware Road with a series of sound systems, so you can hear all the stereo you want until you find the equipment you like. With no hustling.

But if you're one of those poor unfortunates who cannot make it in person, we'll sell you a system by mail. We've got the best range'in town from single speakers to complete stereo set-ups.

Here are just six of the systems we've got in stock.

Fill in the coupon and we'll have our systems brochure back to you by return:



Name

ROC ELECTRONICS LIMITED 193 EDGWARE ROAD LONDON W21ET

System I.

Amplifier

Output: Frequency Response:

Inputs:

Controls: Speakers:

Capacity:

Turntable:

Frequency Response:

6 Watts 40-16000 Hz.

50-10000 Hz.

Garrard 2025TC, Ceramic Cartridge,

4 Watts per channel

Tuner, Ceramic Cartridge

Volume, Tone & Balance

Base and Cover Matching AM/FM/FM Stereo Tuner

System II.

Amplifier Output:

Frequency Response:

Inputs:

Controls:

Speakers:

Capacity: Frequency Response:

Turntable:

Price: £49.90

8 Watts per Channel

40-18000 Hz.

Tuner, Tape, Ceramic Cartridge Volume, Bass, Treble and Balance

10 Watts

40-19000 Hz. As system I.

System III.

Amplifier

Output: Frequency Response:

Inputs: Controls:

Speakers:

Turntable:

Price: (A) £59.90 (B) £69.90

15 Watts per Channel

30-18000 Hz.

Tuner, Tape, Magnetic & Ceramic Volume, Bass, Treble and Balance

As System II

System IIIA Garrard 2025TC,

Ceramic Cartridge, Base and Cover System IIIB Garrard SP.25 MK III, Magnetic Cartridge, Base and Cover System IV.

Amplifier

Output:

Address

Frequency Response:

Inputs:

Controls:

Speakers:

Capacity:

Frequency Response:

Turntable:

20 Watts 35-20000 Hz. Garrard SP.25 MKIII, Magnetic Cartridge,

Base and Cover £36.00

TELEPHONE: 01-723 6211

20 Watts per Channel

Price: £79-90

Matching AF/FM/FM Stereo Tuner:

System V.

Tuner Amplifier Output:

Frequency Response:

Inputs:

Controls: FM Sensitivity:

AM Sensitivity:

Speakers: Capacity:

Frequency Response:

Turntable:

System VI.

Amplifier

Output: Frequency Response:

Inputs:

Controls:

Speakers:

Capacity:

Frequency Response:

Turntable:

Price: £115:00

18 Watts per Channel

30-20000 Hz.

Tape & Magnetic Cartridge 2 Volume, Bass, Treble and Tuning

25–20000 Hz, Tuner, Tape Magnetic & Ceramic Cartridge

2 Volume, Bass, Treble and Loudness

2.5 micro volts 100 micro volts

20 Watts 35-20000 Hz.

As System N

Price: £182:00

30 Watts per Channel

20-30000 Hz.

Auxilliary, Magnetic & Ceramic

Cartridge

Volume, Bass, Treble, Balance, Loudness and Monitor

30 Watts

35-20000 Hz.

Thorens TD150AB Magnetic Cartridge, Base & Cover

999

This MONTH'S Best Buy ...



AKG K50 Dynamic Stereo headphones

Complete with spare ear mufts.

(Total value £10.40) Our £5.90 +23p p. &p.

Available only from us at this price. Due to entire purchase of manufacturer's remaining stock this fantastic offer is open only white stocks last.



GARRARD SP25

mk II £11.50 Plus 50p

Normal price £15-57

Single record playing unit.
Features include one and pause and automatic pick-up return and switch off.

witch off.
Wired with mains cable and 5ft.
twin screened stereo cable,
5 pin din plug. 53p extra.
AP75 Complete with base and
cover £25 plus 75p carriage.

PLUGS?	\$ n
1. 1000: - All.	- 57
The Arm	3
The Care	inc.
Pack 107 5-Pin Din	
Pack 108 3-Pin Din	720p
Pack 135 #" Jack	25p
Pack 130 ±" Jack Stereo	48p
Pack 103 Loudspeaker Plug Pack 100 Phono Plug	15p
Pack 230 3-Pin Socket	6p 23p
Pack 236 5-Pin Socket	30p
Pack 234 Loudspeaker Socket.	30p
■ Ready-made Leads	1
3-pin to 3-pin Din 3-pin to open end	63p
5-pin to 5-pin Din	53p 80p
5-pin to open end	65p
5-pin to 4 phono plugs	93p
Speaker lead Din to spade	12ft
38p. Extension lead Din plu socket 12ft, 65p	g to
All leads approx. 6ft. in len	ath.
Post free, by return.	



PLINTH & COVER £5.25

Unbeatable Value

plus 50p p. & p Suitable for AT60; SP25; 3000; 2500; 3500. Superb finish. Spindle can be left in position with cover on. Cover of neutral smoke tint perspex.

Also available for AP75; SL99; SL75 £6-88 plus 500 care.

Replacement Stereo DIAMOND STYLI

8TA 9TA 9TAHC GP91 ST4 ST9 EV26 GC8 others on request

75p each

Countdown SPEAKER

Teak Cabinet

£12 Insurance

A speaker of out-standing specifi-cations and technical merit. Solid

leak cabinet size: 14" x 10" x 6". Originally designed for use with our Countdown stereo budget system but now available separately.

EMI I0w matched loudspeaker set 450

Our price £3.75 Inc. 25pp. &p.

13½" x8½" elliptical loudspeaker and independent high frequency
units with associated
crossover network. Frequency range 55 to
13000Hz. The cone of
the bass unit has a surround designed for high
travel glving freedom from distortion
when operated at low frequencies.
Also 350 KIT 20W
Frequency range:



Frequency range: 20 to 20,000Hz. Normal price £12.50

plus 40p p & p

Also 150 KIT 10W £2.50 plus 3, 8 or 15 ohms £2.50



SINCLAIR Project 60

SAVE nearly £5 Normal price £23-90

Designed for building into plinths etc., complete with two Z30 Output stages carr. Send S.A.E. for full technical brochure. SINCLAIR 2000 AMPLIFIER SAVE £6:30 Our price £24.15

Magnetic cartridges

Diamond £4.75

plus 13p p. & p.

Today's value £5.
Stylus replacement can be carried out without removing cartridge. Fully guaranteed.



SONOTONE

Cartridge ...

(Fitted Diamond Styll)
(Ceramic) II st price £4-10
Sensitivity:
9TAHC 55mV/cm/sec
rms minimum at 45° at
1,000Hz measured on 13p
Decca SXL2057

phire 78 Diamond

Ronette 105 Stereo cartridge (Sapphire 78 Diamond LP) £1-25 13p. p. & p

. FRAN (WOOD GREEN) LTD

123 ALEXANDRA ROAD, HORNSEY, LONDON, N.8. Tel: 01-888 1662

PADGETTS RADIO STORES

OLD TOWN HALL, LIVERSEDGE, YORKS

TEL. HECKMONDWIKE 4285

40 ONLY. The much sought after Sighting Computer Mark XIVA. For the model maker. Condition Good. £2.50p (50/-) Carriage £1.00 (£1)

AMPLIFIER UNIT TYPE A1413. Complete with 5Z4 and 6V6GT valves 250/230 volt. 50 cycle. Transformer, Clean Condition, Untested. £1-25p (25/-). Carriage 75np (15/-).

AIR POSITION INDICATORS. Contains Gears, Ball Races, Dimmer Units, Lamps, Four numbered counters, 24 volt Motor etc. Great interest to the model makers, In good condition, 75pn (15/-). Carriage 50np (10/-).

GROUND POSITION INDIGATOR. Contains 24 volt lamp, Prisms Mirror, Gears. Could interest schools & model makers, 75np (15/-). Carriage 75np (15/-).

REW BOXED UNIT TYPE 8197. Contains two Toggle D.P.S.T. switches, also one Press Toggle D.P.S.T. Sixteen Miniature, 500 Ohm. Presset Pots RX TX switches etc. 25np (5/-). P. & P. 22inp (4/6). \$3.90 (£3) per dozen. Carriage paid.

TOGGLE SWITCHES. Ex Units D.P.D.T. 10up (2/-). D.P.S.T. 5np (1/-), S.P.S.T. Spring Loaded 10up (2/-), D.P.S.T. Press Button Spring Loaded 10up (2/-), P. & Pon any switch 4np (9d), Dov. Post Paid.

G.P.O. RELAYS EX-UNITS, 400 Ohms and 600 Ohms 50np (10/-) per doz. P. & P. 25np (5/-). Sample Relay Sup (1/3). P. & P. 5np (1/-).

MINIATURE BRASS LAMP HOLDER. 10np (2/-), P. & P. 5np. (1/-). 90np (18/-) per doz. Post Paid. Base Board Type.

RECLAIMED 1.V. TUBES with 12 months Guarantee. 17" AW 43/80 £1-50p (30/-). MW 43/89 £1-50p (30/-). AW 43/88 £2-00 (40/-). Carriage and Insurance on any tube £1-00 (20/-).

12 CHANNEL COMPLETE UNTESTED T.V. SETS. £2.50p (50/-). Carriage and urance £1,50p (30/-).

SPEAKERS REMOVED FE.OM T.V. SETS. All 3 Ohm and P.M. 6×4 . 15np (3/-). 7×4 . 25p (5/-). 8×2 ł 25np (5/-). Post on any Speaker 20np (4/-).

VALVE LIST—Ex Equipment 3 months guarantee, Single valves. Post 3np (7d), over 3 valves P. & P. Paid.

ARP12	5np (1/-)	PCC84	10np (2/-)	P Y 82	8np (1/7)
EB91	4np (9d)	PCF80	10np (2/-)	PZ30	25np (5/-)
EF85	15np (3/)	30P12	25np (5/~)	U191	25np (5/-)
EBF80	15up (3/-)	30F5	15np (3/-)	U251	25np (5/-)
ECC81	15np (3/-)	PCL84	20np (4/-)	6BW7	10np (2/-)
ECC82	15np (3/-)	PCL82	20ap (4/)	6U4	25np (5/-)
ECL80	10np (2/-)	PCL83	25np (5/-)	6P28	25ap (5/-)
EF50	5np (1/-)	PL36	25np (5/)	20D1	15np (3/-)
EF80	8np (1/7)	PL81	20np (4/-)	20P1	
EF91	4np (9d)	PY33	25np (5/-)	20P3	25np (5/-)
EY86	25np (5/-)	PY81			15ap (3/-)
200	20HP (0)-) (LIOI	8np (1/7)	30P4	25ap (5/-)

YOUR CAREER in RADIO & **ELECTRONICS?**

Big opportunities and big money await the qualified man in every field of Electronics today—both in the U.K. and throughout the world. We offer the finest home study training for all subjects in radio, television, etc., especially for the CITY & CUILDS EXAMS (Technicians' Certificates); the Grad. Brit. I.E.R. Exam.; the RADIO AMATEUR'S LICENCE; P.M.G. Certificates; the R.T.E.B. Servicing Certificates; etc. Also courses in Television; Transistors; Radar; Computers; Servo-mechanisms; Mathematics and Practical Transistor Radio course with equipment. We have OVER 20 YEARS' experience in teaching radio subjects and an unbroken record of exam. successes. We are the only privately run British home study College specialising in electronics subjects only. Fullest details will be gladly sent without any obligation. Big opportunities and big money await the qualified man

To: British National Radio School, Reading, Berks.

Please send FREE BROCHURE to

NAME

4/71



* TRANSISTORISED FM TUNER

6 TRANSISTOR

HIGH QUALITY
TUNER, SIZE
ONLY 64 ×2 in.
3 I.F. stages.
Double tuned discriminator. Ample
output to feed most
amplifiers. Operates on 9 V battery. Coverage
88-108Mc/s. Ready built ready for use, Fantastic value for money. 26.371. P. & P. 12 ip.
Stereo multiplex adaptors £4.971.

AVO CT471A MULTIMETER

Battery operated, fully transistorised. Benefitvity 100mΩ/v.
Measures AC/DC Voltages 12mV to 1,200v. AC/DC Current 12nA to 1.2 Amp.
Resistance 12 ohm to 120 mΩ
HF, VHF, UHF Voltage with multiplier 4v to 400v up to 50 Me/s, 40mV to 4v up to 1,000 Me/s.
Offered in perfect condition.
255 each. Carr. 50p.

CRYSTAL CALIBRATORS NO. 10



Small portable crystal controlled wavemeter. Size 7 × 7½ × 4in. Frequency range 500 Kc/s-10 Mc/s on harmonical. harmonics). (dial.

B.C. 221 FREQUENCY METERS latest release 125 KHz—20 MHz. Excellent condition. Fully tested and checked and complete with calibrator charts, \$27.50 each. Carr. 50p.

AM/FM SIGNAL GENERATORS



GENERATORS
Oscillator Test No.
2. A high quality
precision instrument made for the
ministry by Airmec.

ministry by Airnec. Frequency coverage 20-80 Me/a. AM CW/FM. Incorporate precision dial, level meter, precision attenuator 1µV-100mV. Operation from 12 volt D.C. or 0/110/200/250 volt A.C. Size 12 × 8\frac{1}{2} \times \text{9}\frac{1}{2} \times \text{9}\frac{1}{2} \times \text{9}\frac{1}{2} \times \text{1}\text{1} \text{1} \text{2} \text{1} \text{1} \text{1} \text{1} \text{2} \text{1} \text{1} \text{1} \text{2} \text{2} \text{2} \text{3} \text{1} \text{2} \text{2} \text{3} \text{2} \text{3} \text{2} \text{3} \text{2} \text{3} \

AVO CT.38 ELECTRONIC

MULTIMETERS

High quality 97 range instrument which measures A.C. and D.C. Voltage. Current, Resistance and Power Output Ranges D.C. volts 250mV-10,000v. (10 meg Ω -11 0meg Ω input). D.C. current 10μΑ-25 amps. Ohnas, 0-1,000 meg Ω A.C. volt 100mV-250V (with B.F. measuring head up to 250 Mc/s) A.C. current 10μΑ-25 amps. Power output 50 micro-watts-5 watts. Operation 0/110/200/250V. A.C. Supplied in perfect condition complete with circuit lead and R.F. probe. 225. Carr. 75p.

ADMIRALTY 62B RECEIVERS



High quality 10 valve receiver manufactured High quality 10 valve receiver manufactured by Murphy. Coverage in 5 bands 150·300 Kc/s, 560 Kc/s-1.5Mc/s; 3.9-30.5 Mc/s I.F. 500/Kc/s. Incorporates 2 R.F. and 3 I.F. stages, bandpass filter, noise imiter, crystal controlled B.F.O. calibrator I.F. output, etc. Built-in speaker, output for phones. Operation 150/230 vol A.C. Size 19\frac{1}{2} \times 18\frac{1}{2}\$. Y. 16\times Meight 114\times Offered in good working condition. \$22.50. Carr. £1.50. With circuit diagrams. Also available B41 L.F. version of above, 15 Kc/s-700 Kc/s. £1.750. Carr. £1.50.



700 Kc/s. £17-50. Carr. £1.50.

TO-3 PORTABLE OSCILLOSCOPE

3in. tube. Y amp. Sensitivity 0·1v p-p/CM. Bandwidth 1·5 cps-1·5 MHz. Input imp. 2 meg Ω 25pF X amp. sensitivity 0·9v. p-p/CM. Bandwidth 1.5 cps-800KHz. Input imp. 2 meg Ω 20pF. Time base. 5 ranges 10 cps-300 KHz. Synchronization. Internal/external. Illuminated scale 140 × 215 × 330 mm. Weight 15j ib. 220/240V. A.C. Supplied brand new with handbook. £37-50. Carr. 50p. 50p.

TO-2 PORTABLE OSCILLOSCOPE

TO-2 PUNIABLE Conference of the conference of t 230mm. Weight 8lb. 220/240 V s.c. Supplied brand new with hand-book. £22.50. Carr. 50p.



USED EXTENSIVELY BY INDUSTRY, GOVERNMENT DEPARTMENTS, EDUCATIONAL AUTHORITIES, ETC.

"SEW" NEW CLEAR PLASTIC METERS



50µA...

TYPESW.100 100-x 80 mm.

20V. D.C	£2-97
50V: D.C	\$2-97
300Y, D.C.	\$2.97
1 amp. D.C.	£2:97
5 amp. D.C.	£2-97
300V. A.C.	£2:97
VU Meter	£3.70
	50V. D.C 300V. D.C. 1 amp. D.C. 5 amp. D.C. 300V. A.C.

DESIGNS! BAKELITE PANEL

METERS TYPE S-80 80 mm. square fronts

50µA	23-121
50-0-50µA	£2.97
100μΑ	£2.97
100-0-100µA	22.87
500µA	\$5.95
ImA	22-47
20V. D.C	89-471

50μA ... £2 00 50-0-50μA £1-87‡ 100μA £1-87‡ 100-0-100μA £1-75 200μA £1-75 500μA £1-50

100-0-100µA £1.75 200µA £1.75 500µA £1.50 500µA £1.50 500-0-500µA £1.87‡ 1ma £1.87‡ 2ma £1.87‡ 5ma £1.87‡ 5ma £1.87‡ 5ma £1.37‡ 10ma £1.37‡ 20ma £1.37‡ 100ma £1.37‡ 100ma £1.37‡

100-0-10-1 200μA 21-60 590μA 21-50 1mA 21-50 5mA 21-50 10mA 21-50 21-50 21-50

100µA ... £2-25 100-0-100µA £2-25



1 amp.... 2 amp.... 5 amp....

5 amp.

Type MR.45P. 2in. square fronts.

50μA. 22·10

100μA. 22·10
100-50μA. 22·10
100-0-100μA±1.87½
500μA. 21·60
100μA. 21·60
100μA. 21·60
100-0-600μA±1.87½
500μA. 21·60
10πA. 21·50
10πμ. A.C. *21·50

"SEW" BAKELITE PANEL METERS

Type MR.65. 34in. square fronts.

500mA . . . £1
1 amp. . . . £1
5 amp. . . . £1

5 amp. . £1.37±
10 amp. £1.37±
10 v. D.C. £1.37±
15 v. D.C. £1.37±
30 v. D.C. £1.37±
50 v. D.C. £1.37±
50 v. D.C. £1.37±
50 v. D.C. £1.37±
50 v. A.C. £1.37±

£1.87 £1.87 £1.87 £1.37 £1.37 £1.87

£1.87 £1.87 £1.87 £1.87 £1.87 £1.87

"SEW" CLEAR PLASTIC METERS Type MR.38P. 1 21/82in. square fronts. 200mA . 21:37/ 300mA . 21:37/ 500mA . 21:37/ 750mA . 21:37/

£2.60 £2.60 £2.60 £2.60 £2.60

Type MR.85P. 42in. × 42in. fronts. 50mA ... 100mA ... 500mA ... 1 amp. 5 amp. 42-60



339	20V.
50uA 23-60	50V.
50-0-50µA £8.10	3001
100μΔ £3:10	15V.
100-0-100μA 23 10 200μA 22 87	300V 8 Me
500ДА 22.75	VU
500-0-500µA £2-60	1 am
1mA £2-60	5 am
1-0-1mA £2 60 5mA £2 60	10 at
10mA £2-60	30 az

20V. D.C £2-60
50V. D.C £2.60
150V. D.C. 22-60
300 V. D.C. £2.60
15V. A.C £2.60
300V, A.C. £2-60
8 Meter 1mA 22-87
VU Meter £8-60
1 amp. A.C. # £2:60
5 amp. A.C.* £2-66
10 amp. A.C. #22.60
20 amp. A.C. \$2.60
30 amp. A.C. \$2.60
in' annua funnia

Type MR.52P. 22in. square fronts.

50µA	£3-10	10V, D.C £2.00
50-0-50µA	22-60	20V. D.C 22:00
100µA	22 60	50V. D.C £2:00
100-0-100µA	£2-371	300V. D.C. £2.00
500grA	\$2-25	15V. A.C £2-00
ImA	£2-00	300V. A.C. \$2:00
5mA	£2-00	8 Meter 1mA £2-10
10mA	#2-00	VU Meter £3-10
50mA	£2.00	1 amp. A.C.* £2-00
100mA	#2-00	5 amp. A.C. \$2.00
.500mA	£2-00	10 amp. A.C.*£2-00
1 amp	£2.00	20 amp. A.C.*£2-00
5-amp	£2-00	30 amp. A.C. \$2:00
_		

Type MR.65P. 33in. × 34in. fronts.

50иА	3.37	10V. D.C	£2·10
50-0-50µA	22.75	20V. D.C	£2-10
100цА	£2-75	50V. D.C	£2-10
100-0-100µA		150V.D.C	£2-10
	22-60	300V. D.C.	£2-10
200μΑ			\$2.10
500µA	£2-37±	15V. A.C	
500-0-500µA	#2-10	50V, A.C	£2·10
1mA	22-10	150V. A.C.	£2·10
5mA	£2.10	300V. A.C.	£2 10
10mA	22-10	500V. A.C.	£2-10
50mA	£2-10	S Meter 1mA	£2-371
100mA	£2·10	VU Meter	£3.37
500mA	£2-10		£2.10
	£2·10	100mA A.C.	
I amp		200mA A.C.	
b amp.	£2 10		
10 amp	\$2.10	500mA A.C.	TS.TA
15 amp	£2·10	1 amp. A.C.	£2.10
		5 amp. A.C.	#2·10
30 amp	£2-10	10 amp. A.C.	#£2·10
50 amp	£2.371	20 amp. A.C.	*£2·10
	22.10	30 amp. A.C.	*£2-10

*MOVING IRON-

ALL OTHERS MOVING COIL Please add postage



a. square fronts. 500mA ... £1-75 1 amp. ... £1-75 15 amp. ... £1-75 15 amp. ... £1-75 150 amp. ... £1-75 50 amp. ... £1-75 50 amp. ... £1-75 50 xmp. ... £1-75 10V. D.C. ... £1-75 10V. D.C. ... £1-75 10V. D.C. ... £1-75 300V. D.C. £1-75 300V. D.C. £1-75 300V. A.C. * £1-75 50V. A.C. * £1-75 50V. A.C. * £1-75 150V. A.C. * £1-75 150V. A.C. * £1-75 150V. A.C. * £1-75 1500mA A.C. * £1-75 10 amp. A.C. * £1-75 10 amp. A.C. * £1-75 50 amp. A.C. * £1-75 1003-0-10044 1223 500µA £2:10 1mA 21:75 1-0-1mA £1:75 5mA £1:75 10mA £1:75 50mA £1:75 100mA £1:75 **EDGWISE METERS**

Type PE.70. 3 17/82in. × 1 15/32in. × 23/4 in. deep. 500µA \$2.60 100-0-100µA £2 2004A

SEND FOR ILLUSTRATED BROCHURE ON SEW PANEL METERS—DISCOUNTS
FOR QUANTITIES

POWER RHEOSTATS



25 WATT. 10/25/50/100/250/500/1000/1500/2500 or 5000 ohms, 72 p. 2. 2. 7 p. 60 WATT. 10/25/50/100/250/500/1000/2500 or 5000 ohms, 21.05 P. & P. 7 p. 100 WATT. 1/5/10/25/50/100/250/500/1000 or 2500 ohms, 21.37 p. & P. 7 p.

MARGONI TF142E DISTORTION FACTOR METERS, Excellent condition. Fully tested. £20. Carr. 75p.

TRANSISTORISED L.C.R. A.C. MEASURING BRIDGE



MEASURING BRIDGE

A new portable bridgeoffering excellent range and accuracy at low cost. Ranges: R.

1Ω-11·1 meg Ω

6 Ranges: ±1%.

L1 μ H · 111

HENRYS 6 Ranges: ±1110mFd.

6 Ranges: ±1110mFd.

6 Ranges: ±110mFd.

6 Ranges: ±2%. TURNS RATIO 1:1/1000
1:11100. 6 Ranges: ±1%. Bridge voltage at 1,000 cps. Operated from 9 volts. 100μA.

Meter indication. Attractive 2 tone metal case. Size 71 × 5 × 2in. £20. P. & P. 25p

COSSOR 1049 DOUBLE BEAM OSCILLOSCOPES D.C. coupled, Band width 1Kc/s. Perfect order, \$25, Carr. \$1.50.

TE-20 RF SIGNAL GENERATOR



TE-20 RF SIGNAL GENERATOR

Accurate wide range signal generator covering 120 kc/s-260

Mc/s on 6 bands.

Directly calibrated variable R.F. attenuator. Operation 200/240V a.c.

Brand new with instruction. \$15.

P. & P. 37†p. S.A.E. for details,

LELAND MODEL 27 BEAT FREQUENCY OSCILLATORS

Prequency 0-20 Kc/s, on 2 ranges. Output 500 Ω or 5k Ω. Operation 200/250V. A.C. Supplied in perfect order, \$12.50. Carr. 50p.

MARCONI TF885 VIDEO OSCILLATORS -5 mc/s Sine SquareWave £45, Carr. £1.

LAFAYETTE TE-46 RESISTANCE CAPACITY ANALYSER

2 pF-2000 mFd 2 ohms 200 meg-ohms. Also checks impedance, turns ratio, insulation, 200/250V. A.C. Brand New £17.50. Carr. 371p.



ADVANCE TEST EQUIPMENT

Brand new boxed in original scaled cartons VM79. UHF MILLIVOLT METER. 100 Ke/s to 1,000 Me/s, AC. 10mV to 3v. DC. 16 mV to 3v. Current 0.01 uA to 0.3 mA. Besistance 1 bhm to 10 megolum.

ZIZ5. TRANSISTOR TESTER. Full range of facilities for testing PNP or NPN tran-sistors in or out of circuit. \$37-50. Carriage 50p per item.

MARCONI TF195M BEAT FREQUENCY OSCILLATORS

40 ke/s. £20. Carr. £1-50



ring full details of a of HI-FI EQUIP-TS, TEST EQUIP-NICATIONS EQUIP-Our latest edition giving comprehensive range of HI-FI EQUIP-MENT, COMPONENTS, TEST EQUIP-MENT and COMMUNICATIONS EQUIP-MENT, FREE DISCOUNT COUPONS VALUE 50p. (10/-) 248 pages, fully illustrated and detailing thousands of items at bargain



SEND NOW! ONLY 37½ p P&P 10p

G. W. SMITH & CO (RADIO) LTD. Also see next two pages

I-CONDUCTORS/VAL

Bi	RΔ	ND	NE	VA/	& FI
	-	TRANS	_		X F
IN914	71	AC187	80	BY12	
IN4001 IN4002	8 ₁ 9 ₁	ACY17	30;	BY12	7 20p
IN4003 IN4004	101	ACY19	25 25	P BYZ1	0 40p 1 85p
IN4005 IN4006	121	ACY21	22	61 RV Z.1	3 25p
IN4007 IN4148	201	ACY22	17	p MJ480 p MJ481	97p
IN5054 2G301	22j 20j	AD140	16; 50;	MPF1	
2G302 2G303	25	AD161	50 37	p MPF1 p MPF1	04 87p
2G306 2G308	80 ₃	AF114	87 ₁ 25 ₁	n NKT9	14 15p
2G309 2G371	301 221	AF116	25 ₁	NKT2	16 37p
2G374 2G381	27g 25g	AF118	25) 62)	DINKT	41 27p
2N696 2N697	175	AF124	201 251	d NKT2	71 25p
2N698 2N706	42p	AF126 AF127	17,	NET	72 25p
2N706A 2N708	12p 15p	AF178	30 ₁	NKT2	75 25p
2N914 2N916	22p 22p	AF181	521 421	NKT2	81 27p
2N918 2N929	37p 22p	WE TRE	401	NKT4	04 62p
2N930 2N1131	25p 30p	ASY27	251 321	NKTI	73 25p 0439
2N1132 2N1302	30p	ASY28	201 421	OA5	37p 20p
2N1303 2N1304	22p 25p	AUY10	97p 7p	OA47	25p. 10p
2N1305 2N1306	25p 25p	BC107	12p	OA70	10p 10p
2N1307 2N1308	25p 30p	BC109	12p 25p	OA81	10p 12p
2N1809 2N1613	25p 22p	BCI16	40p 55p	OA90	10p
2N1711 2N1889	25p 32p	BC128	55p 17p	OA95	7p
2N1893 2N2147	50p 75p	BC148	12p 20p	OA202	10p
2N2160 2N2193	65p 47p	BC167	15p 17p	OC19	37p 97p
2N2217 2N2218	40p 80p	BULTY	25p 25p	0022	50p 60p
2N2219 2N2368	32p	BC182L BC184L	10p 12p	OC24	60p 87p
2N2369 2N2369A	20p	BC212L BCY30	12p 25p	OC26	25p 62p
2N2484 2N2613	85p 85p	BCY31 BCY32	30p 50p	OC29	62p 50p
2N2646 2N2904	50p	BCY33 BCY34	25p 30p	OC36	62p 25p
2N2923 2N2924	17p 17p	BCY38 BCY42	40p 15p	0C42 0C44	30p 17p
2N2925 2N2926G	17p 12p	BCY43 BCY71	20p	0C45 0C46	159 27p
2N2926Y 2N29260	12p	BCY72 BCZ13	15p	0C70 0C71	12p 15p
2N3053 2N3054	25p 50p	BD121 BD123	65p 80p	OC72 OC73	25p 30p
2N3055 2N3391A	75p	BD124 BF115	80p	0074 0075	80p 25p
2N3416 2N3570 €	37p	BF117 BF167	47p 25p	0076 0077	25p 40p
2N3702 2N3703	12p 12p	BF173 BF180	30p 37p	OC81	20p 25p
2N3704 2N3705	17p	BF181 BF182	87p	OC81D OC83	20p 25p
2N3706 2N3707	22p 15p	BF184 BF185	25p 25p	OC84 OC139	25p 25p
2N3708 2N3709	17p 12p	BF194 BF195	17p 16p	OC140 OC169	87p 20p
2N3710 2N3711	12n	BF200 BF224	37p 80p	OC170 OC171	25p 30p
2N3819 2N3903	12p 85p 25p	BF225 BF244	80p 47p	OC200 OC201	40p 60p
2N3904 2N3905	25p 80p	BFX12 BFX13	22p 25p	OC202 OC203	75p 40p
2N3906 2N4058	30p	BFX29 BFX30	30p 32p	OC204 OC205	40p 62p
2N4059 2N4061	17p 25p 15p	BFX44 BFX85	87p	OC207 OCP71	75p 97p
2N4062 2N4286	22p	BFX86 BFX87	32p	ORP12 ORP60	50p
2N4287 2N4288	17p	BFX88 BFV18	25p 25p 25p	P346A PL4001	25p 14p
2N4289 2N4290	17p	BFY20 BFY50	62p 22p	PL4002 PL4003	15p 16p
2N4291 2N4292	15p	BFY51 BFY52	20p 22p	PL4004 PL4005	17p 19p
2N5354 2N5355	270	BFY90 BSX19	67p 17p	PL4006 PL4007	20p 24p
28102 28103	25p	BSX20 BSX21	170	T1843 T1844	40p 12p
28104 40250	37p	BSX76 BSY26	15p 17p	T1845 T1846	17p 17p
40361 40362	55p 60p	BSY27 BSY28	ZUD	BC107/8	
AC107	37p	BSY38	20p	100+	20p

THE PERSON NAMED IN	7.70	サキウエの	201
B8X21	37p	T1844	121
B8X76	15p	T1945	171
BSY26	17p	T1846	171
BSY27	20p	BC107/8/	
BSY28		25 十	
BSY38		100+	10
BSY39		500 +	33
BSY51			71
BSY56		2N3055	
		25+	62y
BSY95A	15p	100 十	50p
BY100	15n		

TH	YRIS	TORS	
OO F	BOD	648.0	0.00

		THY	rist	ORS			L
PIV	50	100	200	300	350	400	I
1A.	25p	27p	37p	40p		47p	L
3A	80p	37p	40p	45p	all-sale-	50p	L
DA	_	55p	65p	_	_	75p	ı
7.4	-	KKm	RKn	200		DOM:	

Ļ	ULLY GUARANTEED					
		4	VAL	VES		
3	OA2 OB2	38 p 45 p	25Z5	80p 42p	I RMING	35p 40p
	0Z4 1L4	20p 20p	25Z6 30C15	65p 80p 85p	1234.001 0	50p 85p
)	IR5 185	35p 25p	30C17 30C18	85p	EM85 EM87	43a
	IT4 IU4	25p 27p	30P5	75p 85p 70p	EY51 EY86	40p 40p
I	TU5 2D21	50p	30FE15		EY87	42p
)	3Q4.	85p 40p 85p	30L15	4 75p 85p 80p	EZ41	45p
l	884 8V4	85p 45p	80219	80p	EZ81	25p 28p
1	5R4	60p	130PL1	80p 80p 70p 83p	GZ32 GZ34	48p 60p
l	5¥3	42p 32p	30PL13	i yub	KT88	£1.70
	5Z4G 8/30L	40p ≥ 75p	35L6 35W4	50p 30p	MU14 PABC8	60p 0 40p
	6AG7	25p 40p	35Z4 35Z5	30p	PC86 PC88	60p 60p
	6AK5	80p 57p	50B5	45n	PC97	45p 48p
	6AL5 6AM6	205	180	40p 50p 45p	PCC84 PCC85	40p 40p
1	6AQ5 6A86	28p 25p 37p	807	50p 50p	LCCSS	55p
1	6ATS 6AUG	200	5782	70p £1:50	PCC189	55p
1	6AV6 6BA6	30p	6146 AZ31 CY31 DAF91	50m	DOTESO.	30p 34p
	6BE6	80p	DAF91		PCF84 PCF86	50p 60p
1	6BH6 6BJ6	450	DEGI	42p 25p 42p	PCF801	80p 50p
1	6BQ7A	40p 85p 65p 85p 70p	DF98 DK91	den	PCF805	50p 75p
1	6BR8 6BW6	65p 85p	DK92 DK96	42p	PCF806 PCF808	70p
1	6BW7 6BZ6	70p 35p	DL92 DL94	25p 45p	PCL82	35p 65p
1	6C4 6CD6	35p 88p #1 15 50p	DL96 DM70	42p 82p	POL84	45p 40p
	6CL6 6CW4	50p 63p	DX 79 DY85 DY87	22n	PCTAG	45p
	6F1 6F6G	62p 30p	E88CC	35p 65p	a, ampo	55p
	6F13	88p	EABC8		PL82	50p 45p
1	6F14 6F15	65p 65p	EB91	85p 20p	PL83 PL84	45p 40p
	6F18 6F23	45p 80p	EBC41 EBC81	55p 80p	PL500 PL504	75p 80p
	6H6 6J4	80p 20p 50p	EBF80 EBF83	40p 40p	PY32 PY33	55p 68p
	6J5 6J5GT	20p	EBF89	32p	PY80	35p
1	6J6 6J7	20p 45p	TC86 EC88	60p	PY82 PY83	80p 38p
l	6K8G 6L6GT	35p 45p	ECC40 ECC84	60p 30p	PY88 PY800	40p 50p
L	6LD20 6Q7	40p	ECC85 ECC88	60p 40p	PY801 U25	50p
L	68A7 68G7	40p 85p	ECF80 ECF82	85p	U26	75p
П	68J7 68K7	40p 85p	ECF86	85p 65p	U52	32p 33p
н	68L7 68N7	25n	ECH35	57p 60p	U191 U281	76p 40p
н	68Q7	35p 40p	ECH42 ECH81	30p	U282 U301	40p 40p
ı	8U4 8V6G avegr	25p	ECH83	40p	UABC80	£1-00 85p
ŀ	6V6GT 6X4	82p 80p	ECL83 ECL86	85p 65p	UAF42 UBC41	50p
Þ	6X5G 6X5GT	30p	BF37A	50p	UBC81 UBF80	40p 40p
	10C2 10F1	50p 90p	EF39 EF40	40p 50p	UBF89 UCC84	85p 49p
	10P13 10P14	55p £1-10	EF41 EF42	65p	UCC85 UCF80	40p 55p
	12AT6 12AT7	30p	EF80 EF85	25p	UCH21 UCH42	60p
Į.	12AU7 12AX7	80p	EF86 EF89	300	UCH81	35p
	12AV6 12BA6	83p	EF91 EF92	33p	UCL83 UCL83	85p 60p
	12BE6 12BH7	85p	EF183	80p	UF41 UF80	80p
E	19AQ5 20D1	850	EFIRA EH90	40p	UF85 UF89	40p 85p
5	201/2	75p	EL34 EL33	21.25 1	UL41 UL84	80p
2	20L1 20P1	50p	EL41 EL42	58p 1	UY41 UY85	45p 80p
5	20P3 20P4	£1-10	EL81 EL84	25p ()	VR105/30 VR150/30	0 88 b
	20P5 25L6	#1-20 1 45p 1	EL91	48p 32p		
	CE	WT. 01	E PAP		Y Tomos	

SEND SAE FOR FULL LISTS: DISCOUNTS 10% on 12+ any one type. 15% on 25+ any one type. Large quantity discounts on application. Postage: Semi-Conductors 8p; Valves 15p.

ZENER DIODES

200mw. (3.3 to 33v) 15p; 1.5watt (2.4 to 400v) 20p; 40 watt (3.9 to 100v) 25p.

INTEGRATED CIRCUITS

1900 40p; L914 40p: L923 60p; IC-10 22-50; SL403 22-25; MC1303 22-62; MC1304 22-75; PA2-46 22-45; CA3005 21-17; CA3011 74p; CA3062 21-65; FCH131 50p; FCH161 50p; FJH141 25p; FJH71 25p; FJH181 25p; FJH221 25p; FJH231 25p; FJH241 25p; FJH231 25p; FJH241 25p; FJH21 21-25; FJH21 60p; FJJ131 60p; FJJ211 21-25; FJY101 25p

HI-FI EQUIPMENT SAVE UP TO 33% OR MORE

SEND S.A.E. FOR-DISCOUNT PRICE LISTS AND PACKAGE OFFERS!



FULL CURRENT RANGE OFFERED BRAND NEW AT FANTASTIC SAVINGS

40 Mk II stereo 28-40 SL72B £26-97 £20-974 £25-974 Al'76 EL75 EL75 EL75R EL95B 2025T/C stereo £9.87} 3000 stereo £10.50 £11-75 #80.75 #40.97




SPECIAL OFFERS!

Garrard SP25 MK III fitted Goldring G800 GOLDRING GL69/2 fitted Goldring G800 cartridge and wooden plinth and plastic cover. Ready wired. Total list price £35.

OUR £22.50 Carr.
PRICE £39 Carr.
PRICE £39 Carr.
PRICE £39

TELETON SPECIAL OFFER!



CRIOT AM/FM STEREO TUNER AMPLIFIER WITH MATCHING PAIR \$A1003
SPEAKER SYSTEMS. Output 4 watts per channel. Excellent reception, AFC, built-in MPX. Cer/XTAL Input. Total List £50-25.
OUR PRICE £29-95. Carr. 63-4p.
Also available with Garrard 20:5T/C Record Changer, Plinth, cover and stereo cartridge, Ready wired £45. Carr. £1-00.

TAPE CASSETTES

Top quality in plastic library boxes. C90 60 min 42±p, 3 for £1:22±. C60 90 min 62±p, 3 for £1:52±. C120 120 min 75p, 3 for £2:7±. Cassette Head Cleaner 56p. Post Extra.



HOSIDEN DHO4S 2-WAY STEREO

HEADSETS

Each headphone contains a 1½ m. woofer, and a ½ m. tweeter. Built in individual level controls. 8 Ω imp. 25-18,000c/s with cable and stereo plug. 25.97½ P. & P. 12½ p.

TELETON SAQ-206 STEREO AMPLIFIER

Latest exciting release. Brand new model, 6 + 6 watts rms. Inputs for mag, xtsl, aux tape. Volume, bass, treble, sliding balance, scratch filter and loudness controls. Rec. List £29. OUR PRICE £18-97 Carr. 37p.

AMERICAN TAPE

AMERICAN TAPE

First grade quality American sapes. Brand new. Discount on quantities, 3in. 225tb. L.P. acetate 174p
34in. 600tb. T.P. mylar 50p
5in. 600tb. std. plastic 424p
5in. 900tb. L.P. acetate 50p
5in. 1,200tb. L.P. mylar 75p
54in. 1,200tb. L.P. mylar 80p
54in. 1,200tb. L.P. mylar 80p
54in. 1,800tb. L.P. mylar 21-124p
54in. 1,800tb. L.P. mylar 21-127
7in. 1,200tb. std. acetate 75p
7in. 1,800tb. L.P. mylar 11-00
7in. 2,400tb. T.P. mylar 12-25
7in. 3,600tb. T.P. mylar 12-25
7in. 3,600tb. T.P. mylar 22-25

B.S.R. McDONALD

MP60 #11-95 610 #15-95 510, #12-95 310 #10-95 Carriage 87‡p extra each item

TEAK BASE AND PERSPEX COVER for above BSR range 23-971. Carriage 371p TPDI SERIES with plinth and cover and ready wired. MP60 £19-50

MP60 £19-50 610 £22-95 510 £20-95 Carriage 50p extra each item

GOODMANS SPECIAL OFFERS!

MAXAMP 30 Stereo Amplifier 15+15 wattr.m.s. with matching STEREOMAX AM/FM Tuner. Total list price £136-52.

OUR £89 THE PAIR PRICE £1

GOODMANS SPEAKERS I

MEZZO III, teak.

OUR PRICE £25.50 pr. Carr. £1

MAGNUM E2, teak.

OUR PRICE £33.00 pr. Carr. £1

MAMBO, teak. List £44.65 pr.

OUR PRICE £32.50 pr. Carr. 50p

MARIMBO
OUR PRICE 235:00 pr. Carr. 50p.
MAGESTER, teak. List £57 each.
OUR PRICE 237:97‡ each. Carr. £1
Magister stand £2:97‡ extra



TE-1035 STEREO HEADPHONES Low cost high performance stereo headphones. Ance stereo acadpanes. From rubber ear cups. Adjustable head-band. 8 ohm impedance. 25-18,000 Hz. With lead and stereo jack plug. ONLY 21.97‡. P. & P. 12‡p

SINCLAIR EQUIPMENT
Project 60. Package offers.

2 x Z30 amplifier, stereo 60 pre-amp, PZ5
power supply. £19. Carr. 374p.
Or with PZ6 power supply £21.
Carr. 374p. 2 x Z50 amplifier,
stereo 60 pre-amp, PZ8
power supply. £21.50.
Carr. 374p.
Transformer for PZ8, £2.971 extra.
Add to any of the above £4.871 for active
filter unit and £18 for a pair of Q16 speakers.
Project 60 FM Tuner £20.971. Carr. 374p.
All other Sinclair products in stock.
2000 Amplifier £22.971 Carr. 374p.
3000 Amplifier £35. Carr. 374p.
Neoteric Amplifier £45.971 Carr. 374p.

ECHO HS-606 STEREO HEADPHONES



Wonderfully comfortable. Lightweight adjustable
vinyl headband,
6ft. cable and
stereo Jack plug,
25-17,000 cps,
6um imp. \$3,37;
P. & P. 12;p.

See opposite page >

RUSSIAN C1-16 DOUBLE BEAM OSCILLOSCOPES

6 MHz Pass Band. Separate Y1, Y2 ampli-flers. Calibrated triggered sweep from 2 sec fiers. Calibrated triggered sweep from to 100 milli sec/cm.
Supplied complete with all accessories and instructions £87. Carr. paid.



MARCONI T/44/TF956

AF Absorption Wattmeter 1 μ/watts to 6 watts. £20. Carr. £1.

TELLY, DECADE RESISTANCE ATTENUATOR



ATTENUATOR
Variable range 0111dB. Connections,
Unbalanced T and
Bridge T, Impedance 600 Ω range (0.1dB × 10) + 10 + 20 + 30 + 40dB.
Prequency: d.c. to 200kHz (-3dB). Accuracy: 0.05dB. + Indication dB × 0.01.
Maximum input less than 4W (50V). Built in 600 Ω load resistance with internal/external switch. Brand new. £27.50. P. & P. 25p.

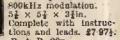
SOLID STATE SINE SQUARE

WAVE C.R. OSCILLATOR
Sine 18-200,000 Hz; Square 18-50,000 Hz
Output max. + 10 dB (10 K ohms)
Operation internal tatteries



ternal tatteries
Attractive 2tone case 7‡
× 5° × 2°.
Price £17-50.
Carr. 17‡p.

TE-16A Transistorised Signal Generator. 5ranges 400kHz-30mHz. An inexpensive instrument for the handyman. Operates on 9v battery. Wide easy to read scale. 800kHz modulation. 5½ × 5½ × 3½in, Complete with instructions and leads. 27 97½. P. & P. 20p.



BELCO DA-20 SOLID STATE DECADE AUDIO OSCILLATOR



New high quality portable instrument. Sine 1 Hz to 100 KHz. Square 20 Hz to 20 KHz. Output max + 10 dB (10 K ohms). Operation 220/240v. A.C. Size 215mm x 150mm x 120mm. Price £27.50. Carr. 25p.

TE-40 HIGH SENSITIVITY

A.C. VOLTMETER

10 meg. toput 10 ranges: 01/003/-1/3/1/3/10/30/100/ 300V. R.M.S. 4cps-1-2 Me/s. Decibels -40 to +50dB. Supplied brand new complete with leads and instructions. Operation 230V. A.C. 217-50.





TE-65 VALVE VOLTMETER

High quality instrument with 28 ranges, D.C.volts 1.5-1,500v. A.C. volts 1.5-1,500v. Resistance up to 1,000 megohms. 200/240v. A.C. operation. Complete with probe and instructions. 217:50. P. & P. 30p. Additional probes available: R.F. 22:12‡; H.V. 22:50.

\$2.50

AUTO TRANSFORMERS 0/115/230V. Step up or step down. Fully

150 W. 300 W. 500 W. 1000 W. 1500 W. 22.371 P. & P. 171p £3.25 P. & P. 221p £4.971 P. & P. 321p £7.25 P. & P. 371p £8.971 P. & P. 421p

SOLID STATE VARIABLE A.C. VOLTAGE REGULATORS



Compact and panel mounting, Ideal for control of lamps, drills, electrical appliances etc. Input 230/240v. A.C. Output continuously variable from 20v—230v. Model MR 2305 5 amp 68 x 46 x 43mm 48 37; Model MR 2310 10 amp 90 x 68 x 60mm 211 97; Postage 12‡p.

MULTIMETERS for EVERY purpose



TECH PT-34. O.P.V. 0/10/ O.P.V. 0/10/50/250/ 500/1,000V. A.C. and D.C. 0/1/100/500mA, D.C. 0/100K. £1-971. P. & P. 121p.

MODEL TE-200 20,000 O.P.V. Mirror scale, overload protection. 0/5/25/125/1,000 V.D.C. 0/10/60/250/L,000 V.A.C. 0/50 mA. 0/80 k/6 meg Ω. -20 m +62 db. 53.75. P. & P. 15p.

MODEL 500 30,000 O.P.V.

MODEL 500 30,000 O.P.V. with overload protection. mirror scale 0/-5/2-5/10/25/10/25/10/25/50/1/2-5/10/25/10

MODEL TE-76. 30,000 O.P.V. 0/3/15/60/300/600/ 1,200v. D.C. 0/6/30/120/600/ 1,200v. A.C. 0/30uA/3/30/ 300mA. 0/16K/180K/L6M/16 Meg Ω. 25-50. P. & P. 15p.

TMK MODEL TW-50K

TMK MODEL TW-50K 46 ranges, initror scale, 50K/Vol. D.C. 5K/Volt A.C. D.C.: Volts 125, 25, 1.25, 25, 5, 10. 25, 50. 125, 250, 500, 1000V, A.C. Volts: 1.5, 3, 5, 10, 25. 50, 125, 250, 500, 1000V D.C. Current: 25, 50uA, 2.5, 5, 25, 50, 25, 500A, 2.5, 5, 25, 50, 26, 500MA, 5, 10 amp, 10 MEGΩ. Decibels: -20 to +81-5 dB, 48.87½. P. & P. 17½p.

TE-900 20,000 Ω/VOLT GIANT MULTIMETER. Mirror scale and overload protection. 6in. full view inster. 2 colour scale. 0/2.5/10/250/1,000/5,000 v. A.C. 0/25/21.5/10/50/250/1,000/5,000 v. D.C. 0/50uA/110/10/500mA/10 amp. D.C. 02K/200K/20 MEG. OHM. 215. P. & P. 25p.

HONOR TE, IOA. 208 II/Voit 5/25/50/250/500/2,500 v. D.C. 10/50/100/500/1,600 v. A.C. 0/50uA/2.5mA/250mA D.C. 0/6K/6 meg. ohm. -20 to +22 dB, 10-0, 100 mfd. 0,100-0,1 mfd. 23 47½. P. & P. 15p.

MODEL TE-300, 30,000 MODEL TE-300. 30,000
O.P.V. Mitror scale, overload protection 0/.6/3/15/60/300/
1,200V. D.C. 0/6/30/120/600/
1,200V. A.C. 0/30uA/6mA/
60mA/300mA/600mA. 0/8K/
80K/800K/8 meg. ohm - 20 to +63 db. \$5.97½. P. & P. 15p.

MODEL TE-80. 20,000 O.P.V. 0/10/50/100/500/ 1,000V A.C. 0/5/25/50/250/ 500/1,000 V. D.C. 0—50uA. 5/50/500mA. 0/6K/60K/ 600K/6meg. \$4-87\frac{1}{2}. P. &P. 15p.



P. & P. 15p.

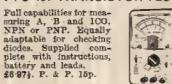
TMK MODEL TW-20CB FEATURES RESETTABLE OVER-LOAD BUTTON. Sensitivity 20K Ω/Volt D.C. 5K Ω/Volt A.C. D.C. Volts: 0-0.5, 2.5, 10.50, 250, 1,000V. A.C. Volts: 0-2.5, 10,50, 250, 1,000V. D.C. Currents: 0-0.05, 0.5, 5, 50, 500mA. Resistance: 0-5K, 56K, 0-500K. 5 MEGΩ. Decibels: -20 to +52 db. £11·50. P. & P. 171p. 171p.

MODEL AS-100D, 100K Ω/ MODEL AS-160D, 100K 12) Volt. 5in., mlrror scale. Built-in meter protection 0/3/12/60/ 120/300/600/1,200 v. D.C. 0/6/30/120/300/600 v. A.C. 0/10uA/6/60/300MA/12 Amp. 0/2K/200K/2M/200MΩ. -20 to +17 bB. \$12-50. P. & P.

TMK LAB TESTER. 100,000 O.P.V. 6in TMK LAB TESTER.
100,000 O.P.V. 6 in.
Scale Buzzer Short Circuit Check. Sensitivity:
100,000 O.P.V. D.C. 5 K
Ω/Volt A.C. D.C. Volts:
5, 2.5, 10, 50, 250, 1,000
V. A.C. Volts: 3, 10, 50, 50, 50, 250, 500, 1,000
V. D.C. Current: 10, 100 a.
10, 100, 500 mA, 2.5, 10
amp. Resistance: 1K, 10 K. 100 K, 10 MEG, 100 MEGΩ. Decibels: —10 to 49 db. Plastic Case with Carrying Handle. Size 7 in.
x 6 in. x 3 in. £18-90. P. & P. 25p.

MODEL TE-12 20,000 O.P.V. 0/0.5/6/30/120/ 600/1,200/3,000/6,000v. D.C. 0/6/30/120/600/1,200v. A.C. 4/50μλ/5/60/600mA. 0/6K/ *00K/6Meg./60 Meg. Ω 50pF. 0.2mFd. 25-97‡, P. & P. 17‡p.

FTC-401 TRANSISTOR TESTER






270° WIDE ANGLE 1ma meters MW1-6 60mm square £3.97} square £4.97 MW1-8 80mm

P. & P. extra

"YAMABISHI" VARIABLE VOLTAGE TRANSFORMERS Excellent quality . Low price . Immediate delivery



£5.50 £6.75 £9.75 £14.50 £18.50 1 Amp 2.5 Amp 5 Amp 8 Amp 10 Amp 12 Amp 20 Amp

MODEL S-260 B
Panel Mounting
£5-50
mp £6-62 Panel Mounting
1 Amp
25-50
2.5 Amp
26-62
Please add postage
ALL MODELS
INPUT 230 VOLTS,
50/60 CYCLES,
OUTPUT VARIABLE
0-260 VOLTS.
Special discounts for quantity

UNR-30 RECEIVER
4 Bands covering 550ke/s-30me/s. B.F.O.
Built-in Speaker 220/240v. A.C. Brand new
with instructions. £15-75. Carr. 37\p.

WS62 TRANCEIVERS Large quantity available for EXPORT ! Excellent condition. Enquiries invited.



UR-1A SOLID STATE COMMUNICATION RECEIVER
4 Bands covering 550kc/s-30mc/s. FET, S Meter, Variable BFO for SSB, Built-in Speaker, Bandspread, Sensitivity Control. 220/240v. A.C. or 12v. D.C. 12% x 4% x 7°. Brand new with instructions. £25. Carr. 37%p.

LAFAYETTE HA-600 SOLID STATE



General coverage 150-400ke/s, 550 ke/s-30me/s. FET front end, 2 mech.

ters, product letector, variable B.F.O., noise limiter, S. Meter, Bandspread. RF Gain. 18° x 81° x 81°. 18 lbs. 220/240v. A.C. or 12v. D.C Brand new with instructions. \$45. Carr. 50p.

LAFAYETTE
HA-800
SOLID STATE
AMATEUR
COMMUNICATION RECEIVER

E

SKYWOOD SW-500 50K D/Volt. Mirror scale DC Volts 0.6/3/12/30/300/600. DC Current 26nA/6/ 600mA Resistance 10K/100K/1 Meg/10 Meg. Decibels - 20

Meg. Decibels - 20 to +57 db. £7.50. P. & P. 15p.



3.5-4, 7-7.3, 14-14.35, 21-21.45, 28-29.7 50-54 mc/s. Dual conversion, 2 mech. filters, product detector, variable BPO, 8 Meter, 100kc/s calibrator. 220/240v. A.C. or 12v. D.C. 15° x 94° x 84° 18 lbs. Brand new with instructions. \$57-50, Carr. Paid. (100kc/s Crystal 21 97; extra.)

FULL RANGE OF TRIO EQUIPMENT IN STOCK

CLASS D WAVEMETERS



A crystal controlled hetero-lyne frequency meter covering 1.7-8 Mc/s. Operation on 6 volts D.C. Ideal for amateur use. Available in good used con-dition. £5-97½. Carr. 37½p. Or brand new £7-97½.

VOLTAGE STABILISER TRANSFORMERS 180-260v. input. Output 230v. Available 150w or 225w. £12.50. Carr. 25p.

EDDYSTONE VHF RECEIVERS Model 770R

TRANSISTORISED TWO-WAY TELEPHONE INTERCOM

Operative over amazing's long distances. Separate call and press to talk buttons. 2-wire connection, 1000's of applications. Beautifully finished in abony. Supplied complete with batteries and wall brackets. 26-97‡, P. & P. 17‡p.



INTERCOM/BABY SITTER



Transistorised coms, ideal Transistorised Incoms, ideal for home / office / workshop, etc. 2-way buzzer call system. For desk or wall mounting. Supplied complete with connecting wire, batteries, instructions, 2 station 22-671. P. & P. 121p. 4 station 26-621. P. & P. 25p.

27 TOTTENHAM CT. RD. LONDON, W.1
3 LISLE STREET, LONDON, W.C.2
34 LISLE STREET, LONDON, W.C.2
311 EDGWARE ROAD, LONDON, W.2
OPEN 9-6 MONDAY TO SATURDAY [EDGWARE ROAD 1/2 DAY THURSDAY]

All Mail Orders to-147, Church Street, London, W.2 Tel: 01*262 6562 (Trade supplied)

LIND-AIR AUDIO

MULTI-TESTER



Overload protec-tion. 20,000 opv. AC volts 10,50,250, 1,000v. DC volts 5-25, 125, 500, 2500v. D.C. Current 2500v. D.C. Current 0-50 u.A, 0-250 mA. Registance 0-60K 0-6 Meg ohm. Decl-bels -20 to +22dB. with case.

£4.25. P. & P. 17½p

C.1050 MULTI-TESTER




10,000 opv. RANGES: DC Voltage: 0-3-15-150-600-1200 Volt (10,000 ohms per Volt). AC Voltage: 0-6-30-300-1200 Volt (5,000

Ott Current: 0-120 uA, 0-300 mA.
Resistance: 0-50K, 0-5 Meg (R × 10)
(R × 1K)

Decibels: -20 to +17dB. £5.974. P. & P. 174p

C.1052 MULTI-TESTER



AC Voltage: 6, 30, 120, 300, 1200 if5,000 chm/V)
DC Voltage: 0-6, 3, 15, 60, 300, 1200 (30,000 thm/V)

DC Current: 0, 0-03, 3, 30, 300 mA Resistance: 0, 6k, 60k, 600k, 6 M ohms Decibels:

£7.35. P. & P. 17½p



SM-370 MULTI-TESTER

20,000 opv. RANGES: DC Voltage: 0-5-25-100-500-1000V (20,000 ohms/ V). AC Voltage: 0-5-25-100-500-1000V (20,000 ohms/

DC Current: 0-50 uA, 0-250 mA Resistance: RX10, RX1K (300 ohms and 30K ohms at centre scale).

Decibels: -20dB to +16dB.

£3.55. P. & P. 17½p

BATTERY ELIMINATOR

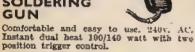


Enables equipment to be operto be oper-ated from AC mains. 6/9/12v. out-put selector switch and 2½ × 2in.

on/off switch. Case size 4 × 21 × 2in. complete with mains lead, connecting leads and instructions.


£2.971. P. & P. 171p

WELLER "EXPERT" SOLDERING



£3.371. P. & P. 271p

SINCLAIR PROJECT 60



In attractive alternative for the enthusiast prepared to assemble these excellent modules to make a stereo assembly. Z.30 24 wait Power Amphifier £4.47½. (2 required).

Stereo Sixty Control/Pre-amplifier £9.971.

PZ.5 Power Supply Unit £4.971.

SINCLAIR PROJECT 60 Package deal price £19-95. P. & P. 62½p
Project 60 is supplied complete with
instruction manual and templates for ulinth mounting.

SINCLAIR IC-10 INTEGRATED CIRCUITS

10 watt Amplifier. Size only 1 × 0.4 × 0-2in. A true hi-fl amplifier complete with manual giving details of a wide range of applications and instructions. Guaranteed 5 years.

£2.971. P. & P. 71p

SPECIAL TRANSFORMER FOR OPERATING SINCLAIR JC-10 from A.C. mains 230/250v. Output 13v at 0.5 amp. 82]p. P. & P. 12;p

UNILEX AUDIO MODULES



£16.75. Send 25p for Mullard "Do It Yourself Stereo" booklet All items in stock

E.M.I. LOUDSPEAKERS



MODEL 450
134" × 8" elliptical with twin tweeters, 8 ohm impedance. 10 watts. Brand watts. Brand New, guaranteed. Lind-Air Price

£3.971. P. & P. 221p

MODEL 150
131° × 8° elliptical, 3 and 13
ohm impedance.
10 watts. Lind-

£2.971 P. & P. 221p

CELESTION LOUDSPEAKERS

7" × 4" elliptical 8 ohms. New and guaranteed. £1-37½.

P. & P. 221p

CABINETS FOR ABOVE.
Teak finish with cloth fronts.

£2.47 each. P. & P. 22 p

CARTRIDGE BARGAINS

A.D.G. 220A	20.12)
A.D.C. 220XE	£9.96}
A.D.C. 660XE	£15.521
A.D.C. 990XE	£13.81
Audio Technica AT66-7D	£6.12}
Audio Technica AT66-5D	£8.121
Audio Technica AT66	£6,124
Decca Deram Stereo	£5.12}
Decca Deram Mono	£3.15
Goldring G800	£12.75
Goldring 800H	210.50
Goldring G800 E	£18.50
Goldring G800 Super E	£26,00
Goldring G850	£6.50
Shure M3DM	£7.41
Shure M44 7	210.15
Shure M31 E	£15:.00
Shure M55 E	£12.50
Shure M75 E	£21,30
Shure V15 II	£40.75
Sonotone 9TAHCD	£3.75

full range of diamond stiyli avalable for most current ceramic and crystal cartridges, All at 21.25 each. P. & P. 5p. Please state cartridge make and type number.

SANSUI SPECIAL PURCHASE

SAVE OVER 414 PANTASTIC SABSUI 200 AM/FM MULTIPLEX STEREO TUNER



Solid state 17 watts music power, Solid state 17 watts music power. Fully tunable over Medium wave and VHF/FM Stereo. Inputs for gram and tape etc. Host of outstanding features—details on request.

Rec. Retail Price £89,99.

LIND-AIR PRICE

£75.60. P. & P. 57p

DE-LUXE STEREO HEADPHONES



With soft rubber carpieces. Impedance 8-16 chms. Frequency response 23-13,000 cps. With lead and stereo plug.

£2.971. P. & P. 171p

STEREO HEADPHONE JUNCTION BOX

Enables Stereo headphones to be used with any amplifier.

£1.471. P. & P. 121p

HI-FI CATALOGUE



100 pages fully illustrated with S page P.A. section. All leading makes and accessories plus details of Budget Stereo systems. systems.

25p P. & P. 5p

GARRARD HI-FI TURNTABLES



2025 T/C with stereo cartridge	£8.97}
9TAH CD stereo cartridge	\$10.973
SP25 Mk III	£12.974
SL65 B	£15.971
Base and cover for above	£2.971
AP76	£19.50
8L72 B	#24.974
8L75 B	#28.35
8L95 B	£39.45
Base and cover for above	28.975
401	£28.50

P. & P. Decks 62 p. Base & Cover 50p. Deck/Base/Cover 87 p.

THIS MONTH'S THIS MURTH'S SPECIAL OFFERS! SP25 Mk III with base \$12.97\frac{1}{2}, P. & P. 75p SP25 Mk III with Sonotone 9TAHCD cartridge and base \$15.72\frac{1}{2}, P. & P. 75p.

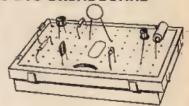
LA.20 STEREO SYSTEM



Only takes a few minutes to set up the Lind-Air LA 20 Stereo Amplifier with the Garrard 2025 T/C Record Changer fitted stereo cartridge and a pair of Lind-Air General Purpose speakers and you have a superb stereo system at a money saving price. Total Rec. Price £53.471.

Price £41.471. C. & Ins. £1.75

S-DeC BREADBOARD



Solderless breadboard panels, for fast reliable component connections. Single DeCs. One S-DeC with Control Panel, Jig and Accessories for solderless connections to controls, etc., with booklet "Projects on S-DeC" giving construction details for a variety of circuits.

£1.00. P. & P. 171p

4-DeC KIT. Four 8-DeCs with two Control Panels, Jiga and Accessories and the booklet "Projects on 8-DeC" all contained in a strong attractive plastic case. Ideal for the professional user.

£3.95. P. & P. 221p

T-DeC KIT £2.50. P. & P. 171p

S-DeC STOR £2.50, P. & P. 22½p

18/19, 25 & 53 TOTTENHAM COURT ROAD, LONDON W.1 Tel: 01-580 2225/7679 Open 9-6 Mon-Sat (Thurs until 7)

All Mail Orders and enquiries to Dept. PW4. Kirkham House, 54a Tottenham Court Road, London, W.1. Tel. 61-637 1601

94-96, UPPER PARLIAMENT STREET, NOTTINGHAM Tel: Nottingham 40403 (STD 0602) Open 9-6 Mon-Sat (Weds until 7.30)

PRACTICAL WIRELESS

VOL 46 NO 12

Issue 770

APRIL 1971

TOPIC OF THE MONTH

Servicemen all

THIS MONTH readers might feel that the issue is heavily weighted in favour of test instruments, for not only do we have a special 8-page supplement on the subject but two major supporting articles describe the construction of test instruments. Our excuse is that apart from readers who enjoy trying their luck at repairing the family radio set, many others get bitten harder by the servicing bug and relish the challenge of tracing faults and the satisfaction of a successful repair. No doubt about it, the acquisition of the ability to probe around inside a piece of equipment and come up with the right answers, works wonders for self esteem!

The idea behind the supplement this month is to provide a broad survey of the test instrument scene, examining the features of the various items of equipment and outlining their applications. This will be followed in the May issue by the first of a brand new series of articles on radio and audio servicing conducted by those two old PW favourites Gordon J. King and H. W. Hellyer, voted for previous efforts in this field as top of the work bench pops.

But servicing is really only one side of the coin, because everyone—from the absolute novice upwards—needs some test equipment, even if this consists solely of a cheap test meter, or a battery and bulb to make continuity checks! It is fairly safe to say, therefore, that constructors alike from novice to expert, experimenters as well as dabblers and professionals in servicing should have some knowledge of fault finding techniques. But in order to carry out logical fault finding it is necessary to have a reasonable theoretical grounding—somewhat of a vicious circle. The new series starting next month will, we hope, be helpful in providing a foothold for readers wanting to take a more active part in servicing activities.

W. N. STEVENS—Editor

P.W. COVER PRICE

Owing to the rising costs of production, it has been necessary to increase the cover price of Practical Wireless to 20p (4s. 0d) with effect from the next, May, issue. Much as we regret this increase, it has been made inevitable by the hard economic facts of publishing in these days of spiraling prices.

these days of spiraling prices.
Existing subscriptions will, of course, continue to run out to their normal expiry date. The new subscription rate will be £2.65 per annum.

NEWS AND COMMENT

Leader	1005
NewsNews	1006
Electronotes by S. Ginsberg	1022
On the Short Waves	
by Malcolm Connah and	
Ďavid Gibson, G3JDG	1025
Practically Wireless by Henry	1050
MW Column by Charles Molloy	1058

CONSTRUCTIONAL

P.W. Workshop Oscilloscope,	
Part 1 by A. Lester-Rands	1008
"Rate your Reflexes"	
by Halvor Moorshead	1012
Hi-Z Voltmeter by C. R. Bradley	1016
Take 20, Rain Alarm	
by Julian Anderson	1029
Sound Effects Synthesiser, Part 2	
by F. C. Judd	1044
I.C. of the Month (Digital Counting	
and Display Devices)	
by L. A. J. Ireland	1051
"Trojan" Top Band Transceiver,	
Part 2 by Eric Dowdeswell, G4AR	1053
A Small-C Checker by Arthur Dow	1061
Plug-in Tuner by Richard Collins	1065

OTHER FEATURES

The Committee Super-FET	1030
Going Back by Colin Riches and	
Arthur Dow	1069

SPECIAL FEATURE

Guide to Test Instruments by Gordon J. King

1033

MAY ISSUE WILL BE PUBLISHED ON APRIL 8th

TIPC Magazines Limited 1971. Copyright in all drawings, photographs and articles published in "Practical Wireless" is fully protected, and reproduction or imitations in whole or in part are expressly forbidden. All reasonable precautions are taken by "Practical Wireless" to ensure that the advice and data given to readers are reliable. We cannot, however, guarantee it, and we cannot accept legal responsibility for it. Prices are those current as we go to press. All correspondence intended for the Editor should be addressed to Fleetway House, Farringdon Street, London, EC4A 4AD. Address correspondence regarding advertisements to Advertisement Manager, Fleetway House, Farringdon Street, London, EC4A 4AD. Copies of some back numbers are available and orders should be addressed to IPC Magazines Ltd., Back Numbers Department, Carlton House, Gt. Queen Street, London WC28 5DD.

NEWS... NEWS... NEWS...

1971 R.S.G.B. President



At a reception held at the Bonnington Hotel, London, on 15th January. F. C. Ward G2CVV, Secretary of Derby and District Amateur Radio Society, was installed as president of the Radio Society of Great Britain. Over 150 guests attended the function, including J. Swinnerton G2YS, J. Graham G3TR, V. Desmond G5VM, W. A. Scarr G2WS, A. O. Milne G2MI, P. Hawker G3VA, W. Corsham G2UV, A. Forsyth G6FO, T. Hughes G3GVV, and L. Newnham G6NZ. Also present were representatives of the Ministry of Posts and Telecommunications, and 20 visitors from Derby including Mr. A. G. G. Melville, president of Derby and District Amateur Radio Society, and his wife.

The Mayor of Derby, Alderman Miss M. E. Grimwood-Taylor (whose father was a founder member of the Derby society) sent Mr.

Ward her congratulations and best wishes.

Mr. Ward is employed by the Post Office Engineering Department, and at present is in the Radio Investigation Service. He is keenly interested in the history of amateur radio, and mainly through his efforts, Derby and District Amateur Radio Society (the oldest such society in the country) has a comprehensive collection of documents and equipment from the early days of amateur radio.

In his speech at the reception, the new president expressed the hope that all members of the R.S.G.B. would endeavour to enrol at least one new member, the aim being to double the existing member-

ship by the end of his year of office.

Mr. Ward's call-sign G2CVV was issued to him in 1937. He is active on all bands from 160m down to 2m, and, he says, would be interested in the higher frequencies if there were more hours in the day!

Rank and Dolby

Rank Wharfedale have released a small Hi-Fi cassette tape recorder. Based on the Dolby system, this recorder, the DC9, is a four-track stereo/mono machine with piano key controls. Price is £115.

It is felt by Wharfedale that the Dolby system together with other improvements have enabled the company to design a player with a performance as good or better than that of big and expensive machines.

North Devon A.R.C.

The above Club has recently been formed. Meetings are held the second and fourth Wednesday in every month at: Crinnis, High Sticklepath, Barnstable, North Devon. Meetings start at 7.30 but members wishing to study for the RAE should be there at 6.30. Further details may be obtained from H. Hughes, G4LG, at the above address.

Contestitus

Those with "contestitus" will be pleased to note the following events for the mad month of March. March 6-7, ARRL DX contest (phone), 13-14 BERU contest, 20-21 ARRL contest (c.w.), 27-28 WPX s.s.b. contest. Don't forget to listen on April 4 in the low power 80 metre contest. It should bring out some transistor rigs who would appreciate a report.

Accessory guide

The British Radio Corporation has published a leaflet illustrating details of the wide range of accessories designed for use with BRC audio equipment.

There are nearly 30 different accessories in the range, including synchro-amps, pre-amps, slide synchronisers, mains adaptors for portable cassettes and radios, stethosets, footswitches, microphones. carrying cases various connecting leads.

Each type of accessory is illustrated and a short description gives its applications. The picture shows a few of the acces-



NEWS... NEWS... NEWS...


Price Drop

It certainly makes a change these days to hear of a reduction in prices, but this is exactly what Light Soldering Developments have done! Having recently relocated the production of their Litestat temperature-controlled soldering instruments in a new factory, they are now in a position to expand production and reduce costs.

They are therefore making reductions of 20% in the list price of both the Litestat 50 and Litestat 70 and spares including copper bits.

The Company are also introducing their new catalogue. In preparing this, they have taken the opportunity to incorporate details of all their products in one booklet using the A4 format (for our technical printing-type readers). Prices are shown in £sd and the new-fangled decimalised system and metric equivalents of all dimensions are given. Further gen from: Light Soldering Developments Limited, 28 Sydenham Road, Croydon, CR9 2LL.

Distribution Panel



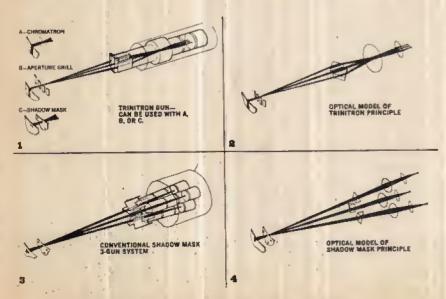
A new, multi-socket mains distribution panel is now included in the Lektrokit range.

Designated the LKU-413, it consists of four, 3-pin, 13A shuttered outlet sockets, mounted side-by-side on the top of the unit, a combined on/off switch and magnetic circuit breaker, a red neon indicator and 6ft. of extension cable as standard.

Available direct from the manufacturers, the new unit is priced at £6.30 including purchase tax. If required, the panel can be supplied with 30ft. of cable (LKU-413L) at an inclusive price of £6.97¹₂. A.P.T. Electronic Industries Ltd., Chertsey Road, Byfleet, Surrey.

Sony mini-colour TV.

The Sony Corporation of Japan are introducing a transportable colour TV set (Model KV-1320UB) using their Trinitron colour c.r.t. Price is £199.75 and screen size is 13in. The Trinitron tube has only one electron gun against three of a conventional Shadowmask tube. This gun emits three simultaneous



Diagrammatic representation of the Trinitron principle compared with that of the Shadowmask system.




Sony KV-132OUB Trinitron colour TV.

in-line beams which are converged and focused through the Trinitron electro-optical system consisting of two large diameter lenses and a pair of electron prisms. An aperture-grill is mounted behind the screen and takes the place of the Shadowmask used in conventional tubes.

A description of the Trinitron tube appeared in the September 1970 issue of our sister magazine Television.

A. LESTER-RANDS



PART 1

N examining the circuit for the workshop oscilloscope, readers may wonder why valves have been used for the P.W. Workshop Oscilloscope. First of all, a cathode ray tube requires a heater voltage and high h.t. potentials for which a suitable mains transformer is necessary. It was found that as the requirements for the specified c.r.t. could be met with a fairly inexpensive standard 350-0-350v (plus heater windings) mains transformer, which would also provide potentials and heater supplies for a valve timebase and Y amplifier, there was little point in using transistors for a job which valves would do just as well and at no extra cost.

Most low cost general purpose oscilloscopes presently available use valves and as far as cost is concerned, the P.W. Workshop Oscilloscope can be built for much less than a commercially made equiva-


lent.

CIRCUIT FUNCTION AND FACILITIES

The P.W. Oscilloscope is intended for general workshop use and is suitable for all audio work and many r.f. applications up to frequencies of at least 2MHz at which the main Y amplifier response is —3dB but extends up to nearly 5MHz. The fastest timebase speed allows the resolution and display of several complete cycles at frequencies around 1MHz and the slowest speed will allow the display of several complete cycles at frequencies as low as 10Hz.

The main Y amplifier has an input sensitivity of 250mV r.m.s. for a display of 4cm peak-to-peak (sine wave) and a nominal frequency response of 10Hz to 2MHz. The Y preamplifier has an input sensitivity of 10mV for a display of 4cm peak-to-peak (sine-wave) and a frequency response of 10Hz to 50kHz ±1dB. This additional stage to the Y amplifier chain is to provide adequate signal display from low level signal sources. The gain of the Y amplifier is continuously variable, regardless of which input is used, and each of the inputs have relatively large overload margins. The gain of the Y amplifier has been adjusted, in the relationship to the c.r.t. sensitivity, so that the final amplifier stage reaches clipping point after full Y plate deflection.

The timebase is a Miller-transitron circuit with its own sync amplifier that can be switched for internal or external signals. Each timebase range is continuously variable and each overlaps. The timebase can be switched off and the sync selector switch used to provide a small 50Hz sweep (internal signal source) or select a separate X plate amplifier with its own



Frequency Responses Y amplifier 10Hz to 2MHz .. 10Hz to 50kHz Y preamplifier 10Hz to 50kHz X amplifier .. 10Hz to 24kHz Timebase frequency ... Input Sensitivities ... 4cm deflection for 250mV Y amplifier ... Y preamplifier 4cm deflection for 10mV .. 4cm deflection for 1-5V X amplifier ... (Deflection peak-to-peak, volts in r.m.s.) Controls 1. Y amp. gain 6. Timebase amplitude 2. Timebase Function 7. Brilliance 8. Focus 3. Y preamp. in/out 9. Y shift 4. Timebase sweep 10. X shift 5. Timebase fine sweep

4. 500-4,500Hz

6. Off...

C.R.T. CV1526 (3EG1), 3-off EF80's, ECC81, ECC83,

5. 2,700-24,000Hz

Timebase Ranges

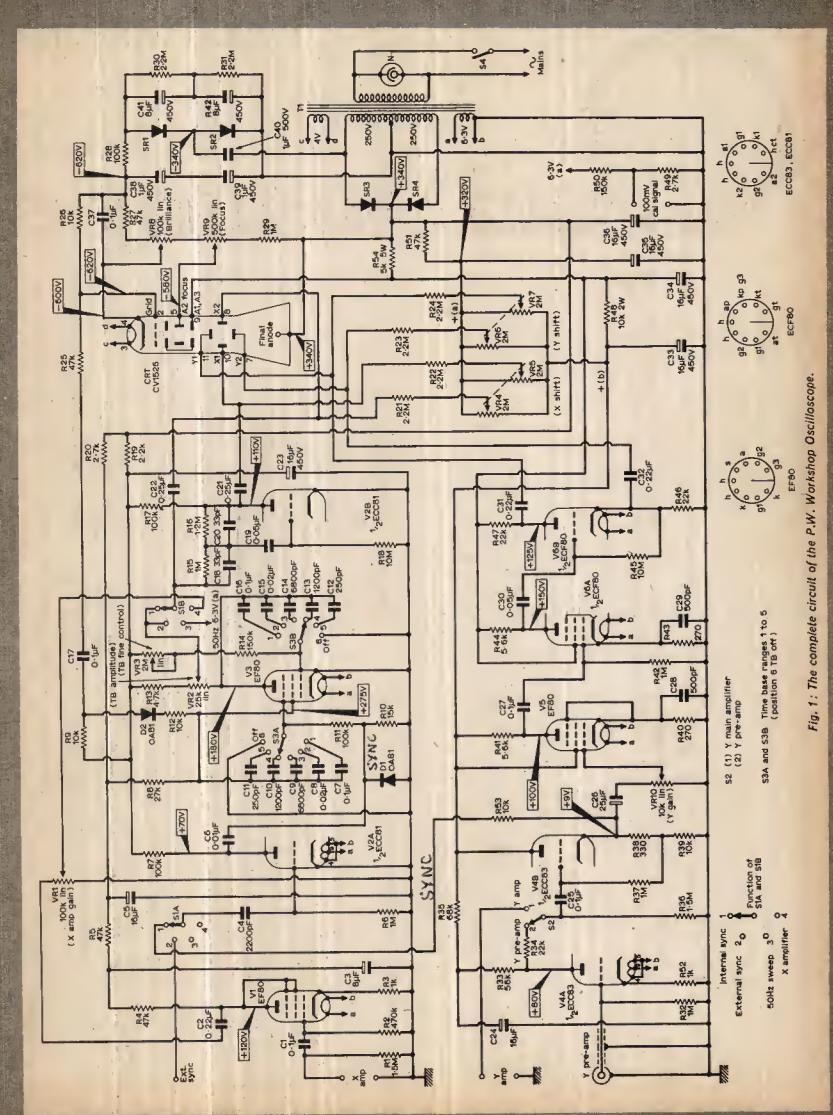
1. 10-50Hz

2. 30-270Hz

3. 90-800Hz

Valve Lineup

ECF80.



Case as used for prototype Contil type Q 13 x 9 x 7in. West Hyde Developments Limited	Resistors (Special) R54 5kΩ 5watt R48 10kΩ 2watt
Cathode Ray Tube Type CV1526 (3EG1) Henry's Radio or 2½In. screen. Green trace RST Valve Company 12-pin B12B Base P.C. Radio Limited (Price should be around £3:25)	Capacitors (special) C40 1µF paper type—500/600V working Home Radio
CRT Base 12-pin B12B (suppliers as above)	
Mains Transformer T1 230V pri-Sec. 350-0-350V 80mA Heaters 6-3V and 4V Type MT2 Home Radio (Catalogue No. TM2)	Capacitors C1 0·1μF C15 0·02μF C29 500pF S.M. C2 0·22μF C16 0·1μF C30 0·05μF
Rectifiers (SR1, 2, 3 and 4) SR1, 2, 3 and 4 Type 1N2374 Silicon Henry's Radio Limited	C3 8µF 350V C17 0·1µF C31 0·22µF C4 2200pF C18 33pF S.M. C32 0·22µF C5 16µF 350V C19 0·05µF C33 16µF 450V C6 0·01µF C20 33pF S.M. C34 16µF 450V
Valveholders B9A 9-pin (6 off) Valves	C7 0·1μF C21 0·25μF C35 16μF 450V C8 0·02μF C22 0·25μF C36 16μF 450V C9 6800pF C23 16μF 450V C37 0·1μF
V1, V3, V5 EF80 Mullard V2A-B ECC81 Mullard V4A-B ECC83 Mullard V6A-B ECF80 Mullard	C10 1200pF S.M. C24 16 μ F 350V C38 1 μ F 450V C11 250pF C25 0·1 μ F C39 1 μ F 450V C12 250pF S.M. C26 25 μ F 50V C41 8 μ F 450V C13 1200pF C27 0·1 μ F C42 8 μ F 450V
Diodes D1, D2 OA81 Mullard	C14 6800pF C28 500pF S.M. Note: C33/C34—may be dual type capacitors
Switches S1A-B 2-pole 4-way S2 Single pole 2-way S3A-B 2-pole 6-way S4 Mains on/off toggle type	C35/C36—may be dual type capacitors All other electrolytics must be singles and all capacitors 350V working min. S.M.—Silvered Mica
PotentiometersVR1100k Ω lin.VR8100k Ω lin.VR225k Ω lin.VR9500k Ω lin.VR32M Ω lin.VR1010k Ω lin.VR4/52M Ω (Dual Potentiometers) Home RadioVR6/VR7(Catalogue No. VR78/2M)	Miscellaneous items Terminals 2 red, 2 black (X and Y inputs) insulated type Sockets (Insulated) 2 for sync and cal. voltage
Resistors $\frac{1}{2}$ W 10% R1 1·5MΩ R14 150kΩ R27 47kΩ R40 270Ω R2 470kΩ R15 1MΩ R28 100kΩ R41 5·6kΩ R3 1kΩ R16 1·2MΩ R29 1MΩ R42 1MΩ	Socket Recessed co-axial type Pointer knobs 10 off Mains panel neon indicator 230V
$\begin{array}{cccccccccccccccccccccccccccccccccccc$	Insulated spindle couplers (focus and brilliance controls) 2 off 2-18 way and 4-10 way miniature tagboards 1½in. wide
$\begin{array}{cccccccccccccccccccccccccccccccccccc$	Aluminium 18 swg for screen etc. Aluminium angle % x %in. Paxolin or perspex %in. thick for brilliance and focus
R11 100kΩ R24 2·2MΩ R37 1MΩ R51 47kΩ R12 10kΩ R25 47kΩ R38 330Ω R52 1kΩ R13 4·7kΩ R26 10kΩ R39 10kΩ R53 10kΩ All resistors 10% $\frac{1}{4}$ Watt	Sundry capacitor clips and chassis tag strips 1 6-way standard tagboard 2in, wide

(pre-set) gain control. This latter facility is extremely useful for Lissajous pattern work over a wide frequency range and with low signal levels. The X amplifier sensitivity is 1.5V rms for a 4cm peak-to-peak (sine-wave) display and the frequency response is 10Hz to 50kHz ±1dB.

CONTROLS

The timebase controls include a selector for the five timebase ranges plus a timebase 'off' position, a timebase fine frequency control and a timebase amplitude control. The 'sync' switch selects either internal or external synchronizing signals, a 50Hz X sweep of about 1.5cm, or the X plate amplifier. Brilliance and focus controls are provided, of course,

and there are controls for X and Y shift with sufficient shift potential to move the trace vertically or horizontally to beyond the edge of the c.r.t. screen. The Y amplifier gain control is common to both Y inputs and is a front panel control but the X amplifier gain control is a pre-set mounted at the side. It can be easily adjusted with a screwdriver.

THE CATHODE RAY TUBE

Cathode ray tubes of currently available manufacture and type are quite expensive and are also difficult to buy because the demand is so low that few component dealers will keep them in stock. The tube chosen for the workshop oscilloscope is a type CV1526 (3EG1) which is readily available at low cost (see components list) and has a 212in. diameter screen.

It operates with a final anode potential of approximately 1,000V and displays a green trace. It should be emphasised that the workshop oscilloscope has been virtually designed around this c.r.t. and that the use of any other type is not recommended.

THE CIRCUIT

The full circuit for the oscilloscope is shown in Fig. 1. E.H.T. for the tube final anode is derived from a voltage doubler arrangement (SRI-SR2) operated from one half of the secondary of TI, the 600V or so d.c. obtained from this being connected in series with the nominal 350V supply (SR3-SR4) to obtain the required total 1,000V or so. The 350V supply from SR3-SR4 provides the working potentials for the timebase, the X and Y amplifiers and the shift controls. The timebase generator, V3, is a conventional Miller-transitron arrangement and is followed by a paraphase amplifier, V2B, to provide balanced sweep voltages for the X plates. The timebase frequency ranges, each of which overlaps the other, are selected by S3A and B and the total frequency range is approximately 10 to 24,000Hz. Fine timebase frequency control is obtained by VR3 and amplitude by VR2. Synchronizing signals for the timebase can be supplied from either the Y amplifier at the cathode of V4B, or from an external source via the 'sync' switch S1A and B. This also selects the internal 50Hz X sweep voltage from the 6.3V heater supply or switches in the X plate amplifier V1.

The main Y amplifier is preceded by a cathode follower (V4B) which provides a high impedance input and low impedance output via the gain control VR10. The Y amplifier itself consists of V5 and V6A the output of which is terminated by the phase splitter V6B. This delivers symmetrical paraphased signals to the Y plates via the isolating capacitors C31 and C32. For low level signals the additional Y amplifier stage (V4A) is provided and this has an input sensitivity of 10mV for 4cm peak-to-peak deflection.

The c.r.t. operates at a potential of approximately 1,000V between cathode and the final anode. The potential dividing chain R27, VR8, VR9 and R29 provides the brilliance and focus control voltages. The grid of the c.r.t. is returned to the cathode via R26 but is also connected via C17 to obtain a negative going pulse for trace flyback suppression.

The X and Y plates are both connected to the shift potential networks VR4, VR5, VR6 and VR7, etc. via high value series resistors (R21, R22, R23, R24) so that no loading is imposed on either the X or Y plates or their respective amplifier outputs. The shift potential developed across VR4, VR5, VR6 and VR7 at the points marked +a and +b is approximately 200V and is sufficient to move the trace vertically or horizontally completely off the tube screen. A 100mV 50Hz calibration signal is derived from the 6.3V heater supply via the potential divider R49/R50.

PERFORMANCE


The workshop oscilloscope will cater for all normal audio tests including square-wave testing, frequency measurement by the Lissajous pattern method over a wide range of frequencies and signal levels and has many general "electronics" radio and video frequency applications. The Table gives details of the performance obtained with the prototype and which should be easily obtainable from the circuit shown in Fig. 1, providing the specified c.r.t. and other components are used.

X SWEEP

With the tube E.H.T. at 1,000V the brilliance is sufficient for photography and the trace focus is sharp. It is worth noting that no spurious spot deflection due to mains transformer field was discernible and providing the transformer specified is used and positioned below and to the rear of the c.r.t. as will be shown later, it should be quite unnecessary to provide mumetal shielding. With the timebase range control switched to 'off' and with the Y amplifier gain control at zero, the spot should appear completely round and sharp and not more than 1mm in diameter at normal brilliance. Note also that with the X and Y shift controls at exactly half way travel the spot should be at the centre of the screen.

CONSTRUCTION

The prototype was constructed exactly in accordance with the circuit given in Fig. 1 and as shown in the photographs, in a Contil case type Q (see components list). This has overall dimension of 13×



The insulated supporting bracket and insulated spindles for the focus and brilliance controls.

9×7in and is supplied with an internal chassis on which the c.r.t., the power supply and amplifier components and valves are mounted. A home constructed case of similar dimensions could of course be used. Construction also calls for an internal screen which supports the tagboards for the amplifier and timebase components, supporting brackets for the c.r.t. and the X amplifier gain control and a bracket of insulating material (paxolin or perspex) for mounting the brilliance and focus controls. Full details for construction and layout will be given in Part 2.

TO BE CONTINUED




HE project described here has several uses. It will do as the title says: "Rate Your Reflexes"—but it also enables you to test your reactions against those of other people. It can incorporate other tests including manual dexterity and it is a very effective "Drunkometer" which will prove to yourself—or to other people—just how much alcohol affects your reactions. There aren't many ways of arguing with the man who says "I'm perfectly safe on the road after eight pints, etc." but this device will show him just how much slower his reactions are even after only a couple of pints. The results will be there for him to see for himself.

It is often true that the simplest games and tests are the most fun and that certainly applies to the reaction tester described here. At parties it has proved a real winner. Rather like the fortune teller who is never short of customers because people always want to know something about themselves that only someone else can tell them, the reaction tester will tell people how their reactions or reflexes compare to the average. Unlike the fortune teller, however, this device is scientifically accurate to quite a high degree—you yourself determine the readings and they cannot be disputed. Once people have got the hang of it the reaction tester fascinates them.

The reaction tester has proved so popular that those who have tried it have devised all sorts of games and tests. Some of these are mentioned at the end of the article but no doubt many will occur to you.

Operation

There are two distinct ways of using the circuit. Firstly there is the competitive side—at a signal



HALVOR MOORSHEAD

two "players" try to throw a switch as fast as possible, the one who is fastest is shown to be the winner by a second bulb lighting up above his switch. Even though the loser is a thousandth of a second behind the winner his bulb will fail to light and will not do so until the winner's switch is reset.

The competitive side can be built separately and will provide plenty of fun for very much less cost, but it does have limitations—it will only tell you who is the fastest of two players but no indication of the differences in their speeds and you cannot will be a supplementary of the contract of the c

use it without another player.

The timer part of the circuit is additional and works as follows. As soon as the start signal bulb lights up, the needle of a meter starts to rise—and rise quickly—taking about a second to traverse the scale. As soon as the switches are thrown the needle stops and stays in the same position so that a reading can be taken of the time lapse between the "start signal" and the winner throwing the switch. It will of course only give the reading for the winner.

A considerable amount of thought was given to including a "cheat" device, that is one which would light up a bulb or sound a hooter if either switch was thrown prematurely but so much trouble was experienced with this that it was decided to leave it to the end. To the author's delight it was discovered that a "cheat" circuit is actually built into the existing circuitry and this will be explained later.

Although it may be rather pretentious, you could call the finished project a simple computer for it includes computer type circuits and this claim, made to non-electronic friends, should impress them!

The Circuit

There are three distinct sections to the circuit and these will be explained separately. They are the "start signal", the "winner" circuit and the "time indicator."

The "start" signal circuit should ideally be operated independently of either competitor and also ideally one would use some form of random circuit. However random circuits are very complex and it would be impractical to use one here.

The next best thing—and perfectly satisfactory in

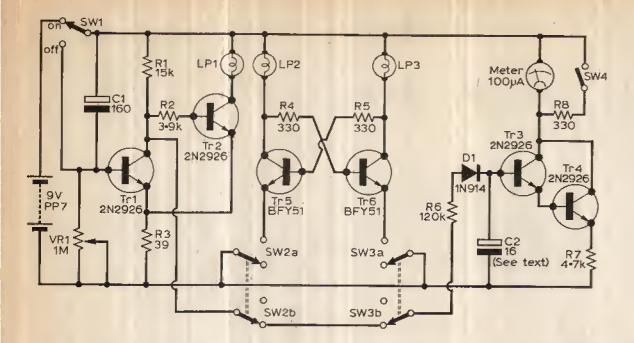


Fig. 1: The complete circuit of the Reaction Tester. Tr 1 and Tr 2 form the delay circuit which relies upon the charging of C1. Tr3 and TR4 are coupled as a Darlington pair to form the high input impedance timing circuit while Tr5 and Tr6 are part of the "winner" indicator circuit.

use—is to use a time delay circuit in which the delay is of sufficient length so that it is impossible to remember or estimate exactly when the "start" signal will trigger.

Trl and Tr2, together with the associated components, act as a time delay circuit, the delay varying between instant and about 12 seconds. A longer delay was originally included but it was found that delays of much more than about ten seconds served no real purpose and tests became boring. A period of 12 seconds when you are waiting for something to happen is a very long time indeed.

The "start" signal circuit makes use of a Schmitt Trigger—that is a circuit which can only be in two states, on or off, and the switching action is very fast indeed.

Referring to Fig. 1, when SW1 is thrown to "on", C1 begins to charge through VR1. To begin with the potential across it is small—as it is charging—and therefore the base of Tr1, which is coupled to the junction of C1 and VR1, is at nearly supply potential and is switched fully on. This means that it is passing considerable current and the potential between the collector and emitter is very small. The base of Tr2 is coupled to the collector of Tr1 via a resistor R2 and the emitter joins directly to the emitter of Tr1.

When Trl is "on" the potential across it is so small that Tr2 will not have nearly enough potential between the base and emitter to be in a conducting state and will be completely "off" and the bulb LP1 will be off.

However, as C1 charges the potential across it increases and the base of Tr1 is moved slowly towards chassis potential until a point is reached when Tr1 approaches cut-off; this means that the potential across it rises and this in turn means that Tr2 starts to turn on. There is a regenerative action because of R3 and the switching action, once it starts, is very rapid. When Tr2 is on, current is allowed to flow through it and the bulb LP1 lights up.

The time delay will depend on the setting of VR1 and as mentioned this can be adjusted for any setting up to 12 seconds.

The values of R1, R2 and R3 are not over-critical for the operation of the bulb but their choice does affect the operation of the timer circuit which comprises Tr3 and Tr4 with their associated components.

When the "start" circuit is triggered the potential

* components list

$\begin{array}{cccccccccccccccccccccccccccccccccccc$
Capacitors C1 160μF 12V or higher. C2 16μF—10V, Mullard—see text
Semiconductors
Switches SW1 2-way, 1-pole toggle SW2 2-way, 2-pole toggle SW3 2-way, 2-pole toggle SW4 On/off slide switch
Miscellaneous Meter 100μA, 3½in face—see text Case See text LP1, 2 and 3 6V, 40mA MES bulbs Bulbholders 3 MES types Battery

at the junction of R1 and R2 rises and capacitor C2 begins to charge through R6 and D1 and this in turn starts to bias on the high impedance circuit (the Darlington Pair) comprising Tr3 and Tr4 in which the current increases with the rise in voltage at the base of Tr3. Even before the "start" circuit has triggered there is of course a small potential at junction R1 and R2 and the capacitor will be charged but it is not enough to bias the Darlington pair into conduction.

As soon as either of the competitive switches are thrown the charging line is broken and C2 is no longer being charged.

As the input impedance of the meter circuit is very high—in the order of $100M\Omega$ —so little current will be drawn from the capacitor that it can be

ignored and so the meter continues to register a nearly true reading of the charge on the capacitor. This is of course proportional to the time which has elapsed between the light coming on and either of

the competitive switches thrown.

The needle will rise very fast but, once stopped, will stay there. In fact the needle will fall very slowly due to the leakage of C2 and to a far lesser degree due to the current taken for Tr3, but the fall on the prototype was only about one division on the meter in ten seconds, a division being one fiftieth of full scale deflection.

The quality of the component used for C2 is important. One of the Mullard "Blue" range was used as these appeared to be very much better than imported types at holding the charge. Some Japanese components hardly held any charge at all, the

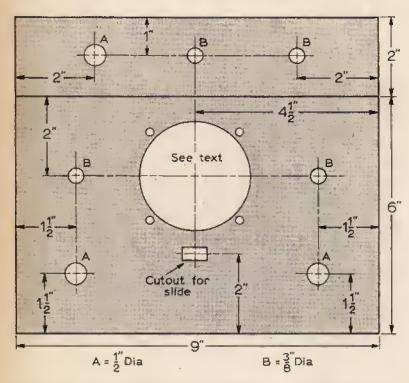


Fig. 2: The drilling of the face plate on the prototype. As can be seen from the heading photograph, this is angled.

leakage was so high. It is certainly worthwhile choosing a good component for C2 by experiment.

R6 is included to set the rate of charge. A small slide switch and R8 are included to shunt the meter to give two scales of reading.

In the prototype the unshunted meter takes about a second to reach full scale deflection, the 330Ω shunt reduces the rise rates to 20% of the original. On the "slow" setting readings above 7 are far from linear but this does not really matter.

The slow rate is only needed for certain experiments since all the simple tests can be completed

in under a second by most people.

The "winner" indicator circuit comprises Tr5 and Tr6 with associated components. Let us assume that the person with the most rapid reactions is on SW2. When this is thrown the emitter of Tr5 is connected to chassis and since the base circuit is biased via R5 and LP3, as soon as the circuit is completed by SW2 the transistor conducts and LP2 lights up. When the other person makes his switch, the emitter of Tr6 is connected to chassis but as Tr5 is in conduction and fully switched on the voltage across Tr5 is so small that there is not enough to bias the transistor on. It therefore remains off whatever the position of SW3. So it comes down to whoever completes the indicator circuit first messes it up for the other.

Since the circuit has already been broken between the Schmitt Trigger and the timing indicator, the additional break contributed by SW3b doesn't affect the operation and the timing indicator registers the winners time only.

Cheat Circuit

From the circuit it will be seen that LP2 and LP3 can be switched on regardless of whether LP1 is alight or not. However if this is done one of the bulbs LP2 or LP3 will light and will draw a fair amount of current and this is not only taken from the battery but also from the charging timing capacitor C1 to a small degree. This has the effect of triggering the Schmitt circuit and LP1 will light. But since the line connecting the junction of R1 and R2 to R6 has been broken, the timing circuit will show no reading.

It could be claimed that this would given the same reading as for an instant reaction and this is true but the fastest reactions possible (I have it on good authority) are in the order of 1/10th of a second. If you believe that they are faster just try it. Not only does the cheat circuit work but it also shows who has cheated because of course their light

Reset

Once a test has been completed it is necessary to discharge both capacitors C1 and C2 and this is done by switching off for about a second. SW1 is arranged so that it directly shorts out C1 while C2 will discharge through the base emitter circuits of Tr3 and Tr4.

C2, unlike C1, does not discharge instantly-it takes about half a second. If SW1 is thrown off and on again too quickly a small reading will still be shown on the meter.

Construction

There is available a very suitable case which might have been built for this very project; this is one of the "U" range marketed by H. L. Smith & Co. Ltd., of 287/9 Edgware Road, London W.2. The case, sized 914×712×312in., is silver hammered finished and costs £1.20 plus postage and packing.

The meter is one of the Henelec or S.E.W. types with a 314in, face and a large hole has to be cut in

the sloping panel to hold it.

These meters are supplied in a cardboard box with a piece of card that acts as a perfect template for marking the size of the hole and the positioning of the mounting screws. A series of holes are drilled just inside the area marked out to remove the main aluminium and a file removes the rest.

SW2 and SW3 are mounted at the bottom left and bottom right respectively of the sloping panel; these can be marked "A" and "B" and the asso-

ciated light mounted above them.

The start bulb is sited on the top "flat" with the Off-Reset/On switch and VR1 the delay potentio-

The two terminal contacts on the back of the meter provide a very suitable mounting for the component board and two holes should be drilled in this to enable it to be screwed on.

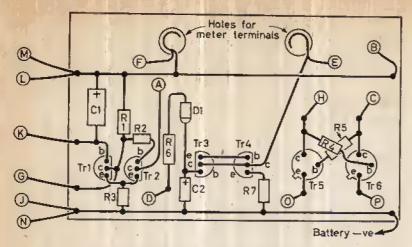



Fig. 3: The component layout on plain Veroboard. Note that Tr3 and Tr4 should read Tr5 and Tr6 and vice versa.



Compare this photograph with Fig. 4.

The component board is made from 0.15in matrix plain Veroboard and should be wired as shown in Fig. 3.

The wiring is shown in Fig. 4, the letters corresponding to the similar letter on the component board.

Using the Reaction Tester

It may be found on careful inspection that there is a very short delay between the bulb lighting and the needle starting to move. If this is so high that the fastest genuine reactions can be accomplished in the delay, the values of R1 and R2 should be experimented with. The delay is due to the voltage at the base of Tr3 having to reach a certain level before it begins to conduct.

The first tests can be done by yourself. With SW1 thrown to "on", switch either SW2 or SW3 as soon as the light comes on indicating "start". By the time you have thrown the switch a reading should have registered on the meter.

Try part-throwing the switch at the next test—that is, hold either SW2 or SW3 with such a pressure that the tumbler is just about to throw. This will remove as much of the mechanical delay (if one can call it that) as possible so that the time registered is only that of your reflexes. It will probably be found that this makes little difference. Then

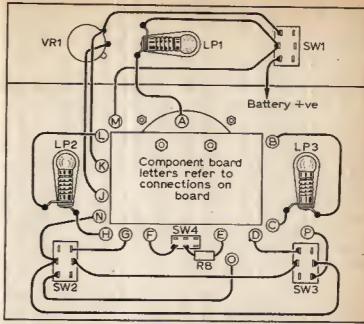



Fig. 4: The Internal wiring of the reaction tester.



Closeup view of the component board. The meter terminals are visible at the top.

try having the hand that you are going to switch with flat on the table and only move it when the light comes on and note that reading.

One interesting point has been noticed on the prototype. If the unit has been off for a period of much over 20 minutes, the first reading will be much slower than subsequent ones. This is probably due to the electrolytics reforming. For this reason make sure that the first reading of a series is ignored.


If you leave the delay at one setting and try a series of tests you will find that both competitors get better as, even if the time delay is at maximum, they begin to estimate the starting signal and get ready for it.

Try to take a series of twenty readings, take the average and have a pint of beer. After ten minutes or so your reactions may show a slight improvement but after a second pint and a further series of tests the reactions will show a marked decline. During these original tests one player was so fascinated that he continued to take readings till he had drunk eight pints—at which point he was unable to find the switch!

Averages must of course be used, as a single reading may be a fluke, either one way or the other.

A little ingenuity will enable you to make all kinds of tests and will provide hours of fun.





OLTMET





HE improved noise performance, and only slightly diminished gain, provided by modern silicon planar transistors working at low collector current have encouraged the use of ever decreasing currents in small-signal circuits. The correctness of voltage measurements made using a conventional moving-coil multimeter therefore becomes increasingly doubtful, since the voltage conditions in the circuit may be seriously upset by the current 'stolen' by the meter. An example is illustrated in Fig. 1 where a voltmeter with a 50 µA movement, which is about the highest sensitivity compatible with reasonable ruggedness and price, reads 50% low at the base of a typical transistor amplifier.

The only way to measure voltages with confidence is to use a voltmeter of much higher internal impedence than the point in the circuit tested. Excellent designs for high impedance voltmeters frequently appear and generally consist of a highly stable operational amplifier driving a moderately sensitive meter movement. However one must expect to invest several pounds in building such an instrument, or many more pounds to buy the cheapest commercial article. The author's aim was to design a high impedence voltmeter of adequate versatility for all likely experimental needs, which could be built for the absolute minimum cost. By careful shopping for components, the total cost of the prototype came to £4.25, which compares well with the cost of a moving coil multimeter. The latter, with its a.c. voltage, d.c. current and resistance ranges,

This article was the winner of the Project Autumn Silver Trophy Competition held last year. The judges considered it the best entry for several reasons including clear description and ingenuity. Although the likely popularity was not a major consideration in the judging, we believe that this project will be found to be very useful to the electronic experimenter.

RANGES (D.C. VOLTS) 0-0-5-1-5-10-5()-100-500-1000

USEFUL MEASUREMENT RANGE 0.05-1000V. All readings above 0.25V in upper half of meter scale

CONTROLS

Range switch: 1-10-100-1000V d.c.
Function switch: Off-Battery Test-Short Circuit

Input-Measure

Pushbutton to divide range by 2 Internal preset for meter calibration

Two internal presets for meter zero setting with terminals open and short circuited respectively.

FEATURES

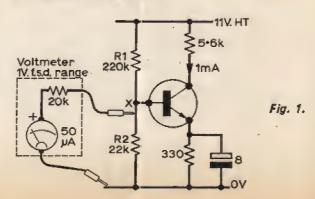
Both forward and reverse overload protection for meter movement. Long battery life

INPUT IMPEDANCE

Range Impedance 0-1V $>7M\Omega$ 0-10V $>3M\Omega$ 0-100V $>5M\Omega$ 0-1000V $>5M\Omega$

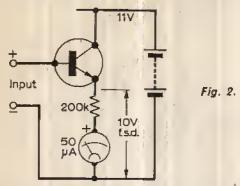
remains the essential first purchase for the experimenter.

The specification of the high impedence voltmenter is shown in the table.



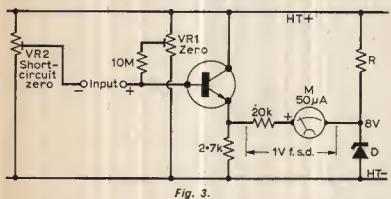
DESIGN

The very simplest circuit which has a high input impedence and can drive a meter is the emitter follower shown in Fig. 2. Here the voltage gain from base to emitter is unity. This is because if the base



voltage is increased, base-emitter current and therefore collector current both increase, and the voltage drop across the emitter load rises until emitter and base voltages are similar. The 50μ A meter in Fig. 2 has a $200 \text{k}\Omega$ series resistor so we should get full scale deflection for 10V at the input terminals. The input impedance of the circuit is transistor gain \times 200k Ω or typically $100 \times 200 \text{k}\Omega = 20 \text{M}\Omega$. This suggests the circuit would form an ideal basis for a high impedance voltmeter. In practice two complicating factors arise, which are handled in the final circuit.

The first problem is that if any current at all flows from base to emitter, there is a voltage drop of about 0.7V across the junction. Thus the simple circuit would be useless for measuring a voltage around 0.5V, say. The second problem is that even with zero base-emitter current, the transistor passes a



certain collector-emitter leakage current. Even with a silicon transistor, this leakage might be $5\mu A$ or more and this would show on the meter. In addition, these two values of 0.7V and $5\mu A$ vary with temperature.

The arrangement chosen to deal with this situation is shown in Fig. 3. Here the meter movement, with appropriate series resistor for the voltage range required, is connected between the transistor emitter and a constant supply of 8V provided by R and the zener diode D. Current is fed to the base by VR1 which is set up for zero meter deflection. This occurs when the emitter voltage equals the zener voltage. The transistor is then passing a collector-emitter current of $8V \div 2.7k\Omega = 3mA$ which leaves its leakage current far behind. As the base current is tiny (i.e. $3mA \div transistor gain$) a very large $10M\Omega$ resistor can be put in series with VR1 slider to preserve the high input impedance of the emitter follower.

The positive input terminal is now at 8 + 0.7V. This voltage is also set at the negative input terminal by VR2, done by shorting the terminals together and

setting VR2 for zero meter deflection. Now ready for measurements as low as 0.05V on the 1V f.s.d. range shown, the arrangement is simple and cheap, and the only drawback compared with a more sophisticated balance operational amplifier is a more frequent need to readjust the zero controls with changes in temperature.

FULL CIRCUIT

The full circuit of the instrument is shown in Fig. 4 and has been developed from that in Fig. 3 as follows. The single transistor is replaced by two transistors connected as a Darlington pair, which behaves like a single 'super' transistor whose gain is the product of the gains of the two separate transistors. Since the 2N2926 (green) has a specified gain (beta) of 235 to 470, the pair has a very high gain indeed. The emitter-base junction of another cheap silicon transistor is connected in reverse to serve as the zener diode in Fig. 3; this is cheaper than using the real thing and just as efficient. A batch of a dozen of this transistor all gave zener voltages in the range 6.5 to 9V which is acceptable for this use. The zero controls are combined with the zener diode to save one resistor (R in Fig. 3); this arrangement also allows finer adjustment of the two controls.

The total series resistance of VR1, R9 and the 50μ A meter M is arranged to be $10k\Omega$; the meter therefore gives full scale deflection for $(50\mu$ A \times $10k\Omega) = 0.5V$ across this chain. The potentiometer VR1 is included so that the circuit can be set up for a meter movement of any likely internal resistance,

* components list

Resistors

The of the	'R1 :	3 3MΩ 2% ½W	R6	10MΩ 5% ½W	
	R2	TWO 10MΩ 2% 4W	R7	2·7kΩ 5% 4W	
	R3	TWO 10kΩ 2% ±W	R8	10kΩ 1% ‡W	
	R4	TWO 100kΩ 2% 4W	R9	4.7kΩ 5% ±W	4
	R5	390kΩ 2% ½W		2.7kΩ 5% ½W	
	110	0501122 276 244	1,110	Z 1100 0/0 2 11	
	V/D1	2, 3 4.7k Ω (or 5k Ω) mi	nint	alialatan neanat	
7.73	2 2.07		mature	e exerctou bleset	
	bo.	tentiometers		A STATE OF THE STA	
1000	AII 4	he above available fro	m Elas	Security 00 Ct	
1000					
	่อน	des Rd., Englefield Gre	en, Eg	nam, Surrey	
S	wite	hes			
	S1	2-pole (or 3-pole) 4-wa	v rota	rv	
44.	S2				
	0.				
112 000		Tuali-to-close			
3 5	emic	onductors			
					0
S	S2 S3	3-pole (or 3-pole) 4-way 3-pole 4-way rotary Push-to-close onductors	iy rota		
		2 2N2026 (Green)			

Tr1, 2 2N2926 (Green)
Tr3 2N2926 (Orange)
D1, D3 Any silicon diode e.g. 1N914
D2 Any germanium diode e.g. OA70
Meter

FO.

50µA f.s.d., 1·5in. square approx.

Eagle MR-2P or SEW MR.38P (latter from Barnet Factors Ltd., 147 Church St., London, W.2)

Miscellaneous

Veroboard 0-15in. matrix, 1½ (across tracks) x 3¼in. Insulated terminals, red and black 2 PP3 batteries and battery clips 4 8BA bolts, nuts, etc.

Scrap piece of polystyrene or foam rubber (see text) 2 pointer knobs

Polythene box (see text)

Letraset for labelling

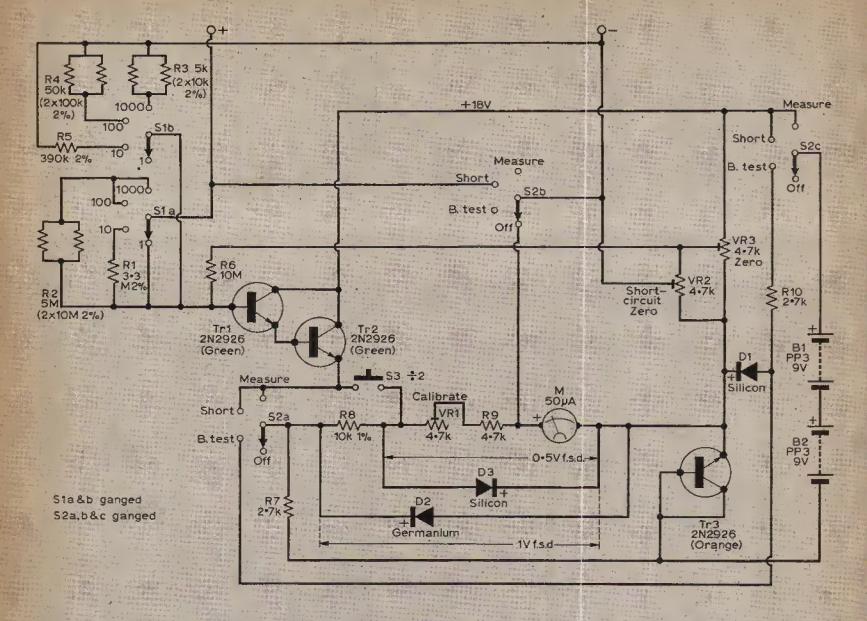


Fig. 4: The complete circuit of the high impedance voltmeter. Although seemingly complex, most of the circuitry is simply a refinement of that shown in Fig. 3. See the text for an explanation of the operation.

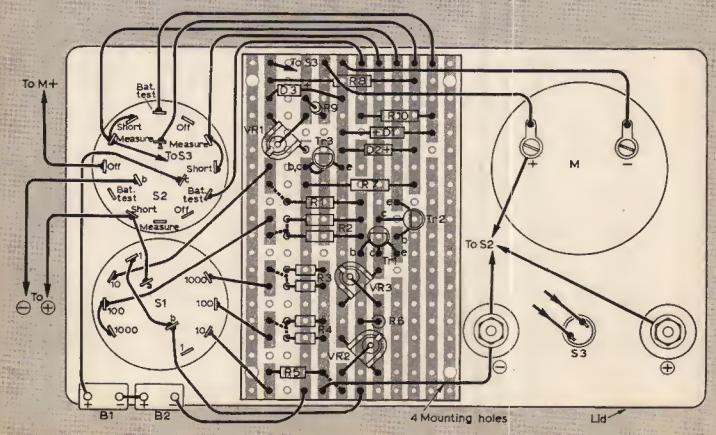


Fig. 5: The Veroboard layout of the components and the other connections.



£1.70 (34/-) CN - 15 watts - 240 volts miniature iron catalogue fitted $\frac{3}{16}$ " bit. Spare bits $\frac{5}{32}$ " and $\frac{3}{32}$ ". Reel Please send me the following Fitted with nickel plated $\frac{3}{32}$ " bit and of resin-cored solder, heat sink, cleaning Quantity Model Bit Size Volts Price pad, stand and booklet "How to Solder" packed in handy transparent box. Model E - 20 watts, Fitted 4" bit. Spare bits 32", 8" and 16" available. 532", 8" and 16 For 240, 220 or 110 I enclose cheque/P.O./cash value Model G - 18 watts, Fitted $\frac{3}{32}$ " bit. Spare bits $\frac{3}{8}$ ", $\frac{3}{16}$ " and $\frac{3}{4}$ " available. For 240 or 220 Model F - 40 watts, Fitted $\frac{5}{16}$ " bit. Spare bits $\frac{3}{32}$ ", $\frac{1}{6}$ ", $\frac{3}{16}$ " $\frac{3}{4}$ " available. For 240, 220, 110, volts, From £1-80 (36/-). Model ES - 25 watts. Fitted $\frac{1}{8}$ " bit. Spare bits $\frac{3}{32}$ ", $\frac{1}{16}$ " and $\frac{1}{4}$ " available. NAME..... volts, £0-87 (17/5), 20 volts. From £2-35 (47/-). ADDRESS For 240, 220 or 110 volts, From £1-80 (36/-).

PRE-PAK LT DEPT.D., 222-224 WEST ROAD, WESTCLIFF-ON-SEA, ESSEX TELEPHONE: SOUTHEND (0702) 46344

	FULLY	TESTED	AND I	MARKED	
AC107		15v	OC17	0	230
AC126		130	OC17		230
AC127		179	OC20	0	25p
AC128		13p	OC20	a	25p
AC176		25p	2030	1	130
ACY17		15p	2G30	3	13p
AF239		87p	2N13	02-3	40p
AF186		50p	2N13	04-5	25p
AF139		37p	2N13		30p
BC154		259	2N13		35p
BC171-		18p		89-FET	45p
BC172 =	BUIGE	13p	2N38		25p
BF194		15p		ER TRANS	
BF274		15p	OC20		50p
BFY50		20p	OC28		30p
BSY26		37p	OC25		40p
B8Y26		13p	OC26		25p
BSY27		13p	OC28		40p
BSY28		18p	OC35		25p
BBY29		18p	OC36		37p
B8A95.4	L.	13p	AD14		30p
OC41		13p	AUY		#1-25
OC44		18p	2N30		63p
.0045		13p	28034		25p
0071		13p	DIOL		
0C72		13p	AAY		10p
0C81		13p	OA91		9p
0C81D		18p	OA79		9p
OC139		13p	0A81		9p
OC140		17p	1N91	4	7p

FREE! Packs of your own choice up to the value of 50p with orders over £4.

RETURN OF THE UNBEATABLE P.I. PAK. NOW GREATER VALUE THAN **EVER**

Full of short lead semiconductors and electronic components, approx. 170. We guarantee at least 30 really high quality factory marked Transistors PNP and a host of diodes and rectifiers. Mounted on printed circuit panels. Identification chart supplied to give some information on the transistors.

PI PLEASE ASK FOR PAK P.1. 10p P. & P. on this Pak

ONLY 50p

NEW UNMARKED UNTESTED PAKS H10 25 Mixed volts 14 watt Zeners Top Hat 50p

B80 8 Dual Trans. Matched O/P pairs NPN. 50p Sil, in TO-5 can.

H11 30 Mat series "Alloy" PNP Transistors. 50p

B83 200 Trans. Makers rejects. NPN/PNP. 50p

B84 100 Silicon Diodes DO-7 glass equiv. to 50p

H15 30 Top Hat Silicon Rectifiers 750 mA. 50p

Sil. Diodes sub. min. IN914 and IN916 50p B86 50

Experimenters' Pak of Integrated 50p circuits. Data supplied. H16 8 B88 50

8ii. Trans. NPN, PNP, equivalent to 50p 0C200/1, 2N706A, BSY95A, etc. B60 10 7 Watt Zener Diodes. Mixed voltages. 500

BY126/7 type Silicon Rectifiers 1 amp 50p plastic. Up to 1,000 volts. H20 20

H6 40 250mW. Zener Diodse DO-7 min. 50p Glass Type. AV.40% Good.

COLOUR T.V. LINE OUTPUT TRANS-FORMERS. Designed to give 25KV when used with HL509 & PY500 valves. As removed from

ONLY 61 each. Post & Packing 23p

colour receivers at the factory.

NEW TESTED & GUARANTEED PAKS

Photo Cella, Sun Batteries .3 to .5 volt. 50p

ня 4 BY127 Silicon Recs. 1000 P.J.V. 1 amp. 50p Plastic. Replaces the BY100 1N4007 Sil. Rec. Diodes. 1,000 P.I.V. 50p

I amp. Plastic. B81 10 Reed Switches, mixed types, large 50p and small.

58P5 Light Sensitive Cells, Light Res. 50p 400 Ω Dark 1M Ω B89 2

NKT163/164 PNP Germ. TO-5 50p equivalent to OC44, OC45. B91 8

NPN. Sil. Trans. A06 B8X20 2N2369 50p B92 4 GET113 Trans, equiv. to ACY17 to 50p B93 5

Bee 200 Mixed Capacitors, Post and packing 18p 50p Approx. Quantity counted by weight.

Bis 10 XB112 and XB102 equiv. to AC126, 50p AC156, OC81/2, OC71/2, NK271, etc.

H4 250 Mixed Resistors, Post and packing 10p. 50p

Wirewound Resistors. Mixed Values. 500 Postage 7p.

OCP71 Light Sensitive Photo Transis- 50p

P.O. RELAYS

Various Contacts and Coil Resistances. Post & Packaging 25p

8 FOR £I

ALL OUR TESTED SEMICONDUCTORS HAVE A WRITTEN GUARANTEE

SEND FOR OUR FREE LISTS and CATALOGUE OF ALL OUR PRODUCTS. CHECK YOUR OWN EQUIVALENT WITH OUR FREE SUBSTITUTION

NO CONNECTION WITH ANY OTHER FIRM, MINIMUM ORDER 50p. CASH WITH ORDER PLEASE. Add 5p post and packing per order, OVER-SEAS ADD EXTRA POSTAGE.

LOW PRICE, HIGH QUALITY SPEAKER SYSTEMS

All cabinets are new and carefully designed acoustically with speakers mounted on \(\frac{1}{2}\)in. chipboard baffles. All speakers are ex-TV high quality with hi-flux magnets carefully matched and tested.

ADASTRA DOUBLE



5 stereo solid state amplifier housed in handsome veneered in natural teak. Size $11\frac{1}{2} \times 6 \times 5\frac{1}{2}$ in. 10 Transistors—power output 5 watts peak per channel. 220-240v A.C. Output impedance 12 to 15 ohms (our Cowdrey speaker system eminently suitable). Smart blue escutcheon. £14.70. P. & P. 55np.

CARTRIDGES

Stereo: Sonotone 9TA H/CDiamond £2.40. Ronette S105 Medium Output, £1.40. 5106 High Output £1.40. Acos GP93 1 Sapphire, £1.90. GP94 1 Sapphire, £2. TA700 equivalent to B.S.R. SXIM, £1.75. Japanese equivalent to B.S.R. TC8s, £1.75. P. & P. 7np on each



CAXTON COLUMN

This is a column cabinet 23% x 5½ x 5¼in. deep finished in black or woodgrain cloth with blue or grey Vynair front. Keyhole slot for wall mounting. Fitted with three speaker units. 9 ohms impedance. Handles 8 watts. Makes all the difference in quality and volume of tape recorders and record players. Real bargain at £2.95, P. & P. 55np

BROADWAY ELECTRONICS

92 MITCHAM ROAD, TOOTING BROADWAY, LONDON S.W.17 01-572 3984

(Nr. Tooting Broadway Underground Station)

(Closed all day Wednesday)

ELF An extension speaker of quality, 9 x 5½ x 3½in. veneered in natural teak with smart gold and mottled Vynair front 3 ohm speaker. The

A real bargain at £1.90. P. & P. 30np. IMP Wedge shaped extension speaker 7½ x 6½ x 4in. (max.). Covered in walnut wood grain cloth with mottled Vynair front. Keyhole slot at back. Fitted with 3 ohm speaker unit. Only £1.25. P. & P. 30np each



3 ohm speaker. The baffle is half inch thick

THE FIESTA £2.95

P. & P. 30np. Brit. Isles. Fitted with 7 x 3 Speaker and Volume

veneered with Black Vynair.

TRANSISTOR SPEAKERS

3 in, 35 ohm, 50np.

3 in. 35 ohm. 50np. p. & p. 7np. SPEAKERS

SPEAKERS
E.M.I. 13½ × 8in, 3 ohm £2,50, 15 ohm, P. & P. 30np. E.M.I. 3in tweeter 95np. P. & P. 10np. E.M.I. 13½ × 8in. fitted two 2½in. tweeters, 15 ohm £4,50, P. & P. 30np. E.M.I. 13½ × 8in. (15 ohm) Hi-Fi quality £6,25, P. & P. 30np. E.M.I. Crossover 85np. P. & P. 5np. Bakers 12 in. 25 watt. 8 and 15 ohms £7, P. & P. 30np. Eagle crossover 90np. P. & P. 5np. Xtal lapel Mike. 40np. P. & P. 5np.
Tel. P.U. 65np. P. & P. 5np.

SPEAKER MATCHING TRANSFORMERS

3, 7, 15 ohms, 8 watt, 70np. P. & P. 15np.

VYNAIR

Widths from 40 to 54 in., 75np yd. off roll. P. & P. 10np, ½ yard 40np. P. & P. 10np. Send 5np stamps for samples.

MONO

GP.91 Stereo Compatable 41.25. Acos GP67/2 will replace Collaro and Garrard Mono cartridges, 95np. T.T.C. Crystal High Gain, 75np. B.S.R. TC8H Jap. equivalent £1.25. P. & P. 7np.

SHELLEY Size 21 x 11 x

6tin. An extremely elegantspeaker system made of 12mm, chipboard covered with teak leathercloth with mottled Vynair front This unique system uses system uses three ex TV speakers.



tested. Will handle 10 watts and will match 8 ohms impedance, If preferred the speakers can be wired in series parallel to match 3 ohms impedance. A real bargain at £4.95 plus 65np P. & P. MATCHING TRANSFORMER for 15 ohms 80np and it need only be set once and left. If the actual resistance of the meter is known (to 1% accuracy), then VRI and R9 could be replaced by a single 1% resistor to bring the resistance up to $10k\Omega$. However the present arrangement might still be preferred for economy.

An additional resistor R8 brings the series resistance up to $20k\Omega$, giving 1V f.s.d. Division of any range by two (i.e. doubling the meter deflection) is achieved

by pressing S3 which shorts out R8.

The IV, 10V, 100V and 1000V ranges are selected by S1. On the 1V range (0.5V when S3 pressed) the base of Trl is connected directly to the positive measurement terminal. For the other ranges, appropriate divider resistors are selected by the two sections of \$1. The input impedance of the instrument varies with the range selected, partly because the aim has been to use inexpensive preferred value resistors throughout, but it is never less that 3.5MΩ. Pairs of resistors in parallel are used to obtain non-preferred values in the case of R2, R3 and R4; this arrangement can incidentally be shown to give one a statistically better chance of getting a high tolerance. The divider values R1/R5 may at first sight seem wrong for dividing by 10, but this is because the shunting effect on R5 of R6 and the impedance of Trl base has to be taken into account.

The meter is protected from forward overloads by D3 which starts to conduct when the voltage across it is about 0.7V i.e. 140% of f.s.d. A germanium diode D2 is used for reverse overload protection since it will conduct at about 0.4V i.e. -40% of f.s.d. (1V). Note that the reverse overload protection is ineffective if the ÷2 button is pressed. In the event of an extreme input overload of either polarity, it is more likely that one of the Darlington pair transistors (cost 10p each) will burn out than the

comparatively expensive meter movement.

The function switch is S2. The battery test position is a necessary stop between off and measure. The batteries are tested by halving their voltage (nominally 18V) with R10 and R7 and applying the resultant voltage via D1 to the zener diode Tr3. The meter measures the voltage drop across D1. Since this cannot be more than 0.7V and the meter is giving 1V f.s.d. (the +2 is inoperative) the meter will not be overloaded. In fact a meter reading of 0.6 - 0.7V indicates fresh batteries, while any meter indication at all above zero indicates useable batteries.

In the short circuit zero position of S2, the measurement terminals are connected together for adjustment of VR2. In the off position, the batteries are disconnected and S2b places a short (actually a small portion of VR2 to simplify switching) across the meter movement. This helps to damp down oscillations of the needle if the instrument is jolted in carrying.

CONSTRUCTION

The instrument can be constructed in any convenient insulated box; the author chose the heavier type of polythene food container (size 5^3_4 in $\times 3^1_2$ in $\times 2$ in) sold by camping shops, since its flexibility and the shape of the removeable lid gave some physical protection for the meter. There is also spare space inside which in practice proves useful for storing the test prods.

The components are wired on a small piece of

0.15in matrix Veroboard. There should be no difficulty fitting them on if the miniature types specified are used; the complete layout is shown in Fig. 5. Note that one conductor track is removed completely from the Veroboard, using a razor blade, and 17 breaks are made in the remaining tracks. The board is secured by four 8BA bolts to the box lid, with a piece of scrap foam rubber or polystyrene as a spacer (see Fig. 6), together with the meter, switches and terminals as shown. Before mounting, check that all

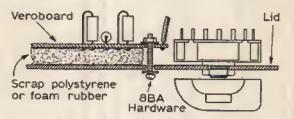



Fig. 6: The method used for mounting the component board.

these parts will fit together on the lid and allow the box to close; in the prototype it was necessary to trim the Veroboard slightly to clear the adjacent switches. The two batteries can be taped in any convenient position as they do not need frequent replacement. Two holes are made in appropriate positions on the box to allow adjustment of zero controls VR2 and VR3 from outside using a long screwdriver.

It is difficult to apply lettering direct to polythene. The panel labelling shown in the photograph was



An internal view of the completed high impedance voltmeter. Compare this with Fig. 5.

done by putting Letraset letters on white contact adhesive sheet (Woolworths) which sticks well to the box.

The meter scale is already labelled 0-50 which allows direct reading on ranges with the ÷ 2 button depressed, but is less appropriate for the 1V, 10V, 100V and 1000V ranges. For these a 0-1 scale can be added to the meter after removing the plastic face of the meter by gently pulling it away.

CALIBRATION

With the function switch at off, zero the meter by means of the screw on the meter front. This is purely a mechanical adjustment of the movement and must not be used instead of the electrical zero controls. Switch to measure and, with no input, adjust VR3

for zero meter deflection. Then switch to short circuit zero and adjust VR2 for zero. Initially it may be necessary to adjust VR3 and VR2 more than once. The calibration control VR1 can now be set. This is best done by connecting the voltmeter to any voltage in its range with a meter (any impedance) of known accuracy in parallel with it, and adjusting VRI for corresponding readings. It is possible, though less easy, to set VR1 without any other meter. This is done by connecting the instrument to any voltage source that will give about 40 to 50% deflection on any range, and successively adjusting VR1 until pressing the +2 button exactly doubles the deflection. USE

The function switch allows a quick check of the battery condition and the two zero settings every time the voltmeter is brought out for use. Once set accurately, VR1 should not be readjusted. It is necessary to readjust VR2 and VR3 occasionally, particularly with temperature changes. Allow a few seconds for the zero settings to stabilise when first

switching on the meter.

The usual rule for meter usage should be followed, namely: select a higher range than the maximum voltage anticipated before connecting the meter to a circuit. In practice the ÷2 button proves extremely useful for doubling meter deflections of less than half scale. Remember that a meter measures most accurately over the upper 50% of its scale, where all measurements from 0.25 to 1000V can be made with this instrument. It is important that the Veroboard and switch wafers be kept clean and dry if measurements above about 500V are to be made as tracking problems could otherwise arise.

The impedance of the meter is high enough for confident voltage measurements in virtually all common circuits, except some high impedance valve grid and f.e.t. gate circuits. Unlike a moving coil multimeter, the impedance is virtually the same on

It is possible to use the meter in a centre-zero mode for detecting d.c. nulls in bridges, etc. Set the function to measure and adjust VR3 for exactly half scale deflection, then switch to short circuit zero and adjust VR2 for the same deflection. The meter will now indicate voltages of either polarity at the terminals, the needle swinging to the right for a positive voltage at the positive terminal. The voltage swing over the whole meter scale is not changed, and the ÷2 button is still operative.

The batteries have a life of many months in normal use, or about a week if the meter is left on continuously. The instrument can in fact be operated on seriously run-down batteries, although the zero settings will drift badly.

TELEVISION

We are pleased to inform readers that our sister journal Television has now resumed publication following settlement of the recent printing dispute.

Issue dated February 71 was published on February 12 Issue dated March 71 will be published on March 8 Issue dated April 71 will be published on March 29

We apologise to readers of Television for the loss of the December 70 issue and late appearance of subsequent issues.



OMPUTERS have been with us for some time but many people do not realise the degree of sophistication which is now being achieved. A fairly recent example is REDACAL. Basically a computer service, it enables any electronics customer to use a computer to solve problems. With REDACAL the design engineer has a powerful tool. He can, for example, ask this system to tell him of, say, an operational amplifier which has certain minimum and maximum gains. He might also specify that it must come within other limits, perhaps a 5V line. Within seconds, REDACAL will list all the currently available devices which will satisfy the conditions layed down and will also quote the current market prices, too.

But this system goes much further than providing such simple information. The designer can tell the computer what his newly designed electronic circuit is and seek its advice as to whether the circuit will work properly. For example, the designer can ask REDACAL in, say, the case of a square wave generator, what frequency the final output will be if all the capacitors and resistors were varied within a certain tolerance. Imagine if there were fifteen resistors in the circuit and they were all 5 per cent tolerance. They could all vary and this would affect the circuit. Once REDACAL has given a circuit the OK, the designer can literally put the design into production and know that the snags have been ironed out.

How does the designer tell the computer his problem? Easy, he simply telephones the computer and uses a thing called a modem (modulator/ demodulator) which a standard telephone handset will sit in quite happily. He can also use a typewriter keyboard similar to the kind used in teleprinters. Thus any designer is no further away than the nearest telephone.

An interactive graphics terminal is available for circuit layout work. This is really a large cathode ray tube on which the designer can call up various shapes and pieces of circuit which he can then position very accurately with a light pen. He merely touches the portion he's working on with the light pen and points to the exact location he wants it and bingo-it's there immediately. Thus a designer can draw out a complex mask for an integrated circuit. When he has finished, he can ask the computer if there is a better way of drawing it, or if he has made any mistakes, etc. The system can then be used to provide masters for actually making the ICs.

PRACTICAL!
VISUAL!

EXCITING!

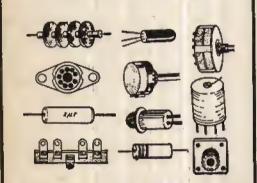
a new 4-way method of mastering

ELECTRONICS


by doing — and — seeing

1 OWN and HANDLE a

complete range of presentday ELECTRONIC PARTS and COMPONENTS



BUILD and USE a modern and professional CATHODE RAY OSCILLOSCOPE



READ and DRAW and UNDERSTAND CIRCUIT DIAGRAMS

4

CARRY OUT OVER 40 EXPERIMENTS ON BASIC ELECTRONIC CIRCUITS AND SEE HOW THEY WORK . . . INCLUDING . . .

- VALVE EXPERIMENTS
- TRANSISTOR EXPERIMENTS
- AMPLIFIERS
- OSCILLATORS
- SIGNAL TRACER

- PHOTO ELECTRIC CIRCUIT
- COMPUTER CIRCUIT
- BASIC RADIO RECEIVER
- ELECTRONIC SWITCH
- SIMPLE TRANSMITTER
- . A.C. EXPERIMENTS
- D.C. EXPERIMENTS
- SIMPLE COUNTER
- TIME DELAY CIRCUIT
- SERVICING PROCEDURES

This new style course will enable anyone to really understand electronics by a modern, practical and visual methodno maths, and a minimum of theory—no previous knowledge required. It will also enable anyone to understand how to test, service and maintain all types of Electronic equipment, Radio and TV receivers, etc.

FREE POST NOW FOR BROCHURE

or write if you prefer not to cut page

To: BRITISH NATIONAL RADIO SCHOOL, READING, BERKS. Please send your free Brochure, without obligation, to: we do not employ representatives

NAME BLOCK CAPS

RESS

1023

LOW COST ELECTRONIC AND SCIENTIFIC **EQUIPMENT AND COMPONENTS**

SINGLE SPEED TAPE DECKS

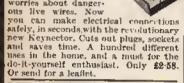
e have abtained a further consign-ment of this popular single speed tape deck. Complete with Record/Replay with



Récord/Replay heads, a separate erase head' together with fast erase remote control facilities. A \(\frac{1}{2}\) single track on 7' spools \(\frac{1}{2}\)/ sec. Three motor mains operated capstain. Buy now write stock exists, We cannot guarantee further supplies. Bargain Price \(\frac{2}{2}\)-98.

NEW COMPLETE TELE-PHONE DIAL ASSEMBLIES Clear Perspex dials—no-markings, £0.88.

KEYNECTOR Connects anything selectrical in seconds without plugs or sockets. No more worries about danger-



E.H.T. GENERATOR E.H.T. GENERATOR
Brand new D.C. CONVERTER,
MULLARD TYPE 1048
INPUT 12V DC 0·3 amp.
OUTPUT 1800V (min) at 1 mA.
2500V (min) on NO LOAD.
Full spec, and eircuit provided, Encapsulated module L 5°, W 2\footnote{*}, H 1\footnote{*}, Fried.

Price £5.50 (p & p incl).

GRAMPIAN AMPLIFIERS

Type 385B 50W mains input, 200 ohm o/p audio power amplifiers. Only a few available. Selling well below the list price. \$15.50 each carriage \$2.40.

MINIATURE SQUARE COUNTER 6 DIGIT

By Veeder Root, Rotary ratchet type, adds I count for each 36° movement of shaft. \$0.60.

BRAND NEW MOVING COIL DC TEST MEYERS

Compact and rortable, W 2½°, H 1½°, D 3°, In black plastic case, Available as follows; 3-0-3 Volts, Prod on Base, 0-15 and 0-300V Dual Range Voltmeter 0-3 and 0-300V Dual Range Voltmeter 0-7-5 Amps Ammeter, Our Price £1-75.

LINEAR THYRISTOR CONTROLLED LIGHT DIMMER—BRAND NEW

High grade full wave bridge circuit gives linear control of light brightness. ldeal for controlling



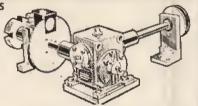
recon lighting and a.c./d.c. commuta-tor motors fitted to portable electric hand drills. Fits standard 2in. conduit box. 240V, 50Hz, 400 W. Price £3:10.

RESET TIMERS—ACRO TIMER BY HAYDON

Synchronous motor driven timer pro-viding manual adjusted delay. Delay time is set on graduated dial. Press button closes contact and drives motor which drives an arm until it actuates the load switch. The cam then returns to initial position for repeat action, Various ranges available. 230V 50Hz Load contacts 15A 230V

RIGHT ANGLED GEAR BOXES

Gear boxes give a drive of 14-5:1 at right angles to the input. Driveable through the 1/p shaft only. Dimensions 4" wide, 31" deep, 41" high. Robust construction in cast iron. Price £2.98, carr. £0.75.



Suitable for rotating transmitter aerials.

MULTIMETER TYPE CT471B

MULTIMETER TYPE CT471B
Fully transistorized
multi range instrument for measurement
of voltage up to 1000
MHz (1500 MHz with
reduced accuracy) and
current up 2 kHz and
DC resistance. AC and
DC voltage and current divided into 11
ranges. AC/DC volts 12mV-1200V.
AC/DC current 12 µA-1-2A. DC
resistance 5 ranges 0:1 ohm-1000 M
ohms. R.F. voltages, 5 ranges 40mV to
4V. Battery powered. Offered in
excellent condition, Tested before
despatch. C/w handbook, £54-00,
carriage £0-50.

NUMICATOR PRICE LIST

End Reading	(GRIOM/U (Clear)
Quantity	Price each (less base)
1-3	£1-40
4-10	£1.35
31-25	£1.30
26-100	£1.20
	Bases 20.20 each.
Side Reading	Parce no no carett.
A STOTIST	90-1-7-1 44-7

Side Reading		
XN3/FA	38m/m Lead	(Amber)
XN3/F	38m/m Lead	(Red)
XN3A/F	6m/m Lead	(Red)
XN3A	6m/m Lead	(Clear)
XN11/F	38m/m Lend	(Red)
XN23/FA	38m/m Lead	(Amber)
1-3	£1.15 each	
4-10	£1.10 each	
11-25	£1.05 each	
26-100	£0.95 each	

£0.95 each All Post Free

BATTERY-OPERATED

TRANSISTOR TESTER—NEW
True Reves for checking leakage current and gain current of pup transistors. Audio o/p Meter for calibration purposes. Price £5-0.

ELECTRIC CLOCK MOTOR

200-250V, 50Hz, 2W. Synchronous induction motor, 2 revs, per hour, O/P shaft, in. dia, × in. long. Clockwise rotation. Three-holed mounting at 120° on 2 in PCD. Price £1.25.

UNISELECTORS

New 6 Bank 25 way 50V 75 Ohms Make before break, Half circle type—2 sets of wider arms at 180°, PRICE; 23-13. Minfature Uniselector 3 Banks 12 Way 12V 35 Ohms, PRICE 25-25. Packing and postage free.

RAPID HEAT SOURCE . . .



from brazel new Infra Red Tubular Quartz Lamps, lifeally suited as heat Source for Drying Ovens, Egg Hatching, Incubators, etc. 240V, 1,440V, 20,000 Angstroms. Length 12in × 2in. dia. Price \$1.00.

MEMORY CORE STORES

42 × 52.2K bit ferrite core store complete with 8 40A 10 load diodes. Ideal for build-



ing computer store or holding information in binary form. Price 22:63 post free.

ELECTRONIC BROKERS (Dept. P.W.) 49-53 PANCRAS ROAD, LONDON N.W.I Tel. 01-837 7781 Telex. 267307

OPEN MON-FRI,9-6pm

Ry/IND APN-9

This is a combined swt tuned Rx and CRT Ind unit, the Rx section tunes approx. 1.8 to 2 Mc/s, uses tube 3BPI 3" green screen and 34 valves of the following types, 6SN7, 6SL7, 6H6, 5Y3, 6SK7, 6SJ7, 6SA7, VR105, 6Y6, 2X2, 6N7, also 100Kc xtal, Mu Metal shield, pots, swts, etc. Complete in case size 20 × 12 × 8" supply required 115v 400 c/s supplied new with magnifier, visor and circ. These units are well suited to scope conversion.

Price £8 plus 75p carr.

TUNING UNITS

Type R.F.26 units these tune 50 to 65 Mc/s but can be modified up to 100 Mc/s fitted slow motion drive as 3 valves, I.F. O/P 7 Mc/s can be used with Rx that tunes 7 Mc/s supplied with circ good condition.

Price £2.10 plus 40p post.

Rx UNIT 3645

This item is for use with the above RF unit or 24 unit, as 7 Mc/s I.F. strip with Det and O/P as high cycle P.U. requires 250v H.T. 80 Ma,—150v bias and 6.3v, complete in case supplied in used condition. Price £1.50 plus 75p carr.

Test unit for above RF unit or any equipment in range 20 to 85 Mc/s, this is a test ose that covers this range in 4 bands also as noise generator with 50 Ma meter, large 5.M. dial 3 section Ae, 2Mc/s xtal check, requires 250v H.T. and 6.3v, supplied in case in good condition with cal charts.

Price £3.25 plus 65p carr.

270 Deg. meter, meter 32" sq. basic movement 1.5 Ma, also available 6.5 Ma fitted range and on/off swt. Calibrated in Radio Altitude ideal for Rev. counters, supplied in new cond.

Price 80p plus 15p post.

AMPLIFIER TYPE 1962

I/P 200/250v 50 c/s this is A.F amp in table cabinet, with 7 valves inc. push pull 6BW6, unit is fitted into monitor speaker and meter for monitoring valves. Main O/P is 600 ohm fitted on/off swt fuses etc., case size $19\times12\times10^{\prime\prime}$. Good basis for 10 watt amp with suitable o/p trans. Supplied in used condition,

Price £4 plus 50p carr.

SPEAKER UNITS

Portable speaker in cabinet, size 18 × 18 × 6" fitted H.D. 8" unit 3 ohm also 600 ohm line matching trans and lead, supplied in new condition.

Price £2.25 plus 65p carr.

MAINS TRANS

All 230v Pria C Cores. Type A. Sec 490-400-0-400-490v at 200 Ma, 5v 3a, 6.8v 4a, 6.3v 1.6a, 12v Ia, Price £2.25 plus 30p. Type B.Sec. 6.5v ct 5a 5 times will give 0 to 32.5v in 3.25v steps at 5a, Price £1.60 plus 30p. Type C.Sec 50v Ia, 6.3 .3a. Price £1.25 plus 25p, Type D.Auto 1.6 KVA tapped 190, 150, 110v, Price £4.50 plus 50p. Type E.Sec 12v 1.5a, Price 55p p.p. Note type D & E not C. core. All traps in good condition. Type E.Sec 12v 1.3a, 1110.
All trans in good condition.

MISC. ITEMS

Osc. unit with valves 12AT7x3, EF91x2, LA2 pot core, jack sk, coax sk, 10 and 500K pots etc., new 70p, RF24 unit swt. tuned 20 to 30 Mc/s with circ. can be used with 3645 Rx above as 3 valves £1. to 30 Mc/s with circ. can be used with 3645 Rx above as 3 valves £1. O/P and Test unit modern unit with 2 vinkors 4 Sil P.N.P. transis, 4 miniature relays coil Lk 2p c/o diodes, min. valves, etc., new 85p. Meter I Ma edgewise scale Lin 0 to 2000 yds, size 3 × 1 × 3½", tested £1. E.H.T. smooth cond. pual type .1 and .5uf 2Kv wk size 4 × 2 × 2" inc. term, 50p. Tube type 3BPI with base and Mu Met shield 3" green screen ideal scope used with connections ex equip. Price £2.50p. Control unit with 2 500 Ua basic movement meters 3 yax swts. pots, close tol res etc. new £2. Mod. Kits with 8 group boards with approx 130 conds and res good quality, new boxed 80p. Handset G.P.O. style with press to talk swt in handle new, £1. Valves 6SN7 ex equip 5 for 50p. Amplifier A1413 I/P 230v with int P.U. as 6V6 amp 600 ohm o/p in case used cond. £2. Min plugs and sks 18 way 15p, 14 way 10p. Control panel with 15 min pots 1 meg. 100K, IK all ‡ shafes ex equip, 65p. Circuit Diagrams. 1392 Rx, 1475 Rx, 30p ea. Scopes Sol CD513.2 set of 3 circs, £1.50. 13A, 50p. Dumont 208 and OS-8, 50p ea. C.T38 Multimeter, 50p.

All the above prices inc. carr. or post. S.A.E. for list or enquiry Carriage charges apply mainland only.

A. H. SUPPLIES

57 MAIN ROAD, SHEFFIELD S9 5HL



Frequencies in kHz • Times in GMT

THE BROADCAST BANDS

Malcolm Connah

EWS FOR DX LISTENERS

HE first report for this month comes from new reporter Steve A. Money of Southsea. Steve has a Lafayette HE-30 receiver and a 50-foot long-wire antenna. He was lucky enough to be able to use a digital frequency meter to check the frequencies.

4110 Urumchi, China in Chinese at 2040. 4685 Irkutsk, Siberia in Russian at 2054.

4765 RTV Congo, Brazzaville in French at 1740.

4770 ELWA, Liberia in English at 0620.

4780 Djibouti (RTF), Afars & Issas, French, 1745.

4785 Kunming, China in Chinese at 0010.

4785 Baku, Azerbaijan in Russian at 1830.

4795 Ulan Ude, USSR in Russian at 0015. 4800 YVMO, 'R. Lara', in Spanish at 2330.

4815 Ougadougou, Upper Volta in French, 2220.

4823 Hanoi, Vietnam in Vietnamese at 2230.

4850 Nouakchott, Mauritania, in French at 2215.

4885 Novosibirsk, USSR, in Russian at 2350.

4890 VLT4, P. Moresby, Papua in English at 2030.

4900 YVNK, 'R. Juventud' in Spanish at 0005.

4907 Phnom Penh, Cambodia, Cambodian at 2300.

4940 Abidjan, Ivory Coast in French at 2225.

4945 HJDH, 'R. Colosal' in Spanish at 0715. 4955 HJCQ, 'R. Nacional' in Spanish at 0015. 4965 HJAF, 'R. Santa Fe' in Spanish at 0700. 4970 YVLK, 'R. Rumbos' in Spanish at 2350.

4975 Yaounde, Cameroon, vernacular at 2115.

4980 YVOC, 'Ecos del Torbes' in Spanish at 2310. 4980 Ejura, Ghana with African music at 2200.

4985 R. Malaysia, Penang in English at 2345.

4994 Omdurman, Sudan in Arabic at 2130.

5035 Bangui, Cent. African Rep. at 2140.

5042 Bissau, Port. Guinea in Portuguese at 0035.

5051 R. Singapore in English at 2330.

5055 Chita, USSR, unknown language at 0045. 5095 HJGG, 'Accion Cultura' in Spanish at 2320.

John H. Saunders of Paekakariki in New Zealand sent in an interesting report on what can be heard in that part of the world, his log included:

5054 R. Singapore, English news at 1130.

6035 R. Monte Carlo in Italian at 0700.

6085 DMR24, Munich, Germany, Home Sce. at 0600.

6090 R. Luxembourg heard at 1730.

6540 Pyongyang, N. Korea in English at 1900.

9640 R. Kuwait with news in English at 1839.

9680 TWR, Monte Carlo in German at 0905.

11680 BBC, London in Swahili at 0330.

11765 SBC, Berne, Switzerland at 0600.

11765 ETLF, Ethiopia in French at 0400.

Graham Close of Diss in Norfolk is a new reporter and his equipment consists of a GEC 5-valve domestic receiver, a 75-foot long-wire and a TV antenna. His log included the following:

3338 Radio Mozambique at 1200.

5058 Radio Tirana, Albania at 2130.

6125 Voice of America with news at 0245.

6230 Radio Tirana, Albania at 0500.

9525 Polish Radio in English at 1645.

9625 CBC, Radio Canada in English at 0740.

11620 AIR, Delhi in English at 0900. 11710 ABC, Australia, sign-off in English at 1000.

11720 R. Trans Europe in English at 1000.

11795 WINB, Red Lion, USA in English at 2130.

11815 TWR, Bonaire in English at 0900.

11865 R. Trans Europe, Portugal at 1400.

11950 NHK, Japan with sign-off at 2130.

Colin Blanchard of Sutton Coldfield used his 5valve domestic receiver and 50-foot long-wire to hear the following:

6025 Radio Portugal noted at 0210.

9660 Radio Kiev, Ukraine in English at 0100.

9805 Radio Cairo in English until 2300.

11765 ABC, Australia, Sports News at 0830.

11955 BBC, Far East Relay, Tebrau at 1815.

15320 Radio Nederland, Bonaire at 2015.

17710 Austrian B.S. in German at 1400.

17720 WINB, Red Lion, USA in English at 1815.

17740 BBC, Atlantic Relay, Ascension Is. at 1815.

John Young of Oxted in Surrey has a Pye domestic receiver which is 18 years old and 5 feet of mains flex as an aerial, with this combination he was able to hear:

5990 CBC, Radio Canada in English, 0715-0745.

6020 Radio Nederland, Hilversum, English, 0930-1050.

6025 R. Portugal in English, 2100-2130.

6135 HCJB, Quito, Ecuador in English, 0730.

6165 SBC, Switzerland in English at 1430.

7240 Voice of the Palestine Liberation from Baghdad, Iraq in English, 1900-1920.

7250 Vatican Radio in English, close at 2055.

7275 RAI, Italy in English, 1935-1950.

9625 Radio Sweden in English, 1100-1130.

9635 R. Baghdad, Iraq in English at 2010.

9715 R. Nederland, Bonaire in English, 0800-

11735 Moroccan R. & TV, in English, 1700-1800.

11740 ABC, Radio Australia in English.

11750 BBC, Far East Relay, Tebrau at 1815.

11810 R. Berlin International in English at 2000.

11965 Deutsche Welle in German with close at

15235 BBC, Atlantic Relay, Ascension Is. at 1700.

All reports, which should be in frequency order, must arrive by the 15th of the month. They should be addressed to the author at 5 Ranelagh Gardens, Cranbrook, Ilford, Essex.

THE AMATEUR BANDS David Gibson, G3JDG

Frequencies in kHz • Times in GMT

T'S been a fantastic month for the l.f. types with DX romping in from most parts of the globe. The h.f. bands have provided some goodies but twenty has developed its habit of dying rather early in the evenings. Ten metres is doing well but appears to be mostly North America. One solitary log arrived for two metres but surprise, surprise, someone sent in a 70cm log.

Details received about the WAB contests for 1971. These are: 14/21/28MHz March 14 (phone), March 28 (c.w.); 1·8/3·5/7MHz April 4 (phone), April 11 (c.w.); v.h.f. phone contest, June 20, any frequency above 30MHz. More details from C. J. Morris, G3ABG, 24 Walhouse Street, Cannock, Staffs.

N. Richardson (Bucks.), tells stories of a 46-element beam at 32ft. feeding a Garex 70cm. converter with a 9R59DE providing the eventual audio. Nick says that the crystal he is using is a bit near Channel 1 TV frequency and the result is nasty happenings on next door's telly. Despite this he managed to log six counties in one session. Call signs heard were: G3GWL, G3KPB, G3LQR, G3VZV, G8ACN, G8AEX, G8APZ/P, G8ATS, G8AUE, G8BBE, G8BJA, G8BGQ.

G. Richards (Isle of Wight), 4-over-4 slot fed, JXK converter, Mohican, sends details of calls heard on 144MHz. On a.m. and within a range of 60-90 miles: G2JF, G3FSA, G3NGK, G3UNT, G3XFW, G6LL, G8CEI, G8CHO, G8ECK, and on s.s.b. G3AKF, G3OUV, G3MCS. From 125-150 miles: G3DY, G3BHT,

G3SBF, G6CW all s.s.b.

"We had the house rewired recently which knocked the RX gain up a bit", says John Moore from his Leicester shack. John's all-band log includes: 160-DL1FF, DL9KRA, GM3FSV, OK1AQW, OK1JAX, OK1JKA, OL4AMP, OL5ALY, OLØANU; 40-EA8HA, OL9LV, UL7AA, VE2APL; 20-CP6FG, CT3AS, FG7XT, FH8CY, FP8CS, FY7AE, M1I, OY3B, PY2PA, PY6HB, VE7IC, VP2AA, VP2VI, YV4TV, ZD7SD, ZL1AH, ZL4BO, ZM1ABO, ZS1EI, ZS2MI, ZS5EY, 4M1A, 4U1ITU, 8R1U, 9Y4AR (all s.s.b.); 15-AX2AU, AX2AVT, VU2JM, W5ILR/TF, ZE2JA, 7X2ZHS, 9H1BP; 10-AX5MF, AX6CT, KV4AD, MP4BRA, SVØWBB, UA9WO, YV1ACX, ZE2JA, 9K2AL. Gear in use is a CR100/2, a.t.u. and 130ft. long wire plus one pair of earholes Moore type Sharp Mk1.

How low can you get? Not much lower than 1.8MHz in Amateur terms. That's just what J. Leaver (Lancs.) did. Jim has a homebrew (good lad Jim) receiver, a.t.u., 100ft. of wire round the loft and an earth mat 20ft. square and 3ft. deep (he's the only man I know who uses a spade for spring cleaning). Topband c.w. log reads; DL1HS, DL9KRA, GD3DB, GM3OXX, GM3YCB, K8DBI, OK stations 1ARI, 1ATP, 1ATY, 1DJD, 1KRS, 1MLJ, 2BFN, 2SIX, 3KAS, 3KWO, 5VSZ, OL1AMR, OL4AMU, OL4AOK, OL7AOU, PAØPN, UR2CXY, W1HGT, W3ANO,

W3GM, W8KFX, W9UCW.

"I know my writing is terrible", comments P. Harris (Lincs.). Deciphered Harris heiroglyphics inform of the following signals on 80; CT2BC,

DU1FH, EA8MA, ELØK/5A1, EP2DX, ET3USA, FP8AP, MP4TDT, ON5DO/P/AP2, TA2BK/P/1, UAØADO, UF6DR, UI8LM, VE1AX, VE2WF, VE3PT, VP2VI, VS6DO, ZC4JW, 3V8AB, 7X2OA, 8P6DO, 9K2AL.

C. Henderson (Kent), B40, 120ft. end fed running NW/SE, went s.s.b'ing on 3.5MHz. Fruits of his labours include; EA3QW, EA6BN, K7HNJ, KX6BX, LU7AAC, LX1BJ, OD5BA, OX3WX, OY2R, OZ1LO, VE1IE, VO1FG, VO2DC, VS6DO, W2HCW, W3AZV, ZB2A, ZC4IK, ZM4KE, ZM4LM, 6W8DY, 9K2AZ.

T. Thornton (Berks.) says that 80 is providing nearly as much DX as any of the h.f. bands. He gives a list of times (GMT) when to listen as follows; 0800-1700 for Far East and Oceania, 0600 for North and South America and 2000 for South and East Africa and the Middle East. Tim's log for eighty reads; ON5DO/AP, CO2FA, CT2AK, DU1FH, EA6BN, EP2TW, ET3USA, FC2LG, FC8AP, HC1RF, HC2HM, HC2GG/1, HK3AVK, HK6BRK, HP1JC, HT1BW, IRØWX, IS1FIC, IT1ZGY, JX3MN, K5MU, LU7AAC, OD5BA, OX3WX, OY2R, PJ7JC, PY7ASQ, PZ1AK, TA2BK/1, K2LQQ/TF, TI2CF, VE7ZM, VO2JC, VP2MRK, VS6DO, VP2VI, XE1CE, YV5BQV, ZB2A, ZC4JW, ZL4NH, ZM2BCG, ZM2BHX, ZS1MH, 3V8AB, 3V8AL, 6W8DY, 9K2AL and 7X2OM on c.w.

R. Mortimore (S.Wales), has an H.A.C. one-valve receiver plus a three-transistor amplifier. A listen on 14MHz revealed; ET3USA, JA1KAV, KL7BK, KP4AST/M, VE1ASY, VE3FSV, VE7HP, VE9AT,

5H3MB, 7Q7LA, 8P6CC.

A. Crooks admits to lurking in Teeside but did a quick flit back to sunny Leicester. Stations heard on 21MHz while sunning himself in the warm winter sleet include; AX2XT, AX3ZJ, M1D, OA8I, PY4BO, VK2FU, VK5FM, W5RG, WB6NVW, YV5BPG, ZL4HE, ZS6QD, 3V8AL, 7X2HS, 7X2OM. Equipment used was an RA1, PR30 and 33ft. of wire draped round the room.

Enter P. Beeson Esq., (Staffs.) complete with HA500 and 61ft. end fed. Fifteen metre squeaks from; CE3JY/P/WC, ET3USA, JA3DNL, KP4DCR, KR6EZ, KR6IL, PJ7JC, SV1CB, VE3XX, VE6AWC, VK2FU, VK6WV, VS6BE, VS6DO, WA9YGT/KG6, ZL2TA,

ZL3FO, 3V8AL, 4Z4HF, 7X2OM.

D. Robbins has been looking through a general list of call-sign country locations and finds that the UK has a nice little bunch from 2AA to 2ZZ. He suggests things like GRO for Rockall and GDO for the Isle of Dogs but I think FIDO would be better. Fifteen metre log using a CR7OA and 70ft. end fed reads; CN8CS, CR6DB, CR7CH, EL2BA, G2MI/VP9, HC2HM, HR1KS, thirty seven JA's, KG4AM, KR6BD, M1B, VK2NN, PJØDX, PZ1DA, TG9MD, VP7DL, VP9GE, YN1CG, ZL3JC, ZL3SO, ZM3OH, ZP5FH, ZS6AXL, 3V8AL, 5U7AW, 5Z4KC, 7X2ON, 9Q5DL.

Logs for the Amateur Bands must arrive before the 15th. of each month. The address is: 12 Cross Way, Harpenden, Herts.

Send for your copy of the HEATHKIT 1971 CATALOGUE

it's FREE on request



Here's the bumper Heathkit catalogue for you. Read about the wonder and fascination of kit building . . . see in full colour the world's best values in Hi-Fi ... Radio, and even model radio control. Get up to date with what's new in scientific instrumentation . . . instruments for test and service.. in fact there is a Heathkit for almost every purpose, in every walk of life. A wealth of information is all yours for the price of a postage stamp, in the Free Heathkit Catalogue.

★ No previous knowledge of electronics required.

MARINE

- ★ The constructional manual supplied with every kit shows you how.
- ★ Building Heathkit models is so economic.
- ★ Save up to 50 % over factory built equipment.
- ★ Money saving direct from factory prices.

A Schlumberger Company HEATH (Glouceste	er) LTD, GLOUCESTER GL2 6EE
Many other models in wide range FILL IN THE COUPON FOR YOUR FREE CATALOGUE TODAY.	(In block capitals) Name Address
51/4/7I	Post Code

MW/LW TRANSISTOR RADIO



Complete set of parts for this MW/LW Transistor Radio. Originally sold by world-famous company as a set for more than £17. Coverage 192-555m + 1070-1870m. 4½ iondspeaker. Transistors 3 x AF117, OC81D + 2 OC81. Also works eff car-aerial. Full instruction book 12½p free with parts. State preference red, blue or tan and give alternative. Requires PP7 battery, price 22½p extra. All parts £6.87½ + 22½p post or £10-50 fully bufft + 22½p post.

A few left of Super Six Kit (see previous issues) at £4.25 (+ 22½p post).

9 volt 6 transistor superhet using 3HF AA17 in RF and LF stages powered by a two stage

in RF and IF stages powered by a two stage AF amplifier using OCSID. 2 x OCSI. Output approx. 500MW.

STEREO AMPLIFIER type HV-2 x 3 Watts

Fully built. On off sep. vol. and tone each channel 1? x 4½ x 6in, high, EZ80, 2 x ECL26; for 3 oluo speakers, double wound main trans; fixing flange- and base plate, multable for crystal cart, tuner etc. 26-50 (40p p. & p..) 200-250V. A.C. Superior version — separate base, treble & vol. each channel with mono/stereo switch 75p extra.



MULLARD STEREO "DO IT YOURSELF"

Pre-amplifier EP9001 23-10 2 amps. EP9000 22-90 each. Power Supply EP9002 24-60 Control panel 22-50 or the lot for 215-50 post paid. Booklet 25p (21p post)




MONO GRAM CHASSIS 3 WATT

3 Wave band long-med-short, Gram., 200-250V A.C Ferrite aerial. Chassis 13 x 7 x 5in. Dial 13 x 4in. Double wound mains transformer 5 valves ECH81, EF89. EBC81, EL84, EZ80. Price £10-621, (374p p. & p.) Output trans. for 3-ohm speaker

NEW TAPE AMPLIFIER for 4 track B.S.R. Deck TD2. Mains and output Trans. 10" x 6" x 4" overall. Rect; ECC83, EL84, Mike and Gram Inputs. 27-25 (50p p. & p.) For 3-ohm speaker. (For 200-250V. A.C.)

6 PUSH-BUTTON STEREOGRAM CHASSIS



M.W.; S.W.1; S.W.2; V.H.F.; Gram: Stereo Gram Two separate channels for Stereogram with balance control. Also operates with two speakers on Radio, Chassis size: 15 x 7 x 6½in. high, Dial silver and black 15 x 3in. 190-550M; 19-51M; 60-187M; VHF 86-190 Mc/s. Valves. ECC85, ECH81, EF89, 2x ECC86, ECH84 and Rect. Price £19-95 carr. paid With Stereo Decoder fitted £7-50 extra.

11W MAINS GRAMOPHONE AMPLIFIER

EZ80, ECL82, O.P. Transformer (3 ohm). Vol./On-off and Tone Control. Double wound mains transformer. $2\frac{1}{4} \times 2\frac{1}{4} \times 2\frac{1}{4}$ in. separate but wired to chassis, $4 \times 2\frac{1}{4} \times 4\frac{1}{4}$ in. over valves \$3.37\frac{1}{4}\$ including 5in. Speaker (£2.75 less speaker). (Fost paid.) (Two less 10%)

SINCLAIR AMPS & PRE-AMPS IN STOCK. RETURN OF POST SERVICE.

MAINS TRANSFORMERS (200-250V AC INPUT)

Postage in brackets, 6·3V at ½ A 37½p (10p) Out 250V at 50mA and 6·3V at ½ A 50p (12½p). 22V at 1A + 6.3V at 2A and 250V at 50mA 75p (17½p). 250V at 40mA, 24V at 1A and 6·3V at ½ A 6½p (12½p). 250V at 50mA, 22V at 1A and 6·3V at ½ A 6½p (12½p). 90V at 20mA and 1.4V at 250 mA 50p (12½p).

USEFUL BOX 31" × 31" × 11" with fixing bracket 121p (Postage 19p), \$1-25 per dozen post free, Metal with grey-green finish.

Complete set of parts with wiring diagram for battery eliminator to give 90v. H.T. at 20-30m.a. and 1-4v. at 125 or 250m.a. (adjustable). With undrilled aluminium box approx. 6 \times 3 \times 3°, trans., choke, two rectifiers, condensers and plugs and sockets. Frice £2.75 plus 25p p. & p.

French made (AMEC) relays. 2-contact changeover. 6v. d.c., 6.3v. a.c., 24v. a.c. or 220v. a.c. Size of enclosing perspex shroud 2" (plus pins) \times 1½" dia. Price with octal base valveholder 75p (6 for £4.00) plus 12½p post any quantity.

GLADSTONE RADIO

66 ELMS ROAD, ALDERSHOT, Hants.

(2 mins, from Station and Buses), FULL GUARANTEE, Aldershot 22240 CLOSED WEDNESDAY, S.A.E. for enquiries please.

CHROMOSONIC SOUND **OPERATED LIGHT**

DISPLAY

This compact unit (size 8½" × 5½" × 3" high) is connected directly across the speaker output of an amplifier, it will then convert audio signals into a spectacular three colour light display (500 watts light output each colour) Send S.A.E. for further details.

Please call in No. 11 for demonstrations.

**Liston 18.50 P. & P. 87½p

RADIO LTD

II & 40 MAYES RD **LONDON N22 6TL**

888-3206

MAIL ORDER DEPT. No. 11 MAYES RD, LONDON

450 150 3,8,15 3,8,15 OHM 10 watts ×8" dual N22 6TL

PLEASE NOTE PRICES IN DECIMALS

TRANSFORMER SCOOP

Primary 110, 220, 250 v. fused. Secondary 220 v. at 50mA, 6.3v. at 1 amp. Overall size 22" x 2" x 22"

621p each. P. 15p.

CARTRIDGES Stereo Magnetic £3.97 Goldring 800H £7.50 BSR Type Replacements TC8 Mono XTAL

£1.37 TC8S Stereo XTAL £1.97 X3H Mono Compat XTAL \$1.37

BARGAIN COMPUTER BUMPER **BOARDS**




Many Resistors, Con-densers, Diodes and densers, Diodes and Transistors (minimum of 4 transistors on each board).

5 BOARDS FOR 120p. Post Free.

tape recorders, transistor sets and record players. 200 ohm DC resistance. 5 ft. lead. 30p. Postage 7:p.

The unit comes complete with MK Ivory Front Plate and Control Knob, when used in place of Light Switch it will control your room lighting from, off to full brightness. Fower—up to 300 watts inteference suppressed



CHROME TV STAND $28 \times 81 \times 16$ in, high. This modern design TV Stand would make an ideal base for a coffee table and is a bargain at $162\frac{1}{2}p$. Post 25p

MOTOR Rated up to 11-5 volt 221p
400mA. Size 12 long.
4 dis. Shaft 16 long Post
15 dis.

SOLID STATE BLOCK MODULES LIGHT DIMMER

ACOS

STETHOSET

Used but in good condition. For per-sonal listening and monitoring with tape recorders,

Phono pre-amp E1311 input
100k: gain 28dB max out
3 volt: max input 50mV.
Tape pre-amp as above E1313.
Power amn E1314 input 1,000
ohms gain 20dB 300mW.
Organ tone osc E1315 tone
freq. 200-1k, Hz output 80mW. All above modules 9
volt. Dual flasher E1318 flash time 1-4 secs power 6
volt. Lamp 6v 150mA. All at £1,25 P. & P. 10p

+P.&P. $7\frac{1}{2}$ p.

COMPONENT CENTRE

8" x 6" one sided printed circuit board 10p each BY100 type rectifier 800 piv 750mA 16p each 4-pin transistor holders 2½ each 2½ 8 ohm loudspeaker 2½ 25 ohm loudspeaker 32½ each 2½ 25 ohm loudspeaker 2½ 25 ohm loudspeaker 32½ each 10 ohm w/w pots 12½ each 10 chm w/w pots 12½ each 2½ each 10 chm w/w pots 12½ each 2½ each 10 chm w/w pots 12½ each 2½ each 250m 10 chm w/w pots 12½ each 250m 10 chm w/w pots 10 chm w/w pot



ß

M.I.





DH028 Thus. . . SDH7D

62222-with volume

G22:2-with volume controls on each ear £5.50 8DH205V-Good quality with volume controls £8.50 Postage-20p on all types,

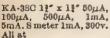
DWELL TIME UNIT These small units

the following components: 700 ohm

700 ohm
DPDT relay with base, IµF
250v. paper, 0.01µF 400v. paper,
50µF 35v. electrolytic, 3 diodes
OC200 transistor, a 2N2926
type transistor unmarked, a
skeleton pre-set pot, 4 pin din
plug & skt., 4 foot of 4 core
screen. All housed in a small
neat metal box. Can be made
into many timing devices.

42½p +P. & P.

IMPORTED PANEL METERS



£[.47 2 Plus 5p P. & P. | £[.97 2 Plus 7 2 p P. & P.



KA-65C 3‡" x 3‡". 300v., S meter 500μA, 1mA. All at

FLICK

10 chm w/w pots . . OC81 double heat clips

Tape recorder rev. counters

250 volt 3A. Single Pole on- 17½p off. H* nylon Toggle. Plus Postage 5p

21p each , 25p

G.E.C. RATCHET RELAY No RELIA/008/07 Coil-375 Ω changeover. All New and Boxed. 30p. each, Post 5p

SWITCHES

TAKE 2®

JULIAN ANDERSON

A series of simple transistor projects, each using less than twenty components and costing less than twenty shillings to build.

Have you ever heard the ladies of the house let out a yell because the washing is out and it has been raining without anyone noticing?— or have you ever had to cope with soaking deckchairs? Well, this month's project should put a stop to all that for it is a fairly simple rain alarm that will sound a "hooter" as soon as the first drop of rain reaches a sensor.

It is of course no good having such a device unless you can leave it on for long periods without the battery running down. The circuit used here draws so little current in the stand-by condition that the battery will suffer a natural death long before the circuit runs it down. An on/off switch has been included to enable the alarm to be turned off once it has been sounded otherwise you would have to put up with the "hooter" until the rain was stopped and the sensor dried out.

THE CIRCUIT

The key to the whole operation is the use of silicon transistors throughout with their almost negligible leakage currents—a germanium transistor version of the circuit would be operational all the time and obviously be useless.

Trl is the "switch" which is triggered by the rain. Rainwater, although very nearly distilled water and

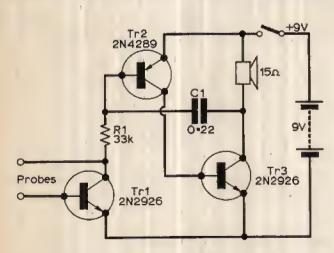


Fig. 1: The circuit of the Take 20 rain alarm

therefore not nearly such as good an electrical conductor as tap-water, has a definate resistance which is arranged to connect between the collector and base of Tr1. This will allow current to flow and allow Tr2, which is a low-cost p-n-p silicon type, to be biased into conduction. This in turn biases on Tr3 and a pulse of current is passed through the loud-

No. 24 RAIN ALARM

speaker. The base of Tr2 and the collector of Tr3 are in phase and by connecting a capacitor, Cl, between them we have an oscillator which will produce an audio note in the loudspeaker as long as Tr1 is turned on.

As we have seen, Tr1, when switched on, sets up a chain reaction turning the other two transistors on and into operation. R1 is included, for, if Tr1 was completely switched on, damage may occur to the other transistors. Its inclusion only means that the minimum resistance between the base of Tr2 and battery negative is limited to $33k\Omega$.

When Trl is off (that is with nothing between the probes) the only current drawn is the leakage of the three transistors which is so small that we can forget it.

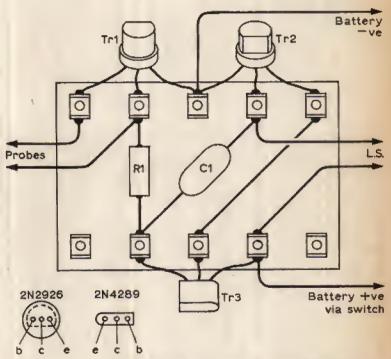


Fig. 2: A suggested component layout on a small tagboard.

CONSTRUCTION

A suggested layout for the components is shown in Fig. 2, the three transistors together with R1 and C1 are mounted on a tagboard. The probes can be made in a number of ways for it is only necessary to arrange for water to complete a conductive path between them. A sheet of plastic to which a piece of blotting paper has been glued with the probes pushed into the blotting paper works very well but will not last all that well. Alternatively a small piece of Veroboard can be used, one of the probe wires going to every second copper strip, the other probe connecting to the others. However, there are lots of ways for arranging for the rain-water to complete the circuit and with a little ingenuity you should be able to think up one of your own.



OMEONE, somewhere, remarked that PW ought to consider publishing an article on a piece of equipment designed as a joint venture by the leading regular contributors. It needed only malicious encouragement, coupled with a subtle admixture of coercion, bribery and blackmail, for Mr. Eeven Steeven to find himself forming a small committee for this purpose and as a result of a second-generation application of coercion, bribery and blackmail, to discover that the following running order of volunteers had agreed to join him in this formidable and noble undertaking.

THE EXPERTS ASSEMBLE

The following have arrived:

Eric Foulpest, (G4NBG), Julius Andyman (of "Take 40" and "You too can build a computer for six and tuppence" fame), L. A. J. ("Icky") Iceland, Downy Arthur and Rickey Colins (founders of the PW Darby and Joan Club), A. S. Bricklayer (G8 and Bar), Rave Glibson (author of "Tahiti on a Hat-pin or Bust"), Salvador Hogshead (of no fixed abode).

Starting prices: Foulpest 2/1 favourite, Andyman 5/2, 100-8 the field. Arthur and Colins wear blinkers.

The following declined to support the project for reasons too numerous and scandalous to mention: Mr. F. Greyer, Q. Cameron-Highlander, Randy Lester ("The Electronic Entrepreneur"), J. Thornton Lawrence of Arabia and Aberystwyth (henceforth referred to as J. T.), Malcolm Conman ("DX on a G-string"), R. F. Gravyboat (author of "Up the Spout"), F. C. Judder and M. Wallis-Collection ("The Testmaster in sickness and health").

A special sub-committee was also formed to liaise among themselves and with powers to mind their own business. This comprised: Henry (to make rude remarks), Pax (to do the doodling), Maxwell (to make the coffee) and the office boy (to sweep up spare committee members). Components were obtained from Steptoe's Surplus Stores. Gowns by Renta-Rag Ltd.

MOMENTOUS DECISION

At the first meeting Mr. Steeven appointed Mr. Steeven as Chairman of the Committee with sole discretionary rights to abandon the project at the slightest provocation. The Committee then adopted the motto Nil Nijinsky which, for the ignorant is an allusion to the ancient precept that a camel is a horse designed by a committee.

During several sessions, each followed by a "session", various proposals were put forward—and then pulled back. Messrs. Colins and Arthur suggested that if it was not going back too far the committee might consider resurrecting a classic receiver design of the early '20s. The Chairman

asked if they meant the 1820s or 1920s.

Mr. Iceland was soon up in arms at the idea remarking that readers would probably take such a set to be an Ancient Monument. However he would agree to any other suggestion provided it was for a disintegrated digital clock using nine NAND/AND and four EITHER/OR TTLs with positive flip-flap readout, which he happened to have in his junk box. During questioning Mr. Iceland agreed that he had the copy ready for such a project but had hesitated to submit it to the Editor fearing it might be below the usual standard of material in the magazine.

The Chairman remarked that nothing could be lower than the present level. (Applause and cries of "Resign").

COST FACTOR

Mr. Andyman supported Mr. Iceland's project with the proviso that the total cost to the reader should not exceed 20p. Nor should it use more than 20 components. After allowing for the nine NAND/AND and four EITHER/OR TTL's it should be possible to complete the design with not more than seven other components. Mr. Iceland's remarks are not recorded but it is understood that he muttered something about £200 and 2000 somethings.

Mr. Hogshead also approved of the disintegrated clock concept provided he was allowed to design the peripheral hardware for the necessary testing of the clock. He was prepared to completely re-design and up-date his VCR97 oscilloscope, his ultra-linear wideband total distortion amplifier (EF50-EF50-EF50-EF50-PX4-PX25-DA100) and his guitar amplifier


which he had never got around to using anyway. Off the record, the walls of his flat had caved in and collapsed when he first turned up the wick on the 50W job but his wife had blamed it on the Concord/ Concorde (this is for our French reading reader).

THE TENSION MOUNTS

At the 54th, session of the Committee it was reported that the Editor was getting a little nervous and impatient after waiting so long for the promised article and anyway he was constantly complaining of cramp in his fingers from the signing of the steady stream of allowance claim forms from a slightly unsteady Committee. The Art Director reported that so far he had not received any instructions on the artwork for the article.

Eric Foulpest thought that the clock idea was "all right" if the output of the clock could be used to drive a series of 10kW power amplifiers to radiate time signals at the bottom end of each amateur band from 1.8 to 2300MHz for 24 hours a day. It was also desirable, he said, to be able to direct the output of all the amplifiers onto the frequency of any pirate station in any amateur band.

He was willing to accommodate the entire equipment at his own QTH in return for which service he would expect to be allowed to use the equipment during contests with the power input reduced to 150W of course and to 10W on Top Band, naturally. (He's got to be joking! Ed.) Mr. Glibson commented that after listening around the bands recently it would be all contests and no time signals.



This excellent shot reveals the Ingenious hybrid circuitry of the "Super-Fet". The familiar ST2-TD2-ZD2 line-up is followed by a DITTO2U2 audio gain-block located in the very centre of the layout. The plug-in power supply can be seen in the bottom righthand corner. The signal input attenuator is at the extreme left centre. (Photographs courtesy PW Space Centre).

THE BIG RE-THINK

At the 73rd, session Mr. Glibson submitted that all previous proposals should be forgotten and a fresh start made. The Committee agreed and went to lunch, then tea, then supper and so to bed.

Mr. Colins admitted that he had not really been paying attention at the previous meetings being mostly pre-occupied with his love life and his new house. He volunteered to write an article describing a bed, a vast bed, with a giant console from which he could control all the curtains, all the doors, all the radios and the TV's not to mention the tea-maker. Trouble was that he'd have to get out of bed to

service the equipment but he was working on that problem.

The Chairman interrupted Mr. Colins to remark that if Mr. Colins cared to submit his plans...but Mr. Colins cut in to say that he was not going to submit his plans to anybody especially as he was getting married soon.

Mr. Bricklayer arrived in time for the 99th. session of the Committee and apologised for his absence from the previous meetings. Without any further ado he proceeded to outline briefly the circuitry for his 64-dollar (sorry-transistor) Super-Fet All Band Receiver. Four hours later the Committee approved the design for publication without further discussion. Circuit

The circuit is the same as the physical layout which can be seen in the photograph of the Super-Fet.

CONSTRUCTION

The layout is the same as the circuit which can be seen in the photograph of the *Super-Fet*. The only component worthy of comment is the band switch which has the following positions:-

Band 1. Vienna Philharmonic.

Band 2. Foden's Motor Works.

Band 3. Plastic Ono.

Band 4. Carrol Gibbons and the Savoy Orpheans.

TESTING

Don't bother to check the wiring, it won't work anyway. Connect up a 9V non-polarised battery, stand well back and switch on. Go out and buy a kit set.

CONCLUSION

If you want to do an article for PW but can't think of a subject, dream of all the things you'd like to make for yourself and then pick on something else. Above all else, don't make the mistake of doing this on April the First.

WHAT'S IN THE MARCH TELEVISION?

(On sale March 8th)

HELICAL-SCAN VTRs

An upsurge of interest in videotape recording seems imminent. For amateur and semi-professional use this means the helical-scan v.t.r. Just what are the problems?

DIGITAL IC's

The price of digital i.c's has fallen very substantially in recent months so the time is ripe for their exploitation by the amateur constructor. A detailed account is given of their characteristics and their aplications.

■ SERVICING TV RECEIVERS


Our series on TV receiver servicing continues with the Decca DR100/101 series of dual-standard models.

Britains most popular kits..

Heathkit the beginner as well as the experienced mans first choice.


Want to know more . . . the unique Heathkit one-step-at-a-time construction manual is your guarantee to kit building success. To see for yourself how easy it all is, simply order the manual for the model of your choice (price only 10/- each). If you order a kit at a later date the manual price can be deducted. Your first step is to send for the Free catalogue, yours for only the price of a postage price stamp.

Stereo Record Player



Exciting Sound — Budget Price Kit: K/SRP-1 - - £32,50 Carr. 80 NP

'SEVERN' AM/FM Radio




Beautiful Looks - Luxury Sound £19.90 Kit: K/SEVERN Carr. 50 NP

Powerful Car Radio



Heathkit Value-Powerful Output Kit: K/CR-I (Less Speaker) £13.80 Carr. 30 NP

30W Stereo Amplifier



Stereo Gram, Radio, Aux inputs Kit: K/TSA-12 £36.00 (cab extra) Carr. 50 NP

Economy SW Receiver



World-wide Reception I to 30 MHz plus 550-1620 KHz Kit: K/GR-64 - - £25.00 Carr. 50 NP

Stereo tuner/amplifier



One of todays best values £59.00 Kit: K/AR-14 (cab. Extra) Carr. 60 NP

Portable 'VVM'



For Hobbyists - Householders Kit: K/IM-17 - - £17.30 Carr. 30 NP

Ambassador Speaker

Remarkable sound quality for its price



Kit: K/AMBASSADOR £33.00 Carr. 80 NP

Auto Tune-up Meter



For D.I.Y. Car Mechanics Kit: K/ID-29 - - £15.80

Carr. 30 NP

HEATHKIT

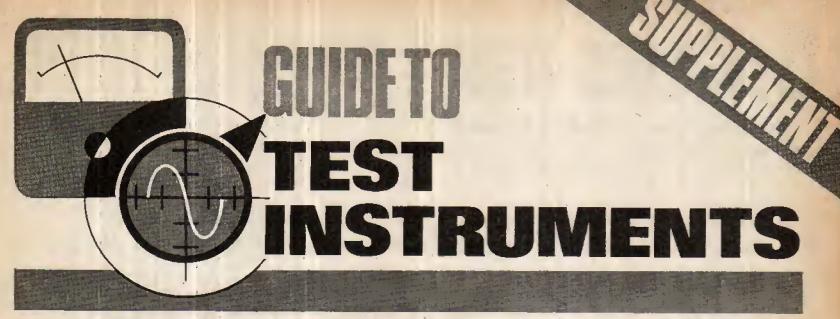
Many more wonderful kits to choose from

Please send me FREE Catalogue

A Schlumberger Company

HEATH (Glos.) LTD. GLOUCESTER GL2 6EE

ADDRESS...... POST CODE...... Prices and specifications subject to alteration without notice.



by GORDON J. KING

THIS supplement is designed to herald a new series of articles focussed on radio and audio servicing, starting next month. The servicing series will be handled by colleague H. W. Hellyer (Mac to his mates and the author of the recently acclaimed Tape Recorders book by Fountain Press) and yours truly, and between us we shall be exploring the theoretical and practical aspects of radio and audio equipment servicing, taking in the ordinary radio receiver as well as the more exotic hi-fi receiver (tuneramplifier?) along with audio amplifiers and tape recorders, with Mac concluding the series on the latter note and reflecting his vast experience in the fields of tape recording theory and servicing.

We shall also be unweaving the enigmas of valve and transistor theory while introducing practical relationships. We shall demonstrate contemporary testing procedures, tell how to work out component values, delve into the mystery of multiplex f.m., introduce hi-fi specifications, have a look at pickup theory and practice; in fact we shall be embracing as widely as possible the entire area of 'servicing' and in order to do just that we might well find it necessary to split all or some of the five parts into two sections to yield a desirable balance between theory and practice.

Although the actual using of test instruments will be adequately highlighted in the series, such things as instrument basics, what instruments are available, what they do and how they do it, their salient features, respective importance and so forth will not be included. This is where I come in with this supplement, the plan being to set the instrument stage, so to speak.

There has been little intrinsic change in instruments over the decade. We still have meters for measuring voltage, current and resistance by means of a pointer; and we still have instruments for generating various types of signal, pure tone, pulsed or modulated. The versatile oscilloscope is still the same. There is still the cathoderay tube with its pin-point of light which, under the control of a suitable timebase, traces out the signal waveform on its screen.

TEST METER SENSITIVITY

Nevertheless, there has been change, but of a detailed rather than intrinsic nature. Change has been necessary, of course, to enable servicing and testing to keep abreast of the rapidly developing state of the art. For example,

some of the early multimeters are now singularly unsuitable for accurate fault diagnosis, testing and adjustments in some of today's solid state equipment. This applies both to the d.c. and a.c. aspects. Transistors and integrated circuits commonly run on smaller voltages than valves, and the currents in some of their circuits are remarkably small meaning the voltage dropped across resistive elements is also of a small magnitude. Thus our test-meters nowadays need to measure very small voltages over a substantial length of scale to maintain accuracy of readout. Moreover, as small voltage settings on such instruments reflect a reducing shunt resistance across the test circuit, the sensitivity of the movement itself must be higher than considered adequate in the valve heyday. Thus while we used to get by with a sensitivity of around 1,000 ohms/volt, we now require a sensitivity of at least ten times that value. Fortunately, development has been on our side, and we can now obtain quite a fair 10,000 ohms/volt species for a relatively modest outlay. Indeed, models are available up to 100,000 ohms/volt.

Current taken by a d.c. voltmeter merely follows Ohm's law. For example, the resistance of a movement giving a full-scale deflection of 1V when passing 1mA of current must be 1,000 ohms. The test circuit will then 'see' a shunt of 1,000 ohms; moreover, it will have to yield the corresponding power to cause the pointer to swing full-scale. If this meter current upsets the circuit conditions the measurement will be in error.

A voltmeter like that has a sensitivity of 1,000 ohms/volt for obvious reasons. If the full-scale deflection is geared, say, to 100V, then series resistance would be included to increase the total resistance as 'seen' by the circuit to 100,000 ohms. But the sensitivity would still be 1,000 ohms/volt. Sensitivity is enhanced only by a movement which gives full-scale deflection for a smaller current. A movement which requires, say, 0-1mA (100µA) yields a sensitivity of 10,000 ohms/volt, while a 10µA movement steps up the sensitivity to 100,000 ohms/volt.

TEST METER ACCURACY

Clearly, it pays to use the highest voltage setting consistent with a usable readout, for then the current drawn from the test circuit is reduced. However, working like that can impair the readout accuracy for two reasons. One because small voltages are not easy to determine on a highish voltage scale, and two because the inherent accuracy commonly tends to deteriorate at small deflections.

Meter accuracy is often geared to full-scale deflection.



Thus a specification of $\pm 2\%$ of full-scale deflection means that on the 100V range, say, a true 100V could read as 98V or 102V (the latter just in advance of the final calibration mark). However, a true 50V on the same range could read as 48V or 52V, thereby corresponding to an error of $\pm 4\%$ at half-scale deflection. In practice, therefore, it is best to select a range giving the greater pointer deflection for the applied voltage. In that way the readout error is minimised.

A common multimeter sensitivity is 20,000 ohms/volt, a value which satisfies the requirements for the vast majority of servicing tests in both valve and solid-state equipment. Even so, there are times when even greater sensitivity is demanded; when, for instance, voltage is measured from a high resistance circuit. Unless the current flowing from the test circuit into the meter is minimised, a substantial ratio of voltage will be dropped test circuit, the meter thus recording only a small ratio of the real voltage present without the meter connected.

ELECTRONIC TEST METER

When choosing a test meter, therefore, a major consideration should be the sensitivity voltage. From first principles, the greater the sensitivity the better; but since accurate meters of exceptionally high sensitivity (say, 100,000 ohms/volt) are more costly and possibly somewhat less robust than their lesser sensitivity counterparts, some technicians and enthusiasts prefer the electronic test meter alternative. Such an instrument commonly exploits the same sort of readout (moving-coil movement) as the 'directly applied' instrument just considered, though there are digital equivalents referred to anon. A major difference is that the movement is not operated directly from the power available in the test circuit, but instead from the power inherent in a valve or transistor. circuit. In other words, the active (valve or transistor) circuit serves as a 'buffer' between the source and the meter movement, meaning that significantly less power is drawn from the source to work the meter.

Prior to the transistor era, instruments like this were often called valve voltmeters. Even today valves are sometimes employed, but many are now changing over to transistors with the advantage of battery powering and hence portability. A term which embraces both types is electronic test meter, but we might still talk of the valve voltmeter or transistor voltmeter.

Valves were particularly handy for the application since the power in the anode circuit is controlled by voltage of extremely low power in the grid circuit. Stemming from this was a very high input resistance, established essentially by the input attenuator, which remained relatively high even on the lowest voltage range. Transistors of the bipolar type are themselves current operated (like the meter movement) and are thus somewhat less matched to the requirement. Nevertheless, over the years circuit artifices have been adopted to secure the highest possible input resistance; the base input, in fact, monitoring the small current from the test source which is then reflected as a much higher collector current in the meter circuit. The

field effect transistor, which is endowed with a very high input resistance, similar to that of a thermionic valve, is now extensively used in electronic test meter circuits.

The active circuit, of course, needs to be powered from the mains supply or batteries, and an arrangement is incorporated for setting the pointer of the movement to zero prior to the application of the test voltage.

MULTIRANGE METER

The bread-and-butter instrument is the multirange meter. This comes in both 'directly applied' and electronic form. The most common is the 'directly applied' version, without which it is impossible to perform even the most elementary of servicing operations requiring testing of some kind. The days of 'wet-finger' and neon bulb testing went out with the thermionic valve. Least complex of the species is for d.c. applications only; but the extra initial outlay for an instrument embracing a.c. ranges in addition to the d.c. ones is well warranted. Basic ranges are voltage, current and resistance.

RESISTANCE MEASUREMENT

Resistance is effectively measured in terms of current readout, the reading being directly in 'ohms'. An internal battery supplies the current and this is switched in series with the meter movement and an internal resistive arrangement, a part of which comes out to a 'zero set' control on the front. When the test leads are shorted the meter is caused to read full-scale by control adjustment, corresponding to zero 'ohms'. When the leads are connected across an external resistance the meter current is reduced and the deflection is less, the pointer then indicating the approximate value of the resistance.

This is the simplest means of resistance measurement. Greater accuracy calls for a special 'bridge' or a more sophisticated direct-reading meter. Most multimeters provide for at least two resistance ranges, but it is not unduly difficult to measure higher values than allowed for by the internal battery by adopting an external battery to give a full-scale deflection on the highest practical voltage range, then introducing the resistance for measurement in series with the battery. This, though, might involve some sort of scale recalibration or mere scale multiplication, depending on the nature of the instrument and the battery voltage.

The greater the voltage sensitivity of the instrument, the higher the resistance value measureable. Very low values of resistance are not so easily measured in the manner expounded; again, a special kind of resistance meter is required for this.

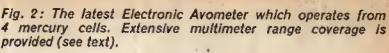
DIRECT CURRENT MEASUREMENT


The voltage sensitivity reflects the lowest d.c. measureable. For example, a meter with a d.c. sensitivity of 20,000 ohms/volt would probably have a d.c. current range down to 50µA (0.05mA), while a 10,000 ohms/volt meter would be unlikely to measure d.c. below 100µA (all full-scale of course). However, it is noteworthy that this basic relationship is sometimes affected by meter movement 'padding', which may be adopted partly for calibration purposes and partly for temperature compensation, with meter overload protection probably having some influence.

For testing in transistor circuits a meter of 20,000 ohms/volt sensitivity reading full-scale down to about 0.1V



Fig. 1: The multimeter of the future—the Digital Avometer.








Fig. 3: The popular Taylor multimeter, Model 88B with a sensitivity of 20,000 ohms|volt d.c. and 2,000 ohms|volt a.c. Some idea of the scope range can be gleaned from the picture. Also see text,




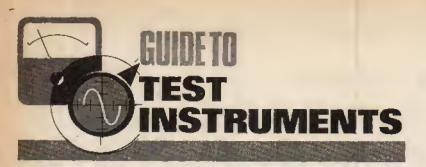
Fig. 4: Eagle K-1400 volt|ohm|milliammeter in action. This has a sensitivity of 20,000 ohms|volt d.c. and 5,000 ohms|volt a.c. and measures d.c. voltage 0-5kV in 8 ranges at accuracy better than $\pm 3\%$ f.s.d., a.c. voltage also 0-5kV but in 6 ranges, d.c. current 0-10A in 6 ranges, a.c. current 0-10A in 4 ranges and resistance in three ranges, to $20M\Omega$. Frequency response 10Hz to 100kHz (for 2.5V, 10V and 50V a.c. ranges), and a dB scale is fitted.



Fig. 5: An old favourite updated. The Avometer Model 8 MkIV. Meter movement sensitivity 50µA full-scale, providing a sensitivity of 20,000 ohms|volt on d.c. and 2,000 ohms|volt on a.c. Features Include movement reverse control and overload protection. A.C. voltage accuracy maintained up to 15kHz on 250V range, suitable for audio frequency measurements. A dB scale is included.

Fig. 6: Heathkit Utility Solid-State Voltmeter, Model IM-17. This employs 4 silicon transistors, 1 field effect transistor and 1 silicon diode and has 4 d.c. voltage ranges from 1V to 1kV (full-scale) and 4 a.c. voltage ranges from 1·2V to 1kV (full-scale).





(100mV) would be useful. Complementary ranges might than be 0.25V, 1V, 2.5V, 5V, 10V, 25V, 50V, 100V, 250V, 500V, 1kV and, perhaps, 2.5kV. Remember that we often need to measure with fair accuracy down to 0.25V or less in transistor stages, so it is essential for the meter to feature well proportioned ranges down to at least 0.25V full-scale.

D.C. current ranges are also important, but possibly marginally less so than voltage ranges. This is because when testing in printed circuit equipment we endeavour to calculate the current by measuring the voltage dropped across a known value resistor in the circuit carrying the current, simple Ohm's law then giving the answer without the need to break the circuit to introduce a current meter.

Well proportioned voltage ranges are generally reflected in the d.c. current ranges, from the lowest full-scale value allowed by the meter movement to several amperes without external shunts. For example, a 20,000 ohms/volt multimeter might have full-scale ranges of 50μA, 100μA, 250μA, 500μA, 1mA, 2·5mA, 5mA, 10mA, 25mA, 50mA, 100mA, 500mA, 1A and 10A. These, it will be noticed complement the voltage ranges just mentioned.

A.C. MEASUREMENTS

A multimeter designed to measure a.c. voltage might not be equipped to measure a.c. current. There are two versions, the less costly one that measures a.c. voltage and the more costly one that measures a.c. current as well as voltage. In the valve days a.c. current measurements were more important than they are today, for valve heater current was an important parameter.

It is still desirable to be able to measure a.c. voltage, however, for some audio equipment, in particular, is sensitive to main voltage. We also commonly need to know the a.c. voltage across the secondary windings of the mains transformer feeding the rectifier or the a.c. voltage applied, say, to the motor of a tape recorder or turntable unit. To some extent, depending on instrument design, we can also use the a.c. voltage ranges to measure audio signal provided the level is sufficiently high. This is said with some qualification, however, since the meter loading on the signal source and the frequency response shortcomings of the meter circuit can seriously affect the readout accuracy.

A moving-coil movement responds correctly only to direct-current. This means that for a.c. measurements the instrument uses a rectifier, often of the bridge type. The nature of the a.c. circuit reduces the instrument's sensitivity on the a.c. ranges, and it is not uncommon to find that the a.c. sensitivity of a meter with a d.c. sensitivity of 20,000 ohms/volt is around the 2,000 ohms/volt mark. The a.c. volts ranges are thus generally fewer than the d.c. volts ranges, starting at about 1V full-scale instead of, perhaps, 100mV.

A meter which also measures a.c. current is similarly restricted, the first full-scale range being, perhaps, 1mA instead of 50μ A or 100μ A, as on d.c.

Knowing the mains loading (e.g., W=VA) of a radio receiver or item of audio equipment—even if solid state—

sometimes provides a clue as to a possible fault condition, and as this can be obtained only by measuring the a.c. input current the meter can usefully possess at least a fairly high current range.

The a.c. ranges are scaled in root mean square (r.m.s.) values based on sinewave input. Thus a signal which deviates from pure sinewave form will fail to provide an accurate r.m.s. indication.

OTHER MULTIMETER MEASUREMENTS

More advanced multimeters incorporate additional features which are sometimes useful for servicing applications. For example, a decibel scale (or scales) can be used in conjunction with the a.c. voltage ranges to measure the power response, say, of an audio amplifier, provided that the frequency response of the meter is reasonably 'flat' over the audio spectrum and that the voltage ranges match the audio voltage across the load ($W=E^2/R$). It is common for 0dB to correspond to 1mW into 600 ohms, and the scale or scales may extend from -10dB to +60dB or more.

Some models also provide for the measurement of capacitance and inductance with an external adaptor (the Taylormeter, Model 88B, for example).

MULTIMETER FEATURES

More costly versions are equipped with either mechanical or electronic overload protection, which is certainly very useful in the service workshop!

Another handy fitment is a switch for reversing the polarity of the test leads. Thus if the meter deflects against the stop, the switch can be operated to give a normal forward reading.

Maximum readout accuracy is given by the models with large scales (5in. or so), and to avoid reading error due to parallax effects, a section of the scale may carry a mirror (called anti-parallax mirror) so that the pointer can be aligned with its reflection when the reading is taken.

Number of ranges and facilities provided by a multimeter, of course, reflect its price. The small 'pocket' instruments are useful for field activities, but for workshop applications a more valuable investment is desirable.

ELECTRONIC MULTIMETER

The electronic multimeter generally boasts features in advance of those already described. The high input impedance is a useful attribute for certain tests, this sometimes being around 11M on d.c. and 1M or so on a.c.

A.C. frequency response, too, is significantly enhanced. sometimes by an external diode probe. The Heathkit 'Utility Solid-State Voltmeter', for example, has a ±1dB response from 10Hz to 1MHz. If the voltage sensitivity is in the order of millivolts full-scale, then such an instrument can almost be employed as an audio milli-voltmeter. The Avo Electronic Avorneter Type EA113 goes down to 10mV on its lowest range with an accuracy of ±1.25% from 20Hz to 25kHz which makes it quite suitable for audio applications. The Grundig 'Universal Voltmeter', Model UV30 is another model suitable for audio work, in addition to the measurement of voltage and current, a.c. and d.c. This goes down to 100mV full-scale on the a.c. range with an accuracy of ±3% from 10Hz to 100kHz +0.5dB. The instrument is battery powered and adopts field effect transistors.



Fig. 7: Heathkit Audio Generator, Model AG-9U. Frequency range is from 10Hz to 100kHz with less than 0-1% distortion from 20Hz to 10kHz. Output voltage is indicated on a 4½in. meter with three scales of 1 and 3 volts and -10 to +2dB.

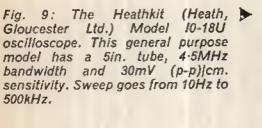



Fig.11: A pocket-sized multimeter by Taylor, Model 127A. This is suitable for bench and field work in industry and for the student and amateur radio enthusiast. Sensitivity is 20,000 ohms|volt d.c. and 1,000 ohms|volt a.c.



Set frequency

Output

Output

Output

Output

Output

Signal Generator

Type He 133

Output

Attenuator

Output

Outp

Fig. 8: An a.m. signal generator by Avo, Model HF133. The picture shows the facilities provided.





Fig. 12: Grundig Oscilloscope Model TO 6|7. This is an example from the very wide range of test instruments by Grundig. Using solid-state devices, it is suitable for mains and battery powering, with facilities for powering from external vehicle battery. Y bandwidth 0-6MHz —3dB and sensitivity 30mV|cm.



Fig. 10: A Universal Voltmeter by Grundig. \blacktriangle Model UV30. This uses field effect transistors, is battery powered and pocket size. Impedance as high as 30M and resistance measurement from 1Ω to $500M\Omega$.





For checking the gain of r.f. and i.f. stages one needs to measure r.f. and i.f. input and output signals, and this mode of measurement is sometimes catered for by a diode probe designed for use with an electronic multimeter or similar instrument. Signals up to 100MHz (sometimes higher) can be measured by this method.

AUDIO MILLIVOLTMETER

This instrument differs from the multirange electronic meter in that it is designed to measure a.c. voltage only from low audio-frequency up to 30kHz or more. Some models, in fact, measure up to 1MHz or beyond this into the video-frequency spectrum.

Design is based on high response accuracy over the intended frequency range and also very high sensitivity on the low ranges. Indeed, some ultra-sensitive models give full-scale deflection from a signal as low as $100\mu\text{V}$ (sometimes less!). With such sensitivity it is possible to measure very low-level audio signals, such as those delivered by a magnetic pickup cartridge or microphone.

A multiplicity of ranges, based on a calibrated input attenuator, often extends the full-scale readout to several volts or tens of volts. Readings are commonly scaled in r.m.s. values, though there may also be peak voltage scales or a switch or control to change the readout from r.m.s. to peak.

As this sort of instrument is designed for audio and video applications it is almost certain to feature a decibel scale. The moving-coil meter is operated from rectified signal obtained from the output of an amplifier, the various ranges being catered for by switched attenuators.

Mains and battery powered versions are available and quite a few models are equipped with an amplifier output socket, prior to the meter rectifier, so that the measured signal can be viewed on the screen of an oscilloscope. This is useful when the instrument is reading audio distortion via a distortion analyser, for the 'scope display then reveals the nature of the harmonics of which the distortion is composed. Battery-powering leads to portability and reduces hum-loop problems when tests are being made in low-level circuits.

DIGITAL READOUT

Although digital instruments are fast becoming popular in laboratories, it will be some time before we can afford them specifically for servicing and experimental applications. At the time of writing a digital multimeter costs about three times more than an equivalent analogue instrument.

For lab. work the appeal lies in the accuracy, ease of readout and high sensitivity. For example, the Digital Avometer, Model DA112 features voltage ranges from 100µV to 1.5kV (with a 50% over-range facility), at an accuracy to 0.1%. Readout is from a 3½ digit display with automatic decimal pointing, and the design covers both mains and battery powering.

Cost lies essentially in circuit complexity, but with the

advancement of integrated circuits (of which many already employ) and mass demand, the cost is almost certain to decline eventually, though this may not be in the very near future!

SIGNAL GENERATORS

For radio servicing the signal generator must yield a modulated carrier-wave and operate over the bands corresponding to those tuned by the receiver. Modulation, too, must match the design of the receiver. Thus a.m. receivers require amplitude-modulation and f.m. ones frequency-modulation. The generator should also tune over the i.f. spectrum, commonly 10-7MHz f.m. and 470kHz a.m.

An important part of the design is the output attenuator. This should be reasonably accurate so that a fair approximation of the strength of the signal fed to the receiver is known. This is necessary for determining the sensitivity of the receiver. Calibration is either in decibels below the maximum signal output (sometimes referred to 0dB) or direct in μ V and mV. A switched attenuator generally sets the output range, which is then controlled by a 'fine' attenuator.

Some models have facilities for varying the modulation depth and a meter for setting the signal level prior to the attenuator, but for general servicing applications such refinements are not essential.

For range extension harmonic working is sometimes adopted. This is not generally a desirable scheme, although it tends to reduce cost. Fundamental working even into the higher frequency bands makes life less complicated and reduces errors which can sometimes result from harmonic working.

Models designed for radio and television servicing commonly incorporate a fixed-frequency audio oscillator, at 400Hz or 1kHz, for modulating the carrier-wave, and the signal from this is often brought out to a front socket, either at 'full force' or via a variable attenuator. This signal is useful for making tests in audio sections of receivers and in amplifiers. Modulation depth is fixed at approximately 30%, though it can vary slightly over the frequency ranges.

Even though the instrument might produce only amplitude-modulation, provided the modulation can be switched off and the r.f. range embraces Band II (from about 87 to 108 MHz), it can be used for f.m. receiver servicing to some extent (this will be explained in the forthcoming series).

F.M. generators are usually more costly than a.m. counterparts, but models are made which switch over a.m. and f.m., covering the range from about 130kHz to 250MHz over various bands.

For the visual alignment of radio receivers (using an oscilloscope to display the response characteristic), a special kind of signal generator is required, commonly referred to as a 'wobbulator'. The r.f. output from this swings either side of the nominal carrier frequency in synchronism with the X sweep of the oscilloscope, sufficient to embrace the full width of the response. A reponse display is then obtained by feeding the detector output of the receiver to the oscilloscope Y input.

AUDIO GENERATOR

For audio testing the generator should tune from at least 20Hz to 20kHz; but many go above this frequency. Signal output is a sinewave, but many instruments can be switched to change the sinewave to a square-wave.



Fig. 13: For more advanced measurements and tests, this Universal Bridge by Avo, Model B.150, caters for a wide range of Inductance, capacitance and resistance measurements. Balanced null point is indicated by a meter, while the value of the component under test is automatically presented in digital form.



Fig. 15: Interesting Signal Tracer, Model SV2, by Grundig. Using transistors, the instrument is battery powered and of handy size. Signal is traced via a test prod which, after amplification, is indicated by meter or loudspeaker.




Fig. 17: Grundig Grid Dip Resonance Meter, Model TR300. This model covers 0.95MHz to 300MHz in 8 ranges (Model TR30 95kHz to 30MHz) and is battery powered. A very useful instrument for experimenters since not only is the frequency of an external tuned circuit indicated by a change in current, but switching changes the mode to absorption wavemeter and receiver, operated through a headphone set.

Fig. 18: Taylor Valve Tester, Model > 45D. This general purpose instrument is capable of testing almost all thermionic valves with the exception of the larger transmitting type. There are ten valve bases, including the more recent B10B and B9D, and a special B14E base accepts a range of plug-in adaptors available; to cover new and old valves. Mutual conductance is measured (emission of diodes), and there is also a "replace —? — good" scale for speedy appraisal.


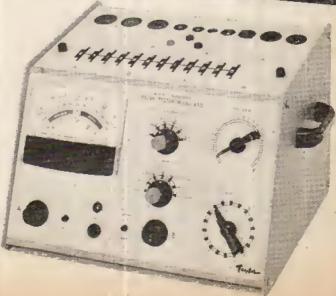


Fig. 14: Avo Transistor Test Set, Model TT.166. Design is for the measurement of bipolar transistor d.c. parameters. Tests can be made at very low collector currents appropriate to modern devices (1µA to 1mA), p-n-p and n-p-n. Operation is from two internal 9V batteries.

Fig. 16: The still popular Taylor Model 68A|M signal generator. Frequency range is from 100kHz to 240MHz (all on fundamentals) over 8 ranges. Although a.m. only, the instrument is suitable for the alignment of ratio detectors and f.m. r.f. and i.f. stages. A variable 400Hz audio output is available and an r.f. monitoring meter allows accurate setting of the signal applied to the attenuators.







useful for 'transient' testing audio amplifiers.

The sinewave must be as pure as possible, especially when the signal is to be used for distortion measurements, and for this application the total harmonic distortion on the signal should be significantly less than 1%. However, it is possible to 'filter' the signal from a generator of relatively high distortion to delete the harmonics, thereby making it more suitable for t.h.d. measurements (this, too, will be explained in the forthcoming series).

Maximum output should be a volt or two (r.m.s.), and the attenuator should reduce this in decrements of 20dB, with a 'fine' attenuator varying the 'set output' down to zero. It is also important for the audio signal output to remain substantially constant over the entire frequency range.

OSCILLOSCOPE

For many radio and audio applications an oscilloscope with a Y bandwidth up to 3MHz can be very useful. Cost can be cut by building one's own from a kit of parts, such as the excellent Heathkits. The General Purpose Service Oscilloscope, Model OS-2 is a good illustration. This, by Heathkit, sells at £29.20 (carriage 60np) as a kit and for £44-20 (same carriage) in ready-to-use form.

For more specialised circuit investigations, however, a Y bandwidth to -3dB points) up to 10MHz and beyond is demanded; this applies to the study of very fast pulse

signals and transients, etc.

X bandwidth is less critical for most normal applications (that of the Heathkit being 2Hz to 300kHz \pm 3dB, and the Y bandwidth 2Hz to 3MHz \pm 3dB). Y sensitivity (e.g., vertical deflection of the spot) is also important, and this should be at least 250mV p-p per cm. A useful feature is a 'voltage calibrator' which switches an a.c. voltage of known amplitude to the Y input.

For use with a wobbulator an X (timebase) output terminal should be available, this then being coupled to the X or sweep input of the wobbulator for securing a

response display as already mentioned.

X sweeps should match the Y bandwidth in terms of waveform time. These are sometimes given as time (µS,

mS or S) per cm, of horizontal sweep,

It is also useful to be able to switch off the timebase so that external signals can then be applied to both the Y and X amplifiers. Certain tests of phasing require the use of these two circuits without the influence of the timebase.

The display is locked on the screen by a synchronising signal from the source, and most recent 'scopes embody an automatic circuit for this, the sync signal being extracted

internally from the test signal.

Most instruments designed for general servicing still run on valves, particularly the less costly ones, but there is a trend towards the use of solid-state devices, giving a choice of mains or battery powering and the bonus of portability.

Screen diameter is not all that important for radio and audio servicing, though obviously the larger, the better; but some sort of calibration is desirable, and this commonly takes the form of a graticule scribed in cm. squares.

Another useful feature is X expansion. This merely

consists of an amplifier through which the timebase signal passes to the X plates of the cathode-ray tube. With the X expansion control-a variable attenuatorfully clockwise horizontal deflection just fills the screen. As the control is advanced so the deflection increases. It is thus possible to expand a waveform display horizontally (as well as vertically by the Y attenuator) to allow otherwise hidden artifacts to be examined. Turning on X expansion is tantamount to increasing the timebase sweep velocity, so the expansion control complements the sweep control.

It is sometimes required to examine two signals simultaneously and to compare one with the other. For this a dual beam 'scope is needed, with duplicated Y amplifiers, etc. Such instruments cost more than the single beam variety and are found mostly in laboratories. However, it is possible to secure two displays from a single beam model electronically, using a special switch. A good example is the Heathkit Electronic Switch, Model S-3U, which costs £16.30 as a kit or £28.30 in ready-to-use form.

DISTORTION ANALYSER

For audio amplifier servicing of a serious nature an important instrument is the distortion analyser. Basically, this consists of a tunable notch filter through which a sinewave signal after passing through the amplifier is fed to a sensitive audio millivoltmeter. The sinewave signal fed to the input of the amplifier under test is obtained from a low distortion audio generator, and the idea is that the 'notch' deletes the fundamental leaving only the harmonics. These are measure by the audio millivoltmeter and their total voltage is then compared with that of the sinewave signal proper across the same output load in terms of percentage total harmonic distortion.

A laboratory instrument at reasonable cost-Model Si452-is made by J. E. Sugden & Co. Ltd. of Cleckheaton, Yorkshire. When complemented with a millivoltmeter and generator t.h.d. readouts to less than 0.1% are possible.

Integrated instruments (e.g., embodying the audio generator and readout) are also available. These are generally very costly instruments, but for less exacting work inexpensive Heathkit models are available, one for t.h.d. measurement (Model M-58U) and another for intermodulation distortion analysis (Model IM-48).

It is obviously impossible to survey the whole field of servicing test instruments in a supplement of limited space, but it is hoped that the foregoing, and the accompanying illustrations, will give a fair impression of the type of instruments currently on offer.

New Servicing Series

starts next month in

PRACTICAL WIRELESS

An introduction to fault-finding theory and practice in radio and Hi-Fi equipment.

adamin

MICRO SOLDERING INSTRUMENTS

A range of micro soldering instruments combining high performance with really small dimensions and providing exceptional versatility.

Weighing about ½ oz. (less flex) these miniature tools ensure the utmost accuracy and safety in use, resulting in consistently high standards of soldering with minimum operator fatigue.

Ultra-slim unbreakable nylon handles give a cool, comfortable grip for sustained delicacy of operation.

Slip-on bits are fitted over the element shaft, so absorbing all the heat produced and giving high performance with rapid heating and recovery. A wide range of interchangeable tip sizes is available to suit different types of work.

There are ADAMIN models from, 8 to 24 watts, in voltages from 6v. to 240v.

Please ask for New Leaflets 10/1005/7.

LIGHT SOLDERING DEVELOPMENTS LTD.

28 Sydenham Road, Croydon, CR9 2LL Telephone 01-688 8589 and 4559



First, the appearance. Diminutive, neat, wipe-clean cycolac case with shock and magnetic rield proof steel liner. Controls are simple and easy to use.

Second, the range. The Minitest measures a.c. and d.c. voltages d.c. current and resistance over 20 ranges to a sensitivity of 20,000 and 2,000 ohms par rolt d.c. and a.c. respectively. Third, high voltage probes. These extend the range to 25 or 30kV d.c. Little wonder the Minitest is preferred!

SALFORD ELECTRICAL INSTRUMENTS LTD

Peel Works, Barton Lane, Eccles, Manchester M30 0HL Telephone 061-789 5081 Telex 66771 A Member Company of GEC Electrical Components Ltd.

SEI





NEW LIST—NEW PRICES END FOR FREE COPY TODAY BRAND FULLY NEW GUARANTEES TRANSISTORS | BAY31 | 7p | BFY53 | 17p | | BAY38 | 17p | BFY64 | 42p | | BC107 | 12p | BFY90 | 65p | | BC108 | 12p | BSX20 | 17p | | BC113 | 25p | BSX26 | 15p | | BC114 | 35p | BSY95 | 15p | | BC115 | 32p | BSY95 | 15p | | BC116 | 45p | BY100 | 15p | | BC116 | 45p | BY126 | 15p | | BC118 | 37p | BY127 | 20p | | BC118 | 37p | BY127 | 20p | | BC137 | 40p | BY212 | 35p | | BC136 | 35p | BY212 | 35p | | BC137 | 40p | BY213 | 25p | | BC138 | 40p | BY215 | 25p | | BC137 | 40p | BY215 | 25p | | BC148 | 12p | GET111 | 40p | | BC149 | 20p | GET882 | 25p | | BC159 | 20p | MAT101 | 30p | | BC159 | 20p | MAT102 | 25p | | BC179 | 27p | MJ280121 | 37p | | BC179 | 27p | MJ280121 | 37p | | BC179 | 27p | MJ280121 | 37p | | BC179 | 27p | MJ280121 | 37p | | BCY31 | 30p | MJ2520 | 37p | | BCY31 | 30p | MJ2520 | 37p | | BCY31 | 30p | MJ2520 | 37p | | BCY31 | 30p | MJ2520 | 37p | | BCY32 | 30p | MJ2520 | 37p | | BCY33 | 25p | MJ280121 | 37p | | BCY34 | 30p | MJ2520 | 37p | | BCY35 | 30p | MJ2520 | 37p | | BCY36 | 30p | MJ2520 | 37p | | BCY37 | 30p | MF103 | 35p | | BCY38 | 40p | MF103 | 35p | | BCY42 | 15p | MPF106 | 40p | | BCY43 | 20p | NKT214 | 15p | | BCY43 | 20p | NKT216 | 37p | | BCY42 | 15p | NKT216 | 37p | | BCY70 | 30p | NKT216 | 37p | | BCY71 | 30p | NKT216 | 37p | | BCY71 | 30p | NKT216 | 37p | | BCY71 | 30p | NKT216 | 37p | | BCY71 | 30p | NKT216 | 37p | | BCY71 | 30p | NKT216 | 37p | | BCY71 | 30p | NKT216 | 37p | | BCY71 | 30p | NKT216 | 37p | | BCY71 | 30p | NKT216 | 37p | | BCY71 | 30p | NKT216 | 37p | | BCY71 | 30p | NKT216 | 37p | | BCY71 | 30p | NKT216 | 37p | | BCY71 | 30p | NKT216 | 37p | | BCY71 | 30p | NKT216 | 37p | | BCY71 | 30p | NKT216 | 37p | | BCY71 | 30p | NKT216 | 37p | | BCY71 | 30p | NKT216 | 37p | | BCY71 | 30p | NKT216 | 37p | | BCY71 | 30p | NKT216 | 37p | | BCY71 | 30p | NKT216 | 37p | | BCY71 | 30p | NKT216 | 37p | | BCY71 | 30p | NKT216 | 37p | | BCY71 | 30p | NKT216 | 37p | | BCY71 | 30p | NKT216 | 37p | | BCY71 | 30p | NKT216 | 37p | | BCY71 | 30p | NKT216 | 37p | | BCY71 | 30p | NKT216 | 37p | | BCY71 | 2N404 22p 2N696 17p 2N696 17p 2N708A 12p 2N708A 12p 2N708A 12p 2N130 25p 2N1131 30p 2N1302 20p 2N1303 22p 2N1303 22p 2N1306 25p 2N1307 25p 2N1308 30p 2N1213 22p 2N1308 30p 2N12147 7bp 2N2147 7bp 2N2147 7bp 2N22148 30p 2N2218 30p 2N2222 30p 2N2222 30p 2N2228 30p 2N2228 30p 2N2228 30p 2N2208 30p 2N2301 25p 2N301 25p 2N301 25p 2N301 12p BC138 40 BC138 40 BC147 17 BC148 17 BC148 20 BC149 20 BC149 20 BC159 20 BC159 27 BC177 25 BC179 27 BC177 25 BC179 27 BC178 25 BC179 27 BC173 30 BCY31 30 BCY41 15 BCY42 15 BCY42 15 BCY42 15 BCY42 15 BCY43 20 BCY41 30 BCY58 30 BCY41 30 BCY70 30 BCY71 30 BCY

ENRY'S LOW- INTEGRATED CIRCUITS

WE OFFER FROM STOCK AN EXCLUSIVE RANGE OF BRAND NEW CERAMIC FULL SPECIFICATION LOW COST TTL 7400 RANGE OF INTEGRATED CIRCUITS

Part		Price	Price	Price	Price
Numb	er Description	1-49	50-99	100 +	500十
7400	Quad 2-Input Nand Gate	25p	20p	18p	15p
7401	Quad 2-Input Nand Gate Open Collector	25p	20p	18p	15p
7402	Quad 2-Input Positive Nor Gate	25p	20p	18p	15p
7404	Hex Inverter	25p	20p	18p	15p
7405	Hex Inverter with Open Collector	25p	20p	18p	15p
7410	Triple 3-Input Nand Oate	25p	20p	18p	15p
7430	Single 8-Input Nand Gate	25p	20p	18p	15p
7440	Dual 4-Input Buffer Gate	25p	20p	18p	15p
7441	BCD to Decimal Decoder and NIX Driver	£1.00	90p	80p	75p
7442	BCD to Decimal Decode (TTL)	£1.00	90p	80p	75p
7450	Dual 2-Input and/or/not Gate—Expandable	25p	20p	18p	15p
7453	Single 8-Input and/or/not Gate—Expandable	25p	20p	18p	15p
7460	Dual 4-Input—Expandable	25p	20p	18p	15p
7470	Single JK Flip Flop-Edge Triggered	40p	35p	30p	25p
7472	Single Master Slave JK Flip Flop	40p	35p	20p	25p
7473	Dual Master Slave JK Flip Flop	45p	40p	35p	30p
7474	Dual D Flip Flop	45p	40p	35p	30p
7475	Quad Bistable Latch	50p	45p	40p	35p
7476	Dual Master Slave Flip Flop with Preset	50p	45p	40p	35p
7488	Four Bit Binary Counter	£1.00	96p	80p	75p
7490 7492	BCD Decade Counter	£1.00	90p	80p	75p
7493	Divide by 12. 4 Bit Binary Counter	£1.00	90p	80p	75p
7494	Divide by 16, 4 Bit Binary Counter Dual Entry 4 Bit Shift Register	£1.00	90p	80p	75p
7495	4 Bit Up Down Shift Register	£1.00	90p	80p	750
7496	5 Bit Shift Register		90p	80p	75p
1.200	o The Shire reflect	#1-00	90p	80p	75p

Data available for above series in booklet form, price 10p. Larger quantity prices Entn. 4 Dual Inline 14 Pin Sockets 30p cach, 16 Pin 35p cach

SEMI-CONDUCTORS

LOOK AT THESE PRICES FOR

		SE PRICES FOR FROM STOCK
	and the same of th	AFI 15 Mullard 25p 25 + 20p 100 + 17p 500 + 15p
	AFII6 Mullard 2Sp 25 + 20p 100 + 17p 500 + 15p	AFI 17 Mullard 25p 25 + 20p 100 + 17p 500 + 15p
	2N3055 75p Mullard 115watt Silicon Power 25 + 65p 100 + 55p	2N3819 Texas 35p 25 + 30p 100 + 25p 500 + 23p 1000 + 20p
	BFY90 65p 1000 MC/S 25 + 60p 100 + 55p 500 + 50p	2N2646 50p Motorola Unijunction 25 + 44p 100 + 37p 500 + 33p
	AF139 30p Siemens V.H.F. 25 + 25p 100 + 22p 500 + 19p	AF186 40p Mullard V.H.F. 25 + 35p 100 + 30p 500 + 25p
	OCI70 Mullard 25p 25 + 21p 100 + 17p 500 + 15p OCI71 Mullard 30p	BYZ13 25p Mullard 6a 200v 25 + 20p 100 + 17p
p	25 + 27p 100 + 22p BY127 Mullard 20p	BC107, BC108, BC109 12p each I,T.T. Planars
p	1000v I amp Plastic 25 + I7p 100 + I5p 500 + I3p	25 + 11p 100 + 10p 500 + 8p OCP71 97p
	BCI13 SGS 25p	
1	25 + 20p 100 + 17p 500 + 15p	Mullard Photo 25 + 85p 100 + 80p 500 + 75p
	25 + 20p 100 + 17p	25 + 85p
	25 + 20p 100 + 17p 500 + 15p OA202 10p SILICON Diodes 25 + 8p 100 + 6p 500 + 5p	25 + 85p 100 + 80p 500 + 75p OC28 62p Mullard Power 25 + 55p 100 + 50p 500 + 42p OC71 Mullard 15p 25 + 12p 100 + 10p 500 + 8p
	25 + 20p 100 + 17p 500 + 15p OA202	25 + 85p 100 + 80p 500 + 75p OC28 62p Mullard Power 25 + 55p 100 + 50p 500 + 42p OC71 Mullard 15p 25 + 12p 100 + 10p 500 + 8p ORP12 Mullard 50p 25 + 45p 100 + 42p 500 + 40p 28930 25p
	25 + 20p 100 + 17p 500 + 15p OA202	25 + 85p 100 + 80p 500 + 75p OC28 62p Mullard Power 25 + 55p 100 + 50p 500 + 42p OC71 Mullard 15p 25 + 12p 100 + 10p 500 + 8p ORP12 Mullard 50p 25 + 45p 100 + 42p 500 + 40p 2N930 25p 25 + 23p 100 + 20p 500 + 17p 1000 + 15p
	25 + 20p 100 + 17p 500 + 15p OA202	25 + 85p 100 + 80p 500 + 75p OC28 62p Mullard Power 25 + 55p 100 + 50p 500 + 42p OC71 Mullard 15p 25 + 12p 100 + 10p 500 + 8p ORP12 Mullard 50p 25 + 45p 100 + 42p 500 + 40p 2N930 25p 25 + 23p 100 + 20p 500 + 17p 1000 + 15p OC72 Mullard 25p 25 + 20p 100 + 17p 500 + 15p 1000 + 15p 1000 + 15p
	25 + 20p 100 + 17p 500 + 15p OA202	25 + 85p 100 + 80p 500 + 75p OC28 62p Mullard Power 25 + 55p 100 + 50p 500 + 42p OC71 Mullard 15p 25 + 12p 100 + 10p 500 + 8p ORP12 Mullard 50p 25 + 45p 100 + 42p 500 + 40p 2N930 25p 25 + 23p 100 + 20p 500 + 17p 1000 + 17p 1000 + 15p OC72 Mullard 25p 25 + 20p 100 + 17p 500 + 15p 1000 + 13p OC83 25p 25 + 20p 100 + 17p 500 + 15p 1000 + 17p 500 + 15p 1000 + 17p 500 + 15p 1000 + 17p 500 + 15p
	25 + 20p 100 + 17p 500 + 15p OA202	25 + 85p 100 + 80p 500 + 75p OC28 62p Multard Power 25 + 55p 100 + 50p 500 + 42p OC71 Multard 15p 25 + 12p 100 + 10p 500 + 8p ORP12 Multard 50p 25 + 45p 100 + 42p 500 + 40p 259 25p 25 + 23p 100 + 20p 500 + 17p 1000 + 15p OC72 Multard 25p 25 + 20p 100 + 17p 500 + 13p OC83 25p 25 + 20p 100 + 13p OC83 25p 25 + 20p 100 + 17p 500 + 17p

TRIACS GENERAL

				- Single #	. •	CI W
	P.I.	Cur-	(All abu	d mou	
Туре	Volts	rent	1-49	50 +	100+	500十
SC35A	100 3	ampe	90p	75 p	65p	60p
SC35B	200 3	amps	95p	800	70p	65p
8C35D	400 3	amps	£1.00	85n	75p	70p
SC40.A		amps	£1-00	85p	75p	70p
\$C40B	200 €	amps	£1-20	£1.00	85p	80p
SC40D		amps	£1-25	£1.10	£1.00	90p
SC45A	100 10	amps	£1.25	£1-10	£1.00	90p
8C45B	200 10	amps	£1-35	£1.20	21-10	£1-00
SC45D	400 16	amps	£1.50	£1-35	£1-20	£1-10
SC50A	100 13	amps	£1-65	£1.50	£1-35	£1-20
SC50B	200 13	amps	£1-75	£1-60	£1-45	\$1.30
SC50D	400 14	ampa	£2-00	£1.75	#1-60	21.40
SC40E	500 6	amps	£1.50	£1.25	£1-10	£1-00
SC45E	50010	amps	£1.75	£1.50	£1.85	£1.25
SC50E	500 18	samps	₹2-25	£2-00	21-75	£1.55
DIAC	ST2 20)p				
		_				

Larger quantity prices on application Extn. 4

SILICON RECTIFIERS 1 AMP MINIATURE WIRE ENDED PLASTIC

TAINE	Falls V.	1-49	DU	100 字	DOO + Ti	300-
IN4001	50	8p	7p	6p	5p	4p
IN4002	100	9p	8p	70	54p	41p
TN4003	200	10p	90	7 p	6p	5p
IN4004	400	10p	9p	8p	70	éв
IN4005	600	12p	10n	9p	7p	70
IN4006	800	15p	14p	125	11p	90
IN4007	1000	20p	16p	13p	12p	10p
				1.7		
1.5 AM	P MINIL	ATUR	e wir	E END	ED PLA	STIC
Type	P.I.V.	1-49	50+	100 + 4	500+10	+000
PL4001	50	10p	9p	8p	7p	бр
PT.4009	100	115	100	0.5	65	ă-

PL4006 PL4007 1	800 17p 000 20p	15p 17p	13p 15p	12p 13p	10p 11p
3 AMP P	LASTIC W.	ire e	TDED	RECTIF	TERS
Type P	LV. 1-49	50+	100 +	500+1	+000
PL7001	50 20p	18p	17p		14p
PL7002	100 20p	19p	180	17p	150
PL7003	200 22p	200	19p	18p	16p
PL7004	400 250	235	21 _B	20p	18p
PL7005	600 28p	24p	23p	22p	20p
PL7006	800 27p	25p	24p	235	21p
PL7007 1	000 30p	28p	26p	24p	22p

MINIATURE POTTED BRIDGE RECTIFIERS

	COL	rarical 9	TELES &	X 2 X	ž 1228 s	
		Cur-				
Type	PIV	. rent	1-49	50+	100+	500 +
502	50	2 amps	55p	50p	45p	40p
1002	100	2 amps	60p	55p	50p	45p
2002	200	2 amps	70p	65p	60p	55p
4003	400	2 amps	80p	75p	700	65p
504	50	4 amps	60p	55p	50p	45p
1004	100	4 amps	70p	60p	55p	50p
2004	200	4 ampa	75p	70p	65p	60p
4004	400	4 amps	80p	75p	70p	65p
1006	300	6 amps	75p	70p	65p	600
2006	200	6 amps	80p	75p	70p	65p
4006	400	6 amps	£1-10	£1.00	9011	80n

R.C.A. INTEGRATED

	CIRCUITS					
LINEAR	TYPES					
CA3905	£1.20	CA3035	£1.25			
CA3011	75p	CA3036	90p			
CA3012	90p	CA3039	85p			
CA3013	£1.10	CA3041	£1.10			
CA3014	£1·45	CA3042	£1.10			
CA3018	£1-10	CA3043	£1-40			
CA3020	£1.25	CA3044	\$1.25			
CA3021	£1.55	CA3045	£1-25			
CA3022	£1.30	CA3046	85p			
CA3023	£1-25	CA3048	£2-25			
CA3026	£1.00	CA3051	£1.35			
CA3028A	£1.20					
Applicati	on Notes	10p for eac	à type			

INTEGRATED CIRCUITS

MFC4000P	Motorola	£1-12
I.C.10	Sinclair	\$2.75
PA246	5 Watt	£2-45
TAA263	Mullard	750
TAD100	Mullard	\$1.97
TAD110	Mullard	21.97
MC1303	Motorola	£2-60
UL900	Fairchild	40p
UL914	Fairchild	40p
UL923	Fairchild	60p
LA709C	Fairchild	750
MC1304	Motorola	£2.75

ZENER DIODES	ZENER DIODE 1 Watt 5%	
Miniature	Plastic Wire End	
BZY 88 Range	6.8 Volt all volt	
All voltages 3.3	ages to 100 Volt	
Volt-33 Volt.	25p each.	
15p each.	25+ 20	
25+ 12p	100+ 18	
100+ 10p	500 ± 16	
500 + 9p	1000+ 15	p
1000 + Sp	Any one type.	
Any one type.		
ZENER DIODES	ZENER DIODE	S
3 Watt Plastic	7 Watt Stud	_
Wire Ends 5%	Mounting 5%	
All voltages 6.8	All voltages 5.1	
-100 Volts. 30p	100 Volts. 40	p
each,	each.	
25 + 27p	$25 + \dots 35$	
100 + 25p	100+ 30	13

500 + 23p 1000 + 21p Any one type.	Any one type.
POWER R SILICON RECTIFI STUD MOUNTING	ERS

PO	WER	RECT	IFIE	RS
SILICO	T RECTI	FIERS		
STUD 1	HOUNTH	IG SAM	PRAI	TGE
	P.I.V.	1-49	50 +	100+
BYZ10	800	40p	35p	3dp
BYZ11	600	35p	20p	25p
BYZ12	400	30p	25p	20p
BYZ13	200	25p	20p	17p
10AMP	RECTIF	IERS	_	
	P.I.V.	1-49	50÷	100+
SK103	100	45p	40p	87p
SK203	200	50p	45p	42p
SK403	400	55p	50p	45p
8K603	600	60p	55p	50p
SK803	800	75p	70p	65p
			_	

NEW LIST - NEW PRICES 1971 TRANSISTOR LIST 1000 SEND FOR YOUR FREE COPY TODAY

10% 12 15% 25 ANY ONE TYPE POSTAGE 7p.

We respectfully ask customers to include a minimum £1,00 per order. it helps to plan ahead & saves postage as well.

Discounts 10% 12+ 15% 25+ 100+ Tel, Extn. 4

MPF102 42p
MPF103 43p
MPF104 37p
MPF104 37p
MPF105 40p
NKT213 57p
NKT214 15p
NKT217 10p
OA39 10p
OA49 10p
OC16 50p
OC23 60p
OC24 60p
OC24 60p
OC25 82p
OC26 82p
OC26 82p
OC36 62p
OC36 62p
OC41 25p
OC41 25p
OC41 25p
OC70 12p
OC71 15p
OC70 12p
OC71 15p
OC70 12p
OC71 15p
OC72 25p
OC73 30p
OC74 30p
OC74 30p
OC75 25p
OC76 25p
OC76 25p
OC76 25p
OC76 25p
OC76 25p
OC82 25p
OC84 25p
OC140 37p
OC141 62p
OC107 90p
OC207 7p
OC206 40p
OC207 7p
OC206 40p
OC206 40p
OC206 40p
OC206 40p
OC206 40p
OCP71 97p
ORP12 50p
OC206 40p
OCP71 97p
ORP12 50p
OC206 40p
OCP71 97p
ORP12 50p
OCP0F1 42p

PL4004 PL4005

400 600

BDYLL

30p 30p 30p 25p 25p 22p

227ppp 2217ppp 2217ppp 2217ppp 2217ppp 2217ppp 2217ppp 2217pp 2217ppp 2217ppp 2217ppp 2217pp 2217pp

BA115 BA164

BDY11 £1-62 BDY17 £1-50 BDY18 £1-75 BDY19

NRY'S SEMI-CONDUCTOR DEPARTMENT 303 EDGWARE RD., LONDON, W2, TEL: 01-723 1008/9 LTD. CALLERS 356 EDGWARE ROAD W2.

WIRELESS


ALL IN THE MAY ISSUE, ON SALE APRIL 8th

'STATION FOCUS' SIX

At best the performance of the average superhet receiver depends largely upon the proper alignment of the various tuned circuits. In this 'no-compromise' medium and long wave receiver, the "Station Focus" Six, separate panel controls are included for the correct alignment of the critical circuits.

The prototype has been built on a clear perspex panel, as shown on the right, and the photographs included in the article will greatly assist the construction and later checking of the circuit.

An attractive but simple wooden cabinet completes the receiver which, because of its simplicity is ideal for the beginner but because of its performance is also suited to the more advanced constructor.



NEW SERIES... SERVICING

AN INTRODUCTION TO FAULT-FINDING

There aren't many members of the electronic fraternity who haven't dabbled in servicing—even if it's only to change the battery or clean the earphone socket connections on a friend's radio.

This new series, starting from scratch takes the reader right through from basic principles to the more advanced aspects such as alignment of f.m. superhets and fault-finding on Hi-Fi systems.


It is written by G. J. King and H. W. Hellyer, authors of previous popular series on servicing. Be certain not to miss the start of this new series.

AUDIO FANS ARE NOT FORGOTTEN IN THE NEXT ISSUE AND A 10W TRANSISTORISED AMPLIFIER INCLUDING PREAMP. IS DES-CRIBED.

MANY OTHER ARTICLES INCLUDE THE POPULAR "TAKE 20" AND "I.C. OF THE MONTH" SERIES.

BE SURE NOT TO MISS THE MAY ISSUE— ON SALE APRIL 8th. PRICE 20p.

hi-fi SIGNAL GENERATOR



The high standards of modern audio amplifiers have made many older audio signal generators obsolete; it is obviously a waste of time trying to trace 0.1% distortion if the inherent distortion of the source is comparable.

Confidence in test gear is important and for this reason, starting in the May issue, the circuit and complete building instructions are given for a laboratory quality signal generator. Distortion at 1kHz is a mere 0.01% and output ranges run from 15Hz to 150kHz ± 1dB though an additional range goes up to 1.5MHz.

Output can be up to 12V peak-to-peak and either sine or square wave outputs can be selected.



pw sound effects SYNTHESISER

HE general layout of the complete unit and the circuits for castanets, cymbal and snare drum were dealt with in Part 1. With the exception of the Bell Chime circuit, all the others can be constructed and operated individually as each has a fairly large signal output. If all the generators are to be used together i.e., as in the original unit, they must be finally connected together via a mixing output pre-amplifier which will

The next circuits include the Triangle No. 4, Wood Block No. 5, Taxi horn No. 6, Train Whistle No. 7 and Bell Chime No. 8 and each is assembled on an s.r.b.p. board as those in part 1. As will be seen from the board layout diagrams given in this article, some boards are pretty full with components. For this reason the components used should be as physically small as possible.

Circuit for Triangle—No. 4

The sound of a triangle is clear and high pitched and the waveform almost sinusoidal. The circuit as in Fig. 11 therefore, employs a phase shift oscillator adjusted for a frequency of approximately 4500Hz. The output from the oscillator Trl is first attenuated via R21 and then taken to the control amplifier Tr3. This amplifier is triggered by Tr2 which generates a control voltage waveform as shown in the Triangle Circuit waveform B Fig. 21. When the key No. 4 is closed a pulse (Triangle Circuit waveform A) is generated which causes Tr2 to conduct. This brings the emitter of Tr2 almost up to the supply voltage and C9 becomes charged. Tr3 takes it's h.t. from C9 which then slowly discharges and produces the required decay effect. The sine-wave output from Tr1, although considerably attenuated, does slightly overdrive Tr3 and this helps to provide the characteristic metallic sound of a triangle. Note that the key click filter C7/R9 must be included. The resistor R14 in series with C9 reduces the otherwise very hard attack and C9 itself determines the decay time. If C9 is made larger the decay time will be larger and vice versa. The pitch should be adjusted as close as possible to 4500Hz and this can be done by either reducing the value of R1 slightly or by connecting another resistor in parallel as R1A. The circuit board layout is shown in Fig. 12.

Circuit for Wood Block-No. 5

This is a little less complicated than the other circuits and employs only two transistors. The circuit is shown in Fig. 13 and in this Trl is a phase shift oscillator biased to cut off and is turned on only when Tr2 conducts i.e., when the key (No. 5) is closed. The pitch and decay time are both very important if a realistic sound is to be produced. For instance, if the

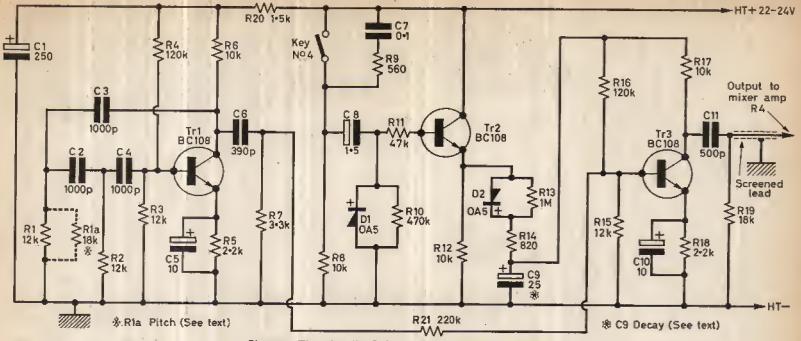
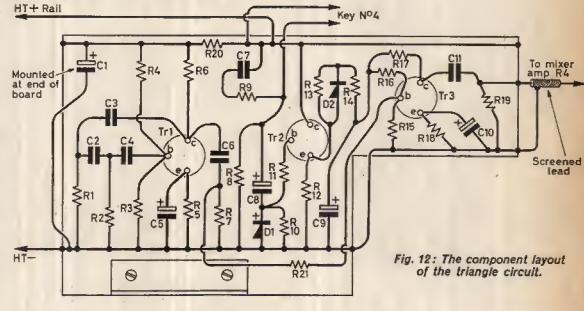


Fig. 11: The circuit of the triangle sound synthesiser.

decay time is too long the sound will be too much like a bell and if too short will sound like a click. Some adjustment of R9 may be necessary to achieve the right period of decay. Pitch can be altered by slight variation of R1 which is nominally $8 \cdot 2k\Omega$. Adjustment of both decay time and pitch rather depends on aural estimation of the sound. The strike and decay control voltage and output waveforms are shown in Fig. 21. (Woodblock Circuit waveforms A and B respectively.) The circuit board layout is shown in Fig. 14.

Circuit for Taxi Horn—No. 6

This is another of the more complex circuits and employs four transistors as shown in Fig. 15. First however, note that the signal from the multi-vibrator



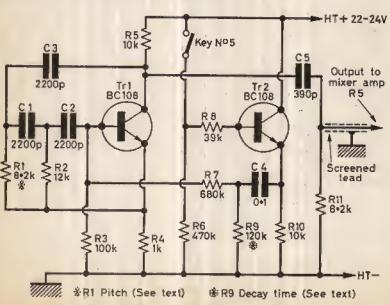



Fig. 13: The wood block sound circuit.



An internal view of the completed project. The board shown is for the castanets circuit.

Tr1-Tr2 is also used for the bell chime circuit No. 8. If the taxi horn circuit is to be used by itself the lead out to R16 on the Rail bell chime circuit will not be necessary. The signal from Trl-Tr2 is a typical multi-vib. waveform which is modified and attenuated by the network R6, R7, C5 and R12. The pitch should be adjusted to between 200 and 250Hz by slight variation of R2 and the attack/decay characteristic by R15 and R16. Depression and instant release of the key No. 6 should produce a HIshort but typical 'honk' sound characteristic of old bulb type car horns. If the key is depressed

500

1111111

2N2926

≥R3 120k

0-03

2N2926

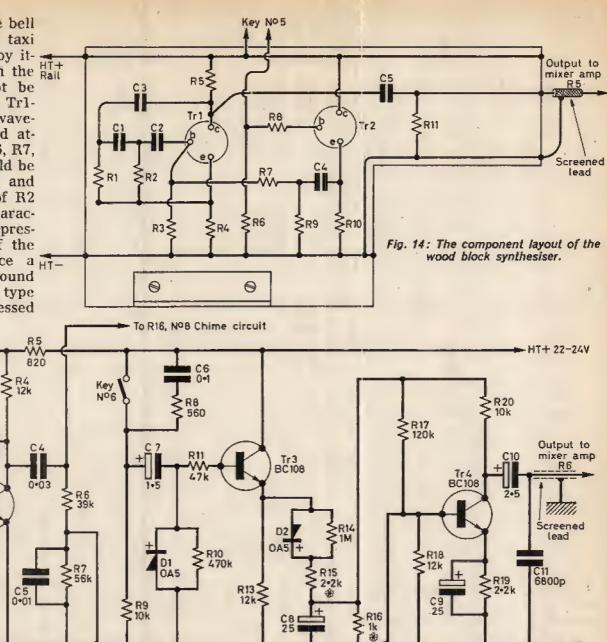


Fig. 15: The taxi horn sound synthesiser circuit. The various waveforms produced are shown in Fig. 21.

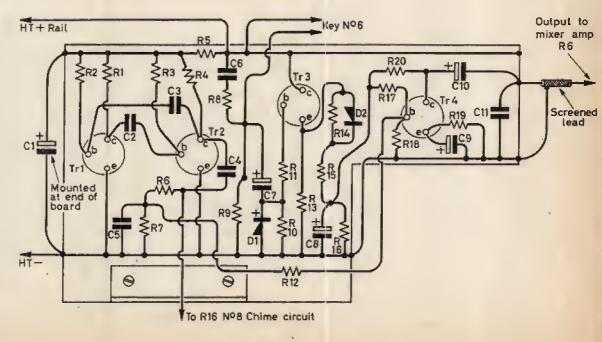
R12 120k

and held down the decay will be very slightly longer but the sound will die away completely. The circuit is triggered by Tr3 and the function of this transistor and it's triggering voltages are the same as those (except for the decay time) for the triangle and cymbal circuits. The triggering voltage waveforms are shown in Fig. 21 (Taxi Horn Circuit waveforms A, B and C). The circuit board layout is shown in Fig. 16.

* R2 Pitch (See text)

Circuit for Train Whistle—No. 7

Two transistors and a noise diode type Z1J are required for this circuit as shown in Fig. 17 and which produces a typical steam train whistle complete with noise content and pitch



* R15 Attack/Decay (See text)

Fig. 16: The component layout of the taxi horn sound synthesiser.

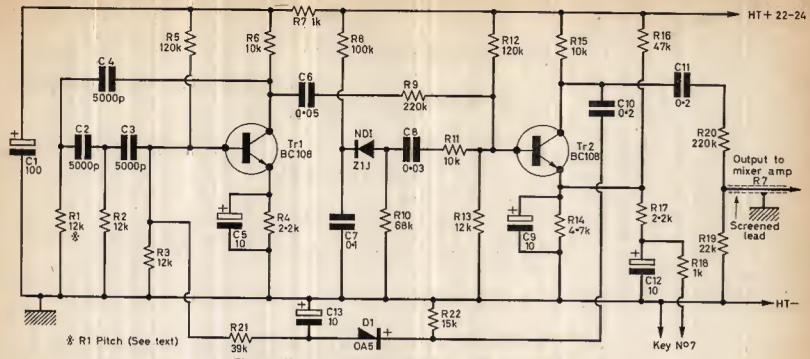


Fig. 17: The circuit used for simulating the train whistle sound.

variation. The transistor Trl is a phase shift oscillator, the output of which is attenuated via R9. The pitch should be approximately 1000Hz and adjustment to attain this can be made by slight variation of R1. The noise generator ND1 is the same as used for the cymbal and snare drum circuits and it's output is slightly attenuated by R11. The transistor Tr2 takes the signal from Trl and ND1 simultaneously but is normally biased to cut off by R14/R16. When key No. 7 is depressed Tr2 conducts and passes the combined sinewave and noise signals. However the signal output from Tr2 is also directed via C10 to the diode rectifier circuit R22, D1

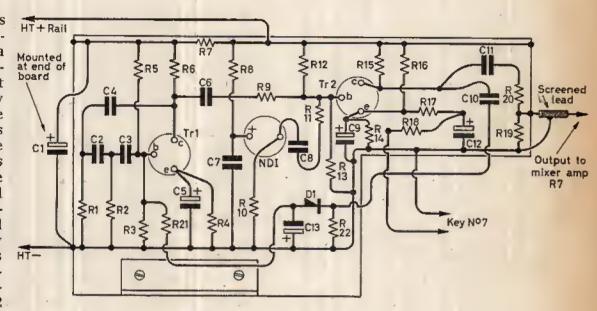


Fig. 18: The component layout for the circuit in Fig. 17, the train whistle synthesiser.

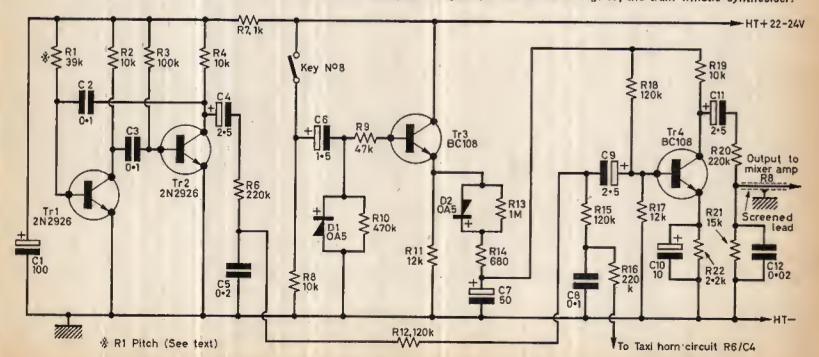
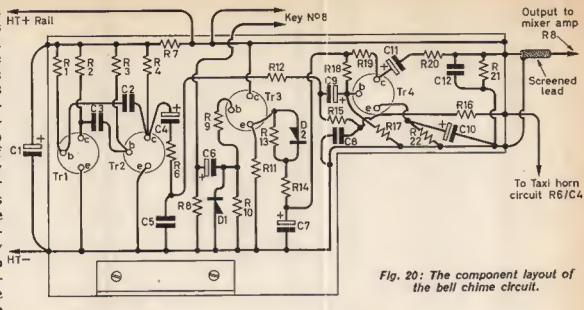



Fig. 19: The bell chime synthesiser. The waveforms of the various stages are shown in Fig. 21.

and C13. The negative voltage derived from this via R21 is applied to the base of Trl and produces a slight change in the pitch of the whistle frequency a fraction of a second after its initial sound. It is however, important that the white noise content of the whistle is not too great. The effect, which is that of C1 hissing steam, should be only just apparent and should appear on the output waveform as shown in Fig. 21. (Train Whistle waveform B.) The output waveform should also appear slightly clipped at the top. Adjustment to HTthe level of the white noise content can be made by altering the value of R1 slightly i.e., increase





The various boards are shown at the centre and right, the power supply on the left.

Rll for a decrease in noise content and vice versa. The circuit board layout is given in Fig. 18.

Bell Chime Circuit—No. 8

A deep bell chime, similar to that produced by a large clock for instance, is a complex sound made up of an undulating fundamental and many overtones. To achieve a close approximation of this without having to resort to the use of filters and/or a number of tone generators, a multivibrator has been used for the fundamental pitch and overtones. A strong beating or undulating effect is produced by adding another signal at almost the same frequency as the fundamental. This extra signal is obtained from the taxi horn oscillator. The harmonics of this also add considerably to those produced by the bell chime oscillator and the result, after suitable attentuation and 'voicing,' is a deep undulating but strident clock chime. The triggering circuit for the bell chime is produced by Tr3 which is switched on by key No. 8. The action of the circuit is the same as that used for the cymbal and triangle circuits and the decay time about the same i.e., two to three seconds. The output from the bell chime oscillator Tr1-Tr2 is voiced by R6/C5 and attenuated

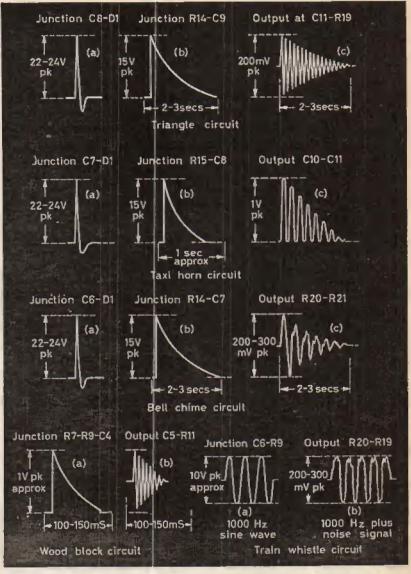


Fig. 21: The waveforms produced by the circuits described in Part 2.

If possible these should be checked on an oscilloscope.

by R12. The signal from the taxi horn oscillator is treated in much the same way by R16, C8 and R15. Both signals are fed to the base of Tr4. Further attenuation and voicing is introduced at the output from Tr4. The frequency of the signal produced by Tr1 and Tr2 should be adjusted by slight variation of R1 so that a slow audible beating effect is obtained when the sound is keyed. Do not alter the pitch of

* components list-part two

Triangle Cir	cuit No. 4	Capacitors C1 500µF C7 1.5µF
Transistors		C2 0.03µF C8 25µF
Tr1, Tr2, Tr3	BC108 Mullard	C3 0.03μF C9 25μF
Diodes		C4 0.03µF C10 2.5µF
D1, D2	OA5 Mullard	C5 0:01µF C11 6800pF
Resistors		C6 0·1μF
R1 12kΩ	R8 10kΩ R15 12kΩ	Circuit for Train Whistle No. 7
R1A 18kΩ	R9 560Ω R16 120kΩ	Transistors
R2 12kΩ	R10 470k Ω R17 10k Ω	Tr1, Tr2 BC108 Mullard
R3 12kΩ	R11 47kΩ R18 2·2kΩ	ND1 Noise diode Z1J Semitron (see part 1)
R4 120kΩ	R12 $10k\Omega$ R19 $18k\Omega$	D1 OA5 Mullard
R5 2·2kΩ R6 10kΩ	R13 1MΩ - R20 1-5kΩ	
R6 10kΩ R7 3·3kΩ	R14 820Ω R21 220kΩ	Resistors R1 12kΩ R9 220kΩ R16 47kΩ
	+W, 10% tolerance	R1 12kΩ R9 220kΩ R16 47kΩ R2 12kΩ R10 68kΩ R17 2·2kΩ
	11.1 10yo totolulloo	R3 $12k\Omega$ R11 $10k\Omega$ R18 $1k\Omega$
Capacitors		R4 2·2kΩ R12 120kΩ R19 22kΩ
C1 250µF	C7 0-1µF	R5 120kΩ R13 12kΩ R20 220kΩ
C2 1000pF	C8 1.5µF	R6 $10k\Omega$ R14 $4.7k\Omega$ R21 $39k\Omega$
C3 1000pF	C9 25µF	R7 1kΩ R15 10kΩ R22 15kΩ
C4 1000pF C5 10µF	C10 10µF	R8 100kΩ
C5 10µF C6 390pF	C11 500pF	All ¼W, 10% tolerance
Co Sacht		A STATE OF THE STA
Circuit for W	loodblock No. 3	Capacitors C7 0-1μF C13 10μF
Transistors		C2 5000pF C8 0.03 µF
Tr1, Tr2	BC108 Mullard	C3 5000pF C9 10µF
1,01, 112	BC100 Mullard	C4 5000pF C10 0.2µF
Resistors		C5 10µF C11 0·2µF
R1 8·2kΩ	R6 470kΩ	C6 0·05μF C12 10μF
R2 12kΩ	R7 680kΩ	
R3 100kΩ	R8 39kΩ	Bell Chime Circuit No. 8
R4 1kΩ	R9 120kΩ R10 10kΩ	Transistors
R5 10kΩ	4W, 10% tolerance	Tr1, Tr2 2N2926
	TW, 10/0 tolerance	Tr3, Tr4 BC108 Mullard
Capacitors		Diodes
C1 2200pF	C4 0·1µF	D1, D2 OA5 Mullard
C2 2200pF	C5 390pF	
C3 2200pF		Resistors $\frac{1}{4}$ watt 10% R1 39k Ω (see text) R9 47k Ω R16 220k Ω
Circuit for T	axi Horn No. 6	R1 39k Ω (see text) R9 47k Ω R16 220k Ω R2 10k Ω R10 470k Ω R17 12 Ω
The state of the s	TO THE RESERVE TO THE PARTY OF	R3 100kΩ R11 12kΩ R18 120kΩ
Transistors Tr1, Tr2	2N2926	R4 $10k\Omega$ R12 $120k\Omega$ R19 $10k\Omega$
Tr3, Tr4	BC108 Mullard	R5 omitted R13 1M Ω R20 220k Ω
110, 1114	DC100 WUIIdlu	R6 220k Ω R14 680 Ω R21 15k Ω
Diodes		R7 1kΩ R15 120kΩ R22 2·2kΩ
D1, D2	OA5 Mullard	R8 10kΩ
Resistors		(Note: R5 omitted due to circuit modification)
R1 12kΩ	R8 560Ω R15 2·2kΩ	All ‡W, 10% tolerance
R2 150kΩ	R9 $10k\Omega$ R16 $1k\Omega$	Capacitors
R3 120kΩ	R10 470kΩ R17 120kΩ	C1 100µF C7 50µF
R4 12kΩ	R11 47kΩ R18 12kΩ	C2 0·1µF C8 0·1µF
R5 820Ω	R12 120kΩ R19 2·2kΩ	C3 0.1µF C9 2.5µF
R6 39kΩ	R13 12kΩ R20 10kΩ	C4 2.5µF C10 10µF
R7 56kΩ	R14 1ΜΩ	C5 0·2μF C11 2·5μF
	‡W, 10% tolerance	C6 0·5μF C12 0·02μF

the taxi horn circuit which should have been adjusted to between 200 and 250Hz. The pitch of the bell chime oscillator is best adjusted by substituting R1 with a variable of say $100k\Omega$ in series with a fixed resistor of not less than $18k\Omega$, to prevent the base of Tr1 being taken straight to h.t.+. Pitch should then be adjusted until it is very

close to that of the taxi horn oscillator frequency i.e., until a slow beat becomes audible. Check the amount of resistance in circuit and replace with an appropriate value fixed resistor. It might be better to replace R1 completely with a small pre-set of say $50 \mathrm{k}\Omega$ in series with a fixed resistor of $18 \mathrm{k}\Omega$. Again the effectiveness of the sound is best

judged aurally but the output waveform, if displayed on an oscilloscope, should appear complex and with considerable fluctuation in the amplitude of the harmonics. The triggering and output waveforms are shown in Fig. 21 (Bell Chime circuit waveforms A, B and C.) The circuit board layout is shown in Fig. 20.

TO BE CONTINUED

Tribology

practically wireless wireless of HEN commentary by HEN

Now that's a thought! Toss into the system for /50 computer—no, I am wrong, with the aid of this grant these lads hope to further their researches with a PDP 8 E complete with graphic display, early this year-well, toss an idea

out? A completely packaged, plastic-clad, printed circuit, ergonomically engineered, probably deepfrozen to lock in the flavour of the

in SOMEWHERE, and what comes Passing lightly over the thought multi-million bits.

Beautiful, shiny, perfectly concocted-but as neutral as a consciencious umpire. Bring in the tribological ergonomists and individuality flies out of the window! However, gone will be the kinky boards that could only be the dream-children of the Superstar factory, the panels from Messrs. Busbox with more lines to the inch than a miniature orchestral score; vanished those flexible, flimsy, finnicky efforts that come from the Yoshi-Toshi Company. Disappeared like yesteryear's wiring harnesses, all dull colours and knotted string and bent as precise as the kink in a drill sergeants moustache. Declining like those dinky glass bottles with their warm and friendly glow . . .

Forgive an old engineer. Allow me to wipe away a nostalgic tear. The thought of some of our lost specialities makes me sad. The evocative whiff of burning transformers brings back memories and the pungency of toasted selenium is a haunting signpost to the days when apprentices listened when spoken to, customers put us on a par with the rent collector and a crossover was some form of token.

But although the keen Dr. Whipp or the whippy Dr. Keen would have us banish even more of the character that remains in radio, even though they would have "wireless" mean what it says, Henry suspects that the immutable obtuseness of the average computer will defeat them. To judge by our electricity bills, demands of the telephone company and the current computerised



Disappeared like yesteryear's wiring harnesses.

identity by which our friendly neighbourhood bank manager knows us, all that CAD will cough up for the boys of Bath is a row of inscrutable dots. Rationalising of circuitry is all very well, the aim to restrict the prolific growth of semiconductor devices is very commendable, but we suspect that the ultimate result will be to add a number of new integrated circuits to an already bewildering list. Take a look at some of those tuner amplifiers which already feature i.c.'s. Their overall circuitry is as complicated as before, their designer has taken advantage of a new device to extend his ideas within a certain budget. He could do even more with building brick circuits. Imagine the complexity that Bodgit & Co could produce from a handful of i.c.'s and some of the Bath-bricks, a bunch of wires and some presets: The trouble is that for every beautiful computerised block that condenses the Bath team's ideas there will have to be twenty modified versions to suit individual requirements or circuit designers.

And that's the trouble-there will have to be a bit off here and a bit off there until the poor old computer won't know what to disgorge. Computers are notoriously single minded. Those whip-keen laddies at Bath have been talking to computers so long that they think all designs can be divided into logical boxes. They should take a look at some of the articles for Practical Wireless that the

Editor dares not publish.

TOT the study of rustic man, not a thesis on triple-ended anchorites, nor even a discourse on moonrock. Tribology is a word coined by the ball and roller bearing people, to mean the study of inter-acting surfaces in motion.

that some tribal rites, like "Top of the Pops," and the "Rolf Harris Show," would give Tribologists something to study, we nod sagely in the direction of the scientists and hark back to a reference we made when talking about headphones—computer-aided-design.

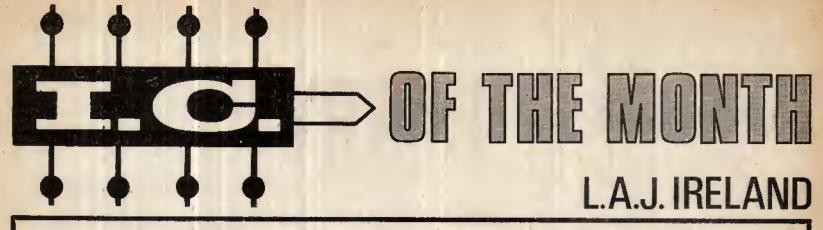
The thought is inspired by the news that the Science Research Council has given a grant of £9,730 to Bath University to further Dr. A. W. Keen's "Computer-Graphics-Aided Synthesis of Electronic Signal Processing Circuits.

C.A.D. for short.

Down there in rural Bath, they argue that circuit design has "grown to the point where engineers tend to collect standard circuits from which they can draw when they are designing." Doctors Whipp and Martin, two lecturers on Dr. Keen's team, nod towards the increasing number of devices such as transistors used in instrument circuits and the growing need for some method which will allow not only the selection and assembly of standard circuits but also the automatic generation of new electronic circuit systems for a desired application.



Some tribal rites



Number 18

Digital Counting and Display Devices

HIS month's article deals with a rather unusual topic in that we confine ourselves to the digital i.c. field which so far has not been considered in the present series. Yet the greatest advance in i.c. technology is being made in this field so that today relatively cheap m.s.i. (medium scale integration) circuits are on offer by many manufacturers making it possible for the amateur to construct low cost digital readout and counting circuits with a wide variety of uses.

It may appear at first approach that there are few possibilities of interest in this field. Indeed due to the inherent cost of constructing equipment using discrete components it was well beyond the range of the average constructor but once again mass production coupled with the mastering of m.s.i. technology has completely changed the picture.

Very compact decade counters can be built for less than £5 per decade which compares very favourably with the old dekatron units which proved very popular for any pulse counting requirements. In fact a maximum counting speed of around 20kHz was usually associated with such tubes whereas today there is little difficulty producing counting speeds in excess of 20MHz with t.t.l. logic circuits.

Within the SN74 series of i.c.'s are decade counters and decoder drivers. Two approaches are possible here depending on the type of display output required. One incorporates a cold cathode neon type tube using a common anode with ten separate cathodes formed in the shape of the 0-9 numerals and stacked behind one another.

An input pin is required for each cathode which in turn is usually connected to a decimal decoder circuit. Even though the gas filled readout tube may require around 200 volts for satisfactory operation, it is not necessary that the driver transistors be capable of withstanding this potential as the anode resistor will automatically reduce the voltage and limit the current through the driver transistors. Thus any transistor with a collector to emitter breakdown voltage around 60 volts will work quite well.

A complete decade counter using the new Bi-Pak SN series is shown in Fig. 1. Due to the complexity of the decoder and driver circuits only the logic symbols for the various units are illustrated and the amateur will have to get used to the black box approach to complex i.c. circuits as it would be virtually impossible to follow literally the hundreds of transistors and associated passive components in the present design.

One drawback of the above system is the high voltage required for the readout tube which neces-

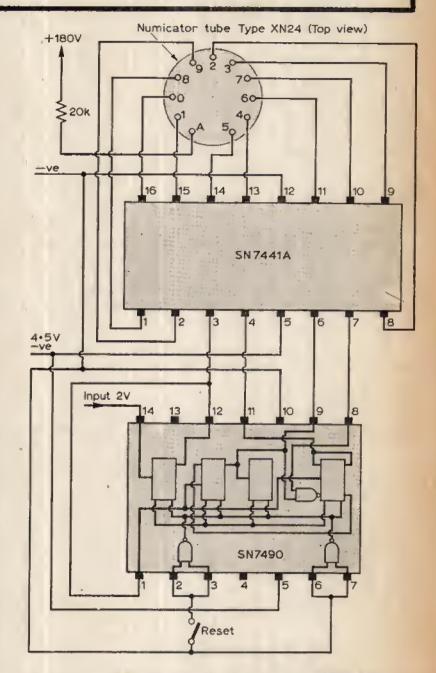


Fig. 1: A complete decade counter using the new Bi-Pak SN series.

sitates the use of some form of inverter if the unit is to be put to portable use. A more modern approach therefore to digital readout is the low voltage filament type of segmented tube consisting of seven independent strip filaments arranged in a figure eight pattern.

Any numeral between 0-9 can be found by illuminating the required segments. In fact eleven alphabet letters can also be created so to an extent the tube can be made to function as a limited alpha-numeric display device with suitable decoding circuits. In the present design consideration will be given to the RCA numitron type DR2000.

The same decade counter with b.c.d. (Binary Coded Decimal) outputs as used in the first design will function here but a different decoding circuit is

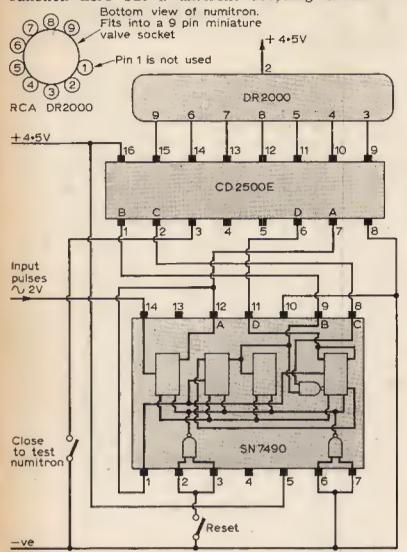


Fig. 2: Shows the Interconnections of the units using the CD2500E decoder.

required. Whereas in the previous design a separate pin was needed for each numeral, here only seven are required and a b.c.d. to seven segment decoder is used—RCA type CD2500E.

Once again the complexity of the internal circuitry of this i.c. makes it impractical to draw so Fig. 2 shows the interconnections of the complete unit. A suitable printed circuit board pattern should not prove too difficult for the competent constructor and use could profitably be made of the new dual-in-line mounts advertised by some firms in this magazine. In addition to providing easy insertion and removal of the i.c.'s they also prevent damage to the i.c.'s from excessive heat in the soldering process.

Needless to say, numerous uses can be visualised for these counters. The 50Hz mains can be used as a frequency standard to make an accurate interval timer when coupled through an AND gate to the counter. Also interruptions in a beam of light or pulses from a geiger tube to determine the activity of a radioactive sample can be counted.

A very welcome development related to this field is the drop in prices of the new Gallium Arsenide solid state light emitting diodes. Single devices of this type can now be purchased for around £1.50. With no filament to worry about they are exceptionally robust and have an exceedingly long life span. Arrays using upwards of fifty of these arrayed in a 5 x 10 rectangular matrix are used in many alpha numeric readout systems and recently the first all electronic solid state wrist watch with digital readout has been released in the U.S. using four of these arrays. If the present trend continues they will certainly offer fascinating possibilities for the home constructor in the not too distant future.

IC type SN7441A and SN7490 are available from Bi-Pak Semiconductors.

IC type CD2500E and numitron DR2000 are available from:—Roberts Electronics Ltd., Hermitage Road, Hitchin, Herts.

Hivac Numicator type XN24 available from:—Hivac Ltd., Ruislip, Middlesex.

WON BY BRISTOL READER OF 25 YEARS STANDING

A reader of Practical Wireless for 25 years has won the Decca Hi-Fi System Competition which was featured in our November Issue. He is Mr. Dyke of Bristol. At a recent lunch held by I.P.C. Magazines to congratulate Mr. Dyke, it was revealed that he had taken to reading the magazine after the excellent results he had found with a home-built 2-valve radio designed by F. J. Camm, an earlier Editor of P.W.—and he has hardly missed an issue since.

Mr. Dyke is a great fan of "Practically Wireless" by Henry and rates F. G. Rayer amongst his most popular authors. Being an 'old-timer' in the construction game he is also a keen follower of "Going Back".

The entry which secured the Hi-Fi System for Mr. Dyke was: 1-J, 2-K, 3-L, 4-E, 5-A, 6-D, 7-B and 8-C. The entry was the only correct one out of several thousands.

The Hi-Fi System was something Mr. Dyke had wanted for a very long time and it is the first prize of any value that he has ever won!



Norman Stevens on the left, Editor of Practical Wireless, congratulates Mr. and Mrs. Dyke on winning the Decca 3000 Hi-Fi System.

'Trojan' Top band Transceiver



Final Assembly When the two circuit boards and the panel are completed as far as is possible they can be fitted to the aluminium framework, shown in Fig. 7, forming the sides and back of the chassis. The back has a hole for the outlet of the power supply cable form and another to allow adjustment of the transmitter mixer anode coil L4. The co-axial aerial socket is the only fitting on the back member.

In practice only the side members were fitted initially the back not being fitted until the transceiver was completed and aligned, the co-axial socket being allowed to float in the meantime. This allowed full access to the chassis, another advantage of this method of construction.

PART TWO

ERIC DOWDESWELL G4AR

headphone and key jacks. The four switching diodes D3-6 are mounted on a piece of Veroboard and fitted close to the key jack.

The main tuning capacitor VC2 is mounted on a small aluminium bracket across the cutout in the left hand board and a certain amount of "packing" with washers may be found necessary to ensure that the spindle lines up with the tuning drive coupler.

The wiring between the panel components and the boards may now be completed and a general checkover of all the wiring made for short circuits or errors.

Power Supply Unit The circuit of the supply unit, Fig. 3, shows that the transformer T1 provides the h.t., the negative bias for the transmitter and the relay operating voltage as well as the heater supply. On the h.t. side choke input is used in order to improve the regulation and to keep the voltage down to around 270V so avoiding the use of wasteful dropping resistors.

Switch S2 is mounted on the back of the unit and is essential during the alignment procedure for cutting the h.t. to the p.a. The speaker is a 4in. one with a matching transformer T2 and slide switch S3 cuts out the speaker when headphones are being used.

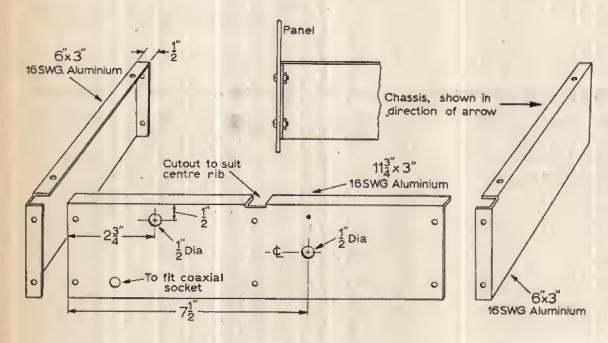


Fig. 7. Exploded view of chassis members. Note that panel extends below the bottom of the chassis, see Fig. 6. Part One. Since the rear member carries only the coaxial socket it can be left off until all wiring and constructional work is completed.

The boards are attached to the chassis with selftapping screws, two along each edge except at the front. An aluminium bracket supports the two boards at the centre of the chassis and is bolted to the front panel and the back member. This can be seen clearly in the photograph of the underside of the completed transceiver.

The remaining components can now be fitted to the panel, namely the r.f gain control VR1, Q multiplier tuning capacitor VC4, i.f. gain control VR2 and the

In wiring the two low voltage windings in series regard must be taken of their relative phase to ensure that the voltages are additive and reversing one winding if the relay operating voltage is low. The diodes and resistors are mounted on the bottom of the unit on a piece of Veroboard as can be seen in the photograph of the unit.

The eight leads from the transceiver are taped together and fitted to an octal plug, the leads being about twelve inches long. The receptacle on the power unit is an ordinary octal valveholder. Note that the earth lead is duplicated to reduce the resistance of this lead.

A speaker fret 634 x 312in. in grey plastic (G. W. Smith Ltd.) was bolted to the panel of the power unit, part of the fret being cut away as shown in the heading photograph in Part One of this article. The cabinet was finally sprayed with a grey enamel to match the transceiver cabinet and panel.

ALIGNMENT

Before alignment, checks should be made to ensure that the various h.t., bias and heater voltages are approximately correct. Initially the transmitter valves V5, V6 and V7 can be removed. The i.f. gain control is set at half way and the b.f.o. and first oscillator coils L2 and L3 shorted out, as is the diode D2 in the product detector. The Q multiplier valve V8 can also be removed temporarily.

Connect a low reading a.c. voltmeter across the primary of the output transformer via a blocking capacitor of about $0 \cdot 1\mu F$. Feed a modulated signal at 465kHz from a signal generator to the grid of the second i.f. amplifier V4 and adjust the cores of i.f.t.3 for maximum output, at all times keeping the signal input as low as possible consistent with a reasonable

output meter reading.

Transfer signal to grid of V3 and repeat tuning procedure with i.f.t.2 finally feeding the signal to V2 and peaking i.f.t.l. Without changing the frequency of the input signal on 465kHz switch off its modulation, remove the short circuit from the b.f.o. coil L3 and the diode D2 and tune the core of the b.f.o. coil until a beat note is heard which should be



A close-up of the main tuning mechanism. Note cut-away dial plate to clear potentiometers and mounting bracket for VC2.

adjusted to zero-beat with the input signal.

The next step is to adjust the first oscillator for full coverage of the Top Band, i.e. 1.8 to 2.0MHz. Remove the short circuit from the coil L2 and feed in a modulated signal of 1.8MHz to the grid of the mixer valve V2 again shorting out the b.f.o. coil and the diode D2. With the main tuning capacitor VC2

near to maximum capacity adjust the core of L2 until the signal at 1.8MHz is heard. The oscillator itself should now be on 2265kHz which must be checked with a dip oscillator.

Turn the dial so that the capacitor is near minimum and feed in a signal at 2.0MHz and adjust trimmer TC1 until the signal is heard. These last two steps must be repeated until the required coverage is obtained.

RF Stage With the r.f. gain control about half way feed in a signal to the aerial socket at 1.9MHz and swing the p.a. tuning capacitor VCla-b remembering that this peaks both the p.a. circuit and the receiver mixer grid circuit. It will be found to peak the 1.9MHz signal at two points on the dial corresponding to these two circuits. Adjust the core of L1 until the two peaks coincide when VCl will be found to be near maximum capacity.

Q Multiplier The Q multiplier valve V8 can now be replaced. With the receiver working normally choose a quiet spot on the band with no signals and with the Q multiplier tuning control VC4 at mid point and switch S2 in the "peak" position tune the core of L7 until the background noise is at its lowest pitch. The selectivity control VR3 should be set at minimum.

If VR3 is now rotated a point will be reached when the stage will go into oscillation. On tuning in a signal the Q multiplier tuning control can be adjusted to peak the beat note at the same time increasing the selectivity control to just below the point of oscillation.

Without altering the main tuning dial any signal in the passband can be peaked, the maximum selectivity being just about all that any c.w. operator could desire.

With S2 in the "null" position interfering signals can be severely attenuated with the Q multiplier controls.

Transmitter Mixer Valves V5, V6 and V7 may now be replaced. Since the b.f.o. and first oscillator are now on their correct frequencies it is very likely that an indication of grid current will be shown on pressing the key. Switch S1 must be set to read grid current and the h.t. to the p.a. switched off.

The cores of the transmitter mixer and buffer amplifier coils L4 and L5 can now be adjusted to peak the grid current at the centre of the band and should reach around 3mA. Check and double check that the output is on Top Band using an

absorption wavemeter.

A dummy load carbon resistor of between 50 and 70 ohms should now be connected to the aerial socket. This resistor should have a power rating of at least 5 watts and may be made up of several higher value resistors in parallel but they must be of carbon and can be mounted on a coaxial plug for convenience.

Turn the p.a. loading capacitor VC3 to maximum and peak signals with the p.a. tuning control. On pressing the key the anode current will be about 45mA and the p.a. tuning should be quickly tuned for a dip in anode current to about 20mA. Decrease the value of the loading capacitor and re-dip the tuning. Repeat this until the dipped value of the anode current is about 35mA. This represents an input of about 10W, the legal maximum on Top Band. Check again that the output is on the correct frequency using the absorption wavemeter.

TRANSISTOR RADIOS

TO BUILD YOURSELF

Backed by after sales service

NEW! roamer eight mk 1 WITH VARIABLE TONE CONTROL

7 Tunable Wavebands: Medium Wave 1, Medium Wave 2, Long Wave, 8W1, 8W2, 8W3 and Trawler Band. Built in Ferrite Rod Aerial for Medium and Long Waves. 4 section 24' retractable chrome plateu Telescopic aerial for Short Waves for maximum performance. Push pull output using 600 mW transistors. Socket for car aerial. Tape record socket. Selectivity switch, Switched earpiece socket complete with earpiece for private listening. Eight transistors plus 3 diodes. Famous make 7in. x 4in. Speaker. Air spaced ganged tuning condenser. On/Off switch volume control. Wave change switch and tuning control. Attractive case in rich chestnut shade with gold blocking. Size 9 x 7 x 4in. approx. Easy to follow instructions and diagrams make the Roamer Eight a pleasure to build.

Total building tosts

16.98

Parts Price List and Easy Build Plans 25p (5/-) (FREE with parts).



roamer seven mk IV

SEVEN FULLY TUNABLE WAVE-BANDS—MWI, MW2, LW, SW1, SW2, SW3 and Trawler Band. Extra Medium waveband provides easier tuning of Radio Luxembourg, etc. Built in ferrite rod aerial for Medium and Long Waves. Retractable 4 section 24in. chrome plated telescopic aerial for peak Short Wave listening. Socket for Car Aerial. Powerful pushpull output. Seven transistors and two diodes including Micro-Alloy R.F. Transistors. Famous make 7 x 4in. P.M. speaker, Air spaced ganged tuning condenser. Volume/on/off control, wave change switches and tuning control. Attractive case with carrying handle. Size 9 x 7 x 4in. approx. Easy to follow instructions and diagrams make the Roamer 7 a pleasure to build. Parts price list and easy build plans 15p (3/-) (FREE with parts). Personal Earplece with switched socket for private listening, 25p (5/-) extra. SEVEN FULLY TUNABLE WAVE-

Total building costs £5.98 P. & P. & P.

Overseas P. & P. 85p (17/-)

NEW!

trans eight

SIX WAVEBAND PORTABLE WITH 3in. SPEAKER

Attractive case in black with red grille and black knobs and dial with spun brass inserts. Size 9 x 5½ x 2½ in. approx.

Tunable on Medium and Long Waves, three Short Waves and Trawler Band. Sensitive ferrite rod aerial for M.W. and L.W. Telescopic aerial for Short Waves. Eight improved type transistors plus 3 diodes. Push pull output. Battery economiser switch for extended battery life. Ample power to drive a larger speaker. Parts price list and easy build plans 25p (5/-) (PREE with parts). Earpiace with switched socket for private listening 25p (5/-) extra.

Total building costs £4.48 (£4.9.7) P. & P. 28p (5/7)

Overseas P. & P. 65p (13/-)

pocket five

MEDIUM WAVE, LONG WAVE AND TRAWLER BAND PORTABLE WITH SPEAKER

Attractive black and gold case. Size 5½ x 1½ x 3½in. Tunable over both Medium and Long Waves with extended M.W. band for easier tuning of Luxembourg, etc. 7 stages—5 transistors and 2 diodes, supersensitive ferrite rod aerial, fine tone moving coll speaker. Easy build plans and parts price list Sp (1/7) (PREE with parts).



Total building costs £2.23 Overseas P. & P. 50p (10/-)

transona five

MEDIUM WAVE, LONG WAVE AND TRAWLER BAND PORTABLE WITH SPEAKER

Attractive case with red speaker grille. Size 6½ x 4½ x 1½in. 7 stage—5 transistors and 2 diodes, ferrite rod aerial, tuning condenser, volume control, fine tone nuoving coil speaker. Easy build plans and parts price list 8p (1/7) (FREE with parts).

Total building costs




£2.38 (\$2.7.7)
P. & P. 19p (3/9)
Overseas P. & P. 50p (10/-)

IMPROVED MODEL!

roamer six

SIX WAVEBAND PORTABLE WITH 3in. SPEAKER

Attractive black case with red grille and black knobs and dial with spun brass inserts. Size 9 + 5½ + 2½in. approx. Tunable on Medium and Long Waves, two Short Waves, Trawler Band plus an extra M.W. band for easier tuning of Luxembourg, etc. Sensitive band for easier tuning of Luxembourg, etc. Sensitive ferrite rod aerial and latest telescopic aerial for Short Waves. Improved circuit, 8 stages—6 tran-slators and 2 diodes including Micro-Ailoy R.F. Transistors, etc. Easy build plans and parts price list 10p (2/-) (FREE with parts).



Total building costs (£3.19.7) Overseas P. & P. 65p (13/-)

* Callers side entrance Stylo Shoe Shop

* Open 10-1, 2.30-4.30 Mon.-Fri. 9-12 Sat.

RADIO EXCHANGE CO

6	HIGH STREET, B	EDFO	RD.	Tel. 0234	5236	7
1	enclose £	please :	send ite	ms marked		
	ROAMER EIGHT		ROAM	ER SEVEN		
	TRANSONA FIVE		TRANS	SEIGHT		
	POCKET FIVE		ROAM	ER SIX		
P	arts price list and pla	ans for	/4000/	**********************	************	
N	ame		6 h B de de na majo de marenes a sepera se p	574174242+12426 18444 448mv4+4	*******	
Α	ddress	*************	D \$ \$ \$ \$ \$ \$ \$ \$ \$ \$ \$ \$ \$ \$ \$ \$ \$ \$ \$	>2000 T0 270 VI > 000 Ld 0 Z0 d0 LB 0 Ld I	441414444	week
					PW.28	

SOLE AGENTS FOR SOLID STATES DEVICES INC., (USA). IN U.K.


TRANSISTORS NKT274 20p NKT275 20p NKT281 271p NKT401 871p NKT402 90p NKT403 75p NKT404 621p NKT406 621p NKT406 621p NKT451 621p NKT452 621p NKT452 621p NKT452 821p NKT613F 831p NKT613F 831p NKT613F 830p 40309 40310 40311 40312 2N3408-2N3404-2N3405-2N3414-2N3415-2N3416-2N3417-0N5570 2G302 2G303 20p 221p 221p 371p 371p £1.25 20306 20308 20309 421p 30p 15p 20p 221p 221p 20p 25p 121p 15p 40314 40320 40323 40324 40326 40329 40344 20371 2N3417 2N3570 2N3572 2N3606 2N3606 2N3607 2N3702 2N3704 2N3704 2N3706 2N3707 2N3707 2G374 97 p 27 p 27 p 27 p 22 p 12 p 2N404 40347 40348 #0360 #0361 #0361 #0362 #0362 #0370 #04066 #04067 #0408 #04167 #0408 #04167 #0408 #04167 #0408 #04167 #0408 #04167 #0408 #04167 #0408 #04167 #0408 #04167 #041267 #041 2N3703 124p 2N3704 174p 2N3705 15p 2N3706 15p 2N3706 124p 2N3707 15p 2N3707 12p 2N3708 09p 2N3709 10p 2N3710 11p 2N3711 12p 2N3715 £2.22 2N3716 £2.93 2N3716 £2.95 2N3716 £2.95 2N3716 £2.95 2N3716 £2.95 2N3716 £2.95 2N3716 £2.95 2N3819 25p 2N3854 £74p 2N3854 £74p 2N3856 20p 2N3856 20p 2N3856 20p 2N3856 20p 2N3856 20p 2N3856 21.50 2N3857 40p 2N3858 £1.50 2N3858 £1.50 2N3858 £1.50 2N3858 £1.50 2N3859 274p 2N3859 274p 2N3859 274p 2N3859 274p 2N3859 21.50 2N705A 2N708 2N7709 62 p 2N7718 25 p 2N7718 25 p 2N726 30 p 2N727 30 p 2N727 30 p 2N914 17 p 2N918 30 p 2N929 22 p 2N1090 22 p 2N1006 25 p NKT781 300 NKT10419 300 NKT10439 874p NKT10519 324p NKT20329 471p NKT20839 NKT80111 771p NKT80111 NKT80112 971p NKT80113 £1.12 NKT80211 921p NKT80212 2 92}p NKT80213 92}p NKT80214 92}p NKT80215 92½p NKT80216 921p 75p 50p OC20 75p OC22 50p OC23 50p OC24 50p OC25 424p OC26 424p OC26 624p OC26 624p OC26 624p OC35 50p OC35 50p OC35 50p OC35 50p OC35 50p OC35 124p OC42 25p OC44 20p OC45 124p OC45 124p OC70 15p OC70 15p OC71 124p OC72 124p OC72 124p OC75 224p OC76 224p OC76 224p OC77 30p OC81 20p OC81 22p OC81 22p OC81 22p OC81 22p OC91 42p OC203 424p OC170 30p OC171 30p OC171 30p OC171 30p OC171 30p OC200 474p OC200 474p OC200 424p OC201 424p OC20 2N2222 30p 2N2287 #1-07-p 2N2297 30p 2N2368 17-p 2N2369 17-p 2N2369 17-p 2N2410 42-p 2N2444 32-p 2N2484 32-p 2N2484 32-p 3 27½p 2N-5172 4 32½p 2N-5174 52½p 2N-5174 52½p 2N-5174 52½p 2N-5174 52½p 2N-5174 52½p 2N-5174 52½p 2N-5176 14 30p 2N-5224 52½p 2N-5245 2N2483 2N2484 2N2539 2N2540 271p BFY21 40 BFY24 A 371p BFY26 821p BFY26 20p BFY30 55p BFY41 55p BFY43 371p BFY50 171p BFY50 171p BFY50 171p BFY50 171p BFY56 171p BFY76 20p BFY76 171p BFY76 20p BFY77 621p BFY90 15p BFY90 15p BFW58 B 14p BFW58 B 14p BFW58 C 15p BFW59 15p 29-00 BC148 50p BC149 25p BC167 225p BC167 225p BC168 271p BC168 771p BC1681 771p BC1681 771p BC1681 771p BC1681 771p BC1681 771p BC1682 771p BC1692 771p BC1692 771p BC172 55p BC172 55p BC172 BC167 BC168B BC168C BC169B BC169C 2 watt 10%, 6p. stock. Please enquire. Post & Packing 10p per order. Europe 25p. Commonwealth (Air) 65p (MIN.)

PANEL METERS 38 Series—FACE SIZE 42 × 42mm. All prices for 1-9 pieces. All meters									
D.C. 50 Microamp \$1.871	50 Milliamp \$1-25 100 21-25								
100 £1.75 200 £1.621 500 £1.371	500 ,, £1-25 1 Amp £1-25								
50-0-50 ,, £1-75	5 £1-25								
500-0-500 ,, £1-25	20 ,, £1-25								
5 , £1.25	300 , £1.25 500 , £1.25								
	ECTIFIERS								
PIV 50 100 200 40	0 600 800 1000 1200								
	p — 80p — —								
6A — 25p 80 10A — 52}p 57}p 65	p 77}p 86}p 97±p £1-25								
17A — 57{p 62}p 77 *5 amp only. 1 amp are plastic enc	ip 90p 97 p £1-20 £1-57; apsulation.								
DIODES & F	RECTIFIERS								
IN914 074p AAZ17 124p IN916 074p BA100 15p	BY100 174p OA9 10p BY103 224p OA47 074p								
IN4007 22jp BA102 22jp IS44 10p BA110 32jp	BY122 374p OA70 074p BY124 15p OA73 10p								
IS113 15p BA115 07ip IS120 15p BA141 32ip	BY126 15p OA79 09p BY127 17p OA81 07p								
18121 171p BA142 821p 18130 121p BA144 121p	BY164 57 p OA65 07 p BYX10 22 p OA90 07 p								
IS131 12ip BA145 20p IS132 15p BA154 12ip	BYZ10 35p OA91 071p BYZ11 221p OA95 071p								
IS940 07†p BAX13 12†p AA119 10p BAX16 12†p	BYZ12 30p OA200 10p BYZ13 25p OA202 10p								
AA129 10p BAY18 174p AAZ13 10p BAY31 074p	FST3/4 22 p OA5 17 p								
AAZ15 12}p BAY38 12}p	OA10 22jp								
MAINS TRANSFORMERS									
1 amp Charger. Sec. 9-3-5-9-18V 2 amp Charger. Sec. 9-3-5-9-18V 1 amp (Douglas) MT103 Sec. tapping	#1-27+								
2 amp (Douglas) MT 104 Sec. (apping	zs from 6V to 50V 22-124								
Post and packing 224p on all Transfor 5 amp (Douglas) MT107 Sec. tapping Post and packing 374p	s from 6V to 50V								
Various other Dougles Transformers	ranging from ‡A to 5A in stock.								
TRIACS									
8C41A 6 amp 100V	£1-10								
8C41D 6 amp 400V	£2.08								
40430 TO-66 6 amp 400V	81-45 97-10								
40486 TO-5 med. 6 amp 400V . Economy Range Triacs	95р								
TC4/10 (Pressfit) 4 amp 100 PIV . TC4/20 (Pressfit) 4 amp 200 PIV .	859								
TC4/40 (Pressfit) 4 amp 400 PIV . ST2 DIAC .	9719								
SCOTCH CASSETTES C-60 891p									
NORMAL PRICE 894 SCOTCH Sin TRIPLE PLAY 6001t	p. OUR PRICE 60p								
NORMAL PRICE 21-5									
PLEASE NOTE: LARGE RANGE (BEND 5p FOR PRICE LIST	OF LUS NOW IN STUCK, PLEASE								
THYRISTORS	CAPACITORS								
PIV 50 100 200 300 400 1A 25p 27ip 87ip 40p 47ip	A large and comprehensive range available: Electrolytic,								
4A 47½p 55p 57½p — 77½p 5A — 55p 65p — 75p	Polyester, Ceramic, Poly- styrene, Bilver Mica, Tantalum,								
7A — 55p 65p — 97łp TIC47 0.6 amp. 200 PIV 55p.	Trimmers, Tuners. Examples:								
Also 12 amp. 100 PIV 75p 2N3525 at \$1.27ip	2,000mF 25V, 42ip Most 2,500mF 50V, 67ip Mullard								
VEROBOARD	2,500mF 50V, 67;p Mullard 3,000mF 25V, 52;p Electrolytics 5,000mF 50V, 97;p in stock								
21 × 31 in Matrix Matrix 21 × 31 in 17 p 20p	WIRE-WOUND RESISTORS								
21 × 5in 21p 24p 32 × 32in 21p 24p	2.5 wait 5% (up to 270 ohms only). 74p								
31 × 5in 27 p 27 p 5 × 17in (Plain) 85u —	5 watts 5% (up to 8-2kΩ only), 10p 10 watt 5% (up to 25kΩ only),								
Vero Pins (Bag of 50) 25p (Bag of 100) 40p	12}p								
Vero Cutter 45p Pin Insertion Tools (·1 and ·15	POTENTIOMETERS Carbon:								
matrix) at 55p.	Log. and Lin., less switch, 16p. Log. and Lin., with switch, 25p.								
HEAT SINKS	Wire-wound Pots (3W), 321p. Twin Ganged Stereo Pots, Log.								
TO-3 Trans., 47*p. 4-8 × 2 × 1in Finned, for One TO-3 Trans.,	and Lin., 42†p.								
TO-3 Trans., 47‡p. 4-6 × 2 × 1in Finned, for One TO-3 Trans., 22‡p. For SO-1, 2‡p. For TO-5, 5p Finned. For TO-18, 5p Finned. For TO-18, 1/- Finned.	PRESETS (CARBON) 0.1 Watt 5p								
RESISTORS	0.2 Watt 6p 0.3 Watt 7ip								
Carbon Film watt 5%, 1p.	THERMISTORS								
1 watt 5%, 14n.	R53 (STC) 21-274 VA3705 874p								
watt 5%, 2p. 1 watt 10%, 2pp.	K151 (1k) 121p								

Tel. 01-452 0161/2/3 A. MARSHALL & SON Telex 21492 28 CRICKLEWOOD BROADWAY, LONDON, N.W.2

Send 5p for new Comprehensive Semi-conductor and I.C. list (24 pages). CALLERS WELCOME

HRS, 9-5.30 Mon-Sat Thurs 9-1



Below-chassis view of transceiver. The main components may be identified by referring to Fig. 5. Part One. The inner edges of the boards are supported by the aluminium bracket running vertically downwards in the centre of the chassis.

If the receiver only is required there is no reason why this part of the transceiver should not form a project on its own. In this case the cathode returns of the r.f. stages should be returned to earth and the p.a. coil L6 replaced by a Denco Range 3 aerial coil.

The transmitter portion of

The transmitter portion of the transceiver can be utilised on its own by feeding outputs from the first oscillator and the b.f.o. of a Top Band receiver into the transmitter mixer valve V5. Remember that any interference with these oscillators will affect their calibration. Other arrangements would have to be made for the changeover from receiver to transmit.

Although a higher voltage on the p.a. would be desir-

able from the point of view of efficiency by using a capacity input filter in the power supply it was decided to stick to choke input for the better voltage regulation that it provides.

The importance of using a calibrated absorption wavemeter for checking the transmitter output cannot be too highly stressed. It must be remembered that the r.f output indicator will respond to any r.f. output including any spurii which may occur during alignment.

If it is found that the dip in the anode current on transmit does not quite coincide with the position of the p.a. tuning for maximum signals on receive, the transmitter should be carefully tuned and signals then peaked by adjusting the core of the receiver mixer coil L1. This should be done around 1.9MHz when it will be found that the alignment will hold over the whole band.

Once the transceiver has been aligned and the output frequency checked and found correct the r.f. output indicator can be used for tuning up the transmitter.

Final Alignment When the transceiver is working properly in all respects the whole alignment procedure should be repeated and although this may sound quite formidable in fact it takes only a few minutes.

In particular the tuning of i.f.t.1 will have been upset by the addition of the Q multiplier stage.

NOTES

As the finished chassis is a close fit in the cabinet the flanges on the sides of the cabinet must be cut away to provide clearance.

Holes are cut in the back of the cabinet, one to clear the power lead octal plug and the other for the co-axial aerial socket. Chassis cutters of 1½in. and 34in. respectively were used for this purpose.

Aluminium angle trim was glued to the bottom front edge of the transceiver cabinet and the power supply cabinet, as a finishing touch, as well as to lift up the fronts of the units from the table. Conventional rubber or plastic feet can also be used to achieve the same effect.

Letraset was used to make up labels for identifying the various panel controls, switches etc.

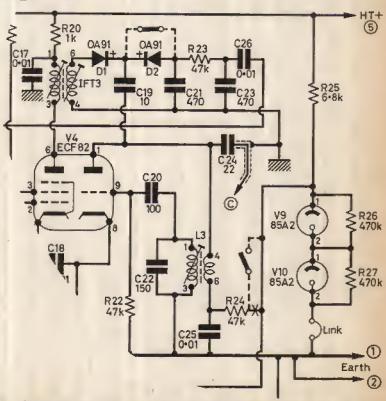


Fig. 8. Modification for reception of a.m. signals. One pole of a slide switch shorts out diode D2, the other pole opens the h.t. feed to the b.f.o., V4. Existing feed to b.f.o. must be broken at point X.

MODIFICATIONS

Since completing the transceiver the following modifications have been made to improve its versatility.


AM Reception As it stands the transceiver can be used to receive a.m. signals by tuning the carrier to zero-beat. This is not entirely satisfactory so a double-pole changeover slide switch was fitted to the panel. One pole is wired in series with the h.t. line to the b.f.o. and the other is wired across the product detector diode D2 which is shorted out on a.m. Thus on a.m. the b.f.o. is off and D1 becomes a normal diode detector, Fig. 8.

AM Transmission In order to be able to use a.m. telephony an open circuit jack socket was fitted to the back panel of the power supply unit and connected in parallel with the transmitter h.t. supply switch S2.


With the switch open the output of a small modulator can be plugged into the socket and the transmitter adjusted for proper modulation in the usual way.

When receiving a.m. signals the Q multiplier selectivity control may need backing off to obtain adequate bandwidth for reasonable speech quality.

It is important to note that when transmitting in the a.m. mode the b.f.o. must be on. The slide switch, mentioned above, must be moved to the "on" or "c.w." position before pressing the key to transmit.



MAXWELL



"It's the man from the G.P.O. about your party-political broadcast"

THE

MW COLUMN

HERESTROTTE DIE STANDEN SEUDE DE LEGEN HERDE DIE GEGEN FORMEN DE STEUT HER DIE DIE DE LEGEN DE DE DOOR HERDE DE LEGEN DE DE LEGEN DE LEGEN

ENTRAL USSR and its Asiatic Republics to the south are usually neglected by the medium wave enthusiast. Local broadcasting in this area is on European frequencies and since the time zones are ahead of GMT, the majority of stations will have signed off before interference from Western Europe subsides for the night. Although there are a few all-nighters to be heard the best time for DX is at sign on, which occurs between 0100hrs and 0300hrs GMT. Saturday night is unfavourable owing to the extended schedules of many Europeans. Harold Emblem of Mirfield, Yorkshire, has been DXing this region and reports reception of Gorki on 827kHz; Simferpol Crimea 1313kHz (which was heard behind Stavanger at 1800hrs); Kharkov 1322kHz at 0240hrs; Saransk 1061kHz. DX logged recently by the writer includes Murmansk Lapland 656kHz at 2330hrs GMT; Ufa Bashkir 692kHz at 0106hrs; Kuybyshev 809kHz at 0140hrs; Garm Tadzhikistan 980kHz at 0050hrs; Baku Azerbaijan 1016kHz at 0130hrs. Those heard signing on at 0200hrs GMT were Yerevan Armenia 863kHz; Stavropol Caucuses 881kHz and Tbilisi Georgia 1043kHz. Others logged later in the night are Astrakhan 791kHz at 0206hrs; Markhagkala Dagestan 917kHz at 0205hrs; Tashkent Uzbekistan 1025kHz at 0230hrs. From nearby Iran, Tabriz 645kHz is often strong when it signs on at 0228hrs with a haunting Iranian melody played on a vibraphone, followed by a 3-pip time signal and the call 'Radio Iran.'

Identification can sometimes be a problem with USSR stations. Those that do identify locally use the word Govarit if in Russian, Geplevar in Turkmenian, Danishir in Azerbaijanian, Khosum in Armenian followed in each case by the place name. Radio Tashkent identifies in Uzbek with Tashkentdan Gapiramis. Harold points out that the BBC transmissions in Russian on 809kHz might be mistaken for Kuybyshev, but USSR stations usually transmit the 'Midnight in Moscow' interval signal two minutes before the hour or half hour, followed by a 6-pip time signal, while many carry the 'Programma Mayak' which is mentioned in the identification. Sometimes a station broadcasts on one of the Tropical Bands as well as on the MWs. The writer has checked Ashkhabad 200kHz on the long waves against Ashkhabad 4825kHz on the 60 metre band and found the same local programme on each frequency.

Medium wave stations in the Caribbean are often prominent at this time of year. Listen between midnight and 0100hrs GMT for JBC 750kHz Point Galina, Jamaica; ZFY 760kHz Georgetown, Guyana; 4VEC 830kHz Cap Haitien, Haiti, in French; Radio Belize 834kHz in British Honduras; Radio Caribbean 840kHz in St. Lucia in French; WBMJ 1190kHz San Juan, Puerto Rico in English, ZBM1 1235kHz Hamilton, Bermuda; PJD2 1295kHz St. Martin in Dutch and English; Martinique 1310kHz in French.

"READ PEOPLE'S MINDS"-TEST THEIR NERVES -BEAT THEM AT CARDS-TEST THEIR MEN-TAL ABILITY, ETC. WITH THIS ASTONISHING




ELECTRONIC BRAIN-BOX

If you've seen a giant computer on show at an electronics exhibition, you will have seen people of all ages queueing to pit their abilities against the glant electronic brain. There is a tremendous fascination that attracts ordinary people and professional engineers alike to electronic games of skill, chance and mystery. With this "Brain-

of skill, chance and injectery. With this "Brain-box" you will be able to perform mind-boggling feats. THE MIND READING DEVICE will make people swear you have "telepathic" powers. THE AMAZING CARD TRICK UNIT completely mystifles and battles from one to six people. Four correctly "guess" the two circle each person with lowest number of fail signals.) Can be adjusted from the scalest to strongest person. THE ELECTRONIC MAZE tests the mental ability of the player because it uses psychology with an electronic twist to it. You can change the maze pathways in seconds to prevent the maze becoming too stale after lots of use. Completely safe and footproof. Size 18" v 12" v 6" (Max.). You can play all these games and more beside after building the "Brain box". WE GUARANTEE THAT ANYONE FROM NINE TO NINETY CAN EASILY ASSEMBLE ALL THESE PROJECTS IN UNDER ONE HOUR! You can't go wrong, no soldering, you get pictorial, easy as a.b.c. step-by-step simple instructions. ONLY \$2.87 (57/6) + 33p (6/6) for all parts including chassis, switches, stylus, signalling lights, wire, nurs, screws etc. etc. Uses standard battery. Presentation Box 37p (7/6) extra as illus, if read. (PARTS AVAILABLE SEPARATELY) FULL OPERATING DIRECTIONS WITH EACH OF THE PROJECTS.

EAVESDROP ON THE EXCITING WORLD OF AIRCRAFT COM-**MUNICATIONS-JUST OUT** V.H.F. AIRCRAFT BAND CONVERTER



Many thousands of v.h.l. Aircraft Band Converters now selling in U.S.A. Listen in to AIRLINES, PRIVATE PLANES, JETPLANES, Eavesdrop on exciting crosstalk between pilots, ground approach, ground control, airport tower. Hear for yourself the disciplined voices hiding tenseness on talk downs, Be with them when they have to take nerve ripping decisions in emergencies.—Tune into the international distress frequency. Covers the aircraft frequency band including HEATHROW, GATWICK, LUTON, RINGWAY, PRESTWICK ETC., ETC. CLEAR AS A BELL, This fantastic fully transistorised instrument can be built by anyone nine to ninety in under no hours. (Our design team built four—everyone worked first time). No knowledge of radio or electronics required. No soldering accessary, Fully illustrated simply worded instructions take you step-by-step. Uses standard PPS battery. Size only 42° x 3° x 12°. All you do is extend reducting place close to any ordinary medium-wave radiactive they portables) NO CONNECTIONS WHATEVER NEEDED, Use indoors are outdoors. THERE WILL BE ENORMOUS DEMAND FOR THIS NEW DESIGN. SEND NOW. ONLY 2337 (47/6) + 23p (4/6) for all parts, including case, nuts, screws, wire, etc. etc. (parts available separately).

AMAZING TRANSISTORIZED CIGARETTE RADIO

Yes, a perfectly ordinary packet of cigarettes! But watch your friends astonishment on hearing its range of stations loud and clear, Holds 10 PRICE cigarettes yet conceals sensitive, fully transistorised circuit (including tiny battery). A young boy can assemble it in under 2 hours. No soldering, Only 16 connections to make. ALL PARTS including semi-conductors. Simple as ABC Illustrated Plans, etc. ONLY £1-47 (29/6) + 13p (2/6) p. & p. Parts available separately.

TOTAL



SHORTWAVE TRANSISTOR

Can be built in one evening

At last! After trying countless circuits searching for easy build, work first-time abort waver. Giving advanced world-wide performance, we chose this 'Sky Roma'. Anyone from 9 years up can follow the step-by-step, easy-as-ABC, fully illustrated instructions. (We built ten propotypes and every one worked first time) no soldering necessary, 76 stations logged on rod aerial in 30 mins.—Russia, Africa, USA, Switzerland, etc. Experience thrills of world wide news, sport, music, etc. Exvestop on unusual broadcasts, Uses PPS battery. Transistorised (no valves!). Size only 3° x 43° x 15°. As tremendous demand anticipated price held to only 22.25 (45)-3 + 17p (3/6) p. & p. for all parts incl. Cabinet, screws, instr. etc. (Parts available separately).

REAL WORKING ELECTRONIC ORGAN



Don't confuse with ordinary electric organs that timply bloss air over mouth-organ type reeds etc. Eight months were spent in creating and testing this superb, revolutionary electronic organ. Fully transistorized—no valves. Proper self-contained organ. Fully transistorized here. Play tots and lots of similar tunes on this real tange System. Proper self-contained organ. Fully thing, it measures 13\frac{1}{2}\times 10\times 12\times 12\time

RADIO FOR BEDROOM OR OFFICE UNIOUE

No batteries, no electricity, never wears out

Tune is your favourite programmes or the news, or sports in the Officer or in your bedroom, Uses sensitive, germanium diode originally evolved from Wartime radar. Never buy a battery. Never use electricity. Never replace. Covers all medium waves. Clear beautiful tone. Size 44" x24" x18" in beautiful case. ONLY 7. CONNECTIONS AND IT'S WORKING. No soldering necessary. CAN BE BUILT ALMOST BLINDFOLD IN UNDER 15 MINUTES: 1deal for absolute beginner from 8 years of age upwards.

SPECIAL PRICE TO CLEAR STOCKS OF COMPONENTS, ONLY 979 (19/6) + 13p (2/6) p. & p. for all parts including beautiful case. Germanium semiconductor, tuning condenser, personal phone, wire, nuts, screws. SIMPLE AS A.B.C. INSTRUCTIONS. (Parts available separately).



FIND BURIED TREASURE! TREASURE LOCATOR FULLY TRANSISTORIZED

NOW IT'S HERE AT LAST, after experimenting for four and a half months with a multitude of different circuits and carrying out actual field tests with prototypes, our design team have come up with this real winner. This fully portable transistorized metal found of detects and tracks down buried metal objects—it signals exact location with found audible sound (no phones used)—uses any transistor radio which citips inside—no connections needed-rines inside—no connections needed-rines inside—no connections needed-rines. JEWELLERY, KEYS, WAR SOUVENIRS, ARCHAEOLOGICAL PIECES, METALLIC ORE, NUGGETS ETC. ETC. Outdoors or indoors, Extremedy sensitive, will signal presence of certain objects buried several feet below ground! No knowledge of radio or electronics required. Can be built welk was in one short evening by anybody from ular years of age upwards, with the wonderfully clear, easy to follow, step-by-step, fully illustrated instructions—it really is easy as A.B.C. Fully transistorized—no valves, Uses standard PP3 battery. No soldering necessary. Size of detector head 134° x 10° x 24° Great demand expected at this remarkably low

bead 134° x 10° x 24° Great demand expected at this remarkably low price—ORDER WHILE PRESENT STOCKS LAST. All parts including letector head case, nuts. Structions etc. etc ONLY £2.37 (476) — 23p (4/6) p. & p. (Telescopic handle as illustrated £1.75 (35) extra). Parts available separately. Made up looks worth £15!

MAKE 5 PROJECTS INCLUDING 3 TRANSISTOR LOUDSPEAKER RADIO



BUILDING £1.97

Amazing Radio Construction set l Become a radio expert for 21.97 (39/6). A complete Home Radio Course, No experience needed. Parts including simple instructions for each Hipstrated design. Step-by-step plans, all Transistors, toudspeaker. personal

phone, knobs, serews, ere., all you need. Presentation Box 37p (7/ii) extra as illus, if required (extra parts available separately). Send only \$1.97 (39/6) + 23p (4/6) p. & p.

EXAMINE AT HOME FOR 7 DAYS. YOUR MONEY REFUNDED IN FULL IF NOT 100% DELIGHTED.

8 Westbourne Grove, London W.2.
(Nr Bayswater & Queensway Tubes, I minute ABC Ginema)
Callers Welcome 9 a.m.-6 p.m. inc. Saturday CONCORD ELECTRONICS LTD (Dept. PW18)

TRANSISTORS, ZENER DIODES etc. **Fully guaranteed** ORS, ZENER DIODES etc. | OC200 | 37p | 2N3054 | 95p | AD149 | 55p | BYZ13 | 20p | | OC201 | 47p | 2N3055 | 75p | AD181 | 35p | BYZ16 | 62p | | OC206 | 50p | 2N373021-25p | AD181 | 35p | BYZ16 | 62p | | OC206 | 50p | 2N373021-25p | AD182 | 35p | BYZ16 | 62p | | IN21 | 17p | 2N373121-25p | AF118 | 32p | CR81/20 | 37p | | IN21B | 25p | 2N510922-05p | AF127 | 17p | CR81/30 | 32p | | IN21B | 25p | 2N510922-05p | AF127 | 17p | CR81/30 | 32p | | IN21B | 25p | 2N510922-05p | AF127 | 17p | CR81/30 | 32p | | IN21 | 10p | S2303 | 50p | AF127 | 47p | CR81/30 | 32p | | IN70 | 7p | 3F100 | 67p | AF186 | 65p | CR83/20 | 37p | | IN70-72536p | 3FR5 | 32p | AFY1921-12p | CR83/20 | 37p | | IN70-72536p | 3FR5 | 32p | AFY1921-12p | CR83/20 | 37p | | IN70-72536p | 3FR5 | 32p | AFY1921-12p | CR83/20 | 37p | | IN321A 21-05 | 3N149 | 95p | ASY26 | 27p | CR83/20 | 37p | | IN321A 21-05 | 3N154 | 90p | BAW19 | 27p | CR83/30 | 42p | | IZMT5 | 35p | 3N159 | 21-45p | BC107 | 15p | GET115 | 45p | | IZMT5 | 35p | 3N159 | 21-45p | BC113 | 30p | GET115 | 45p | | IZMT6 | 32p | 6FR5 | 45p | BC103 | 15p | GET115 | 45p | | IZMT6 | 32p | 6FR5 | 45p | BC113 | 30p | GET116 | 45p | | IZMT6 | 32p | 40668 | 21-45p | BF113 | 30p | GET116 | 45p | | 2G335 | 51p | 40668 | 21-45p | BF113 | 30p | SD182 | 31p | | 2N1304 | 25p | AC127 | 21p | BSO5 | 27p | SD188 | 32p | | 2N1307 | 25p | AC126 | 21p | BSO5 | 27p | SD188 | 32p | | 2N1307 | 25p | AC127 | 21p | BSO5 | 27p | SD188 | 46p | | 2N13053 | 25p | AC127 | 21p | BSO5 | 27p | Zener dlodes | | 17p | 28p | 28p | 27p | 28p | 27p | 28p | 27p | | 2N3053 | 25p | AC128 | 20p | BS | 45p | 28p | 27p | | 48p | 48p | UC28 | 60p | 54WA | 70p | 2759 | 41-45p | | 48p | 48p | UC28 | 60p | 54WA | 70p | 2759 | 41-45p | | 48p | 48p | UC28 | 60p | 54WA | 70p | 2759 | 41-45p | | 48p | 48p | UC28 | 60p | 54WA | 70p | 2759 | 41-45p | | 48p | 48p | UC28 | 60p | 64WA | 35p | 28004 | 41-45p | | 48p | 48p | UC48 | 60p | 54WA | 70p | 2759 | 41-45p | | 48p | 48p | UC48 | 60p | 54WA | 70p | 2759 | 41-45p | | 48p | 48p | UC48 | 60p | 54WA | | SPECIAL | OC26 | S7p | OC200 | OFFER | OC26 | 25p | OC201 | OC28 | 62p | OC201 | OC29 | 62p | OC206 | OC29 | 62p | IN21 | OC35 | 12p | OC35 | 50p | IN21 | OC30 | OC35 | 42p | IN25 | OC30 | OC44 | 20p | IN21 | OC31 | 10p | OC45 | 12p | IN70 | OC31 | 10p | OC45 | 12p | IN70 | OC31 | 10p | OC45 | 12p | IN70 | OC31 | 10p | OC70 | 12p | IN702-725 | OC34 | 10p | OC71 | 15p | IN702-725 | OC34 | 10p | OC71 | 15p | IN702-725 | OC39 | 10p | OC71 | 15p | IN702-725 | OC39 | 10p | OC3 | 30p | IN321A | OC39 | 10p | OC81 | 30p | IN321A | OC300 | 50p | OC81 | 30p | IZMT5 | OC300 | 55p | OC81 | 30p | IZMT5 | OC300 | 55p | OC81 | 30p | IZMT5 | OC300 | 55p | OC82 | 30p | IZMT5 | OC300 | 55p | OC82 | 30p | IZMT5 | OC300 | 50p | OC82 | 30p | IZMT5 | OC300 | 50p | OC82 | 30p | IZMT5 | OC300 | 50p | OC82 | 30p | IZMT5 | OC300 | 50p | OC82 | 30p | IZMT5 | OC300 | 50p | OC82 | 30p | IZMT5 | OC300 | 50p | OC82 | 30p | IZMT5 | OC300 | 50p | OC82 | 30p | IZMT5 | OC300 | 50p | OC82 | 30p | IZMT5 | OC300 | 50p | OC82 | 30p | IZMT5 | OC300 | 50p | OC82 | 30p | IZMT5 | OC300 | 50p | OC82 | 30p | IZMT5 | OC300 | 50p | OC82 | 30p | IZMT5 | OC300 | 50p | OC82 | 30p | IZMT5 | OC300 | 50p | OC82 | 30p | IZMT5 | OC300 | 50p | OC83 | 15p | 30p | 30p | OC300 | 50p | OC83 | 15p | 30p | 30p | OC300 | 50p | S0p | S0p | S0p | S0p | S0p | OC300 | 50p | S0p | S0p | S0p | S0p | S0p | OC300 | 50p | S0p | S0p | S0p | S0p | S0p | OC300 | 50p | S0p | S0p | S0p | S0p | S0p | S0p | OC300 | 50p | 50p | S0p | S0p | S0p | S0p | S0p | OC300 | 50p | 50p | S0p **ALL** valves Individually packed VALVES quaranteed 3V4 40p 12AX7 5B254M £1-80 12BA6 5B/255M 12BE6 £1-75 12BH7 5R4GY 52p 12C8 | Style="background-color: blue;" | Styl 955 956 957 991 1622 2051 5933 6057 6060 B12H £1-75p CY31 35p DAF96 38p 12BH7 17p 12C8 27p 12E1 85p 12K5 50p 12K7GT 33p 12K6GT 37p 12Q7GT 27p 12QGG 35p 1487 75p 19AQ3 38p 19AQ3 38-50p 19G6 \$1-00p 19H4 \$4-50p 20P4 87p 25L6GT 36p DAF96 DF96 5R4GY 5U4G 5V4G 5Y4G 5Y3GT 5Z4 5Z4GT 30p 85p 50p £1.12p 50p 50p DK96 DL92 DL94 DL96 70p 80p 20p 15p 57p 25p 32p 5Z4GT 6AB7 6AC7 6AH6 6AK5 6AK8 6AL5 6AL5W 6AM8 6AM8 6AN8 6AO5 6SC7 6SC7GT DM70 DM71 6064 6065 6080 £1.40p £1.40p £1.75p 15p 22p 50p 6146 8020 9001 9002 DY87 55p DY802 48p E88CC/01 £1-85p E180CC 45p E181CC 45p 10p 35p 15p 50p 80p 65p 36p 75p 80p 75p 83p 30C15 30C17 30C18 9003 9004 9006 12p 12p E182CC 21-15 EABCS0 32p EAF42 50p EB91 10p EBC31 50p EBC41 20p EBC61 20p EBF80 37p EBF83 30p EEF89 30p ECC81 20p E182CC 80p 30C18 75p 80p 30F6 75p 50p 30F6 75p 30F6 75p 30F612 92p 37p 30F613 46p 32p 30F114 771 35p 30F114 771 35p 30F114 851 32p 30F114 851 32p 30F114 851 32p 30F115 851 32p 30F116 851 32p 30F116 851 32p 30F12 80p 33p 30F12 80p 35p 30F12 80p 35p 30F13 80p 35p 30F13 80p 35p 30F14 85 23p 35L6GT 45 25p 35W4 22 25p 36C5 30 25p 50CD6G30 35p 72 50CD6G C.R. Tubes VCR97 68G7 VCR517C 25p ACY28 80p UCL83 80p UF89 28p UF89 20p UF89 55p UL41 £1 UL84 35p UU5 62p UV41 47p UY85 35p 6CD6 40p 6EA8 50p 6EA8 50p 6EB3 30p 6F33 35p 6H6M Cathode Ra QQVO3-16 QQVO6-40 \$4:25p QQVO6-46A \$4:25p QQVO6-46A QQVO6-46A \$4:25p \$6AU6 R17 \$40p \$6AY4 R19 \$37p \$TV280/80 \$29:00p \$8AX56T \$ 60p 6J4WA 50p 6J5 88p 6J5GT 33p 6J6 60p 6J7G 30p 6J7M 35p 8K6GT 68K7 68L7GT 68L7GT 68Q7 68Q7 68Q7GT 6V6GT 6X4 6X5G 6X5GT 6Y6G 6-30L2 6Z4 7B7 70p 6BW6 VCR817C 27-50p 5FP7 £1-32p 88D £9-00p 88J £9-00p 88L £9-00p Photo Tubes CMG25 6BW6 6BW7 6C4 6C4 6C6 6CH6 U801 UABC80 UAF42 UBC41 UBF80 UBF80 UBF89 UCC85 UCC85 80p 22p 65p 90p 85p 47p 25p 45p 60p 6J7G 25p Z900 30p 6J7M 40p H2 35p 6K6GT 40p H2 23p 6K7G 10p HS 35p 6K8G 20p H7 45p 6K8G 20p H7 45p 6K8G 30p H7 45p 6K8G 30p H7 45p 6K8G 30p H7 45p 4K8G 30p H7 45p 4K7 45p ECC81 22p 6CH6 25p U801 40p UABC8: 65p UAF42 27p UBC41 40p UBF80 22p UBF89 25p UCC85 55p UCF80 42p UCH81 33p UCH81 30p UCH82 53p 50p 40p 42p 35p 73p 68p ECC84 ECC84 ECC85 ECC86 9SIA 23-12p 6097C G30 217-50p \$1-50p \$00 \$1-50p \$00p \$25-00p \$00p \$25-00p ECC189 ECF80 ECF82 ECF80 ECF801 ECF802 £2 60p 35p 27p 27p 35p 330 MANY OTHERS IN STOCK include Cathode Ray Tubes and Special Values. U. P. & P. up to 50p 5p; to £1 10p; over £1 10p in £1, over £3 post free, C.O.D. 20p extra. ECH35 INTEGRATED CIRCUITS—MANY OTHERS IN STOCK RCA, CA 3005 wide band R.F. Ampt, 300mW diss £1-35 CA 3012 wide band ampl, 150m W diss £1-40 CA 3020 Audio power ampl. £1-37 CA 3036 Audio pre-ampl. £1-37 CA 3036 Audio pre-ampl. £1-37 CA 3036 Audio pre-ampl. £2-37 MIC 9005D Highspeed flip-flop £2-70 General Electric PA 230 £1-12; PA 234 £1; PA 237 £1-87 Mullard TAA 300 £1-97; TAA 320 57p 37p 52p 52p ECH42 ECH81 29/41ft. AERIALS each consisting of ten 3ft. zyitti. AERIALS each consisting of ten 3t. 3th. dis. tubular screw-in sections. 11ft. (6-section) whip aerial with adaptor to fit the 7th. rod, insulated base, stay plate and stay assemblies, pegs, reamer, hammer, etc. Absolutely brand new and complete ready to erect. In canvas bag £4. P. & P. 50p. METERS Full List of our very targe stock of meters on request. Colomor (Electronics) Ltd. 170 GOLDHAWK ROAD, LONDON W12. Tel: 01-743 0899 Open 9-12.30, 1.30-5.30 p.m. Thursday 9-1 p.m.



for today's MOST USEFUL

Many radio and electronic enthusiasts say that our catalogue is "priceless"! Be that as it may, we charge you only 63 pence. What is more the catalogue contains 6 vouchers, each worth 5 pence when used as indicated. And for good measure, we throw in a useful Bookmark giving electronic abbreviations and a 30-page Price Supplement. Why are you waiting? By the way, if it suits you to call at our shop you save yourself another 20 pence-

the post and packing costs.

Sixty-three pence E

POST THIS COUPON

with your cheque or P.O. for 63p

The price of 63p applies only to catalogues purchased by customers in the U.K. and to BFPO addresses.


	Please	write	Name	and	Address	ln	block	capitais.
Name		******				1		10

Address

HOME RADIO (Components) LTD. Dept. PW, 234-240 London Rd., Mitcham, CR4 3HD

A SMALL-C

ARTHUR DOW



In the course of time the average constructor accumulates quite a lot of odd small-value capacitors which eventually lose their markings and identity either by constant handling or by just being jostled around in the junk box. In any case they are then virtually useless and a positive menace and might just as well be thrown away. A 10pF capacitor used inadvertently with a tuned circuit instead of 100pF can cause an awful lot of trouble.

However by using this simple checker these capacitors can be rescued and re-marked and an hour spent in this way can be very rewarding.

The usual method of measuring capacity is with a bridge using an integral a.f. or r.f. oscillator to power the bridge. It occurred to the writer that since most constructors have a seldom used 1MHz crystal calibrator sitting on the workbench this could be put to good use as a signal source for a capacity checker.

In the event the checker proved so useful and was used so often that it was decided to integrate the oscillator and capacity measuring circuitry. This second unit is also described below.

METHOD

The usual bridge circuit has not been used. Instead a tuned circuit is resonated with the signal source at 1MHz, the unknown capacitor connected in parallel with the circuit and the tuning capacitor reduced in value until resonance is restored.

If the tuning capacity is calibrated (in pF) the decrease in its capacity to maintain resonance is equal to the value of the unknown capacitor.

The range of capacity that can be checked is approximately equal to the value of the calibrated capacitor, in this case up to about 200pF.

CIRCUIT MK I

The signal source at 1MHz is fed via a short coaxial lead to the input socket Skl, Fig. 1, across which is connected the tuned circuit L1, VC1. With VC1 at maximum capacity the slug of L1 can be adjusted until the circuit resonates with the 1MHz source.

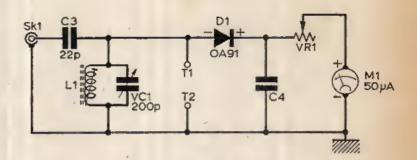


Fig. 1: Circuit of the Mk I capacitor checker.

Resonance is indicated by maximum deflection on the 50 µA f.s.d. meter M1 fed from the rectifier circuit D1 and C4 connected across the tuned circuit. The f.s.d. of the meter can be adjusted over a wide range by the potentiometer VR1 to cater for differing input signal levels.

The capacitor to be measured is connected to the terminals T1 and T2. The range can be extended by increasing the value of VC1 but the accuracy of the read-out will be less.

SIGNAL SOURCE

The author had a 1MHz-100kHz-10kHz crystal calibrator available so this was used originally as a signal source for the checker, at 1MHz. There is no reason why an ordinary signal generator tuned to 1MHz should not be used but it should be stable in frequency and be fitted with an attenuator or other output level control.

CONSTRUCTION

All the components are mounted on the lid of a small aluminium box 5¹4 x 2³4in. and 2in. deep. A suggested layout is shown in Fig. 2 (the circuit-board and switch S1 being ignored), but there is nothing

critical in the placement of the few components. Care must be taken to ensure that terminal T1 is properly insulated from the lid, the two-terminal strip specified being fixed to the lid with 6BA bolts with a spacing nut between the strip and the lid, the wire from T1 being taken through a clearing hole in

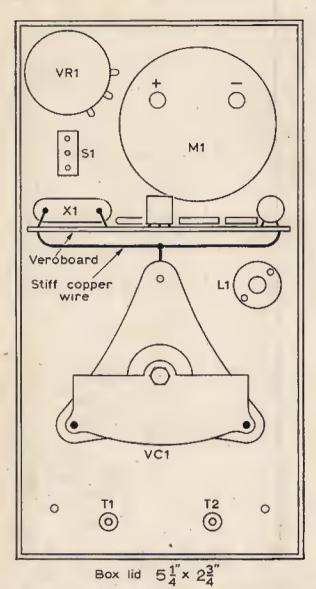


Fig. 2: Layout of the checker Mk II. In the Mk I version the circuit board and switch S1 are omitted and an input socket fitted.

These terminals are spring loaded which considerably facilitates the gripping of the wire ends of small capacitors.

The inductor L1 has its own fixing nut through which the slug can be adjusted with a conventional hexagonal trimming tool or it may be fixed in position with Araldite. Diode D1 and capacitor C4 are wired directly between components.

A stiff white cardboard dial, 212in, diameter, is clamped underneath the retaining nut of VCl. A thin perspex pointer with a hairline scribed on it is stuck to the underside of the knob on VC1.

CALIBRATION

After checking the wiring, such as it is, set VC1 to maximum capacity and adjust the pointer to the zero line on the dial. Feed in a signal at 1MHz from the crystal calibrator and adjust VR1 for a reasonable deflection on the meter.

Adjust the slug in L1 for a peak on the meter reducing the signal input or increasing VR1 until the

* components list

Resistors:

VR1 470k pot. R1 220k Ω &W R2 1kΩ ±W (miniature)

Capacitors:

C1 1000pF SM C2 820pF SM C3 22pF SM C4 0.01 µF disc VC1 200pF variable (Jackson Type 87/057)

Semiconductors: Tr1 AF117 D1 OA91

Miscellaneous:

X1 1MHz crystal, type HC6U and holder (Henrys) L1 Inductor, HQ4 (Electronic Techniques (Anglia) Ltd., Viking Works, Kirton, Ipswich, Suffolk. M1 Meter, 50µA f.s.d. (Henrys Type MRA38) Battery 9V, (PP3) and connectors Terminals, black and red (Henrys SLT2) Piece of Veroboard. Knobs. Miniature on/off switch Aluminium box 5\(\frac{1}{4} \times 2\(\frac{3}{4} \times 2\) in. (H.L. Smith) or similar

peak deflection coincides with the f.s.d.

Using a series of capacitors of known value, preferably of 1% tolerance, connect each in turn across the terminals. When this is done the meter reading will drop as the tuned circuit is no longer resonant at 1MHz but it may be peaked again by reducing VC1 at which point the scale should be marked with the value of the known capacitor. Some constructors may wish to use the preferred range of values such as 22, 47, 68pF etc., when calibrating the dial.


In use VCl is set to zero on the dial and VR1 adjusted for full scale deflection. The unknown capacitor is connected to the terminals and VC1 rotated to restore full scale deflection on the meter. The dial reading at this point being the value of the capacitor under test.

If, with the unknown capacitor in circuit, it is found that it is not possible to regain f.s.d. it is likely that the capacitor insulation is down although it may still be of the order of megohms.

CIRCUIT MK II

In view of the great use to which the checker was put it was decided to integrate the 1MHz oscillator and the capacity measuring circuitry to obviate the necessity of connecting the two units together every time a capacitor was to be checked.

The original crystal calibrator was a valved job so



-continued on page 1066

HARVERSONIC SUPER SOUND 10 + 10 STEREO AMPLIFIER KIT



NEW IMPROVED MODEL WITH HIGHER OUT-PUT AND INCORPORATING HIGH QUALITY READY DRILLED PRINTED CIRCUIT BOARD FOR EASY CONSTRUCTION

A really first-class Hi-Fi Stereo Amplifier Kit. Uses 14 transistors including Silicon Transistors in the first five stages on each channel resulting in even lower noise level with improved sensitivity. Integrated pre-amp with Bass, Treble and two Volume Controls. Suitable for use level with improved sensitivity. Integrated pre-amp with Bass, Treble and two Volume Controls. Suitable for use with Ceramic or Crystal cartridges. Output stage for any speakers from 5 to 15 ohms. Compact design, all parts supplied including drilled metal work, high quality ready drilled printed circuit board, attractive front panel, knobs, wire, solder, nuts, boits—no extrast to buy. Simple step by step instructions enable any constructor build an amplifier to be proud of. Brief specification; Power output: 14 watts r.m.s. per channel into 5 ohms. Frequency response ±3dB 12-30,000 Hz Sensitivity; better than 80mV into 1M \(\Omega\$. Fell power bandwidth: ±3dB 12-15,000 Hz. Bass boost approx. to ±12dB. Treble cut approx. to -16dB. Negative feedback 18dB over main amp. Power requirements 35v. at 1.0 amp. Overall Size 12"w. x 8"d. x 21"h. Fully detailed 7 page construction manual and parts list free with kit or send 18p plus large 8.A.E.

PRICES AMPLIFIER KIT ... POWER PACK KIT

AMPLIFIER KIT

POWER PACK KIT

CABINET

(Post Free if all units purchased at same time)

Full after sales service

Also available ready built and tested 220-50; Post Free.

Note: The above amplifier is suitable for feeding two mono sources into inputs (e.g. mike, radio, twin record decks, etc.) and will then provide mixing and fading facilities for medium powered Hi Fi Discotheque use, etc.

PANTASTIC 'POLY PLANAE' WAFER-TYPE, WIDE RANGE ELECTRODYNAMIC SPEAKER

Size only 112"x 14 ½" x 1 ½" deep. Weight only 19 oza. Can replace cone speakers in any application and is particularly useful for those with limited space. Extremely rugged and shockproof. Operating temperature—20°F to 175°F. Power handling 10 watts rms (20 watts peak). Impedance 8 ohm only. Response 40 Hz-20 KHz. Can be mounted on ceilings, walls, doors, under tables etc. and used with or without baffic. Send S.A.E. for full details. ONLY 25.75 each. P. & P. 25p

MAGNAVOX DESK TYPE MOVING COIL MICROPHONE.
Medium imp. Brand New. Special Price \$2.10 p. & p. 10p
SINGLE HEADPHONE. With aluminium headband.
Approx. 200 ohm, 25p. P. & P. 8p
GRYSTAL MIKES. High imp. for desk or hand use.
High sensitivity, 93p. P. & P. 8p
HIGH IMPEDANCE GRYSTAL STICK MIKES.
OUR PRICE \$1.05. P. & P. 8p

OUR PRICE £1-05, P. & P. 8p HIGH IMPEDANCE DYNAMIC STICK MIKES. High sensitivity, £1-98, P. & P. 13p

PIANO KEY TYPE SWITCHES. 8 press buttons plus 1 cancel button. Each of the 8 sections contains 6 s.p.c.o. (total 48 s.p.c.o.). Brand new—limited quantity only. Original manufacturing cost £1-373. OUR PRICE 75p. P. & P. 13p (3 or more post free).

HONEYWELL MICROSWITCHES, S/P., C/O. Push button action. Rating 250v. AC at 15 amps. Size approx. 11 × 1 × fig. 25p each. P. & P. 5p (6 or more post free).

SPECIAL OFFER: PLESSEY TYPE 29 TWIN TUNING GANG. 400pF + 146pF. Fitted with trimmers and 5:1 integral slow motion. Suitable for nominal 470 k/sc I.F. Size appox. 2×1×1; Only 43p P. & P. 13p.

TELESCOPIC AERIALS WITH SWIVEL JOINT. Can be angled and rotated in any direction. 6 section Lacquered Brass. Extends from 6in. to 221in. approx. Maximum diameter 1 in. 25p each. P. & P. 5p.

BRAND NEW MULTI-RATIO MAINS TRANSFORMERS. Giving 13 alternatives. Primary: 0-210-240v. Becondary combinations 0-5-10-15-20+23-30-35-40-60v. halt wave at 1 amp. or 10-0-10, 20-0-20, 30-0-30v. at 2 amps full wave. Size Sin. long × 3½m, wide × 3in. deep. Price £1.75 P. & P. 30p.

MAINS TRANSFORMER. For transistor power supplies. Prl. 200/240v. Sec. 20-0-3 at 500mA. 70p. P. & P. 13p. Prl. 200/240v. Sec. 12-0-12 at 1 amp. 85p. P. & P. 13p. Prl. 200/240v. Sec. 10-0-10 at 2 amp. £1.38. P. & P. 18p. Tapped Primary 200-220-240v. Sec. 21.5v, at 500mA. 63p. P. & P. 15p.

Fr. 200/240v. Sec. 10-0-10 at 2 amp. 21-35. F. X.P. 15p. Tapped Primary 200-220-240v. Sec. 21.5v. at 500mA. 63p. P. & P. 15p. BATTERY CHARGER TRANSPORMERS, 200/240v. input. Nominal output for 6 or 12v. batteries 2 amps. Size approx. 3"x2\frac{2}{12}". Brand New. Price 21-05. P. & P. 25p.

SPECIAL OFFER! HI-FI LOUDSPEAKER SYSTEMS

Beautifully made teak finish enclosure with most attractive Tygan-Uynair front. Size 16‡ high x 10‡ wide x 5‡ deep. Fitter with E.M.I. Ceramic Magnet 13° x 8° bass unit, two H.F. tweeter units and crossover. Power handling 10 watts. Available 3 or 8 or 15 ohms impedance

OUR PRICE £8.40 Carr. 50p

Also available in 8 ohms with EMI 12" x 8" bass speaker with parasitic tweeter £8-50 Carr. 50p

LOUDSPEAKER BARGAINS
3° 4 ohm 50p, P. & P. 8p. 5in. 3 ohm 80p, P. & P. 15p.
7 × 4in. 3 ohm 31-05, P. & P. 20p, 10 × 6in. 3 or 15 ohm
\$1.90, P. & P. 30p, E.M.I. 3 × 5in. 3 ohm with high
flux magnet \$1.62. P. & P. 20p E.M.I. 13; × 8in. 3 ohm
with high flux ceramic magnet \$2.10 (15 ohm \$2.25), P. &
P. 30p, E.M.I. 13 × 8in. 3, 8 or 15 ohm with two inbuilt
tweeters and crossover network \$4.20, P. & P. 30p.
E.M.I. 13° × 8° twin cone (parastatic tweeter) 8 ohm
£2.25 P & P 30p.

BEAND NEW 12in. 15w. H/D Speakers 3 or 15 ohm

22.25 P & P 30p.

BEAND NEW. 12m. 15w. H/D Speakers, 3 or 15 ohms.

Current production b ywell-known British maker. Now
with Hidux ceramic ferrobar magnet assembly 25-50.
P. & P. 38p Guitar models: 25w. 26-50, 35w. 28-50.
E.M.I. 34m. HEAVY DUTY TWEETERS. Powerful
ceramic magnet. Available in 3 or 8 or 15 ohms 93p
each. P. & P. 13p.
12in. "BA" TWIN CONE LOUDSPEAKER. 10 watts
peak handling, 3 or 15 ohm 21-88, P. & P. 30p.
35 OHM SPEAKERS 3m. 70p, P. & P. 13p.

HI-FI STEREO HEADPHONES

Adjustable headband with comfortable flexitosm earmuffs. Wired and fitted with standard stereo in jack plug. Frequency response 30-15.000Hz. Matching impedance 8-16 ohms. PRICE 22-95. P. & P. 15p.

GENERAL PURPOSE HIGH STABILITY
TRANSISTOR PRE-AMPLIFIER
For P.U. Tape, Mike, Guitar, etc. and suitable for
use with valve or transistor equipment, 9-18v.
battery or from H.T. line 200/300v. Frequency
response 15Hz—25KHz. Gain 26GB. Solid encapsulation size 1f" x 1f" x f". Brand new complete
with instructions. Price 88p. P. & P. 13p.


BRAND NEW E.M.I. LIGHTWEIGHT PICK-UP ARM WITH ARM REST, Fitted mono t/o stylus and cartridge for LP/78. ONLY 21, P. & P. 13p.

QUALITY RECORD PLAYER AMPLIFIER MK II A top quality record player amplifier employing heavy duty double wound mains transformer, ECC83, EL84, and rectifier. Separate Base, Treble and Volume controls. Complete with output transformer matched for 3 ohm speaker. Size 7in. wide × 3in. deep × 6in. high. Ready built and tested. PRICE £3.75 P. & P. 30p ALSO AVAILABLE mounted on board with output transformer and speaker ready to fit into cabinet below. PRICE £4.88 P. & P. 38p.

PRICE 24-88 P. & P. 38p,
DELUXE QUALITY PORTABLE R/P CABINET MK IL.
Uncut motor board size 14½ × 12in, clearance 2in, below,
5½ in, above, Will take above amplifier and any B.S.R. or
GARRARD changer or Single Player (except AT60 and
SP25), Size 18 × 15 × 8in, PRICE 23-98, P. & P. 48p.

10/14 WATT HI-FI AMPLIFIER KIT

A stylishly finished monaural simplifier with an output of 14 watts from 2 ELS4s in push-pull. EL84s in poss-pull.
Super reproduction
of both music and
speech, with negligible hum. Separate
inputs for mike and
gram allow records
and announcements
and the color and the



and announcements
to follow each other.

Pully shrouded section wound output transformer to
match 3-15 \(\Omega\$ speaker and 2 independent volume controls,
and separate base and treble controls are provided
giving good lift and cut. Valve line-up 2 EL84s, ECC83,
EF86 and EZ80 rectifier. Simple instruction booklet
13p (Free with parts). All parts soil separately. ONLY
27.97 P. & P. 43p. Also available ready built and tested
complete with std. input sockets, \$3.97, P. & P. 43p.

BRAND NEW TRANSISTOR BARGAINS. GET 15 (Matched pair) 75p; V15/10p 50p; OC71 25p; OC78 30p; AF117 18p; 2G339 (NPN) 15p. Set of Mullard 6 transistors OC44, 2—OC45, AC128D matched pair AC128 21.25; ORP12 Cadmium Sulphide Cells 58p. All post free.

VERY POWERFUL COMPACT MOTOR

For 12v. D.C. operation. Off load consumption approx. 100mA. Totally enclosed. Quiet in operation with high starting torque. Overalt size approx. 1½"L × 1½" dia. Free shaft ½" dia. × ½"L. Ideal for Model Makers, etc. ONLY 38p. each P. & P. 5p. 3 or more post free (A few 6v. versions also available)

HIGH GRADE COPPER LAMINATE 8 × 6 × ± in. FIVE for 50p. P. & P. 10p.

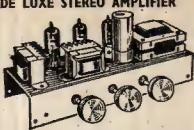
HARVERSON SURPLUS CO. LTD.

170 HIGH ST., MERTON, LONDON, S.W.19

Tel.: 01-540 3985

SEND STAMPED ADDRESSED ENVELOPE WITH ALL ENQUIRIES

DE LUXE STEREO AMPLIFIER



A.C. mains 200-240 v. U s i n g heavy duty fully isolated ted mains
transformer with full
wave rectification
giving adeq u a t e
smoothing
with negliethla hum-

Valve line up: —2 × ECL86 Triode Pentodes. 1 × E280 as full wave rectifier. Two dual potentionneters are provided for bass and treble control, giving bass and treble boost and cut. A dual volume control is used. Balance of the left and right hand channels can be adjusted by means of a separate 'Balance' control fitted at the rear of the chassis. Input sensitivity is approximately 300m/v for full peak output of 4 watts per channel (8 watts mono), into 3 ohm speakers. Full negative feedback in a carefully calculated circuit, allows high volume levels to be used with negligible distortion. Supplied complete with knobs, chassis size 11"w × 4"d. Overall height including valves 5". Ready bufft and tested to a high standard. PRICE 28-22 P. & P. 40p.

4-SPEED RECORD PLAYER BARGAINS

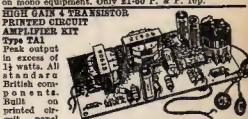
4-SPEED RECORD PLAYER BARGAINS
Mains models. All brand new in maker's packing.
LATEST B.S.E. C109/A21. 4-SPEED AUTOCHANGER.
With latest mono compatible cartridge £6-97 Carr. 33p.
BUITABLE PLINTH UNIT FOR ABOVE with rigid plastic

SUITABLE PLINTH URIT FOR ABOVE with rigid plastic cover, 25.75 complete P. & P. 43p.
LATEST GARRARD MODELS, All types available 1025, 2025, 8P25, 3000, AT50 etc. E.A.E. for latest Pricest PLINTH URITS cut out for Garrard Models, 1025, 2025, 2000, 3000, 3500 etc. With rigid transparent plastic cover. Special design enables above models to be used with cover in position. Also suitable for housing AT60 and EP25, OUR PRICE 25.75 complete. P. & P. 45p.

COR PRICE 25.75 complete. P. & P. & Sp.

LATEST ACOS GP91/18C mono compatible cartridge with
to stylus for LP/EP/78. Universal mounting bracket.
21-50 P. & P. &p.
ACOS HI-G Single sided mono cartridge for LP & EP.
ONLY 50p. Post Free.
SONOTORE STANC COMPATIBLE STEREO CARTRIDGE
TWO string Dispond Steren LP and Samphire 78.

T/O stylus Diamond Stereo LP and Sapphire 78.
ORLY 22-50 P. & P. 10p.
Also available fitted with twin Diamond T/O stylus for
Stereo LP. ORLY 23. P. & P. 10p.
LATEST RONETTE T/O STEREO/COMPATIBLE
CARTRIDGE for EP/LP/Stereo/78. 21-63 P. & P. 10p. LATEST RONETTE T/O MONO COMPATIBLE CART-RIDGE for playing EP/LP/78 mono or stereo records on mono equipment. Only £1-50 P. & P. 10p. HIGH GAIN 4 TRANSISTOR



Built on printed circuit panel size 6 x 3in. Generous size Driver and Output Transformers. Output transformer tapped for 3 ohm and 15 ohm speakers. Transistors (GET114 or 81 Mullard AC128D and matched pair of AC128 o/p). 9 volt operation. Everything supplied, wire, battery clips, solder, etc. Comprehensive easy to follow instructions and circuit diagram 13p (Free with Kit). All parts sold separately. SPECIAL PRICE 22-48 P. & P. 15p.

Also ready built and tested, \$2.75. P. & P. 15p.

Also ready built and tested, \$2.75. P. & P. 15p.

S-VALVE AUDIO

AMPLIFIER HA34 MK II.

Designed for Hi-Fi reproduction of records. A.C. Mains operation. Ready built on plated heavy gauge metal chassis, size 7½ w. × 4" d. × 44" h. Incorporates ECC83, EL84, EZ80 valves. Heavy duty, double wound mains transformer and output transformer matched for 3 ohm wide range tone controls giving bass and treble lift and cut. Negative feedback line. Output 4½ watts. Front panel can be detached and leads extended for remote mounting of controls. Complete with knobs, valves, etc., wired and tested for only £4-75. P. & P. 30p.

HSL "FOUR" AMPLIFIER KIT. Similar in appearance to HA34 above but employs entirely different and advanced circuitry. Complete set of parts, etc. £3-98.

P. & P. 30p.

HARVERSON'S SUPER MONO AMPLIFIER HARVERSON'S SUPER MONO AMPLIFIER
A super quality gram amplifier using a double wound fully
isolated mains transformer, rectifier and ECL82 triode
pentode valve as audio amplifier and power output
stage. Impedance 3 ohms. Output approx. 3.6 watts.
Volume and tone controls. Chassis size only 7in. wide
× 3in. deep × 6in. high overall. AC mains 200/240v.
Supplied absolutely Brand New completely wired and
tested with good quality output transformer.
FEW ONLY.
BARGAIN PRICE

£2.75 P. & P.
30p

(Please write clearly)

PLEASE NOTE: P. & P. CHARGES QUOTED APPLY TO U.K. ONLY. P. & P. ON OVERSEAS ORDERS CHARGED

Open 9-5.30 Monday to Saturday Early closing Wed. I p.m.

A few minutes from South Wimble-don Tube Station.

1063

			unds and new pence	
NEW 6BA6 8	25 6J6 20 7C5 80 6J7M 45 7C6		10 DAC32 42 EBL21 60 EL34 50 DAF91 25 EBL31 21-38 EL38	53 N78 \$1.15 PL504 80 U404 4 \$1.25 N108 \$1.40 PL508 \$1.45 U801 \$1.1
I I I I I I I I I I I I I I I I I I I	15 6J7G 80 7D5		15 DAF96 42 EC90 33 EL41	\$1.25 N108 \$1.40 PL508 \$1.45 U801 \$1.1: 55 OA2 \$8 PL509 \$1.45 UABC80 \$
VALVES 6BJ6 4	15 6J7GT 88 7H7	85 20D1 50 50C5	10 DCC90 21-00 ECC81 33 EL42	58 OC3 88 PL802 83 UAF42 50
6BQ7A 4	0 6K6GT 55 7R7	70 20F2 70 50CD6G \$1.		25 OZ4 40 PX4 £2-00 UBC41 5
	6K7M 85 787 85 6K7G 20 7Y4		50 DF70 45 ECC83 32 EL95 50 DF91 25 ECC84 30 ELL80	25 PC86 60 PX25 22-00 UBC81 4 21-00 PC88 60 PX33 63 UBF80 4
	6 6K7GT 23 9BW6		15 DF92 20 ECC85 25 EM34	90 PC97 50 PY81 80 UBF89 20
1H5 35 6BW6 8	5 6K8M 60 10C2	63 25A6 35 80 :	50 DF96 42 ECC88 40 EM80	40 PCC84 40 PY82 20 UCC84 4
	0 6K8G 85 10F1		10 DH3-91 £6-18 ECH21 63 EM81	63 PCC89 53 PY83 38 UCC85 4
	8 6K8GT 50 10F3 0 6K25 75 10F9	90 25Y5 80 150B2 6 53 25Z4 88 150C4	30 DH77	88 PCC189 55 PY500 21-00 UCF80 56 40 PCF80 34 PY800 50 UCH42 76
ISS 25 6C6 2	5 6L6G 40 10F18	45 2525 55 801	0 DK91 35 ECH81 30 EY86	40 PCF82 35 PY801 50 UCH81 3
	0 6L18 45 10LD11	60 25Z6 65 807 1	50 DK92 50 ECH83 42 EZ35	35 PCF84 50 R2 60 UCL82 3
	5 6Q7G 30 10P13 8 6Q7GT 48 11E3	68 30C1 84 813USA 25- \$4-00 30C15 89 866A		45 PCF86 60 R19 40 UCL83 60
	5 6SA7M 40 12AT6		5 DL66	48 PCF801 50 8130 22-00 UF41 66 28 PCF802 50 SP4 40 UP89 30
384 35 6E5 3	8 6SC7 25 12AT7	33 30C18 75 1625 4	0 DL93 35 ECL86 45 EZ81	28 PCF805 75 SP41 45 UL41 6
	0 68G7 30 12AU6	80 30F5 85 4022AR £5-6		75 PCF806 70 SP61 55 UL84 8
	0 68H7 16 12AU7 0 68J7 80 12AX7		0 DL95 40 21.75 GZ30 0 DL96 42 EF9 21.00 GZ32	50 PCF808 78 STV280/80 UM80 2
	5 68K7GT 30 12BA6		0 DM70 80 EF87A 60 GZ34	50 PCL82 29 24-75 UU6 21-00 60 PCL83 65 SU25 98 UU7 21-00
	8 6SL7GT 35 12BE6	35 30L15 85 A61 4	8 DY86 38 EF39 40 KT36	£1-00 PCL84 48 SU2150 75 UU8 £1-00
	8 6SN7GT 85 12C8GT 5 68Q7 40 12E1		5 DY87 85 EF41 65 KT61	\$1.25 PCL85 40 T41 \$1.00 UU9 4
	0 6U4GT 60 12J5GT		0 E88CC 65 EF50 25 KT66 0 EA50 20 EF80 25 KT81	\$1.70 PCL86 48 TDD4 43 UY21 48 \$1.75 PD500 £1.50 TH41 £1.75 UY41 48
6A8G 68 6F24 7	5 6U5G 89 12J7GT	45 30P19 80 AU2 24-0	0 EABC80 35 EF85 35 KT81(7	E1-75 PD500 £1-50 TH41 £1-75 UY41 4: (C5) PENA4 £1-00 U10 60 UY85 8:
	5 6V6M 60 12K7GT		0 EAF42 55 EF86 80	21-13 PENB4 21-00 U14 60 VMP46 8
	0 6V6G 23 12K8GT 5 6V6GT 28 12Q7GT		8 EB91 20 EF89 28 KT88 5 EBC33 50 EF91 33 KTW61	21.75 PEN45 40 U19 22.50 VP4B 21-25
6AQ5 25 6G6 25	5 6X4 30 128A7	40 35A5 75 CRT-81 C	0 EBC41 63 EF92 40 KTZ41	121-00 PEN46 40 U25 78 VR105/30 38 45 PL86 55 U26 78 VR105/30 38
6A87G 80 8FG 11	5 6X5G 35 128G7	20 35L6 45 CCH35 7	5 EBC90 30 EF98 75 ML4	88 PL81 50 U78 30 VU111 60
SATE SO	0 6X56T 25 128H7	1 20 W4 BU CL33 \$1.6	0 EBF80 40 EF183 33 ML6	40 PL82 45 U191 75 VU120 80
	0 7B6 70 128J7		5 EBF83 45 EF184 35 MSP4 3 EBF89 38 EL82 30 MU14	50 PL83 45 U251 82 VU508 42-50 80 PL84 40 U301 63 W81M 68
	0 7B7 45 128K7	25 35Z5 30 CY31 4	8 EBL1 70 EL33 63 MX40	60 PL84 40 U301 63 W81M 68 63 PL500 80 U403 50 Y63 28
New Transisters	2N2218 40 2N4289	20 AD140 80 BC169C 1	GET882 80 NKT223 88 OC35	50 OC81D 20 OAZ200 55 Z8170 18
New Transistors	2N2219 45 AAZ12 2N2369A 25 AC126		B GJ7M	20 OC82 25 OAZ201 50 Z8271 18
1N914 08 2N697 23	2N2646 60 AC127	25 AD161 28 BFY50 2 25 AF115 30 BFY51 2	5 K8100A 20 NKT713 25 OC45 0 MJE520 88 OA70 10 OC57	20 OC82D 15 OAZ207 48 ZTX107 15 60 OC84 25 OAZ210 33 ZTX108 15
18113 25 2N706 15	2N2904 30 AC128	25 AF117 25 BY100 2	MJE2955 OA71 20 OC58	60 OC84 25 OAZ210 23 ZTX108 15 60 OC170 25 OAZ223 40 ZTX300 13
18202 23 2N1132 45	2N2926 15 ACY20	23 BC107 15 BZY88 Serie	\$1.75 OA81 10 OC59	65 OC17] 30 OAZ224 38 ZTX304 21
	2N3055 75 ACY39 2N3702 15 ASY26		MJE3055 98 OA85 18 OC71 NKT212 27 OA91 10 OC72	15 OC200 38 OAZ241 23 ZTX500 15
2N404 23 2N2160 21.25	2N3819 35		5 NKT212 27 OA91 10 OC72 0 NKT214 15 OA211 40 OC81	25 OCP71 98 OAZ242 28 ZTX503 20 25 ORP12 50 OAZ246 28 ZTX531 30
				,
	A	LL TRANSIST	ORS POST FREI	

Express Postage & Insurance 4p per valve

6,000 types in stock send for lists, 5p.

BLACKWOOD HALL, WELLFIELD ROAD., STREATHAM, S.W.16

Tel. 769-0199/1649. Open to callers Mon-Sat 9 a.m.-5.30 p.m. Closed Saturday 1.00-2.30 p.m.



You'll find it easy to learn with this out-standingly successful NEW PICTORIAL METHOD—the essential facts are explained in the simplest language, one at a time, and each is illustrated by an accurate, cartoon-type drawing. The books are based on

the latest research into simplified learning techniques. This has proved that the PICTORIAL APPROACH to learning is the quickest and soundest way of gaining mastery over these subjects.
TO TRY IT, IS TO PROVE IT

This carefully planned series of manuals has proved a valuable course in training technicians in Electricity, Electronics, Radio and Telecommunications.

WHAT READERS SAY

"TERRIFIC TECHNICAL EDUCATIONAL MANUALS"

"As you know I have had from you both sets of Basic Electronics and Basic Electricity, these are terrific educational manuals, the best I have ever read." K.F.H., Ilford.

"ASTOUNDED AT THE EASE OF LEARNING"

"I am astounded at the ease of learning and understanding they provide." B.M., London, E.S.

'KEY TO LEARNING''

"I cannot say enough in praise of these Manuals, I shall recommend them to anybody interested in electricity and wireless that I know. They are the key to learning." D.F. Leeds 14.

		ma 14141551	TOTAL SE SECURE SELE	7.44	
TARRE	ALONA	FAR	W. 110	ACCCC	111
rusi	MUN	FUK	IHIS	OFFER	

To The SELRAY BOOK CO., 50 HAYES HILL, HAYES, BROMLEY, KENT BR2 7HP Please send me WITHOUT OBLIGATION TO PURCHASE, one of the above sets on 7 DAYS FREE TRIAL, I will either return set, carriage paid, in good condition within 7 days or send the following amounts. BASIC ELECTRICITY £4.50 Cash Price, or Down Payment of £1.00 followed by 4 fortnightly payments of £1.00 each. Total £5.00. BASIC ELECTRONICS £5.40 Cash Price, or Down Payment of £1.00 followed by 5 fortnightly payments £1.00 each. Total £6.00. This offer applies to UNITED KINGDOM ONLY. Overseas customers cash with order, prices as above. Tick Set required (Only one set allowed on free trial) BASIC ELECTRICITY BASIC ELECTRONICS Prices include Postage and Packing. Signature (If under 21 signature required of parent or guardian) NAME BLOCK LETTERS FULL POSTAL ADDRESS

PLUG-IN PLUG-INS



THIS simply constructed crystal tuner has many advantages to offer. It is easy to construct, compact and does not require any power source.

In this article the construction of a crystal diode tuner is described. It can be used to provide a signal that can be fed into a tape recorder, amplifier, or just a pair of high impedance headphones, so becoming a simple crystal receiver. Full constructional details are given so that a complete beginner may build the project.

The layout of the tuner is by no means critical and constructors can position the components to suit the box in which the unit is to be built.

The prototype was constructed in a small plastic case obtained from one of the advertisers in this magazine but any small box of similar size, be it made from plastic, metal, wood, etc., is suitable.

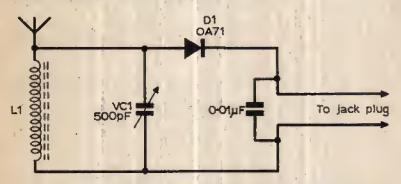


Fig. 1: Circuit of the crystal tuner. A resistor R1, $10k\Omega$, should be shown across the $0.01\mu F$ capacitor, but see text.

The complete circuit is shown in Fig.1 and from this it can be seen that very few components are employed; a coil, trimmer capacitor slightly modified, diode and resistor together with an aerial socket and the "business" end of a jack plug. The use of a jack plug helps to eliminate any losses of signal strength and reduces any hum that may occur.

There are only three holes to make in the case and the sizes of these are determined by the particular types and makes of components employed. One of these is for the aerial socket, one for the tuning capacitor and the third for the jack plug. The coil may be either glued to the casing or held in its position by employing fairly thick wire for connecting (bell wire from Woolworths will be ideal for this).

Before construction begins, the tuning capacitor or trimmer VC1 must be modified somewhat so that it can be used with a knob.

As can be seen from Fig. 2b, the original bolt has

been removed and a longer bolt inserted, (a lin. 6BA round-headed bolt will do). This should be screwed through the trimmer from the back. The trimmer should then be set in the "open" position and the end of the bolt snipped off so that about ¹4in. is left for fixing the "knob." This knob shown in the prototype was a small perfume bottle cap with a nut glued inside it. When the glue had set, a small amount of glue was spread onto the thread of the nut. After a while, the knob was screwed onto the thread and a good solid fixture was made. This knob can be fabricated from the lid of an old toothpaste tube or anything of similar size.

When the trimmer capacitor has been modified, a hole of suitable size should be drilled in one end of the case as shown in Fig. 3. Should constructors wish, they can use a small 500pF variable capacitor—the size being dependent on the size of case em-

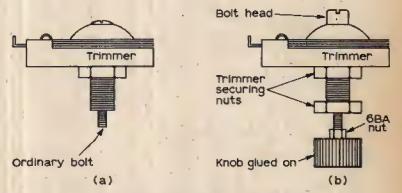


Fig. 2: Tuning capacitor modification.

ployed. Another hole to fit the aerial socket through should be drilled in a suitable position (if the case is made of metal, this socket should be of the insulated lead-through type).

The third hole, for the jack plug, should then be made. This, being the largest is best started off with a hot soldering iron in the case of plastic or wood (a drill and file are best used to make a neat job in a metal box).

If this hole is made slightly smaller than the thread on the shank of the jack plug, it can be screwed into the actual case for a tight fit rather than have a securing nut fitted. This is a preferred way of mounting as a securing nut may foul the jack connecting tags.

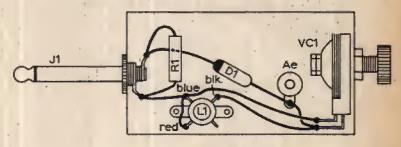


Fig. 3: Component layout and wiring diagram.

The three items may then be fitted in their respective positions (see Fig. 3) and the wiring commenced.

The coil, a Repanco DRX1 employed in the prototype was a medium/long wave component but only the medium wave winding was connected. A piece of wire should be taken and connected to the blue and red tags on the coil L1. This wire should then be taken to one of the tags on the trimmer capacitor VCl. Another wire should be taken from the other tag of VC1 to the black tag on the coil. From the blue and red connections on the coil, a wire should be taken to the centre connection on the jack plug. Resistor, R1 should be connected across the centre tag and the other tag and the black end of the crystal diode should be connected also. The positive or red end of the diode should then be connected to the aerial socket. A wire should then be taken from this to the tag on the capacitor VC1 that goes to the black tag on the coil. Some constructors may wish to employ the long-wave winding on this coil and if this is so, a suitable on/off type switch may be mounted in any convenient position in the case. The tuner may now be tested and an aerial should be plugged into the socket and the jack plug connected to an amplifier input. Wires may be secured with Sellotape while testing takes place. When the tuning capacitor VCl is rotated, a station should be heard. If two stations are heard simultaneously, a capacitor about 100 pF value should be inserted between the aerial and the aerial socket—this should help separation.

It has always been the author's policy that the best aerial is one that has as much wire up as high as possible and this is certainly the case as far as crystal receivers go. A length of wire between 50-100ft. should suffice.

If it is wished to build up this circuit just for use as a crystal set, the $10k\Omega$ resistor may be omitted.

PRACTICAL WIRELESS

QUERY SERVICE

Before using the query service it is important to read the following notes:

The PW Query Service is designed primarily to answer queries on articles published in the magazine and to deal with problems which cannot easily be solved by reference to standard textbooks. In order to prevent unnecessary disappointment, prospective users of the service should note that:

(a) We cannot undertake to design equipment or to supply wiring diagrams or circuits, to individual requirements.

(b) We cannot undertake to supply detailed information for converting war surplus equipment, or to supply circuitry.

(c) It is usually impossible to supply information on imported domestic equipment owing to the lack of details available.

(d) We regret we are unable to answer technical queries over the telephone.

(e) It helps us if queries are clear and concise,

(f) We cannot guarantee to answer any query not accompanied by the current query coupon and a stamped addressed envelope.

QUERY COUPON

This coupon is available until 8th April and must accompany all queries in accordance with the rules of our Query Service.

PRACTICAL WIRELESS, APRIL 1971

PLUG-IN TUNER—contined from page 1062

it was thought better this time to employ a transistor oscillator and to put it and the battery supply in the original box with the tuned circuit etc.

This version of the checker is therefore ready for instant use.

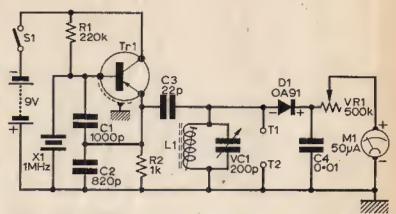


Fig. 3: Circuit Mk II incorporating a 1MHz oscillator signal source

The oscillator is straightforward and uses an AF117 p.n.p. germanium transistor and an HC6U style IMHz crystal unit, Fig. 3, and is constructed on a small piece of Veroboard, Fig. 4. The board is mounted between the meter and the tuning capacitor VC1 by a stiff copper wire soldered to the earth side of VC1, as can be seen in the photograph.

The output of the oscillator is connected to the

original tuned circuit by C3.

The method of measuring the value of an unknown capacitor is the same as before except that initially the step of adjusting the core of L1 should be repeated since the permanent capacity across the tuned circuit will now be different.

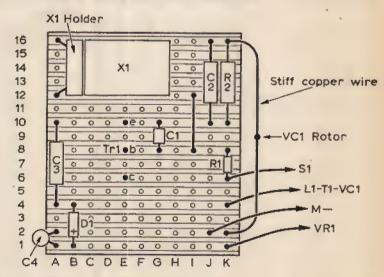


Fig. 4: Circuit board of the 1MHz oscillator built on Veroboard, 0.15 x 0.15in. matrix,

The miniature switch S1 could very well be part of the potentiometer VR1 which would save some space. If this is done make sure that the pot. is wired so that clockwise rotation of the pot. decreases its resistance.

The checker will be found very useful indeed in matching small values of capacitance where precise values are not important. In practice changes of less than IpF can be detected.

Don't forget that the Small-C Checker can still be used as a frequency spotter with its internal 1MHz oscillator. Connect a short stiff wire to the live terminal and harmonics can be found up to at least 30MHz.

BI-PAK SEMICONDUCTORS

	SILICON	REC	TIFL	CR5	TEST.	EĎ	
PIV	200mA	750m.	A 1A	1.5A	3.4	10A	30A
- 50	4p	'5р	5p	7p	14p	21p	47p
100	4p	6p	5p	13p	16p	23p	75p
200	5p	9p	6p	149	20p	24p	£1 £1-25
400 600	6р 7р	18p 16p	7p 10p	20p	34p		£1 85
800	10p	17p	13p	25p	37p	55p	£2
1000	11p	25p	15p	30p	46p		£2·50
1200	_	33p	_	880	57p	75p	<u> </u>

NEW	LOW	PRICE	ED TES	TED	S.C.R'	8
PIV	1A TO5	3A T066	7A T066	10A	16A TO48	30A TO48
50 100 200 400 600 800	28p 25p 35p 43p 53p 63p	25p 33p 37p 47p 57p 70p	47p 53p 57p 67p 77p 90p	50p 58p 61p 75p 97p 21-20	53p 63p 75p 93p £1:25 £1:50	21.15 21.40 21.60 21.75

2A POTTED BRIDGE RECTIFIERS, 200V, 50p

TRANSISTOR EQUIVALENTS BOOK. A complete cross reference and equivalent book for European, American and Japanese Transistors. Exclusive to BI-PAK. 75p each.

DUAL-IN-LINE LOW PROFILE SOCKETS 14 AND 16 Lead Bockets for use with Dual-in-Line Integrated Circuits.

	P	rice eaci	
Order No. TS014 14 pin type	1-24 33p 43p	25-99 27p 37p	100 up 25p 34p
TS016 16 pin type	#oh	arp	. 0.19

2N2060 NPN SIL. DUAL TRANS. CODE D1699 TEXAS. OUR PRICE 25p each Sit. trans. suitable for P.E. Organ. Metal TO-18 Eqvt. ZTX300. 5p each. Any Qty.

EX-EQUIPMENT MULLARD

AF117 transistors. Large can 4 lead type. Leads cut short but still usable, real value at 15 for 50p.

TRIACS. 2A 6A 10A VBOM TO5 TO66 TO48 100 50p 63p £1 200 70p 90p £1 25 400 90p £1 £1.60 VBOM-Blocking age in either direction.

SILICON DIAC
For use with Triacs
BR100 87p each

GER	M.	TR.	MS	TEXA ISTOR	8
Pak	No.			EQV:	r.
T1		G371	A	OC71	
T2	8 20	G374		OC72	
T3	8 20	G874	4A	QC81I	>
T4		G381		OC81	
Tő		9382		OC82	
T6		G344		OC44	
T7		G345		OC45	
T8		0378		OC78	
T9		7399		2N130	
T10		G417		AF117	
А	11 50	p ea	ch	paok.	

CADMIUM CELLS ORP12 43p ORP60, ORP61 40p each

PHOTO TRANS. OCP71 Type 43p

One 50p Pack of your own choice free with orders valued 24 or over.

SIL. G.P. DIODES SIL, G.P. DIODES 300mW 30 50p 40PIV (Min.) 100 £1-50 8ub-Min. 500 £5 Full Tested 1000 £9 Ideal for Organ Builders

NEW BI-PAK UNTESTED SEMICONDUCTORS SUPER PAKS

Unequalled Value and Quality

OTTABANDERD IN E

DECISIACTION OF MANAGEMENT AND THE PROPERTY OF MANAGEMENT AND THE PROPERTY OF	
Pak No. Ul 120 Glass Sub-min. General Purpose Germanium Diodes	50p
U2 60 Mixed Germanium Translators AF/RF	50p
U3 75 Germanium Gold Bonded Diodes sim. OA5, OA47	50p
U4 40 Germanium Transistors like OC81, AC128	
U5 60 200mA Sub-min. Sil. Diodes	
U6 30 Shicon Planar Transistors NPN sim. BSY95A, 2N706.	
U7 16 Silicon Rectifiers Top-Hat 750mA up to 1,000V	
U8 50 8fl. Planar Diodes 250mA OA/200/202	
U9 20 Mixed Volts 1 watt Zener Diodes	-
Ull 30 PNP Silicon Planar Transistors TO-5 sim, 2N1132	
U13 30 PNP-NPN Sil. Transistors OC200 & 28104	
U14 150 Mixed Silicon and Germanium Diodes	
U15 25 NPN Silicon Planar Transistors TO-5 sim. 2N697	
U16 10 3-amp Silicon Rectifiers Stud Type up to 1,000 PIV	50p
U17 20 Germanium PNP AF Transistors TO-5 like ACV17-22.	50p

8 6-Amp Silicon Rectifiers BYZ13 Type up to 600 PIV. 25 Silicon NPN Transistors like BC108 12 1-5 amp Silicon Rectifiers Top-Hat up to 1,000 PIV 50p 30 AF Germanium altoy Transistors 2G300 Ser. & OC71 ... 30 Madt's like MAT Series PNP Transistors . . . 20 Germanium 1-amp Rectifiers GJM up to 300 PIV..... 50p 25 300Mc/s NPN Silicon Transistors 2N708, BSY27 U26 30 Fast Switching Silicon Diodes like 1N914 Micro-min. Experimenters' Assortment of Integrated Circuits, untested. Gates, Flip-Flops, Registers, etc. 8 Assorted Pieces £1 10 1-amp SCR's TOS5 can up to 600 PIV CRS1/25-600 20 Sil. Planar NPN trans. low noise Amp 2N3707 25 Zener diodes 400mW D07 case mixed Volta, 3-18 15 Plastic case 1 amp Silicon Rectifiers 1N4000 series 50p 50p 30 Sil. PNP alloy trans. TO-5 BCY26, 28302/4 1135 U35 30 Sil. alloy trans. 80-2 PNP, OC200 28322...

Code Nos, mentioned above are given as a guide to the type of device in the Pak. The devices themselves are normally unmarked.

20 Fast Switching Sil. trans. NPN 400 Mc/s 2N3011

30 RF Germ. PNP trans. 2N1303/5 TO-5

10 VHF Germ. PNP trans. TO-1 NKT667 AP117

U40 10 Dual trans. 6 lead TO-5 2N2060.

25 RF Germ. trans. TO-1 OC45 NKT72

UT46. Eqvt. 2N2646 Eqvt. T1843. BEN3000 27p each 25-99 25p, 100 UP 20p

NPN SILICON PLANAR BC107/8/9 10p each, 50-99 9p. 100 up 8p each, 1,000 off, 7p each. Fully tested and coded TO-18 case.

120VCB NIXIE DRIVER

Sim. BSX21 and C407, 2N1893 FULLY TESTED AND CODED ND120, 1-24 17p each. TO-5 NPN 25 up 15p each.

AD161 NPN AD162 PNP OUR LOWEST PRICE OF 63p PER PAIR.

2N3055 115 WATT SIL. POWER, NPN. OUR PRICE 63p EACH

	=	=	=	=								ě	
FET'S													
2N3819										۰			40p
2N3820	٠	۰	Ŧ	-	-	۰	-	۰	٠	4	a	Þ	£I
MPF105	٠	*	*	*	4	۰	•	•			-	-	431

PRINTED CIRCUITS EX-COMPUTER

Packed with semiconducters and components. 10 boards give a guaranteed 30 trans. and 30 diodes. Our price 10 boards 50p+10p p. & p. 100 boards \$3+30p p. & p.

FULL RANGE OF ZENER DIODES VOLTAGE RANGE 2-83V.

50p

50p

50p 400mV (DO-7 Case) 13p es. 1-5W (Top-Hat) 17p es. 10W (SO-10 Stud) 25p es. All fully tested 5% tol. and marked. State voltage

BI-PAK = LOW COST I.C's

BI-PAK Semiconductors now offer you the largest and most popular range of I.C's available at these EXCLUSIVE LOW PRICES. TTL Digital 74N Series fully coded, brand new. Dual in-line plastic 14 and 18 pin packages.



1739

041

BI-PAK Order No.	Description .	Price an 1-24 2		0 up
BP00 7400N	Quad 2-Input NAND GATE	23p	20p	15p
BP01 7401N	Quad 2-Input NAND GATE-OPEN COL-	23p	20p	15p
BP04 7404N	HEX INVERTER	23p	20p	15p
BP10 7410N	Triple 3-Input NAND GATE	23p	20p	15p
BP20 7420N	Dual 4-Input NAND GATE	23p	20p	150
BP30 7430N	Single 8-Input NAND GATE	23p 23p	20p 20p	15p 15p
BP40 7440N	Dual 4-Input BUFFER GATE BCD to decimal decoder and N.I.T. Driver	£1.21	£1.00	87p
BP41 7441N	BCD to decimal decode (TTL O/P)	87p	770	87p
BP42 7442N BP50 7450N	Dual 2-Input AND/OR/NOT GATE-expand-			
DE90 1490M	ship	23p	20p	15p
BP53 7453N	able Single 8-Input AND/OR/NOT GATE—expand-			
	able	23p	20p	15p
BP60 7460N	Dual 4-Input—expandable	23p 35p	20p 32p	15p 29p
BP70 7470N	Single JK Flip-Flop edge triggered	35p	32p	29p
BP72 7472N	Dual Master Slave JK Flip-Flop	43p	40p	37p
BP73 7473N BP74 7474N	Dual D Flip-Flop.	43p	40p	37p
BP75 7475N	Onad Rietable Latch	55p	50p	47p
BP76 7476N	Dual Master Slave Flip-Flop with preset and		24.	
	clear	47p	45p	43p
BP83 7483N	Four Bit Binary Adder	£1-10 87p	£1.00	90p 87p
BP90 7490N	BCD Decade Counter Divide by 12 4 Bit binary counter	875	77p	67p
BP92 7492N	Divide by 16 4 Bit binary counter	879	770	67p
BP93 7493N BP94 7494N	Dual Entry 4 Bit Shift Register	875	770	67p
BP95 7495N	4 Bit Up-Down Snift Register	879	77p	67p
BP96 7496N	5 Bit Shift Register	£1-10	£1-00	90p
Data is availab	le for the above Series of 1.C's in booklet form	price 12}p	each.	

Type each	k
	ĺ
oran Fan	
OC20 50p	
OC22 30p	
OC23 33p	
OC25 25p	
OC26 25p	
OC28	
OC29 40p	
OC35 38p	
OC36 40p	
AD140	
AD14240p	
AD149	

Disdiscon Unilateral switch 50p each.

A Silicon Planar, monolithic integrated circuit having thyristor electrical characteristics, but with an anode gate and a built-in "Zener" diode between gate and cathode. Full data and application circuits available on request.

Surplus A.E.I. 40A Germ. Junction Rectifiers. For Power Applications. Type GP6C20 400PIV 40p GP6C30 600PIV 50p

AF239 PNP GERM.
SIEMENS VHF TRANSIEMENS VHF TRANSISTORS. RF MIXER &
OSC. UP TO 900 MHZ.
USE AS REPLACEMENT
FOR AF139-AF186 & 100's
OF OTHER USES IN
VHF. OUR SPECIAL
LOW PRICE: 1-24 37p
cacb, 25-99 34p cach
100+ 30p cacb.

SILICON HIGH VOLTAGE RECTIFIERS 10-Amp 3-K.V. (3000 P.I.V.) Stud Type with Flying Leads, 80p each.

TTL INTEGRATED CIRCUITS

Manufacturers' "Pall outs"—out of spec. devices including functional units and part functional but classed as out of spec. from the manufacturers very rigid specifications. Ideal for learning about LC's and experimental work.

Titlet ton rememmed modes who a man			
PAK No.		PAK No.	
UIC00 = 12 × 7400N	50p	$UIC73 = 8 \times 7473N$	50p
UIC01 = 12 × 7401N	50p	$UIC74 = 8 \times 7474N$	50р
$UIC02 = 12 \times 7402N$	50p	$UIC75 = 8 \times 7475N$	50p
UIC03 = 12 × 7403N	50p	$UIC76 = 8 \times 7476N$	50p
$UIC04 = 12 \times 7404N$	50p	$UIC80 = 5 \times 7480N$	5up
$UIC05 = 12 \times 7405N$	50p	$U1C82 = 5 \times 7482N$	50p
UIC10 = 12 × 7410N	50p	UIC83 \Rightarrow 5 \times 7483N	50p
$UIC20 = 12 \times 7420N$	50p	$UIC86 = 5 \times 7486N$	50р
UIC40 = 12 × 7440N	50p	$.UIC90 = 5 \times 7490N$	50p
UIC41 = 5 x 7441AN	50n	$UIC92 = 5 \times 7492N$	50p
$UIC42 = 5 \times 7442N$	50p	$UIC93 = 5 \times 7493N$	50p
UIC50 = 12 × 7450N	50p	$UIC94 = 5 \times 7494N$	50p
UIC51 = $12 \times 7451N$	50p	$UIC95 = 5 \times 7495N$	50р
$UIC60 = 12 \times 7460N$	50p	$UIC96 = 5 \times 7496N$	50p
UIC70 = 8 x 7470N	50p	$UICX1 = 25 \times ASST'I$	74's £1-50
UIC72 = 8 × 7472N	50p		

Packs cannot be split but 20 assorted pieces (our mix) is available as PAK UICX1. Every PAK carries our BI-PAK Satisfaction or money back GUARANTEE.

RTL FAIRCHILD (U.S.A.) I.C's

RTL Micrologic Circuits		Qt	y, prices		
Epoxy case To-5 temp. range 15°C to 55°C		1-11	12-24		100+
11L 200 Buffer	* *	40p 40p	35p 35p	33p 33p	27p 27p
µL 914 Dual two-input GATE		530	50p	42p	45p
Full data and circuits for IC's in Booklet form price					

LINEAR I.C's

Type No.	Case	Leads	Description	1-24 Price	
BP201C-SL20/c	TO-5	8	G.P. Amp	63p 53	
BP701C-SL70/C	TO-5	8	OP Amp	63p 50	
BP702C-8L702C	TO-5	8	OP Amp Direct O/P	63p 50	
BP702-72702	D.I.L		G.P. OP. Amp (Wide Band)	53p 45	
BP709-72709	D.I.L		High OP Amp	530 45	p 40p
BP709P-µA709C	TO-5	8	High Gain OP Amp	53p 45	p 40p
	D.I.L		High Gain OP. Amp (Protected)		50p
BP741-72741				430 35	
14A703C-4A703C	TO-5	6	B.F.—IF Amp		
TAA263	TO-75	2 4	A.F. Amp	70p 60	
	TO-7-		G.P. Amp	90p 75	p 70p
TAA293	10.0	1 10	diff umb is		

ALL PRICES IN NEW PENCE.

Please send all orders direct to our warehouse and despatch department.

BI-PAK SEMICONDUCTORS P.O. BOX 6, WARE, HERTS.

Postage and packing add 7p. Overseas add extra for Airmail. Minimum order 50p. Cash with order please. GIRO No. 388-7006

TECHNICAL TRAINING in radio television and electronics

Whether you are a newcomer to radio and electronics, or are engaged in the industry and wish to prepare for a recognized examination, ICS can further your technical knowledge and provide the specialized training so essential to success. ICS have helped thousands of ambitious men to move up into higher paid jobs—they can help you too! Why not fill in the coupon below and find out how?

Many diploma and examination courses available, including expert coaching for:

- C. & G. Telecommunication Techns'. Certs.
- C. & G. Electronic Servicina
- R.T.E.B. Radio/T.V. Servicing Certificate
- Radio Amateurs' Examination
- Radio operator Certs
- General Certificate of Education, etc.

Now available Colour T.V. Servicing

Examination Students coached until successful

NEW SELF-BUILD RADIO COURSES

Learn as you build. You can learn both the theory and practice of valve and transistor circuits, and servicing work while building your own 5-valve receiver, transistor portable, and high-grade test instruments-all under expert tuition. Transistor Portable available as separate course.

POST THIS COUPON TODAY

for full details of ICS courses in Radio, T.V. and Electronics.

	941	INTERNA	TIONAL
	EST. 1891	CORRESPONDE	NCE SCHOOLS
Plea (sta NAN (BLC	ot. 171, Intertext ase send me the IC ate Subject or Exam	S prospectus—free and specific	oad, London, S.W.8. nd without obligation.
AGE	OCCUPATI	ON	

INTERNATIONAL CORRESPONDENCE SCHOOLS

Selections from FELSTEAD ELECTRONICS' List

Selections from FELSTEAD ELECTRONICS' List

(Sent free for stamped addressed envelope to address below)

Transitiors eto. AC126 12pp. AF16 15p. A16 15p. AF117 20p. OA5 71p. OA10 71p.
OA81 71p. OA85 71p. OC23 321p. OC25 30p. OC26 371p. OC28 421p. OC25 421p.
OC24 14p. OC45 12pp. OC71 12pp. OC72 12pp. OC72 12pp. OC81 12pp. OC82 12

FELSTEAD ELECTRONICS (PW 43)

LONGLEY LANE, GATLEY, CHEADLE, CHES. SK8 4EE

Cash with order only. No COD or Caller Service. Charges (Min. 16) in brackets after all items. Regret Orders under 25p excluding postage, unacceptable. SAE please for enquiries or cannot be replied to, Changes apply G.B. and Eire only. Overseas orders welcomed (lists free overseas).

Special Bargains

SEND S.A.E. OR CALL AT ANY BRANCH FOR YOURS

GE RANGE OF SPECAIL SNIPS STEREOS, DECKS, TAPE RE-CORDERS, AMPLIFIERS, SPEAK-ERS, TRANSISTORS, VALVES, COMPONENTS—AT ALL BRAN-CHES.

- ★ Southampton-72 East St. Tel: 25851
- ★ Brighton-6 Queens Rd. Tel: 20051 ★★ ARUNDEL-AII Mail Order 15-17 QUEEN ST. Tel: 3280

ENORMOUS PURCHASE, GUARAN-TEED. APPROX. HALF PRICE.

WORLD * Standard Play Sin. 150ft. 2/3 4in. 300ft. 4/6 5in. 600ft. 7/8 5in. 900ft. 10/6 7in. 1,200ft. 12/5 Long Play 3in. 225ft. 2/9 4in. 450ft. 5/6 5in. 1,300ft. 13/6 5in. 1,200ft. 13/ 5in. 900ft. 18/6 5in. 1,300ft. 25/ 7in. 3,600ft. 44/ 7in. 1,800ft. 18/6 Quadruple Play

Postage 1/- reel. 3in. 600ft. 8/-Post Free less 5% on three reels. Quantity and Trade enquiries invited

BUILD	YOUR	CIRCUITS
	on	1
VER	BOA	RD /

the Universal Wiring Board-

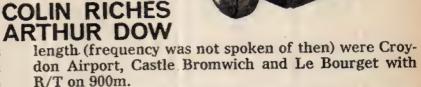
obtainable from your local Retailer Trade enquiries to.

NORMAN ROSE (ELECTRICAL) LTD. 8 St. Chad's Place, Gray's Inn Road, London, W.C.1

Technical enquiries to VERO ELECTRONICS LTD. Industrial Estate, Chandler's Ford, Hants

GOING BACK...

1970 60




La postal strike, we receive letters from readers interested in the Going Back article. The Reverand R. J. Mantle, M.A., from Aberdeen writes that he has a B.T.H. crystal wireless dated 1924 and another B.T.H. valve/crystal set with two crystals and one valve dated about 1927. He says that amongst his books on wireless, his most precious is a book entitled "A Beginner in Wireless" by E. Alexander, published in 1923. It has many interesting photographs like Marconi's Timed Spark c.w. Generator, the Brown Microphone Amplifier and Fleming's thermionic valves.

One suggestion that Reverand Mantle makes is that wireless of the 1920's should be known as "Veteran Radio" and that of the 1930's should be known as "Vintage Radio".—Any comments?

C. Langton Kirk writes to say that he has seen the name of N. Gilbertson mentioned in our August 1970 issue and wonders if this is the same one that he knew as a very good friend back in 1925-26. Both were interested in wireless as a hobby in those days. So, Mr. Gilbertson, if you worked in a cinema in Leicestershire in 1925, you are the correct man and Mr. C. Langton Kirk, 137 Hubert Road, Bournbrook, Birmingham, 29 6ET would like to hear from you.

Mr. W. G. Rumbold, M.I.E.E., tells us how he used to listen to the "shipping bands" on 600m where there was a constant stream of traffic in readable Morse always on tap. A little higher up in wave-

Mr. F. C. Burgess, 58 Beaconhurst Drive, Beacon Bay, East London, C.P., South Africa, writes to say that he has in his possession an old Marconiphone two-valve set. He estimates its year of manufacture at approximately 1923. The set is still in good condition with its two plug-in coils and a small name-plate is affixed bearing the inscription "Marconiphone V2.



Marconi Morse practice buzzer.

Type R.B.I.A., A.S.206B Inst. No. C-A-7618." If any readers have any idea of the exact date of manufacture, will they drop a line to Mr. Burgess please?

A photograph we received the other week is of a Marconi Morse Practice Buzzer. Vintage is 1912. Slightly different from a modern transistor Morse oscillator, this one boasts a highly finished teak board on which is mounted an operating key and other parts. Enclosed in a case on the same board is a battery, high note buzzer and induction coils, one of which is provided with a convenient handle, by means of which the strength of signals in the telephone can be varied. The buzzer is arranged in a practically sound-proofed box, but can be removed for easy adjustment. A single head piece telephone was provided with the instrument, but a double head piece could be supplied if required at slightly increased cost.

Keith Cummins—better known to our sister magazine "Television" readers for his 625-line TV Receiver articles, sends us a photograph (left) of a receiver he has recently put in working order. It employs two valves and a 4.5V battery has been used for the l.t. supply giving each valve 2.25V in a series circuit. Keith says this helps since they are so ancient—and he is highly delighted by the performance.

Date is approximately 1925.



Wireless Experiments on an Aeroplane



Flanders' monoplane on which experiments with wireless were carried out in 1912.

One of our vintage radio enthusiasts, Mr. Leonard Adlard of Essex recently loaned us some copies of an old magazine called *The Marconigraph*—the official organ of the Marconi Co. All dated 1912, these magazines have some real gems of information in them and below we publish an extract which tells the story of an early exploit with an airborne transmitter.

"One of the applications of wireless is telegraphing from aeroplanes, airships and balloons. The advantage of being able to communicate with land or other stations whilst in the air has been well exemplified on many occasions.

On March 16th, 1912 when some wireless experiments were being carried out on Mr. Howard Flanders' monoplane at Brooklands Aviation Grounds near Weybridge, a curious incident occured. On the previous evening a trial flight was made after the wireless apparatus had been fitted to the machine and everything seemed in perfect working order. On the Saturday morning, as the weather was exceedingly favourable for flying, the machine was taken out again, but it was then that the mishap occured. The aviator was flying very low at the time, and on

landing his first skid apparently struck the ground owing to a too sudden descent and to the speed at which the aeroplane was moving at the time-approximately 60 miles per hour-the machine turning completely over. The aviator was thrown out of his seat. and when picked up was unconscious. The fuselage of the machine was smashed to two places and the propellor was also damaged. The wings had apparently escaped unhurt, but had to be stripped of their fabric and thoroughly overhauled. The exhaust pipes, radiators, and lubricating pipes on the engine were also damaged and the front skid of the aeroplane was broken in two. Amidst the debris, it would not have been surprising if the wireless apparatus had been smashed, especially as the oil tank beside which the wireless apparatus was fitted had been severely battered and was leaking badly. After removing the sand and dirt with which everything was covered, it was found, however, that the wireless apparatus had escaped quite undamaged and was in working order; even the aerial wire, which was attached to the broken fuselage remained intact!" -Amazing!


Ca! Ca! Ca! Ca! Ca!

If you have a Vintage CQ you would like included in Practical Wireless, drop a line to Colin Riches and Arthur Dow who will include it in the earliest available issue.

APPARATUS REQUIRED

... ex-Cable and Wireless Morse Operator (now alas teletype) wishes to acquire two early Morse keys (brass) to cherish and use on the amateur bands.—J. A. Van Walwyk, G3YRW, 321 Parkside Avenue, Barnehurst, Kent.

baseboard components which were produced in 1933. They include the dual-range coil, the combined dual-range short wave coil unit, the h.f. coil, screened tuning coils (pair or singles) and the twin tuning condenser with the built-in trimmer to match the coils. Also the 4, 5 and 7 pin valve holders.—G. Beasley, 31 York Avenue, Bedworth, Nr Nuneaton, Warks.



For those readers who have asked to see a close-up of the Walters Receiver (News . . . Jan. 1971).

TRA

EVERYTHING BRAND NEW & TO SPEC . LARGE STOCKS . NO SURPLUS

BARGAINS IN NEW SEMICONDUCTORS all power types supplied with free insulating sets MANY ITEMS AT NEW REDUCED PRICES

40361 40362 2N696 2N696 2N697 2N706 2N930 2N1131 2N1132 2N1302	550 68p 20p 22p 12p 29p 36p 40p 19p	2N2905A 2N2924 2N2925 2N2925 2N3053 2N3055 2N3702 2N3703 2N3703	47p 20p 22p 11p 27p 75p 13p 13p	40361 40362 AC107 AC126 AC127 AC128 AC158K AC176 ACY20	55p 63p 46p 20p 20p 20p 25p 27p 27p	BC148 BC149 BC153 BC154 BC157 BC168 BC169 BC167 BC168	14p 15p 19p 20p 19p 17p 18p 13p	BFX87 BFX88 BFY50 BFY51 BFY52 BSX20 C407 MC140 MP86531	29p 26p 28p 20p 28p 16p 17p 25p
2N1304 2N1305 2N1305 2N1306 2N1309 2N1613 2N1711 2N1893 2N2147 2N2218 2N2218A 2N2218A 2N2219 2N2219	23p 33p 33p 36p 36p 26p 26p 54p 53p 43p 43p 53p	2N3706 2N3707 2N3708 2N3709 2N3710 2N3711 2N3714 2N3819 2N4058 2N4058 2N4060 2N4060 2N4061 2N4062	18 p 18 p 18 p 18 p 18 p 18 p 18 p 18 p	AD140 AD142 AD149 AD161 AD162 AF114 AF115 AF127 AF129 AF239 ASY26 ASY28 BC107	58p 50p 40p 40p 30p 30p 28p 48p 27p 27p 14b	BC177 BC178 BC179 BC102L BC103L BC103L BC213L BC213L BC213L BC214L BC270 BCY71 BCY72 BF115 BF167 BF173	17p 19p 13p 13p 13p 25p 25p 25p 25p 23p 23p 23p	NKT211 NKT212 NKT214 NKT214 NKT274 NKT403 NKT405 OC71 OC81 OC81 DZTX300 ZTX301 ZTX301 ZTX302 ZTX304 ZTX500	250 250 280 280 250 290 250 250 270 220 220 230
2N2270 2N2369A 2N2483 2N2484 2N2646 2N2904A 2N2906	62p 19p 35p 42p 54p 42p 42p	2N4124 2N4126 2N4284 2N4286 2N4289 2N4291 2N4292	18p 27p 15p 15p 15p 15p	BC108 BC109 BC125 BC126 BC147	12p 14p 15p 22p 15p	BF194 BF195 BFX29 BFX84 BFX85	17p 18p 81p 25p 84p	ZTX501 ZTX502 ZTX503 ZTX504	25p 30p 25p 60p

100		The second		Sec. 450
	I -1. ~		m(m 1	RS

Code	Power	Tolerance	regulas
C	1/20W	5%	82 Ω-220 K Ω
00000	1/8W	5%	4-7 Ω-330 Κ Ω
C	1/4W	10%	4-7 Ω-10Μ Ω
Ü	1/2W	5%	4-7 Ω-10 Μ Ω
Č	1W	10%	4-7 Ω-10Μ Ω
MO	1/2W	2%	10Ω -IM Ω
ww	1W	$10\% \pm 1/20 \Omega$	0-22 Ω-3-9 Ω
ww	3₩	5%	12 Ω-10 Κ Ω
ww	7'W	5%	12 Ω-10K Ω

C = carbon film high stability low noise

MO = metal oxide Electrosil TR5 ultra low noise

WW = wire wound Plessey. Codes:

Values: E12 denotes series: 10, 12, 15, 18, 22, 27, 33, 39, 47, 56, 68, 82 and their decades. E24 denotes series: as E12 plus 11, 13, 16, 20, 24, 30, 36, 43, 51, 62, 75, 91 and their decades.

INTEGRATED CIRCUIT AMPLIFIERS

SINCLAIR IC10 complete with instruction book giving amplifier circuit details and range of applications.

Components pack for stereo Inc. mains transformer, controls etc. \$4.75 nett.

PLESSEY SI403A Now only 22:10 nett 3W into 7.5 Ω for 18V supply. Application data sent with two more.

WAVECHANGE SWITCHES LONG SPINDIFS

1P 12W; 2P 6W; 3P 4W; 4P 3W	24p each
SLIDER SWITCHES D.P.D.T.	15p each

NEON INDICATOR LAMPS

all 200/250V. Square bezel, red only	19p
Round chrome bezel red, amber, clear	24g each
Toggle switches, 250V a.c. 1.5A.	GDDE
chrome dolly and chrome milled nut S.P.S.T. 19:	p, S.P.D.T.

8-DeC's put an end to "birdsnesting". Components just plug in Saves valuable time. Use components again and again, S-DeC (70 points) only 21. Compact T-DeC, increased capacity, may be temperature-sycled. T-DeC (208 points) only 22:50. Full range stocked.

Values available	1 to 9	10 to 99 (see note below)	100 up
E12	7	6.5	6
E24	i	0.8	0-7
E12	1	0-8	0.7
E24	1.2	1	0.9
E12	2-5	2	1.8
E24	4	3.5	3
E12	7	7	6
E12	7	7	6
E12	9	9.	8
Dales a		at the same attends of	the house and in

Prices are in pence each for same ohmic value and power rating, NOT mixed values. (Ignore fractions of 1p. on total value of resistor order)

MULLARD polyester C280 series

250V 20% 0.01; 0.222; 0.033, 0.047 3p ea. 0.068; 0.1, 0.15 4p, 0.22 5p, 10%; 0.33 7p, 0.47 3p, 0.68 11p, 1\(\mu F\) 14p, 1.5\(\mu F\) 21p, 2.2\(\mu F\) 34p.

MULLARD SUB-MIN ELECTROLYTIC

400/4; 500/2.5.

LARGE CAPACITORS

High ripple current types: 1000/25 28p; 1000/50 41p; 1000/100 82p; 2000/25 37p; 2000/50 57p; 2000/100 81-44; 2500/64 77p; 2500/70 98p; 5000/25 82p; 5000/50 £1:20; 5000/100 £3:91; 10000/15 85p; 10000/25 £1:22; 10000/50 £3:20.

MEDIUM RANGE ELECTROLYTICS

Arial leads: 50/50 9p; 100/25 9p; 100/50 13p; 250/25 13p; 330/25 13p; 250/50 13p; 500/25 13p; 500/50 21p; 1000/25 20p; 1000/50 30p; 2000/25 30p; 2000/50 48p.

SMALL ELECTROLYTICS

Axial leads: 4.7/10: 4.7/25; 5/50 Sp ea. 10/10; 10/25; 10/50; 33/10; 50/10 Sp ea. 22/25; 25/50; 47/25; 100/10; 220/10 Sp ea.

EHAMELLED COPPER WIRE even No 8.W.G. only. 20xreels 16.22 S.W.G. 259; 24-30 S.W.G. 209; 32-34 S.W.G. 23p; 26-40 S.W.G. 25p; 4os reels 16-22 S.W.G. only 42p.

PEAK SOUND PRODUCTS **ENGLEFIELD 12 + 12 WATT AMPLIFIER**



Steree amplifier in modular kit form 12 watts per channel \$38-45; Cabinet kit only \$6. These prices nett. As reviewed in leading hi-fi publications

BAXANDALL SPEAKER SYSTEM

Designed by Peter Baxandall, Superb reproduction for its size. Handles 10 watts with case. Uses ELAC 15 \(\Omega\$ 59RM109 speaker Unit Kit £13.90 nett; built £19.40 nett.



MAINLINE AMPLIFIER KITS

RCA/8GB designed main amplifier kits. Input tensitivity 590–700mV for full output into $8\,\Omega$. Power Suitable unregincluding power supply power supply kit £4-60 N/A £5-75 £6-94 £8-49 nett £9-50 nett \$10.50 nett \$12.60 nett

30 WATT BAILEY AMP. PARTS

Bensitivity 1.2V for full output into 8Ω Transistors and PCB for one channel 26-40 Transistors and PCB for two channels 212-80 Capacitors and resistors (metal oxide) 22-00 per channel Complete unregulated power supply kit 24-75

ZENER DIODES

5% full range E24 values; 400mW: 2·7V to 30V l5p each lW: 6·8V to 82V 33p each l·5W: 4·7V to 75V 60p each Clip to increase l·5W rating to 3 watts (type 256F) 4p.

CARBON TRACK POTENTIOMETERS, long spindles

Double wiper ensures minimum noise level. Bingle gang linear $220~\Omega$, to $2\cdot2M~\Omega$ Bingle gang log $4\cdot7K~\Omega$ to $2\cdot2M~\Omega$ Dual gang linear $4\cdot7K~\Omega$ to $2\cdot2M~\Omega$ Dual gang log $4\cdot7K~\Omega$ to $2\cdot2M~\Omega$ Dual gang log $4\cdot7K~\Omega$ to $2\cdot2M~\Omega$ Log/antilog 10K, 47K, $1M~\Omega$ only Any type with 1A D.P. mains switch, extra 12p 12p 42p 42p 42p

Please note: only decades of 10, 22 and 47 are available within ranges quoted.

CARBON SKELETON PRE-SETS

Small high quality, type PR, linear only $100\,\Omega$, $220\,\Omega$ 470 Ω , 1K, 2K2, 4K7, 10K, 22K, 47K, 100K, 22K, 470K, 1M, 2M2, 5M, $10M\,\Omega$ Vertical or horizontal mounting 5p

THIS MONTH'S HIGHLIGHT OFFER

High grade audio transistor TYPE 2N3055—Max. dissipation 115 watts at 25°C. Max. volts 100 Vebo. The lowest priced of its kind. Ideal for up to 20KHz and heavy duty switching. 75p complete with insulating set, ea. suggested complementary drivers BFX29/BFX84 per matched pair 84p.

COMPONENT DISCOUNTS

10% on orders for components for £5 or more, 15% on orders for components for £15 or more (No discount on nett items).

POSTAGE AND PACKING

Free on orders over \$2. Please add 10p if under. Overseas orders welcome: carriage charged at cost.

PAYMENT BY CHEQUE

To avoid delay and comply with the law cheques must be drawn in decimal currency in U.K.

ELECTROVALUE

(Dept. PW.371) 28 ST. JUDES ROAD, ENGLEFIELD GREEN, EGHAM, SURREY

Hours: 9-5.30: Sat. 1 p.m. Tel.: Egham 5533 (STD 0784-3) Telex 264475

RADIO & TV COMPONENTS (Acton) Ltd.

21c HIGH STREET, ACTON, LONDON W.3. 6NG Personal shoppers to 323 Edgware Road, London, W.2. ALL ORDERS BY POST TO OUR ACTON BRANCH All enquiries S.A.E.

WITH VISCOUNT FIELD EFFECT TRANSISTORS



This superb stereo system is a real price break through. It comprises the VISCOUNT F.E.T. Mk I amplifier on which full details are given below, the famous Garrard SP 25 Mk III (including teak veneer base and transparent cover) with diamond cartridge or 2025 TC and the very successful DUO type 2 speakers. Measuring 17½ in x 10½ in x 6½ in, the Duo type 2 speakers are teak finished with matching Vynair grills. They incorporate a 3 ohm. 13in x 8in drive unit and Parasitic tweeter. Max. power handling 10 watts. Price £13:50 per pair plus

p. &p. £1·50.

Complete stereo system £43 plus £2·50 p. & p. or with Mk II Amplifier and Magnetic Cartridge £48 & £2·50 p. & p.

The Viscount

F.E.T. Mki £14.25 + 50 p. p. & p. High fidelity transistor stereo amplifier employing field effect transistors. With this feature and accompanying guaranteed specifications below, the Viscount F.E.T. vastly surpasses amplifiers costing far more.

65db (vol. max).

Specification—Output per channel 10 watts r.m.s. Into 3 ohms Frequency bandwidth 20 Hz to 20 kHz + 1db at 1 watt. Total distortion at 1 kHz at 9 watts 0.5% Input sensitivities CER. P.U. 100mV into 3 meg ohms. Tuner 100mV into 100K ohms. Tape 100mV into 100K ohms. Overload Factor Better than 26db.

The £25 Stereo system

The Duetto is a good quality stereo amplifier, attractively styled and finished. It gives superb reproduction previously associated with ampliflers costing far more.

SPECIFICATION-

R.M.S. power output 3 watts channel into 10 ohms speakers.

INPUT SENSITIVITY. Suitable for medium or high output crystal cart-ridges and tuners. Cross-talk better than 30dB at 1Kc/s.

CONTROLS: 4-position selector switch (2 pos. mono and 2 pos stereo) dual ganged volume control.

Signal to noise ratio-70db on all inputs (with vol. max). Controls—6 position selector switch (3 pos. stereo and 3 pos. mono). Separate volume controls for left and right channels. Bass ± 14db at 60 Hz. Treble (with D.P.S. on off) ± 12 db at 10 KHz. Tape recording output sockets on each channel. Size 12½in. 6in. 2¾in. in simulated teak case. BUILT & TESTED.

MkII (MAG P.U.) £15.75 plus 50p. p. & p. Specification same as Mk. 1, but with the following inputs. Mag. P.U. CER. P.U. Tuner. Spec. on Mag. P.U. 3mV at 1 kHz input impedance 47K. Fully equalised to within ±1db RIAA. Signal to noise ratio—



TONE CONTROL Treble lift and cut Separate on off switch. A preset balance control.

Garrard Changer from

Cover and teak finish plinth

Duo Type I speakers (see opp. page)

The above items purchased together

£4.20 37p £25 £1.50

£4.75 37p

SOUND 5

50 WATT AMPLIFIER & SPEAKER SYSTEM



The Sound Fifty valve amplifier and speakers are sturdily constructed with smart housings and thoroughly tested electronics. They are designed to last-to withstand the knocks and bumps of life on the road. Built for the small and medium sized gig, they are easy to handle and quick to set up and can be relied upon to come over with all the quality and power you need.

Output Power: 45 watts R.M.S. (Sine wave drive). Frequency response:

—3dB points 30Hz at 18KHz. Total distortion: less than 2% at rated output. Signal to noise ratio: better than 60dB.

Speaker Impedance: 3, 8 or 15 ohms. Bass Control Range: ± 13dB at 60Hz. Treble Control Range: ± 12dB at 10 KHz. Inputs: 4 inputs at 5mV into 470K. Each pair of inputs controlled by separate volume control. 2 inputs at 200mV into 470K.

To protect the output valves, the incorporated fail safe circuit will enable the amplifier to be used at half power.

SPEAKERS! Size 20" × 20" × 10" incorporating Baker's 12" heavy duty 25 watt high flux, quality loudspeaker with cast frame. Cabinets attractively finished in two tone colour scheme—Black and grey.

COMPLETE SYSTEM

Sound 50 amp and 2 speakers

or available separately.

Amplifier £28.50 plus £1.50 P. & P.

Speakers £12.50 each plus £1.75 P. & P.



The ELEGANT SEVEN Mk. III (350m W Output)

7 transistor fully-tunable M.W.—L.W. superhet portable. Set of parts. Complete with all components, including ready etched and drilled printed circuit board—back printed for foolproof construction.
MAINS POWER PACK KIT: 47p extra.

Price £5.25 plus 37p. P. & P. Circuit 13p FREE WITH PARTS.



DORSET (600m W Output) Price £5.25 plus 37p P. & P. FREE WITH PARTS

7-transistor fully tunable M.W.—L.W. super-het portable—with baby alarm facility. Set of parts. The latest modulised and pre-alignment techniques makes this simple to build. Sizes: 12 x 8 x 3in.

MAINS POWER PACK KIT: 47p extra.



THE RELIANT MK III SOLID-STATE GENERAL PURPOSE AMPLIFIER

in simulated teak case £7.25 plus P. & P. 37p

SPECIFICATIONS

Output ± 10 watts. Output impedance—3 to 4 ohms. Inputs 1. -xtal mic 10mV Tone Controls—Treble control range ± 12dB at 10KHz. 2. -gram/radio 250mV. Bass control range ± 13dB at 100Hz.

at 100Hz.

Frequency Response—(with tone controls central) Minus 3dB points at 20Hz and 40KHz. Signal to Noise Ratio—better than -60dB.

Transistors—4 silicon Planar type and 3 Germanium type. Mains input—220/250V. A.C. Size of chassis—10½in. x 4½in. x 2½in. For use with Std. or L.P. records, musical instruments, all makes of pick-ups and mikes. Built and tested.

THE DUO SPEAKER SYSTEM

Similar in design to those on the previous page the 2-way speaker system is beautifully finished in polished teak veneer. It is ideal for wall or shelf mounting either upright or horizontally.

Type 1 SPECIFICATION :-Impedance 8 or 10 ohms (please state requirement). It incorporates high flux 7in. x 3½in. speaker and 2½in. speaker. Teak finish 11½in. x 6in. x 5½in. £4.20 each. 37p P. & P.

Beautifully designed to blend with the interiors of all cars. Permeability tuning and long wave loading coils ensure excellent tracking, sensitivity and selectivity on both wave bands. R.F. sensitivity at 1 MHz is better than 8 micro volts. Power output into 3 ohm speaker is 3 watts.

Originally sold completely built for £15.4.6 (£15.23) Pre-aligned I.F. module and tuner together with comprehensive instructions guarantees success first time. 12 volts negative or positive earth. Size 7in x 2in x 41in deep.

See top of previous page for address



plus P. & P. 37p. Circuit diagram 13p. Free with parts Speaker, baffle and fixing kit £1.25 extra plus 20p. p. & p. Postage free when ordered with



Sinclair Project 60



the world's most advanced high fidelity modules

Sinclair Project 60 presents high fidelity in such a way that it meets every requirement of performance, design, quality and value and now that the remarkable phase lock loop stereo FM tuner is available, it becomes the most versatile of high fidelity systems. With Project 60, it is possible to start with a

modest mono record reproducer and expand it to a sophisticated stereophonic radio and record reproducing system of fantastically good quality to hold its own with any other equipment, no matter how expensive. Project 60 is a unique high fidelity module system where compactness and ease of assembly are combined with

	System	The Units to use	together with	Cost of Units
Ā	Simple battery record player	Z.30	Crystal P.U., 12V battery volume control	89/6 (£4.47½)
В	Mains powered record player	Z.30, PZ.5	Crystal or ceramic P.U. volume control etc.	£9.9.0 (£9.45)
С	20+20 W. R.M.S. stereo amplifier for most needs	2 x Z.30s, Stereo 60, PZ.5	Crystal, ceramic or mag. P.U., most dynamic speakers, F.M. tuner etc.	£23.18.0 (£23.90)
D	20+20 W. R.M.S. stereo amplifier with high performance spkrs.	2 x Z.30s, Stereo 60, PZ.6	High quality ceramic or magnetic P.U., F.M. Tuner, Tape Deck, etc.	£26.18.0 (£26.90)
E	40+40 W. R.M.S. de- luxe stereo amplifier	2 x Z.50s, Stereo 60 PZ.8, mains trsfrmr	As for D	£32.17.6 (£32.87½)
F	Outdoor P.A. system	Z.50	Mic., up to 4 P.A. speakers controls, etc.	£5.9.6 (£5.47½)
G	Indoor P.A.	Z.50, PZ.8, mains transformer	Mic., guitar, speakers, etc., controls	£17.8.6 (£17.42½)
Н	High pass and low pass filters	A.F.U.	C, D or E	£5.19.6 (£5.97½)
J	Radio	Stereo F.M. Tuner	C, D or E	£25.0.0


circuitry that is far in advance of any other manufacturer in the world. Thus it is extraordinarily easy to assemble any combination of modules using nothing more complicated than the simplest of tools, and you certainly do not have to be experienced to build with complete confidence. The 48 page manual free with Project 60 equipment makes everything easy and you can house your assembly in an existing cabinet, motor plinth, free standing cabinet or virtually any arrangement you wish. Once you have completed your assembly you will have superlatively good equipment to give you years of service and enjoyment. You will have obtained superb value for money because Project 60 is the best selling modular system in Europe and can therefore be produced at extremely competitive prices and with excellent quality control.

Sinclair Radionics Ltd., London Road, St. Ives, Huntingdonshire PE17 4HJ. Tel; St. Ives (048 06) 4311



Sinclair Project 60

Z.30 & Z.50 power amplifiers



The Z.30 and Z.50 are of advanced design using silicon epitaxial planar transistors to achieve unsurpassed standards of performance. Total harmonic distortion is an incredibly low 0.02% at full output and all lower outputs. Whether you use Z.30 or Z.50 amplifiers in your Project 60 system will depend on personal preference, but they are the same size and may be used with other units in the Project 60 range equally well.

SPECIFICATIONS (Z.50 units are inter-changeable with Z.30s in all applications). **Power Outputs**

Z.30 15 watts R.M.S. into 8 ohms using 35 volts: 20 watts R.M.S. into 3 ohms using 30 volts. 2.50 40 watts R.M.S. into 3 ohms using 30 volts.
30 watts R.M.S. into 8 ohms, using 50 volts.
Frequency response: 30 to 300,000 Hz±1dB
Distortion: 0.02% into 8 ohms
Signal to noise ratio; better than 70dB un-

Input sensitivity: 250mV into 100 Kohms. For speakers from 3 to 15 ohms impedance. Size 3½ x 2½ x ½ in.

Built, tested and guaranteed with circuits and instructions manual 89/6 (f4 471) 89/6 (£4.47½)

Built, tested and guaranteed with circuits and instructions manual 109/6 (£5.47½)

Power Supply Units





Designed specially for use with the Project 60 system of your choice.

Illustration shows PZ.5 to left and PZ.8 (for use with Z.50s) to the right. Use PZ.5 for normal Z.30 assemblies and PZ.6 where a stablised supply is essential.

PZ-5 30 volts unstabilised £4.19.6 (£4.97½)

PZ-635 volts stabilised £7.19.6 (£7.97½) PZ-845 volts stabilised

(less mains transformer) £5.19.6 (£5.97½) PZ-8 mains transformer £5.19.6 (£5.97½)

Guarantee

If within 3 months of purchasing Project 60 modules directly from us, you are dissatisfied with them, we will refund your money at once. Each module is guaranteed to work perfectly and should any defect arise in normal use we will service it at once and without any cost to you whatsoever provided that it is returned to us within 2 years of the purchase date. There will be a small charge for service thereafter. No charge for postage by surface mail, Air-mail charged at cost

Stereo 60 pre-amp/control unit



Designed for the Project 60 range but suitable for use with any high quality power amplifier. Again silicon epitaxial planar transistors are used throughout, achieving a really high signal-to-noise ratio and excellent tracking between channels. Input selection is by means of push buttons and accurate equalisation is provided for all the usual inputs.

SPECIFICATIONS

Input sensitivities: Radio-up to 3mV, Mag. p.u. 3mV: correct to R.I.A.A. curve ± 1dB:20 to 25,000 Hz. Ceramic p.u.-up to 3mV: Aux-up to 3mV.

Output: 250mV. Signal-to-noise ratio: better than 70dB.

Channel matching: within 1dB.

Tone controls: TREBLE + 15 to -15dB at 10KHz; BASS + 15 to -15dB at 10Hz.

Front panel: brushed aluminium with black knobs

and controls. Size: 8½ x 1½ x 4 ins.

Built, tested and guaranteed.

£9.19.6 (£9.97%)

Active Filter Unit



For use between Stereo 60 unit and two Z,30s or Z.50s, and is easily mounted. It is unique in that the cut-off frequencies are continuously variable, and as attenuation in the rejected band is rapid (12dB/octave), there is less loss of the wanted signal than has previously been possible. Amplitude and phase distortion are negligible. The A.F.U. is suitable for use with any other amplifier system. Two stages of filtering are incorporated - rumble (high pass) and scratch (low pass). Supply voltage - 15 to 35V. Current - 3mA. H.F. cut-off (-3dB) variable from 28kHz to 5kHz. L.F cut-off (-3dB) variable from 25Hz to 100Hz. Distortion at 1kHz (35V, supply) 0.02% at rated output.

Built, tested and guaranteed

£5.19.6 (£5.97½)

Stereo FM Tuner



first in the world to use the phase lock loop principle

Before production of this tuner, the phase lock loop principle was used for receiving signals from space craft because of its vastly improved signal to noise ratio over other systems. Now, for the first time, the principle has been applied to an FM tuner with fantastically good results. Other original features include varicap diode tuning, printed circuit coils, an I.C. in the specially designed stereo decoder and squelch circuit for silent tuning between stations. Sensitivity is such that good reception becomes possible in difficult areas. Foreign stations can be tuned in suitable conditions and often a few inches of wire are enough for an aerial. In terms of a high fidelity this tuner has a lower level of distortion than any other tuner we know. Stereo broadcasts are received automatically as the tuning control is rotated, a panel indicator lighting up as the stereo signal is tuned in. This tuner can also be used to advantage with any other high fidelity

SPECIFICATIONS:

Number of transistors: 16 plus 20 in I.C. Tuning range: 87.5 to 108 MHz.

Capture ratio: 1.5dB Sensitivity: 2µV-for 30dB guieting: 7µV for full limiting. Squelch level: 20µV.

A.F.C. range: ±200 KHz Signal to noise ratio: >65dB
Audio frequency response: 10Hz—15KHz

(±1dB)
Total harmonic distortion: 0.15% for 30%

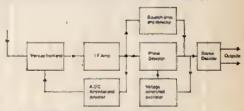
modulation

Stereo decoder operating level: 2µV Pilot tone suppression: 30dB

Cross talk: 40dB I.F. frequency: 10.7 MHz

Output voltage: 2 x 150mV R.M.S.
Aerial Impedance: 75 Ohms
Indicators: Mains on: Stereo on; tuning indicator

Operating voltage: 25-30 VDC Size: 3.6 x 1.6 x 8.15 inches: 91.5 x 40 x 207 mm



Price: £25 built and tested. Post free

To: SINCLAI	RADIONICS	LTD LONDON	ROAD ST.	IVES	HUNTINGDONSHIRE	PE17	4HJ
Please send			Name	9			
		* .	Addre	ess		***	
for which I en	close cash/che	que/money orde	er.		4	P۱	N.471

Sinclair IC10/Q16/Micromatic



The world's most advanced high fidelity amplifier

This is the world's first monolithic integrated circuit high fidelity power amplifier and preamplifier. The circuit itself is a chip of silicon only a twentieth of an inch square by one hundredth of an inch thick, having 5 watts RMS output (10 watts peak). It contains 13 transistors (including two power types). diodes, 1 zener diode and 18 resistors, and is encapsulated in a solid plastic package which holds the metal heat sink and connecting pins. This exciting device is more rugged and has considerable performance advantages, including complete freedom from thermal runaway and a very low level of distortion. The IC10 is primarily intended as a full performance high fidelity power and preamplifier, for which application it only requires the addition of such components as tone and volume controls and a battery or mains power supply. It may also be used in other applications including car radios. electronic organs, servo amplifiers (it is do coupled throughout) etc.

Circuit Description

The first three transistors are used in the pre-amp and the remaining 10 in the power amplifier. Class AB output is used with closely controlled quiescent current which is independent of temperature. There is generous negative feedback round both sections and the amplifier is completely free from crossover distortion at all supply voltages, making battery operation eminently satisfactory.

Each IC10 is sold with a comprehensive manual giving circuit and wiring diagrams for a large number of applications in addition to high fidelity. These include oscillators, etc. The pre-amp section can be used as an RF or IF, amplifier without any additional transistors.

Specifications:

Output: 10 watts peak, 5 watts RMS continuous. Frequency response: 5Hz to 100kHz 1± dB. Total harmonic distortion: Less than 1% at full


Load impedance: 3 to 15 ohms.

Power gain: 110 d8 (100,000,000,000 times)

Supply voltage: 8 to 18 volts. (A Sinclair power unit, PZ.7 is available for mains operation).
Size: 1 x 0.4 x 0.2 in, plus heat sink and tags. Sensitivity 5 mV.

impedance: Adjustable externally up to

Price (with manual): 59/6 (£2.971) post free.



High fidelity loudspeaker

The Q16 employs the well proven acoustic principles specially developed by Sinclair in which a special driver assembly is meticulously matched to the characteristics of the uniquely designed cabinet. In reviewing this exclusive Sinclair design, technical journals have justly compared the Q16 with much more expensive loudspeakers. Its shape enables the Q16 to be positioned and matched to its environment to much better effect than is the case with conventionally styled enclosures. A solid teak surround with a special all-over cellular foam front is used as much for appearance as its ability to pass all audio frequencies.

This elegantly designed shelf mounting speaker brings genuine high fidelity within reach of every music lover.

Construction: Special sealed seamless sound or pressure chamber with internal baffle.

Loading: up to 14 watts TMS. Input impedance: 8 ohms.

Frequency response: From 60 to 16,000 Hz, confirmed by independently plotted B and K curve. Driver unit: Special high compliance unit having massive ceramic magnet of 11,000 gauss, aluminium speech coil and a special cone suspension for excellent transient response.

Size and styling: 9% in square on face x 4% in, deep with neat pedestal base. Black all-over cellular foam front with natural solid teak surround.

Price £8.19.6. (£8.971)

Micromatic



Britain's smallest radio

Considerably smaller than an ordinary box of matches, this is a multi-stage AM receiver brilliantly designed to provide remarkable standards of selectivity, power and quality for its size. Powerful AGC counteracts fading from distant stations; bandspread at higher frequencies makes reception of Radio 1 easy. The plug-in magnetic earpiece provided matches the Micromatic's output to give wonderful standards of reproduction. Everything including the special ferrite rod aerial and batteries is contained within the minute and attractively designed case. Whether you build a Micromatic kit or buy this amazing receiver ready built and tested, you will find it as easy to take with you as your wrist watch, and dependable under the severest listening conditions.

Specifications:

Size: 36 x 33 x 13 mm (14/s x 13/to x ½ in.)
Weight: including batteries, 28.4 gm (1 oz.).
Case: Black plastic with anodised aluminium front panel and spun aluminium dial.

Tuning: medium wave band with bandspread at higher frequencies, (550 to 1,600 Hz).

Earpiece: Magnetic type.
On/off switching: By inserting and withdrawing earpiece plug.

Kit in pack with earpiece, case, instructions and solder 49/6 (£2.47½). Ready built, tested and guaranteed, with earpiece 59/6 (£2.97½).

Two Mallory Mercury batteries type RM675 required, From radio shops, chemists, etc.

To: SINCLAIR RADIONICS LTD LONDON ROAD ST. IVES HUNTINGDONSHIRE PE17 4HJ

Please send

Name

Address

for which I enclose cash/cheque/money order.

PW.471

Sinclair Radionics Ltd., London Road, St. Ives, Huntingdonshire PE17 4HJ. Tel: St. Ives (048 06) 4311





RANGE OF SOLID STATE A.C. MAINS AMPLIFIERS

Employing only

high grade components and transistors.



LT55 6 WATT **AMPLIFIER**

A HIGH FIDELITY UNIT PRO-VIDING EXCELLENT RESULTS AT MODEST OUTPUT LEVELS.

Recommended Retail price


Size 9½×2½×5½in. Approx.

Controls (5) Volume, Bass

Treble, Mains Switch, Input
Selector Switch. Sensitivity 5 mv (max).
Frequency Response 30-20,000 cps—2dB
Harmonic Distortion 0.5% at 1,000 cps
Output Rating I.H.F.M. 6 Watt
Input Sockets for "Mike," Gram and
Radio Tuner/Tape Recorder.
Suitable for speakers 3-15 chms. Suitable for speakers 3-15 ohms.

LT66 12 WATT STEREO AMPLIFIER

A TWIN CHANNEL VERSION
OF THE LTS5 PROVIDING
UP TO 6 WATTS I.H.E.M.
HIGH FIDELITY OUTPUT ON
EACH CHANNEL.
Switched Input Facilities
Socket (1) Tape or crystal PU
(2) Radio Tuner (3) Ceramic PU
Microphone. Microphone.



Recommended Retail price Size 12×31×6in. Approx.

Controls (6) Volume, Bass, Treble, Balance, Mains Switch, Input Selector Switch, Stereo/Mono Switch.

Facia Plate Rigid Perspex with black/silver background and matching black edged knobs with silver finish centres.

If required an attractive wood cabinet with venser finish can be supplied for any model Prices From £3.50

PLEASE SEND A STAMPED ADDRESSED ENVELOPE FOR FULL DETAILS OF ABOVE UNITS

AVAILABLE FROM YOUR LOCAL HI-FI DEALER

Wholesale and Retail enquiries to:

LINEAR PRODUCTS LTD. Electron Works, Armley, Leeds

P.W. COMMUNICATIONS RECEIVER

(P.W. DEC. '70)

Was built entirely from parts supplied by us. Kits of parts exactly to spec:-

£2.90 £1.80 Audio Amp Pre Sel./1st Con..... £5.50 Power Supply
COMPLETE KIT All of above plus sub chassis material and F/T capacitors £2.50

£20.00 OTHER W. CAMERON DESIGNS

F.M. Stereo Decoder (May '70)

£4.80

S.A.E. for list. Post and packing per order 15p (Post free on complete kits)

C & D ELECTRONICS 1, Neville Road, St. Lukes Cross, Sunderland

NEW VALVES!

Guaranteed and Tested 24-HOUR SERVICE

IRS	-27	30PL14	-67	EBC33	-38	EL33	-46	PCF805	+64	R19	-31
185	-21	CCH35	-65	EBF89	+80	EL84	-24	PCF806	-58	U25	-68
IT4	18	DAC32	-33	ECC81	-17	EY51	-85	PCL82	-83	U26	-63
384	-28	DAF91	-21	ECC82	-20	EY86	-81	PCL84	-35	U191	-60
3V4	-37	DAF96	-35	ECC83	-23	EZ80	-22	PCL85	+42	U251	-70
6/30L2	-57	DF33	-37	ECF80	-28	EZ8I	-23	PCL86	-40	U329	-70
6AQ5	-25	DF91	-16	ECF82	-28	KT61	-46	PFL200	-54	UABC80	-80
6BW7	-57	DF96	-35	ECH35	-27	KT66	-82	PL36	-49	UBF89	-81
6F23	-71	DK32	-33	ECH81	-28	N78	-85	PL81	-48	TCC85	-36
6F25	-60	DK91	-27	ECL80	-88	PC86	-49	PL82	-29	UCH81	-32
25L8GT	-22	DK92	-41	ECL82	-31	PC88	-49	PL83	-34	UCL82	-84
30015	-62	DK96	-36	ECL86	-37	PC97	-87	PL84	80	UCL83	-49
30CL8	. 63	DL35	-23	EF39	+22	PC900	+85	PL500	-64	UF89	-80
30P5	-72	DF33	+28	EF80	-24	PCC84	-31	PL504	-65	UL84	-32
30FL1	-62	DL94	-37	EF85	-28	PCC89	-46	PY32	-54	UY85	-27
30L15	-63	DL96	+36	EF86	-31	PCC189	+50	PY33	+54	277	-18
30L17	-71	DY86	-26	EF89	-23	PCF80	.29	PY81	-25		
30P4	-60	DY87	-26	EF91	-12	PCF86	-45	PY82	-25		
30P19	-60	EABC80	-31	EF183	-27	PCF801	-82	PY800	-85		
30PL1	-61	EB91	-11	EF184	-80	PCF802	-44	PY801	-85		

Postage on 1 valve 5p, on 2 or more valves 3p per valve extra. Any parcel insured against damage in transit 3p extra. Office address, no callers.

GERALD BERNARD

83, OSBALDESTON ROAD, STOKE NEWINGTON, LONDON, N.16



First Class Makers—We Must Not Mention Name!

THIS OFFER ONLY FROM US! Due to Shopertunities' sensational scoop purchase of entire advance shipment for cash not only do you get this fabulous, brand spanking new 1971 model, fully translatorised, portable/mains, 625-line TV with BIG 12" SCREEN well ahead of everyone else but you SAVE £31.50 AS WELL! Even if you've got the biggest, most expensive colour TV already-you'll love this! And at our amazing price you could even afford to buy one as a second set! Brilliantly designed incorporating the very latest techniques and refinements i Beautifully made and finished. Superb performance I Carry it from room to room as desired, simply plug in--no waiting, no "warming-up," no old fashioned outside aerials—perfect sound and crystal clear vision almost instantly! Control outside aerials—perfect sound and crystal clear vision almost instantly! Control sound from a whisper to a roar—no image rejection, even on maximum volume! Full range of simple controls. Extra smooth station selection dial. Size overall approx. 15½"× 11"× 11½". Weight 19½lbs approx. 220/240v AC. Yes, only £51.97 carr. etc. £1. (Certified guarantee sent with every set.) No more to pay! This fantastic offer may never be repeated—so why not get two or more, while the going's good? Get one for grandma! Get one for the children! Get one for the bedroom! Get one as a gift! At Shoperfunities incredible price you just can't lose! Send or call.



What everyone's been waiting for—THE LATEST 1971
MODEL, SUPERSEDING ALL PREVIOUS MODELS:—
THE FANTASTIC BRAND NEW RUSSIAN "MERIDIAN" 5-WAVEBAND PORTABLE RADIO, DESIGNED FOR WORLD WIDE RECEPTION. Only
finally put into production after incorporation of every conceivable possible
up-to-date technological improvement had been carefully considered and
thoroughly examined, So advanced it will probably make your present radio
seem like a "crystal set"! It's far better than any 6-wave radio even they have
produced! Finest value we've ever offered! we're almost giving them away at
£9.97—a mere fraction of even today's Russian miracle price! We challenge
you to compare performance and value with that of £34 radios! "You can't lose.
Instant refund if you are not astounded! Purer and sweeter tone than ever! Much
wider band spread than hitherto for "pin-point" station selection! Once again
the Russians have proved their fantastic ability in the field of electronics—brilliantly
reflecting their advanced micro-circultry techniques in the field of spaceship and
satellite communications. YOU GET THIS AMAZING SET FROM US AT A PRICE
THAT BEARS NO RELATION TO ITS TRUE VALUE! Yes, 5 separate wavebands.
Including Standard Long, Medium and Short Waves to cover the world!
Unique side control waveband selection unit gives incredible ease of station
tuning! Thousands of different transmissions and stations at your fingertipe. Unique side control waveband selection unit gives incredible ease of station tuning! Thousands of different transmissions and stations at your fingertips 24 hours a day, even ships at sea and messages from all over the world—nothing is secret! The radio enthusiast can have the world in the paim of his hand! Superb, sweet tone—controlled from a whisper to a roar that will fill a hall! Genuine push-pull output! Separate ON/OFF volume and Treble/Bass tone controls! Take it anywhere—runs economically on standard batteries, Internat ferrite rod aerial plus built-in telescopic aerial extending to full 33-in. length. It's also a fabulous CAR RADIO—any speed, requires no additional aerial. UNIQUE! Elegant Black, White and Chrome finish case. SIZE 10½" × 8" × 3½" overall approx. Magnificently designed and made to give years of perfect service. With WRITTEN GUARANTEE, manual with simple operating instructions and circuit diagram. ONLY £9.97, POST ETC., 43p. Standard batteries 25p extra. Can also be used through extension amplifier, tape recorder or public address. Send or call.

SHOPERTUNITIES LTD. S.L.

Dept. WP/4, 164 UXBRIDGE ROAD, (facing Shepherd's Bush Green), LONDON, W12 8AQ (Thurs. 1, Fri. 7). Also 37 High Helborn, London. W.C.1 (Wed. 1, Thurs. 7). Both stores open from MON.-SAT, from 9 2.m. until 6 p.m.

HI-FI DISCOUNT

COMET COMET

Rec	. Relail	Comet
	Price	Price
STEREO AMPLIFIERS		
ARMSTRONG 521	56:00	44-50
DULCI 207	25.00	17:00
*DULCI 207M	30.00	21.00
FERROGRAPH F307	59-00	48-00
GOODMANS Maxamp	54-00	38-00
LEAK Stereo 30 Plus	56 - 50	44-75
LEAK Stereo 30 Plus, in teak case	62-50	49 - 50
LEAK Stereo 70	69-00	55.00
LEAK Stereo 70, In teak case	75.00	59 - 50
*LINEAR LT 66	21-00	17.00
METROSOUND ST20	36-00-	28.00
PHILIPS RH 591	76·75 51·75	59.00
PHILIPS RH 590	28:00	39·50 22·00
	62-10	43.00
PIONEER SA500	98-00	70.00
PIONEER SA900	134-10	97.00
PIONEER Reverberation	45 - 50	33-00
ROGERS Rayensbourne	59 - 50	47.00
ROGERS Ravensbourne (cased)	64 - 00	50-00
ROGERS Ravensbrook Mk. II	47-50	38-00
ROGERS Ravensbrook (cased)		
Mk. II	52-50	42.00
*SINCLAIR 2000	30.45	23 - 00
SINCLAIR PROJECT 60/2 X Z30/	00.00	47.00
PZ5 SINCLAIR PROJECT 60/2 X Z50/	23.90	17-00
PZ8/trans	32-88	23 - 50
SINCLAIR Neoteric	61-95	46.00
SINCLAIR 3000	45-00	38 - 00
TELETON 203E	28 - 75	20 - 00
TELETON GA 101 30w RMS	37 - 50	28 - 50
VOLTEX 100w. Stereo Discotheque,		
8 electronically mixed inputs	185 00	139 - 00
Starred Items above take ceramic of	artridoe	s only.
All others take both ceramic and	magneti	c cart-
ridges.		
	4	

TUNERS		
*ARMSTRONG 523 AM/FM	53 - 76	45-00
*ARMSTRONG 524 FM	41.89	35-00
ARMSTRONG M8 Decoder	9.50	8-00
*DULCI FMT.7 FM	22:05	18-00
DULCI FMT.7S Stereo	31.00	25-25
GOODMANS Stereomax	82 - 52	49-95
LEAK Stereofetic Chassis	66 - 50	52.00
LEAK Stereofetic in teak case	72 - 50	59-00
PHILIPS RH 690	44 - 50	35-50
PHILIPS RH 691	89-00	75-50
PIONEER TX500 AM/FM	77-94	64-00
PIONEER TX900 AM/FM	153-69	125-00.
ROGERS Ravensbourne	61-89	50.00
ROGERS Ravensbrook	45-01	40-00
ROGERS Ravensbrook (cased)	51-26	43-00
*SINCLAIR 2000	26 - 73	19-25
SINCLAIR Project 60	25-00	21.00
TELETON GT 101	45.50	34.00
TELETON 201X FM	36-00	30.00
American and in the state of th	00 00	44.44

All above Tuners are complete with MPX Stereo Decoder except where starred.

	0				
THEM	CD.	A M	DI	151E	99

AKAI 6600	142 - 53	112 00
ARENA R500	82-00	87-00
ARENA 2400	90-30	72-00
ARENA 2600 Stereo AM/FM	111-30	94-00
ARENA 2700	105-00	85-00
ARENA T1500F	72 - 45	60 - 00
ARENA T9000	303 - 45	258 00
ARMSTRONG M8 Decoder	9.50	8-00
ARMSTRONG 525	91-89	77-00
ARMSTRONG 526	104-71	87-00
GOODMANS 3000,	77 73	53-00
*PHILIPS RH 781	74:98	55-00
PHILIPS RH 790	135-00	109-00
DIONIED MYSSA AMENICAL		
PIONEER KX330 AM/FM/SW	78 -62	63-00
PIONEER SX770 AM/FM	160 43	126 00
PIONEER SX990 AM/FM	194 - 74	150 - 00
*TELETON F2000	51 - 50	32 00
TELETON 7 AT 20	105:00	80-00
TELETON 10AT1 150w. RMS	160 00	109-00
TELETON TFS50	75 - 50	56-00
*TELETON R.8000 with Speakers	63.25	50-00
TELETON CR55	120-00	95-00
WHARFEDALE 100.1	131-25	105-00
Starred Items above take coromic	nadeldaa	a anlu

Starred items above take ceramic cartridges only. All others take both ceramic and magnetic cartridges.


All the above Tuners and Tuner/Amplifiers include MPX Stereo Decoder with the exception of Armstrong where decoder is extra as listed.



THROUGHOUT THE U.K.
Pictured, Service Dept at Clough Rd, Hull also at Leeds, Goole, Wakefield, Doncaster, and Bridlington

Rec.	Retail Price	Comet Price
PICKUP ARMS		1
GOLDRING Lenco L75	12:33	10·50 7·00
SME 3009 with \$2 Shell	9·29 31-31	26-00
SME 3012 with S2 Shell	33 · 36	29-00
CARTRIDGES		
GOLDRING 800	13·00 10·69	7·50 8·00
GOLDRING 800E	18-86	12-25
GOLDRING 800 Super E *GOLDRING CS90 Stereo	26·01 5·20	20 · 00 4 · 25
*GOLDRING CS91/E	7-81 6-50	6·25 5·25
EMPIRÉ 100ZE/X	63-00 44-50	52·50 36·00
EMPIRE 999VE/X	27-60	22-50
EMPIRE 999SE/X	21·00 16·50	17·50 13·00
EMPIRE 999/X	11 - 50 12 - 85	9·25 10·25
EMPIRE 909E/X EMPIRE 909X	9-00	7.50
EMPIRE 90EE/X ORBIT Magnetic NM 22 Spe	g-75 cial Pri	8·00 ce 2·90
PICKERING V15 AC2 ORTOFON SL15E ORTOFON 2X15K Transformer	8 · 40 29 · 65	7·00 23·75
ORTOFON 2X15K Transformer	7:00 7:41	5 · 25 5 · 25
SHURE M3DMSHURE M31E	12-05	9 - 50
SHURE M32E SHURE M32-3 SHURE M44-5	11-10	8-75
SHURE M44-5	11-10	8-50
SHURE M44-7 SHURE M-44C	10-29	8-00
SHURE M44E	12·05 12·95	9·50 10·25
SHURE M75G SHURE M75-6	17-60 16-70	14-00 13-00
SHUKE MIDEN	19-45	15-00
SHURE M75E-95GSHURE M75E	23 · 15 21 · 30	18-00 16-00
SHURE W75E/D19SHURE V15-11	23·15 40·76	19·00 30·00
SHURE V15-11-7	38-90	29.00
Starred cartridges above are ceramic magnetic.	. All oth	ers are
TURNTABLES		
GARRARD SP25, fully wired G800 Magnetic Cartridge. C	with Go	oldring
base, plinth and cover—Speci	BI PTIC	6 ZO - 95
DUAL 1219 transcription DUAL 1209 transcription	42-62	50-00 35-00
GARRARD SP25 Mk III	16 · 45 21 · 25	11-90 15-90
GARRARD SL75 B	38·95 53·27	28·50 38·50
GARRARD \$195 B	38.07	29-50
GARRARD 3500, with GKS Cart-	32-77 17-23	26-90
ridge Base and Cover to fit GARRARD		
GARRARD 408	13.84	10.97
GARRARD AP 76	28-88	21 - 50
ridge and Cover GOLDRING GL69 Mk. II	26 · 63	23·90 22·50
GOLDRING GL69 P MX. II	35·14 36·41	29·50 33·90
GOLDRING GL75 P	46-94	41-90
GOLDRING Covers for 69P and 75P GOLDRING C99—plinth and cover	4-21	3.50
for G99GOLDRING G99	11 · 45 26 · 00	9-90 23-90
for G99 GOLDRING G99 GOODMANS 3025	37 · 74 15 · 75	26-90
MCDONALD MF 00	(9.15	12-25

R	ec. Retail Price	Comet Price
McDONALD 610	20-00	15-90
MP 60 and 610 S	peçiai Pri	ce 4·50 17·00
PHILIPS 228PHILIPS GA 146	31.50	25-00
DUITIDE 917	3030 - 6300	28 · 00 57 · 50
PIONEER PL 124	69-00 50.90	39 95
PHILIPS 202 Electronic PIONEER PL 12A PIONEER PL11 THORENS TX 25 cover	50,90 57.90	39.00
THORENS TX 25 cover	8 · 22 75 · 89	62-00
		33 00
THORENS TD125AB THORENS TD150AB Mk, II	120·20 47·43	100-00 41-00
THORENS TX11 Cover	4-11	3-75
CREAVERO		
SPEAKERS	13-00	10-85
ARENA HT 16B & W Model 70		115-00
B & W Model 70 B & W DM3 B & W DM1	63-00	53-00 25-50
B & W DM1	32.00	18-00
CELESTION Ditton 15	29.00	23-00
CELES HUN DIFFOR 22	. 38'83	47-00 19-00
GOODMANS Minister	57-00	45.00
GOODMANS Maxim	20-39	16·75 23·90
GOODMANS Magnum K2	40-10	29 90
KEF Celeste	29-00	21 - 50
KEF Concerto	53 - 50	33 · 80 42 · 80
KEF Cresta	22:17	18-00
METELLIAM Wit 004/9 9 sheave		14-97
KELETRON KN 824/3 3 speaker		
system (pair) KELETRON KN 104/3 3 speaker	-	18-97
KELETRON KN 123/3 3 speaker	10.10	12-97
KELETRON KN 120/4 4 speaker	18-75	15-97
		18-97 17-90
LEAK 200 LEAK 300	32 50	23-50
LEAK 600	49·50 45·50	36-90
LOWTHER Acousta (with PM6) LOWTHER Acousta (with PM7) LOWTHER Ideal Baffle	53-00	46.00
LOWTHER Ideal Baffle	35.50	30-00
METROSOUND HFS 20	11:00	13-50 9-25
PHILIPS RH482 SINCLAIR Q16	18-00	15-00
SINCLAIR Q16STE-MA 275 3 speaker system	8-98 23-10	8-00 15-00
WHARFEDALE Speakers		
Airedale	69-50 19-95	56-00 15-90
Super Linton	24.95	20-50
Melton	32-50 42-50	25 · 50 32 · 50
Rosedale	65-00	52-50
Triton (pair)	59·90 13·00	46-90 10-50
Unit 4 Speaker Kit	18-00	14-25
Unit 5 Speaker Kit	26.00	20 - 50
CHASSIS SPEAKERS		
GOODMANS Axiette 8	7·48 8-44	6·00 7·00
GOODMANS Axiom 10	8-84	7.00
GOODMANS Axiom 80	26-07	21-75
GOODMANS Axiom 201	13·45 19·25	10-00 14-50
GOODMANS Audiom 8P	5 - 50	4-25
GOODMANS Audiom 10P	6-00 12-15	3·58 9·50
GOODMANS Audiom 61	17:60	13-00
GOODMANS 12P	12.87	10.00



OVER 1000 ITEMS AYS IN STOCK

. FULLY GUARANTEED-WITH AFTER-SALES SERVICE

All items offered are brand new, latest models in manufacturers' sealed cartons

A Page 1			
Rec.	Retail Price	Comet. 1	
	1 7		
GOODMANS 15P	20.00	16-97	
GOODMANS Audiom 18P	34·00 9·42	26·97 7·75	
GOODMANS ARU 172	3-89	3.00	
GOODMANS Trebax 100	3-89 7-45	5 - 50	
GOODMANS Trebax 5K/20XL	8.40		
GOODMANS Midax	3-07	8 - 50 2 - 25	
GOODMANS Crossover Networks	0.01	~ ~	
XO/950/5000	8-43	8-25	
GOODMANS Crossover Networks	0.70	4.75	
XO/950 GOODMANS Crossover Networks	6.39	4.75	
XO/5000	2.30	1.75	
WHARFEDALE 8 In. Bronze/KS/			
WHARFEDALE Super 8/RS/DD	5·00 8·50	4·00 7·00	ш
WHARFEDALE Super 10/RS/DD	14-00	11 50	
WHARFEDALE Super 10/RS/DD WHARFEDALE WMT 1 Matching			
ransformer	0.84	0.75	
LOW COST AUDIO SYSTEMS	complet	te)	
ALBA UA552	47 - 50	35-98	
ALBA UA552	62 99	47-98	
ARENA MR 15	145-00	115 · 98 82 · 75	1
DECCA Sound 603	72.50	60.00	
DECCA Sound 604	72.50	61-00	
DECCA Sound 1203	97.50	80 00	١.
DECCALIAN 5 complete with	65 - 50	53-00	
stand EKCO S.R.G. 609	88 50	70.00	
FERGUSON 2065	117-00	80 - 00	
FERGUSON 3422	84 - 70	69.00	
GOODMANS 3000 Suite	140 - 45	96-00 105-00	
HMV 2416 HMV 2404/5/6	202-85	170 - 00	
KB KA1250 KB KA1250/651 MARCONI Unit 4	72-00	56-00	
KB KA1250/651	83-00	63-98	
MARCONI Unit 4	77·45 86·00	67·00 70·00	
METROSOUND Stereo 1010	77 - 32	66-00	
PHILIPS GF 823	49:50	39 98	
PHILIPS GP 824	67·50	55 98 55 98	
MARCONI Unit 4 MARCONI Unit 3 METROSOUND Stereo 1010 PHILIPS GF 823 PHILIPS GP 824 PHILIPS RF 833 PHILIPS RF 834 TELETON CRIOT 2025 1003 with	88 00	73 98	
TELETON 8-track Stereo	52 - 25	46-00	
TEEL OIT SITIST, EURO, 1000 WITH		45 00	
stereo radio	62 ·10 102 ·50	45 -98 70 - 00	
TELETON 2560F	75-00	56 - 00	
TOSHIBA SP8507	248 00	181-00	
ULTRA 6405	79-75	67-00	
TAPE RECORDERS AND TAPE	DECK	5	
ALBA R22 Twin Track Battery/			
AKAI M10L	245-05	24 · 98 · 189 · 99	
AKAI M10LAKAI X200D	190.00	160 00	
AKAI M10L AKAI X200D AKAI X5000 W/L AKAI X330	177-98	140-00	
AKAI X330	342-57	269·00 245·00	
AKAIX-330D	312-56 380-08	284 00	
AKAI X-360 D-deck	318 92	243-00	
AKAI X-360 D-deck	199-42	167 00	
AKAI 1710L	89·85 115·03	68 · 90 99 · 98	
AKAI CR80D 8-track stereo tape	1	22.00	
deck AKAI 4000 4-track Stereo	95-00	79 98	
AKAI 4000 4-track Stereo	124-90	100-00	
AKAI 4000 D 4-track Stereo deck BUSH TP 60 Cassette Tape Re-	69.90	70-00	
corder	29-40	25-00	
BUSH TP 70 Cassette Battery/	00.05	04.00	
BUSH discassette DC70	29·95	24 · 00 14 · 98	
Mains Tape Recorder BUSH discassette DC70 FERGUSON 3244 Stereo 4-track FERGUSON 3245 Twin track	97:90	80-00	
FERGUSON 3245 Twin track	37.05	30.00	
		Annual Control of the	

Open daily to

the public from 9-0 A.M. until-

5-30 P.M. MON. 1-0 P.M. TUES. 8-0 P.M. WED. 8-0 P.M. THUR. 8-0 P.M. FRI. 5-30 P.M. SAT.

Customers are

facilities

welcome to call -Ample car parking

4		
(i . 4 î		
Rec.	Retail (Come t Price
	File	11106
FERGUSON 3246 4-track	43.00	34-00
FERGUSON 3247 4-track FERGUSON 3248 4-track	48-45 54-30	39 · 00 42 · 00
FERGUSON 3249 4-track	64-30	50-00
FERROGRAPH 722	242-54 242-54	199-00
FERROGRAPH 724 FERROGRAPH 702/W 2 track tape	242.44	139.00
deck	207-35	175-00
deck	207-35	175-00
CRUNDIC COOL Cassette	39 90	30.00
GRUNDIG TK 141 (4-track)	61 · 85 56 · 85	50 00 44 00
GRUNDIG TK 146 (4-track Auto)	68-14	53 - 98
GRUNDIG TK 124 Twin-track	44.90	35.00
PHILIPS 2202	57-64 29-90	48·00 24·00
PHILIPS 2202 PHILIPS 2205 Cassette Tape		
PHILIPS 4404 4-track stereo recorder	43-15 95-00	34 · 98 73 · 98
PHILIPS 4407 4-track stereo recorder	110:00	89-98
PHILIPS 4302 Twin Track Auto	39-00	32.00
PHILIPS 4307 4-track PHILIPS 4500 4-Track Stereo Tape	49-50-	29.00
Deck PHILIPS 4408 4-Track Stereo	126-00	99-00
PHILIPS 4408 4-Track Stereo PHILIPS N4404 4-Track Stereo	139-00 83-00	109·00 70·00
	60 50	50-00
PHILIPS N4308 PYE Cassette Recorder/Radio (Batt.	45.50	77.66
/Mains) TELETON FXB 510 D 4-track Stereo	45.50 62.50	37:00 48:00
TELETON 5L40 Twin Track Battery/		
Mains	38 - 50	25 00
Mains		
motors TELETON TC110 cassette battery/	39 -50	29 -98
mains	27-50	19 -98
TOSHIBA GT 840 S	110-00	80:00
TOSHIBA GT 601v Twin Track	45-15 94-00	30 -00 60 -00
BASES AND COVERS		
GARRARD WB1 Base	3.86	3.25
GARRARD WB4 Base	5-69	4-75
GARRARD SPC 1 Cover	3·74 4·44	3-00
GARRARD SPC 4 Cover		
SPECIAL OFFER OF BASE AND	COVER	OPI
GARRARD SP25, SL55, SL65B and 3500 Spe	cial Pric	e 4·00
3500 Spe	8-52	7.00
GOLDRING Plinth 69 GOLDRING Covers for 69P and 75P	8-52 4-21	7:00 3:50
THORENS TX25 (for TD125AB)	8-22	6.50
THORENS TX25 (for TD125AB) THORENS TX11 Cover Base and Cover for TD 125	4-11	3-75
SME Plinth System 2000	15·18 39·20	12-50 31-25
MOTORBOARDS only	4.95	3-00
HEADPHONES		
AKAL	6.50	5-25
AGK K60	13-50	10-75
KOSS ESP-6 Electrostatic	69-00 45-00	53 · 50 36 · 00
KOSS PRO-4AA	28-00	22-50
KOSS PRO-4A	23·00 16·50	18-50 13-50
KOSS KO-72/B	12-50	9-95
KOSS K-6 KOSS SP-3XC MIDLAND SH700 Spr SHRIRO Spc	9.50	7-50
MIDLAND SH700 Spi	ecial Pric	8 3·95
TELETON	5.00	3-25
TEAK CASES		
Leak 70/30 Amp. case	7-17	6-25
Leak Tuner case	7:17	6-25 8-50
Leak Double case for amp. & tuner	9-93	4.20

Tel. 407906 and 407877 Tel. 32055 (5 lines) Tel. 66132/ 65215

Complete Price List FREE on request!

ONET HIGH FIDELITY DISCOUNT WAREHOUSES

Reservoir Rd., Clough Rd., Hull HU6 7QD 68A Armley Rd. (Artist St) Leeds LS12 2EF Teesway, Portrack Lane, North Tees Side Industrial Estate KTS 18 2RH Tees Side.

(Service Dept., New Road Side, Horsforth, Leeds)
Comet guarantees that all prices quoted are genuine. All items offered available at these prices at the time this issue closed for press.
Add 75p for post, packing and insurance on all orders (Cartridges 20p)
or, if Securicor delivery required, add £1.50 only.
Make cheques, Money Orders payable to "COMET".

Rec. Retail Comet Price Price

COMPLETE HI-FI SYSTEMS

Completely wired, mounted and ready for use

TELETON	Stereo 8 track tape Audio	15	5.7
system	complete	52:25	46

cinnan on	00		
GARRARD SP			
base, plinth	and	COYEL	with
GOLDRING	G800	Carte	ldge.
Teleton 203	Stereo	- Amp	10 Bill
12 watts RMS,	and 2	KELET	RON
654/3 Speakers	, each	speake	risa
2 sneaker syst	em	, , ,	~

84:33 56:00

-00

GOLDRING GL 69P Mk. 11 mounted in base with hinged IId, GOLD-RING G800 Cartridge, Rogers Ravensbrook Amplifier in Teak case. Two Wharfedale Super Linton Speakers 151-25 115-95

GOLDRING GL 75P mounted in teak base with hinged perspex cover complete with GOLDRING G800E Cartridge, Leak Stereo 30 Plus Amplifier in Teak case. 2 GOODMANS Mezzo 3 Speakers 194-30 149-00

THORENS TD 150AB Mk. If with TX11 dust cover, SHURE M55E Cartridge, LEAK Stereo 70 Amplifier in Teak case. 2 Wharfedale Dovedale 3 Speakers 224-50 175-00

THORENS TD 125AB Electronic Turntable complete with cover.
SHURE V15-11 Cartridge, GOODMANS Maxamp, GOODMANS
Stereomax AM/FM Tuner. 2
GOODMANS Magister Speakers 419-85 319-90



All in-stock items delivered by SECURICOR WITHIN 72 HOURS

(Add £1.50 only for Securicor delivery) ALL GOODS FULLY INSURED AGAINST LOSS OR DAMAGE WHILST IN TRANSIT

DISCOTHEQUE EQUIPMENT PACKAGE OFFERS

F.A.L. PHASE 50 MK.II AMPLIFIER PR. R.S.C. L12/25 25W L/S in cabinets Terms: Deposit £9 and 9 monthly payments of £5 (Total £54) P.A.L. PHASE 50 MK,II AMPLIFIER PR. FANE POP 56 L/SPEAKERS
Terms: Deposit £10.50 and 9 monthly payments of £5 (Total £55.50) F.A.L. PHASE 100 AMPLIFIER PR. L125 50W L/S in cabinets Terms: Deposit £22 and 9 mont payments of £11 (Total £121) F.A.L. PHASE 100 AMPLIFIER 4 FANE POP 50 L/SPEAKERS Terms: Deposit £14 and 9 monthly payments of £10 (Total £104)

PACKAGE PRICE £48 carr. £1 £52.50 PACKAGE PRICE £33.50 £49.50 carr. 254 50 PACKAGE PRICE £110 carr. £122.75 £62.95 £42 PACKAGE £94 carr. £104.95

AUDIOTRINE HI-FI SPEAKER SYSTEMS

Consisting of matched 12in. 11,000 line 15 Watt 15 ohm high quality speaker, cross-over unit and tweeter. Smooth response and extended frequency range enture surprisingly realistic reproduction. £5.75

OR SENIOR 15 WATT INC. HF126 £6.75



AUDIOTRINE HIGH FIDELITY LOUDSPEAKERS



Heavy construction. Latest high efficiency ceramic magnets. Treated Cone surround. "D" indicates Tweeter Cone providing extended frequency range up to 15,000 c.p.s. Impedance 3 or 8-15 ohms. Please state choice. Exceptional performance at low cost.

HP801D 8° 8W \$2.71 HF120D 12° 15W HP102D 10° 10W \$3.40 HF126 12° 15W HF120 12° 15W \$3.99 HF126D 12° 15W

FANE 807 HIGH FIDELITY LOUDSPEAKER

A full range Sin. 10 watt unit for excellent sound quality, in suitable enclosure. Cast chassis Roll P.V.C. come surround and long throw voice coil to achieve very low fundamental resonance of 30 c.p.s. Tweeter cone is fitted to extend high note response. Frequency range 25-15 KHz. Impedance 3 or 8-15 Ω . 43.50 Gauss 10,000. Remarkable value.



HI-FI SPEAKER ENCLOSURES

Modern design. Teak veneer finish. Acoustically lined. All sizes approx. Carr. 25p. per enclosure IES Size 16 x 11 x 9in. Pressurised. Gives pleasing results with any 8in. Hi-Fi speaker.



RECORD PLAYING

Money saving units. Mounted on Plinth. Supplied with trans-parent plastic cover. Ready to plug into Amp. or Tape recorder.

RPIC Garrard 3000 4-speed Auto-change Unit with Sonotone 9TA/HC Ceramic Stereo Cartridge. £19.45 Carr. 50p.

RP23C Garrard SP25 Mk III fitted Goldring CS90 high com-pliance ceramic Stereo/Mono cart-ridge with diamond stylus. £26.09 Carr. 50p

RPC6 Garrard 5200 Auto Unit fitted. Stereo Cartridge Plinth & Cover as RP2C £15 carr. 50p.

Other types available with Mag-netic cartridges and with alternative design plinths.

R.S.C. PLINTHS



Record Playing units, Garrard 1025, 2025, 3000, AT60, 8P25 etc. £3.15

£6.30

LEADING MAKES HI-FI EQUIP-MENT AT CLEARANCE PRICES Available at branches only

R.S.C. BATTERY/MAINS **CONVERSION UNITS**



TYPE BM1 An all-dry bat-tery eliminator. Size 6 x 4 x 2in. approx.

Size by x 4½ x 2in. approx.

Completely replaces batteries supplying 1.5v. and 90v. where A.C. mains 200/250v. 50c/s is available.

Complete kit with diagram £3 or assembled ready for use £3.50

000

R.S.C. TA6 6 Watt HI-FI SOLID STATE AMPLIFIER

200-250v. AC mains operated. Frequency Response 30-20,000 c.p.s. —2dB. Harmonic Distortion 0.3% at 1,000 c.p.s. Separate Bass and Treble 'lift' and 'cut' controls. 3 input sockets for Mike, Gram, Radio or Tape. Input selector switch. Output for 3-15 ohm spkrs. Max. sensitivity 5mv. Output rating I.H.F.M. Fully enclosed enamelled case, 9½ × 2½ × 5½in. Attractive brushed silver finish facia plate 10½ × 3½in. and matching knobs. Complete kit of parts with full wiring diagrams and instructions.

OR PACTORY BUILT WITH 12 MONTHS' GUARANTEE \$9.45

R.S.C. AII HI-FI 12-14 WATT AMPLIFIER

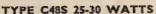


PUSH-PULL OUTPUT. Two input sockets with sepvol. controls for mixing. High reasitivity, 5 valves, Bass and treble controls. Besponse ± 3dB 30-20,000 c/s. Hum level — 60dB. Sensitivity 40 millivolts. For Crystal or Ceramic PUs. High Impedance "mikes". For Musical Instruments etc.

Std. AC mains. For 3 & 15 ohm spkrs. Complete kit. Full instructions and point-to-point wiring diagrams, Carr. 60p BAE for leaflet. Twin handled metal cover £1.75
Factory built £14.75 or Dep. £3 and 9 mthly pymnts of £1.60 (Total £17.40.)

R.S.C. COLUMN SPEAKERS

IDEAL FOR VOCALISTS AND PUBLIC ADDRESS All types 15 Ohms covered in Rexine Vynair
TYPE C4100 IS ALSO SUITABLE FOR BASS GUITAR OR ELECTRONIC ORGAN



Fitted four 8" high flux 8 watt speakers. Overall size approx 48 x 10 x 5 in, Carr 50p

Terms: Dep £3 and 9 monthly £17.75 payments £2 (Total £21)

Terms: Dep. £4 and 9 monthly £27.50 payments £3 (Total £31) TYPE C4100 100 WATTS inc. four 12° 50 watt speakers for conservative rating. Extra heavy construction. Size approx 58×16×10° Acoustically filled and pressurised. Terms: Dep. £7-50 and 9 mthly. pyts. £5-45 (Total £56-55). Carr. £1

30 WATT HI-FI AMPLIFIER FOR GUITAR, VOCAL OR INSTRUMENTAL GROUP.

A 2 or 4 input, 2 vol. control Hi-Fi unit with Separate Bass and Treble controls. Current valves. Peak output rating. Strong Rexine covered cabinet with handles. Attractive black/gold P.V.C. Iacia. Neon indicator. For 200-250v. A.C. mains, For 3 or 15 ohm speakers. Send S.A.E. for leaflet.

Terms: Deposit 23.70 and 9 monthly payments of 22.10 (Total 222.60)

£19.95 Carr. 65p

HIGH QUALITY LOUDSPEAKER UNITS IN THAN VENERED CARRIED

L13 13" × 8" 10 Watt 10,000 lines 3 or 15 ohms, State impedance required. 1.12 12° 25 WATT 10,000 lines 15 ohms.

£5,25 carr.

Two tone Rexine and vynair finish. Fitted pair of 12° 50 watthigh flux speakers for R9.50 carr. Impedance 8-15 ohms. Carr. 75p £29.40

TYPE C412S 50 WATTS

Fitted four 12" 11,000 line 15 watt speakers: Overall size approx 56 x 14 x 9 in.



R.S.C. BASS REGENT 50 WATT AMPLIFIER


A powerful high quality all-purpose unit for lead, rhythm, bass guitar, vocalists, gram, radio, tape, Peak Output rating.
Loudspeaker unit optional horizontal or vertical mounting. £60

* Two extra heavy duty 12in. Loudspeakers.

* Four Jack inputs and two Volume Controls for simultaneous use of up to four pick-ups or "mikes".

simultaneous use of up to four pick-ups or 'mikes'.
Bass and Treble controls. Send S.A.E. for leaflet.
Credit Terms Deposit £16 and 9 monthly payments of £5.75 (Total £67.75)

FAL PHASE 50 MKII AMPLIFIER 50W



Solid state 4 Separately controlled inputs. Plus master vol. control. Ind. Bass and Treble Controls. Protective circuit to guard

against damage from accidental shorts. Output for Speaker/s 3-30 ohms. Size 17"×7"×74" 200-250v, A.C. mains. I.H.F.M. Output rating. £33.50 Carr.Free Send S.A.E. for leaflets.

FAL PHASE 100 AMPLIFIER 100W

Carr. £1.50



Solid State. 4 Separa-tely controlled inputs Plus master volume Plus master volume Control. Ind. Bass

and Treble Controls.
Output for speaker/s
3-30 ohms. Protective circuit to guard against
damage from accidental shorts I.H.F.M. Output rating

£61.95 Carr. Free

FANE ULTRA HIGH POWER LOUDSPEAKERS All power ratings are R.M.S. continuous, 2 years' guarantee. High flux ceramic magnets. Heavy cast chassis. All carr, free.



18" 100 Watt 14,000 gauss 8/15Ω

£22.05

Dep: £6 and 9 monthly pymnts £2 (Total £24). FOR BASS GUITAR, ELECT. ORGAN, ETC.

'POP' 60 15" 60 Watt 14,000 gauss 8/15Ω

£12.90

Dep. £3.30 and 9 monthly pymnts. £1.30 (Total £15).

'POP' 50 12" 50 Watt 13,000 gauss 15 \(\text{£ | 0.50} \)

Dep £2 and 9 monthly payments £1.15 ments \$1.13 (Total £12.35) Pair suitable all purposes

FANE LOUDSPEAKERS 'POP' 25/2

12in. 25 WATT Dual Cone 15 Ω (for uses other than Bass Guitar or Electronic Organ).

£6.75 Carr.

or Dep. £1 and 9 mthly payments 75p (Total £7.75).



R.S.C A10 30 WATT ULTRA LINEAR

HI-FI AMPLIFIER Highly sensitive. Push-Pull high output, Hum level—70dB. Response ± 3dB 30-20,000 c/s. All high grade components. Valves EF86, EF86, EC83, 807, 807, GZ34. Separate Bass and Treble Controls. Sensitivity 36 millivoits. For High Impedance microphones. For Clubs, Schools, Theatres. Dance Halls Outdoor Functions, etc. For Electronic Organ, Guitar, String Bass, etc. Gram, Radio or mixing purposes, 200-200 v. 50 c/s A.C malns. For 3 and 15 ohm speakers. Complete Kit of parts with wring diagram and instructions, Twin-handled perforated cover £1.75 or factory built with EL34 output valves and 12 months' guarantee for £19.75
TERMS: Deposit £4 and 9 monthly payments of £2.10 (Total £22.90). Send S.A.E. for leafet.

TERMS: Deposit £4 and 9 monthly payments of £2.10 (Total £22.90), Send S.A.E. for leaflet.

RSC TRANSFORMERS, L.F. CHOKES & RECTIFIERS

ed where necessary

FILAMENT or TRANSISTOR POWER PACK
Types 6.3v. 1.5a. 45p; 6.3v. 2a. 49p; 6.3v. 3a. 69p;
6.3v. 6a. £1.15; 12v. 1a. 50p; 12v. 3a. or 24v.
1.5a £1.20;0.9-18v. 1½a. 99p; 0·12·25·42v. 2a. £1.60
CHARGER TRANSFORMERS 0·9-15v. 1½a. 95p;
2½a. 99p; 3a. £1.10; 5a. £1.30; 6a. £1.49; 8a. £1.85
AUTO (Step UP/step DOWN) TRANSFORMERS
0·110/120v. 200-230-250v., 50-80 watts 99p;
150 watts, £1.70 250 watts £2.49; 500 watts £5.25.
OUTPUT TRANSFORMERS
Standard Pentode 5,000 Ω or 7,000 Ω to 3 Ω 45p
Push-Pull 8 watts £L84 to 3 Ω or 15 Ω ...
75p
Push-Pull 10 watts 6V6, ECL86 to 3, 5, 8 or
15 Ω
Push-Pull EL84 to 3 or 15 Ω 10-12 watts .. £1.20 FULLY GUARANTEED. Impregnated and Interleaved where necessary Primaries 200-250v. 50e/s. Screened
MIDGET CLAMPED TYPE 2½×2½×2½in.
250v., 60mA, 6.3v. 2a
260-9-250v., 60mA 6.3v 2a
FULLY SHROUDED UPRIGHT MOUNTING

425-0-425v. 200mA, 6.3v. 4a., 6.3v. 3a., 5v. 3a. 54.69
36 450-0-450v. 250mA, 6.3v. 4a., c.t., 5v. 3a. \$4.89
TOP SHROUDED DROF-THRO' TYPE
250-0-250v. 70mA, 6.3v. 2a., 0-5-6.3v. 2a. \$1.20
250-0-250v. 100mA, 6.3v. 2a., 6.3v. 1a. \$1.40
250-0-250v. 100mA, 6.3v. 2a., 6.3v. 1a. \$1.45
350-0-350v. 80mA, 6.3v. 2a., 0-5-6.3v. 2a. \$1.50
250-0-250v. 100mA, 6.3v. 4a., 0-5-6.3v. 3a. \$1.99
300-0-300v. 100mA, 6.3v. 4a., 0-5-6.3v. 1a.
Snitable for Mullard 510 Amplifier \$2.35
350-0-350v. 100mA, 6.3v. 4a., 0-5-6.3v. 3a. \$1.99
300-0-300v. 150mA, 6.3v. 4a., 0-5-6.3v. 3a. \$2.35

Tusn-Full 10 watts 6V6, ECL86 to 3, 5, 8 or 15 Ω ... 21.25
Push-Pull EL84 to 3 or 15 Ω 10-12 watts ... 21.20
Push-Pull Ultra Linear for Mullard 510, etc. 21.99
Push-Pull 15-18 watts, sectionally wound 616, KT66, etc., for 3 or 15 Ω ... 21.80
Push-Pull 20 watt high quality sectionally wound EL34, 6L6, KT66 etc. to 3 or 15 Ω ... 22.98
SMOOTHING CHOKES 150mA, 7-10H. 250 Ω 65p; 100mA, 10H, 200 Ω 55p; 80mA, 10H, 350 Ω 45p; 60mA, 10H, 400 Ω 25p.

SELENIUM RECTIFIERS F. W. (Bridged) All 6/12v. D.C. output. Max. A.C. input 18v. 1a. 25p. 2a. 35p. 3a. 50p. 4a. 65p. 6a. 80p.



Introducing R.S.C. MkIII SUPER 30 HI-FI STEREO AMPLIFIER

A COMPLETELY NEW DESIGN FURTHER IMPROVED IN BOTH APPEARANCE and PERFORM-ANCE. REPRESENTING VALUE FAR HIGHER THAN THE \$25

high grade components by leading manufacturers. Complete kit of parts. or FACTORY BUILT with 12 £33.75

Or FACTORY BUILT in cabinet as illustrated £36.75

R.S.C. SINTERSON

PRINTED CIRCUITRY, TWENTY SILICON TRANSISTORS.
FOUR DIODES, FOUR RECTIFIERS.
TECHNICAL DETAILS (Applying to each channel where appropriate)
CONTROLS: PUSH-BUTTON SELECTOR (1) Disc (2) Radio (3) Tape (4) Mono L
(5) Mono R (6) SPEAKER DIS. (7) Mains on/off.
Bass, Treble, and Balance. Plus Ceramic/Map P.U. Switch.

NEON INDICATOR
JACK SOCKET FOR HEADPHONE
CONNECTION
CABINETED MODEL VENEERED IN SATIN
TEAK. SUITABLE FOR ANY MODERN PICKUP CARTRIDGE OF MAGNETIC, REGARDLESS
OF PRICE. WE RECOMMEND USE WITH THE
BEST ANCILLARY EQUIPMENT THAT CAN
BE AFFORDED.

ing. Black edged knobs with bright silver centres.
PUSH-BUTTON SELECTOR SWITCHING
NEON INDICATOR

OUTPUT: 15 watta R.M.S. (Continuous) into 8 ohms HUM and NOISE-75dB Min. Vol. 10 watts R.M.S. (Continuous) into 15 ohms +65dB Full Vol. FREQUENCY RESPONSE: -3dB 7Hz to 70KHz HARMONIC DISTORTION TREBLE CONTROL: +16dB to -12dB at 14KHz 0.1% at 1000 Hz 1D W BASS CONTROL: +17dB to -16dB at 40Hz CROSS TALK -58dB SENSITIVITIES: Disc Mag. 2-5mV. Ceramic 35mV. Radio 120mV. Tape 120mV. REAR PANEL SOCKETS ARE FOR 3 PAIRS OF INPUTS (1) P.U. (2) Radio. (3) Tape Amp. Plus pair for tape recorder signal take off and 2 pairs for loudspeaker connections.

Four fully wired units ready to 'plug in. SUPER 30 AMPLIFIER (15 + 15 watt) in veneered housing

GARRARD SP25 MKIII Turntable on Plinth with cover

GOLDRING CS90 Ceramic P.U. Cart-ridge with diamond stylus

PR. OF STANWAY II £79.80 Special Total Price Carr. \$1.50

Super 30 Amplifier (15 + 15 watt) in veneered housing

Goldring GL69 Transcription Turntable on Plinth as illustrated

Goldring Magnetic P.U. Cartridge

Matching as recommended for optimum performance. Send S.A.E for coloured brochure showing other money-saving offers.

Package prices apply providing all individual units are purchased from any branch within 3 months. See leaflet.





ATTRACTIVE TEAK or AFRORMOSIA VENERRED CABINETS and PLETRA

* TA12 AMPLIFIER 6.5+6.5 watt in vene

★ GARRARD SP25 MK III Player unit on Plinth

unit on Finan. GOLDRING CS90 Ceramic P.U. Cartridge with diamond stylus PAIR OF DORCHESTER

Loudspeaker Units
Special £58 Carr.
Total Price £58 £1.25

Or Deposit £7,15 and 9 monthly payments £6.35 (Total £64.30).

Trans. Plastic Cover £3.15 extra.

Package as above but with Garrard 2000 Autochanger and Sonotione 9TA Ceramic Cartridge in lieu of 8P25 £51.75 Carr. and CS90 Or Deposit £6 and 9 monthly payments £5.70 (Total £57.60)
Trans. Plastic cover £3.15 extra.

* Pair of Stanway II £96.75 TERMS AVAILABLE ON ALL PACKAGE OFFERS Special Total Price

AUDIOTRINE A55 HIGH QUALITY STEREO SYSTEM

5 + 5 WATT OUTPUT

GARRARD 5200 Changer with low mass pick-up arm and Stereo Cartridge. CONTROLS: TREBLE, BASS, VOLUME, STEREO, BAL-ANCE.

Operation on 200 - 250v. A.C. mains.

Luxufious Teak Veneer Finished Cabinets. Transparent Output rating. I.H.F.M plastic (thted) cover included for main unit. Silver monthly payments £4.50 finished facia plate and matching control knobs. (Total £46.)

A REALLY SURPRISING STANDARD OF QUALITY IS OBTAINABLE FROM THIS COMPACT LOW PRICED SYSTEM

PAIR OF LOUDSPEAKER UNITS

incorporating high flux 8×5 ins. speaker. Size approx. $13 \times 7\frac{1}{4} \times 8\frac{3}{4}$ ins.

Price complete £42

Carr. £1.25 Terms: Deposit £5.50 and 9

LOW DEPOSIT CREDIT

AVAILABLE ON PURCHASES OVER £8 (KITS OF PARTS EXCEPTED)

INTEREST CHARGES

ON CREDIT SALES SETTLED IN 8 MONTHS

RSC G66 6+6 WATT high quality STEREO AMPLIFIER

Individual Ganged controls: Bass, Treble, Volume and Balance, Printed circuit construction employing 10 Transistors plus Diodes. Output rating I.H.F.M. Suitable for Crystal Pick-ups, etc., and for loudspeaker output impedances of 3 to 15 ohms. For standard 200—250v A.C. mains operation. Attractive silver finished metal facia plate and matching control

Complete KIT of PARTS INCLUDING FULLY WIRED PRINTED CIRCUIT and comprehensive wiring 49.99 diagram and instructions diagram and instructions



Or FACTORY BUILT IN TEAK VENEERED No leaflet supplied CABINET as illus. £12.50 carr 40p, for this unit.

or dep £2 and 9 mthly pymnts. £1.45 (Total £15.05).



'YORK' HIGH-FIDELITY 3 SPEAKER SYSTEM

* Moderate size only 25 × 14× 10in.

* Response 30-20,000 c.p.s. Impedance 15 ohms

* Performance comparable with units costing
considerably more. Consists of (1) 12in. 15 watt Bass unit with cast chassis,
Roll rabber cone surround for ultra low resonance, and ceramic magnet.

[2] 3-way quarter section series cross-over system. (3) 8 × 5 in. high flux
middle range speaker. (4) High efficiency tweeter. (5) Appropriate
y acoustic damping material (6) Handsome Teak veneered cabinet. (7) Circuit
instructions. Terms: Dep. 24-50 and 9 mthly, pymts. £2-25 (Total 224-75)

DEMONSTRATIONS AT ALL BRANCHES

Rating 8-10 watts, Fitted High flux 13 × 8in. L9.45 Carr. 40p.

Dual Cone speaker, Imp. 3 or 15 ohms.

STANWAY II Size 20 × 10½ × 9½in. approx. Rating 10 watts, Inc. 13 × 8in. speaker with highly flexible cone surround, long throw voice coil and 11,000 line magnet. High flux tweeter. Handsome Scandinavian design cabinet. Range 35-20,000 c.p.s. Imp. 15 ohms. Gives smooth realistic sound output.


See above for illustration R.S.C. TA12 MKIII 6.5 + 6.5 WATT STEREO AMPLIFIER FULLY TRANSISTORISED, SOLID STATE CONSTRU HIGH FIDELITY OUTPUT OF 6.5 WATTS PER CHANNEL

HIGH FIDELITY LOUDSPEAKER UNITS Cabinets latest

style Satin Teak or Afrormosia veneer. Acoustically lined or filled acoustic damping. Ported where appropriate. Credit terms available. DORCHESTER Size 16 × 11 × 9in. appr. Range 45-15,000 c.p.s.

HIGH FIDELITY OUTPUT OF 6.5 WATTS PER CHANNEL

Designed for optimum performance with any crystal
or ceramic Gram. P.U. cartridge, Radio tener, Tape
recorder etc. * 3 separate switched input
sockets on each channel * Beparate Bass and Treble
controls * Slide Switch for mono use * Speaker Output 3-15 ohms * For 200-250v, A.C. mains * Frequency Response 20-20,000 c.p.s. -2dB * Harmonic
Distortion 6.3% at 1,000 c.p.s. Hum and Noise - 70dB * Sensitivities (1) 50mV (2)
400mV (3) 100mV. Output rating LH.F.M. * Handsome finish Facia plate & Knobs.
COMPLETE KIT OF PARTE WITH FULL WIRING DIAGRAMS & INSTRUCTIONS.
Factory built with 12 months guarantee £19.50 or Deposit £3 and £15.50 Carr.
9 milly pymts £2.05 (Total £21,45). Or in Teak veneer housing 9 mthly pymts £2.05 (Total £21.45). Or in Teak veneer housing £15. £23 Dep. £3 & 9 mthly payments £2.55 (Total £25.95). Send S.A.E. for leaflet



BRADFORD 10 North Parade. (Half-day Wed.) Tel. 25349 BLACKPOOL (Agent) O. & C. Electronics, 227 Church BIRMINGHAM 30/31 Gt. Western Arcade (Half-day Wed.) 021-236-1279
DERBY 26 Osmaston Rd., The Spot (Half-day Wed.) 7el. 41361 DARLINGTON 18 Priestgate (Half-day Wed.) Tel. 68043

EDINBURGH 133 Leith St. (Half-day Wed.) Tel. Waverley 5766

GLASGOW 326 Argyle St. (Half-day Tues.) Tel. CiTy 4158

HULL 91 Paragon Street (Half-day Thursday) Tel. 20505




MAIL ORDERS TO: Audio House,
Henconner Lane, Leeds 13,
Terms C.W.O. or C.O.D. No C.O.D.
under £1. Postage 25p extra under £2.
39p extra over £2 or as quoted, Trade
supplied. S.A.E. please with enquiries
Branches open all day Sats.
MAIL ORDERS MUST NOT
BE SENT TO SHOPS

3573
LIVERTOOL
3573
PAD 1629
HAIf-day Thurs.) Tel. LONDON
PAD 1629
HAIF-day Wed.) MANCHESTER
106 Newport Rd. (Haif-day Wed.) MIDDLESBROUGH
Tel. 47096
Tel. 47096
NEWCASTLE UPON
Store) (Haif-day Wed.) Tel. 21469
13 Exchange Street (Castle Market Bldgs.) SHEFFIELD

32 High Street (Half-day Thurs.) Tel. 56420 LEICESTER 5-7 County(Mecca) Arcade, Briggate (Half-day Wed.) LEEDS Tel. 28252 LEEDS 73 Dale St. (Half-day Wed.) Tel. CENtral 3573 LIVERPOOL

RADIO CONSTRUCTOR MARCH ISSUE



FURTHER MODIFICA-TIONS TO THE 'TRIO' 9R-59DE

In Part 1 of this two-part series, the author describes a series of comparatively simple modificacations which collectively greatly improve the performance and stability of this popular communications receiver.

Part 2, to be published in the April issue, deals with the more complex modifications. These consist of an EF183 r.f. stage, an added i.f. stage with doubletuned l.f. transformers, tape recorder output and full r.f. alignment details, etc. etc.

ADIO CONSTRUCTOR

Also

TIMER WITHOUT ELECTROLYTICS

To obtain sufficiently long timing periods, the current trend in electronic timers is to employ an electrolytic component as the timing capacitor. This article describes a timing circuit which, by taking advantage of a pulsed transistor, enables a paper or plastic foil capacitor to be used instead.

PLUS MANY OTHER PROJECTS

ON SALE NOW 3/6

Copies may also be obtained direct from the Publishers 4/- including postage. Published by:

Data Publications Ltd. 57 Maida Vale, London, W.9

RADIO CONSTRUCTO

LOOK AT THESE PRICES

CARTRIDGES

Acos GP67-2, GP91-35C £1-12; Acos GP93-1 £1-33; Acos GP94-1 £1-62; Sonotone 9TAHC £1-97; All above in makers cartons; BSR X4H £1.50.

PS 2500 STEREO AMPLIFIER

watts per channel; In attractive Cabinet, P.U. Radio & Tape inputs Tape output & Speaker outputs Dim. 12½° x 5½° x 3½°. Our Price £16.97½.

PLUGS & SOCKETS

Phono plugs, assorted colours 41p; 45p per doz; Coaxial plugs, aluminium 71p; Coaxial couplers 71p; 2 pin DIN plugs 15p; 3 pin DIN plugs 15p; 5 pin DIN plugs 17p; 2 pin, 3 pin & 5 pin DIN sockets 7‡p; Wander plugs 2‡p; sockets 3‡p; Banana plugs 5‡p. Sockets 5p; 3-5mm J/Piuga 7ip and 12ip; Standard J/Piugs with solder terminals 10p; Chrome 15p; Side Entry J/Plugs black and chrome 24p; Insulated j/sockets—o/cct 16p, c/cct 17p.

ELECTROLYTIC CAPACITORS

4uF 150v 4p; 8uF 500v 15p; 8uF 12v 4p; 8uF + 8uF 450v 21p: 10uF 150v 4p; 12uF 25v 4p; 16uF 450v 14p; 16uF + 16uF 450v 23p; 30uF 10v 4p; 50uF 10v 4p; 100uF 9v 4p; 100uF 12v 4p; 150uF 12v 4p; 320uF 9v 5p; 1500uF 30v 19p; 10uF 16v 74p : 5000uF 25v 50p ; 10,000uF 25v 75p ; 20,000uF 30v £1-05.

MICROPHONES

Acos Mic 45 £1.12‡; Acos Mic 60 99½p; Planet CM70 £1.50; Hand Mike 75p.

VALVES


PY81 36p; PCL82 39p; EF183 45p; EF184 45p.

PLEASE NOTE CHANGE OF ADDRESS

GEORGE FRANCIS (Dept PW),

12-14, Middle Gate, Newark, Notts. Telephone: Newark 4733.

Vary the strength of your lighting with a



The DIMMASWITCH is an attractive and efficient dimmer unit which fits in place of the normal light switch and is connected up in exactly the same way. The ivory mounting plate of the DIMMASWITCH matches modern electric fittings. The bright chrome control knob activates an on-off switch and controls 40-600 watts of all lights except fluorescents at mains voltages from 200-250 V. 50 Hz. The DIM-MASWITCH has built-in radio interference suppression. Price: £3.20 plus 8p post and packing. Kit Form: £2.70 plus 8p post and packing. Please send C.W.O. to:—

DEXTER & COMPANY

1 ULVER HOUSE, 19, KING STREET, CHESTER CH1 2AH Tel: 0244-25883.

As supplied to H.M. Government Departments, Hospitals, Local Authorities, etc.

BRAND NEW ARSSD COMMUNICATIONS RECEIVERS. AC mains input 110 voits or 250 voits. Frequency in 6 bands 535 k/cs up to 32 megs, output impedance 2.5-600 ohms. Complete with crystal filter noise limiter B.F.O. HF tone controls. Price \$80 including spare set of valves, headphones and manual.

COMPUTER BOARDS Min 30 transistors and diodes and rods, etc. 10 boards at 50p plus 12 pp.p.; 25 boards at £1·12 plus 22 pp.p.

BARGAIN PAECELS 141b at £1-45 plus 321p p.p.; 281b at £2-75 plus 521p p.p.; 561b at £4-50 plus £1-25 p.p. Contain pots, Res, Valves, Diodes, Tagboards, Chassis, Valve-holders, etc. Good value save ££4s. Lucky Dip Service.

FURZHILL BEAT FREQUENCY OSCILLATOR 0-10 kc/s, 110/250 volt. Good condition complete with spares. 25-50 plus £1-25 p.p.

VHF Receiver, Type 715, less crystal 60-100 Mc/s can be operated on 2 or 4 meters or made tunable 12 volt input, not tested; complete with valves and speaker.

23 plus £1 p.p.

VHP AERIAL TUNING UNITS consisting of the following: 1-1; 500 micro/ampmeter. 1 small 2-gang 75 PF capacitor. 1 various large wattage resistors for dummy load. Pair gears B.N.C. type sockets. Will tune 10 mtrs with 25/30 watts R.F. input, Size only 5; × 4; × 5 Sealed.

CRYSTALS AS NEW: He 6u, 5,345; 5,030; 5,005; 4,945; 4,875; 4,840; 4,795; 4,580; 4,660; 4,520; 4,510; 2,300; 2,295 Ke/s and 10 x J465 Ke/s. 50p each plus 8p. p.p.

SCOOP PURCHASE OF BRAND NEW CARBON RESISTORS. 10% tolerance & & watt. Preferred values in packets of 10. Our price 50p per 100, 50p per 200, \$1-35 per 300, 500 at \$2.12\; Our selection, p.p. 8p per 100 and 21p per extra 100

TRIMMEE BARGAINS. These are 10PF sub-min. air-spaced trimmers on board with min, wire ended Xtal. Brand new. No details; Contents 12 trimmers, some ceramic caps. Xtal frequency 3RD overtone 249 mc/s-250 Mc/s, 255 Mc/s. No choice.

Trimmers without Xtal—60p per doz. plus 174p p.p. Trimmers with Xtal—75p per doz. plus 174p p.p. Also 20 PF min. brand new air spaced.

50p per doz. plus 174p p.p.

HEO MXS IN NEW CONDITION with 5 general coverage coll units including spare set of valves less power supply. Tested £25 p.p. £1·50.

ANY HEIGHT AERIAL TUBULAR SECTIONS & dia x 3 ft. long. Brass screw in type, copper coated and painted. New 20p each, p.p. 5p. Minimum order 6.

SIGNAL GENERATORS OSCILLATOR No. 2. Size 12in. x Sin. x 9in. Ideal for VHF work. 20-80 Me/s. Functions are AM/CW. Deviation up to 40 Ke/s RF meter. Measuring levels: RF output 1 microvolt to 100 microvolts set. Mod-set carrier controls. Good condition with accessories: 230V AC 12V DC. 220 plus 75p p.p.

R209 RECEIVER AM/CW/FM 1-20 m/cs, four bands vernier tuning, 12 volt D.C. Input tested and working. Price £15, p.p. £1.

AERIALS NEW CONDITION. Whip type 4ft. 25p, 11ft-62pp, 14ft. 77pp. Used condition 4ft. 20p, 14ft. 62pp. All collapsible type p. and p. 4ft. 10p, rest at 17pp. Bases for above 25p, p.p. 2f6. New matching unit coax connection for above 30p, p.p. 5p.

Huge release of valves for the 62 set TX/RX, in original rubber packing consisting of QV04/7 × 61M, ARP12 etc, 10 valves in all at the bargain price as seen 87½p plus 17½p p.p.

New Readphone and Mike rubber muff type, Low impedance, 97 pp. & p. 17 pp.

Magnetic Transducers new, price 27tp post and packing

New Aerial Wire on boards 7/22 uncovered. Length 75ft. 40p, 90ft. 47jp, 100ft. 55p, p.p. 12jp.

New small fuse boxes 250 volts 15 amps. 87 p each post and packing 15p. Headphones, ex Gov. DLR No. 5 high impedance New 87‡p 17‡p p.p. Used condition 62‡p 17‡p p.p.

Meters moving coil ex equipment, good condition. Also 20 amp DC, 40 amp DC, and RF Therm-Couple Meters 0-1 amp and 0-2.5 amp, 2in. diameter. 50p post and packing 25p.

C.W.O. CARRIAGE CHARGES MAINLAND ONLY

A. H. THACKER,

Radio Dept... HIGH STREET, CHESLYN HAY, Nr. Walsall, Staffs.

Practical Wireless Classified Advertisements

The pre-paid rate for classified advertisements is 8½p per word (minimum 12 words), box number 7½p extra. Semi-displayed setting £6 per single column inch. All cheques, postal orders, etc., to be made payable to PRACTICAL WIRELESS and crossed "Lloyds Bank Ltd." Treasury notes should always be sent registered post. Advertisements, together with remittance, should be sent to the Classified Advertisement Manager, PRACTICAL WIRELESS, IPC Magazines Ltd., Fleetway House, Farringdon Street, London, EC4A 4AD for insertion in the next available issue.

MISCELLANEOUS

TOP TRANSISTORS -

Brand New and Individually Tested Transistors supplied unmarked, but packed separately for indentification and guaranteed

separately for indentification and guaranteed to be within their correct specification or money refunded. All at 9p. each or Any 16 transistors for only £1.

ACY22 BSY27 OC201 2N3702
BC108 OC45 OC202 2N3703
BC109 OC71 ZTX300 2N3705
BFYS1 OC72 2N706 2N3706
BFYS2 OC200 2N2926 2N3708
Money back guarantee. F. & P. 5p.
J. M. KING (C)

17 Buckridge, Portpool Lane, London, E.C.1

12 VOLT **FLUORESCENT LIGHTS**

12 ins. 8 Watt tube ample light for caravan, tent, etc. Fully transistorised, low battery drain, Unbeatable at £3.27½ post paid

or in kit form £2.87

BIG BARGAIN PARCEL 75p

Containing multi-contact relay, transistors, resistors, rectifiers, diodes, capacitors, pots, knobs, etc.

4 WATT GRAM AMPS.

Volume and tone controls, mains operation, so output, new and boxed \$3.63 POST PAID

SALOP ELECTRONICS Callers welcome
23 Wyle Cop
Shrewsbury, Shropshire S.A.E. for lists

-MUSICAL MIRACLES-

WAA-WAA Pedal. Complete kit of all parts, robust cabinet, mechanism & instructions. Huge sales, well proven design. Only £2.45 complete, Or built & tested £4.75 post free.

Rhythm Box. Build your own from our pre-built electronic circuit modules, e.g. box giving waltz, foxtrot etc., cost under £17.

£17.
Organ Percussion units £14. Bass pedal and other fascinating effects, fuzz, tremolo etc.
Send s.a.e. for list, D.E.W. Ltd., 254 Ringwood Rd., Ferndown, Dorset.

ENAMELLED COPPER WIRE

S.W.G.	Per 12 lb reel	Per Ilb reel
18-22	£0,6212	£0.9212
23-30	£0.65	£0.9712
31-35	£0.671 ₂	£1.0212
36-40	£0.8212	£1.3212
41-44	60.9712	61 621

Orders despatched by return of post. Please add £0.1212 per item P. & P.

Supplied by: Banner Transformers, Brooks St., Higher Hillgate, Stockport,

TRADE ENQUIRIES INVITED

MISCELLANEOUS

(continued)

BUILD IT in a DEWBOX quality cabinet. 2in x 2½ in x any length. D.E.W. Ltd., Ringwood Road, FERN-DOWN, Dorset. S.A.E. for leaflet. Write now-Right now.

We stock all those components and materials required by the home Hi-Fi constructor, including speaker grille fabrics, BAF wadding. Peerless speaker fabrics, BAF wadding, Peerless speaker kits, Helme Cabinet Kits, cross-over networks, inductors, etc. Special offers also available. Send stamps to value of 10np NOW for your copy of our new fully lilustrated catalogue (catalogue cost refunded against purchases over 50np). No callers please, mail-order ONLY.



ELECTRONIC ORGAN

Solid state generator, 72 or 84 note with vibrato. Mullard pot cores, silicon N.P.N. Transistors, plug-in dividers for easy assembly and servicing. All parts standard. Ideal basis for any size of organ, will suit most set-ups. Large drawings and instructions £1 post paid.

SEON SMYTH, 234 Dumbarton Road, Partick, Glasgow W.1.

SINCLAIR PROJECT 60 OFFFERS. Two Z30 amplifiers, stereo 60 pre-amp, PZ5 power supply £18.75, or with PZ6 power supply £20.75. Two Z50 amplifiers, stereo 60 pre-amp, PZ8 power supply £20.75. Transformer for PZ8 £3. Q16 loudspeaker £7.90. Project 60 tuner £20.75. Other offers: S-DeCs 95p. T-DeCs £2.10. Modern miniature meters, 154 in. square, similar to SEW 38p, 50 or 100 microamps £1.50. Sinclair Micromatic receivers, kit £2.20, assembled £2.70, batteries 27p extra. PNP Silicon transistors 2S300 series, untested but at least 80% are good. 50 for 40p, 100 for 70p. All goods are brand new. Money back if not satisfied. We regret that we are at present handling only mail order business. Postage 37p on Project 60 orders, 10p on others. — Swanley Electronics, 32 Goldsel Road, Swanley, Kent. SINCLAIR PROJECT 60 OFFFERS, Two

'DIRECTORY'; 450 paraphysical cases, Britain. Unusual electrical effects. £2. Paralaboratory, Downton, Wilts.

LETCHWORTH, Electronic Components, Communication and test equipment servicing. Open on Saturday only. W.T. Communication and Electrical, 14 Dixmore Yard, off Dixmore Avenue, Letchworth, Hertfordshire. (Turn in by Jet Garage in Dixmore Avenue.)

DAILY UFO FLIGHT PATTERNS (British, American), 37½ p. UFO Map, S. England, 37½ p. TV Notes on UFO Detection, and 2 Optical Circuits, 50p. Radar & Electronic Publications, "Highlands," Needham Market, Suffolk.

MISCELLANEOUS

(continued)

ENGINEERING SERVICE for construccastings, etc. S.A.E. for details. Chelmsford Machine Tool Company, P.O. Box 55, Chelmsford CM1 2AU.

SERVICE MANUALS for Pre 1958 H.M.V. and E.M.I. MODELS. Radio and Record Player Manuals 25p each. Television Manuals 3712 p each. Send C.W.O. stating model required. Also limited range of components and spares. Send details of your requirements. R.D.I. Ltd., Chilton Works, Garden Road, Richmond Surrey. Richmond Surrey.

THE NEW **ELECTRONIC MUSIC FOR YOU**

Then how about making yourself an electric organ? Constructional data available—full circuits, drawings and notes! It has 5 octaves. 2 manuals and pedals with 24 atops—uses 41 valves. With its variable attack you can play Classics and Swing. Write NOW for free leaflet and further details to C. & S., 20 Maude Street, Darlington, Durham. Send 2p stamp.

WANTED

CASH PAID for New Valves. Payment by return. WILLOW VALE, ELEC-TRONICS, 4 The Broadway, Hanwell, London, W.7. 01-567/5400-2971.

WE BUY New Valves and Transistors. State price: A.D.A. MANUFACTURING CO., 116 Alfreton Road, Nottingham.

WANTED NEW VALVES, televisions, radiograms, transistors, etc. STAN WILLETTS, 37 High Street, West Bromwich, Staffs. Tel.: WES 0186.

WE BUY New Valves, Transistors and clean new components, large or small quantities, all details, quotation by return. WALTON'S WIRELESS STORES, 55 Worcester Street, Wolver-

TOP PRICES PAID for NEW VALVES

popular T.V. and Radio types.

KENSINGTON SUPPLIES (C).

367 Kensington Street, Bradford 8, Yorkshire.

HIGHEST CASH PRICES for Tape Recorders, 9.30-5. Immediate quota-tions. 01-472 2185.

WANTED NEW VALVES ONLY

Must be new and boxed Payment by return

WILLIAM CARVIS LTD. 103 North Street, Leeds 7



TELEVISION AND RADIO TRAINING

(DAY ATTENDANCE COURSES)

This private College provides theoretical and practical training in Radio & TV Servicing. Courses of one years' duration, with daily attendance, are available for beginners and shorter courses for men with previous training in Electronics and Radio. Training courses in Radar and Radio Transmission are also available following the TV course. Write for prospectus to:

London Electronics College, Dept B/4, 20 Penywern Road, Earls Court, London, S.W.5

Tel. 01-373 8721

MEN! You can earn £50 p.w. Learn Computer Operating, Send for FREE brochure—London Computer Opera-tors Training Centre, C94 Oxford House, 9-15 Oxford Street, London, W.1.

R.T.E.B. Certs., City & Guilds, Colour TV, Radio, Computers, Radio Amateurs' Cert., Practical Electronics (with kit). Thousands of successes. Send for full details of Home Study Courses and illustrated book—FREE. BRITISH INSTITUTE OF ENGINEERING TECHNOLOGY, Dept. 137K, Aldermaston Court, Reading RG7 4PF.

A.M.S.E. (Elec.), City & Guilds, R.T.E.B. Cert., Radio Amateurs' Cert., etc., on 'Satisfaction or Refund' terms. Wide range of courses in Elec. Engineering, Design, Installation, Repairs, Refrigeration, Electronics, Radio & TV., etc. Send for full details and illustrated book—FREE.

BRITISH INSTITUTE OF ENGINEER-ING TECHNOLOGY, Dept. 124K, Aldermaston Court, Reading RG7 4PF.

RADIO OFFICER training courses. Write: Principal, Newport and Mon-mouthshire College of Technology, mouthshire C Newport, Mon.

TRAIN FOR SUCCESS WITH ICS

Study at home for a progressive post in Radio, TV and Electronics. Expert tuition for City & Guilds (Telecoms Techn's Cert. and Radio Amateurs') R.T.E.B., etc. Many non-exam courses incl. Colour TV Servicing, Numerical control & Computers, Also self-build kit courses—valve and transistor.

Write for FREE prospectus and find out how ICS can help you in your career.

ICS, DEPT. 541 INTERTEXT HOUSE, STEWARTS ROAD, LONDON. SW8

AERIALS

BAKER AND BAINES UHF AERIALS

UHF AERIALS

BBC and ITV 625 Colour: 10 ele £2.10; 14 ele £2.35; 18 ele £3.25; 22 ele £3.75. BBC 405 Aerials: Dipole £1.75; X aerial £2.15; H aerial £2.40; 3 element £5.20; 4 element £6.90. ITA 405 Aerials: 5 element £1.50; 8 element £2.70; 11 element £3.30; Double 5, 8 and 11 arrays available on request. Combined BBC-ITA 405 Aerials: Dipole plus 5 £2.70; Dipole plus 8 £3.10; H plus 5 £4.10; X plus 5 £4.50. Loft special Dipole, plus 5 £2.40. Diplexers, Triplexers, Matched Diplexers UHF/VHF. Poles, Lashings, Clamps, Couplers, etc. Coax 6p and 11p. Postage paid inland on aerials. Please state channel required when ordering. SAE will bring full lists.

METAL WORK

METAL WORK: All types cabinets, chassis, racks, etc., to your specifications. PHILPOTTS METAL WORKS LTD., Chapman Street, Loughborough.

SITUATIONS VACANT

FIELD/BENCH ENGINEER required for Hi-Fi firm in Wimbledon. Must drive. Good salary and prospects. Please telephone 01-540 6543.

EAGLE INTERNATIONAL require Audio Engineers; excellent prospects. Must be fully conversant with Stereo Amplifiers, Tuners, Multiplex, etc. Contact Mr. Morrow 01-636 0961.

Radio **Operators**

There will be a number of vacancies in the Composite Signala Organisation for experienced Radio Operators in 1971 and subsequent years.

Specialist training courses lasting approximately 8 months are held at intervals. Applications are now invited for the course starting in September 1971.

During training with free accommodation provided at the Training School:

Age 21
22
23
4906
4042
43 £981 " 25 and over

24 £1,274 ., 25 (highest age point) £1,351 ., then by 6 annual increments to a maximum of £1,885 per annum.

Excellent conditions and good prospects of promotion. Opportunities for service abroad.

Applicants must be United Kingdom residents' normally under 35 years of age at start of training course, and must have at least 2 years operating experience or PMG qualifications. Preference given to those who also have GCE '0' level or similar qualification. Exceptionally well qualified candidates aged from 36-40 may also be considered.

Interviews will be arranged throughout 1971.

Application forms and further particulars from:

RECRUITMENT OFFICER (TRO 37) **Government Communications** Headquarters, Oakley, Priors Road, CHELTENHAM, Glos. GL52 5AJ Tel: Cheltenham 21491 Ext 2270

SERVICE SHEETS

SERVICE SHEETS. Radio, TV etc. 8,000 models. List 10p. S.A.E. enquiries. TELRAY, 11 Maudland Bank, Preston.

RADIO, TELEVISION over 3,000 models. JOHN GILBERT TELEVISION, 1b Shepherds Bush Rd., London W.6. SHE 8441.

SERVICE SHEETS (1925-1971) for Televisions, Radios, Transistors, Tape Recorders, Record Players, etc., by return post, with free Fault-Finding Guide. Prices from 5p. Over 8,000 models available. Catalogue 13p. Please send S.A.E. with all orders/enquiries. Hamilton Radio, 54 London Road, Bexhill, Sussex.

SERVICE SHEETS

(continued)

TRADER SERVICE SHEETS

5/- each plus postage

We can supply Trader Service Sheets for most makes and types of Radios, Tape Recorders and Televisions—Manuals for some.

Cheques and open P.O.s returned if sheets not

OAKFIELD ENTERPRISES

30 CRAVEN STREET, STRAND **LONDON WC2**

Make	Model	Radio/TV
	,	
		110

1970 List now available at 2/- plus postage	If list is required indicate with X
From	
Addison	

enclose remittance of...

(and a stamped addressed envelope) s.a.e. with enquiries please

MAIL ORDER ONLY (February PW)

RADIO/TV SERVICE SHEETS and MANUALS

S.A.E. with enquiries please, Mullard Valve and Semiconductor Data Book, 23p. Mazda Valve and Tube Data Bookiet, 23p. Brimar Valve and Tele-tubes Data List, 20p. Resistor Colour Code Indicator, 13p.

BELL'S TELEVISION SERVICES Albert Place, Harrogate, Yorks HG1 4QA Tel. 0423-86844

FOR SALE

MADE MORSE EASY

FACT NOT FICTION. If you start RIGHT you will be reading amateur and commercial Morse within a month. (Normal progress to be expected.)

Using scientifically prepared 3-speed records you automatically learn to recognise the code RHYTHM without translating. You can't help it, it's easy as learning a tune. 18 W.P.M. in 4 weeks guaranteed.

For details and course C.O.D. ring, s.t.d. 01-660 2896 send 4p stamp for explantory booklet to:

G3CHS (BOX 11), 45 GREEN LANE, PURLEY, SURREY

OUDDAY
OUDDIFON Queen's Award to Industry

THE Queen's Award to Industry for 1970 was Industry for 1970 was Redifon Limited and Redifon Limited Marshal Sit formally presented to Redifon Limited Marshal Sit Irainers Limited on June 8 by Field Marshal Greater Gerald Templer. Her Maiesty's Lientenant for Greater Gerald Templer. Gerald Templer, Her Majesty's Lieutenant for Greater New marine telephone

MARINE Division has introduced a new SSB radiotelephone for operation in the marine 2 MHz band. It is designed to satisfy all current and future international regulations covering the phasing out of DSB transmissions. and to meet type approval

TEST ENGINEERS

£1144-£1500+

Continuing expansion means we need more test engineers with the practical experience and real technical knowledge to work on the alignment and testing of HF and VHF equipment.

Theoretical and practical experience of semi conductors, SSB and frequency synthesis will be a great advantage.

Age is not important, since initial earnings will be directly related to experience.

You could start at £1144, but with more experience this could be in excess of £1500.

Benefits include Pension, Life Assurance, 3 weeks holiday. Ring or write with brief details to: Norman Manion, REDIFON LIMITED Broomhill Road, Wandsworth, London SW18. 01-8747281



London

REDIFON LTD, has won an order from Cable and Wireless to supply radio transmitting and receiving equipment for a new ground-to-air service in the Seychelies, where an airport is under construction for the first regular air service to the islands by land-based aircraft. Valued at over \$25,000, contract also includes the provision of transmitters for a radio beacon which, while operating in the aeronautical

A NEW 100 watt SSB (single sideband) military radio station, developed by the Communications Daylor radio station. A New 100 wan 500 (single sideband) minusty radio station developed by the Communications Division is now in quantity production and delivery of an order valued at £156,000



SEEN MY CAT? 5,000 items, Mechanical & Electrical Gear, and materials, S.A.E. K. R. WHISTON, Dept. PW, NEW MILLS, Stockport.

AUSTRALIAN READERS! SEND S.A.E. FOR ELECTRONICS CATA-LOGUE. HOBIPAK, P.O. Box 224, Carl-ton South, 3053, Victoria, Australia.

RECEIVERS & COMPONENTS

AERIAL BOOSTERS

AERIAL BOOSTERS
We make four types of r.f. high gain transistorized pre-amplifiers:
Wideband Radio Type L10 £2.50
This covers the Medium and Short Wave.
V.H.F. F.M. Radio Type L11 £3
This covers the V.H.F. radio band.
V.H.F. Television Type L12 £3
Please state Band and I and III.
U.H.F. Television Type L45 £3
Tunable over the U.H.F. band.
S.A.E. for Details.
VALVE BARGAINS
Any 5—0.45; 10—0.60; 100—£5.50; ECC82.
ECL80, EF80, EF85, EF183, EBF89, EB91, EY86, PCC84, PCC89, PC97, PCF80, PCF86, PCL82, PCL83, PCL84, PCL85, PL36, PY33, PY81, PY82, PY801, PY800, 30L15.
7 day Money Back Guarantee.
VELCO ELECTRONICS

7 day Money Back Guarantee.
VELCO ELECTRONICS
62 Bridge St, Ramsbottom, via Bury,

BRAND NEW COMPONENTS by return. Electrolytics 15 or 25V 1-10 mfd. 3.5p; 20-100 mfd. 4p; Mylar Film 100V .001, .002, .005, .01, .02 2p; .04, .05, .1 2.5p; Mullard miniature Carbon Film Resistors E12 Series ¹₃W 1Ω-10MΩ 8 for 5p. Postage 5p. The C.R. Supply Co., 127 Chesterfield Road, Sheffield S8.

A CORNUCOPIA OF COMPONENTS! Scarce valve, selected T.V. components, Speakers, Cabinets. Computer panels—long leads NOT printed circuits. Transistors, resistors—new and recovered. State requirements. S.A.E. (F.S.) for details. MAILMART, 6 Eastbourne Road, Pevensey Bay, Sussex.

RECEIVERS & COMPONENTS

(continued)

Stella Nine Range Cases

Manufactured in Black, Grey, or Blue Stelvetite and finished in Plastic-coated Steel, Morocco Finish with Aluminium end plates. Rubber feet are attached and there is a removable back plate. There is also a removable front panel in 18 s.w.g Alloy.

Now all Aluminium surfaces are coated with a strippable plastic for protection during manufacture and transit. All edges

are polished.

LIST OF PRICES AND SIZES Width Depth 4" Height 6" Height 74" Height £ s. d. £ s. d. £ s. d. £ s. 1 1 5 1 5 1 17 2 6 1 17 2 15 2 2 3 10 0 15 16 18 1 5 1 14 1 5 1 14 2 10 2 11 2 16 61" 81" 101" 121" 121" 141" 161" 609690660 1 11 2 2 1 11 2 2 1 11 1 17 3 7 2 15 060000 6 2 6 3 0 3 18

Cases-Post 4s. 6d. per order. Discounts available on quantities.

CHASSIS in Aluminium, Standard Sizes, with Gusset Plates Sizes to fit Cases. All 21" Walls

s. d. s. s. d. s.

Chassis-Post 3s. 0d. per order. Discounts available on quantities.

E. R. NICHOLLS

Manufacturer of Electronic Instrument Cases

46 LOWFIELD ROAD STOCKPORT - CHESHIRE Tel: 061-480 2179

	3	MICROCI	RCUITS	3	
709	47p	741	88p	PA230	92p
PA234	87p	PA237	£1.57	D40C1	67p
SL402A	£1.80	MEL11	47p	DIL Conn.	30p
7410	28p	7420	28p	7430	28p
		TRANSI	STORS		
ME0402	21p	ME0412	200	ME4101	11p
ME4102	12p	ME6101	15p	MP8111	35p
2N5172	9p	2N4059	15p	2N3055	65p
		RECTU	FIERS		
1N4001	7p	1N4003	9p	1N4005	12p
1N4002	8p	1N4004	10p	1N4006	14p
PL4002	10p	PL4003	11p	PL4004	12p
W005	37p	WO2	40p	PD40	62p
	40583 I	Diac Trig	ger Dio	de 26p	
	THE EL	EFCTROS	VYES IE	TU 4).	

York House, 12 York Drive, Grappenhall, Warrington, Lancs. Mail Order Only. C.W.O. P.&P. 5p per order, Overseas 40p. Money back if not satisfied.

COMPLETE RANGE of receivers by Trio, Lafayette, Hallicrafters, etc. Chassis, panels, cabinets. S.A.E. for lists. Stephens-James Ltd., 70 Priory Road, Liverpool 4. Tel. 051-263 7829.

Are you thinking of P.W. AMATEUR BANDS building a COMMUNICATIONS RECEIVER

Save money and time—buy the full kit from us to build the second converter/i.f. amplifier including chassis for £7.95, the product detector, audio amplifier, power supply and s-meter for £9.95. and I.F. amplifier, first connector for £7.95 including both chassis. P. & P. 174p.

P.W. STEREO TAPE RECORDER

Excluding case, deck and heads for £19.95 P. & P. 35p.

F. & B. ELECTRONICS 5, Staple Inn, Holborn Bars, W.C.1

£5 TELEVISIONS £5

Delivered anywhere in Great Britian

17" 12 channel. Complete & tested. Excellent condition Carriage and ins. £1

17" Untested T.V.s 12 channel \$1,50 Carriage \$1. All makes

TUBES! TUBES!

	Guaranteed 6 months	
17" (48/88 only)		41.50

23"		22,50
19" Bonded		£3.50
23" Bonded		44.50
	Plus 50p carriage	

SPEAKERS PM 3 ohm perfect ex-T.V. (minimum order two) 5' round, 8' by 2' rectangular, 6' by 4' oval—12\p each. Add 7\p per speaker postage and packaging.

VALVES EX EQUIPMENT

EB91	5p	EY86	17 <u>1</u> p	PCF80	74p	PY61	15p
EBF89	121p	30PL13	20p	PCC89	12}p	PY800	15p
ECC82	121p	630LZ	12}p	PCL85	221p	PY82	71p
EC180	710	30L15	121p	PCL84	17½p	PY33	22 tp
EF80	121p	30P4	121p	PCL82	17ip	U191	171p
EF85	121p	PC97	171p	PCL86	17}p	6F23	171p
EF183	12ip	PCF86	171p	PCL83	121p	30PLI	221p
EF184	121p	PC84	71p	PL36	22½p	30P12	20p
				PL81	171p	30F5	11p

On two valves or more 5p postage and packing.

UHF TUNERS TO SUIT FERGUSON 850 900 Chassis 22-50p. P. & P. 50p

Dept. T.S.

THORNBURY TRADE DISPOSALS

Thornbury Roundabout, Leeds Rd., Bradford, Tel.665670

5 WATT R.M.S. I.C. (" WARK") PA246 £2-49

Complete with amplifier details inc. how NOT to damage them through misuse

LOW NOISE HIGH STABS

watt 5%, all E24 values from 4.7 \tag{7} to 10M R. 3 for 5d (2p), min, 2 dozen.

P. & P. on all orders 6p.

MANY BARGAINS SEND FOR LISTS CHROMASONIC ELECTRONICS

56 Fortis Green Road, London, N.10.

AMERICAN COMPUTER PANELS total transistors +30. First Grade Components. Details Transistors supplied. 3-55p (11/-) post 10p (2/-). Assorted Components, 71bs £1·10 (22/-) C.P.—J.W.B. Radio, 75 Hayfield Road, Salford 6. Mail order only.

PRINTED CIRCUITS

PW STEREO TAPE RECORDER (Jan. 1971). Twin channel — Preamplifiers/Record Amplifiers, Price 65np. Twin channel — Monitor Amplifiers, Price 40p P.&P. 8p. All boards are drilled and tin plated with the reverse side screen printed for easy component and connection identification. S.A.E. for list of P.C. boards for other projects.

"SERVITRON ELECTRONICS"
18 Beckdean Ave, Poulton-le-Fylde, Blackpool, Lancs. FY6 8BG.

COMMUNICATIONS CEIVERS, calibrators, signal generators, components, etc., with money back guarantee. SAE list. Callers welcome, please phone first.—P. R. Golledge, G3EDW, Glen Tor, Torrington, Devon. (STD 08-052) 2411.

EX COMPUTER PRINTED CIRCUIT PANELS 2in x 4in packed with semi-conductors and top quality resistors, capacitors, diodes, etc. Our price, 10 boards 50np + 7np P. & P. With a guaranteed minimum of 35 transistors. Data on transistors included.

SPECIAL BARGAIN PACK. 25 boards for £1. P. & P. 18np. With a guaranteed minimum of 85 transistors. Data on transistors included.

PANELS with 2 power transistors similar to OC28 on each board + components, 2 boards (4 × OC28) 50np + 6np P. & P.

9 OA5, 3 OA10, 3 Pot Cores, 26 Resistors, 14 Capacitors, 3 GET 872, 3 GET 872B, 1 GET 875. All long leaded on panels 13in × 4in, 4 for £1 + 25np P. & P.

LARGE CAPACITY ELECTROLYTICS 10000MFD 30V 30N + 6np P. & P. or £3.50 per doz. Carr. 50np

250 MIXED RESISTORS

4 & + watt.

150 MIXED HI STABS

62np

62np

t. t & I watt 5% and better.

EXTRACTOR/BLOWER FANS

100 CFM 2800 RPM 4½in x 4½in x 2in. Ideal for kitchen extraction, instrument cooling, etc., etc. £2.5 + 25np P. & P. 240V AC 50Hz.

DIODES ex EQPT; SILICON 4


I Amp 1000 PIV. 4 for 50np. 20 Amp 150 PIV. 4 for £1. + 5np P. & P.

BARGAIN RELAY OFFER

Single pole change over silver contacts, 25V to 50V, 2.5k & coil, 8 for **50np**. + 5np P. & P.

KEYTRONICS mail order only 52 EARLS COURT ROAD. 01-478 8499 LONDON W8

H.A.C. SHORT:WAVE **WORLD-WIDE RECEPTION**



Famous for over 35 years for Short-Wave Equipment of quality, "H.A.C." were the Original suppliers of Short-Wave Receiver Kits for the amateur constructor. Over 10,000 satisfied customers—including Technical Colleges, Hospitals, Public Schools, R.A.F., Army, Hams, etc.

NEW "DX" RECEIVER

Improved one-valve model "DX" mark 2.
Complete kit—price 66'- (post & packing 4'-).
Customer writes: "Australia, India and America at loud volume."—"I am 14 years of age and have logged over 130 stations, plus countless Amateurs from all over the world."

Send S.A.E. for test report.

Send S.A.E. for test report.

This kit contains all genuine short-wave components, drilled chassis, valve, accessories and full instructions. Ready to assemble, and of course, as all our products—fully guaranteed. Full range of other S.W. kits, including the famous model "K" and "K plus" (illustrated above). All orders despatched by return. (Mail order only.) Send now for free descriptive catalogue & order form.

"H.A.C." SHORT-WAYE PRODUCTS 29 Old Bond Street, London W.I

LADDERS

VARNISHED TIMBER LADDERS from VARNISHED TIMBER LADDERS from manufacturer. Lowest prices anywhere 15½ ft. extd. £6·20, 17ft. ext. £6·50, 20ft. ext. £7, 21½ ft. ext. £7·75. 24½ ft. ext. £8·90. 29ft. ext. £10·25. 31½ ft. triple ext. £12·25. 36ft. triple ext. £16. Carr. 80p. Free lists. Also Aluminium Ext. & Loft Ladders. Callers welcome.—(Dept. W.L.S.) Home Sales, Baldwin Road, Stourport, Worcs. Tel: Stourport 2574. Placing order on C.O.D.

AUDIO EFFECTS

5 SHAW LANE, HALIFAX, YORKS.

Latest Design-Buy With Confidence From Proven

Designers.

Eadio Control.

Single channel T.X. Small compact crystal controlled printed circuit. Easy to build and tune. Push Pull O/P All silicon transistors. Micro action tone switch. Bottom caded aerial. Coil on P.C. board. Fantastic, O/P. Everything bar case in kit form at £6,0,0 (£6,00) post paid. Coils ready wound 10/- (50ap) extra. Undrilled alloy case 8/- (40ap). Ready built in case £8.5.0. (£3.25) post paid.

Super regen RX.

Miniature, lightweight, supersensitive. Uses pp3 or pen cells, Silicon transistors. Front end works straight off. O/P without relay (drives actuator direct) or through 6v 300 OHM relay (not provided). Ideal for model aircraft. In kit form at only \$3.5.0. (£3.25) post paid.

Available Shortly.

Superhet kit with cascade front end, dual AGC loops.

Super selective. Recommended soldering iron antex 15 watt 32/6 (£1.621).

Ham Band Transistor Superhet Receiver Kit, Uses dence plug in coils 500 KHZ to 30 KHZ in 4 ranges. Normally supplied with kit 1.5 MHZ to 5MHZ extra ranges 12/- (80np) each. Slow motion tuning. Push pull audio output to your 8 OHM speaker black perspex predrilled front panel. In kit form at 29.12.6 (29.82) ready built calibrated and guaranteed at £15.5.0 (215.25).

Power Controller.

Full wave control using branded trisc rated 15amp 3kw, Single control zero to full power. In strong metal box with 13 amp main socket outlet ideal for fires, drills, floodlights, motors etc. Ready built at £9.15.0 (£9.75). post paid. In kit form with full instructions £7.5.0. (£7.25) post paid.

Make a noise, it switches, high imp. L/P for XTL mike. Drives your 12 voit relay. Ready built £3.10.0 (£3.50), or in kit form £2.7.8. (£2.87½).

Both post paid.

Reverberation Amplifier.

Self contained transistorised. Batt operated. Entirely different approach to sound reproduction. With this unit proper sound delay through reverberation, tones are created truly third dimension for concert hall originality. Two controls adjust volume and reverberation. Simply plug in microphone, guitar etc and O/F into your amplifier encased in beautiful walnut cabinet 7½" × 3" × 4½" at only £10.15.0 (£10.75) post paid.

Pocket Metronome.

Variable beat. Drives your speaker or earpiece provided uses pp3. In attractive plastic case at £1.17.6 (£1.87½) or as a kit at £1.7.6. (£1.37½) both post paid.

Morse Oscillator.

Just attach your key. Drives your speaker or earpiece provided, Works on pen cells. Ready built in case as above £1.5.0 (£1.25) as a kit 1/76 (87½)np both post paid. Latest Mullard manual on audio amps etc. 32/6 (£1.62½) post paid.

Texas Transistors. Driver NPN and PNP complimentary symmetry. Pack of three 7/- (35np) post paid.

Fingers

The more 'fiddly' the job, the more you depend on yourfinger-tips. Make sure minor burns and blisters don't rob them of their skill. Apply BURNEZE, pronto! This unique scientific aerosol cools the heat out of a burn in just 8 seconds, anaesthetizes pain, reduces swelling. BURNEZE - the clever tip for burnt finger-tips. From chemists.



Potter & Clarke Ltd Croydon CR9 3LP

Est. 1943 JOHNSONS Tel: 24864

New! CV2—a unique triple-purpose VHF kit for the Amateur enthusiast. Integrated converter, receiver, and tuner-feeder. Fantastic single transistor performance | Comprehensive kit of high grade parts with three coils covering 80-178MHz, 9v battery, etc., together with simplified diagrams and instructions. Price complete, £4, post, packing and insurance paid, direct from makers. S.A.E. for literature.

JOHNSONS (RADIO) St. Martin's Gate, Worcester WR1 2DT



FREE-High-

complete communications receiver. Frequencies: AM 640-1600 kes; SW 4-10 m/cs; FM 88-108 m/cs. Air 108-134 m/cs; PSB 148-174 m/cs. Covers 1,0008 Aircraft. Taxis, Shipping, Radio Hams, TV, Transmissions as well as your favourite radio programmes, B.B.C., Pirates, Continental stations, Autoriation frequency control pinpoints stations, locks on and eliminates drift, battery operated with built-in adaptor for mains supply if required. Completely portable. Supplied with batteries, leather case, Size: 10" × 64" × 4". Lamp switch, tone switch, Hi-Pidelity earphone, fully adjustable telescopic aerial, INSTANT cash refund if not satisfied.

Not just a radio but a complete communica-

SCIENTIFIC & TECHNICAL SERVICES (Dept. PWI) 315 London Road, Westcliff, Essex

(Return of Post Service)



Head Office and Warehouse 44A WESTBOURNE GROVE LONDON W2 Tel. PARK 5641/2/3

Z & I AERO SERVICES LTD.

Please send all correspondence and Mail-Orders to the Head Office

When sending cash with order, please include 121np in £ for postage and handling MINIMUM CHARGE 121np. No C.O.D. orders accepted

85 TOTTENHAM COURT ROAD LONDON W1 Tel. LANgham \$403 Open all day Saturday

Retall Shop

PLEASE NOTE THAT THE VALVES OFFERED BELOW ARE NOT NECESSARILY OF U.K. ORIGIN
PLEASE NOTE THAT ALL PRICES ARE IN DECIMAL PARTS OF £, I.E. IN NEW PENCE

OA2 0.88 6AQ6 0.55 6EW6 0.65 OA3 0.45 6AR5 0.35 6F1 0.70 OB2 0.35 6AR6 0.40 6F6 0.50 OB3 0.60 6AS5 -0.35 6F6G 0.30 OC3 0.38 6AB7G 0.80 6F11 0.38 OB3 0.35 6AT6 0.30 6F13 0.38 IB3GT 0.38 6AU6 0.25 6F14 0.85 ICF31 6.00 6AV6 0.30 6F15 0.45 IL4 0.20 6AW8A 0.55 6F18 0.45 IR4 0.35 6BA6 0.25 6F23 0.80 IR5 0.35 6BE6 0.30 6F24 0.75	10D1 0.50 First Quality 0.90	ality Fully Guaranteed	EF85 0.35 EF86 0.30 EF89 0.28 EF91 0.33 EF92 0.40 EF95 0.30 EF97 0.65 EF98 0.65 EF183 0.30 EF184 0.35 EF800 1.00	EZ40 0.45 PCL EZ41 0.45 PCL EZ30 0.25 PD5 EZ81 0.28 PF80 GZ30 0.40 PFL GZ31 0.33 PL3 GZ32 0.48 PL3 GZ33 0.70 PL8 GZ34 0.60 PL8	800 0,93 801 0,70 00 1.50 6 0,80 18 0,85 1200 0,70 0,35 6 0,55 1 0,50 2 0,45	U78 0.30 U191 0.75 U201 0.35 U281 0.40 U282 0.40 U301 0.40 U403 0.50 U404 0.40 U801 1.00 UABC80 0.35
184	12AU5 0.45 12AU5 0.43 12AT6 0.80 12AT7 0.83 30C15 0.80 12AU7 0.80 30C17 0.85 12AU7 0.80 30C18 0.75 12AV7 0.50 30FL1 0.70 12AY7 0.50 30FL1 0.70 12AY7 0.70 30FL12 0.93 12AY7 0.70 30FL14 0.75 12AY7 0.70 30L1 0.40	85A2 0.40 DK96 0.42 ECC84 0.30 90AG 2.40 DL96 0.42 ECC85 0.46 90AV 2.50 DM160 0.65 ECC88 0.49 90C1 0.60 DY86 0.23 ECC89 0.30 90CV 1.25 DY87 0.35 ECC91 0.85 807 0.50 DY802 0.50 ECC180 0.60 812A 3.50 E88CO 0.65 ECF80 0.35 813 3.75 E130L 5.00 ECF82 0.85 866A 0.75 E180F 0.95 ECF86 0.85	EL37 1,25 EL41 0,55 EL42 0,58 EL81 0,55 EL83 0,42 EL84 0,25 EL85 0,43 EL86 0,40	HABC800.45 PL8 HK90 0.35 PL8 KT66 1.70 PL3 KT88 1.75 PL5 N78 1.15 PL5 PABC800.40 PL5 PC88 0.60 PL8 PC97 0.50 PM8 PC97 0.50 PM8 PC900 0.48 PY3 PCC84 0.40 PY3 PCC85 0.40 PY8 PCC85 0.40 PY8	4 0.40 02 0.80 04 0.80 08 0.90 09 1.80 09 1.30 01 0.80 14 0.50 11 0.30 13 0.63 10 0.35 11 0.30	UAF41 0.50 UAF42 0.55 UBC41 0.50 UBC81 0.40 UBF89 0.40 UBF89 0.35 UBL1 0.50 UBL21 0.50 UC92 0.35 UC085 0.40 UC980 0.55 UC081 0.50 UCH21 0.50 UCH21 0.50
3v4 0.45 6BZ6 0.35 6LD20 0.40 6R4GV 0.60 6C4 0.33 6N7GT 0.40 5U4G 0.33 6C5GT 0.40 6P1 0.60 6V4G 0.42 6CA4 0.28 6P28 0.65 6V4G 0.42 6CA7 0.50 6Q7 0.40 5V3GT 0.32 6CB6 0.30 66A7 0.40 5Z3 0.50 6CD6GA1.15 68G7 0.35 5Z4G 0.40 6CG7 0.50 6SK7 0.35 6Z4G 0.40 6CG7 0.50 6SK7 0.35 6Z4G 0.40 6CG7 0.50 6SK7 0.35 6Z4G 0.35 6CL6 0.55 6SL7GT0.35 6AP4 0.35 6CL6 0.50 6SN7GT0.35 6AP4A 0.50 6CW4 0.63 6SQ7 0.40	12BA7 0.35 30L17 0.80 12BB6 0.35 30P12 0.80 12BH7 0.40 30P19 0.80 12BY7 0.65 30PL1 0.70 12K5 0.56 30PL1 0.70 12K7GT0.35 30PL14 0.90 12Q7G 0.30 35A3 0.55 128R7 0.35 35A5 0.75 1487 0.80 35B5 0.65 20D1 0.45 35C5 0.40 20L1 1.10 35D5 0.70	5642 0.65 EABC80 EC8041.56 6080 1.50 0.35 ECH42 0.76 6146 1.50 EAF42 0.55 ECH81 0.30 6146B 2.50 EBC33 0.50 ECH83 0.40 6390 2.15 EBC41 0.55 ECH84 0.4 7199 0.75 EBF80 0.40 ECL80 0.4 7360 1.80 EBF83 0.40 ECL81 0.4 7586 1.25 EBF89 0.30 ECL83 0.6 7895 1.25 EC32 0.50 ECL84 0.5 9002 0.35 EC86 0.60 ECL85 0.5 9003 0.50 ECR8 0.80 ECL86 0.4	EL95 0.85 EL360 1.15 EL363 1.00 EL821 0.55 EL822 0.90 EL824 0.90 EM34 0.90 EM71 0.75 EM80 0.40 EM81 0.60	PCF87 0.85 QQ1 PCF801 0.50	3 0.38 9 0.40 90 1.00 90 0.50 90 0.50 90 0.85 90 0.35 90 0.	UCH43 0.75 UCH81 0.85 UCL81 0.60 UCL82 0.85 UCL83 0.60 UF41 0.60 UF42 0.60 UF43 0.60 UF80 0.85 UF85 0.40 UF89 0.35 UF89 0.35
6AG7 0.40 6CY5 0.43 66R7 0.40 6AH6 0.50 6CY7 0.65 6T8 0.35 6AJ8 0.30 6D3 0.45 6U4GT 0.60 6AK6 0.57 6DK6 0.48 6X4 0.30 6AL3 0.43 6DQ6B 0.63 6X5GT 0.35 6AL3 0.20 6D84 0.75 6X8 0.55 6AM5 0.32 6EAS 0.58 6Y6G 0.85 6AM6 0.33 6EH7 0.30 7Y4 0.80 6AQ5 0.35 6EH7 0.35 9BW6 0.50	20P4 1.10 35W4 0.30 20P5 1.20 35Z3 0.60 25C5 0.50 35Z4G 0.30 25L6GT 0.45 35Z5GT 0.40 25Z4G 0.30 50A5 0.70 25Z6GT 0.65 50B5 0.45 30AE 3 0.46 50CD 6G1.65	AZ1 0.48 EC90 0.23 ECLL800 AZ31 0.55 EC91 0.50 CBL1 0.80 EC92 0.35 EF37 0.40 CW31 0.35 EC8010 2.25 EF40 0.50 DAF96 0.42 ECC40 0.60 EF41 0.8 DF96 0.42 ECC81 0.33 EF42 0.7 DK40 0.55 ECC82 0.30 EF80 0.5 DK92 0.50 ECC83 0.30 EF83 0.5	EM85 1.00 EM87 0.55 EN91 0.35 EY51 0.40 EY80 0.45 EY81 0.40 EY83 0.55 EY86 0.40	PCF806 0.70 TT2 PCF808 0.75 TT2 PCH2000.70 U18 PCL81 0.50 U25 PCL82 0.85 U26 PCL83 0.65 U31 PCL84 0.45 U31 PCL85 0.40 U52 PCL86 0.45 U76	2 2.80 2 2.80 20 0.75 0.75 0.75 0.45 1.50 0.83	UL84 0.30 UM84 0.20 UY1N 0.50 UY11 0.65 UY41 0.45 UY82 0.50 UY85 0.30 W729 0.60 Z803U 0.90

TRANSISTORS

2N404	IRANSISTORS					
2N444A	2N404	0.17				
2N696	2N444A	0.95				
2N1698		0.20		0.50		
2N706				0.50		
2N706		0.40				
2N768 0.20		0.15		0.16		0.40
2N929	2N708	0.20		0.30		
2N990		0.25	AC126			0.95
2N987 0.35		0.30	AC127	0.20		
2N1132 0.45		0.35			BF173	0.30
2N1184	2N1131	0.40	AC154	0.15		
2N1801				0.23		0.25
2N1804		1.25		0.20		0.20
2N1804						0.15
2N1805	2N1394	0.25	AC187	0.30		0.20
2N1807 0.30		0.25	AC188	0.80	BF197	0.20
2N1308 0.40 ACY19 0.26 BFW91 0.20 2N1613 0.25 ACY21 0.20 BFW89 0.23 2N1711 0.30 ACY22 0.15 BFY17 0.40 2N1756 0.75 AD149 0.50 BFY50 0.25 2N2147 0.75 AD149 0.50 BFY50 0.25 2N2160 1.25 AD161 0.35 BFY51 0.25 2N2218 0.40 AF114 0.25 BFY26 0.25 2N2219 0.45 AF115 0.30 BSY27 0.30 2N2239 0.45 AF116 0.25 BSY28 0.30 2N2247 0.65 AF116 0.25 BSY28 0.30 2N2247 0.65 AF116 0.25 BSY28 0.30 2N2290 0.50 AF117 0.20 BSY65 0.20 2N2292 0.15 AF127 0.25 OC22 0.65 2N2294 0.15 AF127 0.25 OC22 0.65 2N2294 0.15 AF180 0.35 OC24 0.80 2N3055 0.75 AF186 0.50 OC25 0.40 2N3056 0.75 AF186 0.50 OC26 0.30 2N3133 0.35 AF239 0.40 OC28 0.80 2N3134 0.50 AF211 0.45 OC29 0.65 2N3393 0.15 ASY26 0.25 OC36 0.30 2N3393 0.15 ASY26 0.25 OC36 0.30 2N3393 0.15 ASY26 0.25 OC36 0.30 2N3394 0.15 ASY27 0.30 OC36 0.80 2N3395 0.20 ASY26 0.25 OC36 0.30 2N3394 0.15 ASY27 0.30 OC36 0.80 2N3395 0.20 ASY26 0.25 OC36 0.30 2N3394 0.15 ASY27 0.30 OC36 0.80 2N3395 0.20 ASY26 0.25 OC36 0.30 2N3394 0.15 ASY27 0.30 OC36 0.80 2N3395 0.20 ASY26 0.25 OC36 0.30 2N3394 0.15 ASY27 0.30 OC36 0.80 2N3395 0.20 ASY26 0.25 OC36 0.80 2N3396 0.25 ASY27 0.30 OC36 0.80 2N3396 0.25 ASY27 0.30 OC36 0.80 2N3396 0.25 ASY27 0.30 OC36 0.80 2N3414 0.25 ASY17 0.55 OC72 0.25 2N3403 0.15 ASY36 0.20 OC71 0.15 2N3416 0.25 ASZ17 0.75 OC75 0.25 2N3703 0.15 BC108 0.15 OC78D 0.25 2N3703 0.15 BC108 0.15 OC78D 0.25 2N3704 0.20 BC108 0.15 OC78D 0.25 2N3707 0.20 BC108 0.20 OC31 0.25 2N3707 0.20 BC108 0.20 OC31 0.25 2N3709 0.15 BC113 0.40 OC33 0.20 2N3819 0.35 BC134 0.30 OC140 0.40 2N3819 0.35 BC148 0.30 OC141 0.40 2N3819 0.35 BC148 0.30 OC141 0.40		0.25				
2N1309		0.40	ACY19	0.25		
2N1613		0.85	ACY20	0.20		0.20
N1756 0.75 AD140 0.80 BFY19 0.80		0.25	ACY21	0.20		
2N2147 0.75 AD149 0.50 BFY50 0.25 2N2160 1.25 AD161 0.35 BFY51 0.20 2N2217 0.30 AD162 0.35 BFY52 0.25 2N2218 0.40 AF114 0.25 BSY26 0.25 2N2219 0.45 AF115 0.30 BSY27 0.30 BY27 0.30 AF116 0.25 BSY28 0.30 AF116 0.25 BSY28 0.30 AF117 0.20 BSY65 0.20 2N2947 0.65 AF117 0.20 BSY65 0.20 2N2906 0.50 AF117 0.20 BSY65 0.20 2N2923 0.15 AF127 0.25 OC26 0.75 OC22 0.65 OC16 0.75 OC29 0.55 AF180 0.35 OC24 0.60 AF118 0.35 OC25 0.40 OC23 0.60 AF181 0.35 OC25 0.40 OC23 0.60 AF181 0.35 OC25 0.40 OC23 0.80 OC26 0.30		0.30		0.15		
2N2160 1.25 AD161 0.35 BFY51 0.20 2N2217 0.30 AD162 0.35 BFY52 0.25 2N2218 0.40 AF114 0.25 BSY26 0.25 2N2219 0.45 AF115 0.30 BSY27 0.80 2N22477 0.65 AF117 0.20 BSY65 0.20 2N22940 0.50 AF118 0.45 BSY95A 0.20 2N2929 0.15 AF127 0.25 OC22 0.65 2N2924 0.15 AF180 0.40 OC23 0.65 2N3935 0.30 AF181 0.35 OC24 0.80 2N33053 0.30 AF181 0.35 OC25 0.40 2N33134 0.50 AF239 0.40 OC28 0.80 2N3393 0.15 ASY27 0.30 OC36 0.80 2N3394 0.15 ASY29 0.30 OC36 0.80 2N3403 <td></td> <td>0.75</td> <td></td> <td></td> <td></td> <td>0.25</td>		0.75				0.25
2N2217 0.30		1.25			BFY51	0.20
2N2219 0.45 AF115 0.30 BSY27 0.80 2N2239A 0.25 AF116 0.25 BY28 0.30 2N22646 0.60 AF118 0.45 BSY95A 0.20 2N2905 0.50 AF125 0.25 OC22 0.65 2N2923 0.15 AF180 0.25 OC22 0.65 2N2924 0.15 AF180 0.35 OC24 0.60 2N3095 0.75 AF180 0.35 OC25 0.40 2N3134 0.50 AF211 0.45 OC26 0.80 2N3391 0.20 ASY26 0.25 OC30 0.75 2N3393 0.15 ASY27 0.30 OC36 0.80 2N3393 0.15 ASY27 0.30 OC36 0.80 2N3403 0.15 ASY29 0.30 OC36 0.80 2N3403 0.15 ASY40 0.26 0.80 2N3403 0.15						
2N2369A 0.25 AF116 0.25 BSY28 0.30 2N24646 0.60 AF118 0.45 BSY95A 0.20 2N2906 0.50 AF125 0.25 OC26 0.75 2N2923 0.15 AF178 0.40 OC22 0.65 2N2924 0.15 AF180 0.35 OC24 0.60 2N3953 0.30 AF181 0.35 OC25 0.40 2N33055 0.75 AF186 0.50 OC26 0.30 2N3134 0.50 AF211 0.45 OC29 0.65 2N3391 0.20 ASY26 0.25 OC30 0.75 2N3393 0.15 ASY27 0.30 OC36 0.80 2N3393 0.15 ASY29 0.30 OC36 0.80 2N3394 0.15 ASY29 0.30 OC42 0.30 2N3403 0.15 ASY74 0.50 OC44 0.20 2N3404				0.25		
2N2447 0.65 AF117 0.20 B8Y65 0.20 2N2946 0.60 AF118 0.45 B8Y95A 0.20 2N2993 0.15 AF127 0.25 OC26 0.75 2N2923 0.15 AF127 0.25 OC22 0.65 2N3053 0.30 AF181 0.35 OC24 0.60 2N3053 0.30 AF181 0.35 OC25 0.40 2N3133 0.35 AF239 0.40 OC29 0.85 2N3134 0.50 AF211 0.45 OC29 0.80 2N3393 0.15 ASY27 0.30 OC35 0.50 2N3393 0.15 ASY27 0.30 OC36 0.80 2N3393 0.15 ASY29 0.30 OC36 0.50 2N3402 0.15 ASY44 0.25 OC44 0.20 2N3403 0.15 ASY77 0.35 OC70 0.24 2N3414				0.25		
2N2906 0.50 AP125 0.25 OC16 0.75 2N2923 0.15 AP127 0.25 OC22 0.65 2N2924 0.15 AF180 0.35 OC24 0.60 2N2926 0.15 AF180 0.35 OC24 0.60 2N3053 0.30 AF181 0.35 OC25 0.40 2N3133 0.35 AF239 0.40 OC28 0.80 2N3134 0.50 AF211 0.45 OC26 0.80 2N3391 0.20 ASY26 0.25 OC30 0.75 2N3392 0.15 ASY27 0.30 OC35 0.50 2N3393 0.15 ASY27 0.30 OC42 0.30 2N3394 0.15 ASY429 0.30 OC42 0.30 2N3402 0.15 ASY47 0.50 OC44 0.20 2N3403 0.15 ASY47 0.50 OC44 0.20 2N3403	2N2477	0.65	AF117	0.20		
2N2923 0.15 AF127 0.25 OC22 0.85 2N2924 0.15 AF178 0.40 OC23 0.60 2N2926 0.15 AF180 0.35 OC24 0.80 2N3063 0.30 AF181 0.35 OC25 0.40 2N3134 0.50 AF281 0.40 OC28 0.80 2N3391 0.20 ASY26 0.25 OC30 0.75 2N3391 0.20 ASY26 0.26 OC30 0.75 2N3392 0.15 ASY27 0.30 OC35 0.50 2N3393 0.15 ASY27 0.30 OC36 0.80 2N3394 0.15 ASY29 0.30 OC42 0.30 2N3403 0.15 ASY74 0.50 OC44 0.20 2N3404 0.35 ASY86 0.20 OC71 0.15 2N3415 0.15 ASZ16 0.70 OC72 0.25 2N3416 <		0.60	AP118	0.45		
2N2924 0.15 AF178 0.40 OC23 0.90 2N2926 0.15 AF180 0.35 OC24 0.60 2N3053 0.30 AF181 0.35 OC25 0.40 2N3055 0.75 AF186 0.50 OC28 0.80 2N3134 0.50 AF211 0.45 OC29 0.65 2N3391 0.20 ASY26 0.30 OC36 0.50 2N3392 0.15 ASY27 0.30 OC36 0.80 2N3394 0.15 ASY29 0.30 OC36 0.80 2N3402 0.15 ASY74 0.50 OC44 0.20 2N3403 0.15 ASY77 0.35 OC70 0.20 2N3414 0.25 ASY86 0.20 OC71 0.15 2N3415 0.15 ASZ16 0.70 OC72 0.25 2N3417 0.25 ASZ16 0.70 OC72 0.25 2N3702 <		0.50				0.65
2N2926 0.15 AF180 0.35 OC24 9.60 2N3053 0.30 AF181 0.35 OC25 0.40 2N3133 0.35 AF239 0.40 OC26 0.80 2N3134 0.50 AF211 0.45 OC29 0.85 2N3391 0.20 ASY26 0.25 OC30 0.75 2N3392 0.15 ASY27 0.30 OC35 0.50 2N3394 0.15 ASY29 0.30 OC42 0.30 2N3492 0.15 ASY47 0.50 OC44 0.20 2N3493 0.15 ASY77 0.35 OC70 0.20 2N3403 0.15 ASY77 0.35 OC70 0.20 2N3404 0.35 ASY86 0.20 OC71 0.25 2N3414 0.20 ASY86 0.20 OC72 0.25 2N3417 0.25 ASZ16 0.70 OC73 0.40 2N3702 <		0,15	AF178	0.40	OC23	0.60
2N3055 0.75 AF186 0.60 OC26 0.30 2N3133 0.35 AF239 0.40 OC28 0.80 2N3134 0.50 AF211 0.45 OC29 0.85 2N3391 0.20 ASY26 0.25 OC30 0.75 2N3393 0.15 ASY27 0.30 OC36 0.80 2N3394 0.15 ASY29 0.30 OC42 0.30 2N3402 0.15 ASY74 0.50 OC44 0.20 2N3403 0.15 ASY77 0.35 OC70 0.20 2N3404 0.35 ASY86 0.20 OC71 0.15 2N3414 0.25 ASZ16 0.70 OC72 0.25 2N3416 0.25 ASZ16 0.75 OC75 0.25 2N3702 0.15 ASZ17 0.75 OC75 0.25 2N3702 0.15 ASZ18 0.75 OC76 0.25 2N3704 <		0.15	AF180	0.85		
2N3133 0.35 AF239 0.40 OC28 0.60 2N3134 0.50 AFZ11 0.45 OC29 0.65 2N3391 0.20 ASY26 0.25 OC30 0.75 2N3392 0.15 ASY27 0.30 OC35 0.50 2N3393 0.15 ASY29 0.30 OC42 0.30 2N3494 0.15 ASY54 0.25 OC44 0.20 2N3402 0.15 ASY74 0.60 OC45 0.20 2N3403 0.15 ASY77 0.35 OC70 0.20 2N3404 0.35 ASY86 0.20 OC71 0.15 2N3414 0.20 ASY86 0.20 OC72 0.25 2N3416 0.25 ASZ16 0.70 OC73 0.40 2N3417 0.25 ASZ16 0.70 OC75 0.25 2N3702 0.15 ASZ21 0.50 OC78 0.25 2N3704 <		0.30		0.35		
2N31344 0.50				0.40		0.60
2N3393 0.15 A8Y29 0.30 OC36 0.80 2N3395 0.20 A8Y54 0.25 OC44 0.20 2N3402 0.15 A8Y74 0.60 OC45 0.20 2N3403 0.15 A8Y77 0.35 OC70 0.20 2N3414 0.25 A8Y86 0.20 OC71 0.15 2N3415 0.15 A8Z16 0.70 OC73 0.40 2N3416 0.25 A8Z17 0.75 OC75 0.25 2N3702 0.15 A8Z21 0.50 OC78 0.25 2N3702 0.15 A8Z21 0.50 OC78 0.25 2N3703 0.16 BC107 0.15 OC78 0.25 2N3704 0.20 BC108 0.15 OC81 0.25 2N3707 0.20 BC109 0.20 OC81 0.25 2N3709 0.15 BC113 0.40 OC83 0.20 2N3710 <	2N3134	0.50	AFZ11	0.45	OC29	0.65
2N3393 0.15 A8Y29 0.30 OC36 0.80 2N3395 0.20 A8Y54 0.25 OC44 0.20 2N3402 0.15 A8Y74 0.60 OC45 0.20 2N3403 0.15 A8Y77 0.35 OC70 0.20 2N3414 0.25 A8Y86 0.20 OC71 0.15 2N3415 0.15 A8Z16 0.70 OC73 0.40 2N3416 0.25 A8Z17 0.75 OC75 0.25 2N3702 0.15 A8Z21 0.50 OC78 0.25 2N3702 0.15 A8Z21 0.50 OC78 0.25 2N3703 0.16 BC107 0.15 OC78 0.25 2N3704 0.20 BC108 0.15 OC81 0.25 2N3707 0.20 BC109 0.20 OC81 0.25 2N3709 0.15 BC113 0.40 OC83 0.20 2N3710 <		0.20	ASY26	0.25		
2N3394 0.15				0.80		0.60
2N3395 0.20 A8Y54 0.25 OC44 0.20 2N3402 0.15 A8Y74 0.56 OC45 0.20 2N3403 0.15 A8Y77 0.35 OC70 0.20 2N3414 0.20 A8Y82 0.20 OC71 0.15 2N3415 0.15 A8Z16 0.70 OC73 0.40 2N3416 0.25 A8Z17 0.75 OC75 0.25 2N3417 0.25 A8Z18 0.75 OC76 0.25 2N3702 0.15 A8Z21 0.50 OC78 0.25 2N3703 0.15 BC107 0.15 OC78D 0.25 2N3704 0.20 BC109 0.20 OC81D 0.15 2N3707 0.20 BC109 0.20 OC81D 0.15 2N3709 0.15 BC113 0.40 OC83 0.20 2N3710 0.15 BC113 0.30 OC139 0.35 2N3819					OC42	0.30
2N3403 0.15 ASY77 0.35 OC70 0.20 2N3404 0.35 ASY82 0.20 OC71 0.15 2N3414 0.20 ASY86 0.20 OC72 0.25 2N3415 0.15 ASZ16 0.70 OC73 0.40 2N3417 0.25 ASZ17 0.75 OC76 0.25 2N3702 0.15 ASZ18 0.50 OC78 0.25 2N3703 0.15 BC107 0.15 OC81 0.25 2N3704 0.20 BC108 0.15 OC81 0.26 2N3709 0.20 BC109 0.20 OC81D 0.15 2N3709 0.15 BC113 0.40 OC83 0.20 2N3710 0.15 BC118 0.30 OC140 0.40 2N3819 0.35 BC147 0.20 OC141 0.40 2N3906 0.30 BC148 0.15 OC141 0.40 2N3022		0.20	ASY54			
2N3404 0.85 A8 Y82 0.20 OC71 0.15 2N3414 0.20 A8 Y86 0.20 OC72 0.25 2N3415 0.15 A8 Z16 0.70 OC73 0.40 2N3416 0.25 A8 Z17 0.75 OC75 0.25 2N3702 0.15 A8 Z21 0.50 OC78 0.25 2N3703 0.15 BC107 0.15 OC78D 0.20 2N3704 0.20 BC109 0.15 OC81 0.25 2N3707 0.20 BC109 0.20 OC81D 0.15 2N3709 0.15 BC113 0.40 OC83 0.20 2N3709 0.15 BC113 0.40 OC83 0.20 2N3819 0.35 BC134 0.30 OC139 0.35 2N3819 0.35 BC134 0.30 OC140 0.40 2N3906 0.30 BC147 0.20 OC141 0.40 28002 1.00 BC148 0.15 OC170 0.25		0.15	ASY74			0,20
2N3414 0.20		0.25	ABV82			0.15
2N3702 0.15 BC107 0.15 OC78 0.25 2N3704 0.20 BC108 0.15 OC81 0.25 2N3707 0.20 BC109 0.20 OC81D 0.15 2N3709 0.15 BC113 0.40 OC83 0.20 2N3710 0.15 BC113 0.40 OC83 0.20 2N3819 0.85 BC114 0.30 OC140 0.40 2N3906 0.30 BC147 0.20 OC141 0.40 2N302 1.00 BC148 0.15 OC170 0.25	2N3414	0.20	ASY86	0.20	OC72	0.25
2N3702 0.15 BC107 0.15 OC78 0.25 2N3704 0.20 BC108 0.15 OC81 0.25 2N3707 0.20 BC109 0.20 OC81D 0.15 2N3709 0.15 BC113 0.40 OC83 0.20 2N3710 0.15 BC113 0.40 OC83 0.20 2N3819 0.85 BC114 0.30 OC140 0.40 2N3906 0.30 BC147 0.20 OC141 0.40 2N302 1.00 BC148 0.15 OC170 0.25		0.15		6,70		0.40
2N3702 0.15 BC107 0.15 OC78 0.25 2N3704 0.20 BC108 0.15 OC81 0.25 2N3707 0.20 BC109 0.20 OC81D 0.15 2N3709 0.15 BC113 0.40 OC83 0.20 2N3710 0.15 BC113 0.40 OC83 0.20 2N3819 0.85 BC114 0.30 OC140 0.40 2N3906 0.30 BC147 0.20 OC141 0.40 2N302 1.00 BC148 0.15 OC170 0.25		0.25		0.75		0.25
2N3703 0.15 BC107 0.15 OC78D 0.20 2N3704 0.20 BC108 0.15 OC81 0.25 2N3707 0.20 BC109 0.20 OC81D 0.15 OC83 0.25 2N3709 0.15 BC113 0.40 OC83 0.20 2N3819 0.35 BC134 0.30 OC139 0.35 2N3819 0.35 BC134 0.30 OC140 0.40 2N3906 0.30 BC147 0.20 OC141 0.40 28002 1.00 BC148 0.15 OC170 0.25		0.15		0.50		0.25
2N3707 0.20 BC109 0.20 OC81D 0.15 2N3709 0.15 BC113 0.40 OC83 0.20 2N3710 0.15 BC118 0.30 OC139 0.35 2N3819 0.35 BC134 0.30 OC140 0.40 2N3906 0.30 BC147 0.20 OC141 0.60 28002 1.00 BC148 0.15 OC170 0.25	2N3703	0.15	BC107	0.15	OC78D	0.20
2N3709 0.15 BC113 0.40 OC83 0.20 2N3710 0.15 BC113 0.30 OC139 0.35 2N3819 0.35 BC134 0.30 OC140 0.40 2N3906 0.30 BC147 0.20 OC141 0.50 28002 1.00 BC148 0.15 OC170 0.25			BC108			0.25
2N3710 0.15 BC118 0.80 OC139 0.85 2N3819 0.85 BC118 0.30 OC140 0.40 2N3906 0.30 BC147 0.20 OC141 0.40 28002 1.00 BC148 0.15 OC170 0.25				0.20		0.20
2N3819 0.85 BC134 0.30 OC140 0.40 2N3906 0.30 BC147 0.20 OC141 0.60 28002 1.00 BC148 0.15 OC170 0.25	2N3710	0.15	BC118	0.80	OC139	0.35
28002 1.00 BC148 0.15 OC170 0.25		0.35	BC134	0.30	OC140	0.40
				0.20	00141	0.50
	28002	1.00	BC149	0.15	OC171	0.25

SYNCHROSCOPE TYPE C1-5



3-in tube fitted with telescopic viewing hood, giving bright display in full daylight.

Bandwidth 10 c/s-10 mc/s. Triggered sweep pre-set at 1-2-5-10-30-100-300-1000-3000 pace per stroke. Free-running time base 20 c/s to 2000ke/s with built-in crystal calibrator providing timing marks at .05-,2-1-5-20-100 \(\mu\) sec + 5%.

Amptitude calibrator directly calibrated in volts. Input attenuator 1-10-100.

Power supplies 127/230v AC.

PRICE £39.00. Packing and carriage 1.50

MINIATURE 1-IN CATHODE RAY TUBE TYPE DHS-91-1CP1-1CP31

63v heater. Anode voltage 500v. Sensitivity Y plates 45v/cm; X plates 52v/cm (typical) Y plates suitable for assymmetrical deflection. Green face, medium persistence.


PRICE £6.0.0 p.p. 0.25

SOLID STATE LIGHT EMITTING DIODES MV10E

T018 outline. Brightness 500 FT-L at 50mA. Forward voltage 1.65 to 2V. Diode gives bright red pinpoint of light when supplied from a 2V source. Lens diameter 0.170in. PRICE \$1.05

OUR NEW 1970/1971 CATALOGUE IS NOW BEADY AND AVAILABLE PREE OF CHARGE, PLEASE SEND QUARTO STAMPED AND ADDRESSED ENVELOPE FOR THIS VALUABLE SOURCE OF REPERENCE LISTING MANY THOUSAND TYPES OF VALVES, SEMICONDUCTORS, TUBES ETC.

TWO NEW MULTIMETERS FROM RUSSIA



Type U4312 U4313

with AC current ranges

Type U4312—Low sensitivity instrument (667 o.p.v.) 1% accuracy on DC and 1.5% on AC. 9 current ranges on DC (300μA to 6A) and 8 current ranges on AC (1.5mA to 6A). 9 voltage ranges 0.3 to 900V AC/DC, Resistance 0.2 to 30k Ω. Mirror scale.

PRICE, complete with leads and steel carrying case 29.75

Type U4813—20,000 e.p.v. DC and 2,000 e.p.v. on AC. 8 DC current ranges 60μA to 1-5A. 6 AC current ranges 0.6 to 1-5A. 9 DC and AC voltage ranges 1.5–500V. Resistance ranges 0.5–500k Ω. Accuracy 1.5% DC and 2.5% AC.

Mirror scale.

PRICE, complete with test leads and steel carrying case

#10.50

MINIATURE CERAMIC CAPACITORS 25V WORKING

5% tolerance 22-27-33-39-47-56-68-82-100-120-150-180-220-270-330-390-470-560-680-820-1000pF
All at 12np per dozen.
+50%-20% tolerance 1500-2200-3300-4700-6800-10,000
-15,000 pF-All at 15np per dozen.
+80%-20% tolerance 0.022-0.053-0.047 μF.
All at 20np per dozen.
Minimum orders 12 of one size.

HALF WAVE SILICON WIRE ENDED RECTIFIERS

B B B B	Y101 N4002 Y125 N4004 Y130 Y127 N4006 Y105	50 p.l.v. 100 p.l.v. 200 p.l.v. 400 p.l.v. 450 p.l.v. 600 p.l.v. 800 p.l.v.	1 Amp 1 Amp 425mA 1 Amp 800 mA 1 Amp 1 Amp	10np 10np 13np 12np 10np 15np 15np 20np
В	Y105	800 p.i.v.	1.1 Ymb	Saub

INTEGRATED MONOLITHIC DUAL OPERATIONAL AMPLIPIER MC1435P

Two identical amplifiers in 14-pin dual-in-line epoxy package. 400mW dissipation. Typical open loop voltage gain 7000. Max. differential input ± 5V. Power supplies 6 to 9V. Max. frequency 1 mc/s. 22.00.

In just 2 minutes, find out how you can qualify for promotion or a better job in Engineering

That's how long it will take you to fill in the coupon below. Mail it to B.I.E.T. and we'll send you full details and a free book. B.I.E.T. has successfully trained thousands of men at home – equipped them for higher pay and better, more interesting jobs. We can do as much for YOU. A low-cost B.I.E.T. Home Study Course gets results fast makes learning easier and something you look forward to. There are no books to buy and you can pay-as-you-learn on 'SATISFACTION OR REFUND OF FEE' terms. If you'd like to know how just a few hours a week of your spare time, doing something constructive and enjoyable, could put you out in front, post the coupon today. No obligation.

•WHICH SUBJECT WOULD INTEREST*YOU?*•

Mechanical

Inst. of Engineers Maintenance Eng. Welding General Diesel Eng. Sheet Metal Work Eng. Inspection
Eng. Metallurgy
C. & G. Eng. Crafts
C. & G. Fabrication

Draughtsmanship

Gen. Draughtsmanship Die & Press Tools Elec. Draughtsmanship Jig & Tool Design Design of Elec. Machines Technical Drawing Building

Electrical & Electronic A.M.S.E. (Elec.) C. & G. Elec. Eng. General Elec. Eng. Installations & Wiring Electrical Maths. Electrical Science Computer Electronics Electronic Eng.

Radio& Telecomms.

C. & G. Telecomms. C. & G. Radio Servicing Radio Amateurs' Exam. Radio Operators' Cert. Radio & TV Engineering Radio Servicing Practical Television TV Servicing Colour TV Practical Radio & Electronics (with kit)

Auto & Acro A.M.1.M.I. MAA/IMI Diploma C. & G. Auto Eng. General Auto Eng. Motor Mechanics A.R.B. Certs. Gen. Aero Eng.

Management &

Production Computer Programming Inst. of Marketing A.C.W.A. Works Management Work Study Production Eng. Storekeeping Estimating Personnel Management Quality Control Electronic Data

Processing Numerical Control Planning Engineering Materials Handling Operational Research Metrication

A.M.S.E. (Civ.) C. & G. Structural Road Engineering Civil Engineering Building Air Conditioning Heating & Ventilating Carpentry & Joinery Clerk of Works **Building Drawing** Surveying Painting and Decorating.

Builders' Quantities

Petroleum Tech. Practical Maths. Refrigerator Servicing. Rubber Technology Sales Engineer Timber Trade Farm Science Agricultural Eng. General Plastics

General Certificate

of Education Choose from 42 O' and 'A' Level subjects including: Chemistry General Science Geology Mathematics Technical Drawing French Russian Spanish Biology associated schools have recorded well over 10,000 G.C.E. successes at 'O' and

WE COVER A WIDE RANGE OF TECHNICAL AND PROFESSIONAL EXAMINATIONS.

Over 3,000 of our Students have obtained City & Guilds Certificates, Thousands of other exam successes.

THEY DID IT—SO COULD YOU

"My income has almost trebled . . . my life is fuller and happier." - Case History G/321.

"In addition to having my salary doubled, my future is assured." - Case History H/493.

A turning point in my career almost doubled my standard of living." Case History K/662.

"Completing your Course meant going from a job I detested to a job I love." - Case History B/461.

FIND OUT FOR YOURSELF

These letters - and there are many more on file at Aldermaston Court - speak of the rewards that come to the man who has given himself the specialised know-how employers seek. There's no surer way of getting ahead or of opening up new opportunities for yourself. It will cost you a stamp to find out how we can help you.

free!

Why not do the thing that really interests you? Without losing a day's pay, you could quietly turn yourself into something of an expert. Complete the coupon (or write if you prefer not to cut the page). We'll send you full details and a FREE illustrated book. No obligation and nobody will call on you . . . but it could be the best thing you ever did.

Dept D258, Aldermaston Court, Reading RG7 4PF.

(Write if you prefer not to cut this page)

BIET

P	nst	THIS	GOUPON	TOD	ΔY
	UUI		DOO! OIL	I V P	

To: B.I.	E.T., Dept D258, Aldermaston Court, Reading RG7 4PF end me book and details of your Courses in
	Age
************	Occupation 453A
IOOL OF	AREERS-ALDERMASTON COURT BERKSHIR

B.I.E.T-IN ASSOCIATION WITH THE SCH

Published approximately on the 7th of each month by IPC Magazines Limited, Fleetway House, Farringdon Street, London, E.C.4. Tel: 01-634 4444. Printed in England by Index Printers, Dunstable, Beds. Sole Agents for Australia and New Zealand—Gordon and Gotch (A/sia) Ltd.; South Africa—Central News Agency Ltd.; Rhodesia and Zambia—Kingston Ltd.; East Africa—Stationery and Office Supplies Ltd. Subscription rate (including postage); For one year to any part of the world £2 55 0d. (£2-25)

PRACTICAL WIRELESS is sold subject to the following conditions, namely, that it shall not, without the written consent of the Publishers first given, be lent, resold, hired out or otherwise disposed of by way of Trade at more than the recommended selling price shown on the cover, and that it shall not be lent, resold or hired out or otherwise disposed of in a mutilated condition or any unauthorised cover by way of Trade, or affixed to as part of any publication or advertising, literary or pictorial matter whatsoever.

RY'S RADIO

TEST - P.A. - DISCOTHEQUE - ELECTRONIC ORGANS - MAIL ORDER

TRANSISTOR **AMPLIFIERS**

NEW RANGES NOW IN STOCK

(Leaflets Ref. No. 6 and 8) Post etc. 20p (4/-)

4-300 4 TR 9V 300mW £1-75 (35/-) 104 4 TR 9V TW £2-12 (42/5) 304 4 TR 9V 3W £2-47 (49/5) 555 6 TR 12V 3W PA7 6 TR 16V 7W £2.75 (55/-) £3-62 (72/5) 608 6 TR 24V 10W £4-12 (82/5) 4 TR 28V 10W £4-97 (99/5) 410 MPA12/3 6 TR 18V 12W £4-50 (90/-) MPA 12/156TR 36V 12W £5-25 (105/-) Z30 9 TR 30V 20W £3-75 (75/-) PA25 10 TR (5pl) 25W £7-50 (150/-.) Z50 30V 40W £5-47 (109/5) PA50 12TR (Spl) 50W £9-50 (190/-) 100 100W with Power Supply£45-00 Post 45p (9/-)



OPTIONAL POWER SUPPLIES
Post etc. 20p (4/-).
P.500 Switchable (One or Two) for 104, 304
PS.20 Switchable (One or Two) for PA7
MU24/40 Switchable (One or Two) for MPA12/3
or MPA12/15
PZ5 for Z30 £3-97 (79/5) or PZ6 for Z30
PZ8 for Z50 £5-97 (119/5) Transformer
P11 for 608 £2-87 (57/5) P15 for 410
MU442 for 1 or 2 PA25 or 1 only PA50

£4·50 (90/-) £6·97 (139/5) £2·25 (45/-) £2·62 (52/5) £6·50 (130/-) SINCLAIR PROJECT 60 PACKAGE DEALS 2xZ30 amplifier, stereo 60 pre-amp, PZ5 power supply. £19. Carr. 40p. Or with PZ6 power supply £21. Carr. 40p. 2xZ50 amplifier, stereo 60 pre-amp. PZ8 power supply. £21-50. Carr. 40p. Transformer for PZ8 £2.25 extra. Any of the above with Active Filter unit add £4.87 or with pair Q16 speakers add £16. Also new FM Tuner £23.

BUILD THIS VHF FM TUNER



5 MULLARD TRANSISTORS 300 kc/s BANDWIDTH, PRINTED CIR-CUIT, HIGH FIDELITY REPRO-DUCTION, MONO AND STEREO. A popular VHF FM Tuner for quality and reception of mono and stereo. There is no doubt about it—VHF FM gives the REAL sound. All parts sold

£2-62 (52/5) £3-47 (69/5)

Free Leaflet No. 3 & 7. TOTAL £6-97 (£6.19.6) p.p 20p (4/-) Cabinet 100p, Decoder Kit £5.97, Tuning meter £1.75 Mains unit (optional) Model PS900 £2-47 (49/5) Mains unit for Tuner and Decoder PS1200 £2-62 (52/5)

BUILD YOURSELF A QUALITY RADIO



Ask for leaflet No. I.

ELF A QUALITY RADIO Excellent printed circuit design with full power output. Fully tuneable on both MW/LW bands, 7 Mullard transistors. Fitted 5in. speaker. Room filling power. Easy to build with terrific results. Two colour leather-cloth cabinet with silvered front. All local and continental stations. Complete datailed instructions.

Total cost £6-98 (£6, 19,6), p.p 35p (7/-), All parts sold separately.

HI-FI TO SUIT



CHOOSE 100 STEREO SYSTEMS

and a complete range of individual units in stock—Demonstrations all day—visit our new Hi Fi Store. LOW CASH OR CREDIT/HP TERMS (Credit terms from £30 purchase—callers only)

FREE-Stock list No. 16, 17 on request—BEST VALUE IN U.K.

HENRY'S LATEST CATALOGUE



Now 350 pages. WHY NOT SEND AWAY TODAY

- **★** COMPONENTS, TEST GEAR
- * EQUIPMENT, MODULES * SPECIAL OFFERS, etc. etc.

Everything for the construc-tor. Complete with 50p value discount voucher for use with purchase. Price 50p Post Paid.

FREE 8 page Transistor, IC, Diode lists No. 36

20 page Organs to Build brochure No. 9 Decks and Hi Fi Stock Lists No. 16/17

FREE

PA. Disco and Lighting List No.

Quotations for all Electronics—send list and S.A.E.

TEST EQUIPMENT FOR HOME, SCHOOL & PROFESSIONAL USE



AF105 50k/volt multimeter (illus.). Price £8-50 (190/-),p.p. 20p (4/-). Leather case £1-42 (28/5). 200H 20k/volt. Price £3-87 (77/5), p.p 20p (4/-). Case 62p (12/5).

(12/5).
500 30k/volt multi-meter.
Price £8-87 (177/5), p.p 20p (4/-).
Leather case £1.50 (30/-).
THL 33 2k/volt.
Price £4-12 (82/5). p.p 15p (3/-).
Leather case £1.15 (23/-)
TE65 Valve voltmeter (illus.)
Price £17.50 £17.10.0). p.p 40p (8/-).
SE250B Pocket pencil signal injector. Price £1.75 Post
Paid.

\$E500 Pocket pencil signal tracer, Price £1-50 Post Paid.

TE20D RF generator Price £15, p.p 40p (8/-) TE22D Matching audio generator.
Price £17. p.p 40p (8/-).
TE15 Grid dip meter. Price £12.50, p.p 40p
TO3 Scope 3° tube, Price £37.50, p.p 50p.

TE22 Audio Generator £17. p.p 40p (8/-)
(GET A COPY OF OUR LATEST CATALOGUE FOR FULL
SPECIFICATIONS AND FURTHER RANGES).

NEW MINIATURE LOW COST **AMPLIFIER**



9 voit operated or mains unit optional transformer (MT98 70p (14/-)), 1-10mV adjustable sensitivity. P/P output for 3-8 ohms, Fitted volume control and leads, Size 5½" × 1½" × ½". Thousands of uses—takes magnetic, dynamic and crystal inputs direct. Output 300mW—very high gain—built in rectifier circuit. very high gain-

PRICE £1.75

(35/-) p.p 15p (3/-). Complete with FREE leaflet No. 8.

STC TIME DELAY MODULE



Ideal for experimenters, educational projects as well as for practical uses. Delay adjustable 3-15 secs. Operates 9-12 volts. Heavy Duty Relay Contacts. Complete with suggested applications sheet. Price 41-75 (35/-). Post Paid.

GARRARD TAPE DECK



Price £9,97 (£9.19.6) P.&P.33p (6/6) 31' Tape 300' and spool 40p (8/~).

9 volt operated 2-speed tape deck fitted Record/Replay ½ track and Erase/Bias Osc. Head. Complete with Oscillator/Record head circuit. Unit size 9" × 6½" × ½ ½ and 2½" below motor board. Takes up to 4" spools. Supplied Brand New.

HENELEC SELF-POWERED PRE-AMPLIFIERS



SLIM MODERN DESIGNS USING THE LATEST SILICON TRANSISTORS FET's and IC's. DIN SOCKETS, Etc. fitted. Self-powered.

PUSH-BUTTON SELECTION, ±20dB BASS AND TREBLE BOOST & CUT All inputs provided plus TAPE RECORD and REPLAY. Designed for use with PA25 and PA50 Amplifiers GOLD AND SILVER FINISH, Mains operated. Supplied with all plugs, etc. ADJUSTABLE OUTPUT UP TO I VOLT.

- ★ FET9/4. Mono with built-in mic. mixer. Accepts any ceramic or crystal cartridge. Plus tuner, tape, etc. Price £12-50 (£12.10.0) p.p 20p (4/-).
- * FET154 STEREO (illus.).
 Magneticcart. input, tuner, tape, etc
 Beautiful stereo sound.
 Price £16-50 (£16,10.0), p.p 25p (5/-)

Also suitable for use with any power amplifier. Suggested types PA25. PA50, MPA1213, MPA12115



25 WATT AND 50 WATT SILICON AMPLIFIERS

LOOK AT THE SPECIFICATIONS

- * At full power 0.3% distortion.
- * At full power-IdB He/s to 40 kc/s.
- * Response IdB II c/s to 100 kc/s.
- * Rise time 2µ sec.
- * Short circuit proof plus limiting cct.

PA 25 10 transistor all silicon differential input 400mV sensitivity. 25 watts Rms into 8 ohms. Supplied with edge connector harness size $5' \times 3' \times 2'$. PA 50 12 transistor version 50 watts Rms into 3 to 4 ohms. Size 5" x 3" x 4". MU 442. Power supply or one or two PA.25 or one PA 50 PA 25 £7-50; PA 50 £9-50. MU 442 £6.00 P. & P. 20p each.

SIMPLICITY TO MOUNT—EASY TO USE—DESIGNED FOR QUALITY, PERFORMANCE AND PRICE AS SPECIFIED FOR MANY "PRACTICAL WIRELESS" 1970 PROJECTS

Electronic Components & Test Gear Centre 356 EDGWARE ROAD, LONDON, W.2. Tel: 01-402 4736 Tel: 01-402 5854 Tel: 01-723 6963 Tel: 01-723 1008/9

OPEN 9 a.m. to 6 p.m. MONDAY TO SATURDAY — 9 a.m. to 1 p.m. THURSDAYS — OPEN ALL DAY SATURDAY Tel: 01-402 4736

High Fidelity Sales & Demonstrations Centre 354 EDGWARE ROAD, LONDON, W.2. Tel: 01-402 5854

Electronic Organs. P.A. & Discotheque Centre 309 EDGWARE ROAD, LONDON, W.2.

Mail Orders, Special Bargain Shop, Industrial Sales 303 EDGWARE ROAD, LONDON, W.2.