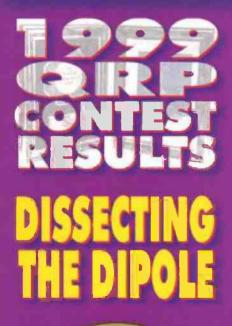
Oractical Wireless

amateur radio & more!





ADI AR-147 REVIEWED MFJ-269 ANALYSED BY GITEX









Practical Wireless, November 1999

Presented in association with Southgate Amateur Radio Club



NOVEMBER 1999 (ON SALE OCTOBER 14) VOL. 75 NO 11 ISSUE 1112 **NEXT ISSUE (DECEMBER 1999) ON SALE NOVEMBER 11 1999**

EDITORIAL OFFICES

Practical Wireless **Arrowsmith Court, Station Approach** Broadstone, Dorset BH18 8PW

T (01202) 659910

(Out-of-hours service by answering machine) FAX: (01202) 659950.

Editor

Rob Mannion G3XED **Technical Projects Sub-Editor** NG ("Tex") Swann GITEX News & Production Editor Ioanna Williams

ADVERTISEMENT DEPARTMENT

ADVERT SALES & PRODUCTION

(General Enguiries to Broadstone Office) Chris Steadman MBIM (Sales) Steve Hunt (Art Director) John Kitching (Art Editor) Peter Eldrett (Typesetting/Production)

> T (01202) 659920 (9.30am - 5.30pm) FAX: (01202) 659950

ADVERTISING MANAGER Roger Hall G4TNT

PO Box 948, London SW6 2DS

T 0171-731 6222 FAX: 0171-384 1031 Mobile: (0585) 851385

BOOKS & SUBSCRIPTIONS

Michael Hurst **CREDIT CARD ORDERS** T (01202) 659930

(Out-of-hours' service by answering machine) FAX: (01202) 659950

E-MAIL

PWs Internet address is:

pwpublishing.ltd.uk

You can send mail to anyone at PW, just insert their name at the beginning of the

address,

e.g. rob@pwpublishing.ltd.uk

NOVEMBER 1999 CONTENTS

BACK ISSUES SALE

Missed out on an issue of PW from 1995, 1996 or 1997? Why not order a Back Issue from our Book Store using the order form on this page? All copies only £1 each including P&P!

FREE CALLSIGN LISTING CD

See just what's in store with the PW Callsign Listing CD offer and collect your first coupon towards your very own conv!

16 LOOKING AT ...

Gordon King G4VFV returns this month and continues his series with a look at the intermediate frequency (i.f.) stages of the superhet receiver.

20 RADIO BASICS

This month Rob Mannion G3XFD describes how to use the 'Basi-Probe' and 'Basi-Tracer' projects

22 PW 144MHz QRP CONTEST 1999 RESULTS

It's that time of year again and Neill Taylor G-HLX, our long-serving adjudicator, has been busy collating all entries and here he presents the 1999 PW144MHz ORP Contest Results.

28 LAKES & LOW POWER

Phil Davies MOAYB describes how he took part in the 1997 and 1998 PW 144MHz QRP Contest in the Lake District. He describes equipment and antennas used as well as a list of safety points which you might like to consider,

30 GET GOING ON MICROWAVES - PART 2

David Butler G4ASR continues his series on microwaves by taking a look at some microwave activity and equipment Including the klystron transceiver and the Gunn diode ... plus much more besides.

34 CARRYING ON

THE PRACTICAL WAY This month the Rev. George Dobbs G3RJV changes frequency from r.f. to a.f. as he describes an interesting 'tone detector' idea.

36 THE ADI AR-147

144MHz FM TRANSCEIVER Rob Mannion G3XFD reports on two interesting 144MHz transceivers the latest of which, the AR-147, incorporates: Air Band' receive.

Get going on microwaves...





38 VALVE & VINTAGE

Ben Nock G4BXD's 'on duty' in the shop this month and is he wearing a Second World War Royal Navy uniform because there's a slight nautical flavour this month? Read the article and find out?



NO

CEN

40 COUNTING UP FROM THE MILLENNIUM Roh Mannion G3XFD polishes his "Crystal Ball" and takes a

humorous look at what might be in the news in the future!

46 ANTENNA WORKSHOP

Antennas-In-Action kicks off this month with an "Antenna Workshop' written by John Heys G38DQ who designs and tests the latest in antennas- a 'fractal' for 28MHz.

48 ANTENNAS-IN-ACTION

This month Tex Swann GITEX has four pages of antenna related goodies including a review of the MFI-269 Antenna Analyser courtesy of Waters & Stanton, one reader's project and another reader's query.

54 DISSECTING THE DIPOLE

Tony Harwood G4HHZ describes an experiment whereby he set about building and measuring a dipole and then seeing how the impedance of the theoretical and practical antenna compared in practice.

58 COLLECTING OLD QSL CARDS

John Heys G3BDQ shares his thoughts on 'Collecting Old QSL Cards' and shows you nine rare cards from his very own collection.

60 THE PW PERSONAL ORDER FORM

This month we're launching the PW Personal Order Form and Roger Hall G4TNT, our Advertising Manager, describes how you can buy with extra confidence from.



- 8 **KEYLINES** 10 **LETTERS**
- 12 NFWS
- 15 **RADIO DIARY**
 - SUBSCRIBE TO PM
- 41 COMING NEXT MONTH INPW 44
- 53 COMING NEXT MONTH IN SWM
- 62 BOOK PROFILES
- 66 BARGAIN BASEMENT
- 70 **RADIO SCENE**

Page 30 Ups and downs in the Lake District ... Page 28



David Bytler G4ASR devotes 'VHF Report' to this year's expected LEONIDS METEOR SHOWER!

Copyright G PW PUBLISHING LTD, 1999. Copyright in all drawings, pho saly forbiddes. All enasonable processions are taken by Proclinal Wireless to ansure that the educed and data given to our readers are reliable. We cannot have see go an Padifished on the second Thursday of back month by PWP Publishing Life, An JLD, Tel 6171-558 6000, Fex 0171-308 6002, Wash http://www.seynour.co.uk. WORLD 327 Missimall, payedies to PRACTICAL WIRELESS, Sciencerption Depo rantee & and we carriet accept legal res prowemsh Court, Station Approach, Bros 6, Sole Agents for Australia and New Zat artment, PW Publishing Ltd, Arrowsmith and those current as we go to press. PW, Tab (01202) 659910. Printed in England by South ch (Asia) Latt.; South Ahrice.- Cantral News Agency. S ch, Broadstone, Dorses 6H18 6PW, Tab (01202) 65862 bernprint (Web Offsed Uib, Distributed by Seymour, BR Newman Strart, Le , Subscriptions IR-ARAD EZS, EUROPE EZO, REST OF WORRD EX2 (Aras aver), db. PRACTICAL WIRELESS is solid subject to the following conditions, nom on the searce, and that it shall not be larg, m-solid. head out of otherwise d III, payable to PRALLINUM. I consent of the publishers first has condition or in any vales/horized cave by way of Taple, or attinue to or same the same to or smenness daposed of by way of bade is more than the recommended telling price above on the caves, and that is shall not be larg, re-tool, hered out or otherwise disposed of in a condition or in any vales/horized cave by way of Taple, or attinue to or as per of any publication or adversame, flare any publication and water whatsores. Proceed Wheelsa in Published monthly for \$30 per year by PW Publishing Larg, Arrowenith Court, Station Approach, BY Berline South Hackmack, RJ 0HI LIK Sacond Dass Portage pad at South Hackmack. Send USA address changes to Royal Mail International, ClyTellowstone International, T275 internet TR Environ Valage LL (2000) 5437. The USPS Calued States Portage International, ClyTellowstone International, ClyTellowstone International, T275 internet TR Environ Valage LL (2000) 5437. The USPS Clubed States Portage International, ClyTellowstone International, ClyTellows













CAAC	1
SMC at ;	Axminster
Out a TE FOE for inst	
Get a TS-50S for just	TS-50S NEW and supplied by Kenwood UK this month
£625	
and we will give you	IN 200.0
FREE	
a 145MHz Handheld	Super compact 100 Watt
	160m - 10m transceive 500kHz to 30MHz general coverage
and you can buy it	100 Memory channels OCW reverse
on our Interest FREE	Deposit £121.00
on our Finance	Balance £504.00 12 Payments at £42 per month Subject to status
	12 Payments at 242 per month Subject to status
	Package Deal
	Package
	Family Hiking Kit
	Two MOTOROLA PMR446 Transceivers
	and a GARMIN GPS111 for £475
	Interest FR FF
	Finance Finance £470
	Balance £1200
	12 Monthly payments £100 Subject to status
Packa	Subject to status Package Includes IC706MK11G HF+6m 100watts PS30M 25amp PSU OTEK 5ele 6mtr Beam
Be Deal act (IC706MK11G HF+6m 100watts
Package Deal Get	PS30M 25amp PSU QTEK 5ele 6mtr Beam
	20mtrs UR67 Low loss coax
	*RC5-1 Create Rotator MC-2 lower mast clamp required
Axminste	r Used for pole mounting not included
IC-725 160-10 inc WARC bands 12v £ 395.00	NRD535 JRC HF Receiver £750.00

IC-725	160-10 inc WARC bands 12v	£ 395.00	
IC-726	160-6 gen cov rx 100/10W	£525.00	
TS-430S	160-10 general cov rx	£ 525.00	
TS-450SAT	160-10 gen cov rx ATU fitted, 12v	£ 625.00	
TS-530SP	160-10 WARC bands valve pa	£ 250.00	
TS-520	80-10 valve pa	£ 250.00	
TS-680	160-6 gen cov rx , 12v	£ 550.00	
TS-690	160-6 gen cov rx ATU fitted, 12v	£ 695.00	
TS-850SAT	160-10 gen cov rx ATU fitted, 12v	£ 750.00	
TS-940	160-10 gen cov rx ATU fitted	£ 750.00	
FT-901	160-10 non WARC valve pa	£ 200.00	

FT-770R FT-840R IC-275H TMG-707 UHF FM Mobile TX/RX HF Compact 12V TX/RX 2mtr Multimode Base 100w 2m/70cms Mobile (1 Month old)

£135.00 £499.00 £625.00 £225.00

Phone

0|297 349|8 Axminster

we also keep large stocks of Sony and Kenwood Audio Equipment



Reg Ward Opening: Tuesday - Saturday 9am - 5:30pm Reg Ward & Co. 1 Westminster House . West Street . Axminster . Devon . EX13 5NX









Antenna Rotator AR-300XL Max load 60kg

(with support bearing). 360

deg rotation in approx 65 sec. (cable not supplied), Support bearing optional extra. £49.95 inc P&P.

Gold Peak 1500

1500mAH Nickel Metal Hydride (NiMH)



AA size rechargeable cells. No memory effect. Over

twice the capacity of Nicads. £2.00 + P&P.





Syncron SX-144/430 2m/70cm cross needle direct reading SWR/1000W power meter. £39.95 inc P&P.

SRP Mini-Mag 2/70

2m/70cm dual band mobile antenna featuring super strength mini-magnet (only 30m diameter) c/w miniature coax and plug. £19.95 inc P&P.

WM-918 Electronic Weather Station allows the measurement and display of weather data. Displays indoor/outdoor temperature, relative humidity, dew point, wind speed,

wind direction, wind chill, barometric pressure and daily & accumulated rainfall. Four weather symbols show you a weather forecast: sunny, partly cloudy, cloudy and rainy. Memory for highest/lowest temperature, relative humidity, dew point temperature, maximum wind speed, minimum wind chill, daily and accumulated rainfall. Weather alarm warns you of high and low temperature extremes, rate of rainfall, wind chill, wind speed and drops in pressure. £179.95 inc. P&P

DC-AC Invertors, 12V DC in 240V AC out

150W version 300W version 600W version 1000W version 2500W version (for notebook computers, etc.) £39.99 £29.95 + £5 P&P + £5 P&P (for medium power tools, etc.) £129.99 £99.95 + £10 P&P (for large power tools, etc.) £159.99 £129.95 + £10 P&P



Opening times: Mon-Sat 9.30am to 5.15pm. We are Kenwood, Yaesu, Icom, & Alinco dealers. Call Mary (MOBMH) or Dave on

TEL: 0121-460 1581, 0121-457 7788 FAX: 0121-457 9009

back issues

January	1995
February	1995
March	1995
April	1995
May	1995
June	1995
July	1995
August	1995
September	1995
October	1995
November	1995
December	1995
January	1996
February	1996
March	1996
April	1996
May	1996
June	1996
July	1996
August	1996
September	1996
October	1996
November	1996
December	1996
January	1997
February	1997
March	1997
April	1997
May	1997
June	1997
VIUL	1997
August	1997 1997
September	
October	1997
November December	19 97
December	1991
	1.1.1



Payment Details:

June 1995

Please send me the following Back Issues:

Name:.....

Postcode Telephone Number:

Address:

There are a limited number of back issues available

from the PW Bookstore. This could be your chance to ensure that your collection is complete!











February 1995

July 1995

March 1995





May 1995





August 1995























I enclose a cheque/postal order

March 1996

April 1996

inc P

	(payable to PW Publishing Ltd.): £
	Charge to my Access/Visa card the sum of: £
	Card No:
	Valid from;
	Signature:
	Date:
)	If you do not want to cut your copy of <i>PW</i> , a photocopy of this form is acceptable.
	Dadi la suss
	UUUII IJJUUJ EACH





he buying of new equipment and the constant re-circulation of second-hand equipment within the radio hobby is one sign of a living (despite what some say to the contrary!) pastime. One look at our 'Bargain Basement' pages every month will confirm that very many of us are truly active. My own occasional adverts in the column prove the point!

However, the very success of our free 'Bargain Basement' advertisements are still continuing to cause some problems and, although the difficulties caused by poorly prepared and badly written adverts have decreased, thanks to the co-operation of everyone involved (and the bold '??' marks!) I'm dismayed at the number of people using the 'BB' service who do so (from their own admission!) without supporting the magazine itself!

It seems very unfair to me that there's a chance of someone not having bought a magazine themselves, and thus not helping to ensure the future of the magazine, could have their advert published whereas someone (a little later in 'the queue') who had bought a magazine had lost out because we didn't have room that month. So, to be fair to those who do support PW every month, whether by subscription or buying it locally. I am in future going to

ensure that everyone who does buy the magazine can be recognised as a 'regular' reader whenever they submit an advert.

So, from this issue onward we will be publishing a monthly colour-coded and dated 'corner flash' which must be attached to the advert sent in. We will always endeavour to include an advertising coupon in each issue, depending on space and the number of adverts (we try to 'clear' the backlog each month) and this can be photocopied if you don't wish to deface your magazine. However, all **advertisements** must be accompanied by a 'corner flash' if they are to be accepted. And those arriving in the Editorial office after Friday 29th of October WITHOUT a corner flash 1999 will not be accepted for publication.

Incidentally. I must thank those readers, very often 'first time buyers' who (when sending in an enquiry or request for help) very kindly send evidence that they have bought a magazine. This gesture, although not a requirement, is always very much appreciated by the Editorial team of a magazine which is struggling for 'shelf space' amongst the 3500 or so different publications available for sale on the bookshelves each month. Thank you all!

Finding PWTo Buy

As T've just hinted at, specialist publications such as *PW* are becoming particularly difficult to find and buy in England, Wales and Scotland. Although in Northern Ireland and The Republic of Ireland - thanks to the survival (at the moment) of smaller shops - it's easier (again, at the moment anyway) from my own experiences to find the magazine displayed for sale.

In early July I had a very enjoyable visit to the Moorlands & District Amateur Radio Society in Stoke-on-Trent. Here, in the pleasant surrounding of the Creda Factory (No, I did not get presented with a new tumble drier!) the difficulties in finding PW 'on the shelves' came up during a lively 'Question & Answer' session after the talk.

Several MADARS members said they found PW virtually impossible to find in the area as previous outlets closed down in favour of other shops following trade 'mergers' and the resultant single newsagent did not carry PW unless it was a 'firm order'. In reply, another club member said he'd found several enterprising smaller newsagents in the area who still stocked the magazine, and this answer gave me an idea!

The idea is that, in future, we will provide the most comprehensive list we can to help

Free - And Coming Soon!
The Practical Wireless Callsign Listing CD ROM
The most up-to-date UK and
Irish Callsign Listing directory;
Plus: International callsign prefix list;
HF & VHF Band Plan Data Charts;
HF & VHF Beacon Data Charts;
Plus Much, Much More!

regular

readers find PW on sale in their area and to start off this month we're publishing (see 'News' section) a list of all the radio dealers where you can buy PW.

To help everyone further, I would be very pleased indeed if those readers who buy from a newsagent/bookshop, etc. could write in to us with the details so we can compile a list to help others find *PW* on sale in their area. Please provide the name, full address and telephone number (if possible please) of the source you either use or have found and 1 think it will also be a good idea to tell the shop owner/manager what we are trying to achieve.

As an alternative, you can also leave a message on our marvellous new digital telephone answering machine if you wish. The list will be kept on hand here in the office so we can assist anyone who telephones in asking where *PW* can be found in their area. We will also aim at publishing the list eventually to help those who've read the magazine elsewhere, but would like their own copies.

Although we'll not be able to acknowledge individual assistance - you can be assured how grateful we'll be for your help.

Channel Island Import

Following the publication of **Bill** Strickland M1BRB's letter ('A Bargain ... after import duty'?) in the September issue, regarding the imposition of import duty on second-hand Amateur Radio equipment from the Channel Islands, there was a great deal of interest and comment from readers. Many expressed surprise as they'd found Customs & Excise Officers to be helpful and understanding when they were dealing 'face to face'.

However, I'm sorry to say that Bill MIBRB's 'appeal' to the Customs & Excise people was unsuccessful and it's been ruled that duty was 'correctly applied'. This obviously caused embarrassment to both Bill and the Channel Island based Amateur who sold the equipment.

All I can say is this: Bear In mind that it could be to your advantage to combine a purchase from outside the European Union (which the Channel Islands are for this argument) with a holiday as the C&E 'Enforcement' Officers have and are able to exercise common-sense and discretion in individual cases. Anyone who has travelled on the heavily laden return flights from the Dayton HamVention will know how true this is? So, by all means buy 'abroad' - but to get full advantage ... perhaps you should have a holiday too?

Please Enter 'Officially!

I'll end up this month by writing a plea to all those stations who, although they came up on air and joined in the fun during the PW 144MHz QRP Contest in June, did not send in an 'official entry'. Although I don't normally like to criticise all our friends in Northern Ireland and The Republic - you were the main culprits!

As reported, I thoroughly enjoyed being on air and it was delightful to work so many EI and GI stations, along with those from Cornwall and Wales - but I ask you as a friend ... could you all please spare a little time to send in those logs? As you'll see (on pages 20 to 23) Contest Adjudicator Neill Taylor G4HLX, comments on this point. So, although it was wonderful to talk to you on the day - how about an 'official entry next year?

The 'Millennium' contest on Sunday 18th June is to see the introduction of some very special encouragement for Novice Radio Amateurs to enter and a particularly 'collectable' souvenir for everyone who submits an entry.

So keep your antennas "beamed on" for further announcements! Cheerio for now.

Rob G3XFD

10B G3XFD PROVIDES ADVANCE NOTICE OF A

MING SPECIAL CD OFFER

All this information on one, easy-to-use, CD ROM from your favourite Amateur Radio

International Amateur Radio

All this information on one, easy-to-use, CD ROM from your favourite Amateur Radio magazine. **The CD ROM will be FREE** (plus a contribution to postage) to readers who collect all three coupons in *PW*.

When the two coupons (from November & December) have been collected all you have to do is to attach them to the final combined coupon/form (in the January 2000 issue) and send two £1 coins (details later) for UK addresses, or \$5US (overseas) as a contribution to postage and packing, and in return you'll get your CD ROM!



COMPILED BY ROB MANNION

The Star Letter will receive a transfer worth £10 to spend on items from our Book or other services offered by Practical Hirolose. All other letters will receive a £3 voucher.

Long Term Morse Memory Dear Sir

First of all thanks for your kind wishes on my recent illness when I telephoned the PW office. I'd suffered a stroke and during a bedside conference in Glasgow Royal Infirmary, one of the Doctors - a pretty Sudanese lady - noticed PW on my bedside table and asked about it. "We are concerned about your longterm memory" she said and asked if I could remember the Morse code. I said that I probably could but had not really used c.w. since passing the 'dreaded' test about 10-12 years ago.

So, I was instructed/requested to write out all the letters and numbers I could remember and next morning gave over a sheet of paper with only X and Y missing. She took the paper and said that since she couldn't read Morse, could I please write it all out again and she would collect it in 30 minutes and compare one against the other. I wonder if any other reader has been tested in such a way? Neil Barrowman GMOLTQ Glasgow

Editor's reply: We've been in contact with Neil quite a bit recently and I'm pleased to say he's very much 'on the mend'. Yet another use for Morse!

More On Morsel

Dear Sir

I have read many reasons for dropping the Morse code and can accept the argument that the code does not make the person a better operator and I can accept that Morse code is a very old form of communication. Perhaps it's because it is old and effective that its usefulness must be denigrated.

I do not accept, however, the argument that it is difficult to learn or "I have no interest in Morse so why should I bother". The history of radio and, for that matter, telegraphic communication relied on Morse and would not have progressed very far without it. It is part of our heritage, fun to use and, once it has been mastered, moet rewarding. If you doubt this, just listen to the c.w. part of each band and listen to the activity. It's the 'real ale' of Amateur Radio and I am sure no one would suggest that we should stop brewing it because it's old!

Clearly, the RAE is not very difficult and anybody who can read and add up would be able to pass it. It may take some people a little longer than others. However, if a person really wants to succeed in what is a technical hobby, he or she will be able to pass the RAE if real effort is put into it.

The same applies to the code, anyone can learn to send and read at 12 words per minute. They must, however, want to do so. I was one of those people who had difficulty. I actually worked on my own with an old Sinclair computer and it took about six months at ten minutes a day. To begin with I was hopeless, but I really did want to succeed and gradually I improved and began to read Morse, off air. This did wonders for my morale.

It's clear that Morse is still a useful medium for communication. People who have lost the ability to see or hear, or perhaps both, can communicate by use of the code. It would not be hard to imagine the sheer Joy experienced by a person who suddenly became unlocked from his silent and/or sightless existence to a new dimension of local and world-wide communication. And how sad it would be if, having achieved success in the code, there was no one with whom he/she or they could communicate.

Let's hear no more about Morse being out-moded or unnecessary. If you really want to do it, you most certainly will succeed. After all, I did and it was a small price to pay for the many hours of enjoyment I have experienced over the last 18 years. John Collins GODHU

Plymouth

Kinship With CB? -Not Me! Dear Sir

Walter Farrar G3ESP ('Letters' August) may admlt kinship ('Letters' pages, page 8, August PW) with the disgraceful foulmouthed, ill-disciplined IQ-zeros on 27MHz but 1 most certainly do not! The general theme of his letter, though, makes me wonder if he is privy to something not yet widely known.

Insofar as you might argue that the use of the microphone and black box by the Gas board man, the CBer, the taxi driver, etc., does not make them a radio operator in any real sense of that phrase, formal log-keeping may be unwarranted. You must, though, extend this reasoning to say that **any** civilian operation of typeapproved, fixed channel, non-adjustable radio equipment should not require logging. After all, such operation of a telephone-without-wires is a no skill, no knowledge matter - that is the whole objective. Why log it?

Has Mr Farrar had a sneak preview of the RSGB's next triumph? After their current master strokes of flooding the scarce amateur allocations with CBers and the ridiculous A/B half-licence for the half-interested and half-qualified, will we awake one day to more ads in PW and childishly secretive press releases announcing the inestimable value or their latest negotiations: ... no logs!? "Oh and, er, no v.f.o.s, adjustable p.a. stages, home-brew, that sort of thing" Amateur Radio RIP! Phillip V Pimblott West Yorkshire

Magic of Wireless Dear Sir

As a young boy I was introduced to the 'magic of wireless' when an older friend showed me a crystal set he had built - a toilet roll former with some cotton covered wire wound around it attached to a pair of ex government headphones! With a length of wire stretched from his bedroom window down the garden to the top of a clothes line post and the headphones clamped firmly on my head I could hear the BBC West of England Home Service. To me, it was MAGIC and nearly 50 years later it still is MAGIC!!

After my experience with my friend's crystal set and discovering that it did in fact use a crystal and a condenser as well as a tollet roll former I was well and truly hooked on Wireless. With help from my father and later magazines such as *PW* and *Radio Constructor* I was able to build my own sets and was listening to stations from all over Europe and eventually the World. I joined the School Science Club and later, having heard some local Radio Amateurs talking on 1.8MHz on a wireless that covered the 'Trawler Band', discovered Amateur Radio.

I also joined the National Society for Radio Amateurs, the RSGB and became a Short Wave Listener. The Society's magazine was my 'window on the world' and I had a great sense of belonging to a world wide brotherhood of radio enthusiasts. Over 40 years later, *RadCom*, as it is now known is still a 'good read' and worth every penny of my subscription to RSGB.

In the 1960s, 1 joined the South Dorset Radio Society. Over 30 years ago most members were middle aged or over and for a while it seemed I was the only person under 40. These days, far from what some suggest, there are many young people in the hobby and the activity on the bands is at least as high as it was 30 years ago. Morse Code is still In daily use by thousands of Radio Amateurs all over the world and the greatest problem for most h.f. operators is QRM caused by the high level of activity!

Although I held a 'B' licence for almost 20 years, I had learned the Morse code in my teens. I can't imagine Amateur Radio without Morse. Even before I obtained the full 'A' licence, the ability to read the code was essential for the identification of beacons and later repeaters as well as weak signal working for which no other mode is it's equal.

Some things have changed of course, that's the nature of science and human nature as well. However, I have a copy of the RSGB Amateur Radio Handbook published during the Second World War and much of it, probably MOST of it, has not changed. I suspect that the same holds true for human behaviour!

There is a general trend, at the moment, for people not to join clubs any more but this applies to all hobbies and interests and is certainly not unique to Amateur Radio. Nowadays, a Radio Amateur can talk to friends every day with ease. We can chat on the local repeater while walking the dog, on the way to and from work and even, in some cases, while working. Yes, this is when we chat about the Internet and E-mail, etc. and anything else in which we share a common

10

interest including, of course, Wireless!

This is a change. When I joined the local radio club it was the only place where like minded people could converse about the hobby that fascinated them. The few that were licensed could use wireless of course but for the most part that meant being at home in the shack. It was also much more difficult and expensive to obtain a licence and set up a station than it is now.

The privileges that we, as Radio Amateurs, enjoy did not come easily. They were won for us over the years by the hard work and dedication of an army of volunteers organised together under the auspices of our national society. I believe that it is my duty to support the National Society that represents us all so that it can be seen by the authorities as having a mandate to negotiste on our behalf. If there is a problem in our hobby it is that without that mandate the RSGB will find it increasingly difficult to argue our case with the authorities. That is the real threat as I see It.

Wireless as we know it is less than 100 years old. It came after the telephone and was not replaced by it. I use the Internet, E-mail and the telephone and even watch TV occasionally HIJ My HOBBY is Amateur Radio and using Wireless I can communicate with others all over the world. I operate on all bands from 1.8 to 430MHz and use many different modes. I enjoy using the latest technology. much of it like Packet Radio developed by Radio Amateurs and now used by the professionals. However, I could (if I had to) manage with just a few watts on h.f. and the 150 year old Morse Code and do without the local repeater, the PC and the land-line. There has always been a wire down the garden at my QTH and I hope there always will be. Amateur Radio is a wonderful hobby. It's easy and it's fun and above all it's MAGIC ! 73 de Geoff GOEVW

Dorset

Editor's comment: Geoff's letter is much longer than can be usually 'fitted in'. However, (like myself) I have no doubt that many readers will have similar memories, experience and opinions. Long live Amateur Radiol

Repairing My FT-101ZD

Dear Sir

I have just rung Castle Electronics re: my FT-101ZD for a possible service, unfortunately I was told they don't do them anymore. Although it's only about 20 years old they cannot get the spares very easily nowadays.

With your wide range of contacts could you possibly come up with an alternative, the 'old girl' works well but I think a good service is most certainly in order.

I hope you are keeping well, when I am asked I always say most of 'my parts' are working, you cannot ask for more! I remain a very faithful reader of *PW*. **David Arnold GOBID**

27 Stonewell Park Rd, Congresbury North Somerset BS49 5DP

Editor's comment: No doubt someone will be able to assist you David and along with our equipment, we age all the time but struggle on! Incidentally, we continually receive excellent reports on the service and abilities of Castle Electronics, but getting spares for older equipment must be difficult for them at times. Radio Amateurs are fortunuate ... try getting spares for other 'consumer electronics' it's virtually impossible for anything over 10 years old!

International Standards For RAE

Dear Sir

I reply to Bob Clements ('Letters' September PW). The exam for the RAE has never been easy and has been set at an internationally agreed standard. This to ensure that all wireless operations, whether

amateur or professional, know what they are doing when let loose on the short wave bands with long range transmitting equipment. It was set at its present standard for good reason.

1 am very sorry Bob failed but so do many people taking all sorts of exams, you pick yourself up, keep studying and take it again. I took the RAE 41 years ago and failed, six months later I took it again and failed. Six months after that I PASSED! I have just completed 40 wonderful years on short wave bands - don't give up Bob!

Good luck with the December exam. I hope to hear you on '40m' in the New Year! Bill G3NQX Preston

Sprites & VHF Propagation

Dear Sir

I hope that the Editor is well and recovered from 'running out of battery' during the PW 144MHz QRP contest! I'm also writing to say I think that the Patrick Allely GW3KJW article ('Red Sprites & Blue Jets', page 58 September PW) on sprites and v.h f. propagation was first class. It brought back thoughts that I had after Professor Jennison's article in the April RadCom about five years ago (which I thought was an April Fool's joke at the time!).

The Professor made an antenna from short coils with a metal plate top and bottom. Maxwell's equation and the theory of Displacement current was given as the antennas mode of operation, e.g. the field set up by the r.f. in the coil created a virtual conductor through the middle of the coll which assisted in the transmission of radio waves, etc.

Letters Received Via The Internet

A great deal of correspondence intended for 'letters' now arrives via the 'Internet'. And although there's no problem in general with E-Mail, many correspondents are forgetting to provide their postal address. I have to remind readers that although we will not publish a full postal address (unless we are asked to do so), we require it if the letter is to be considered. So, please don't forget to include your full postal address and callsign along with your E-Mail hieroglyphics! All letters intended for publication on this page must be clearty marked 'For Publication' (on the letter itself). Editor

> When I first saw film of sprites from space I was again reminded of the Professor's antenna. With masses of power from the lightning I wonder if electrons are made to spiral to create a virtual conductor which will re-radiate any r.f. that hits it? I have an electrical background but not enough knowledge or maths to sort out Maxwell. I guess that I am putting my head into the lion's mouth writing about ideas like this. Perhaps a reader with all the right knowledge could clear up the matter?

Albert Heyes G3ZHE Cheshire

Editor's comment: Car battery now OK Albert - and it's over to you readers, to write (further) on sprites!

Software For Morse Operation

Dear Sir I am responding to the letter from Paul Morrison G0VHT (August Letters', p.8). In that letter, Paul questions whether

(August Letters', p.8). In that letter, Paul questions whether someone is capable of designing software to allow him to use a PC to operate c.w.

My response is that c.w. via a PC is already available. Software such as G4BMK's *BMKMulty* offers a c.w. mode. Multi-mode TNCs such as the KAM and PK232 also offer c.w. The Patcomm PC-16000 transceiver (recently reviewed for *PW* by **Roger Cooke G3LDI**).includes a keyboard with which to operate c.w. and RTTY. I believe there have been one or two c.w. keyboards* (*see below*) - you type, they key the radio (but you have to decode the receiver c.w.).

I agree with Paul that it should not be too hard to link the output from a voice recognition program into a c.w. program and operate c.w. by talking into a microphone. I guess this would lead us to the logical step of digitising the audio and shipping it via r.f. as digital data ... but who wants to eliminate c.w.?

lan Brothwell G4EAN, 9H3YI Secretary, British Amateur Radio Teledata Group (BARTG)

"The MFJ-451 Morse Keyboard was reviewed in the June 1994 PW by GOSKR. Copies available from the PW.Book Service, see page 78.

regular

regular



COMPILED BY JOANNA WILLIAMS & ROB MANNION G3XFD

Headline News

Kenwood's New Millennium Transceiver

Practical Wireless readers in Japan, the USA and New Zealand - who have been fortunate enough to visit the major Japanese trade show in the summer - have confirmed the rumours that Kenwood are planning to launch a new "Super Rig" - probably in the Spring of 2000.

Much speculation, even down to the look and model number of the h.f. and 50MHz 'major rig' has been promoted in Europe and the USA recently and this led the PW 'Newsdesk'

The ever-growing influence of the Internet has led to a parallel growth of Amateur Radio related 'Web sites' and 'links'. This has also led - especially in the USA to the computer based system enabling European Amateurs to gain access to the Amateur Radio bands in the United States. This in turn - so Rob Mannion G3XFD, Editor of PW writes has generated many rumours regarding the possibilities of authorised Amateur Radio operation via the Internet here in the UK and Europe.

On behalf of *PW* readers, G3XFD then contacted the **Radiocommunications Agency** (RA) in London to separate fact from fiction asking "Just what's going on"? In reply, a senior RA spokesperson confirmed that to contact Kenwood Electronics in Watford for a statement.

While neither confirming or denying the existence of Kenwood's new 'Millennium' package, the Kenwood spokesperson said that "PW will be the first magazine to know about and review any new h.f. rig coming from Kenwood". Knowing what we already know here at PW from those attending the Japanese show ... that means there's a nice surprise coming our way. So, watch this space!

Amateur Radio Via The Net?

discussions regarding the extension of Amateur Radio operations via the Internet "at an early stage" are underway between themselves, the Amateur Radio hobby "and other very interested parties". The "other very interested parties", so G3XFD was able to confirm, are the various telecommunication organisations who are concerned about possible loss of revenue, despite the fact that they play a. major part in the necessary telephone links.

It remains to be seen whether extending our hobby via the Internet will become officially possible within the European Union - but whatever the decisions are, the *PW* news desk will keep you informed with facts and not fiction!

Kitmaster

David Johns has been in touch with Practical Wireless to tell us all about the new business which he has started up. Kitmaster, of which David is the proprietor, is a business based in Colchester which specialises in radio and electronic kits and manuals (modern radio, valve radios and many more) - you might have seen his advert in last month's PW.

David tells us that he has 50 types of kits to sell and all of the radio circuits use common transistors and components and he says that they are easy to build. What's different about Kitmaster's kits? Well, since retiring, David tells us that all the spare time which he had on his hands led him to building a large workshop in his garden and it is from here that he began to "study and develop many interesting radio circuits, whether valve or using solid state design".

"It is quite interesting what you can achieve when you put your mind to it", David tells PW, "I built a particular two valve regenerative set in my radio shack and it picks up from all over the world. All the parts can be picked up from the radio rallies and club meetings for a few pounds". David says that his kits will "centre on the practical side of building circuitry with basic, easy to get hold of components, only after much study of building techniques".

So, fancy having a go? Why not contact Kitmaster, 37 Gosbecks Rd, Colchester, Essex CO2 9JR. FAX: (01206) 396226. The kits and manuals will be sold via mail order and their advert can be found on p.47 of this issue.

Icom's New HF 32bit DSP Transceiver

Dale Blackman at Icom (UK) Ltd has been in contact with the PW news desk to tell us all about the brand new IC-756PRO h.f. plus 50MHz, 32bit DSP transceiver which was launched at the JAIA fair in Tokyo in the middle of August this year.

The press release which we received from Dale was actually under a **publications embargo until the 19 September 1999** (when the product will appear in



the Japanese CQ magazine) and so we've been unable to mention it until this issue, but it is quite exciting news.

This new rig, Icom state: "places a whole range of new and improved features within reach of the serious h.f. operator and DX enthusiast". It contains a 32bit floating point, i.f. DSP which, Icom say, will improve noise reduction and provide auto-notch functions as well as a 5 inch

OBITUARY

Rob Mannion G3XFD, provides a tribute commemorating the passing of a gallant Dutchman who was one of the many 'unsung heroes' who served in the Merchant Navy during the Second World War,

As time goes by I'm having the sad duty to write an increasing number of obituary tributes of old friends - and these include those who have become friends because of our associations with PW. Such a friend was the quite, unassuming Dutch-born Jan Lutterot GOLUT who, we were informed, became a 'Silent Key' on 1st July 1999.

I think it's a tribute to our hobby, one which knows no frontiers and promotes international friendship, that the letter informing me of Jan's passing came from Hasso Eesemann G4BYJ, a great friend of his who originates from Hamburg in Northern Germany. Hasso, who'd known Jan for 27 years also kindly provided some of the 'fill in' details of Jan's life and career as he - like many of his generation - was not overkeen on talking about himself.

I first met Jan and his delightful wife Gaby in 1994 when we presented a prize - the SG-2000 transceiver, donated by

(127mm) TFT (Thin Film Transistor) colour l.c.d. - "A first in an h.f. transceiver" they claim! (The l.c.d. displays the following information: dual frequency display; memory frequency and memory name; i.f. filter bandwidth;

RTTY tuning indicator and received characters; realtime spectrum scope and voice memory/c.w. memory keyer contents).

The IC-756PRO also contains the following operations: a digital voice memory; digital twin pass band tuning; real-time spectrum scope; dual-watch; a.g.c. loop operation; digital i.f. filter; low distortion, r.f. type, speech compressor; built-in RTTY demodulator/dualpeak APF as well as a built-in a.a.t.u. (with 50MHz coverage), an electronic keyer and a memory keyer function and

regular

Jan 'Lucky Lutterot' GOLUT - A Tribute

SGC, that he'd won in one of our competitions. Jan's delightful Dutch-English. accent was joined by Gaby's gentle Bristolian burr and such was their wonderful cheerful nature that they left a lasting mark here in the PW offices and the resultant photograph was published on page 13 of the July 1994 issue of the magazine.

At my request, Jan - a retired Merchant Marine Radio Officer who had survived numerous incredibly 'Close Encounters' during the Second World War - then wrote an article entitled Lucky Lutterot' which was published in the March 1996 issue of PW. The stories outlined (and they could only be outlined even though they deserved a book of their own included that of the time when a direct hit on the bridge and radio room of the Royal Dutch Shell tanker killed everyone except him. Despite this and many other 'adventures' Jan survived (in his own

words "floating around on volcanoes". Despite that, both he and the ship survived until 'retirement' after the war!

In fact, Jan Lutterot, originally PAOLUT, eventually gaining GOLUT, spent the rest of the Second World War and the rest of his sea-going career on aviation fuel tankers. Jan was one of only two survivors of his

much more. (Icom state that the details given in the press release are subject to change).

Keep your eyes on the PW news pages for an update on when the rig will be available here in the UK. In the meantime, for more information please contact Icom (UK) Ltd on (01227) 741741, FAX: (01227) 741742, Sea Street, Herne Bay, Kent CT6 8LD. E-mail: info@icomuk.co.uk or why not visit their Web site at: www.icomuk.co.uk

The Toughest Hand-Heid Ever?

Yaesu UK Ltd sent the PW news desk some information about their hrand new 50/144/430MHz triple-band heavy-duty f.m. transceiver the VX-5R which, they claim is the "most durable hand-held ever" - and we're not prepared to Marine Radio Officer's Course that had been organised by Radio Holland (which was operated in a similar fashion to Marconi in the UK)

Jan Dirk Lutterot was born in Alkmaar in the Netherlands on 4th July 1919 and died in Bristol on 1st July 1999. He met Gaby (Gabrielle, his wife) in Bristol and

three letters callsigns and after several 'hiccups' he eventually obtained GOLUT permanently. A very keen member of the Shirehampton Club (only a stone's throw from Avonmouth Docks) he helped many members through their Morse Tests and made many more life-long friends. Such a man was Jan Lutterot

GOLUT* and AUP sympathies and admiration go to Gaby, their Daughter and Son-in-law and relatives in Holland. It wasa privilege to have known him.

(I'm sorry to say that my short tribute can only scratch the surface' of such an eventful life and in condensed' form cannot do justice to the subject.

Rob G3XFD

they were married in 1942. After retiring from the Merchant Navy Jan became a TV Service Engineer for Granada (and other organisations) before ending up with his own TV & Radio Shop - eventually taking up Amateur Radio with gusto.


However, as he never formally adopted. UK Citizenship he had one of the 'rare' G5.

argue with them! The VX-5R, with

its die-cast aluminium construction, Yaesu tell us, provides transceive operation on 50, 144 and 430MHz amateur bands with 5W of power output (4.5W on 430MHz) as well as ultrawide frequency coverage of the v.h.f./u.h.f. spectrum plus a.m. medium and short wave broadcast reception - and the radio only measures 58(w) x 87(h) × 28(d)mm

(without knob and antenna)! Yaesu also tell us that the VX5R includes an "optional Barometric

Pressure/Altimeter Unit (SU-1). which can help alert you to



Scope' for monitoring adjacent frequencies: Automatic Range Transponder System (ARTS); extensive memory system with alphanumeric labels and finally CTCSS and DCS encoder/decoded built-in. For more

information on this - or any other Yaesu product - please contact them direct on Tel: (01962) 866667, FAX: (01962) 856801, Unit 12,

Sun Valley Business Park, Winnall Close, Winchester SO23 0LB. Or why not visit their Web site at:

However, I will be pleased to forward

photocopies of the 'Lucky Lutterot' article

and the notes supplied by Hasso G4BYJ as a continuing tribute to Jan in exchange for a

stamped addressed envelope (s.a.e.) sent to me at the PW offices in Broadstone).

Swindon's 'Breaker' **Baker Silenced!**

www.yaesu.co.uk

A Swindon-based CB operator -Mr Victor Albert Baker - has now been silenced thanks to the response by the

Radiocommunications Agency (RA) to a petition from the local CB radio community regarding his use of illegal high power transmissions on 27MHz.

The RA press release, issued by them on 17th June - and released to PW on 8th September, states that the offences were committed on March 22 1999 and the resultant Magistrate's Court case was heard on 16th June.

The press release states:

FREE MENTION ON THESE PAGES SEND YOUR NEWS & PRODUCT INFORMATION TO

13



COMPILED BY JOANNA WILLIAMS & ROB MANNION G3XFD

"Swindon Magistrates heard yesterday how Mr Baker's use of a power amplifier with a CB radio had made the radiated power level 33 times greater than that permitted by a CB licence, taking him outside the terms and conditions of a licence.

The press release continues: "The 52 year old man, who used the callsign 'Gunsmoke', pleaded guilty to unlicensed use of a CB, contrary to Section 1 (1) of the Wireless Telegraphy Act 1949, on three dates in March 1999. He also pleaded guilty to having three kinds of illegal CB transceivers contrary to Section 7 of the Act. He was fined a total of £2,000 plus £1,000 costs. All his equipment, including seven CB transceivers, was forfeited. The court heard that Mr Baker was previously convicted by Swindon magistrates in August 1991, when he had equipment forfeited for similar offences. In May 1997 he handed over unlicenseable CB transceivers and was also given a warning letter".

PW Editorial Note from Rob

Mannion G3XFD: In her accompanying letter, Mrs Karen Scott (Head of Amateur & Citizens' Band Radio Section) stated that "As a result of this prosecution, the Agency has now revoked Mr Baker's CB Radio Licence". In the accompanying 'Notes to Editors' information the press release states; "There are 37 500 licensed CB operators in the UK". (Comment on the RA's action will be published in the December 'Keylines' Editorial),

Web Watch

Yaesu UK Ltd's Web site: Nevada's Web site: Icom (UK) Ltd's Web site: Waters & Stanton's W<u>eb site:</u>

www.yaesu.co.uk www.nevada.co.uk www.icomuk.co.uk http://www.waters-and-stanton.co.uk

Analyse Your Antenna?

News in from Waters & Stanton (W&S) regarding the new MFJ-269 Antenna Analyser which will, they tell us, retail at £299.95 inclusive of VAT. (Free delivery is available on the MFJ-269 ,especially for PW readers!). "Following on from the great success of the MFJ-259B antenna

analyser, MFJ have now developed model 269 which extends the frequency range to include u.h.f. and in addition to reading v.s.w.r. and frequency up to 70cm (430MHz) ...".

There are a couple of changes which have been made to the '269 and for more information on these, please see the Antennas-In-Action pages in this issue where you will find a review of the MFJ-269 by Tex Swann G1TEX.

Waters & Stanton can be contacted on (01702) 206835, FAX: (01702) 205843, Spa House, 22 Main Rd, Hockley,

Essex SS5 4QS. E-mail: info@wsplc.demon.co.uk Alternatively, why not visit their Web site: http://www.waters-and-stanton.co.uk



Dealers Selling Practical Wireless

s announced in 'Keylines' (please see page 8), from this issue onwards we're planning to assist readers who are having difficulties in finding *PW* 'on sale'. The service starts this month with a list of dealers who stock *PW* each month.

Amateur Radio Communications Tel: Merseyside (01925) 229881

Axon Systems

Tel: Newbury (01635), 33038

BBC World Service Book Shop Tel: The Strand, London 0171-557 2576

Breakers World Tel: Bordon, Hants (01420) 474684

<mark>Jaycee Electronics</mark> Tel: Gjenrothes, Fife (01592) 756962

LAR Communications Tel: Wakefield 0113-252 4586

Lowe Electronics Tel: Derbyshire (01629) 580800

<mark>Micron</mark> Tel: Belfast **(01232) 43**8610

Modern Radio Tel: Bolton (01204) 526916

Northern S/W Centre Tel: Carlisle (01228) 590011

Poole Logic Tel: Poole (01202) 683093

The QRP Component Company Tel: Haslemere (01428) 661501

Radioworld Tel: West Midlands (01922) 414796

Short Waye Shop Tel: Christchurch (01202) 490099

SMG Communications Tel: Tiveton, Devon (01884) 259090 Unicom

Tel: Herne Bay, Kent (01227) 3655 Waters & Stanton

Tel: Essex (01702) 206835.

Licence Free Listening

Mike Devereux at Nevada wrote to Practical Wireless to tell us all about the brand new PMR-446 transceiver the Alinco DJ-SR1 which was released at the end of August. It is small enough to fit in a top pocket, Mike says, but still has many features including selectable CTCSS, switchable high/low power, superb receive/transceive audio quality, scan facilities and companion-channel finder facility.

Mike goes on to say that there is also a range of "compatible accessories" from the "existing Alinco range". The DJ-SR1 will retail for £99.95 (batteries and drop-in charger not included). Look out for the review of the DJ-SR1 in next month's *Practical Wireless*.

For more information about this or any other Nevada products, please contact Nevada on Tel: 0239-266 2145, 189 London Road, North End, Portsmouth PO2 9AE. E-mail: info@nevada.co.uk or visit their Web site: www.nevada.co.uk





October 17: The Blackwood Radio. Computer & Electronics Rally is to be held at the Newport Centre, South Wales, one mile from junction 27 on the M4. Opens at 1030/1100 and the entrance fee is £1. There will be a Bring & Buy, Talk-in, Trade stands, special interest groups, a licensed bar, catering, disabled facilities and family attractions. Located in the centre of Newport and immediately adjoining a free open air car park (Sundays) and the bus station, quarter of a mile from the railway station, one mile from junctions 25A, 26 and 28 of the M4 and 15 minutes from the Second Severn Crossing providing easy access. Further information can be obtained from Stuart Instone GW0NPL on (01495) 243824/(07970) 777756 or E-mail: fireham@aol.com

October 17: The Portland ARC's annual radio rally will be taking place at the Royal Manor School in Weston Rd on Portland from 1000-1500. Admission will be £1 (including lucky programmes). There will be traders, live demonstrations of WX satellite images, craft stalls, refreshments, Talk-in, etc. For further information contact Mrs Chris Haddon, 1 Victoria Place, Easton, Portland, Dorset DT5 2AA. E-mail: mal@malheddon.freeserve.co.uk

October 24: The Galashiels & DARS is to be held at The Volunteer Hall, St. John Street, Galashiels, Scottish Borders. Doors open at 1100 (disabled access from 1045). There will be all the usual attractions. Jim Keddle GM7LUN on (01896) 850245, E-mail: jimk@gm7lun.freeserve.co.uk

October 24: The North Monaghan Hobby Radio and Computer exhibition will be held this year on Sunday 24 October in the Four Seasons Hotel, Monaghan (in the Backwater Function Room). Doors open at 1130 and finishes at 1630. All the usual retailers will be in attendance including large displays of computer equipment and a Bring & Buy. Refreshments are available in the hotel along with full facilities for QSLing via the brewery. Talk-in will be on S22 from 1000 and will be manned until 1400. More details from Stephen Hand Tel: (01365) 751479 evenings, FAX: (01365) 751200, Mobile: (0872) 932438, E-mail: stephen@g17uim.freeserve.co.uk or Ken O'Reilly Tel: (01365) 723283, FAX: (01365)722970, Mobile (07801) 526460, E-mail: kenoreilly@enterprise.net

November 6/7: The Thirteenth North Wales Radio & Electronics Show is to be held at the North Wales Conference Centre, Llandudno. The show opens at 1000 both days and the entrance fee is £2 for adults and under 14s free, when accompanied by an adult. There will be a Clubroom and an extensive Bring & Buy. More information from M. Mee GW7NFY, Rally Secretary on (01745) 591704 (combined telephone and FAX number).

November 14: The Great Northern Hamfest is to be held at the Metrodome Leisure Complex, Queens Road, Barnsley, near to town centre, less than two miles from junction 37 M1 motor way, just five minutes walk from the train and bus stations. Doors open at 1000 and admission is £2. The venue is all on one level with excellent disabled facilities. There will be the usual trade stands, component and specialist interest groups and a large Bring & Buy. Morse tests on demand, from 1200 till 1500 (don't forget to bring two passport photos and the appropriate fee with you). Talk-in on 145.550MHz. Ernie G4LUE on (01226) 716339 or (0836) 748958 between 1800 and 2000.

November 14: The Midland Amateur Radio Society are holding their 11th Radio & Computer Rally at Stockland Green Leisure Centre, Slade Road, Erdington, Birmingham. Doors open at 1000. There is a large free car park, free hampers draw, trade stands, local clubs and special interest exhibits. For trader information call Norman G8BHE on 0121-422 9787 or for general information, call Peter G6DRN on 0121-443 1189.

November 14: The Bishop Auckland Radio Amateurs Club (BARAC) Rally will take place at Spennymoor Leisure Centre. Please note this is a venue ideally suited to both trader and disabled, as it boasts good parking and easy access to a large ground floor. There will be the usual radio. computer, electronics and Bring & Buy stails, as well as catering and bar facilities. Morse tests are available on demand. As you can imagine, there is a lot to do within the confines of the leisure centre, for those of the family not interested in radio. Doors open 1100 (1030 for disabled access) and admission is just £1, under 14s free of charge if accompanied by an adult. Talk-in on S22. Keith MOBLN on (01388) 601401 or (0374) 417660.

November 15: South Normanton & District ARC are holding their Mini Radio & Electronics Equipment Fair at New Street Community Centre, South Normanton near Alfreton. Derbyshire starting at 1800. Easy access from the M1, J28, or the A38. Everyone welcome, refreshments available. Limited number of tables available, strictly on a first come, first served basis so early booking is essential. Further details from (and to book tables) Russell Bradley GOOKD on (01773) 863892 or E-mail **Duncan Walters G4DFV on** tesla@cwcom.net

November 21: The West Manchester Radio Club are holding their Red Rose Rally at Horwich Leisure Centre, Horwich, Bolton, off Jnc 6 M61. Doors open 1100. 1030 for disabled visitors. Admission by programme, which costs £1.50, £1 for OAP on the door. There will be the usual stands, plus refreshments and a Bring & Buy. Don Aitchlson. G3BSA on (01942) 871620.

November 21: The Bridgend & District Amateur Radio Club are

If you're travelling a long distance to a rally, it could be worth 'phoning the contact number to check all is well, before setting off. The Editorial Staff of *PW* cannot be held responsible for information on Rallies, as this is supplied by the organisers and is published in good faith as a service to readers. If you have any queries about a particular event, please contact the organisers direct. - Editor holding their 13th Radio & Computer Rally at the Bridgend Recreation Centre, Bridgend, Mid-Glamorgan. Doors open from 1030, admission is £1.50. All the usual radio and computer traders, licensed bar, Bring & Buy, refreshments, family attractions and free parking. Plenty of room for visitors to mingle and browse, signposting will be from junction 35 of the M4. Talk-in on 145.550. More details from Maurice GW0JZN on (01656) 864579, FAX: (01656) 864578.

November 27/28: The London Amateur Radio & Computer Show is to be held at the Lee Valley Leisure Centre, Picketts Lock Lane, Edmonton, London N9 0AS. The Lee Valley Leisure Centre has modern facilities, well illuminated halls, extensive free parking and easy access by roads.

December 4: The Rochdale & DARS are holding their traditional radio rally (yes, on Saturday!) at St Vincent de Paul Catholic Church Hall, Caldershaw Road, off the A680 Edenfield Road, approx two miles west of Rochdale. Follow the orange arrows from M62 J 20. Doors open 1100 (1045 for disabled visitors). There will be refreshments and a rest area. John G7OAI, evenings, on (01706) 376204.

2000

January 23: The Lancastrian Rally will be taking place at Lancaster University. Routes from south · M6 off of junction 33, routes from north -M6 off on junction 34. opens at 1100, 1030 for disabled visitors. Entrance fee is £1.50. There will be a Bring & Buy, Morse tests on demand - two passport photos required. Licensed Café on site. For booking details contact (01772) 621954.

February 6: The 15th South Essex Amateur Radio Society are holding their Radio & Computer Rally at the Paddocks, (situated at the end of the A130), Long Road, Canvey Island, Essex. Doors open from 1030 and features include Amateur Radio, Computer & Electronic components exhibitors, Bring & Buy, RSGB Morse testing on demand (two passport photos required). There will also be homemade refreshments, free car parking with space outside main doors for disabled visitors. Admission is just £1. More information from Brian G7IIO on (01268) 756331 before 2100 please.

Lift Off At Leicester!


Practical Wireless and Short Wave Magazine were both present at the Leicester Show this year at Donington Park on the 24 and 25 September 1999. The PW Publishing stand had a number of books on sale as well as the special 'One Year Free' subscription offer which promised three years for the price of two!

Thank you to everyone who visited the stand and told us how much you are enjoying both magazines. We always look forward to meeting the readers who always, without fail, give us very valuable feedback - all opinions are important to both magazines and we hope that you will continue to show your support - both through buying the magazines and through your continuing support at the various shows and rallies which we visit throughout the year. There will be more news about the Leicester-Show in next month's PW. I hope to see you at Picketts Lock - in March 2000 - the next rally which the Editorial team will be attending!

Joanna Williams (PW News & Production Editor)



regular



The FAme

The intermediate frequency (i.f.) stages of the superhet are located between the mixer and detector and it's here where the main gain and selectivity of the receiver are established (Fig. 1). There are sometimes two different i.f.s. each

produced by its own mixer and local oscillator (Fig. 2) - this is doubleconversion. A triple-conversion uses three mixers and three different i.f.s.

The i.f. of early superhets was just above the audio spectrum in the supersonic range, around 30kHz. The word superhet is a shortened version of supersonicheterodyne, as this kind of receiver was originally Christened in 1918 by its American inventor Edwin Howard Armstrong. Most amplitude modulation (a.m.) i.f.s are now in the region of 450 to 480kHz, while the i.f. for v.h.f. f.m. receivers has been standardised at

10.7MHz. Tuned bandpass couplings to and from the i.f. amplifier stage(s) provide the required response shaping and

selectivity, sometimes aided by ceramic or crystal filters along, perhaps, with Q-multiplication, in some amateur and more specialised receivers.

Double-Conversion Receivers

The first i.f. of double-conversion receivers is generally in the megahertz range and the second l.f. in the kilohertz range. The first mixer receives the antenna signal, which may be amplified by an r.f. stage, plus the local oscillator (l.o.) signal to produce the first i.f.

The second mixer receives amplified first i.f. signal plus a signal from its own oscillator to produce the second i.f. Although doubleconversion is found mainly in professional and communications receivers, there has been a British f.m./a.m. hi-fi tuner-amplifier, engineered for the domestic market (the Armstrong Model 626), whose a.m. section was designed for double-conversion, using first and second i.f.s of 3.1MHz and 455kHz respectively.

Interesting Design

The first l.o. In the interesting Armstrong Fig. 2: 626 design consists of a voltage-controlled oscillator (v.e.o.) tuned by a solitary capacitor diode (varicap) over the range of 3.245 to 4.725MHz. The varicap's reverse blas is adjusted by a tuning potentiometer, which facilitates continuous coverage of both the long and medium wavebands without band switching.

The design includes a balanced dual-diode first mixer, to which the antenna signals are fed via a low-pass filter of 1.7MHz turnover, along with the first l.o. signal. The first i.f. is thus produced by this mixer from antenna signals ranging from 145kHz at the start of the long

waveband right through to 1.625MHz at the end of the medium waveband as the v.c.o. is tuned. The first 1.f. signal is then fed to the second mixer along with the second l.o. signal to produces the second i.f.

To simulate the capacitance swing of a mechanical tuning capacitor from around 250 to 10pF with, say, a voltage change of 1 to 30V, a varicap needs to have a large junction area, Many latter-day designs include varicaps arranged in series-opposed pairs, often encapsulated. The trick here is to minimise losses with the maintenance of a high Q-factor, while helping with the required linear capacitance swing.

Such devices are often found in r.f., mixer and oscillator stages, the tuning being accomplished by a potentiometer which alters the reverse bias of all the varicaps together. The resistance of a varicap is high and its leakage current low when reverse biased. It then exhibits capacitance owing to the depletion layer acting like a dielectric between the two p and n regions. As the reverse bias is increased so the depletion layer widens and the capacitance reduces. (Varicaps in frequency synthesisers were looked at in last month's instalment).

It's easier to achieve high gain and the required bandpass characteristics at a low rather than a high i.f. At frequencies in kilohertz stray capacitances are less troublesome and coupling circuit *Q*-factors are easier to keep higher than at frequencies in megahertz. This is probably one reason why E. H. Armstrong chose 30kHz for the i.f. of his first superhet!

Image Frequency

As the i.f. is reduced so the image frequency becomes closer to the signal frequency. For example, the main response of an a.m. receiver tuned to 800kHz and with the 1.0, at 830kHz occurs at 30kHz (830-800), which is the i.f. However, an incoming signal of 860kHz (two times the i.f. above the receiver-tuned frequency) would also produce the 30kHz i.f. (860-800kHz). This is the Image response.

The higher the l.f., therefore, the less difficult it is to attenuate the image response by enhancing the selectivity of the tuned stages prior to the mixer. A 470kHz i.f. is certainly better than one of 30kHz in this respect, but a fair degree of pre-mixer selectivity is still desirable. Good pre-mixer selectivity also helps to tame the potential for other spurious responses.

For example, an f.m. receiver tuned to 95MHz will

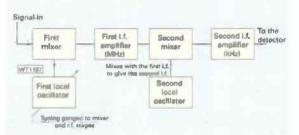


Fig. 2: Block diagram of dual-conversion superhet.

produce an i.f. of 10.7MHz when the l.o. is tuned to 105.7MHz. If a strong antenna signal at 100.35MHz is also present its second harmonic would be 200.7MHz.

The second harmonic signal, along with the second harmonic of the l.o. at 211.4MHz (105.7 × 2MHz) would appear at the mixer, the two producing the 10.7MHz i.f. (211.4-200.7MHz). This is called the half i.f. response because the response occurs at a frequency which is half the i.f. away from the tuned frequency. When the l.o. is operating at the i.f. above the signal frequency the image and repeat spot responses also occur above the tuned frequency and vice versa.

With double-conversion, the first i.f. keeps the image and other spurious responses well away from the receiver-tuned frequency, while the lower second i.f. is designed for gain and response tailoring. Rejection filters may also be included to prevent the l.f. stages themselves from responding to signals within their passbands.

The next instalment will continue with the i.f. amplifier and will look at circuits and response characteristics. So, stay 'on frequency' until then. Cheerio?

Part 1

This month it's Gordon King G4VFV's turn to continue his 'Looking At' series by taking a look at intermediate frequency (i.f.) and he begins with the superhet ...

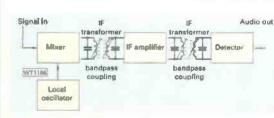


Fig. 1: Block diagram of single-conversion superhet.

Practical Wireless, November 1999

DW



6		
		ARE IN STREET, LOD.
	COMMEN	
	L ORDER: 01708 862	504 + + 5 15
NEX	T DAY DELIVERY TO MOST AREAS, £	10.00.
Q-TEK PENETRATOR	O-TEK TRITAN	*******STAR BUY
"WE'VE SOLD 100s ALL OVER EUROPE"	6m + 2m + 70cm. A superb	+ 4 x 5' 4" lengths of 2" extruded SSP 160.00 +
* 1.8 - 60MHz HF vertical * 15 foot high SENDENE FOR	 compact 4-element, 3-band yagi. 4.5dBd gain (all bands). Boom 	* (16 gauge) heavy duty * aluminium, swaged at one end to # give a very heavy duty mast set * give a very heavy duty mast set
* No ATU or ground radials required LEWLET * (200W PEP). ONLY C1 Z0 00 delivery £10	length 1,13m (max). Longest	* give a very heavy duty mast set DEL £10 *
* (200W PEP). ONLY £150.00 delivery £10 Wire version now available 45ft long end fed.	element 2.96m (max).	*
(1.8-60MHz) spec/price as above.	ONLY £69.95 del E10	*
Q-TEK ZL SPECIALS Delivery £9.00	NEW QT-20 11 ele 23cm yagis boom length 1m gain	* * BARGAIN MAST SET * *
2m 5cle (boom 45"/9dBd)	11.5dBd (n-type)	*****
2m 7cle (boom 60"/11dBd) £49.95 2m 12ele (boom 126"/13.8dBd) £69.95	QT-40 19ele 23cm yagis boom length 1.5m gain 16dBd (n-type)	FIBRE GLASS MASTS
70cm 7ele (boom 28"/11dBd) £29.95 70cm 12ele (boom 48"/13.8dBd) £49.95	O-TEK BASE COLLINEARS POP (9.00	1%"Dia £8.50 per metre 1%"Dia £10.50 per metre £10 finite fin
Q-TEK YAGIS FOR 2/4/6m + 70cm Del £9.00	QT-100 GF 144/70, 3/6dB (1.1m)	2 ^m Dia £12.50 per metre Delivery £10
2m 5ele (boom 63"/9dBd)	QT-200 GF 144/70, 4.5/7.2dB (1.7m)	+ TELESCOPIC MASTS
2m 8ele (boom 125"/11dBd)	QT-500 GF 144/70, 8.5/11dB (5.4m)£125.95	& section telescopic mats. Starting at 2% in diameter and
2m 11ele (boom 156"/12.7dBd) £69.95 2m 5ele crossed (boom 64"/9dBd) £69.95	QT-627 GF 50/144/70, 2.15/6.2/8.4dBi gain£69.95	finishing with a top section of D ⁽ⁿ⁾ diameter we offer a 8 metre and a 12 metre version. Each mast is supplied with guy rings
2m 8ele crossed (boom 126"/11dBd) £89.95 4m 3ele (boom 45"/7dBd) £44.95	ACCESSORIES P&P £3.00 on the following	and stainless steel pins for locking the sections when erected. The closed height of the 8 metre mast is just 5 feet and the 12
4m 5ele (boom 15 / 70bd)	TSA-6001N Duplexer (+Coax) 2/70 (N/N259)£24.95 TSA-6003 Duplexer (Coax) 2/70 (PL/259's)£19.95	metre version at 10 feet. All sections are extruded aluminium
6m 3ele (boom 72"/7dBd)	CFX-514 Triplexer (6/2/70) (Coax)	tube with a 16 gauge wall thickness. 8 mtrs £79.95
70cm 13ele (boom 76"/12dBd) £39.95	MOBILE ANTENNAS 66.50 delivery	12 mtrs £109.95 Carriage £10.00.
70cm 13ele crossed (boom 83"/12dBd)	TSM-1612 6/2/70 (2.15/6/8.4dB) 2.1M £54.95 DB-7900 144/70 cms, (5/7.6dB) 1.5m £29.99	FREE STANDING, TRIPOD for 8/12m masts £84.95 (Supplice Det an
Q-TEK HB9-CV Definery £9.00 70cm HB9CV (boom 12")	D&-770M 144/70 cms, (3/5.5dB) 1m	
2mtr HB9CV (boom 20")	DB-1304 144/70 cms, (2.15 /3.8dB) .41cms	GUY WIRE KITS etc. Standard kits (complete with wire)
4mtr HB9CV (boom 22.5") £29.95 6mtr HB9CV (boom 32.5") £19.95	DB-285 144MHz, %ths, 3.4dB (1.3m)£15.95	Heavy duty kits (complete with wire)
10mtr HB9CV (boom 52")	PL6M 50MHz k wave (1m) £16.95	30m pack nylon guy rope
END FED HALF WAVES Ground plane free	ACCESSORIES P67 63.00 on the following MT-1301 H/Duty Mag Mnt + Coax Tnp Quality	30m pack (3mm dia) winch wire
4m Length 92" (SO239) vertical	MT-3302 H/Duty Hatch/Trunk Mnt Top Quality £24.95	clamp (up to 2")
NEW HF MOBILE WHIPS (PL-259)	CF-BPF2 2m band pass filter	WALL BRACKETS + MAST BASE PLATES
Easy to mount HF mobile whips ready to go with PL-259 fitting. PL-80 80m whip (approx 1.5m long)	Q-TEK INTREPID	2" Mast base plate
PL-40 40m whip (approx 1.5m long)£19.95 Det £8.00	WIRE PREMATCHED END-FED HALF WAVES.	9" Stand off
PL-20 20m whip (approx 1.5m long)	SUPERB SINGLE BAND WIRE HORIZONTAL	12" T&K Brackets
DELUXE G5RV Multi-stranded plastic	ANTENNAS. NO A.T.U. REQUIRED. IPT-80 80m version (\$0.7m) £69.95 P&P £7	24" T&K Brackets
coated heavy duty antenna wire. All	IPT-40 40m version (20.3m) £59.95 P&P £7	U bolts (1%" or 2")
parts reusable. Stainless meel and galvanised fittings. Full size - 102ft.	IPT-20 20m version (10.1m) £49.95 P&P £7	3-way guy ring
ONLY £39.95	COPPER ANTENNA WIRE (Al 50mm reds)	4-way guy ring
Half size 51 ft. Only £34.95	Enamelled	1%" mast sleeve
Carriage £6:00. Choke Balun Infine balun for G50RV	Multi-Stranded (Grey PVC)	Q-TEK DL-1000
STANDARD G5RV	Extra H/duty (Clear coated)	HF 200W continuous dummy
Full size 102ft £24.00 P&P £6 Half size 51ft £21.00 P&P £6	Flexweave H/duty (20 mtrs)	load (0-30MHz). SSP £89.95.
NEW Q-TEK INDUCTORS	Flexweave (PVC coated 20 mins)	INTRO OFFER £49.95 P&P 18
80mtr inductors. Add them to your ½ size G5RV and	Earth wire (6mm) 30m roll	INTRO OFFER J. TJ. JJ P&P 18
convert it to a full size. £22.95 P&P £2.	Copper earth rod (4ft)	BULK PURCHASE
Supplied as a pair with additional wire.	O-TEK BALUNS & TRAPS	100m roll of RG-213 coax ONLY £69.95 P&P £10
HEAD OFFICE:	Baluns are wound on ferrite rod and encapsulated into a	
Unit 1, Thurrock Commercial	dipole centre with an SO239 socket. Brass terminals form the balun output and stainless steel screw eyes offer an anchor	100m roll of RG-58 coax ONLY £35.00 P&P £8.50
Park, Purfleet Industrial	point for antenna ends. Maximum power rating is 1kW.	W. MIDLANDS
Estate, London Road, Aveley,	1.1 Balun	SHOWROOM
Essex RM15 4YD	6.1 Balun	Unit 1, Canal View Ind. Est., Brettel Lane,
TEL: 01708 862524	40 mtrs Traps (a pair) £25.00 P&P £4 80 mtrs Traps (a pair) £25.00 P&P £4	Brierley Hill, W. Mids. DY5 3LQ
FAX: 01708 868441 OPENIUS Open Mon - Fri 8am - 4.30pm. TMES	10 mtrs Traps	Open Mon-Fri 9.30-5pm. Sat 9.30-2pm
Sat 8am - 1.00pm	15 mtrs Traps	NO MAIL ORDER TO MIDLANDS BRANCH
10	so mus traps	





NISSEI PS-300 Superb 30 amp/12V power supply built to combat most

needs. Features: * Over voltage protection * Short circuit current limited * Twin illuminated meters

* Variable voltage (3-15V) latches 13.8V * Additional "push clip" DC power sockets at rear * Multiple front outlets * Detatchable IDC lead (supplied) for mains connection * Ultra quiet fan * Professional build (black finish). Dims: L308 x W268 x H135mm. W2: 9kg, SSP £149.00.

INTRO PRICE £99.95 Delivery £10



ONLY £849.00 SGC-230



(

C

(

SALE PRICE £289.00 SGC-231 HF + 6m Smartuner.....



MFJ-259 MkII HF digital SWR analyser + 1.8-170MHz

counter/resistance meter. £169.95 ps.p cs

	UNLI OF L U U U U U U I AT L
MFJ-949	\$00W ATU + dummy load £115.95
MFJ-969	HF + 6m ATU 5 5139.95
MFJ-962D	1.5kW versa iuna
MFJ-784B	DSP filter £176.95
MF1-418	CW inter 58.95

CUSHCRAFT SALE

R-6000	6-20 meters
R-7000	10-40 meters£319.00
X-7	10, 15, 20 meters 7 ele vagi
X-9	10, 15, 20 meters 9 ele yagi
A-35	10, 15, 20 meters 3 ele yagi

D-308B BLACK DELUXE

	DESK MIC (with up/c	lown).
C	Super quality. (Supplied with 8 pi	n pre-wired
1	Yaesu lead) £49.91	PE-P 65 00
-	OPTIONAL LEADS (P&P £1.50)	1001 40.00
A-08	8 pin "Alinco" round	
K-08	8 pin "Kenwood" round	19.95
1-08	8 pin "lcom" round	
AM-08	Modular phone "Alinco"	
YM-08	Modular phone "Yaesu"	£9.95
1M-08	Modular phone "Icom"	

TH-887 headset

A high quality headset that will fit most hand portable and most HF & VHF/UHF tevrs via optional interface.

£24.95 P&P £3.50

Supplied w	ith two pin molded plug-will fit Alinco/Yaesu/
Standard/	ADI/Icom hand helds).
TH-887K	Kenwood version available
Optional le	ads (P&P £1.50).
F-303S	8 pin "Standard" round
F-303Y	8 pin "Yaesu" round
F-303K	8 pin "Kenwood" round
F-3031	8 pin "lcom" round£18.95
F-303YP	Modular "Yaesu" phone
F-303KP	Modular "Kenwood" phone£18.95
F-3031P	Modular "Icom" phone

Practical Wireless, November 1999





YAESU G-450C

box and 25m of rotator cable.

Heavy duty rotator for HF beams etc.

Supplied with circular display control



RS-502 1.8-525MHz (200W) £99.95...NOW £79.95 p&p £5 RS-402 125-525MHz (200W) £59.95......£49.95 p&p £5 RS-101 144/430MHz Pocket PWR/SWR. RS-10 Meter (200W) (SO239) £34.95 p&p £1 RS-40N As above with N-type £19.95 p&p £1

DL-60 * Dummy load * DC-500MHz * 60W max THE IDEAL SMACK * PL-259 fitting £18.99 P&P £1 ACCESSOR

	CO	AX SWITCHES (P&P £3,00)
X-401		4 way (SO-239)
X-401	"N"	4 way (N TYPE)£54.95
X-201		2 way (SO-239)£18.95
X-201	$^{\circ}N^{\circ}$	2 way (N-type)







NEW GF	S-III +	II +only £329.95	
GPS-12	Navigator	£129.95	
Cigar powe	r lead	£20.00	

Active magmount antenna. 139.95

RECHARGEABLE ALKALINE CELLS Starter kit includes charger & 4 x AA cells £13.99 + £2.50 P&P;



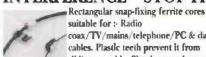
4 x AA pack £5.99

4 x AAA £6.25

Extra cells available 8 x AA pack £10.99

Please note that only the special cells can be recharged with this charger. Rechargeable Alkaline, No memory effects. 1.5V cells. 3 x capacity of nicads. NO QUIBBLE WARRANTY

INTERFERENCE – STOP IT!

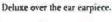


coax/TV/mains/telephone/PC & data cables. Plastic teeth prevent it from sliding on cable. Simply snap close onto cable and job is done? (Will fit large coas).

BULK PURCHASE hence 2 for £5

(P&P £2.50). HURRY - LIMITED STOCK. New - Slide over ferrite sleeves to fit 6mm coax. Pack of 6 £5. P&P £2.50.





100 PIECES ONLY £9.99 + P&P £1

SCANMASTER SP-55 Boost reception of your scanner with this pre-amp.

25-1500MHz, variable gain, band pass filters. Superb value £59.95 P&P £3.50

radio basics



This month, now that he's completed the description of the constructional side of the 'Basi-Probe' and 'Basi-Tracer' projects, Rob Mannion G3XFD provides some hints and tips for using them on other projects built during the series.

ow that we've built the 'Basi-Probe' (**BP**[•]) and the 'Basi-Tracer' (**BT**[•]) projects, I'm going to describe how you can use them in a practical fashion and, as it seems an ideal way to go about the job ... I'm going to use the projects we've built together so far during this series.

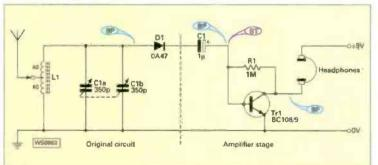
•Note: All references to the Basi-Probe will be made as BP and those to the Basi-Tracer will be made as BT. On the reproduced circuit diagrams the test points (where the probes of BP or BT are to be placed) will be indicated with the appropriate abbreviation and coloured Blue for BP and Pink for BT. Don't forget that the 'RF' probe on the BT is that which uses a diode detector and the 'AF' is that using a capacitor.

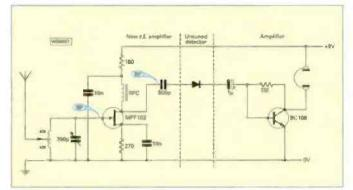
Crystal Diode Receiver

So, to start off the procedure I'm going to look at the simple 'crystal, diode' receiver (**Receiver 1, Fig.** 1) with one stage of audio amplification, which was published in April 1998 on page 17.

Firstly, the crocodile clip lead should be attached to the 0V ('chassis' or 'earth') when using either the BP or BT units. But don't forget to 'switch on' the probes each time they're used (or temporarily 'bridge' the switch gap to free up one of your hands). Secondly, don't forget to

Fig. 1: Test points for Receiver 1 (see text).





switch on the receiver under test and connect the antenna and earth! If your receiver and headphones are working OK you should hear the tone from the BP at the headphone input, it won't be very loud, but if you don't hear anything ... suspect the headphone circuitry (including socket if used). Using BP at the junction connection of C1 and R1 it should be louder as Tr1 provides amplification.

If not, suspect problems with the BC108 stage. Applying the audio frequency (AF) probe of the BT at the same point should provide audio from a broadcast station. However, if you're not sure whether the detector stage is working - apply the BP to the r.f. side of D1 (tuning side). If nothing's heard - change the diode and make sure the polarity is correct.

Radio Frequency Amplifier

Next, we move on to the receiver featured in May 1998 on page 16 (Receiver 2, Fig. 2). Here the same tests for Receiver 1 can be applied. However, to test that the interstage coupling is OK, you should apply the BP to the MPF102 side of the 500pF capacitor. If all is well, then apply BP to the tuned input (Gate) of the MPF102.

You can also apply the radio frequency (RF) probe of the BT to either side of the 500pF capacitor to listen for the signal coming from the BP. If neither test

produces a signal, check the resistors, the choke (r.f.c.) and the MPF102 itself.

The Traditional TRF

Now we're moving on to the 'traditional' tuned radio frequency receiver (t.r.f.) (Receiver 3, Fig. 3), which was featured on page 17 of the September 1998 *PW*. This receiver employs a very Fig. 2: Testing the r.f. amplifier on Receiver 2 (see text).

sensitive (but easily overloaded) regenerative detector stage (Tr2).

You can check for any a.f. output by using the BT 'AF' probe on either side of C7. You should hear a gentle 'plop' from the tracer's loudspeaker as the regeneration control R6 is operated - accompanied by a gentle 'hiss' if the stage is operating satisfactorily, which is caused by the regenerative detector stage.

If all is well, leave the BT connected (either side of C7 will do) and apply the probe of BP very close to, but not actually touching (this is very important!) the L2 side of C5. In this way you'll be applying enough multivibrator signal to the (sensitive - if it's working!) detector, but at the same time avoiding 'blocking' it.

Very many experienced constructors have been caught out by thinking that a regenerative detector is insensitive when, in fact, they've actually 'blocked' it with too much signal! So, please avoid this trap! However, if all is OK and you can hear the multivibrator's tone - you can proceed to test the input side of L2 on the L2 side of C4. Suspect the coil, its tuning or coupling if you can't receive anything as you tune the receiver.

Next, if the receiver seems rather 'deaf' apply BP to the Gate (G) on Tr1. If the stage is working well (In other words - amplifying the signal) a signal applied to G on Tr1 should appear to be louder than a signal produced by applying the BP to the Drain (D) side of C4. If not, carry out the tests and replacements already described for Receiver 2.

The 3.5MHz Converter

Next in line for treatment is the 'Radio Basics' 3.5.MHz to medium wave converter project (Receiver 4, Fig. 4) described on page 13 of the November 1998 PW. This, as you'll remember, was used in conjunction with a car radio operating over the lower end of the medium waveband.

Obviously, you can easily check that the car radio is working satifactorily by connecting a suitable antenna to the coaxial input. But to familiarise yourself with how the BP's test signal will sound after passing through the receiver's circuitry, you can apply the probe near to (but not actually touching - you can place a thin sleeve over the probe if you wish) the antenna input socket to provide enough coupling so as not to overload the receiver. This action will provide a useful reference experience for (possible) future fault finding.

Testing of the converter's i.f. (medium wave with the 'down converted' 3.5MHz signals) output can be done at the BP test points on either L3A or L3B. On the L3B side you'll probably hear the BP signal plus medium wave stations as the probe will also act as a simple antenna. The L3A side provides a complete check for the assembly (which is of course the i.f. output tuning and coupling circuitry for the tuneable intemediate frequency [i.f.] provided by the car radio).

Test point BP on the Gate (G) of the Mixer's MPF102 should provide a fairly loud signal, although this stage does not provide much signal 'gain'. However, the test signal should be heard. Test the r.f. stage in the same way as I suggested for the r.f. stage in Receiver 2.

Basic testing of the two oscillators used in the converter, the local oscillator and the beat frequency oscillator (b.f.o.), is best carried out with an electronic 'sniffer' device. Much favoured by 'Carrying On The Practical Way' author, the **Rev. George Dobbs G3RJV** (and myself) - they are very simple to make and use.

All you need is either a sensitive multimeter, a diode (the same type used for your 'crystal' diode receiver will do) and some 'stiffish' copper wire (preferably enamelled to provide insulation). Using a pencil as a former you should then wind a coil of about 10 turns and provide 'lead out' of around 100mm to enable connection to the meter.

The assembly can be made on a length of plastic tube (an

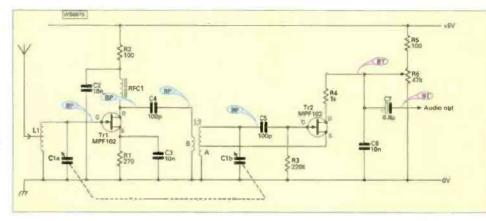


Fig. 3: Test points on the regenerative detector receiver, Receiver 3, with r.f. amplifier (t,r.f.). See text for details on 'anti-swamping' procedure adopted for testing purposes.

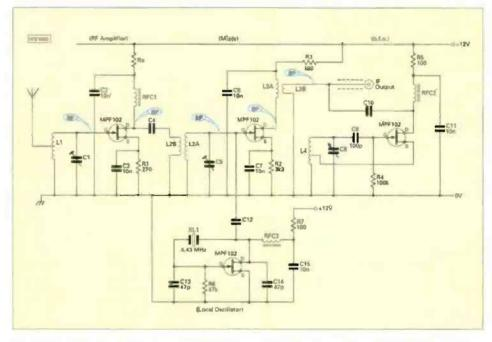


Fig. 4: Test points adopted for use on the 3.5MHz to medium wave converter project (Receiver 4). See text for details on testing car radio i.f. unit and 'sniffer probe' used for checking oscillator output.

old ball-point pen casing minus the ink reservoir is ideal). Position the 'sniffer' coil so that it's just clear of the pen barrel and tape the wire leads to the sides, One lead (eventually terminating in flexible wire), can go straight to the meter's -(negative or 'common') socket. It should be switched to 1V or less range for this test - but when testing other equipment you should always start off with a 10V (or similar higher range) and then select a suitable range to provide full scale deflection (f.s.d.) with the signal produced. This precaution could save your meter from damage!

The other lead is cut (either side of the tape) so that a diode can be connected. Connect one end of the diode (polarity not important) to the coil end and the other to the meter lead.

(Polarity is not important,

because if the meter needle moves in the wrong direction you simply change over the connections).

Note: A suitable probe was described - full details complete with simple printed circuit board design - in his 'Getting Started The Practical Way' article by the Rev. George Dobbs G3RJV on page 32 of the August 1991 PW. Photocopies are available from PW Book Service.

In use, you just place the probe near the drain (D) circuits of the MPF102 f.e.t. transistors. Depending on your meter you should get a strong deflection if the oscillator is generating r.f. signals. Generally speaking the oscillators are relatively 'generous' in output and you should have no problems in detcting their outputs with the 'sniffer'.

If you've built the Tinny

Dipper' you can (with the appropriate coil plugged in) 'tune' for the signals with the power off (Dipper switch in 'Wavemeter' position) and look for an indication on the meter. This should move upwards (with 'edge reading' type) or from 'zero' - depending on the meter you've used.

No Space!

I've decided - as I've no space left this time - to prepare a separate project to provide modulation on the 'Tinny Dipper' project rather than within this edition of 'Radio Basics'. However, I hope you'll enjoy the test procedures I've described this month. You'll perhaps find them testing yourself - but interesting I'm sure!

Cheerio for now!

PW

1999 Results Practical Wireless 14MHz QRP Contest

It's that time of year again and Neill Taylor G4HLX, our long-serving adjudicator, has been busy collating all the entries and here he is with the 1999 PW 144MHz QRP Contest Results ...

he 17th Practical Wireless 144MHz QRP Contest on 20th June included all those features that we have come to expect from this day of low-power v.h.f. activity on a summer Sunday, with many good QSOs for most operators. Some additional highlights this year included a sporadic-E (sp-E) opening, bringing signals from as far away as Romania and a welcome appearance on the band from our esteemed editor, Rob Mannion G3XFD.

This year, entries were

received from 63 stations with

about half of them single operators and, although many more stations were active during the contest, the winners worked 283!

Overall Winners!

Amongst the entries were many of our regular competitors and, of course, a number of individuals and groups were entering for the first time - and it was one of these who achieved the number one spot in the results table! Congratulations to the Bristol Contest Group (MW1BCG/P) who achieved an impressive margin over our regulars the North Wales Wafflers (GW0NWR/P) in second place and Oldham Radio Club (G1ORC/P) in third place (who have both been overall winners in recent years).



Fig. 1a: one of the photos sent in to Neill Taylor G4HLX, showing the sites chosen by this year's contenders, this is EI5IF/Pⁱ in his four-by-four. The Bristol group comprises Matthew Jeffery G7ORR, Neil Powell MOAXF and Steve Tombs M1AHH. They operated from the summit of Pen-y-Gadair Fawr, one of

the highest peaks in The Black Mountains, at 800m a.s.l., using an array of four 5-element yagis.

The rate at which they held QSOs at the start of the contest was phenomenal, with 91 contacts completed in the first hour. This gave them a lead which they maintained throughout the day, also clocking up an amazing 43 locator squares, including almost all UK squares plus a good number on the continent.



Rob Mannion G3XFD/P joined in the fun this year, and here he is on site on private farmland approximately 750m from the main road between Shaftesbury and Blandford Forum.

Their own comment was: "We used a new site with a 360" view, so worked lots of squares which were unusual for us, e.g. in El/GI and north-west France". Their efforts win them the *Practical Wireless* QRP Contest Winners Cup and also the special prize of a 100m drum of Japanese-made "Super Low Loss" 5D-5B coaxial cable, kindly donated by Mike Devereux G3SED of Nevada. The North Wales Wafflers, as runners up, will receive some solar panels from Key Solar Products, generously offered by Bob Keyes GW4IED.

Scottish Stations

Amongst the Scottish stations, David Dodds (GM4WLL/P) achieves the top spot to gain the Tennamast Trophy in Memoriam to Frank Hall GM8BZX, donated and sponsored by Tennamast (Scotland) Ltd. David's success as a single-operator breaks the four-year sequence of wins by the Cockenzie & Port Seton Amateur Radio Club (GM0CLN/P).

Comments sent by the Cockenzie & Port Seton club show that they are most gracious in defeat: "We reckon that GM4WLL/P has won the Tennamast Trophy this year by a good margin. Many congratulations to him and if we can't win it with GMOCLN/P then at least it has gone to another Cockenzie & Port Seton ARC club member"!

Eire & Northern Ireland

A disappointing number of entries from Eire and Northern Ireland (see 'Keylines'), considering a reasonably high level of activity heard there during the contest. The chart is led by Peter Lowrie (GI7JYK/P),

to win the PW EL/GI Trophy Clock for the third successive year.

Single Operator Stations

Dave Hewitt continues to dominate the single operator stations, leading for the fourth year running, this year as 2C8ZRE/P, making use of the special commemorative prefix for the launch of the Welsh Assembly.

Dave had a serious challenge this time, though, from Mike Baguley (2C7LQD/P), only 18 QSOs behind Dave after careful scrutiny of the logs. The friendly rivalry between Dave and Mike has been evident in a number of recent 2m (144MHz) contests, but this is the closest they have been in a PW QRP contest, although both have been entering regularly for many years.

Other Results

You'll find lists of all the other results in the tables. Certificates go to all those listed under "Leading Stations" and also to the leading station in each locator square.

Congratulations to all. The full detailed results table will be sent shortly to all who submitted an s.a.e. with their entry. You can also get a copy by sending an s.a.e. now to the PW offices, Arrowsmith Court, Station Approach, Broadstone, Dorset BH18 8PW or by visiting the contest Web site:

http://home.neill.org/contest where you will find not only this year's results table but also an archive of older results and various other information about the contest.

Appalling Weather Conditions?

For many hill-topping portable stations, appalling weather conditions made getting to the site and setting up the station a real challenge. The story told by Oldham Radio Club (GIORC/P) is typical: "The day started nice and bright when we left, but as we got within 500 yards (457m) of the site the heavens opened and we were subjected to a very heavy shower which lasted for an hour and completely soaked the whole team.

"Our shelter is a big blue canvas sheet which we drape over a rock and make a lean-to shelter; whilst trying to erect this in the wind and heavy rain, it looked more like a scene from the wreck of the Hesparus than a radio contest".

Those who travelled to their site the previous evening had it no easier, as at the North Wales Wafflers (GW0NWR/P): "The weather through the night was so windy, I was amazed we stayed on the mountain".

The high winds gave some entrants a hard time getting their antennas aloft, such as Barry G1JDP and Maurice G1JGE, operating as G1JDP/P: "The weather was windy, about 30/35mph (48/56kph) and caused a few problems erecting the mast and antenna. We used two 10ft poles joined together with a new internal scaffolding connector, but we found that this was not strong enough to take the weight of the rotator and the 17-element beam - while being hosted up, it bent. We tried a second connector, but it did the same".

The Macclesfield & District Radio Society (GX4MWS/P) were another group suffering from the weather: "Our start was delayed by heavy rain while erecting the antenna mast (not too nice operating when soaked to the skin)". But for most stations it had become dry by the time the station had to be dismantled.

Tony Crake (GOOVA/P) experienced "torrential rain and a howling gale rather like being at the wrong end of a jet washer", but later "the weather did improve greatly and I was able to take off my clothes and hang them on the roof rack to dry out!" It wasn't wet for everyone though. For example, the comment of the Cornish Choughs DX Group (G4STB/P) is simply: "WX brilliant".

Poor Propagation?

For most of the day, the poor weather was matched by generally poor propagation, according to most operators. Dave Hewitt (2C8ZRE/P) found "no real DX this year from my QTH, the afternoon conditions were

terrible, with long periods of noise".

David Dodds (GM4WLL/P) writes "conditions could best be described as peculiar. At 1030UTC I was seriously considering digging the linear out of the boot, giving away points and then going homel An hour later things were really quite lively but conditions were up and down all day." Peter Thompson (G8DDY/P) goes further: "propagation was poor, I think that my score is the worst since I started doing the contest".

However, although many operators didn't notice it, for a period of about an bour around midday there was a major sp-E opening to Hungary and Romania, from a fairly broad area of southern Britain.

Several contacts well in excess of 2000km were made. Some who heard a little of this could not believe their ears, like Lawrence Atkinson (G4FAA/P): "thought I heard a YO but probably only in my dreams!" Some others succeeded in working the DX and were very happy about it, such as Mark Tuttle (G0TMT), who "worked YO3JW in KN34. My best contact on 2m! Ever"!

But many stations who heard the Romanians, found it hard or impossible to get through to them with 3W, partly because the opening suddenly attracted a number of high-power stations onto the band.

Tony (GOOVA/P) noted "the major sporadic-E event In the middle didn't help. This brought out the QRO stations so the racket was terrible for about an hour".

Dirk Everaet

(ON1AEE) also notes: "there was trouble working stations because there was sporadic-E and the big guns working over the long distance. I have heard YO4FR/P in KN34AW, YO4BWD/P in KN27GD, YO4WZ/P in KN44EW, but with 2.5W I wasn't able to work them".

Another problem



Fig. 1b: This photo is of GOVJR/P in his mobile home. TAYLOR G4HLX BRINGS YOU THE 1999 PW 144MHz ORP CONTEST RESUL

Fig. 1c: This photo is of Graeme Wormald G3GGL/P with that wonderful viewf



Thankyou Neill!

On behalf of everyone on the *PW* Editorial team and the many enthusiasts who enter the contest every year, I would like to pay tribute to Dr. Neill Taylor G4HLX's continuing hard work organising, adjudicating and overseeing the event. It's a truly year-round effort and Neill manages despite tremendous international commitments ranging from the USA to Geneva.

So, thank you Neill - for all your many years hard work. Here's to the future and the 18th event!

Rob Mannion G3XFD, Editor PW.

was that some of the YO stations appeared uninterested in working contest stations. Tony (GOOVA/P) writes "I worked YO6DBA/P (KN36) but he yelled at me 'no contest, no serial numbers'. I actually logged seven other unco-operative YOs". At the **Burnham Beeches Radio Club** (G6WIR/P), too, "stations in YOland were heard, but wanted DX not G contest stations".

Editorial Excitement

Apart from this opening, another bit of excitement was hearing our very own *PW* Editor, **Rob**

Mannion (G3XDF/P), on the air. The Cornish Choughs DX Group (G4STB/P) remarked "nice to hear Rob on the air", as did several other entrants - and yes, G4HLX/P was back on air for the contest this year, after a two year absence while overseas. It was pleasant to work many of our regular contest operators again, assisted by my daughter Katherine 2E1HFX (See Fig. 2).

Fig. 2: G4HLX/P with assistant Katherine 2E1HFX on the Berkshire Downs near Wantage.

You will probably have read more about Rob's exploits in the contest in his article in the September



1999 issue of *Practical Wireless*. Rob sent me his log as a checklog, since he probably felt that his famous callsign put him at an unfair advantage in attracting QSOs. Actually Γ m not so sure, as everyone wanted to stop and chat with him, which might have slowed down his contact rate.

Anyway, I'm pleased to say that, if Rob's log had been scored as a normal entry, it would have put him at a very creditable 20th place in the results list.

While some operators were having trouble believing the YO callsigns they were hearing, others were puzzled by the 2C prefixes used by some of the Welsh stations. At least one operator wrote the calls in his log believing that he must have made a mistake:

Mike Baguley was one who used the special commemorative prefix, as 2C7LQD/P. His comment is "the 2C callsign proved novel, although I did spend quite a lot of time explaining what it was all about. It was rather a mouthful and I shall be glad to get back to GW".

Declining Numbers

It's sad to see the number of stations entering the contest declining again this year, continuing the gradual downward trend since the peak in 1983. There has been a similar pattern in all v.h.f. activities and not just this contest.

When it was announced that Novice licensees were to be given access to the 2m (144MHz) band, we hoped. that this would be in time for the contest. Unfortunately, the new regulations came into effect just one day too late, on 21st June! Still, we hope that Novice stations will boost the activity in next year's QRP Contest. It's an ideal event for the newcomer and, as an inducement, we hope to be offering a special award for the leading Novice station entering our year 2000 contest.

There were, of course, a number of Novice operators as members of the team in some of the groups in this year and, as always, some operators were having their first taste of v.h.f. contesting. **Derek Southey GOEYX** and **Stan Houlding GOBYA**, both keen c.w. operators, were in the contest as **GOEYX/P**.

Derek writes: "this was our very first contest and we both had a super day's activity and all so friendly. We intended to do the contest using only c.w., but this was not to be - we called for 20 minutes and achieved only one QSO"!

It is regrettable that there is not more c.w. activity, as this ought to be one way of getting the most out of QRP. Some stations do revert to this mode towards the end of the contest, when it all gets rather quiet, presumably in the hope of 'winkling' out those few really distant contacts which couldn't quite be achieved on s.s.b.

Now here's an idea from the North Wales Wafflers (GW0NWR/P): "The camp cook's Chilli con Carne was even better than last year (it seems to get hotter each year!). We really ought to have a contest operators recipe spot in *PW*"! Any other contest groups care to share with us their culinary secrets for a successful portable station?

Next Year

So, that brings us to thoughts about next year's contest. Several entrants remarked about their plans to make improvements to their stations. The Macclesfield and District Radio Society (GX4MWS/P) were one group who vowed "we will be back next year and hopefully we will be a bit slicker, quicker and better prepared" and it's never too soon to start that preparation!

Most entrants could think of a few things they would like to improve: whether it's a better portable site; a better antenna or one that's easier to erect (in bad weather!); some improvement to the receiver performance maybe (how did yours cope with all those strong signals?); lower loss feeder; better microphone and headsets; better logging arrangements - be they paper-based or by computer; better power supply (one that doesn't involve flattening the car battery!); or maybe just a hotter Chilli! Whatever your needs, now is the time to start planning.

The date of the next PW 144 MHz QRP Contest will be Sunday 18th June 2000. Let's hope that we'll all be able to make it a really special event - look out for the rules and other details in *Practical Wireless* next year.

Finally, my thanks to all who supported the contest this year. The logs were generally in good form for my job of adjudication and I really did appreciate the substantial number of entrants who made use of the new facility to send their logs by E-mail. So until next year ...!

Neill Taylor G4HLX

Practical Wireless 144MHz QRP Contest 1999 Result Tables

Practical Wireless 144MHz QRP Contest 1999

Pos.	Callsign	Points	Pos.	Calleign	Points
1	MW1BCG/P	12169	32	G6WIR/P	540
2	GW0NWR/P	5539	33	G4FAA/P	484
	G1ORC/P	3738	34	G4DFV/P	460
4	2C8ZRE/P	3220	35	GOWRS/P	440
5	2C7LOD/P	2860	36	G4ZVN	390
16	GOROC/P	2750	37	GOEYX/P	344
7	GOOVAVP	2018	38	G4JYN/P	341
8	GI7JYK/P	1840	39	GODLR	324
9	G6FQZ/P	1827	40	G6FLY/P	320
10	G3VGG/P	1598	41	G7TUA	315
11	GW0PZO/P	1568	42	GIDWIP	288
12	GM WLL/P	1440	43	GBWYR	272
13	GOTOO/P	1280	54	G7AXE/P	264
14	GOHDV/P	1235	-45	MOAYB/P	247
15	GX4MWS/P	1184	48	GORRC	242
16	G8DDY/P	994	47	G4KVVP	238
17	G1JDP/P	990	48	GW3LNR/P	234
18	G38PK/P	954	49	G3GGL/P	222
19	G7SKM/P	880	50	G7SBV	217
20	GOCRW/P	812	51	MOBAO/P	216
.21	G1WKS/P	798	52	GOJVR	202
22	GMOCLN/P	756	53	ONTARE	189
23	MIASE/P	741	54	GMOAYR/P	176
24	GOWZL/P	735	55	G4STB/P	175
25	G5ZG/P	720	56	GOPZAP	156
26	EISIF/P	702	57	GOTMT	136
27	G4NVM/P	700	58	G7110	85
28	GOOKD/P	690	59	GW7EVG	66
29	G1POS/P	684	60	MOBHE/P	64
30	2COGZI/P	675	61	MOBUW	14
31	G3MAE/P	585	62	GM70KX	4
			63	G6YYU/P	9

Leading Stations In Each Locator Square

Square	Name	Callsign	No. entrants In square	
1063	Pat Molloy & Gareth Martin	EISIF/P	1	
1070	John S. Rule	GOJVR	3	
1073	Roland Jeffery	2COGZI/P	1	
1074	Peter Lowrie	GI7JYK/P	1	
1075	Ayr Amateur Radio Group	GM0AYR/P	2	
1080	Axe Vale ARC	G7AXE/P	5	
1081	Bristol Contest Group	MW1BCG/P	4	
1082	North Wales Wafflers CG	GWONWR/P	5	
1083	Dave Hewitt	2C8ZRE/P	8	
1084	Christopher Richmond.	GOTOO/P	3	
1085	David Dodds	GM4WLL/P	2	
1090	Peter Thompson.	GSDDY/P	2	
1091	Tony Crake	GOOVAP	3	
1092	Midland Satellite Net	M1ASE/P	4	
1093	Oldham Radio Club	GIORC/P	8	
1094	The JDP and JGE Jazz Men	GIJDP/P	2	
J001	Crowborough & District ARS	GOCRW/P	6	
J002	Roy Smith	GORRC	3	
JO10	Dirk Everaet	ON1AEE	1	

Leading Stations Using A Single Antenna

Pos	Name	Callsign	Antenna
4	Dave Hewitt	2C8ZRE/P	7-ele ZL-special
6	Rochdale & District ARS	GOROC/P	14-ele Parabeam
7	Tony Crake	GOOVAP	Tonna 17-ele yagi
8	Peter Lowrie	GI7JYK/P	Tonna 13-ele yagi
9	Colin, Alan & Jo	G6FQZ/P	19-ele yagi
10	Bromsgrove & District ARC	G3VGG/P	8-ele guad
11	Charlie & Sue Jordan	GW0PZO/P	5-ele guad
12	David Dodds	GM4WLL/P	Jaybeam 8/8 slot-fed yagi
14	North-East ex-Pats	GOHDV/P	12-ele ZL-special
15	Macclesfield & District RS	GX4MWS/P	Jaybeam 10-ele yagi

Leading Multi-Operator Stations

Pos	Name	Call	Soors	050	Squ	Loc	Ant	a.s.l.(m)	TX/RX
1	Bristol Contest Group	MW1BCG/P	12169	283	43	1081	4x5Y	800	IC275
2	North Wales Waffiers CG	GWONWR/P	5539	191	29	1082	2x17Y	560	FT736R
3	Oldham Radio Club	GIORC/P	3738	178	21	1093	2x9Y	660	FT290R
6	Rochdale & District ARS	GOROC/P	2750	125	22	1083	14Y	410	FT290R
9	Colin, Alan & Jo	GGFQZ/P	1827	87	21	1091	197	290	FT7368
10	Bromsgrove & Disirict ARC	G3VGG/P	1598	94	17	1082	80	195	FT746
11	Charlie & Sue Jordan	GWOPZO/P	1568	112	14	1083	50	295	FT290R
14	North-East ex-Pats	GOHDV/P	1235	95	13	1093	12Z	300	FT847
15	Macclesfield & District RS	GX4MWS/P	1184	74	16	1083	107	410	FT290R
17	The JDP and JGE Jazz Men	G1JDP/P	990	66	15	1094	174	190	TR9130

Leading Single Operator Stations

Pos	Name	Call	Score	050	Squ	Loč	Ant	a.s.l.(m)	TX/RX
'4	Dave Hewitt	2C8ZRE/P	3220-	161	20	1083	72	275	TR751E
5	Mike Baguley	2C71,00/P	2860	143	20	1082	-2x9Y	360	1C275E
7	Tony Creixe	GOOVAVP	2016	96	21	1091	174	295	TR751E
8	Peter Lowne	GI7JYK/P	1840	92	20	1074	137	300	FT290R
12	David Dodds	GM4WLL/P	1440	80	18	1085	8/8Y	365	TR9130
13	Christopher Richmond	GOTOO/P	1280	80	16	1084	2×72	130	IC7061
16	Peter Thompson	G8DDY/P	994	71	14	1090	TOY	240	FT221R
21	West Kent ARS	GTWKS/P	798	57	14	J001	137	130	FT290R
24	J.D Rushton	GOWZLIP	735	49	15	1083	34	300	FT290R
27	John Dudderidge	G4NVM/P	700	50	14	J001	13Y	110	FTV707

Leading Stations

Overall Winners	Bristol Contest Group	MW1BCG/P	
Runners Up	North Wales Wafflers	GWONWR/P	
Leading Single Operator	Dave Hewitt	2C8ZRE/P	
Runner-up Single Op.	Mike Baguley	2C7LOD/P	
Leading Fixed Station	Paul Baxter	G4ZVN	
Leading English Station	Oldham Radio Club	G10RC/P	
Leading Weish Station	Bristol Contest Group	MW1BCG/P	
Leading Scottish Station	David Dodds	GM4WLL/P	
Leading N. Ireland Station	Peter Lowrie	GI7JYK/P	
Leading Eire Station	Pat Molloy & Gareth Martin	EISIF/P	

Just a reminder that the 18th *PW* 144MHz QRP Contest will take place on **Sunday** 18th June 2000.

(WEST MIDLANDS) 42 BROOK LANE **TEL SALES & SERVICE: 01922 414796 GREAT WYRLEY, WALSALL** FAX: 01922 417829 WEST MIDLANDS WS6 6BO MOBILE TEL: 0850 099244 WE ARE 5 MINS AWAY FROM J11 M6 Main dealers for Alinco, Icom, Yaesu & Kenwood Manufacturers warranty on all new equipment **ICOM KENWOOD** ALINCO YAESU N STOCK STOCK TELEPHONE SALES ON: **FT-920AF TS-870** DX-70TH HF +6M £599 HF & 6m built-in tuner Still the only true DSP IC-706G with FM & FREE AM/FM radio with TX,EQ N/R. Filter. £1199 £1499 HF 6m, 2m, 70cm £999 STOCK DR-MO6 6M MOBILE 20W £215 FT-1000MP AC **TS-570DG** IC-746 Dual Receiver. Digital Dedicated HF mobile-100W Competition radio. HF, 6m, 2m 100W, 100W, base DSP with built-in £2199 tuner. £899 100W with tuner built in. £1395 **DR-140** FT-VX 1R 2M mobile 50W TH-G71E VHF/UHF £220 **Full 5 Watts** Handie. Micro small. £POA power. Wide band receive. **PCR 1000** £239 Computer driven receiver. **DR-430** Ask for Dave Mobile 70cm £220 (G1LBE) **Open Mon-Fri** IC-T8E FT-847 9.30 - 6.00pm. Triple bander. 5W The new mobile-TM-G707 output. base. DSP HF 2m-Sat 9.30 - 4.00pm The new mobile package Military spec. 70cm 50MHz. with features: High DJ-G5 £1499 WEB SITE visability display, 5-in-1 2M/70CM handie http://freespace.virgin.net/radio.world programme memory, £237 E-mail memory name function, multiscan facility & builtradio.workd@virgin.net in CTCSS, £299 V754 FT-100 HF 6m/2m/70cm extra **PRICE MATCH ICOM IC-R75** small mobile. Up to 5% extra discount may be available on Latest Icom receiver. 0-30 + Information to follow. 6m. Outstanding receive with selected items DSP. £629 There is NO CHARGE for WE STOCK ALL ACCESSORIES FOR THE MAIN BRANDS DISCOUNTED BY 10% using credit cards £106 Yaesu FT-847 options **Microphones - Icom** MANYITI amp MC-80 electret desk mic with pre-amp. 665 SM6 ohm, 8 pin, desk mic., ATAS-100 active tuning ant system £59 F724 SM8 1.3/600 ohm selectable, 8 pin MC-85 electret desk mic with pre-amp FC-20 automatic ant tuner F197 USED & compressor. £125 £100 MD-100 A8X desk top mic. desk mic £98 MC-90 desk mic for DSP transceivers_____£169 SM20 600ohm, 8 pin, deluxe YF-115C 455kHz/500Hz Collins Mechanical EQUIPMENT Speakers - Kenwood £108 filter . 689 desk mic SP-23 station loudspeaker for Speakers - Icom YF-1158 02 2.7kHZ SSB filter Collins **PX WELCOME** TS-450/690S/570D. £62 SP20 base station loudspeaker with audio Mechanical. FR9 SP-31 station loudspeaker for filter £125 We also stock all makes of **BEST PRICES** TS-850/8705 ... £74.50 SP21 base station loudspeaker... 665 antennas:- Cushcraft, Microphones - Kenwood SP-950 station loudspeaker for Diamond, Sirio, Watson, PAID! TS-950SDX £96 C-60A dual impedance desk mic internal pre-

Practical Wireless, November 1999

Pro-Am, etc.

26

<text><text><text><text><text>

FINANCE NOW AVAILABLE. PHONE DAVE FOR DETAILS!

JSED EQUIPMENT PRICE LIS

MAKE	MODEL	PRICE	KENWOOD	TS-530SD HF MINT BASE 240V	£295.00
DRAKE	SW8 RECIEVER WORLD BAND	£275.00	KENWOOD	TS-690SAT HF / 6M/ 50W	£699.00
ICOM	IC-271E 2M MULTI MODE	£375.00	KENWOOD	TS-690SAT TRANSCEIVER HF +50MHz	£725.00
ICOM	IC-275E 25W MULTI/MODE	£550.00	KENWOOD	TS-850 TRANSCEIVER 0-30MHz	£695.00
ICOM	IC-471E 70 WATT 70CM	£450.00	KENWOOD	TS-940S HF BASE 100W Inc 2 x CW Filters	£599.00
ICOM	IC-706 Mk1	£499.00	KENWOOD	TS-950SDX HF BASE DIGITAL 150W	£1,895.00
ICOM	IC-706MK 11 DSP TRANSCEIVER	£599.00	KENWOOD	R-5000 HF 0-30	£550.00
ICOM	IC-725 HF/FM	£425.00	MFJ	784B DSP FILTER	£140.00
ICOM	IC-725 TRANSCEIVER PLUS FM	£450.00	REALISTIC	DX-394 AS NEW HF	£90.00
ICOM	IC-726 HF / 6M/ MULTI MODE	£500.00	UNIVERSAL	M-8000 TERMINAL	£500.00
ICOM	IC-735 HF 'MINT'	£450.00	YAESU	FC-102 ATU	£120.00
ICOM	IC-735 TRANSCEIVER	£450.00	YAESU	FC-707 ATU	£95.00
ICOM	IC-737 BASE TRANS, INC TUNER 0-30MHz	£600.00	YAESU	FC-757 AUTO ATU	£175.00
ICOM	IC-751 HF 0-30MHz 100W	£400.00	YAESU	FRG 8800 INCLUDING CONVERTER	£295.00
ICOM	IC-765 HF Base Station 0-30MHz	£995.00	YAESU	FRG-100 MINT CONDITION WITH PSU	£350.00
ICOM	IC-775 DSP 200W MAINS HF	£1,799.00	YAESU	FRG-100 FM KEY PAD	£350.00
ICOM	IC-T8E 2 m 70m & 6m HANDIE	£230.00	YAESU	FRG-7700 FOR 7700	£250.00
ICOM	IC-X21ET DUAL BANDER 23/70CM HANDIE	£225.00	YAESU	FT 290R 2m Multi Mode	£195.00
ICOM	R-7000 25MHz/ 2GHz	£500.00	YAESU	FT 890 HF Gen "as new"	£600.00
ICOM	R-7000 INCLUDING REMOTE	£550,00	YAESU	FT-10 HANDIE 2M	£100.00
ICOM	SP-20 SPEAKER	£90.00	YAESU	FT-100 LATEST HF/6M/2M/70CM	£899.00
JRC	NRD-135 HF-GENERAL DC	£499.00	YAESU	FT-1000MP AC	£1,500.00
JRC	NRD-245 HF/6M 150W MAINS	£1,599.00	YAESU	FT-1000MP AC	£1,599.00
KANTRONICS	KAM PLUS TNC	£220.00	YAESU	FT-11 2M HANDIE	£140.00
KENWOOD	AT-230 ATU 0-30MHz	£140.00	YAESU	FT-11 HANDIE 2M	£100.00
KENWOOD	PS-33 Power Supply	£120.00	YAESU	FT-290R11 2M MULTI MODE	£275.00
KENWOOD	PS-52 22AMP PSU 870 EXT	£195.00	YAESU	FT-3000M 2 METER 70W	£200.00
KENWOOD	R-5000 INCLUDING CONVERTER ALL FILTE		YAESU	FT-51R DUAL BAND HANDIE	£249.00
KENWOOD	SP-31 SPEAKER	£50.00	YAESU	FT-690 6M MULTI MODE	£295.00
KENWOOD	TH-G71 LATEST DUAL BAND HANDIE	£200.00	YAESU	FT-707 100W HF	£250.00
KENWOOD	TL-922 AMP MINT LATE MODEL	£1,100.00	YAESU	FT-747 TRANSCEIVER	£350.00
KENWOOD	TM-255E 2M MULTI MODE	£500.00	YAESU	FT-757 GXMK1 TRANSCEIVER	£400.00
KENWOOD	TR-751 MULTI MODE 2M	£325.00	YAESU	FT-8100R DUAL BANDER	£250.00
KENWOOD	TS-140S HF/0-30MHz TRANSCEIVER	£400.00	YAESU	FT-840 0-30MHz TRANSCEIVER	£495.00
KENWOOD	TS-430 HF 0-30MHz 100W	£350.00	YAESU	FT-847 HF/6M/2M/70CM	£1,099.00
KENWOOD	TS-440 SAT TRANSCEIVER	£525.00	YAESU	FT-920 AF TRANSCEIVER	£999,00



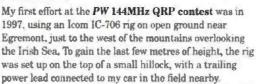
Phil Davies MOAYB describes how he took part in the 1997 and 1998 PW 144MHz **ORP** Contest in the Lake District. He describes equipment and antennas used as well as a list of safety points which you might like to consider if you would like to take part in **ORP** in the lakes - or wherever!

t's wonderful living at the edge of the Lake District all this mountain scenery which other people pay to come here and see. One problem with mountain scenery, however, is that it tends to block v.h.f. signals.

Looking at a map, the mountain range is (very) roughly circular. It represents the core of a geological 'dome' structure about 60km across, lying south of the Scottish Southern Uplands across the Solway, between the Pennines in the east and the Irish Sea in the west.

While you can easily transmit 'outwards' from around the edge of the mountain range, it's another matter to communicate across the ridges and peaks in the middle!

First Effort



The site, at an elevation of over 100m, had the benefit of a clear take-off south (to North Wales), west (to the Isle of Man and Ireland) and north (to the south western part of Scotland).

On the other side of the coin, the mountains rising behind made it difficult to make contacts with any station in the eastern half of the compass. Using a newly acquired Tonna 9 element portable Yagi (see **Fig. 1**), I made 495 points (49th position), a reasonable first effort at a contest.

Encouraged, I bought a second hand Yaesu FT-290 MkII (See Fig. 2), apparently known in some circles as the Electric Handbag (sorry, Yaesu). This is a popular 2.5W portable rig, having the benefit of an internal power pack holding rechargeable NiCad cells.

The next effort at a contest was a disaster. In summer 1997, I carried the Yaesu and the Yagi to the top of Black Combe for one of the series of RSGB 'Backpackers' contests. Located at the south western corner of the Lake District, and at 600m, Black Combe is a promising take off point for the south and west.

Unfortunately, because of a problem with the charger, the new batteries, despite showing working voltage, hadn't been fully charged. They died within a few minutes of pre-contest listening and I had to pack up and trudge back down the mountain without making a single QSO.

Lesson number one, was learned the hard way! I've now learned to charge and gain



Phil Davies M0AYB joins in many contests, operating from mountain tops!

confidence in new NiCad batteries in general use before recharging them and relying on them in a remote spot.

Another high Lake District peak, with a proven track record in v.h.f. contests and good take off towards the south, is Coniston Old Man, at 801m. This is generally occupied by other stations and, after the Black Combe debacle, for my 1998 contesting I sought another high location.

After much study of Ordnance Survey maps and some field trials with a handheld transceiver, I decided to try Skiddaw, locator IO84KP. From the top of Skiddaw (see Fig. 3), at 931m, there would still be mountains between my station and almost all the others in the contest, but it has the advantage of being the highest point in the northern part of the range.

Morning Of The Contest

On the morning of the contest, it was dry, but the cloudbase sat at around 500m, half way up the mountain. I had an early

start, allowing two hours to walk from the car park (at 290m) up the main walker's route to the peak about 5km away. I made it to the top at the contest start time, but encountered increasingly violent weather en route: fine spray within the clouds, and strong wind whipping across the peak, making it quite difficult to walk.

I had a choice - locate myself on the highest point, where take off would be slightly impeded by a rocky ridge to the south, or on the south edge of the ridge, with better take off south, but less elevation and impeded to the north. I chose the highest point.

Having got to the top, I ducked for cover behind a small drystone windbreak wall and contemplated the next move. Even in the lee of the wall it was chilly - lesson number two (fortunately well known by me) is to have plenty of warin and weatherproof clothing for such trips.

Fig. 1: The Tonna F9FT 9-element portable antenna which Phil uses for 144MHz



Practical Wireless, November 1999



Fig. 2: Phil MOAYB uses a Yeesu FT-290 Mkll 2.5W portable transceiver for his portable contesting.

Rather than try to put up the Yagi in the strong wind, I switched on the rig using the 'rubber duck' antenna and made an opening contact with G8ZTT/P, who was also being buffeted on top of Coniston Old Man at the southern edge of the range. The 'rubber duck' would not be much use for the contest, so I decided to try the Yagi, using only two of the three boom sections to cut down wind resistance.

The mast (a telescopic clothes line prop) was erected and guyed to heaps of boulders (using pieces of clothes line, to continue the laundry theme!). The truncated antenna was clamped onto the mast, but only raised to about two metres above the ground to reduce the risk of the whole arrangement being expensively blown away.

Back behind the stone windbreak, I started to make contest contacts. Although the directional character of the antenna was impaired by the lack of three elements, I seemed to be getting out reasonably well, and within a short time made contacts with England, Ireland, Scotland and Wales.

Cloud Clear

Although the cloud cleared away, the wind continued to be a problem all day, and, at times, it was shrieking past the antenna. The main operating problem was to keep the antenna pointing in the desired direction.

One station reported that I'd dropped down in QSB, but I had enough of a signal to be able to report that the problem was due to the beam swinging around in the gusts!

Eventually, I tied a length of washing line (of course) to the tip of the boom, and from the shelter of my windbreak, used this to stabilise the antenna and pull it round to positions within a limited arc. It was rather like adjusting the set of a sail.

During the morning, the fell walkers started arriving, some apparently dismayed that I'd laid claim to the least draughty spot on the summit. As a windswept ambassador for the hobby, several times I endured the ribaldry "... it's a rather extreme approach to picking up the World Cup score, isn't it on the telly"?

One eight year old came up to enquire if my antenna was indeed a Yagil His father, who had put him up to it, turned out to be an ex-army radio operator, so we had a chat about the demise of Morse, h.f. operating, wire antennas and so on, filling in a flat spot in the contest, I told them it was two thirds of a Yagi.

Another hiker took pity and plied me with hot coffee. Together with being hauled out to take record photographs of people on the summit using their own cameras and generally socialising, it was quite an eventful day, if not exactly competitive contesting.

The wind dropped slightly during the afternoon, enabling me to add the third section of the antenna and raise it to its maximum height, which is only about 2.5m (1 need a more ambitious mast, I think).

The majority of contacts had been made within the first

three hours of the contest, and by later in the day, things were getting quiet. I heard a weak Belgian station at one point, but couldn't make the contact. I was, however, pleased to make my single f.m. contest contact of the day on Channel 22 with enterprising GWOPZO/P. I had assumed that all the action would be on s.s.b. around 144.300MHz and was only scanning the f.m. channels around 145.500MHz to see what else was happening in the world.

I'm already studying the OS maps again, looking for the site that could put me into the big time next year. My 1998 contest result, was an improvement on 1997. I got as far as JOO1 (G1WKS/P, in Kent?) this time, diagonally in the opposite corner of England, so maybe I'll get across the Channel in 1999? Alright, I didn't make the highest score in 1998, but perhaps I the highest station!

had the highest station!

Out & About

If you are not familiar with being out and about on high mountains, consider the potential hazards before you embark on a remote portable operation. Here are some suggestions for controlling risk and having a safe and enjoyable day out:

1: Don't bite off more than you can chew. The radio and other equipment you will need will probably add up to a fairly heavy rucksack load. Experience transporting the equipment and

equipment and portable operating at a nearcivilisation or low-level location before committing yourself to a high altitude or remote contest site.

2: Be accompanied if possible. If you must operate

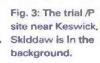
> alone, you will be safer at a location which is frequented by others, such as a popular walker's destination.

- 3: Recognise that, if mist descends, you will be disorientated. You need to be aware of your locations and options for 'escape routes' at all times. A proper map and compass should be carried on all but the smaller hills and you should know how to use them. A satellite navigator could be useful as well, although I haven't yet tried one.
- 4: Let someone responsible 'back at base' know where you are. They should have an agreed action plan to implement if you are late returning. You may have encountered a problem and be in need of assistance.
- 5: A mobile phone will work from many locations. If you've got one, take it for emergency backup.
- 6: You may be out in the weather for many hours (for example, 11 hours in the case of my Skiddaw event). The mountain tops are often much colder, windier and wetter than lowland or valley locations and you should have warm and weatherproof clothing with you, even in mid-summer. Good sun protection is advisable too, including a hat.
- 7: Use proper mountain footwear to avoid slipping and to protect your ankles from twisting.
- 8: Leave plenty of time for the whole event. Unless you plan to camp out, this includes walking off the mountain with daylight to spare.

9: Take plenty of food and drink.

10:Be prepared to quit early or turn back if the weather turns unfavourable. Get the antenna down and get yourself off the top at any sign of lightening. With all that in mind, I hope that you decide to have a go

at mountain top contesting - it has it's advantages!





In the second of his three part series on microwaves. **David Butler G4ASR** takes a look at some microwave activity and equipment including the klystron transceiver and the Gunn diode ... plus much more besides!

ast month, in the first part of my series on Microwaves, I took a look at the ten Amateur Radio microwave allocations between 1.3 and 250GHz. I mentioned that the most popular of these in the UK are the 1.3GHz and 10GHz bands. These are often used for s.s.b. and f.m. telephony, c.w. telegraphy, wide band data and Amateur TV (ATV) communications,

The 2.3GHz band is also gaining in popularity primarily for receiving mode-S amateur satellite down-links. Development is also being carried out on the 24GHz and 47GHz bands by a small, yet growing, group of enthusiasts.

The middle bands of 3.4GHz and 5.7GHz, however, have been largely ignored by many microwave operators and the upper bands of 75GHz, 142GHz and 248GHz are virtually unattainable to most, if not all, Radio Amateurs.

Also in Part One, I took a look at the difference between portable and fixed station operation and explained how different propagation modes provided the mechanism to contact other operators many hundreds of kilometres away. The increasing use of amateur satellite and moonbounce communications has also given the super high frequency (s.h.f.) enthusiast the opportunity to make world-wide contacts.

This time around I want to take a look at the development of Amateur Radio microwave equipment in the UK. I'm doing this so that you will have a clear idea of the two basic types of microwave constructional techniques.

Microwave Activity

Amateur Radio microwave activity in the UK started nearly 50 years ago in January 1950 when the first recorded two-way contact on the 10GHz band took place. The contact between G3LZ and G3BAK (now VK5ZO) across the Manchester Ship Canal was over a path of less than 3km. The equipment used consisted of a low power klystron (a microwave valve) transmitter/receiver arrangement, feeding a small parabolic reflector.

The 10GHz band was virtually the only microwave band that experimenters could use at that time. The release of government surplus radar equipment, which operated at 3cm wavelengths, provided an abundant source of waveguide components.

Waveguide consists of a hollow pipe (often rectangular but it can be round) usually made of brass or copper. It's used to carry s.h.f. signals from one part of a system to another just like you do with coaxial cable. However, unless coaxial cable is very specialised and specifically designed for microwave frequencies, it will be very, very lossy.

On the other hand, waveguide is relatively low loss, usually one or two orders of magnitude lower than coaxial cable when used at the same frequency. Waveguide differs from cable in that the crosssection of the guide is related to the frequency in use. Therefore, the size of waveguide must be selected for the particular band in use. Because of this, waveguide is impractical for use on lower frequencies such as the 1.3GHz and 2.3GHz bands.

Another aspect of using waveguide is that, due to its physical size, components can be built inside it or around it. These components include frequency sources, mixers, filters, directional couplers, screw tuners, attenuators, wavemeters, in fact everything you would find in a transmitter/receiver system. Individual waveguide components containing these items are then bolted together to form a complete r.f. system.

The Klystron Transceiver

For 25 years or so, the klystron transceiver was the only practical method of getting onto the microwave bands. The most popular klystron during this period was the 723A/B which was configured as an oscillator producing an output of around 30mW.

The reflex klystrons, such as the 723A/B were designed to work between 8.5 to 9.6GHz but enterprising amateurs found a way of adjusting the device to enable it to work around 10.1GHz. The 723A/B, similar in appearance to a small metal octal valve (i.e. metal covered having an 8-pin base), was often used as the frequency source for both the



Dave Hall G8VZT operating 'portable' on the 10GHz band.

transmitter and the local oscillator (l.o.) for the receiver.

On receive, a simple diode (such as a 1N23E) was configured as a mixer picking up the receive signal with no pre-amplification. Full duplex (that is simultaneous transmit and receive) contacts using frequency modulation (f.m.) in occupied bandwidths of 200kHz were the order of the day.

A similar arrangement using a 726A klystron could also be used on the 3.4GHz band. Unfortunately, this type of equipment consisted of a large amount of microwave 'plumbing' which was rather bulky. You needed a waterproof and windproof enclosure for the klystron and a whole bundle of other waveguide based components such as a directional coupler, mixer mount, wavemeter and changeover relay.

The klystron valve also required a power supply unit (p.s.u.) with outputs of 6V, +400V and -150V. All this to produce a low-power, wide band f.m. transceiver that was generally unstable and definitely very insensitive. Little wonder that ittended to deter many operators from trying microwaves. But those that did had great fun in proving that they could work some reasonable distances with equipment that could almost be likened to microwave crystal sets!

The Gunn Diode

In the mid-1970s a solid-state device called the Gunn diode appeared on the surplus market which effectively brought to a halt the use of cumbersome reflex klystron transceivers. Although the output power levels are comparable to the 723A/B klystron, the Gunn device only requires a simple p.s.u. of around 10V at 150mA.

The frequency drift from switch-on with a Gunn diode is relatively small (but only suitable for wide band operation) and it can be tuned up to 500MHz by a single knob control. Like the klystron predecessor, the Gunn diode is easily modulated to produce wide band f.m. of a very acceptable quality.

The Gunn source is both a transmitter and a receiver at the same time just like the old klystron duplex system. The Gunn diode is placed inside a piece of suitably-dimensioned waveguide operating as a free-running cavity oscillator. It transmits the microwave energy out of the waveguide into a small (horn) antenna.

The system also receives at the same time by using the same Gunn source as a local oscillator and mixing it with the incoming receive signal from the other station. This is used to produce an intermediate frequency (i.f.) determined by how far apart each Gunn frequency is separated from the other Gunn frequency. For example, if one station operates on 10.100GHz and the other station operates on 10.200GHz then the i.f. frequency for both stations is the difference which, in this case, is 100MHz.

The receiver is still insensitive because it uses nothing more than a mixer diode mounted inside the waveguide. However, some advances have been made to low-noise i.f. pre-amplification and a standard f.m. portable radio (or scanner) operating at 100MHz is often used as a simple tunable i.f. stage, detector and audio amplifier.

Using small parabolic antennas (such as the 460mm PW dish), many operators would go out portable from the hill tops to make wide band f.m. contacts up and down the UK. In August 1976 a new world record was created when G4BRS/P (The Barry Radio Society) operating from Cornwall contacted GM3OXX/P in south-west Scotland over a path of



521km. They were using simple 10mW Gunn transceivers to small dishes 600mm and 750mm In diameter. The signals were exchanged directly on the 10GHz band and were some 45dB above the noise 'floor' - very strong indeed.

For over 25 years all microwave contacts were conducted using wide band f.m. systems. However in the late 1970s a small group of UK amateurs started developing more complex narrow band systems for use on the 10GHz band. Narrow band in this context means modulation modes with bandwidths of 3kHz or less, nowadays taken to mean s.s.b. or c.w.

There are a number of reasons why the group went to all the effort of doing this. Primarily this was becuase the use of a very stable transmitter and receiver allows the receiver bandwidth to be reduced considerably improving the carrier/noise ratio. For example, by going from a 200kHz bandwidth to 200Hz you get (10log200/0.2) a 30dB increase.

In practice, a narrow band system will give much better receiver performance and you can run much less transmit power than the equivalent wide band system. Of course, nowadays, more power and more sensitive 10GHz receivers give even greater system performance.

Narrow Band Systems

The original narrow band systems consisted of a crystal-controlled v.h.f. oscillator running a few watts output driving a chain of varactor diode multipliers. This provided a stable c.w. or n.b.f.m. transmitter with an output power of a few milliwatts. The receivers still used simple diode mixers as there were no transistor devices available at that time that would work as pre-amplifiers or mixers on the 10GHz band.

One microwave enthusiast Mike Walters G3JVL. went one better and developed a waveguide based transverter system that translated a 144MHz c.w. or s.s.b. signal up to 10.368MHz, the narrow band section of the 10GHz band. However, the unit still lacked any form of receive amplification and the output power was often less than 1mW.

It was in the early 1980s that a step jump was made in the development of Amateur Radio microwave equipment. One of the reasons for this was the availability of transistors and other components designed to work at frequencies up to 12GHz. This was a spin-off from new technologies such as satellite television and terrestrial microwave communications.

Microwave Sub-Systems

Two amateurs, Sam Jewell G4DDK and Charlie Suckling G3WDG were instrumental in the late 1980s for the development of state-of-the-art microwave sub-systems. Sam had designed various high stability oscillator sources for use at frequencies up to 2.5GHz and Charlie used these as an integral Fig. 1: The G3WDG/G4DDK 10GHz transverter kit. "If you want the ultimate in system performance to work terrestrial or satellite DX, then you will need to consider building (or buying) a narrow band coaxial-based system".

part of a solid-state narrow band transverter he had designed for the 10GHz band.

The photograph, Fig. 1, shows a typical G3WDG/G4DDK kit system. Transmit power levels of 100mW and receiver noise figures of 2dB were now being achieved. The point to note here, is that these modern designs use no waveguide whatsoever. Everything is constructed on a printed circuit board of a suitable dielectric material and uses small coaxial SMA connectors with 0.141 inch semi-rigid cable for module interconnectivity as shown in the photograph, Fig. 2.

The only place you may find anything resembling waveguide is associated with the antenna. Narrow band techniques really are plug-n-play. Once it's working you don't need to touch it again, just apply 12V and away you go!

However, the downside to all this was that, virtually overnight, everyone stopped using their easily constructed wide band f.m. systems and committed themselves to the new but complicated technology.

Tremendous Growth

During the 1990s the tremendous growth in commercial satellite and microwave systems enabled Radio Amateurs to reap the benefits of new devices and surplus equipment. Satellite TV technology in particular has opened up another method of receiving signals on the 1.3GHz and 10GHz bands.

A low-noise block down-converter (l.n.b.) consisting of a feed horn, local oscillator source (a dielectric resonator called a d.r.o.), mixer and associated r.f. components can be easily modified to cover the 10GHz band. It's also possible to use the d.r.o. as a reasonably stable, low power transmitter in its own right.

The indoor set-top satellite receiver usually covers the 750-1900MHz band, providing a ready-made receiver for television, data or f.m. telephony modes on the 1.3GHz band. (I will provide more detail about this next month).

It's now also possible to buy 'off-the-shelf' systems, either ready made or in kit form, for all amateur bands from 1.3GHz through to 75GHz. The availability of low noise amplifiers, transverters, high power amplifiers, antennas and specialist feeder cables has revolutionised microwave construction.

Many stations now have a system capability which allows operation from home instead of going out portable on the hill tops. Noise figures of 1dB and solid-state powers of around 5W on the 10GHz band are now easily attainable.

Surplus travelling wave tube (t.w.t.) amplifiers have been available for a number of years enabling stations to run many tens of watts on this popular microwave band. Even moonbounce contacts have been made on the 10GHz band by a few UK stations and it doesn't stop there.

The 24GHz band has also seen a dramatic change from wide band to narrow band modes with the introduction of surplus equipment and commercial kits. The 47GHz band has seen a shift to narrow band operation although wide band systems still predominate.

On lower frequencies, surplus C-band satellite and terrestrial communication equipment is being pressed into service on the 3.4GHz and 5.7GHz bands. A number of stations have solid-state f.e.t. amplifiers on the latter band running 10W output and a few operators have been lucky enough to procure 100W units!

At the bottom end of the microwave spectrum, 1.3GHz and 2.3GHz, even more power is readily obtained nowadays from solid-state devices provided you have the money to pay for them. If you can't afford



Fig. 2: Microwave equipment can be built on a printed circuit board (p.c.b.).

solid-state power amplifiers then TV transmitting valves such as the YL1050 or YL1052 are available on the surplus market. These are coaxial tetrodes and various designs have been published for amplifiers running up to 1200W output on the 1.3GHz band.

As an aside, I will mention that the break-up of the former Soviet Union has provided opportunities for the ambitious builder of real high power amplifiers. Valves costing as little as £40, such as the GS35b triode, can produce 1.5kW output on frequencies up to 1GHz and the GS23b tetrode can deliver 2kW output on the 430MHz band!

If you want to get started on microwaves you need to decide which constructional technique, waveguide or coaxial, is best suited to what you want to achieve.

For simplicity, a wide band waveguide-based system using a Gunn source has much to commend itself. It's inexpensive, easy to get going and will provide you with much hill top fun. You can also use it for data, telephony or TV links on a point-to-point basis.

The same wide band modes can also be achieved by modifying surplus satellite TV equipment, although this does restrict operation to either the 10GHz or 1.3GHz bands.

If you want the ultimate in system performance to work terrestrial or satellite DX, then you will need to consider building (or buying) a narrow band coaxialbased system. They're much more expensive and complicated but the performance is infinitely better than anything else available today.

Next Month

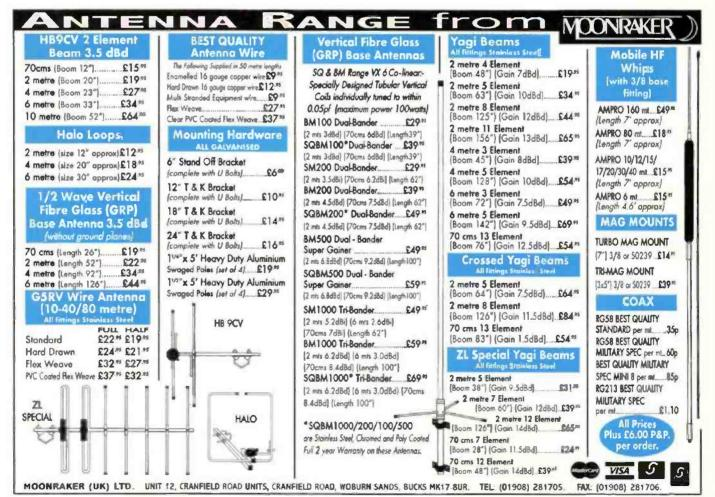
Next month I'll take a look at each microwave band in turn and explain the various options

you have for the different transmission modes. I'll also be giving you details of where to obtain specialist components, what kits are available and where to find that elusive surplus equipment.

In the meantime, if you have any questions relating to microwave construction please feel free to contact me. My details are shown in the 'VHF Report' column towards the back end of this magazine.

73 From David G4ASR





This month's project has led the Rev. George **Dobbs G3RJV** to change frequency from r.f. to a.f. as he describes an interesting 'tone detector' idea. Ideal to help you get on frequency during that c.w. QSO, after (of course!) the usnal appropriate quotation!

here's no doubt that the human ear favours the pitch of certain notes. If you go to a concert hall, before the concert begins you'll notice that the musicians of the orchestra adjust their instruments to a note played usually by the Principal Obce

The musicians are tuning their instruments to 440Hz, which is referred to as 'standard pitch'. This frequency was accepted by most of the Western nations at an international conference in 1939.

The earliest music written in notation was plain chant' and

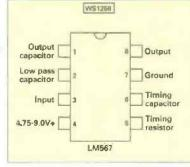
Gregorian Chant has become popular again with those who like relaxing music. In this music the cantor's starting note is usually standard pitch A (440Hz) or the C above (512Hz). There's certainly something that seems to please the human ear in the 400-500Hz range.

Unfortunate Product?

It's has perhaps been an unfortunate product of convenience that's led to 800Hz becoming the usual 'accepted' pitch for c.w. Morse reception. However, things can change!

Some time ago, that stalwart of the G-QRP Club Gus Taylor G8PG, did some research on using a lower pitch for receiving c.w. Not surprisingly he found that a pitch in the order of 400 to 500Hz appeared to be more comfortable for most experienced c.w. operators. An added bonus discovered by Gus was that the lower pitch allowed better discrimination between adjacent signals on the band.

In the days when I operated a separate transmitter and receiver and my receiver had a beat frequency oscillator (b.f.o.) pitch control, l.often



(Lines written in Early Spring)

"I heard a thousand blended notes

while in a grove I sate reclined"

This month's project - an unusual circuit using an integrated circuit and light emitting diode to help you get 'in tune' with the right 'note' on c.w.

William Wordsworth,

Fig. 1: The pin-out diagram of the LM567 I.c. used in this month's project (see text).

operator being able to judge that pitch, although in many cases the sidetone of the transceiver does give an 800Hz note on transmission which can be used as a guide.

So, if the station being received sounds at about the same pitch as the internal sidetone (on transmit) all is well. Even so, the whole process is rather subjective!

Visual Indication

Some years ago I recall seeing a circuit which gave a visual indication of a specific audio pitch. The circuit used an LM567 tone decoder chip and I remember this device very well.

In the days when our sister publication *Short Wave Magazine* was primarily an Amateur Radio title, they published a circuit of mine, which used the 567 to provide a c.w. filter. It was an odd circuit where the 567 filtered the receiver audio output and any signal at 800kHz triggered an audio oscillator.

So, with that approach in reality the listener heard the audio oscillator rather than the actual signal. The circuit described below is very similar except that it triggers a light emitting diode

However, it would seem that the commercial world has bequeathed us a tone of 800Hz for c.w. listening. Modern transceivers have a fixed off-set for c.w. reception and to 'zero beat' the transmission with the

used quite a low pitch to

listen to c.w. signals.

a fixed off-set for c.w. reception and to 'zero beat' the transmission with the other station, the operator has to adjust the pitch of that station to 800Hz. This technique should place the transmission on the same frequency as the desired station but relies on the

practical

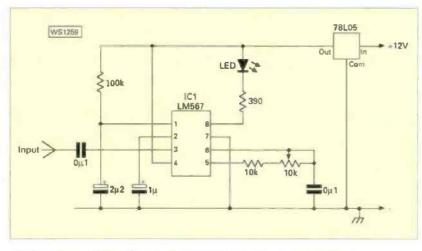


Fig. 2: Circuit of the audio frequency 'Tone Detector' project (see text).

(l.e.d.), which illuminates when the signal is at 800Hz. This shows that the received station is at the required pitch to zero beat with the transmitter.

Phase Locked Loop

The LM567 chip contains a phaselocked loop and the pin designations are shown in Fig. 1. When the input frequency matches the chip's internal chosen frequency, Pin 8 goes low. (The internal frequency of the chip is set by the timing resistor and timing capacitor at pins 5 and 6).

The 567 is capable of detecting any chosen frequency between 0.01Hz and 500kHz. The bandwidth of the tone detection is set by the low pass capacitor at pin 2.

A practical circuit for tone detection is shown in Fig. 2. This closely follows the manufacturer's application notes for the device. In this circuit the potentiometer and the

0.01µF capacitor at pin 6 set the internal frequency. This allows for adjustment either side of the desired 800Hz frequency. I guess that a pre-set potentiometer would be the ideal choice for this application. My prototype used a small shaft driven potentiometer for ease of testing the circuit.

The circuit in Fig. 2, shows a 1μ F capacitor used at pin 2 to determine the bandwidth of the circuit. This value gives a bandwidth of about 100Hz, which suited the application well. Increasing the

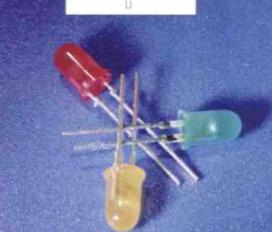


Fig. 3: You can use a colour of your own choice for the l.e.d. in the circuit ... but remember that the longer lead goes to the positive (+) supply).

"The circuit described below ... triggers a light emitting diode (l.e.d.), which illuminates when the signal is at 800Hz. This shows that the received station is at the required pitch to zero beat with the transmitter".

works with a voltage in the range 4.75 to 9V. As I imagine most applications of the circuit will be used with a transceiver that has a 12V power supply, I added a three pin integrated circuit voltage regulator.

As I've a lot of 7805 voltage regulators that give an output of 5V and can handle up to 1A of current. The voltage is ideal but the current capability is rather over-kill. A more sensible regulator chip would be the 78L05 that can handle a current of 100mA.

However, you can use whatever regulator you have to hand. Any other regulated voltage, within the allowable range of the chip, would require a different series resistor for driving the l.e.d.

Driven From The Top

The circuit works well being driven from the top of the audio gain control in most

transceivers. Again, this is open to experimentation and other places in the audio chain of the transceiver could be tried.

The 0.1μ F capacitor on the input isolates the circuit from the transceiver audio stage d.c. supplies. Set up the frequency of the chip by 'ear' using a received tone on the transceiver or use an audio signal generator if one is available.

A refinement might be to build two of the circuits and set the internal frequencies a few tens of Hertz apart. The two l.e.d.s lighting would then mark the

required pitch. This may be easier to use than hitting the exact frequency to light up the Le.d. on a single circuit.

So, here's another 'illuminating' little circuit to try - have fun!

like to experiment with this value).

value to 2.2µF would reduce the bandwidth to

around 70Hz. (The individual constructor might

The detected tone drives the l.e.d. which

illuminates when pin 8 goes low. An LM567 chip

Top Class Performance - Budget Prices! The ADIAR-147 144MHz FM Transcei

Rob Mannion **G3XFD** reports on two interesting 144MHz transceivers the latest of which. the AR-147, incorporates 'Air Band' receive. He thinks they provide "Top class performance at budget prices".

arly on this year, just before my holiday in Ireland, I was able to borrow a budget-priced transceiver - the Taiwanese manufactured ADI AR-146 to take with me as I was expecting to have a great number of QSOs during my visit using my new callsign EI5IW. I wasn't to be disappointed, either by the number of QSOs with friends, or the performance of the transceiver!

To go with the original transceiver I'd also borrowed a replacement for my own antenna - which had been stolen from the roof of my car when (would you believe it) I'd been attending

my local hospital as an out-patient! The replacement antenna was the beautifully made and extremely robust Comet SB15 Triband and it too performed beautifully. which was kindly provided by Nevada in Portsmouth.

I'm writing this report on the earlier AR-146 transceiver model and the new one (the ADI AR-147). which comes fitted with 'Air Band' receive because I know that

of the earlier rigs available

Hidden Under A Bushel

The ADI range of equipment really does seem to be 'hidden under a bushel' when it comes to publicity and availability. As you'll realise from my report, although we don't know a lot about the manufacturers (the ADI




Fig. 1: Close-up photographs of the ADR microphones, clearly illustrating the complex functions provided (see text for comments on repeater working). The newer AR-147 microphone (left) is provided with a ferrite sleeve.

Communications Corporation) the performance is in the Top Class' range and they really do provide excellent performance at budgetprices ..., despite the two problems which I discovered on the transceivers.

The receive side of both the earlier AR-146 and the newer AR-147. are based around dual conversion superhets with the standard intermediate frequencies of 10.7MHz and 455kHz. The audio output is quoted as being 2W into an 8Ω load.

Transmitter output on

both 144MHz transceivers is a maximum 50W on n.b.f.m. It's capable of being switched down from the 50W to approximately 25 and thence to 7W

Cooling for the transceiver is provided by natural convection from the extensive heat-sinking fins on the rear. They do their work very well too!

What's On Offer?

So, what's on offer with the transceiver? What does it feel like to use? Well, in presentation it's very small and

compact and measures 140 × 40 x 166mm, with almost half of the physical dimensions being taken up by the heat-sinking. The internally mounted loudspeaker is located under the top side of the casing.

Designed around a small. neat and 'non fussy' control panel (with main controls incorporating illumination) the transceivers are dominated by the back-lit, pale yellow coloured liquid crystal display (l.c.d.), screen. This, although it works well, can prove difficult to read in bright sunlight and some of the annunciators can be difficult to read

The front panel controls are all neatly placed, easy to use and, even with my larger fingers, caused no problems

during the long periods I had both transceivers on test. The fist-held microphones are also relatively easy to use. However, the microphones are also the source of the second of the only two problems I discovered with the transceivers (see comments under the heading 'My Opinion').

As you'll be able to see from the photograph, Fig. 1., the microphone has a host of controls - including the 'tone burst' for repeater working. It requires some dexterity in use!

Manual & Controls

The supplied manual is well written and readable, although some of the diagrams (referred to in the manual's text) are not as clear as they could be. However, the 46-page booklet is very comprehensive. Incidentally, the manufacturers mention that the same manual covers the 430MHz version, the AR-447. So, apart from a higher frequency coverage and lower transmitter output you can assume it's basically the same transceiver.

I'll list the main controls and most important functions and facilities because to list everything that's available will take up too much space! To start, it's important to realise that the newer AR-147 comes 'ready to go' with CTCSS functions, especially useful as more repeaters in the British Isles are being so equipped.

Front panel controls include: PWR (power) switch,



The new ADI AR-147 transceiver (top) and older ARthere will still be many 146 (bottom). The AR-147 covers 144MHz and provides 'receive only' on the 'Air Band'.

review

MANNION G3XFD DISCOVERS REAL VALUE FOR MONEY!

Tuning control (this is used - to select transmit/receiver frequency, MHz step, memory channel, frequency step available in 5, 10, 12.5, 15, 20, 25 and 50kHz steps, scan direction, tone frequency And other facilities).

Next come the VOLume control, SQuelch, LOW/DIM control (LOW is used for setting power output levels, DIM is for l.c.d. illumination setting). The VFO/M key is used for the v.f.o. and memory selection, MHz/LOCK control, is for tuning rate and DTMF setting (if installed). The CALL key is for 'call channel' function and multi purpose us. The SHIFT/REV button is for selecting offset features, while the REV function reverses transmit/receive frequencies during repeater operations along with other facilities.

Pressing the TONE/DUAL key is used for selecting sub-audible tone signalling modes and the required frequencies of the tones. The DUAL function allows you to 'watch' two different frequencies. This includes: Listening on the dial frequency under M1, listening on the dial frequency and one memory, listening on the dial frequency and a memory frequency under scanning.

There are also 81 memories available. The data that can be stored includes: Receive frequency, transmit offset frequency, transmit offset direction (high or low), repeater access tone, CTCSS tone frequency, DCS code/polarity, continuous squelch code, CTCSS/DCS status, pager/con. squelch status, auto-repeater mode stays, DTMF transmit speed, DTMF transmit delay time. (Although not all apply here in Europe as yet).

On The Air

In reality most of us want to know "just how did it work when on the air" when it comes to making a decision to buy a particular transceiver. Well, in answer to that often asked question I've got to say that both the AR-146 and later 147 worked impeccably for many hours over months of use

Additionally, the transceivers were also reported to have very good audio reports on transmit - even though I'd initially found that I'd been talking (with my well known loud voice) too closely into the AR-146's microphone. On receive I must say that the AR-146 and '147 also proved remarkably sensitive and selective, coping extremely well with other transmissions close by both in frequency and physical terms when I was 'on air' from my car at the Longleat rally in July where I had much competition on. adjacent channels!

As I tend to talk too much and brovity is not my style on air - the generous heat-sinking was put to the test in some QSOs! With the transceivers (not at the same time!) mounted in the front passenger's foot well in my car I was able to judge just how hot the aluminium fins on the heat-sink got. However, they proved their worth and very quickly dissipated the heat when I operated the rig at maximum r.f. output.

The sensitivity of the transceivers was really 'tried and tested' with some extreme range mobile-to-fixed QSOs I had with Liam EI7FE and other friends in Ireland. In particular I remember working Liam (through hilly terrain) at close on 120km under difficult conditions.

If you're keen on 'Air Band' listening the AR-147 is available with this option. All that has to be done to access the 118 to 135.995MHz band is to turn to VFO mode, press the MHz key for one second and it will display 'A' on the l.c.d. screen. Pressing the MHz key for longer than one second returns the receiver back to the amateur band.

Audio output is more than adequate for mobile use and the speaker - despite being a smaller unit copes very well. Audio distortion - often caused by poor mounting is not a problem on this rig due to the innovative 'threelegged' suspension collar (see Fig. 2). Very nifty!



My Opinion?

In summing up, my opinion it's important for me to stress just how good these 'budget priced' transceivers. are on air. Don't be put off by the lower prices - in this case, it really doesn't mean you're not going to get good equipment. On the contrary, they are good and very reliable.

The only complaints I have about both the older AR-146 and the newer AR-147 is that the main l.c.d. screen cannot cope with bright sunlight and the awkwardly placed repeater tone button on the microphone on both the AR-146 and 147. The former only requires the rig to be placed (as far as possible) out of direct sunlight so the audio output levels screen can be easily read. The latter can be overcome by

using a properly installed switching unit combined with a boom microphone for (legal) hands free' operation.

I think we may hear more from. ADI in the future and I'll look out for anything they offer for h.f. as it could be very interesting indeed

My thanks go to Waters & Stanton PLC of Spa House, 22 Main Road, Hockley, Essex SS5 4QS, Tel: (01702) 206835, FAX (01702) 205843 for the loan of the review transceivers. The older AR-146 is no longer available (except second-hand) but W&S can supply the AR-147 for £199.95 plus £6 P&P. PW Rob's Review Score: 8 out of 10

Fig. 2: Top view of the inside of the ADI AB-147 transceiver. The extensive (and efficient) heatsinking is clearly shown, along with the innovative 'three legged' loudspeaker mounting assembly which considerably reduces case vibration at higher (see text).

hΑ

Manufacturer's Specifications General:

Frequency range Transmit/receiv	ve 144-146MHz	
Receive only (Air band a.m.)	118 to 135 995MHz	
Mode	F3E (f.m.)	
Operating temperature	-20°C to 60°C (-4°F-1	40°F)
Power requirements	13 8Vd.c. ±15% (11.)	7 to 15.8V)
Ground	Negative	
Current drain	Transmit mode	Less than 12A
	Receive mode	Less than 600m
Receiver		
Circuitry	Dual conversion sup	erheterodyne
Intermediate		
Frequency 1st/2nd	10.7MHz/455kHz	
Sensitivity (12dB SINAD):	Less than 0.18µV	
Selectivity	70dB	
Squeich Sensitivity	Less than 0.1µV	
Transmitter:		
Output power	HI	Approx 50W
	Mid	Approx 25W
	Low	Approx 7W
Modulation.	Reactance	
Spurious radiation	< -80dB	
Maximum Inequency deviation.	-±5kHz	
Audio distortion		
(at 60% modulation)	<3% (300-3000Hz)	
Microphone impedance	500Ω	
Antenna impedance	50Ω.	
Frequency stability	<±10ppm	
Dimensions (w x h x d)		
projections included Weight	140 x 40 x166mm	
Audio output (10% distortion)	More than 2W (8Ω	loa d)
External Sneaker Impedance	80	



total of five ranges. The set has switched i.f. bandwidths offering 8, 3 and 1kHz and 200Hz settings. The beat frequency oscillator (b.f.o.) can be switched to provide a crystal calibrator function and the normally tunable local oscillator can also be crystal controlled for accurate 'spot frequency' operation.

I found that the receiver operated on the bands very nicely, although the tuning is a little 'tight' on the higher bands (but that's typical of this type of set). Stability after an initial warm up is good and the only problem experienced was with the gain difference using the automatic gain control (a.g.c.) On and Off setting, but this might have been a fault rather than a feature.

Czech Set

Another receiver I have been playing with for a few days is a Czech set marked R4-1, Fig. 2. This very nice receiver covers 1.5 to 12.5MHz in five bands, has a built-in S-meter, which also doubles as various other

It's Ben Nock G4BXD's turn 'on duty' in the shop again this month. And you may wonder ... is he wearing a Second World War Royal Navy uniform because there's a slight nautical flavour this month? ello once again and I hope you all enjoyed the various rallies and shows during the summer! Did you experience the odd effects to radio propagation during the eclipse? I know I did.

Do you not find that fate conspires against you sometimes? At a rally a few weeks ago I noticed a Royal Navy transmitter for sale. I looked over the set and pondered if I should buy it but as I had never seen its matching receiver offered at any rally (though I have seen one in a museum) I decided against it.

Guess what I saw at a rally a few weeks later? Yes, you're right ... it was the matching receiver. Of course I had to have it and now live in the hope of finding the transmitter being reoffered at another show somewhere!



Fig. 1: The Murphy h.f. receiver. Because the control knob lettering is white, it doesn't show up too well in the photograph against the light blue paint work.

Made By Murphy

The receiver, **Fig. 1**, was made by Murphy in the early 1960s and is very nice indeed. The example I have is in excellent condition and, after a full tune up, is performing very well although the homebrewed power supply unit (p.s.u.) that came with the set did need a bit of attention.

In use, the set needs a 150V regulated high tension (h.t.) supply for the oscillators. The homebrewed p.s.u. had a stabiliser incorporated but, with the incorrect value of dropper resistor fitted, the regulator was in fact not firing and thus not holding the h.t. line stable. A quick application of the soldering iron and a new resistor soon sorted the problem.

The set is designated CAS or AP100335. The matching transmitter is (apparently) a Type 618, the set has 13 valves and is a single conversion superhet.

With a tuning coverage of 60 to 550 kHz and 1.5 to 30 MHz the receiver covers the wide range this in a

options like allowing the different valve voltages to be measured. It even comes with a variable i.f. filter control which, at its widest, is suitable for amplitude modulation (a.m.) reception and, at its narrowest, ideal for c.w. reception.

High and low impedance antenna connections are provided together with high and low impedance audio outputs. Switched a.g.c., volume and r.f. gain controls and an antenna trimmer control all add to this receiver's features.

The power supply unit can run from 12V and uses a

rotary generator for

this purpose. When operating from the 'mains' the receiver employs a standard transformer type circuit.

The set has a crystal calibrator for accurate setting of the dial, the centre pointer of which is adjusted by a small screw slot to align it with 'zero beat'. Two pre-set positions can be locked into the dial on two spot frequencies.

In use, the set is very good. The ability to vary the i.f. bandwidth is ideal on the crowded bands and is very easy to use. The tuning, via the lower left knob (see picture, Fig. 2), is very positive with no backlash whatsoever.

Two Drakes

Now, how about the two receivers in Fig. 3, both from Drake in the USA? Both cover the Amateur Radio bands.

Although they're from the same well known 'stable', the two sets are separated by a few years. The receiver on the right is the older Drake 2-B, made around 1961 to 1965 and is a triple

vintage



Fig. 2: The R4-1 receiver, main tuning lower left, with headphone sockets bottom left and S-meter/voltmeter top right. (The p.s.u, plugs in at the rear).

conversion 10 valve superhet.

The set on the left is the Drake R-4C, made from around 1973 to 1979, again a triple conversion design, but this time incorporating six valves plus 15 transistors.

The 2-B receiver covers 500kHz segments from 3.5 through to 28MHz as standard with a spare five positions on the wavechange switch that could be used to install any 500kHz segment from 3 to 30 MHz.

A small modification allows 1.8MHz 'Top Band' to be fitted, as on my example. The main tuning dial has 1kHz divisions marked around the edge and tuning is quite good, but as it uses a cord drive, it's prone to slipping.

The intermediate frequency (i.f.) passbands of 3.6 or 2.1kHz and 500Hz are selectable as are diode or product detector demodulation, fast and slow a.g.c. and a noise limiter. A crystal calibrator could also be fitted as an option.

The R-4C receiver again covers the 3.5 to 28MHz bands as standard. However, it also has provision for a further 15 separate 500kHz segments to be fitted between 1.5 and 30MHz.

Usually, the R-4C usually came with only the s.s.b. filter fitted, the optional filters are mounted on the rear wall of the case so can easily be checked for their existence if purchasing a set. (The practice of making other filters an 'option' still seems prevalent today, even if you're spending thousands on a rig!).

The receiver has i.f. passband tuning, a variable notch filter and swichable a.g.c. speeds. Tuning is direct and very smooth, the R-4C as a whole is an exceptional set and a joy to play with.

Test Set

Although not often mentioned here when I write this column, I throw in the test set item, shown in Fig. 4, by way of a small change. The set in question, a BC-906D, is a Second World War vintage cavity wavemeter with a single valve amplifier,

The BC-906D was more or less the

standard frequency meter used to tune up the United States Air Corps. IFF (Identification Friend or Foe) sets (Mk III). The BC-906D was used in various test set combinations (my database says IE-13, 46, 48, 50 & 56) and (at least some cases) these test sets also included the BC-1066 Signal Generator.

Some information about BC-906D from the Surplus Schematics Handbook from CQ magazine of the 1960s says that: "The BC-906D is a frequency meter of the absorption type. Frequency range is 150 to 225MHz. The required

voltages are 1.5V for valve heater, a type 1S5 and 45V for the anode supply". (These were provided by batteries housed inside the case).

I fitted batteries and tried out this example and did notice a blip on the meter from my 144MHz transmitter but, in reality, I think the unit is now more of a display item than a

shack tool. My thanks go to William Donzelli and Bruno SM7HKM, for information on this test set

So that's all for now. I know it's over two months away but a happy Christmas and have a very good new year. As always, I can be contacted at: 62 Cobden St, Kidderminster, Worcestershire DY11 6RP, or E-mailed on G4BXD@compuserve.com Visit my Web pages at

http://ourworld.compuserve.com/homepages/ G4BXD/ PW

Fig. 3: The Drake 4C and 2B receivers, note the classic styling of the 4 series, something that many other sets lack.



Fig. 4: The BC-

906D Wavemeter

with calibration

chart housed in

the lid. A small

extendible whip

antenna plugged

into a socket on

case.

top of the meter's

Counting Up From The Millennium!

Most of us are somewhat tired of the various 'count downs' to the coming 'Millennium'. However, for the remaining part of 1999 Rob Mannion G3XFD is doing something quite different by 'counting up' from the Millennium! Rob is letting his imagination run wild with 'cuttings' of imaginary Amateur Radio 'news' item which (might) appear in the magazine in future years. They're intended to be thought provoking, sometimes controversial and interesting

but above all ... totally imaginary!

rom The Editor's virtual desk, March 2108: Before I leave to join the Interplanetary Amateur Radio Union's conference at the Intergalactic Communications Centre on Mars I've found just enough time to share with readers a remarkable discovery which furthers the knowledge reported in the Wessex Archaeology Report of January 2108, and published within a recent PW magazine-disk. Additionally, we have great pleasure in announcing that there's a definite link to PW dating back to the late 1990s!

However, I'll now pass the narrative over to **Professor Norman G**. Swann, who has the Chair of Electronic Industrial Archaeology in the University of Wessex, who has a quite remarkable story to tell.

Professor Swann tells us that: "It all began when I was called in by the Wessex Archaeological consultants to the remains of what was known as a

'house', near to the present community dome complex where I now live. In fact, I was called in because there's a long lost family connection in the area as my Great-Grandparents were believed to have lived in what was known as a 'Street' or 'road' in the days of the inefficient individual living modules referred to as 'homes' before everyone learned to live in energy-efficient Community Energy Limited Living Systems (CELLS).

"I was particularly interested following the find of what turned out to be very ancient electronic components, as reported in your own magazine-disk. My own hobby-interests are in the history of electron microscopy, particularly engineering at sub-visual levels and mainly medical microscopic capillary pumps, etc. This interest was inherited I think from my late Great-Grandfather, one Norman George Swann who although

originating from what was Northern England, eventually settled in the South.

"The other interesting thing - as far as your own magazine-disk is concerned, is that my Great-Grandfather had some connection with your subject in the days when it was published on paper. He (we think) worked as a photographer in the latter days when chemicals and 'film' were used and as some form of Editor - in fact he may have been Editor at one time, although we have little information on this aspect - using a very ancient form of electronic writing which was carried out on a device called an 'Apple' I believe.

"Although we could not condone such waste now - reading a magazine on

paper must have been so inconvenient and tiring. All I've got to do now is to plug my neural-transfer band to my forehead, insert the news-disk into the interpreter unit and lie back and enjoy the 'direct image neural transfer' transferred from your disk. That's the way to read - with your eyes closed and while you're relaxing" said Professor Swann.

Mixed Bag

Questioned on the interesting industrial archaeology discovery, Professor Swann told PW that: "The bag of mixed components was discovered in a large concrete box-like structure which - so we've learned - was built to protect a 'house' during one of the many wars that took place between 1914 and 2020. We're not sure quite when the building was erected - but it's still

> strong now, even though there's no sign of the original 'house' it was associated with.

"Double-wrapped in what was known as 'plastic' and sealed in a waterproof sealed box, it is thought that the components were actually placed deliberately as a form of 'time capsule'. A message containing the strange acronym G1TEX (still being decoded) was found written on paper (yes ... paper!) which, although it had survived, was badly stained from absorbing condensation, brought about by the close proximity of the sea". (Here, Professor Swann pointed out that, although the site was originally 80 metric units above the European Channel (formerly English Channel), it was now only just above the tide-line.

Investigations continue on the contents but great mystery surrounds some of them! Just what (for example) is a CB Converter and what's an 'AM' radio? Also in the package were devices labelled 'relays' and 'compact cassettes'.

Intriguingly, there's one rectangular object with a semi-opaque viscous jelly-like substance (very well preserved) which appears to be made up

from a material similar to the vege-protein now used instead of the (now illegal due to health regulations) old fashioned Hen's Egg, once so popular in the (now outlawed as politically inappropriate) 'English Breakfast'. Marked as a 'Numerical Liquid Crystal Display' unit - this particular item is proving very interesting indeed.

No doubt, we'll hear more about it as the Industrial Archaeologists dig into the long history of electronics! There's much more to electronics than vege-genetic programming and we must not forget the days when 'radio' was carried out with the help of metal wires and lead-tin-alloy metals. Let's not forget our history!

Please direct any correspondence or comments to the PW office in the correct year – remembering to add the relevant space-time-warp code.



Mystery surrounds the bag of what is thought to be a well-preserved selection of electronic components, found just above the tide line near (the now submerged) town of Poole, in East Wessex

Π 0



f you're an avid reader of the UK's only independent Amateur Radio magazine, you might like to consider taking out a subscription.

Take out a subscription this month and you can be SUFE that you will secure your second and third coupons, enabling you to receive our

FREE Callsian CDROM

(See pages 8 and 9 in this issue for details). You would also get the extra benefits of:

Ensuring that you're right up-todate with all the latest news and reviews

Having PW delivered direct to your door every month!



* For just the cost of P&P.

Making sure that you don't miss out on the best Amateur Radio features in print!

Protecting yourself against cover price rises for the duration of your subscription period!



So, don't delay! Make sure you don't miss out on your radio reading - Order your subscription today!

Subscription Rates:

128 (UK) £35 (Europe Airmail) £38 (Rest Of World Airsaver) £45 (Rest Of World Airmali)

o order your subscription please use the Order form on page 82 of this issue or call the Credit Card Hotline on (01202) 659930 and quote Subs 11.

ROWAVES



buy from ML&S PRICE MATTERS"

he IC-756PRO places a whole new range of new and improved features within the reach of the serious HF operator and enthusiast.

CALL NOW FOR FULL SPECIFICATION AND A PRICE YOU WILL BE AMAZED AT FOR THE FEATURES INCLUDED IN THIS RIG!

Trade-In welcome, full finance options available. Please call!

101 news.... THE NEW YAESU VR-500 MULTIMODE WIDEBAND SCANNER COVERS 100kHz to 1300MHz. AM/NFM/WFM/SSB/CW

ES IMPLEMENTED BY

UTORS AT THE END OF E CALL NOW FOR THE PRICING INFORMATION

Heil Sound

ML&S are the sole authorised retailers of this excellent range of TX/RX Audio products from the USA. As used by the 9M0C DXpedition last year, treat yourself to either the HC4 for DX or HCS 'full articulation

The Pro Series Headsets are designed to meet the demands of top contesters and DX chasers. The light and comfortable headset combines with a flexible boom which houses either a HC4 DX or HC5' full "BBC quality" inicrophone insert.

This month we are offering a special package deal. Proset 4 DX h/set + boom with FREE HC5 insert and lead for your rig. Total RRP £172, MLds £129.95.

Beil Proset Professional Headset & Boom one. HC-4 & HC-5 Inserts. Foot Switch. Heil Pro Micro Lightweight Headset & Boom Microphone

Yaesu FT-100

Reviewed in RadCom & Radio Today, this wonder box (no bigger than a multimode 2M rig) got the obvious 'thumbs up'



Yaesu Rotators

G-450C Light to medium duty, low price perfect entry level rotator supplied with 25m cable. RRP £379. ML&S £319

G-650C Medium Duty rotator, ideal small H.F. Beams etc. c/w 25m Cable. RRP £499.95 ML&S £429.95

G-1000SDX Medium/heavy duty, for larger HF Beams. RRP £529, ML&S £499

Icom IC-PS85

If space and weight is a premium and a good reliable PSU is the order of the day, then try a switch mode Icom PS-85 for



CALL FOR VERY BEST PRICE!

Diamond GSV3000 Identical to Yaesu FP-1030A

designed to work with their current (including the FT-847GX) range of HF Transceivers.

SPECIAL LOW PRICE OF ONLY £129.95





Yaesu FT-8100

If you want the best RF performance and a true 'dual receive', for repeater capability mobile, then this is it!



mounted rotator, RRP £1229. ML&S £1095

GC-038 Lower	Mast Clamps	24.9
	saring, 2	547.9
	duty stay bearing	
	Mounted shock absorber	
GA-3000 Heave	Duty tower shock	£80.0

Shure 526T

Since ML&S reintroduced the famous 526T. the bands have sounded much better! You can't beat the TX audio from a 526T. Ask **NEW LOW PRICE AT ONLY**

£129.95

hot news... CUSHCRAFT, MFJ AND TONNA PRODUCTS AT VER SPECIAL PRICES. CALL FOR DETAILS



	MLS-703-40064 CW 0155EPt 0
	FT-447 montel
Ł	NO S 7067.604.858 (1551 10 E119.00
h	MESHE SUPPORT (MESHELL) PISO
2	CI-320 monet
	MILS 70 18 1.800+ SSB 78215MHz) _£119.00
	MLS-01 300 (2 CW
	IC-746 model
	MLS-1102.11.87 555 (9.0 4)
	MLS-3142-1147-538 (1999) 145.00
	MISING CONTRACTOR

MLS-116 400Hz (W (459LHz) ______ £145.00

ML&S now offer you the chance to come and look at our amazing range of Amateur Radio and Short Wave products on Sundays.

Yes, that's right - no traffic, no parking restrictions, no pressure!

OPEN 7 DAYS A WEEK MON - SAT, 9.30am - 6.00pm SUN, 10am - 4pm

> FINANCE EXAMPLE All examples do not include P&P.

Cash Price	Deposit	45 Months @	 APR
E1374	£19.24	£40 00	[9,9%

Written quotations available on request

Martin Lynch can also offer finance terms up to 60 months. Deposits from a minimum of E25. We welcome your part exchange against any new (or used!) product, provided its clean and in good working order. Call the Sales Desk today. APR: 19.9%. Payment protection is also available up to 36 months. All units are brand new and based and offered with full manufacturers RTB warranty. All prices quoted for cash/chaque or Switch/Delta card. No additional charges for credit cards. Martin Lynch is a licensed credit broker. Full written details are available on request. Feance is subject to status E&OE £10 p&p op all major cores.



ish full u RTBY No

> Icom IC-T81E The only Handie with all FOUR bands

Kenwood TMG-707

Icom IC-2800

The only Dual Bander

display with Video Input. Ideal for Packet.

with a TFT Colour

SlowScan etc.

Twin Bander with a bloody great display that's easy to read, Remote Head & the usual

Special price

PECIAL PRICE

PECIAL PRICE

6/2/70/23. Supplied complete with

Nicads/charger.

features.

Yaesu VX-5R '5 Watts out of the Box'



G-2800SDX The ultimate high torque, planetary gears, tower



Hassle-Free Shopping High quality Regulated DC PSU specifically

PRACTICAL WIRELES The magazine that brings you Amateur Radio & So Much More

*WINNERS!

* The waiting is over - Rob Mannion G3XFD presents the winners of the 1999 Club Spotlight Magazine Competition!

Next Month in PN

*REVIEWED!

* Richard Newton reviews the new licence free PMR-446 transceiver from Alinco - the DJ-SR1 courtesy of Nevada!

*Rob Mannion G3XFD reviews a project from Lake Electronics - A Carlton Receiver Kit.

*MORE ON MICROWAVES

m ovei

nroducts

* David Butler G4ASR brings you the third and final part of his three-part series which he says will "get you going on microwaves".

*ELECTRONICS-IN-ACTION

Tex Swann G1TEX has more electronic news. reviews and projects for you next month.

Plus all your regular favourites including:

Bargain Basement Carrying on the Practical Way **Counting Up From The Millennium Keylines** What Is A? News Radio Scene Valve & Vintage Antenna Workshop

and much, much more!

* Contents subject to change

CAN YOU AFFORD TO MISS IT? - DECEMBER ISSUE ON SALE 11 NOVEMBER - PLACE YOUR ORDER TODAY!

OPEN AN ELECTROMAIL ACCOUNT Ask for details about opening an

account, which can give you up to 50 days' interest free credit by paying by Variable Direct Debit.

HOW TO ORDER

The Technical Superstore that's always open

The Electromail CD-ROM Catalogue contains more than 100,000 technical products, all available from stock for same or next day despatch. All you have to do is make your selection from the CD-ROM and "phone your order through to our 24 hour orderline - any day of the week.

Our sister company, RS Components, is the U.K.'s largest distributor of electronic, electrical and mechanical products to technical professionals. The Electromail CD-ROM makes this extensive product range available to technical hobbyists and small businesses, and there's a comprehensive library of product datasheets already on the CD-ROM which contain detailed information on the majority of our product range. There are also Technical Helplines, to answer

more specific enquiries, relating to your actual intended application.

At just £3.99, the Electromail CD-ROM gives you everything at your fingertips, with the service backup which is second to none.

credit card information available.

Electromail, P.O. Box 33, Corby, Northants, NN17 9EL.







MILITARY WIRELESS EQUIPMENT

The "SEM 35" is a West German army manpack/vehicle Tx/Rx. Similar to the AV/PRC77. Fully transitioned. Frequency range thready to 60 Singly 50LCs channel spacing. Digital (neuclinaria) trackout: The unit operated from ether an enternal 24% supply or ficum onlinary. Declisariemally filed, The transmitter nouse power is switchalle for ether 1 wait ar 1988/W with EVC socket for the aerial section. Size approx 15" x 10" x 5": Weight approx 100g, locbust olive green case. Supplied in good condition and working order with handbet and 35 (sage manual (German), \$77,00 each unit. Carnage CD

USA Army Field Telephones. Type EE8 Orra.1946. Lenther case with singueno ringing: Uses invol.12 bitteres. One uno \$27.50 carringe \$10. Two tunits \$49,00 carringe \$15.

NEW BOOKS

Top Secret Exchange, by Datid Zimmerman. The Tazard Mission and the Scientific War. This new book ields the exciting story of the excitange between Britain and the USA in SWIII of their military sectorical secrets including British tadar, the Magnetrum, etc. 252 pages with photos. Invatuable to ansure interested in early radar. Published at \$18,99. Our price \$11.50 PAP.2 00.

The Guianess Book of Espionage by Lloyd Mark. This unitpue book shines a revealing light in the furtive clandestine business of the art of apping and traces the technical development of spying with particular emphasis on WWIL lindudes photos and details of apy sets, Erigma equipment and clandestine devices. 2% pages &12.30 PAP &&30.

Secret Warfare, The Battle of Codes and Gpbers, An custanding block with emphasis on code-breaking, puriteularly in WWII, Extensive use of diagrams. In? rages. 45.95 mcl postage.

The Vintage Wireless Handbook An Invaluable reference book for the vintage wireless endualast that gives useful information on 1920s-1936s wireless components and apparatus, terbis, data, etc. 349 pages. Profilesby Bastrated throughout, Facsimile reports 49,75.

Clydexdale Government Surplus Wireless Catalogue Cinca 1990s. A honimale reprint of the firms 179 page catalogue containing government surplus wireless equipment, petral generators, ex-government photographic equipment. With photos and details of neceivers, transmitters and gible path gent (etc. \$11.25 including postage.

The Ultra-Magic Deals by if *F* swith A well researched book on Vitra codebreating operations providing a bacicuting study of the technologies, personalties and policies of Stratan and America's most missenicus secret - the pooling of them copplication intelligence against Germany and Japan. Includes research released details of Blenchley Park operations and it use of the lew books published on copstantifue operations. 296 pages: Published at \$17.95. Our price \$11.50 P&P/8275.

MILITARY MANUALS

Facilities reprints, Large Format, Circuits, Notes <u>mill</u> Data. R1155 Receiver Data († 1985) Status († 1958) R1154 Series Transmitter Manual 50 acess \$14.75 including P&P

Wireless Set (Canadian) No. 19 Mk3 Technical Manual 62 pages \$12.50 meluding P&P

Interested in vintage wireless or military radio?

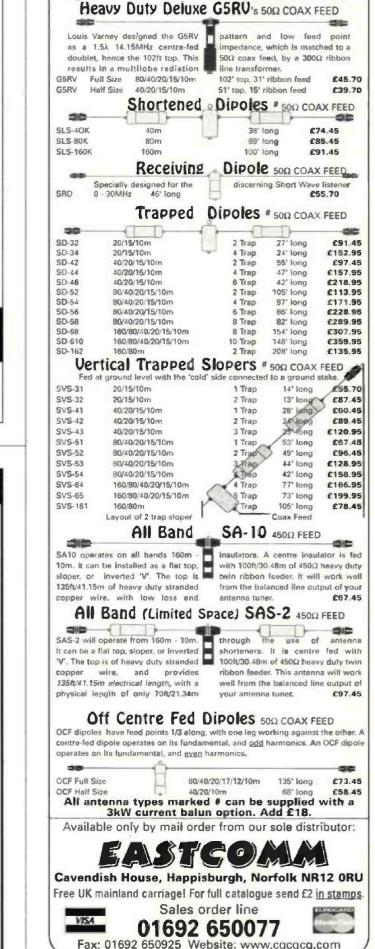
Why not subscribe to *The Vintage Wireless Trader*. Published approx every so weeks. Contains 100s of out of print old and collectable wireless books, magazines, ephemera, wrage communication and domestic receivers, government surplus military equipment, valves and components etc. an affordable prices as well as subscribers wants and sales. Scol 58 for the next eight Issues.

(Dept PW) CHEVET SUPPLIES LTD, 157 Oickson Road, BLACKPOOL FY1 2EU Tel: (01253) 751858. Fax: (01253) 302979. E-mail: chever@globalnet.co.uk TELEPHONE ORDERS ACCEPTED.

VISA

ALL KITS BUILT ON TRIPAD PCB FUL KIT & ASSEMBLED SEPARATE BUILD AS YOU SEE SYSTEM

BUILD AS YOU SEE SYSTEM	INSTRUCTIONS	RHS	MANUALS
BT CRYSTAL DESIGNED HADIO	£20.00	£23.00	£4 50
B2 BASIC CRYSTAL SET AMPLIFIED	£15 00	£18.00	£3 50
B3 4 TRANSISTOR M.W RADIO	E30.00	£33.00	105.50
84 WORKSHOP AMPLIFIER	£17.00	£20.00	£4.50
B5 M.W TUNER	£13.00	216.00	64.50 3
B6 3 TRANSISTOR MW RADIO	£30.00	£33.00	£5.50
87 3 TRANSISTOR S W RADIO	132.00	£35.00	DESSO CHOICES
BE S.W TUNER	£16.00	£19.00	24.50
G1 BASIC CRYSTAL SET M.W	26.50	£8.50	E2.50 TO BUY
C2 TRANSISTOR RADIO M.W	£10.00	£12.50	£3.50
BO FAKE CAR ALARM FLASHER	£4.00	£8.50	£2.50 1
BIO 2 LEO FLASHER	E4 00	£8 50	12.50
BIT LOW VOLTS LED ALARM 9-12V	£4.00	€6.50	12.50 RULLKIT
HIZ LIE DETECTOR WITH METER	£10.00	£12.50	£3.00 k
BIJ TOY ORGAN	£5.50	EB.00	12 50 INSTRUCTIONS
B14 METRONDME IC CONTROL	C3.80	66.30	12.50
BIS TOUCH SWITCH	C3 80	£18,00	62.50 2
BIG HEADS DR TAILS GAME	25.00	£7.50	122.90 ASSEMBLED
B17 SIREN	£3.90	100,00	12.50 KITS
B18 RAIN DETECTOR	£3 80	£8.00	62.50
B19 CONTINUITY TESTER	£4.50	EB.50	22.50
B20 MORSE CODE OSCILLATOR	£4.80	£18.80	12.50
821 BURGLAR ALARM LED & SPKR	£4 50	£7 00	12.50 SEPARATE
822 LOOP SECURITY ALARM	£5.00	£7.50	E2.50 MANUALS
823 VIBRATION ALARM	£4 00	C16 60	£2 50
B24 METAL DETECTOR + METER	£14.00	E17.00	66.00
825 HAND TREMOR GAME	£4.80	£7.00	62 50
128 RAIN SYNTHESISER - NOISE	£9.00	£12.00	E3.00
B27 AUTO LIGHT DARK INDICATOR	C-1.20	66.20	62.50
828 ADJ LOW LIGHT INDICATOR	£3.50	£16 00	(2.50
829 DARK ACTIVATED LED FLASHER	64.50	£8 50	(2.50
B30 LIGHT ACTIVATED TONE ALARM	E4 80	66 50	62 50
B31 CAR ELECTRIC PROBE	C3.50	£6.00	(2 50
832 SIGNAL INJECTOR	£3.50	£16 00	£2.50
B33 MOISTURE METER - LED	£3.80	616.00	(2.50
B34 LED TRANSISTOR TESTER NPN	£3.80	28,00	02.50
B35 DIODE TESTER - LED	63.80	68.00	C2 50
836 LED TRANSISTOR TESTER PNP	63.80	£8.00	\$2.50
B37 IC 555 TESTER - LED	£4.50	£8.50	£2.50
B38 0 - 18 MIN TIMER LED & SPKR	£5.25	£7.00	£2.50
839 TOY THERAMIN MUSIC 840 AMPLIFIED RF PROBE + METER	£6.50	£9.00	E3.00 POSTAGE
840 AMPLIFIED RF PROBE + METER 841 TRANSMITTER RF INDICATOR LED	£13.50	£16.00	E3.80 & E2.50 PACKING
	£3.50	26.00	1773 674
842 BEAT FREQUENCY OSCILLATOR	£6.50	£8 50	EZ.50 KITS
B43 AUDIO NOISE GENERATOR	£6.80	£8.25	C2.50 £3.00
844 SIMPLE HE MW ATU 845 GENERAL 3 TRANSISTOR AMP	£5.75 £5.00	£8 25	CZ 50 MANUALS:
B45 GENERAL 3 TRANSISTOR AMP B46 LM386 AMPLIFIER GENERAL		\$7.00	22.50 MANUALS: 22.50 EL.50
845 LM386 AMPLIFIER GENERAL	£5.00 £5.50	£7,00	(2.50
Dut I FUNDOR DELAPH MAN. FILLER	1 69 90	067100	155.30
MAKE POSTAL ORDERS/CHEQUES 37 GOSBECKS ROAD, (FAX: 01206 369226, h		TER, E	SSEX CO2 9JR
FAA: 01200 309220, 1	urbay www.u	aviujon	1113-17.CO.UK



Sigma Wire Antennas

The World's Largest Wire Antenna Manufacturer

Sigma Antennas are easy to assemble using the supplied instructions

THEORY CABLES ACCESSORIES CONSTRUCTION MEASUREMENTS IDEAS

Antenna Norkshop An Experimental Fractal Dipole For 28MHz

John Heys G3BDQ designs and tests the latest in antennas - a fractal. Puzzled? You won't be after you've read the article! ractals are shapes, now often computer generated, that have ever increasing 'layers' of patterns that are diminished copies of an original outline. They are a branch of the mathematical discipline of topology. Until **Professor Nathan Cohen N11R**, of Boston University experimented with antennas based upon fractal patterns in 1998, these figures did not appear to have any practical or useful function.

Always ready to try out something new in antenna design, I set about making a fractal antenna for the 10m (28MHz) band. I could not discover any constructional data anywhere so had to set about the task empirically without instructions or guidelines.

I've shown a typical fractal in **Fig. 1** which has three lterations (repetitions) each being made up with squares having a missing side. A fractal, when outlined with a wire, can accommodate a great wire length within a small area. In the example shown, a wire 77 units long can be arranged within an area just 19 by 13 units. Bending a wire along a fractal pattern doesn't appear to prevent radiation taking place when the wire is then employed as an antenna.

A fractal designed for use at v.h.f. or u.h.f. presents fewer constructional problems for the conductor of tubing or thick wire can hold itself in position with little support. This simplicity ends when fractal antennas for the h.f. bands are considered, so I had to work out a radically different method of construction.

Out Of The Blue

It is uncanny how an answer to a pressing problem can suddenly appear 'out of the blue'. I was in my garden one afternoon and chanced to notice some unused plastic mesh netting lying by my compost heap. This material is sold to make fencing or to lie as protection for seedlings and vulnerable plants. A former use for it had been to prevent a heron invading my fishpond but it had been replaced by a less visible substitute.

The mesh is quite sturdy and is made with 50mm (2 inch) squares. My piece was about three metres long and almost half a metre wide. It was white but I also had some lengths that were coloured brown. It dawned on me that an antenna wire could follow a fractal pattern by being

wound through and around the mesh squares and held in position by using a few nylon cable ties at strategic points.

Knowing that a bent wire always has a resonant frequency higher than a straight one, I followed the fractal pattern until I had used up a temporary 3.6m (12ft) length of thin insulated tinned copper wire. A true quarter wave wire for 28.5MHz is 2.5 (8ft 3in) long, so I had used considerably more wire than usual.

The mesh, with its fractal wiring on board, was then hung vertically from my loft trap door which is above the landing outside my shack. Some 50Ω coaxial was connected, the inner going to the fractal wire and a straight quarter wave 'radial' joined to the coaxial braid and laid along the floor of the landing. My Autek Antenna Analyser revealed resonance was somewhat below 28MHz. Some judicious pruning of the fractal wire to a total length of 3.47m (11ft 5in) resonated it on 28.32MHz.

I now had a quarter wave vertical antenna which was a simplified version of the fractal design shown in Fig. 1, but with only two iterations. The pattern enabled the wire length to fit on a section of mesh only 1.06m (3.5ft) long. A 'normal' quarter wave wire for the 10m (28MHz) band is 2.5m (8ft 3ln) in length. My half wave fractal design antenna, as actually used, is shown in Fig. 2.

Initial Testing

When the half finished fractal antenna was connected to my transceiver, I was surprised to hear how lively the band seemed. A few c.w. signals were as strong on the fractal as they were on my outdoor antennas. The s.w.r. was about 1.3:1 at the c.w. end of the band and when using just 50W of power, I was amazed to work and receive good reports from Oman, Turkmanistan and **SRBGC** in Madagascar. (I actually 'cracked' a pile-up to work that station!).

Spurred on by the results so far, I soon wired up the other half of the dipole. The total length of mesh netting was now 2.132m (7ft) which held the complete half wave 10m dipole. As usual when feeding a balanced antenna with an unbalanced feeder (50Ω coaxial), I used a current balun just below the connection point. This can be made with a couple of clamp-on ferrites, a few turns on a ferrite ring or rod or some ferrite beads slipped over the (5mm diameter) coaxial cable.

The completed dipole was first set up horizontally, tied to the wooden bannisters along the landing and 1 found that in that position, no doubt because of nearby electrical wiring, etc., some additional trimming was needed. I soon got it resonant on 28.2MHz where the s.w.r. was right down to unity. On 28.01 it was 1.3:1 and above its resonant frequency, the s.w.r. rose to

PW - Antennas in Action, November 1999

THEORY CABLES ACCESSORIES CONSTRUCTION

1.4:1 on 28.6MHz and 2:1 at 28.8MHz.

Then I replaced all the thin antenna wire with a thicker insulated multi-strand wire which had little affect upon the resonant length. With my fractal pattern the wire length for a half wave dipole is 38% greater than 'normal'. This would not apply were a different pattern to be used. In this case some experiment would be needed.

Genuine Reports

The finished fractal dipole was used to work c.w. and s.s.b. DX and I received some genuine \$9 reports. All continents were worked including W, UAO, LU, VK6 and 8Q7. Checks against my good outdoor antennas usually indicated that they were from 1 to 2 S points better than the indoor tractal. By positioning the dipole over the landing as a sloper at 45° the fractal became quite

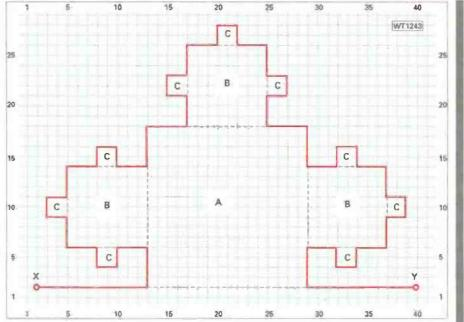
directional and was poor towards its high end. When using 100W to the fractal dipole a neon lamp could be struck along most of its wire length. The r.f. voltages at its ends must be considerable and care must be taken to avoid them being touched.

A most surprising coincidence was to hear and contact the 'father' of fractal antennas, N1IR himself. Nathan 'Chip' Cohen and I had much to talk about. At the time he was using an outdoor fractal quad loop antenna, which he said was some 3 to 4dB better than a standard quad loop antennas.

If you discover and develop a new and perhaps unusual type of antenna it often invites ridicule and ribaldry. In our conversation, 'Chip' said that the apparent lack of 'open-mindedness' had been a disappointment and even now he finds some sections of the amateur community seem to find it difficult to take him seriously. Just why folk think that a Boston University Professor should try to fool us is difficult to understand but when a few more folk make and try out fractal antennas perhaps reactions will improve.

The first 'airing' of 'Chip' N1IR and his work with fractal aniennas in the UK appeared in April this year (a similar article called "Aerial magic', was published in the New Scientist magazine dated the 31 January 1998). But here in the UK, the first mention was in the technical topics section of RadCom and many readers thought that it was Pat Hawker G3VA's April Fool Joke!

But rest assured, the fractal antenna is not an April fool's joke! The antenna works well, although we do not yet know why fractal antennas work so well. Even the discoverer, N1IR himself, does not yet really know why they work despite their diminutive size, but work they certainly do. I intend making a fractal guad loop antenna for the 50MHz band soon and this should be an interesting project.



tennas

Fig. 1: A fractal design based upon squares. It has three orders of Iteration which are marked A, B and C. Points X and Y would be the wire ends if this fractal was used as part of an antenna. The distance from X to Y is about four times the fractal shape length.

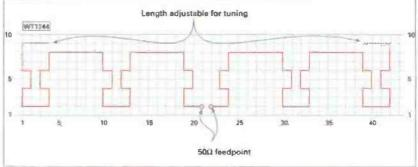


Fig. 2: The wire arrangement on a length of plastic netting (with 50mm - or two inch 'holes') used to make the 28MHz fractal dipole. At the dipole ends enough wire is left to trim the antenna to resonance. The complete fractal dipole can be built on a length of netting which is a considerable length reduction over a normal half wave antenna for the band.

Still Indoors

My dipole has not yet been used out of doors but I see no reason why fractal antennas with their inherent. small physical size should not be put up as fence sections in gardens. They could be mounted above existing hedges, walls or wooden fencing. If the wire used was the same colour as the plastic mesh they would become almost invisible.

A fractal dipole can easily be rolled up if it is to be transported and would then make a convenient parcel. A guarter wave antenna for the 1.8MHz band (about 40m long) could be replaced by a fractal end fed by using repeats of the pattern given in Fig. 1. It would only take up a 10m length of garden, so who will be the first to use a fractal on the I.f. bands?



THEORY CABLES ACCESSORIES CONSTRUCTION MEASUREMENTS IDEAS

Antennas in actions & Answers Antenna Workshop Reviews

welcome to AiA!



Hello and welcome to Tex Topics for November 1999. This is rather a strange month as I have no news, or books for your bookshelf this month. But let me first say that by the time you read this there should be Volume 6 of the Antenna Compendium series of books available.

shall try to review the new Volume 6 of the Antenna Compendium in the next 'Tex-Topics' column but, in the meantime, a short news release from the ARRL's book service. mentions that there will be 43 new previously unpublished antenna articles in the new volume. There will also be a CDROM containing data and executable programs for IBM PCs or compatible computers with the book. For further details contact our book sales department for the price and availability of the new Antenna Compendium Volume 6.

Voltage-Probe Antenna.

My project for this issue is an unusual receiving antenna from **Peter Buchan G3INR** called the 'Voltage Probe Antenna' (v.p.a.) shown in **Fig. 1**. But instead of waffling on about the antenna, I'll let Peter describe it:

"Browsing through old radio magazines is a fascinating and sometimes rewarding pastime. Recently, whilst looking at a few copies of *Ham Radio* (USA), all nearly 30 years old, I came across the interesting title 'Voltage-Probe Antennas' (v.p.a.). This article described some research on a very small active antenna which claimed to out-perform the common 'on-set' whip antenna and an external ground mounted five metre vertical antenna. The active circult made use of discrete components (including an f.e.t.) but no detailed information was given.

" I was not familiar with the v.p.a. but had had considerable experience making and using Voltage-Probes (v.p.), instruments used to search out electric fields and interference when conducting research on the nervous systems of insects. Glass electrode impedances greater than 1,000MΩ were common and Faraday cages were required. A different instrument was used to sort out magnetic fields.

"Early v.p.s used discrete components but later ones made use of the then innovative Op-Amp, and a little later of course the f.e.t. input Op-Amp. Bearing in mind the 1MHz Band-Width, it took but 30 minutes or so to knock up a v.p. using the ubiquitous 741 Op-

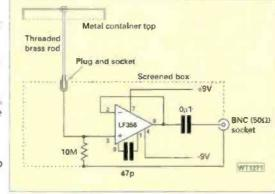


Fig. 1: Peter Buchan's Voltage Probe Antenna (v.p.a.) can outperform a wire antenna at low frequencies, see text for more details.

Amp. The basic circuit I adopted is shown in the diagram of Fig. 2.

"Instead of the normal search probe a very small antenna was constructed as per the photograph in the original article. (The photograph of **Fig. 3** shows the small piece of Vero-Board that Peter used to build the small amplifier circuit. Ed.) Connecting

Fig. 2: The circuit of the y.p.a. could hardly be simpler!



the battery supply and the probe output, through a coaxial cable to a Ten-Tec 585 antenna socket, a search of the lower frequencies commenced. The results were quite extraordinary. The v.p.a. was also tested using an ICOM 745 with similar results. The v.p.a. out-performed a 20m end fed antenna from 100kHz up to 1MHz, increasing the strength

of signals at the lower end by as much as 40dB.

Active Antenna

" Here was evidence that a very useful active antenna could be constructed from just a few components. Further work showed that the v.p. must be contained in a

Continued on page 50...

Please mention Practical Wireless when replying to advertisements



AUTEK ADVANCED RF ANTENNA ANALYSTS



THEORY CABLES ACCESSORIES CONSTRUCTION MEASUREMENTS IDEAS




Fig. 3: A small plece of board and a few components to mount the parts on ...

...continued from page 48

screened enclosure, and positioned at least two metres from any type of metal work. This includes the receiver Itself and such devices as filing cabinets water piping, and electrical conduit or wiring. To avoid overloading, the v.p. should be used remotely from a large antenna. An improvement in performance Is realised by changing the 741 Op-Amp for a SGS LF356, nevertheless the 741 does work very well .

The impedance characteristics of a very short antenna, one that is very much less than a quarter wave show the antenna to be overwhelmingly reactive. The resistance is of the order of milliû in series with a capacitive reactance of about $1M\Omega$. Connecting this across the 50 Ω input of a communication receiver leaves only a minute percentage of the signal voltage for amplification, the remainderbeing reflected (See Appendix).

"The v.p. however; with the Op-Amp connected as a **Voltage Follower** presents a very high input impedance, especially so the LF356 with its input resistance claimed as being $1T\Omega$ (10¹² Ω). The Op-Amp is not: acting exactly as a matching device but nevertheless allows the signal to be presented to the receiver at an impedance of about 50Ω. The output impedance of both the 741 and LF356 Amps is about 50Q

Construction Straightforward

"Construction of the v.p.a. is quite straightforward, being made up into a small Eddystone diecast box, shown in Fig. 4, with the addition of an on/off switch, a BNC coaxial socket, a 4mm plug and socket (banana plug) plus an 8 pin DIL socket a small piece of Vero-Board and of course a 741 or LF356 'op-amp' i.c. The antenna was constructed by soldering 50mm of 6BA threaded rod into the 4mm plug, on top of the rod was fixed a discarded tin lid 60mm diameter, first drilling a 6BA clearance hole into the centre of the lid, then securing the lid with a 6BA nut on both sides and then soldering the nuts to the lid. A coat of paint was added later.

"Further tests were carried out using an AKD HF3 receiver, which tunes from 30kHz, using the same 20m antenna. The AKD out-performed the Ten-Tec and other receivers, below 1MHz by a fair margin but with the addition of the v.p.a. the low frequency performance was considerably enhanced, especially below 100kHz".

I have to thank Peter for the project, and having tried Peter's prototype I can verify the superb signal quality that comes from the antenna. I think it would make a useful basis for a 136kHz receiving station.

Comparative Query

Now to some of your other letters. I've had a comparative query letter from a reader who bought a Scanmaster LP1300 log-

MFJ-269 Reviewed

've just had the opportunity to try out the new 'thirdgeneration' antenna analyser, the MFJ-269 from MFJ. I've looked at two earlier versions of the antenna analyser, and this short review complements them. (MFJ-259 mentioned in 'Goodall's Goodies' August 1995 and the MFI-259B on page 40 of October 1998's PW). So, what were my thoughts about the new MFJ-269?

At first-sight you might think that the MFJ-269, is the same as its predecessor, the MFJ-259B, But then on looking closer you will see that the top panel has

been rearranged, with an N-type socket instead of the SO239 of its forebears. You would also notice another small push-on, push-off switch labelled 'UHF' and a slight



Looking very like its predecessor the MFJ-259B, the new MFJ-269 measuring from h.f. to u,h.f., is altogether a rather more capable unit. rearrangement of the power on switch.

One initial, slight disappointment was that the battery pack (ten rechargeable

or AA cells) is now hidden inside again. requiring eight countersunk headed screws to be removed before you can put in new batteries. In the MEI-259B variant, a single screw allowed access to the battery compartment. The new MFJ-269 has definitely been designed to have ten NiCad cells fitted. And let's face it, primary cells are now expensive by comparison.

The new unit still covers the original frequency range of (1.7 -170+)MHz in six ranges, but now has the option of covering a range of 415-470MHz when the 'UHF' switch is pressed and the unit is tuned

between 138 and 156MHz on the topmost range. If the oscillator is outside these figures then a message to 'Increase' or 'Decrease' frequency appears on the display.

Ground Loops

To counteract possible problems with 'ground-loops' at u.h.f. within the chassis, the N-type socket is grounded directly to the bridge sensing board (which I can offer little information about, as none was provided). The case of the unit is now only indirectly



The MFJ-269, on the left side-by-side with the MFJ-259B. Although the limit on s.w.r. readings at u.h.f. is only a maximum of 5:1, it is extremely useful nonetheless.

THEORY CABLES ACCESSORIES CONSTRUCTION



Fig. 4: ... and a diecast box to put the amplifier and batteries in. Then you have your v.p.a.

periodic antenna of the type that I reviewed back in 'Tex-Topics' In the September 1998 issue of PW. He was having some problems comparing the results of my s.w.r. tests and those for his antenna. The reader also commented on

what appeared to be very low signal strengths between himself and two fellow amateurs.

In my explanation I mentioned that, I used the Log-periodic antenna in the horizontal mode, in which it is easlest to attach to a normal vertical mast and mis-polarisation could account for the differences of signal level experienced with the two local stations. Not knowing what frequency the tests were carried out, or how long the coaxial cable was feeding the antenna I had to make my answer in very general terms.

The log-periodic antenna also exhibits a 'pointing' effect, consider this like a reflector placed behind a light bulb 'forcing' the light to one side of the bulb. The unit will receive better to the front, than to the rear, and poorly to the side. And like the reflector of a torch makes the light look brighter, the directional antenna seems to pick up (and transmit) more signal than a simple dipole antenna. So, in real terms the signal to the sides and back of the antenna is much lower (less 'bright') than to the front.

Opposite Polarisation

The situation is much worse, if the two antennas are of 'opposite polarisation' (i.e. one antenna vertically and one horizontally



polarised), then there will be an even larger drop in signal between the two systems (I've seen figures as high as 36dB above the side-on loss, quoted). The degree of gain (losses) is very dependent on the antennas and surroundings in each case.

I also explained that when I carried out my original v. s. w. t. tests on the Scanmaster LP1300 antenna I a very short low-loss coaxial cable, with the antenna mounted above head-height pointing vertically upwards into the sky. The tests I carried out were using an MFJ-259B antenna analyser from 100-170MHz, then with confirmatory tests using an FT-736 in the 144, 430 and 1200MHz bands.

The tests that I carried out to check the s.w.r. are, at best, merely an indication of the matching of the antenna, not of its effectiveness or gain. Although I carried out no comparative



The MFJ-269 on the left with the MFJ-2598 to its right shows that the modifications are more noticeable on the top panel. Note that the output socket is now an N-type rather than the SO-239 of its forerunners.

attached to the shell of the output socket.

The new MFJ-269 has all the capabilities of the MFJ-259B plus u.h.f. measurements of s.w.r., Impedance in both series and parallel effective values and also by phase angle display, bandwidth of filters, line length, velocity factor of a section of line, effective inductance or capacitance, return loss, resonance. There are many other tests that could just develop into a straight list, were 1 to give them!

The first, of the notable differences, is that the effective bridge resistive value (from 5 Ω to over 1k Ω) may now be set, although accuracy will suffer somewhat when set other than in

the 50-75 Ω range. A second difference is that instead of the MFJ-259B's single group of advanced settings, the number of new tests that the unit can perform now requires three groups of advanced settings.

The documentation that comes with the MFJ-269

is in the form of a 40-page A4-sized manual printed on heavy-weight paper. The information presented is good, and covers every aspect of the unit, though a little 'spartan' at times. My main 'quibble' is that as the paper is rather stiff, it doesn't look too good after it has been folded to fit in the rather small, though adequate box, that the unit is supplied in.

An Anomaly

One anomaly I noted about the new unit concerns the display of the battery voltage on switch-on. When the UHF switch is In the 'Off' position the supply voltage is reported correctly (usually between 9 and 15V). But if the UHF switch is in the 'On' position, then the battery voltage is reported as around 27V. Strange!



There are eight countersink-headed screws to remove to gain access to the battery holder (similar to the MFJ-259). So, rechargeable NiCad or NiMH batteries are now the order of

the day.

But what are my conclusions about the new antenna analyser? Would I buy one to replace my MFJ-259B? The answer is yes! On balance I think it's a good step forward for anyone interested in antenna and filter measurements and optimisation of all stages of getting a signal out into 'the æther'. The range of tests that may be carried out is extensive (although they need careful analysis) and useful. And to help you make up your mind, let me state three various scenarios for your consideration.

 If you have an MFJ-259B and use it only occasionally, then perhaps you should stick with the unit you have.

2) If you have an original MFJ-259 and an interest in antennas, my advice would be to upgrade soon,
3) If you do not have any similar test equipment, then this unit is ideal and is 'a must have now'!

My thanks go to Jeff Stanton of Waters & Stanton (W&S) for the loan of the MFJ-269 Antenna Analyser which costs £299.95 - free delivery on this item for all PW readers. W&S can be contacted on Tel: (01702) 206835, FAX: (01702) 205843, Spa House, 22 Main Rd, Hockley, Essex SS5 4QS.

THEORY CABLES ACCESSORIES CONSTRUCTION MEASUREMENTS IDEAS



'side-by-side' tests with other antennas at the time. The antenna gave every indication of working as well as I would expect when I took it to the top of my favourite hill somewhat later to try out.

Vertical Antennas

An E-mail from Peter Talbot M1DGQ took me and the column to task, when he started out "Let me get the winging out of the way first, having read your great magazine for over a year I am some what disappointed with fhe antenna section of the magazine, as it seems to lack any construction of vertical or small antenna of any description for the v.h.f. and u.h.f. bands. I apologise now if I have missed any articles on this subject but it seems that you are all obsessed with big h.f. antennas and forget we are not all 'A' licensees but many of us are proud to hold a 'B' licence".

Peter then went on to say "I have got to the point of giving up trying to build my own as all the relevant literature always seems to be written for people with a good knowledge of this subject. I live on a ground floor flat with no garden, I have very understanding neighbours who let me put up a 25 foot (8m) pole with a home made quarter wave groundplane and four-element beam in the communal washing line area.

"The ground plane antenna is the one which I would like to improve as I live in the bottom of a valley and receive very little activity on 144MHz, this not without trying for some time. Unless I use the repeaters, I only seem to make contacts when mobile outside of the valley. I have fried constructing a pole with little success".

Peter asked about some advice on improving his situation. Considering Peter's location in a valley it's not an ideal position, more so for vhf/uhf operation where distance worked tends to rely more on 'line-of-sight' conditions. On h.f. of course there are semireflecting layers (D, E and F layers) in the sky to push the signal back down towards other amateurs.

I described a simple fastener end-fed 144MHz antenna, the 'Pigtall', published back in the April 1992 issue of *PW* as a very effective antenna for use in restricted locations or mounted at the top

of a simple pole or mast. The bandwidth of my original was adequate to cover the whole of the f.m. section (145-146MHz) easily (and could be retuned to cover the datamode section as well as the lower part of the f.m. simplex channels).

About the point, of Peter considering collinear antennas. Well, they do do give a higher gain and a lower angle radiation pattern (this helps to improve the coverage for v.h.f./u.h.f. signals) over a simpler $\lambda/4$ or $5\lambda/8$ vertical antennas. But they do so, at the expense of reduced bandwidth in general. And I doubt that things will change much!

Peter also asked why advertisers didn't put pictures of the antennas they sell in their adverts, which I couldn't answer perhaps one of our advertisers would supply an answer to this question. But I cannot recommend buying an antenna just from a picture alone It's a recipe for disappointment!

In answer to the request for v.h.f. and u.h.f. antenna projects, I hope to bring you a variety of vertical antennas for several v.h.f./u.h.f. bands in the next year or so. So, keep an eye on the Antennas-in-Action column. But if readers have their own ideas and projects, then please write in and get your 'name in lights' here in A-I-A.

Crazy Dipole

In the last A-I-A there was an idea. for an asymmetric dipole from Bill G3XZF and, in response I've

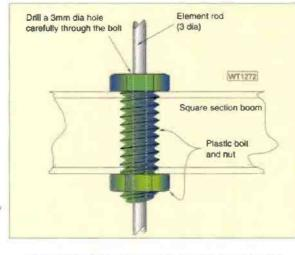


Fig. 5: Wilko Melenhorst uses a simple, but effective fastener for the elements on his long Yagi antenna, making it quick to assemble and strip apart.

had a letter from Tony F5VBY/G3TZH who courteously included Ann F5VBX/G0SYH at the end of the letter when he said: "I noticed an article from my dear friend G3XZF this month where Bill was describing what he calls "The Crazy Dipole". It is great to see some of the older style antennas being considered and I can only think that the reason for demise of most of them is the space required.

"This particular antenna is in fact the "Coaxial-fed Fullwave" and was first used by myself in 1967 for DXing on 3.5MHz. Its origins were never determined by myself, but with the references at the time to the V\$1AA Windom makes me think that it was a monoband derivation. In effect, I am not surprised that BIII had success with the antenna described on 7MHz, because its dimensions are a full wave fed at the $\lambda/4$ point.

"If dimensions are true, then the feed impedance is nearer 90 and it was normally fed with 75 ohm coax in practice with the braid to the short end. It can be seen as two halfwaves out of phase and as such works the same as a fullwave with a similar four-lobed radiation pattern. At 20m high on 7MHz it will very low angles of radiation and hence the DX worked by Bill.

"A similar antenna was used at this QTH in 1997 for a few months on 3.5MHz where the first trial yielded an XE on s.s.b. In the afternoon just before we washed up after our excursions into the trees! A note that may be of interest, my antenna exhibited a marked change in feed Impedance when the I/4 wave end was dropped in the fashion of an Inverted "V" which resulted in a far easier method of making the 50Ω coaxial cable match better than the usual cut 'n try - any comments?

"I have since noted that John Heys G3BDQ has also made reference to this type of antennaand gives some useful information on tuning and extending it to include additional $\lambda/2$ wave lengths".

I'm happy to add your additional information Tony

(and Ann) I have always said that I'm just here passing on many of the comments you, the readers make. Please keep your comments and projects coming in, even if you think sometimes that it's 'riothing much'. Sometimes a number of 'not muches' add up to a great deal when they are all put together.

Men's Toys

It's often said that separating the men from the boys is only the cost of their toys. Well on a recent trip to my local high-point I met up with Wilko Melenhorst. PA1WM (and his XYL and two young sons) who managed to combine both ages of man by using the method shown in Fig. 5 to hold elements on the boom of his Yagi antenna. I was very impressed, a multi-element antenna stripped and packed away in a few minutes, due mainly to the simple and cheap fasteners.

The screw is a 'Mechano'-like bolt made totally of plastic and very easy to drill. The resilient plastic material of the bolt shrinks back slightly after being drilled to grip the element pushed into it very tightly. A 'soak' in hot water before fitting would help in difficult cases I think. A hole the same size as the outside diameter of the bolt is drilled through opposite sides of the square section boom and the bolt fitted through.

Well as usual, I've run out of space again this month so, keep those letters and E-mails rolling in. That way we can share the information about antennas, gradually improving all our stations. See you next time.



Short wave magazine

OCTOBER SHORT WAVE MAGAZINE

Whether you are brand new to the hobby of radio monitoring or a seasoned DXer, there is something in Short Wave Magazine for you every month!

BROADCAST SECTION

Bandscan Europe LM&S Off The Record

Broadcast Special

The story of Scotland's landbased pirates has never been told anywhere until now. Daniel Burke explains all in 'A Long Closed Pirate Radio Station'.

Back in 1990, Michael Osborn travelled to Bulgaria and spent several weeks living in the capital Sofia. He also worked for the English service

BRITAIN'S BEST RADRO MAGAZINO

ECLIPSE

CE

of Bulgarian Radio and witnessed a country and radio station slowly emerging from the dark decades of Communism.

Ged Lynch travels back in time to find out just who transmitted that first radio signal - a fascinating story.

Is long wave sadly neglected these days? Firoz Mohamed seems to think so. He explains about his desperate search for a small, cheap radio with the long wave facility.

Back in the late 1980s, the popular Mailbag programme from Radio RSA in Johannesburg won a faithful following among British short wave listeners. Michael Osborn recalls the show's special appeal and how it shaped his love for radio.

Also This Month

Invited by Radio Devon to broadcast live commentary for the eclipse from the Hoe, Lawrence Harris did exactly that, after all, he had been waiting 40 years to see this eclipse!

Joe Carr K4IPV explains the design and construction of combiners and splitters in Part 1 of Passive RF Parts You Can Use. Essential for anyone wanting to connect two or more antennas to a receiver or share an antenna between several receivers.

CRAMMED FULL OF ESSENTIAL INFO FOR ANY RADIO ENTHUSIAST - CAN YOU REALLY AFFORD TO BE WITHOUT IT?





Arc Plug cartridge surge protection system - replaceable element provides continuous protection of the active antenna circuit. Unused circuits are automatically grounded. Easy access through front panel.

Master antenna ground function - internally disconnects and grounds all circuits when in centre "off" position.

Efficient low-loss cavity design - uses constant impedance micro-strip construction for outstanding low-loss performance and state-of-the-art co-channel isolation. No lossy wafer switches are used.

Positive detent roller bearing drive for "no question" switch positioning.

The Delta Series handles 1.5kW.

Cheaper switches typically don't have N-type connector options, as poor non-constant impedance designs become obvious when using precision N connectors. One look inside cheaper switches will tell you why they are still overpriced.

Delta 2N	(N connectors, 1300MHz)	£92.45
	4 WAY	
Delta 4	(UHF connectors, 500MHZ)	£102.45
Delta 4N	(N connectors, 1300MHz)	£119.95

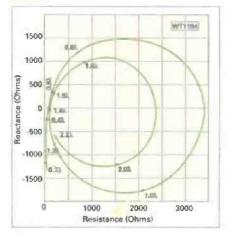


antenna

Matching the practice with the theory... Dissecting The Dipole

Tony Harwood G4HHZ describes his experiment whereby he set about building and measuring a dipole and then seeing how the impedance of the theoretical and practical dipole compared in practice. Does the theory match up to the reality? Read on and find out.

Fig. 1: The Hallen spiral showing the theoretical variation of Impedance with length in wavelengths of a thin centre fed dipole.



'm one of those people who have been lucky enough to have had a career which included doing a lot of things I thoroughly enjoyed. In my case, this was whilst working as an engineer in broadcasting and it included building antennas and working on radio wave propagation.

combined with technical writing. Now, having retired and been blessed with a large garden thoughtfully provided by nature -

with tall trees at the front and

back, I can now pursue these interests simply out of sheer curiosity. This article is one of the results of this curiosity. Why not, I thought, put up a dipole, measure it and see how the results fit in with the theory?

Analysis Of The Dipole

The analysis of the dipole is quite a mathematical feat. One of the first successful attempts was made by Erik Hallen at the university of Upsala in the 1930s.

Hallen showed that the dipole impedance at the centre point of a length of wire split into two halves, depends on the ratio of the length to diameter of the wire and on the frequency. He showed that, for a dipole in free space - and this is a very important point - the impedance at low frequencies is equivalent to a small resistance in series with a high capacitive reactance.

As the frequency is increased and the length of the antenna in wavelengths becomes greater, the resistance increases and the reactance decreases. This continues until a point is found where the impedance is purely resistive, the antenna is resonant and also has a value of about 73Ω . At this point, the overall length of the dipole is slightly less than one half wavelength, about 0.47 wavelengths for a thin antenna and somewhat less for a fatter antenna.

Increasing the frequency still further thus results in an increase in resistance in series with an inductive reactance. This then initially rises but reaches a maximum before falling to zero at a second resonant point where the resistance is very high - about 4000Ω for a

very thin antenna. Here again, the length is somewhat less than a full wavelength, at about 0.95 wavelengths. From here on, increasing the frequency results. in decreasing resistance and a capacitive reactance until a third resonance

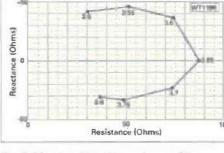


Fig. 2: Measured input impedance of the 3.5MHz dipole after adjusting for resonance on 3.65MHz. occurs, the resistive value being somewhat greater than 73Ω , 80 to 110 being a typical range at length of about 1.45 wavelengths.

Increasing the frequency still further repeats the pattern with the high resistance values getting progressively smaller. For a 'fat' dipole the pattern is similar, but with a much reduced spread in range of resistance and reactance. For instance, with a diameter to length ratio of 60, the resistance at first resonance is about 72 Ω , but at the second is about 950 Ω .

The graph of the impedance is usually plotted with the reactance as the vertical scale and resistance horizontal, the result being a spiral as shown in Fig. 1. This then is the problem I set out to investigate and, to begin with, I had to construct the dipole.

Dipole For 3.5MHz

I decided to go the whole hog and construct a dipole for 3.5MHz using materials to hand, adjust it for resonance at 3.65MHz and then check its performance across the 3.5MHz band.

The main 'legs' were constructed from some old three cored twisted wire mains cable with the insulation removed (to reduce the weight), the overall diameter of the three wires was about 2mm. As the overall length comes to some 38m, giving a length to diameter ratio of 19000, it certainly qualifies as a thin dipole.

In order to be able to adjust the length easily, the outer ends were passed through an insulator and doubled back through the insert from a chocolate block connector used to grip the wire, thus allowing for adjustment, (see 'Antennas-in-Action', page 63, November 1997 *PW*).

To start with, I made the overall length 39m and used a 13.5m length of 75 Ω balanced twin feeder with a velocity factor of 0.66, giving an equivalent feeder length of 20.45m (a quarter wave at 3.65MHz). I arranged this to come in via the shack window so that all measurements were made in relative comfort. When erected, the dipole centre point was about 17m, approximately 0.2 wavelengths, above ground.

I make my measurements using a Wayne Kerr B801 admittance bridge (something I acquired for sentimental

+100 -100

Fig. 3: Impedance of the dipole at the centre point, the classic dipole impedance curve.

reasons, as it was the bridge I cut my teeth on as a young BBC engineer), which actually measures the parallel components of the admittance. It's capable of measuring both balanced and unbalanced systems and, for these tests, all measurements are in the balanced mode.

The signal source is an old AVO signal generator and the receiver a Lowe HF-225, which enables quick and accurate determination of frequency by means of the

antenna

keypad. To analyse and process the results I use a computer spreadsheet which also draws the graphs and, for convenience, I've turned the measurements into series form.

The method I use is to enter measurements as I go along. with the computer plotting the graph 'before my very eyes' as | proceed, since 'deliberate mistakes' are then easy to spot. (This is a far cry from the slide rule and Smith Chart I used in the middle of an antenna farm in the 1960s, but the old method is just as effective!). I use either Lotus 1-2-3 or the shareware spreadsheet Aseasy-As, both of which are very well suited to this sort of task.

So, on to the measurements ...

'Nitty Gritty'

Down to the 'nitty gritty' now and here is not the place for a discussion of the theory of transmission lines and the method of calculating the impedance at the dipole from measurements at the input - perhaps that will do for a later article.

A measurement is made in the shack, converted to the input impedance and plotted (Fig. 2), the impedance at the dipole is then calculated and plotted. The first attempt at measurement gave some very curious answers which proved to be due to a 30m long receiving antenna some 10m from the dipole. Lowering this gave measurements much closer to expectations, the first lesson had been learntl

My initial dipole length, as expected, proved too long. The resonance being at about 3.85MHz with capacitive reactance across the 3.5MHz band. A process of shortening, repeating the measurements and shortening again eventually resulted in a classic dipole plot as shown in Fig. 3 - with a resonance at 3.65MHz, capacitive reactance below and inductive above.

The standing wave ratio (s.w.r.) across the band is also shown in Fig. 4. This plot shows a number of things worthy of comment. Firstly, the mid band resonant, impedance is 64.5 Ω , somewhat less than the Hallen figure, but well in line with the theoretical figure for a dipole at about 0.2 wave lengths above ground, one of the effects of not being in free space.

Similarly, the resonant length turned out to be 37m, corresponding to 0.45 wave lengths rather than the 0.475 figure usually suggested as a starting point. This, again, is probably due to the proximity of the dipole to the ground.

So, the first stage in the experiment was complete, I'd made a perfectly good 80m dipole which behaved as expected. I even connected it via a 1:1 balun and used it on air without an a.t.u. with the s.w.r. meter readings on the 50Ω coaxial being close to the values calculated from my measurements.

Now on to measure the other frequencies ...

At First Sight

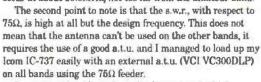
At first sight it would seem that, to complete the task, all that was needed was a lot more measurements, but a little consideration given to Hallen's spiral showed that this was not as simple as it looked. So far, I had only made measurements on a 75Ω feeder in a region where the s.w.r. was less than 4:1, not too difficult a task.

From now on I needed to cater for values of resistance and reactance in the region of a few thousand ohms and s, w.r.s on 75Ω feeder of over 40:1, a far more difficult task. However, there was a way to do it!

For any feeder, the range of impedance encountered lies between the maximum resistance R_{max} , in this case about 4000Ω and Z₀²/R_{max}. For a 75Ω feeder I needed to be able to measure a range from 4000 down to 1.4Ω. The answer was to use a feeder with a high Z₀ for the measurements. I therefore constructed a twin wire feeder and measured its characteristic impedance (again, a subject for another article) which turned out to be 480Ω. This gave an expected measurement range of 4000 to 57 Ω with the maximum s.w.r. at about 7.5:1 (much easier to handle).

Measurements proceeded from 3 to 23MHz, again plotting the results 'hot off the press'. These are shown in Fig. 5a and 5b, the ranges being separated for the sake of clarity and are quite like the Hallen spiral. I have also

Once again there are lessons to be learned. The first is that the resonant points are not precisely harmonically related to the lowest 3.5MHz band resonance. In fact, the 7MHz and 14MHz resonances are a long way from the high impedance resonances which occur at about 10.5MHz, not too far from the amateur band.



It was considerably easier to load up using the high impedance twin wire feeder connected to the balanced input and with this I could even get an acceptable performance with only the IC-737's internal a.t.u. in circuit, the antenna being connected via a 1:1 balun.

At this point, the weather took charge and the post Christmas gales made short work of some of the temporary

erection methods used to enable speedy raising and lowering for adjustment, thus bringing an end to experimental work for the time being.

So far I've only considered the impedance of the dipole, nothing has been said about its directional properties. These should be the standard text book patterns with a circular pattern about the axis and the pattern at right angles changing with frequency. When the dipole is below one wavelength, as at 3.5MHz and 7MHz, the pattern will have one lobe which will be slightly narrower on 7MHz than on 3.5MHz. Above this, the pattern splits into lobes, the number depending on the length in wavelengths.

The overall pattern is modified by the height of the dipole above ground but, in general, the dipole should give good all round general coverage on all bands. However, with a better performance in some directions than others, the worst directivity being at low angles along the length.

For The Future

Having achieved my original aim of finding how the impedance of the theoretical and practical dipole compared in practice, the time had come to consider

projects for the future. Ideas that come to mind are an analysis of the G5RV and my trap dipole. I'm particularly interested in how the trap dipole's impedance varies as the trap frequency is approached.

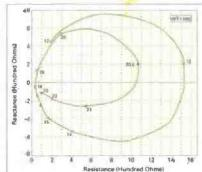
Also of interest is the possibility of making an artificially 'fat' dipole by using a fan of wires rather than a single wire element and I'm contemplating the possibility of such a dipole working on two adjacent amateur bands such as 14 and 21MHz without the use of an a.t.u. As they DW say, 'watch this space'.



the band referred to 75Ω

+118 Servin tent Ohmul 28 e (Ohme)

> Fig. 5a: Impedance at the centre point of the dipole on frequencies of (a) (above) 3-15MHz (b) (below) 12-23MHz



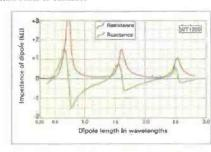


Fig. 5b

Fig. 6: Impedance at centre point shown as series resistance and reactance against dipole length in wavelengths.

Please mention Practical Wireless when replying to advertisements

Disclaimer

excitation of the second secon

ANTON

NEVADA 01705 662145

TRANSCEIVERS HE

TRANSCEIVERS		
ALINCO DICTO TH ICOM IC-INS	IDW HF - SM TRANSCEIVER	LATS NU
KENWOOD TS-4808	INTW HE + 10W GAL CICKS	1499.00
	109% NF TRANSCEIVER	£1999 QU
+ EM - CPCSS TOKYO HX-240	MARE TRANSVERTER	0 15 00
THO TS-9415.	INW HE TRANSCEIVER	5765.00
YAESU FE-NDOX	HE IONY TRANSCEIVER	1200.00
VALESU FT-1000	200W HE TRANSCEIVER	
+ ALL FILTERS	VHEATHE	0.991.00
ALINCO DR-113E		.£125.90
ALINCO DE 190E	2M FM MOBRE	1195.00
ALINCO DR-MORDA	24/70CM MORELE TRANSCEIVER. 6M PM 20W MORELE	1100.00
ICOM IC-207H	By FM WHELE TRANSCEIVER	1225.00
ICOM IC-2286	254 49W MORELE	2105.00
KENWOOD TM 2017	3M FM,MOBBLE	£159.80
KENWOOD TM-TER	EDUAL BAND MOREL	.039.00
KENWOOD TM-7338	2M/70CM MOBILE TRANSCEIVER.	1325.00
STANDARD C-5300	TWINEAND SOW MOBILE	1200.00
STANDARD C-IIIOD TILIO TR-2200 GX	TRATE OF WITT A D.F. E.	1185,00
THID TR.4110	2MTR PORTABLE. 2M MELLIDADOL. 2M MELLIDADOL BÁSE. 2M PM MOREE.	1149.00
THO TS-760 YAESU FT213RN	ZM MULTONODE BASE.	E17570
YAESU PT-2500M	2M STW FM MODELE	1119.00
YAESU FT-240R1	2M MULTIMODE + CASE	
YAESU FT-72NR YAESU FT-72NR	ZM70CMHF MULTIMODE BASE	E2419.00
TAESI FT-SHOD	HERIMARICHIS BASE TX	(Deline)
YAESU FR-SOR	2M/RCM PM MOBILE.	£259.00
TAESU FFIITOR	THE OCH HUMBLE CHARTER AT	DEUR
AOR ARXIDDA	VIE WIDE BAND RECEIVER	
KOM JCR-718	HE RECEIVER	1.199.00
KENWCIER JED- YH	HE RECEIVED:	(154)
LOWE HE ISP ACC	HE RECEIVER + INTERFACE	1213.00 593.00
YARSU PRG-100	SPWAVE RECEIVER	£325.00
YASSU FRG-TRID		
HANDHELDS	VIE RECEIVER 40 - SHEMME	Citra a
ALINCO ALM-JONE	IN RAIELD TX	
ALINCO DI-100	24 HANDE - EVIDENIA	£129.05
ALINCO DI-480	DATE HHIELD + EDC46 First Charge 70CM NANDIE	191.00
ICOM ZIE	2M/20CM HANDLE #	
REMOTE DISPLAY	INTE HARLD TX	
		2149.00
KENWOOD TH-45E MOTOROLA 1200	TUCHS HITELD TX	
VAESA FT-MER	IM HANDLE	1510
TAESU PT-78		
AEA SWRIZI	HE ANTENNA ANALYSER	08.0
AMENAT ADC 40	FREQUENCY STANDARD CLOCK.	
ALINCO REMITTE KIT	RENATTE KIT FOR DA-JUTIE	(15.00
EME METER	20CM NCM DOM	
KYNRA DE 18	INTLAWR METER	.E175.00
ICOM P5-15 KENWOOD AT 200	ANTENNA TUNER	1175.00
KENWOOD BPF-3A	IM BANDPASS FELTER HOW	100.00
KENWOOD VC HI	FORTER SLIPPLY	
KENWOOD AT250	ALITO ATU (TSE HOISTO)	1100.00
LEADER LUMINS	ALTO ATU (TSE40640) SWILKIWER NETER: 412/10 TOCHS ANIP	2017-100) 2019-1-000
MW MODULES	412/90 RICHS AMP	tinn
MW MODULES		
MM-4000KB PALSTAR AF300CN	INTENNA TUNEN	549.00
PALSTAR PSO4	24 AMP POWER SUPPLY	.[14.00
TIMEWAVE DSP 5%		£175.00 (239).00
TOKYO HIGHOWER		-
HL-HKW	IM BATW AMPLIFUER	£161.00
TOKYO HY POWER	IN HER LINEAR . MEANE	12101.00
TUKYO HYPOWER		
HE-46V TOKYO SAGRA 400	M NOW AND . FREAME	(19.00 (1-00.00
TOKYO HLIZANU	23CM 40W LINEAR + PREAMP	
THO TL ISS	KUW HE AMP	1185.00
THIC VB-2300CR	HPRATT AND FOR 220000	
VECTRONICS PM- 10	PWR/SWR METER	_63.00
YAESE PC-757AF	AUTO ATU IYAESI PT. 777	\$145.00
YAESU FP-4 YAESU G-400	AMP VARSUPRU	120.00
YARSU MMB, N	BOTALINE & REVENT CTURK.	
	ROTATOR + MAST CLAMP	125.40
YAESU MA-3 YAESU SPUDDAY	MOBLE MOUNT - FT-757 ETC MOBLE ADAPTOR FT-301, 309 ETC YAESU SPEAKER #	115.00
	NOBELE ADAPTOR FT-308, 309 ETC VAESU SPEAKER #	(15.40 (11) (11) (11) (11) (11) (11) (11) (11)

SOUTH EAST COMMUNICATIONS 00353 51 871278

Trader's Table

STATION ACCESSORIES

3 IATRON ACCESSORIES
MFI 901B 300wait HF ATU
Mirage B-34-G amp for handhelds
Garmin GPS 45X1, handheld GPS£169
Packran PK232MBX + leadsf149
Diamond SX100 SWR/PWR meter 3kw
Uniden 360 lazer radar speed detector£159
Garmin GP38 G.P.S£89
MFJ 1214 PC fax,cw.rtty decoder
Kenwood MC90 digital desk mic
Yaesu PRT7700 shmt-wave A.T.U.
Watson 2Samp P.S.U. Demo model
SGC-210 smartuner. 219
Microwave Modules 10m to 144mhz
tranveter
Night Vision Scope by Moonlight new
Kenwood SP31 matching speaker for
TS850£99
Davies Weather Station, wind speed etc.new £149
MFJ-451 CW sender with keyboard
MFJ-207 HF SWR analyzer69
Revex WS40 2m/70cm SWR/PWR meter
Global AT1000 SWL ATU069
MFJ969 HF+6M ATU 300wati129
VHF/UHF TRANSCEIVERS
Kenwood THG71E 2m/70cm h/h boxedE199
Yaesu FT8100 2m/70cms mobile
Yaesu FT3000 2m/70cms RX 70 watts
Yaesu FTSOR 2/70cm mil spec as new
Icom ICW2E 2m/70cms handl + accessories£149
Aller DICKE 100

Yaesu FT3000 2m/70cms RX 70 waits _____2309 Yaesu FT50R 2/70cm nil spoc as new _____2199 Icom ICW2E 2m/70cm hiardi + accessoriesc14 Alineo DIGSE 2/70cm wide RX charger ____2199 Alineo DR50E 2M 50war wide RX _____2199 Alineo DR505 2m/70cm 50/35wait_____2279 Yaesu FT2200 50 wait 2 meter mobile _____2169

HF TRANSCEIVERS

Kenwood TS50S 0-30mhz mobile	
Yaesu FT890 0-30mhz auto ATU	6595
Kenwood TS950S ATU PSU mint	£1195
Yaesu FT747GX 0-30mhz	£32
Vacsu PT767GX HF+6M+2M mint	
ATU PSU	
Yacsu PT847 board and nunt	£1145
Yaesu FT1000MP/AC demo	£1750
Icom IC737 mint, auto A.T.U	\$645
Yaesu PT920 AF HF+6M demo	
kom IC726 HF+6M mus	
Kenwood TS440 Auto ATU boxed mint.	1545

SHORTWAVE RECEIVERS

STICKT WAY & RECEIVERS	
JRC NRD535 munt	
AOR 7030 with remote control	
AKD Target HF receiver 0-30mhz	
Lowe HF225 0-30mhz all mode	
Lowe HF150 0-30mhz with keyped	_0249
Realistic DX394 0-30mhz new	
Sony ICF7600 Portable receiver	
Yaesu FRG 7700 Q-30mhz	
AOR 3000 0-2036mhz all mode	
icom IC-R70 0-30mhz all mode	
AOR 3030 0-30mhz mint	
SCANNERS BASE/MOBILES	
Realistic Pro 2006 25-1300mhz	
Bearcast 3000XLT 25-1300mhz AM, FM,	
NPM	
Icom ICR2+case	
Icom PCR100 0-1300mhz AM, FM, NFM	1.0165
Icum IC-R7100 25-2000mhz all mode	
1000 INCO	
Yupiteru MVT7100 0-1650mhz charger	
nicads etc	£179
Realistic Pro2042 1000 memories base	
Realistic Pro 2025 60 memories 66-512m	hz.£79

Realistic Pro2042 1000 memories base _____£179 Realistic Pro2042 1000 memories base _____£149 Realistic Parolman 66-956mhz ______£149 AOR-8200 0-2000mhz boxed mint. ____28 Benarus 9000 XLT base 25-1300mhz 500 mem _____£189

All prices in Sterling

UNICOM 01227 749352

HF Transceivers

Vaesu	
FT-847 HF/6/2/70	
fcom	
IC-706 HF/6/2	
IC-726 HF/6m 100/10W 12V DC	
IC-725 Gen cov Ra 100W 12V DC	.495.00
Kenwood	
TS-940 HF Gen cov. ATU	

Receivers & Scanners

lcom	
IC-R7000HF wideband +	
RC12 remote	
IC-R7000 25MHz - 2GHz	
Kenwood	
R-5000 HF Receiver	
Yaesu	
FRG-100 HF Receiver	
Uniden	
UBCS0XL Handheld scanne	r
UBC200XLT Handheld scan	ner
MVT-7000 Handheld scanne	r
HF-225 HF Rx + FM. sync /	M
AOR	
AR-900 Handheld sconner	100.00
AR-2002 Base Scanner	195.00
2m	
lcom	
IC-275E M/mode Base 25W	
IC-251E M/mode Base 10W	
IC SEE ENd Mandhald	195.00

IC-2/5E M/mode Hase 25W	
IC-251E M/mode Base 10W	
IC-2SE FM Handhekl	125.00
IC-H6 6ch FM Handheld	
Yacsu.	
FT-230R FM mobile 10W	

70cm

RECOLD	
IC-471E M/mode Base 25W	
Yaesu	
FT-790R2 M/mode portable	
FT-41R FM Handheld	125.00

Dualband 2/70

Lacsu		
FT-726R	M/mode Base 10W495.00	
lcom		
IC-W2E	M Handbeld 50.00	

Station Accessories

Icom	
AT-150 Auto ATU (Black)	
AT-150 Auto ATU (Green)	
RM-3 Controller (IC-211E)	45.00
Zetagi	
BV131 amp.240v 10m 75W	
Wetz	
AC-38M ATU	
Tono	
2M-SOW L/amp.	
Microset	
SR-100 L/amn 10.80W	95.00

)	17	02 206835	
	SCORES.	DENCERTISING PRICE	
-	Etty	ften Tettenner mit Ges. Con 177	
e.	TS-8405.01	Same Transmers was Quickles UT Life distance Bayer Transmers was Quickles UT Life distance Wir im Al Mode Same was Guickles (17) CHI or 2010 UT Date UT CHI or 2010 UT Date UT CHI or 2010 UT	
a ,	13.0000 1000 10122 1.3	With Mit Much Beer well Gath.Con. 179	
	MTL 141	310 MILES Aury with FL AMPLA SHIEL AND	
	SC- Jack	Recettletain out Gas Con and Beners, Road	
NF 1	Bern-Mable ?.	Laure -	
	22m s.L	Ser Frei Martin Characterist 2017	
	the second of	der Pfel Minder Chamiltein (1966) Der Tein Ffel Minder 406 (1957 felf Bagen	
	THE MONTH	AN IN MARY 20 (THE	
	C 200	20 He Make 199 wie 2004	
	THE SHIE	San Fel Maria 1990	
	PIA ABLP	New Philippin 120 In St. 4st Support	
	14 111 16 111 .2	View Pier Honora 210 Shee Pier Honora	
	HER GREAT	Ein 538 QBP Transactor 1000 170	
	PT 1368	Ja. The All Mair Res Collins	
	PT 738L	30. Nam All Mills Barr orts tan 187 2 3abn - 1988 40	
in i	Band Hold Ten	A TELEVISION DESCRIPTION OF THE PARTY OF THE	
	201 100 98-100 12	Les Phil définite aust option 20 sont Jun terramment 2110 to Jacobies Phil Millions	
	WFE C	San Die blies Bellevan Hillingen Hillingen	
		ber Pfei Rette Tannesiser till 1/0-770/01 21 1 100-00	
	C.8	In fit trian	
	IC.GET	Sarthers FM Milling S2748 Sarthers FM and and 83 (P Same Diff.)	
	Call I	Jas Theo Phi Wilheld & said as non 1	
	CAR CAR	And then the second sec	
	12.W72	Sar New Yor differe and Put Staglin	
	78-280 78-438-s2	In PE Black LYR. DR	
5	THE ADDRESS OF	When the Indiana Pala da	
ŧ.	IN THE A	Jarfien Persona and Anna Person Person (12210) Jarfien Persona and And Jarman	
	AL	Then Fill Tanty som all 4 wilde EL Ben fen	
£ .	6-53 (-19)	In:Then FM was fed Digites, find the sam	
۰.	27 340	Der FM Willes	
	FT-235	In Fil Sheet City of State	
	11	All Participants and Pa	
	17-110 15-110 al	Darffers Fil Das Beider frife Ell (113	
	17 230 FT-211	Ja. Tan FR. Smer with Pall Dagreet 670-18	
_	PT-81)	The PALINING on DC adaptation (COVID	
	All 1510-12	9-32100- 68 Made Raverer 125 web-FUT	
	10.0	Plicks Hillie AJ their Barrier Hans	
	647-015 19.34 18.10	Putter (1986-1998 Till FM anno 1210	
	15.30	Particle Reserve web FM	
	IL BTE	Beur Bitfallt Bittuntt	
	E and of	CORNEL PRODUCTS SHOW THE PERSON ALIGN AT THE CASE OF	
	8-300 9-254 9-254	Analysis and the second state of the seco	
		And a supervised of the superv	
¢	80.3mgt 8.817 90'449	the state and a site and the state	
	16-017 BC 8+0	Personal Deserver web För proper and 262	
	8.6% (PR-14	Pengilie Spapers with PM press	
		Partielle Bararan and Thi stran and this	
	12 19 19 19 19 19 19 19 19 19 19 19 19 19	Annalis Second web 751 (Second and 555 () (1997) (Second Second	
ń.	folde Bare		
	48.385	Section reserves approx AM PN PRCN, 1992. 1013-001 Section and PN PRCN, 1997. 1019 - 1019	
	55.400	STREAM AND AN INCOME IN SUCCESS OF STREAM STREAM AND	
-	Pro Stat.	An Franklingen På Berner BCB, 121 - 22.00 Referencies and ALEN HICK, 121 - 2000	
	Pers. 30150	24-136 Ten Channell's AMC/9C Server addition	
	Pre-3PC		
	5 10 C	ellenie themate and the STRE follow and the states of the	
	20-319 A	(Halls Stendton 22 Mars (SHC) with Sandhar 1229 (S Standto 2 Martinia all State (SHC) (200	
	10-150 10-200 10-270 10-270		
	45.680	Comparison and Comparison of Comparison	
	10 C	4.9 (Wedge Antile with West's out and THE \$111.00	
	EC-BL 45	46 Phillip Joint St. Par Hill	
	6.00 12		
	Ro-36 Pro-11 ef	A COMPANY AND A AND AND AND A COMPANY	
	Phillip 1	B-Sitz NB-WHITE AN FIL DIAL SHER	
1	had?	Fiel Strip & HE State water state 2 ftr later 2 State State. Alles State	
	85.38	PERSON I PERSON AND THE ROOM DESCE	
	WAT AND	40. 19000000 co-db paper 410.756 20000. F1200.00 25-920.000 g scentery. Alto Fire 10000. F110.00	
den.			
	PR-212 R_3	Pable Metmot Des Camilie ;	
199	Displayer 3	\$ 3 littles, 2'000 da, 2'000 mathematication	
	100-40 all 1010-3	Page / Inclusion Relation Int. [199.00 DIT Same Relation Internet	
4	100-002	100 Save Bolant	
1	ESCA	Besh Rayed Charger ins Silleting	
	WII	Matthey Tresser Spatter say How. 194.00	
	.md(.138	the prompty desires Assessed for Mandialines	



November 6th/7th - North Wales Rally - Llandudicu, November 14th - M.A.R.S. Rally - Stockwell Green, Birmingham, November 21st - Red Rose Kally - Horwich, Bolton.



Advertisements are expected to conform to rules and standards laid down by the Advertising Standards Authority. Most do. The few that don't we'd like you to write in about.

And if you'd like a copy of these rules for press, poster and cinema advertisements, please send for our booklet. It's free.

The Advertising Standards Authority. We're here to put it right.

ASA Ltd., 2 Torrington Place, London WC1E 7HW





425 600W 56MHz SO239 £69.95 426 3kW 54MHz SO239 £89.95 Most lowpass filters are made from thin lightweight materials, assembled with pop rivets, and do not even have earth terminals! Their performance is, to say the least, poor, Delta Lowpass Filters are designed for performance not economy, giving a tough solid construction, with attenuation slopes which avalanche downward immediately above the transmitting frequency range. No other current filters compare favourably with these designs. Delta Lowpass Filters allow frequencies below the rated cut off point to pass with little or no attentuation, while those above the cut off frequency are harshly attenuated. These filters are heavily built deep notching Chebyshev designs, ideal for preventing interference from harmonic or spurious emissions - a must for good operating. Low power models use

silver-mica capacitors and phenolic connectors. High power models use thick teflon TFE insulation sheet, brass or copper capacitor plates, and all connections are soldered.

Filters are non-polarized and non-directional and should be mounted as close as possible to your station earth. They may be stacked for additional attenuation. Insertion Loss is 0.1dB - 0.4dB approaching cut off. Attenuation is 70-90dB.



50Ω TRANSCEIVING BANDPASS FILTERS 412 250W 50-50.5MHz SO239 £77.45

250W 14

413

50-50.5MHz SO239 £77.45 144-148MHz SO239 £77.45

These Bandpass transceiving filters are designed to lessen or eliminate interference from nearby transmitters operating in close proximity to transceivers. As they are transceive style, they will also effectively reduce any transmitted spurious and harmonic emissions from your transmitter. The 412 and 413 are two stage, parallel resonant circuit, top-coupled designs. Each unit will pass the listed band of frequencies, and attenuate or block all frequencies above and below that band segment.

The filters are not polarised, and can be connected either way round between the transceiver output and the antenna. Direct grounding of the filter may in some circumstances offer better overall performance, but generally the station's earth ground will be sufficient. Insertion loss is 0.5dB.

Available only by mail order from our sole distributor:





Fig. 6: A card from Tibet where Reg Fox operated from the British Mission in Lhasa, Not long afterwards, Reg was captured and Imprisoned by the Chinese.

We all know what QSL cards are and you probably have your very own collection but, do we realise just how far back QSL cards go and do we realise the immense variety of cards that exist. Well, John **Heys G3BDQ** shares his thoughts on **'Collecting Old QSL** Cards' with you and shows you nine rare cards from his very own collection.

58

love collecting QSL cards, not just those acquired from stations I have contacted, but older and even 'antique' cards, that were once treasured by their recipients. During the last twenty five years I've examined more than 100 000 cards, the earliest dating back to 1922 - about the time when QSLing began.

Early cards are scarce and



Fig. 1: An historical card confirming the very first ZL/G contact on Top band. Incidentally ZL1AH was also my first contact on 1.8MHz.

there are still many cards about that were used after 1945. As the amateur movement has grown, the number of cards has proliferated. Amateurs often express their interests and personalities through the design of their QSL cards and these cards are a long way from the once universal depiction of callsigns in bold lettering.

These days, those OMs with deep pockets and the YLs with deep handbags can splash out and have really beautiful artwork on their cards. If you contacted some of the recent giant DXpeditions you could have been rewarded with some super productions in full colour to grace the shack wall.

The Spice Of Life?

Variety is said to be the spice of life and the QSL card collector can find variety in abundance. My collection has many sub-sections and includes historic DX 'firsts'. I have a card from ZL1AH to G6GM (see Fig. 1) confirming the very first G/ZL QSO on 1.8MHz on October 17th 1953.

Subject cards abound. I have sections on the topics of ships, glamour, humour, religion, Marconi, military, space, VIPs, advertising, scouting, field days, politics, etc. Many of the finest designs originate from overseas. For some reason (economics?) many UK amateurs are very conservative in their design choices and just pick a design from the limited range presented by the card printers.

Unusual Materials

binness Math Mapp

TX Permis

VAJBE

Contraction of the

AERIAL

OPE

AT THE COL

HALF-WAYEL

KS FOR QSO

C

O.RADIO

UR SIGS.

PHONE

UR C.W. FA

WERE REISTR

OM

AGN U

SN.

Cards can be made from unusual materials. I have a slate card from GW3KJW, several printed on wood and cork and some printed on mint

BRITISH MISSION TO LHASA 1936

73'S FROM

Y IO : GYANTSE,

SIGS WORKED HERE ON AT O SNOWRS, GMT. ON

TINKT, TH

JOINTL REINARTZ

URITISH

TO RADIO.

TRANSMITTER

T.D.T.G. C.

VALVESON

REMARK

DXCH

This confirms

Alie

EXPERIM

058 74

RX

CALCUTTA

TS THE CAN

AERIAL

ARCOM

obsolete bank notes. One card has its design made entirely from coloured feathers.

A warning though, if you must decorate your shack walls with QSLs. please avoid drawing pins or the putty-like blue stuff which, after a time, makes nasty marks which percolate through to the front of the card.

Fig. 2: Historical card from John L. Reinartz, He was one of the 'big names' in Amateur Radio through the 1920e

Choice Specimens

I.S.E.C. Watte Transmitter

icant Liter.

370-1 C U Again

I was asked to choose several cards to illustrate this article, but I have so many choice specimens that this proved to be difficult. I've done my best and here are a few descriptions of just a handful of my own cards from my own collection.

John L. Reinartz, who held the calls 1-XAM and 1-QP (Kewpie) (see Fig. 2), was involved in making the first amateur Trans-Atlantic QSOs. He also designed an effective regenerative receiver circuit which was copied and used universally between 1923 and the Second World War. Many pre-war cards state 'Receiver-Reinartz' O-V-O or O-V-1. My Reinartz card was sent to G5BV in 1924 to confirm hearing his signals from over the 'Pond' on 100 metres.

Mr. P. D. Walters G5CV was an early experimenter on the 5 metre band and was the first to receive USA television over here in 1930. On May 21 1933 he used a simple super-regenerative receiver on the five metre band when in a light aircraft over the North Sea. He clearly heard 'Dud' Charman G6CJ and other stations when 97km from London. This demonstration helped to

convince the BBC that transmissions on 7 metres could provide TV signals right across the home counties and G5CV's QSL card is rarer than a Penny Black postage stamp! (See Fig. 3).

The late Rev. Marshall D. Moran 9N1MN gave many of us a treasured QSO from Nepal. His card (see Fig. 4) has almost everything.

HAT GET RESULTS There's a

> Fig. 7: Comic card from the USA

Fig. 3: Rare card from G5CV confirming reception of G6CJ whilst flying over the North Sea using a simple receiver in the 5m band.

STATION

40.

七 P. I. WALTERS

QUKR9

TELEVISION

BAC AF

RADIO AND

BRITISH

NC QSO on . MAS Al and

031 CHEL

ship's Captain, Kurt Carlsen, held the call W2ZXM/MM and his was sent to the late top DXer G3BID. When I was first

was using the call AC4YN in Tibet. In 1946, its operator was **Reg Fox at the** British Mission in Lhasa and my card was sent to VU2BC. (See Fig. 6). At that time there were very few active stations in

Zone 23, so a contact with Reg gave a new Zone and a new country.

Older Cards

Most of my older cards were obtained from personal contacts with the remaining old timers who had been

Practical Wireless, November 1999

photo of him in his shack and even Mickey Mouse shows his face. It was sent to the late GM3PGO, whose cards I acquired recently.

Being a little long in the tooth myself, I well remember the dramatic sinking of the S.S. Flying Enterprise

more than forty years ago. The

graphic QSL (see Fig. 5)

licensed, the rarest station on the air

active before the Second World War, some being involved in the Trans-Atlantic tests of the early 1920s. Their widows were sometimes persuaded to let me have the accumulations of old cards rather than disposing of them on the bonfire or for salvage:

Over the years, many thousands of interesting cards have been lost forever. It is not too late to get hold of many fascinating cards, for many of the G3s are still with us and they have been active from the 1940s and up to the present day.

Advertising in the amateur press is one way to find cards, asking around at club meetings or rallies can also be useful. There are still many wonderful QSLs to be found and prized.

What about this 'listener report' sent to 2CX (later G2CX) in 1928? "Dear Sir, would it be possible for you to broadcast something more

interesting than 'Hello-Hello-Hello-2WR' on Sunday mornings, as you interfere with the musical programme from Hilversum? Yrs truly...

QSL cards are more than just a verification of contacts made, they are a snippet of history and I hope that more Radio

Amateurs take care of the ones sent to them and perhaps consider the design of their own QSL cards more thoroughly - you never know who will be examining it 40 years from now!

DOK C28

Roll Kluge

Ennenstratio 13 D 8038 Grobenze

GERMANY

THE HOME of BEAUTIFUL WOMEN

RADIO G-5.JO

QRI.

asp

ORM. Jar

A.R.R.S.

W2ZXM

REMARKS PLA

URFANE SIGS WORKED

HREDAL 200 NULEST

ORHOK

ORN.I

the ague

O.R.S. DX

TNX FOR OSI) PSE QSL

CARL & SNYDER, OP

MM

feature

Fig. 8: Rolf Kluge, a former radio Officer on the Graf Zeppelin, was still an active Radio Amateur in 1984. He was certainly a survivor, living through the Nazi regime and the Second World War.

Fig. 9: An

unusual card

from WBARW

in 1938. It was

Women's Lib'

regarded as

and today

would be

rather

sexist.

before the

days of

JK4N

193.

OHN HEYS G3BDO SHARES HIS THOUGHTS ON COLLECTING OLD OSL CARD

Fig. 4: Attractive card from Rev. Marshall D. Moran in Nepal for a QSO with his station in 1983.

EENVILLE

Fig. 5: Colourful and dramatic card illustrating the final minutes of the S. S. Flying Enterprise in 1952.

THE PW PERSONAL ORDER FORM

This month Roger Hall G4TNT – PW's Advertising Manager – describes how we're launching the PW Personal Order Form service to help readers buy with extra confidence from advertisements in this magazine.

any readers will have noticed how the battle for their custom has become more intense as the popularity of the hobby has declined. Fewer amateurs buying less equipment means there are now some great deals to be had but it also means that some dealers may try to cut corners when it comes to honouring their commitments. Also, as the real cost of Amateur Radio equipment has fallen and the competition for your custom has increased, some of the smaller shops have either gone out of business or been swallowed up by the bigger companies. In some areas, it's almost impossible to find a local shop and now the trend is towards mail order purchasing.

This, in itself, is not a bad thing but it does mean you'll probably be buying from a shop you've never visited and from a salesperson vou've never met. So, how do you know who to trust with your money? You could go on air and ask about the dealer you're thinking about buying from, but the risk is that there may be one or two vociferous individuals who will be happy to tell the world about their grievances while the majority of satisfied customers just keep quiet. The same is true of the Internet. The various radio related newsgroups are a good place to ask but, 4: again, you may not get a representative (or honest) selection of answers. 5:

1:

2:

3:

6:

7:

8.

92

10:

The truth is, there is no real way of telling beforehand how your transaction will be handled, how well the equipment will perform or whether it will go wrong. All you can do is to take reasonable precautions before you buy and know what to do if the worst happens. This is where we aim to help. First of all. take a look at the Top Ten Tips in the Buyer's Guide box. If you follow those guidelines before you buy, you'll have minimised the chance of something unforeseen cropping up and you'll be prepared should the worst happen and you have to return the goods.

Secondly, whenever you order goods from an advertisement in PW, make sure you use the Personal Order Form that will be printed in every issue from now on. Call around your list of potential suppliers first and then post or FAX. them this form when you place the order. It has been carefully laid out to help you make sure you've not forgotten anything and it will act as written confirmation of the deal. If you post it, don't forget to keep a copyl If you have placed the order over the telephone, still send them the form with ORDER CONFIRMATION written across it.

The vast majority of transactions are trouble free but, if you are one of the unlucky ones who does have a problem, here's what you should do. Write to the supplier enclosing a copy of the order form and the advertisement (you did keep them, didn't you?) and outline your complaint. The letter should be accurate and

brief but should also contain the details of any

Top 10 Tips

Telephone first to confirm the price and details are as in the

Ask if it's a parallel/grey import or if it came from the authorised

advertisement, Dealers often have to send in copy up to 8

weeks before the magazine is published and prices and

Ask if it is the full UK specification and if it has CE approval.

Ask about extra charges (delivery, VAT etc.) and find out the

Ask about their return/refund/repair policy for faulty goods and

if they have a restocking fee for the return of non-faulty items.

Make a note of all calls and who you spoke to and keep copies

Pay by personal credit card whenever possible as the card

company has insurance to cover all transactions above £100

company has insurance to cover an transactions above Live and you will almost certainly get your money back from them

Check everything as soon as it arrives. Open all the boxes and

check that you have been sent everything exactly as ordered. If

there is a problem, contact the supplier immediately.

If a problem develops later, write the supplier a concise and

intend to rectify it. If that fails, write to us with copies of all

relevant paperwork and we'll take it from there.

accurate letter outlining the problem and asking them how they

availability can change in that time.

Ask for a written quotation if it's a large order.

final, all-inclusive price.

should something go wrong.

telephone conversations you've had with the company. It's always a good idea to make a note of the date, time and the name of the person you're speaking to whenever you call a company.

If the supplier fails to resolve the matter to your satisfaction, contact us and we will be happy to take up the case on your behalf. Just write (no 'phone calls please) to Roger Hall, Advertisement Complaints Dept., PW Publishing Ltd., Arrowsmith Court, Station Approach, Dorset BH18 8PW enclosing copies of all relevant paperwork and we'll take it up with the supplier. We have helped many readers in the past and almost always succeeded in putting matters right but this has been on an ad hoc informal basis. Now that we have formalised this process, we can only accept complaints if the original order was placed on the PW Personal Drder Form to show you bought from an advertisement in PW and not from one in another magazine. Also, the order must have been for goods that were advertised in this magazine (but not in **Classified or Bargain Basement**

advertisements) and not for goods that did not appear in the advertisement. Not only will we help you to pursue your claim, we will also publish in the magazine a selection of the **Buyers Guide** complaints we receive and the responses

from the advertisers. This will help other readers when it comes to deciding where to buy from

and who they prefer to deal with. We also intend to publish rulings from the Advertising Standards

Authority. When we get complaints about the content of advertisements, some of

which come from readers and some from other dealers, we refer them to the ASA whose job it is to decide whether the

advertisement is legal, honest, decent and truthful. They then make an impartial ruling in favour of either the complainant or the advertiser. Up until now, we've just asked those concerned to comply with the ruling but now we're going publish those rulings in the magazine so that readers can see for themselves how advertisements are judged.

We hope our Personal Order Form, along with our offer to take up complaints on your behalf and the publishing of complaints and ASA rulings will make it easier for you to make an informed choice when it comes to parting with your money. You should also look out for buying advice in future issues of PW where we will be bringing you features on your rights when buying and returning goods, the pros and cons of buying 'grey' imports and many other topics that will allow you to buy with extra confidence from advertisements in PW.

THE PW PERSONAL ORDER FORM

Use this form when ordering by mail, FAX or for telephone order confirmation

mpany	I LEADE A	SUPPLY THE F	OLLOWING	IIE/NO.
les contact	The second s		-	
dress	QUANTITY	DESCRIPTION	UNIT COST	TOTAL E
Postcode				
te & time of telephone order				
der reference number (if quoted)				
espatch reference number	1			
USTOMER DETAILS				
ame				
dress				
Postcode				
aytime telephone number				
XX number				
EL INTERNY DETAIL				
ELIVERY DETAILS				
elivery address				
Destas de				
Postcode				
greed delivery date rms of warranty/money back/returns policy				
mis of warrantymoney backnetums poncy	- 1 00 kia		c c c c c c c c c c c c c c c c c c c	
			1000 - 10000 - 1000 - 1000 - 1000 - 1000 - 1000 - 1000 - 1000 - 1000 - 1	
AYMENT DETAILS	00 C 00			
Tick method of payment				
Credit card				
Cheque				
Debit card				
Postal Order	And the second second		SUB TOTAL	
REDIT CARD DETAILS			DISCOUNT	
edit card company			CARRIAGE	
ird number				
art date		INT APPEARED	SURCHARGES	
piry date	IN Practice	al Wireless	VAT	
gned	ISSUE NO.	PAGE NO.		_
	_		10 X 4 X 1	
te			TUICL	

Don't forget to keep a photocopy

To order any of the titles mentioned on these pages please use the ord

Up until the Year 2000, we will be focusing on the last century of Amateur **Radio and events** which have shaped its course. Last month we took a look at such books as Tesla - The **True Wireless, 100** Radio Hookups, Watchers Of The Waves, World At Their Fingertips, **Crystal Radio:** History, **Fundamentals** And **Design and Wireless** For The Warrior -Volume One. **Continuing the** historical theme this month, the 'Book **Profiles' on these** pages, compiled by the Editorial team, focus mainly on elements of Amateur Radio such as Tesla. twinplex regenerative receivers, neutrodyne receivers and valve receivers. We hope that you enjoy reading about them and that you'll consider expanding **vour** historical **Amateur** Radio knowledge with one or two of these books.

TELEPHONE, FAX, E-MAIL OR USE THE ORDER FORM ON PAGE 82

ROOH PROFILES

T

ENTURY

ta. Forgatten

The Man Who Invented The **Twentieth Century**

Robert Lomas

The author of INVEN the book. Robert Lomas: has given this book the sub-title: 'Nikola Tesla, Forgotten Genius of Electricity' and goes on to write a fascinating account of Tesla's life story:

"Using Tesla's own writings. contemporary records, court transcripts and recently released FBI files. The Man Who Invented The Twentieth Century pieces together for the first time the true extent of Tesla's scientific genius and tells the amazing tale of how his name came to be so widely forgotten".

Intrigued? Then this book could be for you. It takes on a narrative style and is very easy to follow. It is all too easy to get caught up in the narrative - you begin by

winp

Receivi

Regenerativ

oy T. J. Lindsay

reading the first page and the next thing you know, you've read five chapters - I know, it happened to me! (Rob). And us! (Jo, Tex, John) If you are a

Radio Amateur who would like to know more about Nikola Tesla, even

if it is just out of a general interest for all things radio then this book will make a fascinating read. MAN WHO Some chapters ED THE include: 'Promising TWENTIETH

Beginnings'; 'A Little Theory Goes A Long Way'; 'Let There Be Light': 'Resonance and Radio': Wireless Power -"A new and glorious age for humanity!"; "The Turbine, the Nobel Prize and

the Edison Medal'. This book comes Highly **Recommended**

How To Build The Twinplex Regenerative Receiver

T. J. Lindsay

The front cover of this book claims: "Build Three Different Hot Performing Shortwave Regenerative **Receivers:** The 1934 Doerle Twinplex; The 6SL7 Twinplex; The Solid-State Twinplex".

T. J. Lindsay, the author of this book, says that in this book he will "show you the details you need to bring the original 19 Twinplex to life, as well as a couple of

variations". So, if you've ever wanted to build yourself the twinplex regenerative receiver then this could be a good place to start.

How To Build The Twinplex Regenerative Receiver is only 63 pages long but it contains such chapters as: "The "19 Twinplex"; 'Building the Twinplex'; 'Firing Up the Twinplex'; 'The 6SL7 Twinplex'; and 'A Solid State Twinnlex'

The text is very easy to follow and there is also a lot of very good, clear circuit drawings and photographs to help you along your way. This book comes Recommended.

How To Make A Neutrodyne Receiver F. F. Webb

"The Neutrodyne circuit is the result of nearly three years of research and accomplishes perfectly the results that have been sought so long. By means of special, extremely low capacity condensers, known as 'neutrodons', the natural coupling capacities of the radio

How to Make

a Neutrodyne

Receiver

frequency tubes and the intermediate circuits are neutralised or balanced out ". Interested in knowing more? Then why not give this a book a try How To Make A

Neutrodyne Receiver reprinted by Lindsay

Publications Inc. will be of interest to those Radio Amateurs who would like to know how to build a neutrodyne receiver. How To Make A Neutrodyne Receiver is small enough to keep on your shack desk and not be in the way

This book contains some interesting drawings as well as easy-to-follow text and

form in this issue or telephone Michael or Shelagh on (01202) 659930.

instructions. Some of its chapters include: 'Advantages of the Neutrodyne'; 'Description of the set'; 'The Vacuum Tubes'; 'Building the Neutroformers'; 'The Neutralising Condensers'; 'Assembling and Mounting the Parts' and much, much more. **Recommended**.

Wireless For The Warrlor Volume Two Louis Meulstree

If you saw last month's 'Book Profiles' on page

91, then you would have seen the profile on Volume One of Wireless For The Warrior which concentrates on Wireless Sets No.1 to No.88. In this

In this month's 'Book Profiles' we are taking a look at Wireless For The Warrior Volume Two:

'Standard Sets Of World War Two'. Once again, this is a book dedicated to looking at "A technical history of Radio Communication equipment in the British Army" only this time, as the front of the book tells you, it concentrates on the sets used by the British Army in the Second World War.

In the Introduction to the book, the author, Louis Meulstree explains: "The books are merely written to serve as a reference for anyone interested in the technical history and development of British Army radio equipment".

Louis goes on to say that the majority of this book is taken up with "descriptions and illustrations of fitting sets into a variety of vehicles. This has been done explicitly as it shows the sets in actual use and also gives illustrations of the many station ancillaries".

Wireless For The Warrior, Volume Two is an extremely detailed book with some very good illustrations a must for Second World War British Army communications enthusiasts and, although not cheap, it is a very big book with a lot of information on Wireless Sets such as the No.10, 19, 22, 38, 46, 53, 68 and many more besides. Highly recommended.

RCA Receiving Tube Manual Reprinted by the Antique Electronic Supply

This popular reprint, put together by the Radio Corporation of America (RCA), comes in a wellpresented paperback format and is essentially a designer's handbook. Prepared, it claims, in order to assist "... those who

work or experiment with electron tubes and circuits. It will be found valuable by engineers, service technicians, experimenters, students, Radio Amateurs and all others technically interested in tubes"

Not only a valve listing, the RCA Receiving Tube Manual

comes complete with 'thumbnail' design data for the RCA's receiving 'tubes' (the American term for 'valves'). Not only this, but it covers application notes, theory, practical circuits, base pin-outs. internal circuitry and much, much more

Its 384 pages explains a lot about.



RCA

Transmitting

Tubes

valve theory and their applications and some of the chapters include: pply regether o Characteristics'; pon of Electron Tube

Characteristics'; 'Electron Tube Applications' and 'Electron Tube Installation'. Very Highly Recommended.

RCA Transmitting Tubes • To 4kW Plate Input Reprinted by Antique Electronics Supply

Are you trying to build a valved linear? The RCA Transmitting Tubes - To 4kW Plate Input will point you in the right direction. It is a 316 page book covering valves from the 955 'acorn' type (yes, it was a transmitting valve!) to well known favourites such as the 833 and 5763. Apart from anything else, this book is an interesting read. Packed with

information, pinouts, design data and circuit ideas (including amateur band transmitters) this book will prove yery useful for collectors and constructors alike. Again, such chapters include: 'Power-Tube Fundamentals'; 'Construction and Materials'; 'Power-Tube Applications'; 'Power-Tube Installation' and much, much more. Highly Recommended.

01202) 659930

TELEPHONE, FAX, E-MAIL OR USE THE ORDER FORM ON PAGE 82

Please note: Cash not accepted with mail orders Please mention Practical Wireless when replying to advertisements



Please mention Practical Wireless when replying to advertisements



Website: http://www.multicomm2000.com E-mails sales@mulucomm2000.com

SEND YOUR ADVERT TO PRACTICAL WIRELESS, BARGAIN BASEMENT, ARROWSMITH COURT, STATION APPROACH, BROADSTONE, DORSET BH18 8PW

FREE ADVERTS

photograph of your equipment (a good idea if it's really unusual) to accompany your advert. Please note that all photos will only be published at our discretion and are nonreturnable.

When sending in your advert, please write clearly in BLOCK CAPITALS up to a maximum of 30 words, plus state your contact details, Please use the order form provided.



Advertisements from traders or for equipment that is illegal to possess, use or which cannot be licensed in the UK, will not be accepted. No responsibility will be taken for errors. You should state clearly in your advert whether the equipment is professionally built, home-brewed or modified. The Publishers of *Practical Wireless* also wish to point out that it is the responsibility of the buyer to ascertain the suitability of goods offered for purchase.

For Sale

2m B: 70cm (144 B: 430MHz) 4CX250B valve ineex ampthem (p.h.t. communications design with p.s.m. (450 20cm AVV transceiver, 1955 Trin TS-770E 2m/70cm, all mode transceiver, up.g., boxed. (425, prefer buyer imspects/collects: Tel: Nick G4N(V on Safby (0757) 61358, evenings.

Ageism clearout?? Marconi CR100, £40 R1155; £40. National special 80, £50. Fye Cambridge International Model PEB, E80. Nordmenob Mesa 7000, £75. BC-348-6; £20. Many radio magazinan mamuali for above. Telf. Wiabach (01945) 585857.

Aliaco DJ-X10E fur quick sale, scanner complete with battery (Drager, in excellent condition, used twice, (DR0 a.t.a. Realistic, DX-394 I.s.b./u.b./a.m./c.w. inceiver, excellent condition, offers invitat. Table Coventry (01203) 738241 of (07603) 725579

Alince DR-201, immaculate, based, with manuah, never used mobile, never used on transceive on h., carely used on transceive on on 650MHz (2425 on n.c. Reeisab; D2000 mediver, very good condition, 655 o (h.a. Tel. Mén G1MED (0126) 513073, evenings or weekands.

Allinco DX-207, (275 Only 19 monstre old. SGC smart tuner. £125, good par. £P9 (u.t.w. £50, very little used, plus carriage boxed. Teir G3MEY (01249) 7017(15 (not QTHR))

Amplifier: Henry 2002A v(s.)., mint, £1000 Elevation intator, £100, An a.t.a. AT-230, £110, open to offers. Tel: Mike on Eperim (01372) 810612

AR83D with info working condition, buyer to collect, £45. Eddystone EC10 marker type, with manual and crepart, very nice condition, £150. Tal: Staffs (0.1543) 685654, anytime.

AVO digital multimeter 2001, 275. Micronta analogue marti-meter (50LQ/V), £15. Each with leads and lifetructions and in good consilion. Bit. Alistair on Bromley 0181-402, 1314.

BC221 with book, (25: 31 set working to antenna, (20, 1155 Julis (p.s.u., working, bit tatty, (25: Telaquipment, "scopes, model S518 working, (22) buyer collects, Tol. Mawice G7HRN (0THR) on Warrington (01925) 604245

BE201 Radio complete with all contactiona, front panel cover, mounted in correct No.57 corrier, beadgest spare valve box, thee motors mounting, antennas, £150 or swap Birtish WS19 Miti with pailu, Tat. Bob Wimmer (01/230) 506165, 45 Eastly Close, Ashford, Kent TM23 59S

Centink picture & sound editor kft camcorder edit system with microphone, cables and tutor, unused, £25. fell, Ron an Swindon (01793) 331585.

Coder 70A receiver instruction manual, circuit diagraph, damage to glass dial. Coder PR00 a.t.s., both working order, £50 o.n.o. plus carriage. Tel/FADC G3SVD (01234) 720591.

DEBEG?7 7204 manner receiver, £300y ADR

5000" £700. Lowe HF-250, £360, oxchange for PRO (ecciver: Till: Essex (01279) R15020

Diamond SX-600 p.w.z. 1.8-160MHz, 140-525MHz, as new, 660. Navico AMR 10005 2m (144MHz) (.m. wrfs aw.z. tranor, mill condition, bargaini all (120, no offens: Tell: Alan on Royston, Herts (01763) 262443.

Digital multimeter portable bench type Eacort EDM2347, voltages, current and resistance ranges frequency a \$, £10, Talt (01623) 882893.

Drake a.k.a. KW2700 in good condition best offer secures, write handbook. E-mail. pr45102and.com

Dual chennel oscilloscopes, Phillips (M3209 4044/s, as new, E200, Phillips (M3209 1004Hz, g.w.g. E180, Telegulement D75 5064/s, with sparse; (E140 or acknings In), Auh 1 equipment, Tel: Cirencester (01285) 621571,

Eddystone EA12 very good condition, spare vers, £150. DX-394 Realistic, news used about 30 hours working, unwanted gift, £85. Tet. (81535) 630361

PL-110 Haver SW (st, 100W out, £100. JPS-DSP filter MPF7, £50. Discone antenna with transmit, 6. Zm. 70om (56, 144, 430.NHz), £30. 9-way coanaid swirth for loom ring. 420. Tel: GSPTN QTHR on Levels 01/3-265 4644.

For sale: ineighbours object) four section (50/4e, 2in diameter) aluminium anterina heavy duty, mast haight 20th, miver used, (20 only, bangain, Tar/50); Alike im Ripori (01765) 601527.

For sele: ERA microreader in unused condition with operating munual, associated literature and 12V supply, bargain, must clear hence only, 295. TeU/FAIC Mike on Ripon (01765) 601527.

For sale: unique working vintage ex-grivt portable receiver covaring 28-1000MHz (is three bands original documents include designers speed menual and hand-draws circuit diagrams, absolutely unique offers owne (\$400, Tak/FAX, Nike on Ripon (0) 765) 601527.

FREE to genuine school or scouts electronics/radio club. Components transformers, ratays loads odds/sodia, need space. Tek Town (S3/C8 (Q1149) (01/635) 664345 FAUC (01635) 872782.

Frequency counter NR S0MHz (small), 250, 10MHz with adapter up to 500MHz, 695, MI 10MHz broquency and timer, 255, MI whi signal generator a m. P.m.-modulation 1,5MHz-220MHz, 255, Venner 10MHz traquency, 635, Tei (10124) 454787.

FT-102, £325, FT-10120 WARC, f.m., £295 KW1000 innear, £200, Wanted HRQ 80m (3.5MHg) 85 coll, HRO IFTs, Tet: Telbert (01332) 883035, 66 Horstey Rd, Kilburn, Derby DE58 OMF

FT-736R including 6m ISONRid; (750) FT-2200 2m (144/M/tr) mobile. £160: Alfinco DR430E 70cm (439A/K/s) mobile. £180: Iscam IC.2340H dust-hand mobile, £250: Four timy TVCs; £60 each. Blackstar 0-1300M/Hz columter, £90. All board and Immanufate. Tab; (91/474) 852009 m 107803) 752971 or E-mail martin abbott@cablenet.cs.uk

Full NJ: station: loom IC-735 pius PS55 supply, 2565 s.n.o. Manuals, KW100 amplified, E220 manual. Taband beam TA33 Classic G400 plus continuiter, E220 o r.u.; gwag, accellent condition. Tel. (01407) 832197, anytime.

Haflicraft \$120, £45. Lafayette vh.f. facerver Lm. 152-1744/Hz, £40. Spring wartime recorder, outside broadcast, £25. Solarfton 7040 digital test metur, £25. Lowe vh.f. monifor receiver. 12 channel, 144MHz, tittre par channels, £15 sech. Tiel: J Bird (D1827) 65641, 24 Manor Rd, Bolehalt, Tarmvorth, Staffs

Heatherite 2m (144/Mtg) Explorer amplifier. 300W etd., emmaculate condition, just serviced by Linear Amp, C356 Komi (-706 Mill), board, E500 Yassu FT-4809, 2m multi-mode, £175 Yassu FT-707, £225. Yet: Psignton (01803) 055777.

Heathkit HW5400 synthesised transceiver with matching power supply, 80-10m (3.5-26MHz) and WARC bands, all menuals and instructions, (250 or n.t. Tel: Paul on Swansea (01792) 884855.

Howes CU-91? antenna tuner, instructions, receipt, mint, radio shack 5W 962 speaker, never used, mint, ERA 8P 34 filter with PP, Zetagi V2 two way antenno switch, £40 the lot, Tel: 0191-526 7302.

Icom IC-706 Mikil h I, and 2m (144A/Hz). C425. Tho TS120V h.f. transceiver, £185. Both new candition with manuals and original boxes. Actes 24cm (1270MHz) ATV transmitter, £55 prefer baye to collect. Tell, G6NB on Bicester, Oron, (01869) 241088.

Leon IC:706/2 as now_based. Inter used, 5560. IC:735 h,1, mobile, good condition, reanntly serviced including new battery, E400. Kenwood TS-830, good condition, £350. Tel: Bavid M0CAY/9/K3DGN 0117-931 5020 or (01454) Z28020 (nome).

Icom IC-740 Isam't been used much, good condition, £350. Tel: Dave on Herts (01582) 766410.

Toroni TC-746 y/b/J/h/I, exochent condition with UT-102 voice unit, SP-21 speaker, manual, boxed, Tel: Martin M08UZ on North Lincs (01422) 753006

Icam IC-756 h.f. 5m (50WHz) all s.s.b. Merslised three times, mini condition, still under warranty, £1200. Tel. Telford (01952) 415207,

Icom IC-PCR1000 Ryo months old with p.a.e., RRP E299.99, will sell at £200 e.n.e. or exchange for anything radio. Tel: Martin (01504) 263738 or (0403) 597494.

Icom IC-TBE 3 band (.m. hund-hukt transceiver boxed and trand new, unwanted pft, E230 including postage. Tel: Jim on Harts (01462) 631370.

Icom ICR-7100 wide-bandrecensel, 25-20004-Mz all mode coverage with JBA preamplifier, 5A p.s.s. and Icom AH-7000 base discone antenna and gspitgels, all mint condition, complete listening station for £750 oung; Tel: Simon (01768) 885100, E-mail siandvir@tesco net

Icon ICR-71E first class condition, first class radio, £m. board fitted, £400. Trip R2000 plue vh.f., kile new, 3250, JRC NRD-525, eccelent radio, excellent performance, £450 gr swap mitios. Talk West London 0181-813-9193.

Justi \$100 deiay wheel printer - Camtrumics Parallel Input, complete with six assorted daisy wheels and handbook, E50 o s.o. Rotand DXY880A plotter - HPGL compatible - Centronics parallel/serial inputs with a selection of plotter pens and handbook, E75 a.t.o. Tel: (01202) 393880 or FAU: (01202) 300213.

Kenwood R5000 VC20 voice, 12V, mim, board 0520, Datong PL3 as new, £60, ICS FAX-1 excettent, £50, Tel: Dave MM1DH0, (01383) 874634,

Kenwood SP-23 speaker 123mm (w), 96mm (h), 235mm (d), half price, E30. 0-1 mA meter for 1970 SNR, etc. Manne elec, CS.-Mediphone adapter bligh to low impedance, quarter inch plug, E5. Taylor model 127A, manual, 9at Edwards on Bury St. Edmunds (01284) 827379.

Kenwood TM-9207 dust-hander, 2m. 70cm [144, 430AHz] with extran, E250. Standard C5800E 2m., E55. No collevear antennas, 2m, 70cm/50MHz, 255 + 44 att in good condition. Tel. SW Lundon 0181/-957 2314.

Keswood TM441E 70cm (430MH;) f.as. mobile complete wrth mount, etc., 2200 a.n.a, Unused matched pair Reytheon 6LR6 valves, 520 a.n.a, Marante audio CD player model CD273; £150 a.n.a. Teil Peter G3UXH (01634) 250552.

Kenwood TM733 daal-band mobile rig, whi full full full detachable front panel, mount lat, extended receive, awaifiest condition, in box with manualis, £200. Tait, Bristol (01275) 794076.

Kenwood TMG-707 2m plus 70cm (144 plus 430MHz) mobale radio. VS-3 woize DRF4C front panel unit, £275 o n.o. Alinco DJ-V5 hand-bekt with dry cell case, big NGcd, 5.6V only one month old; £200 a.n.e. Wanted; 2m matti-mode. Tat: Mick 2516/50 on Barnsley (01226) 742971, after 5pn.

Kanwood TR-751E 2m (144M/hz) multi-moda rg.c., manual, (2325: Darwa LA2065R 2m amplifike, 826; vg.c. Yaesu FT-230R 2m 1m., box, manual, vg.c., 6140; Credit cards weicome?P; post cetar. Tel (01.206) 296946; daytime, (01.256) 880656, evenings

Kenwood TS-430S (Lm and all filters and PS-30m 30A p.s.s. and p.m.t. meter as new and borad, E500 the lot, Tel (01246) 236496.

Kenwood TS-530S, mint condition with minual, also KW eree?? match a.L.u., v.g.z., E205, buyer collects or pays carriagia, Tait. Don (34PLE (D1453) 756311.

Reewood TS-530SP transceiver and s.w.f. meter 1.8-150MHz and manual spare (2017) 51458 128Y7A, all excellent and as new. condition, £300 e.n.o. Tel; (01246) 236495.

Kenwood TS-790E 144/430MHz. good

consistion, £950 o.e.o. Telt Tony GOCZV on South Carve, East Yorkshire (01430) 422657

N2 2M12 Yagi for 1-44MHz new in box, too big for OTH, 12 elements and superb quality, £110, including shipping or picth it up for £100. Tel Paul G7GUC Lincoln (01522) 723440,

Marconi 2370 Spectrum Analyser covering from 30-110MHz, complete with manual and leads. excellent condition. £375 oft to Tel. Gordon (01258) 817474.

MFJ-407D kayer brand new never used with paddle, ESO. Lake Electronics OTR7/5 40m (7MHJ) ORP transceiver, factory bellt, as neve C75, Postage, £3, Tel, G2BGC 0151-427 1903

MFJ-618 Morse Tutor, as revit; boxed, E32. Tel: (01487) 623879.

Microwave modules 144-100s, 100W 144NHz linear, 10W input, built-In switchable preampbiline, good kieae condition with operating manual, 200 plus postage. Tel: John (01363) 721523.

Mint condition Icom IC-746 r.w. and 8.3.b. Rittens fitted plus SM20 base microphone, SP7 speaker and GSRV, £1300. Tel: Cave Patrick G8EGM (01692) 478314.

Mirage D3010N 70cm (430MHz), 100W lineer, nexel used, E208. Wanted, tower sectione, 10Hy long, 15in sides, triangular bolt together, Tel: Roger G3LDI (01508) 570228.

R1155 with p.s.a. g.w.o., £100 Tel: 0181-427 5257.

Recal 1732 iste model (1997), backlin, 14z readout, 0.3, 1.0, 2.7 (e.s.b./, 3.b.), 3.0, 5, 1694z crystal (ihers.c. ex., e.m., e.s.b./, 5.s.b, f.m. modes, pristike confidition with operator/workshap manual, £300 e.v.n.s. Teit Martin on Gios (01242) 815281,

Racal RA-17L receiver, £95. Inwette selid state twin beem "scope, v.g.e., £60. Telttonia 100MHz twin beam "scope, probe, large original manual, excellant condition, £120. Tel: (01203) 672438

Racsi RA1772, C400, RA1792 with cabinet, service manual, C650, Turking aid MA2232, E200 New frost circuit baget with displays for RA1792, back III, E250, Tet Peter 0161-743 9544 or 0161-876 4153.

Receiver RA117 in cabinet works well, £100 o n.o. Tet: David Paterson (01132) 711279, 115 Windsor Rd, Birstall

RC oscillator type 16200DM level sine-square wave, 13 ranges output level indicator, 3Hz-1MHz, 650, Tel (01623) 882893

Bealistic DX302 receiver digital lots of features good condition with workshop manual and handbook, ESB. Codar RQ10 D Multiplier, good, ETS, Also ATS changeover switch, ES. Tell Suffork (01359) 244349.

Realistic DX34 receiver, boxed, is new £80 o.n.a. Umdah Sportcat hand-held scianner, 29-950MHz, shanger, manual, £80 o.n.b. Yupiteria V1225 ahund scianner, new charger, manual, 270 o.n.p. MBA Reader reads. Morse baxdot, **(20** o.n.p. Tal. (01924) 896604.

Rediton 55ia receiver g.c., £150, handbork, Racal 1772 receiver, g.c., £358, handbook, Racal 1217 receiver, g.c., £200, handbook, Receiver 219, g.c., handbook, £80-1el. (01244) 815681.

Ratfrement sort-sut: hand-held - mobile all opcondition, many esthats. Icom IC-026, 2m (144-Mbld), DBC Icom IC-046, 70cm (430MHd), 000. Standard C828M 2m compact mobile, 12 channels, crystal control with mounting bracket, 590. Tel. John 63/IME on Richmond Upor Themes 0181-891 2248

RF signal generator Trip SG-402 H00Hb-30MHz, six ranges, £50, Tel. (01623) 882833

Roberts RBG1 portable, as new, bound, RDS, mix/Aux/Lut_s w/u.s.b./A.s.b. superbion 80m (3 SARH) atc., clock, scan timer, dot matrix working input 8.1, gain, a.L.u, cost £200 accept. £100, 16(: (001608) 852488

Short Wave Magazine (1971-5) Radio Communications (1970-80), various Practical Electronics, Practical Wireless (1970s period) offers, Tel. (01628) 776215.

Silent kay Sale G4PIY, 35ft tiltover leinamast (will need new ground post) CDR rotator control unit, h.f. 3-element Weston anteinna D/33

ntled £450 0.0.0 Tet Surrey (01483) 472251.

Storage oscilloscope Textronis 7912 10MHz dual channel and manual. £150, Tel; (01623) R82893

Strumech versatower 60, 18m heavy duty tower model SP50, dismantled, base unit had to be cut therefore some welding (or next cher) required Cost new, £2400, price £350, no offers. Tel: Peter G3UCA on Preston, Lancs (01772) +94474.

Teingraph tage perforator model 1553Call spool of new tape, v g.c., photo if reaused £25 dius campae. Army Morse hay 2A28655 with cover, unused. £25 Tel: Peter (01771) 623654

Telescopic three section wind-up lattice to 39R extended c.w. rotator housing v.g.c., £350 oinio, buyer collects. Tel: Jarreny on Northolt 0181 864 1468

U

Trio JR310 amatinur bands receiver, 3.5-29.7MHz, £75. Yaesu FT-0X401, 500W output. h.f. transcener, mint, £350. Hallicraften h.l. Hoser amplifier, HT41 rare, £160, Second World War Bendis ratio compass, MN-26C with remote pontrol unit, £170. Eddystone 740 receiver, 550kHz-28MHz £130. Tell Yorkshire AT14871 R87978

TS-450S apped condition, £475, TS-130V linear tuner, external synth manuals for sale, £250.

51/1 Second World War spy transceiver, 52/1 receiver webted, I am also allawated in other spy/clandestine sets trem any panel or origin. Bit 0181-505 (BCR), avenues.

All early wirpless sets from 1920 through to: 1940s vesiced by serious collector. Lacting for crystal artis, early velves, form speakers, Manie lays, lander, stap went Drate 4NB blanker for R4C. Tet Jim

Altai 'scope wanted Type OSTSM, buy an away to letegup OEI twin trace in vige. 'ait: Doing (D) 4500

Any technical data on Hustilitit modul HW-7, thee band banacaiver, looking for at least a circuit diagram with component velues and allowment mitruistoirs, can give help pictus. Test Andrew John Humphrise (01926): 423120

BMOS 1444MHz lubour ump, 10/1004/ output, man be is g w.e., £100, elso copy of Buyers Guide To Amereur Radio by Angus McKanzie. Tat. John (01383) 721523.

Editystoce 749 circuit plus manual Lafayette HE30 creating bia menungi, working or non Pino 9000,9130. Also externizione on Pipe PEP posterphone, Crystatis, testeneous, enable Riend Interny Panamonic carphone 1292 ZaH, Set Jank on Ponsimouch area (91708). 232645.

Gerrerd pick-up certridge holder for Gerrerd PA Mill turntable circa 1980 with or without certridge Tel: Berrie K01676) 521088.

Mand rate speaker for old bat working S828 mobile rig. Tel: Basil GRCCD on Martow, Bucks (01628) 472695.

Help wanted Tuning cont Bout tor Crown CEC-

Telephone Number

Wanted

FAFRU (0) 202) 510400

)SITAR

ACC77, bored, will post, Tel. Ted on Bedford (01234) 357087

TS-830S, AT-230, SP31, new condition, bo Whitemete transcerver 10% working order 3.5 28MHz £70. Tel: Grimsby (01472) 822067.

TS430, SP430, PS430 h.f. vanacenver, £450. Icom PCR-1000 with DSP, £220. Yaesu FP12-p.s.s., £30. All boxed, all escellent condition with manuals, all o o o. Tel: Gosport 0239-252 7368.

Two rarely offered receivers: JRC NRD-505 plus the Heathkit Mohican, both recently serviced and realigned, open to sensible offers pliect "phone, write or E-mail. ver to inspect/c Tel Mare 0191-505 6303, 120 Loughton Way, Buckhurst Hill, Essex IG9 6AR E-mail terms 4 comedicioners or where com

Ultra 1950s valve receiver, Roberts 1960s portable receiver, three bend, Necker Hetald receiver, offers on £30 sach. Tel/FAX: Devon 8015471281631

Universal M8000 decoder manuals, etc. £450. Or exchange for an IV.1. transceiver Tall: Isle of Wight I01983(882643

the in total, assorted types, used. £30 e.n.e. Tel: (01322) 342649 for détails

Vortexion Right toel-to-rasi valued professional Tape recorder, three motor version, complete unit, major overhaul/rebuild required. £325. Trio 520S mint, dAir sem transmatch E40 Tet (01269) 870076 a Lu., £195 Tel. Martyn (01422) 251520

6564, steviso radio recorder. Tot. Jones (01/287) 235941, 2 Bro Doudder, Panial, Carmarchen SA32 7A5.

Icoli IC-275 cr smiller 2m (1448,01g) mette-mode tosse transpower Teit, John GEU/WV (01493) 750135.

com UC-765 in good condition with no. icolfications, piesse ring with details and price. Tel ing on Kent (01797) 361438.

Laternational and American collocats, can collect Midlands area - NOT completer data? Tel (01908)

Kenwood **15-3005 service menual** wanted Also does anyone laser the Web site for the Anexican who review digital boards for Kenwood **930**/? Tel Marge (01422) 251529

Mains transformer for Yatzu FT-9020bl for a well used transformer, for Harry on Batford. used transbarrer (01525) 404165

Meccane crystal set midd from November 1922-middl RS1 or RS2 and/ar Meccano parts to make, one sinywary or No 10 set in cabinet set and green spanse, collection possible. Tail: Penet legito or Surmy (01372) 454381 or (0374) 128170, amytime.

MFJ antenna tuner Bally 1.1. 100W Set. Murray GBAAS 0113-266 5287, E-Smith General model no

Old varies audio amplifier and pre-annolier wanted, pretwathi Lask or Guad, but wything whe a net transistor might be OK. Tet: Yorkshire (0):4821 887938.

Operating and service mansals for icon (C.240 Alg. genetics manual for Yansa FT-7576C Bd. Chen G30G (01305) 252005. § Annaes Graen, Dorcherts Dorset D11 2PS

Seek photocopies of all reference toxics on "Maccase Crystal Sets" from the Meccate magazi-ol dis 1920s and any restruction sheets. Any help picase, Tal. Anshrew Humphress (31526) 423120 Help rand operating and any other information on toon IC-295 2n (144MHz) 1.m. rg, 1st. Rod G48WF Committee 15309 243541

Shining SS1055 (a) boards, wanted, would

Wireless magazines offers - Wireless & IV Revent 1924/26/34, Wireless & TV Review Special Radiolympia '35, Popular Wireless, '35, Modern Wireless '28, Bestway Constructor Guides, 20, Wirelass Magazine 79, blue-prints crystal sets to 5 valvers American Wireless supplements wireless inade easy. Tel Lancashine (01254) 382339

Yaesa 1000SDX rater, £270. Cowl Gill motor and Setsyn and streck indicator £150, 5-element Hound Yagi, 2250. 2m (144MHz) 100W amp. £125, home-brew p.s.a. 30A, £28 Heath noise tridge, £35 Tex (01974) 251420.

Yaesu equipment based, two months old?? FT-290 at all modes h f. transcerver only used on monive, matching speaker (SPB) full coverage including 6m (50MHz), £850 a.n.a. FT-842 all mode full coverage (1000 FF-8100, £200. Tel, Mark Cargill on Phin (013331352111.

Yansu FL-101 transcolver matches FR-101 receiver, v.g.c. with box and manual, £190 o.n.o. Ten-Tec Century 22 transcewar/receiver, good ORP ng, E120, KPC3 plus, never used, E100, Tal: Pete on Bristol (01454) 882465.

Ynesu FRG-8800 receiver, band with nanual, v.g.c. £200 for quick sale. Tel: 1016701 850402, mobile (07971) 339801

Yeesu FT-1012D Mkill mint condition. ILE-rig,

consider scrap \$\$1055 with f.m. boards. Tel: Bran 0151-625 3632

Still wented: recerpt outsizes of RS Compresents and Fernell catelinguos, will colloct, 23cm (1296ABH) 's w.r. meter, 23cm quad leap acternal, etc. Tel Duncan G7P15((01436) 232482.

Teleprinting equipatient of all kinds someof for polecters, apportunity old pringmen dama, but anything to do with teleprinting yould be of interest fer. Yorkshims (01462) 882/938.

Timester geosterionary weather satellite-complete sat up wanted. Tel: David (01902) 765150.

Valve SAF4 or equivalent, ICs TMS 1121 LM443A. Tel: (01308) 857625

Velve type I15 or 03/04/20 ex-equipment (III, as tong as working, Tat: Sare G3/04 (31/47) on Stoke-on-Trent (01/102) 283349, 45 Golborn Ave, Meer Hadill, Stoke-on-Trent,

Wanted: CB basisceiver converted to 10m (28MHz) must be good, will exchange grid do noter Anar RDMB with instructions, exchange and MAASARY, 14APDr c1, 3vanzbert presentative instructions. Net (01:254) 832350

Wested: circuit diagram for SEM Electronic lumin small box type tune lary speed ficat panel way costs refunded. Tat: Sric G4MF on Blackpool area (01253) 776685

Wantell: Service information or Pye Piccaship 6000 measure, made as the 1950s and any privice Information on Dynahrt (USA) of the same years. The Surrey (81372) 467264

Wanted: Wevecom Wilj00 or Universal 8000, staat to med, cosh willing: Tel: T.P.AcCelland 81-4536452 (from UK diel 00-353-1-4538452), 17 Thomas-Cavis St, techcore, Dubliti, Iratiand

Waden mains transformer type SRS/152/1 Secondary 670 1/6709 et 180m/s wartedite report old prover supply Tel Denis (310/18 0151-652 7454, daytme, 0151-342 7500, eyinnings.

Yaesu FT-160 all amateur band 160-10m (1.8-28MHz) transcenate, 260W p.e.p. in thint condition with p.s.a. and original packing, £490. Lowe HF-225 receiver with battery pack, isst., sync. board, key pad, as new, £300 Tel' John on Coventry (01203) 462581,

Yaesu FT-2908 ich1, multi-mode with case. NiCada charger, mag mount antenine and menual, £150 o.n.o. Tel: Rob GBULD on Heatings (01424) 798085 pr (01424) 220812.

Vaesu FT-757 GX2 and Yaosu FP-707 D.3.M. with manual, will work ORP/P, £400 o.n.o. Tel Edward GOWDT on Newcastle (01782) 717837

Ynesu FT-757GX Mitil (me up consisting of transceiver, FT-757 auto a.Lu., FT-757 HD p.s.u. atl boxed, used very little, in excellent condition for sale as full line up. 6660 Tel: GOLW/2 0161-427 1809

Yansu FI-757GX £300, Yannu FI-900, £800 Vaesu FRO-400 receiver, £60 1el (01553) 532901.

Yness FT-800R dust-band 2m/70cm (144/430MHz) mobile transceiver with wide and receive coverage, g.w.d., never used mobile, E.W. of accessories and boxed, minf. condition, £255. Tel. Jun on Leens 0113-281 3718

Ynesu FT-840 h.f. all mode 100W MF,J-949E h.f. a.t.u. both mint boxed. Zurich 30A o.a. Kamonics Kam TNC all mode hit, vht. £475

the fot, Recal Syncel N.I. manufack, 2-81/04z £100 Capco 300W at u., offers, possible of exchange, swap, WHY? Tel: Mr Howlett, (01438) 750450 evenings, weekends, Days (0831) 660944

Ynesu FT-902DM 12-240 with manualit, noare eet/51468 valves, mint condition, £368. Ahnoo DX-70TH 100W N.I. with relief lead, as new boxed, £475, buyer to collect. Tel. Ken (01509) 813175, eveninus

Vaese FT 998AC II.7. All mode transceiver; with A.L.L., Mayer, DSP filter: 250Hz, 500Hz, 2 AkHz crystal filters, manual, boxed, as relys, £795. Yaesu FT-736R 2m. 70cm (144; 4306/01/) m mode base. 9\6 mod., manual, boxed, as new, 2650 Teri Taunton (01823) 288200

Rules on how readers are to send their Bargain Basement forms is changing - for news of this, please see this month's 'Keylines' on pages 8 and 9.

Exchange 144MHz linear amplifier 10W in, 100W out, pre-amplifier, m Deverad, 655. Netser RO44 hand-held scance, arans Somm SLR camera ford auto focus), 14MHz hand-held scance, 880. Ward CTCSS, Tel: Ian MDB2P on Cambria (01229) 582867

Exchange Hillomast, four sections, extends to 56h, very tobust and heavy for WHY? Tel. Hugh on Alifton Keynes (01908) 366399.

Exchange or sell Kyosho High Wing Training Aircraft (modelf) complete CALCHARING OF Self XYDSND regin wring injuring American (models) can with engline and remote controls (4 Channel) exerything you need to Will exchange for Heavy duty rotator or self for E200. Call Dave on (01993) 212467, after 5pm.

IC-251E v.h.l. mutti-mode base, 1C-24ET v.h.L./u.h.l. hand-held with dual-Nexa M. W.R. WHUTHINGO UPSC: UPSC: UPSC: WT FUTT. HARDING WHO C band amplifier: all based as new. FC-757AT acto a Lu. FC-700 & Lu. Kenvrood u.h.L. mobile MCB0 microphone. \$9530 speaker, sell or performed for white Auto A working. The brucher invector openance interestimoto suns, insume recourting upremits ar and systematic, and a suchange for whit Jush I, mobile. Tel: Norfolk (01953) 884305, (01953) R84305

Icom PRC 0-13000MHz computer scanner (War98) excellent condition toom FNG 0-1 subuleAft computer scanner (Win98) excellent condition, box, manual, brought in errar, swap for Yaesu FT-70 h L manpack, must be krg.c. Tel: 01 15-930 8098.

Icom PRC 100 PC scannet G-1300/MHz, as new, boxed, swap for FG-70 mangack with accessories if possible, v.g.c. please, Tell. Nottingham are 0115-930 8096

Kenwood R1000 h.f. receiver with manual, very nice example swab for Alinoo DJX-10 or MVT-3000 hand-held scanner, also went copy of technical manual for TS-175W HET trequency meter. Jet; Alan (0) 207) 544342, attar 6om

Tanglewood active bass guitar, lead strap, carrybag, electronic tanes, 20W amplifier, all absolutely mint. Exchange for best mobile si-transceiver offered, TS-440, etc. Tel: Sheffield 0114-296 0411.

Please insert this advertisement in the next available issue of Practical Wireless.

Name.

Address

J FOR SALE

Y

WANTED EXCHANGE

please (30)

Please only write in the contact details you wish to be published with your

ie. do you want your name & address, or just your telephone number?

write in block capitals

CONTACT DETAILS FOR ADVERT.

advert.

Your advert, you decide!

B.B. Nov 99

Please mention Practical Wireless when replying to advertisements



	ANT	ENN	IAS	1	-
R-GUUU MULTIBAND VERTICAL £259	R-7000 R-5000 X-7 A3S MA5B Full Range of	40-10 20-6 20-10 20-10 20-10	£289 £259 £425 £299 £275	**	HF DELUXE BEAM £425
	IN STOCK AT		PRICES		

IGOM IC-R75E	YAESU FMG-800	DRAKE R-88	JRC NRD-545	ADR AR7030
Short wave	Short wave	Short wave	Short wave	Short wave
receiver	receiver	receiver	receiver	receiver
£615	£369	£929	£1199	£669
ADR AMSUUD	ICOM IC-RESUD	ICOMI PCA-109	FAIRHAVEN RD-500	COM PCA-1000
SW/VHF/UHF	SW/VHF/UHF	SW/VHF/UHF	SW/VHF/UHF	SW/HF/UHF
receiver	receiver	receiver	receiver	receiver
E1099	£1099	£199	£799	£249
AUR AR-32 SW/WHF/UHF scanner £349		Scanner £225	MIVT-9000m SW/VHF/UHF scanner £325	(1) (1) (1) (1) (1) (1) (1) (1)
VIERDIKE VER DELUKE E139	ORICINAL DELOXE £169	THIS ONL SMA SELEC OF OL EQUIP	ALL TION R CW	A DENCHER BENCHER DY44 COLD E129



Dual band, as no

Chest Issued humd-he fal

Alinco DJ-180 Alinco DJ-180

Alinco DJ-C1 Alinco DJ-CS

Alunco DIG-SEY Hora C-408

icom IC-207H Icom IC-2350H

com IC-2AT

Icom IC-251E

Icom IC-32E

Icom IC-970A

	IF TRANSCEIVERS	
Icom IC-725	As new.	
Icom 1C-726	HF + 6, as, new	
Icom IC-728	Board	\$499
Icom IC-729	HF + 6 as new, buxed	6.15
1com IC-735	As new, board	\$499
Icom IC-735	Board, as new	E-400
Icom IC-735	Boned, as new, great shape	£425
Icom JC-751	Great performer	E335
JRC JST-135DX	Boxed, CW filter	E\$99
Kenwood TS-520SE	Great value, great condition	£150
Kenwood TS-530D	As new, based	
Kenwood TS-940SAT	Just serviced	£649
Sateom 400	CB base station	645
Tensec Censury/22	In travel case, mint, boxed	6400
Yacsu FLDX-500	Transmitter	£50
Yacau FT-301	Rare HF set, very clean	£175
Yacsu FT-757GX	Late model	
Yaesu FT-757GXI	Boxed	6449
Yacau FT-767GX	6/2/70, boxed	1725
Yacsu FT-840	Mint. boxed	£475
Yacsu FT-840 with FM	Mint, 8 months old.	\$445
Yaesa FT-902DM	Very clean bargam set	£235
Yansu FT-990DC	Totally mint, board	\$725
VH	70/0F TRANSCEIVERS	
Alan CTE-145	2 mtr hand-held	E95
Alinco DJ-S11	2 mtr hand-held, ex-display	
AKD 3001	2 mtr mobile, ex-display	-015
AKD 6001	6 mtr mobile, ex-display	
4.41 (75.2 0.000)		and a

S THE RANG-DEC C. at the base of the dash one the large of	
2 mtr hand-held, ex-display	
2 mtr mobile, ex-display	
6 mtr mobile, ex-display	
2 mtr hand-held	
Dual band hand-held	6110
2 mitr hand-held, ex-display	
70cms hand-held, ex-dasplay	
Mint. 4 months old	£159
70cms handle, boxwd as new	
Ea-display	£240
Dual band ex-display	6299
Boxed, as new	199
2 mtr base multimode, as new	
# Extra battery	£150
The very best VHF/UHF base, as new	

ICCUL NC - WESS
Kenwood TH-26E
Kenwood THG-71E
Kenwood TM-2318
Kenwood TM-251E
Kenwood TM-251E
Kenwood TM-451E
Kenwood TM-733
Kenwood TS-780
Standard C-500
Standard C-510A
This TR-7200G
Yarsu FT-203
Yacus FT-203
Yaesu FT-230
Yaesu FT-2500M
Yacau FT-290
Yaesu FT-290
Yarsu FT-290Rmkl1
Yacsu FT-3000M
Yaesu FT-4700
Yaesu FT-690mkll,
Yaesa FT-690mkll
Yaesu PT-726
Yansu FT-736
Yaesu FT-736

Icom IC-W21E

Icom IC-W2E

AEA PK-232MBX AEA PK-232S(BX AKD HF Wavemeter AKD WA-2 AKD WA-3 AKD WA-I Baycom Daiwa CN620A Deptrop Diamond SX-40C Heathkit SB-200 Icom AT-500 Kom IC-2KL

TARIW AND DESCRIPTION	
Boxed. as new	E89
Ex-display	
2 mtr mobile, boxed	
2 mtr mobile	
2 mtr mobile	
70cms mobile, mini	£169
Dual band, deluxe set	
Great 2 / 70 base rig	
Dual band with large battery pack	
Small hand-held	1145
Mint, boxed, one owner from new	
2 meter hand-held	283
2 meter hand-held	
Boxed, mint.	£165
Bosed, as new	£195
Great multimode	
With 30W linear, boxed, must	
+ Lincar, as new	£255
Immaculate	
Top-end, dual hand	E195
As new.	
As new, with linear.	
As new, 2/70 + SAT	
6 / 2 /-70, boxed, munt	
6/2/70, + CTCSS	

ACCESSORIES TNC decoder.

TNC decoder	
As new advantage of the second property of the second seco	£25
HF Wavemeter	
HF Wavemeter	
VHF Wavemeter	£21
TNC	E20
1.8 - 150 IkW meter	
2kW debase ATU	
VHF / UHF SWR PWR meter	
As new, just serviced	
500W auto ATU	. £295
500W transistorised linear + ATU	

22	1100 Mar-3700
0	JRC NVT-56
19	Kantrouses KPC-6
10	Kenwood AT-250
ю	Kenwood DSP-1000
99	Kenwood MC-50
19	Kenwood MC-60
9	Kenwood MC-85
	Kenwood SMC-31
15	Kenwood SMC-34
9	Lake TU4
25	MFI
15	MFJ 116
5	MFJ 212
Ы.	MFI-411
19	MF1 493
0	Microset RV-45
55	M. Modules MM-2000
0	M. Modules
15	Minoreg 500MA
15	Mirage BD-35
19	NB 100-R
5	Nissa RS-402
15	Paccomm TNC-220
69	Palcomm Tiny-2+
	Protel
	Sure 444
59	Sure 444
IŞ 🛛	Watson WM-308
9	Watson WS-2090H
0	Welz CN-300

Yaevu MD-100 A8X

leom SM-6

Icom SM-6

IRC NRD, SOC

6179

E15

Desk mic.	
Power supply	
Desk mic.	
TNC, bosed, mint	043
Auto tuner, boxed, mint	
DSP unit	£145
Microphone"	
Desk nut	023
Deluxe desk mic	
Speaker mic	
Speaker mic	
QRP nuser	£45
Noise bridge	
Multiple DC outlet hox	
Machnaker for taners	£20
Morse tutor	
Super memory keyer	
VHF linear	£60
RITY to TV converter	
MML-144/30/LS	
Bench PSU 0-25V	
Linear for dual band hand-helds	£50
100W VHT linear.	£120
VHF / UHF SWR pwr meter	540
TNC unit	
TX complete packet station	
Desk mic.	
Desc mic, as new.	665
Desk mic. as new	
Desk me	
2W in - SOW-our linear	
kW dummy load	
Desk mic	

165

USED EQUIPMENT ALWAYS WANTED! ESPECIALLY DRAKE & COLLINGS

Desk mat....

THIS IS ONLY A SMALL SELECTION OF THE USED EQUIPMENT WE HAVE IN STOCK.

WATT 4, 17-E, LITTLE END ROAD, EATON SOCON, CAMBS PE FAX: 01480 216456 **SALES HOWLINE 01480,406770** WEBSITE: http://www.multic_mm2000 com EMAIL: Sales@multicomm2000.com



VHF REPORT

REPORTS & INFORMATION BY THE LAST SATURDAY OF EACH MONTH.

DAVID BUTLER G4ASR YEW TREE COTTAGE LOWER MAESCOED HEREFORDSHIRE HR2 0HP

TEL: (01873) 860679

E-MAIL: g4asr@btinternet.com

PACKET RADIO @ GB7MAD

UK DX CLUSTER @ GB7DXC

THIS MONTH DAVID BUTLER G4ASR TAKES A LOOK AT THE LEONIDS METEOR SHOWER AND WONDERS IF THIS YEAR'S ACTIVITY WILL BE BETTER THAN LAST.

The general principle of scattering radio waves off meteor tralls is easy to understand and I've illustrated it in the diagram, **Fig. 1**. The transmitting station is located at a large distance, about 500-2000km away from a receiving station. Because of this constraint, direct radio contact is generally impossible due to the curvature of the earth.

When a meteor enters the atmosphere, its trail may reflect the radio waves from the transmitter to the receiver. At the receiver, where the signal of the transmitter is not normally received, the transmissions can be received for a short period as long as the meteor trail is present. Such reflections, called 'bursts', last from a fraction of a second to several minutes. That is the general principle of meteor scatter, often called m.s. propagation.

TERMS MISLEADING

The term 'meteor scatter', though, is misleading. It isn't the meteors themselves which scatter signals beyond the horizon, but the ionised trails which are left behind as these high velocity fragments bum up. The meteors which create these trails are, for the most part, bits of metallic and non-metallic material in orbit around the Sun and are almost entirely of cometary origin.

When the particles strike the molecules of gas in the upper atmosphere the released kinetic energy raises the temperature of the gas molecules to a temperature at which they Ionise. They then form a plasma of electrons and positive ions, not much different than that in the ionosphere, except that the trail is more in the form of a line charge. Variations in mass, composition and velocity result in trails between 20-65km long and about 1m in diameter.

The trail rapidly expands as the electrons diffuse into the surrounding space due to the repulsive nature of the electrons for each other. This dlspersal effect may give rise to a small amount of doppler shift, particularly at the start of ionisation. The multipath distortion degrades the quality of the signal and becomes more severe at higher frequencies ([]44MH2 and 430MH2) where the wavelengths are shorter.

Only a small number of meteors that produce an ionised trail will be suitable for a given path and, in order to be usable, they must meet three criteria: First they must produce an ionised trail with an acceptable reflection scattering loss, typically about 70 to 80dB. This requires a meteor with a typical mass of 0.001 grams and a diameter of 1mm, literally about the size of a grain of sand.

Larger meteors, termed meteoroids, are even more desirable but their abundance is inversely proportional (fortunately for us on Earth!) to their mass. Although they produce substantial ionisation they are of little concern because their rate of occurrence is extremely low.

Smaller meteors are termed micrometeorites, of which billions: enter the Earth's atmosphere daily, are more plentiful but not as useful. These slowly settle through the atmosphere without being destroyed. Incidentally, the larger meteors that do make it through to the Earth's surface are called meteorites.

The second criteria that a meteor traff should possess is that it must lie within a common volume that is line of sight of both stations and at an altitude of between 80 to 120km.

Finally, the trail should be situated mid-way and at 90° to both stations. This last criteria can be relaxed somewhat for the more dense trails.

E-LAYER

Meteor trails ionise in the region known as the **E-layer** and this is where other propagation modes such as Sporadic-E (Sp-E) and aurora occur. On the 50MHz and 70MHz bands, the majority of reflections take place at a height of around 90 to 120km which corresponds to a maximum distance of between 2000 to 2250km. This will easily allow contacts to be made all over Europe on the 50MHz band.

However, because of the limited European access to the 70MHz band, contacts here will be more problematical, especially as the minimum distance for m.s. work is around 500km. This is the reason why reflections on the 70MHz band within the UK are generally poor.

The reflection height for the 144MHz/430MHz bands are theoretically lower as the trails need to be more dense to support m.s. communication at these frequencies. However, the distances worked on the 144MHz band are very similar with a peak occurring in the range 1500 to 1900km.

Reflections are generally longer and stronger on the lower w.h.f. frequencies such as the 50MHz and 70MHz bands. Theoretically bursts at 144MHz are weaker but increased antenna gains, higher transmit powers and a high level of European activity make this an ideal band for m.s. work. Contacts can also be made on the 430MHz band but this is approaching the limit for practical amateur communications.

TWO CATEGORIES

Meteors occur in two categories; sporadic meteors and those associated with meteor showers. Sporadic, or random, meteors arrive all the time and from all directions. Their rate of arrival varies with the time of day and season of the year.

Sporadic meteors are more plentiful at sunrise as the Earth sweeps them up as it orbits the Sun and less plentiful at sunset as the Earth rotates away from them. The average velocity of the morning sporadic meteors is higher than the evening meteors so they tend to ionise at a higher altitude and their trails dissipate more rapidly.

Random meteors are moreprevalent in late summer around July-August and are at a minimum in February. If you want to make schedules for m.s. tests then the best times will be around 0500UTC during July. However, there's no guarantee that suitable random meteors will occur during your sked period! If you want almost guaranteed results then it's best to attempt m.s. contacts cluring a shower period as these are quite predictable.

Shower meteors appear at:

particular times of the year because they travel in fixed orbits around the Sun which the Earth intersects annually in its own orbit. (By the way, please don't think of showers as a night time phenomenon as many of them occur during daylight hours).

Meteor showers occur every month of the year with the exception of February and I've shown some of the more productive events in the chart, Fig. 2.

Each shower will possess its own unique characteristics such as when it is 'visible' above the horizon, the event duration and the speed of the meteors. Each shower has a different rise and set time and if you try to make an m.s. QSO when it is below the horizon you might as well be using a dummy load for the antenna!

MAXIMUM ACTIVITY

Although most showers last a few days, the peak of maximum activity usually lasts for so many hours on a particular day. Some, like the **Quadrantids** in January, exist for around 18 hours but have a sharp peak in activity lasting maybe one hour or so. Other showers such as the **Ursids** in December will have a broad period of activity but no specific peak. The **Perseids** are above the

horizon 24 hours a day and is termed horizon 24 hours a day and is termed a **circumpolar shower**. It's important to note that there's a considerable difference between the times quoted for visual sightings and that for radio propagation. All astronomical information (and that given on the TV, such as 'The Sky At Night') is for the visual observer. Therefore, to avoid any confusion, all my comments relate to radio propagation timings, unless otherwise stated.

That said, meteor showers are not uniform streams of debris and calculating the specific period of maximum activity can be rather difficult. However, this is made easier if you keep records of last year's peak and then add 365.25 days (one year, six hours). For leap years, you must also subtract one day for all shower dates after February 29 (including the Quadrantids in the following calendar year).

LEONIDS METEOR STREAM

In a few weeks time the Earth is going to pass through the Leonids meteor stream. This meteor shower occurs every year in the period November 15-19 with peak activity **on**, or around, November 17.

The shower rises above the horizon (in Europe) around 2300UTC and sets the next day around 1230UTC giving nearly 12 hours of activity. The shower meteors are very fast, entering the Earth's atmosphere at speeds of over 254 269 kmph (158 000 mph). Besides being fast, the stream usually contain a large number of very bright meteors that produce highly ionised trails.

The Leonids shower is usually nothing to write home about. It's

regular

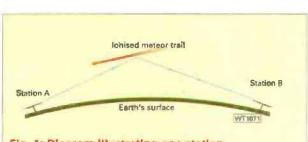


Fig. 1: Diagram Illustrating one station transmitting towards the station being contacted via m.s. - forward scatter. (See text & 'VHF Report', March 1999 *PW*).

there, year after year creating some minor activity for the m.s. enthusiasts but in the last few years the activity has increased tremendously.

Recently it has been proved that there's a connection between annual meteor showers and comet orbits. Comets are composed of ice and dust and every time one approaches the Sun the ice melts and material is released.

Over the course of hundreds of years the dust spreads completely around a comet's orbit track. However, this spread is not even and much of the material stays close behind the comet.

In the case of the Leonids shower the parent cornet is called Tempel-Tuttle and it makes an appearance in our skies every 33 years, the last time being in 1966. As Tempel-Tuttle passed closest to the Sun in February 1998 It was expected that activity during November 1998 would produce some very strong displays.

LAST YEAR

Many people described what occurred during last year's Leonids meteor shower as "brilliant", "aweinspiring", "once in a lifetime" and even that doesn't convey the true excitement of what actually took place. Although there was a small amount of activity on the 50MHz band, it was up on the 144MHz band where the real DX contacts were being made.

Shortly after the shower radiant rose above the horizon from 2330UTC on November 16, the conditions really started hotting up with some very loud bursts of signals being heard from stations-throughout. Europe.

Over the next hour or so the m.s.

conditions progressively got better as the radiant moved high in the sky. Now bursts of signals on the 144MHz band were turning into continuous transmissions, first a few minutes in length and then up to five or six minutes in duration.

It really was like a Sp-E opening but this event was much more special. Not only was the ionisation very intense but it was spread all over Europe at the same time. But better than that, you could also work stations via forward scatter, backscatter and sidescatter, in fact, in any direction you wanted.

As a consequence, it made very little difference in which direction you were beaming. Beam towards Finland (OH) and work Into North Africa (EA9). Beam towards Hungary (HA) and work into Portugal (CT). It really was tremendous.

If you did beam in the right direction then signals were end stopping. So much so that operators stopped using traditional m.s. reporting techniques and operating practices and treated it as if it was a 'conventional' opening. Signal reports of 59 were being exchanged with stations up to 2000km away and in some cases even further.

This went on, hour after hour, right through the night until the shower disappeared below the horizon around 1200UTC on November 17. Although a great deal of activity was concentrated around 144.200MHz the m.s. calling frequency) it was possible to hear stations all over the entire s.s.b. subband.

Unusually for meleor scatter operation, very little c.w. operation was heard as s.s.b. was very much more productive. The great thing was that you didn't need to run high power to work the DX. For example,

Fig. 2: Meteor Showers usable for m.s. communications.

Shower	Limits	Maximum
Quadrantids	January 1-6	January 3
Lyrids	April 19-25	April 22
Eta Aquarids	May 1-8	May 5
Arietids	May 22-July 2	June 8
Nu Geminids	July 9-15	July 12
Perseids	July 25-Aug 18	August 12
Orionids	October 16-26	October 20
Leonids	November 15-19	November 17
Geminids	December 7-15	December 14

Roger Ward GW5NF (1081) running 20W into a 9-element Yagi contacted stations in Hungary, Poland and Slovenia.

A mobile station, **DL5MAE/M**, running 20W into a small vertical antenna even managed to make an m.s. QSO whilst driving to work. With a little bit more power the results were more impressive.

John Eaton GM4LBV, running 50W into an 8-element Yagi stuck on a 3m pole with no roiator contacted stations In Croatia, Estonla, Hungary, Lithuania, Italy, Poland, Switzerland and Yugoslavia. His best DX contactson s.s.b. were Russian stations RX1AS (1980km) and RW1AW (1938km).

The more experienced m.s. operator worked even more DX with some well equipped stations making over 200 contacts during the night. On the 144MHz band the top three European distance contacts reported were G4ASR (IO81) to RW1AW (KP50) at 2231km, EA7GTF (IM87) fo SP2FAX (IO83) at 2372km and FSOWN (IN25) to LA3FL (KP19) at 2871km.

A few m.s. contacts were also made in Europe on the 430MHz band although it is very difficult at these frequencies. Over in North America the stations of W7XU/0 (EN13) and N6RMJ (DM14) made a contact over a 2036km path creating a new world record for the band via this mode.

Following the experience of last year, **Rytis LY2BIL** suggests you listen for periods when frequent two to three minute bursts are being heard on the 144MHz band. You should then switch immediately to 432.200MHz and attempt some very guick s.s.b. contacts.

A FEW WEEKS TIME

So what might happen during the Leonids shower In a few weeks time? Last year the Earth encountered the Leonid stream some 257 days behind Comet Tempel-Tuttle. On November 16/17 we will pass about 622 days behind the comet. You may be thinking that this is not ideal but some of the best (visual) showers have occurred in similar circumstances.

The large event in 1833 was 350 days behind and the more famous 1966 event (with 144 000 vlsual meteors an hour recorded at one site) was 561 days behind the cornet. Indeed, spectacular storms during the Leonlds shower are a distinct possibility for the next three to four vears.

All looks set for yet another exciting night of amazing meteor scatter propagation. But now an important word of advise: Please take no notice of the media hype that will exist on television and radio channels. The so called 'experts' got the dates wrong last year and I have no confidence that they will get it right this time around.

I predicted the exact times last year in this column and I'm going to do exactly the same this year. Stay at home during the evening of Tuesday November 16. At 2300UTC go into the shack, turn on the transceiver and warm up the amplifier!

At 2330UTC start working some of the most amazing DX you've ever heard on the 144MHz band. Continue this until 1200UTC on Wednesday 17 November. It's as simple as that!

SCATTER PROCEDURES

Under normal circumstances, you need to follow the Region 1 meteor scatter procedures laid down by IARU. These can be found in various w.h.f. handbooks but, for really up to date details, it's best to point your Web browser to the RSGB VHF Committee's Web site at: http://www.scit.wlv.ac.uk/vhfc/aru.r

1.vh/m.4e/58.html Another useful source of similar information aimed at the 50MHz operator can be found on the UK Six

Metre Group site at http://www.uksmg.org/deadband.htm These Web pages give details of timing, reporting system, reporting procedures and confirmation procedures.

Although it's worthwhile noting the correct procedure, I'm hoping that the shower will be a repeat of last year's performance. In this case, you can dispense with convention and make quick s.s.b. exchanges using traditional signal reporting methods.

EQUIPMENT NEEDED?

So, what equipment is needed to join in the fun? As I mentioned earlier, nearly all of the contacts will be made on s.s.b, on the 50MHz or 144MHz bands. In my opinion, you should try to get equipment ready for the 144MHz band as openings of this type are more unusual at these frequencies.

Although you may be able to make contacts with low power it can be a bit frustrating. Medium power 50-100W will give good results, especially if coupled with a good antenna and low-loss feeder cable.

A horizontally mounted Yagi antenna of between 8 to 16-elements will be sufficient, but it will be useful to be able to rotate it towards selected activity areas throughout Europe. Don't go for huge multiple arrays as the reduced beamwidth will restrict the amount of meteor trails it can 'see'.

HINTS & TIPS

Based on experience of last year here are a few hints and tips that you may wish to adopt. Prepare all equipment and make sure it is working correctly. Pay particular attention to the antenna and feeder system, have a standby transceiver or amplifier ready just in case.

Prepare the shack, log books, plenty of spare paper, pens. Think about operating portable from a hill top and view the meteors at the same time. Make sure you get plenty of PW'S REGULAR REPORT SECTION - FULL OF TIPS, IDEAS AND INFO ON THE VERY LATEST IN THE AMATEUR AADIO SCEN

TWD PARES

HBS 1

GWO ...

SMART



sleep beforehand as you will be up all night.

Go into the shack around 2300UTC on November 16, point the antenna into mainland Europe and start listening on 144.200MHz. You probably won't hear anything at first, but after an hour or so you should start to hear some DX stations.

Listen to the operating practices of more experienced stations before you get going. Don't stay on 144.200MHz all the time. Spread out around the s.s.b. sub-band. When a burst occurs other stations will find you. Continue this until 1200LTC on Wednesday 17 November.

It's difficult to determine when the best times will be, but I reckon it may be between 0200-0900UTC on November 17. Use s.s.b. but be adventurous. Try f.m. (with a directional beam) on the simplex channels and see what happens.

Use clear unambiguous phonetics. Make rapid exchanges, call signs and reports are all you need. Try to keep individual exchanges to

Web Watch

RSGB VHF Committee Web Site: http://www.scit.wlv.ac.uk/vhfc/iaru.r1. vhfm.4e/5B.html UK Six Metre Group Web Site: http://www.uksmg.org/deadband.htm

HF FAR & WIDE

LEIGHTON SMART GWOLBI 33 NANT GWYN TRELEWIS MID GLAMORGAN CF46 6DB WALES

TEL: (01443) 411459

LEIGHTON SMART GWOLBI HAS TWO PAGES OF REPORTS FOR YOU THIS MONTH AND IN THOSE TWO PAGES HE DIS-CUSSES PROPAGATION CONDI-TIONS FROM THE LAST MONTH, THE ECLIPSE, NEWS FROM A NOVICE AND YOUR REPORTS.

Propagation conditions during August tended to be on the patchy side according to reports, but there were quite a few occasions when longrange signals were prevalent on the higher frequency bands. That's where most of our reporters spent their operating sessions this month and a. around five seconds and a complete QSO in less than 15 seconds. May the DX be with you!

DEADLINE TIME

That's it again for another month and it's 'Deadline Time'. Don't forget to be in the shack between 2300UTC on Tuesday November 16 and 1200UTC on Wednesday November 17. Please let me know what you heard or worked on any of the v.h.f. bands during this period.

Forward any details to the address and by the date given at the top of the column. Alternatively, you may find it more convenient to make a simple telephone call.

GOOD LUCK WITH THE DX DURING THE LEONIDS METEOR SHOWER, SEE YOU AGAIN NEXT MONTH.

bagful of DX was their reward!

A number of reporters have

mentioned over the past few months

that general conditions haven't lived

up to their expectations, particularly

sunspot cycle. I must admit to having

to agree with their tentative opinions,

I don't mind admitting that the

things are not like they used to be!

last sunspot peak was the first I had

amateur and what a time I had! It was

licence - and what a pleasure it was to

morning. Maybe my memory is failing

me, but I'm sure that conditions were

The Eclipse in early August was quite

exciting and a number of experiments

were conducted by Radio Amateurs

during the eclipse period and I've no

doubt we'll read of some of them in

For my part, I listened in to the

the pages of PW at a later date.

work all over the place on 28MHz,

Still, we could be being overly

ever experienced as a licensed

just after I had obtained my 'A'

even into the early hours of the

pessimistic.

better then!

THE ECLIPSE

regarding the present period of the

73 David GAASR.

1.8MHz band to see what effect-the eclipse would have on it and, to and behold, nice strong (S9+) signals from Germany, Turkey, Poland, Italy, Russia, and Greece were heard here.

I didn't get any transmitting done though, all due to my very excited children calling me outdoors, but it certainly was something to remember, all those nice strong European and Asian signals on 'Top Band' still coming through at midday!

CHEERY NOTE!

On a cheery note, news came in this month of a 'first' in the Novice field, Paul Godolphin 2E0AOK of Bampton in Cumbria became the first British Novice to be awarded the 'CW DXCC' Award (see Fig. 1). Bearing, In mind the fact that, until recently, Novice operators were restricted to c.w. allocations outside fhe maînstream sub-bands, this is a massive achievement in itself.

Until the recently announced changes to the Novice licence, operators were forced to operate c.w. in a sort of 'no man's land' aniongst the data, Packet and beacon sub bands, so achieving DXCC on 3W c.w. under these conditions must have been a real struggle!

Well done to Paul for being the first and I'm sure that PW readers would echo that sentiment! Now, how about some Novice reports for 'HF Far & Wide', Paul?

ALIVE & KICKING

A letter also came in this month from the British Amateur Radio Teledata Group (BARTG), who insist that reports of their demise have been greatly exaggerated! Seriously, it seems that since the group held overits annual rally this year, many within the Amateur Radio fraternity have been under the impression that BARTG is no more.

Well, the good news is that it's still a going concern and membership details can be obtained from Bill McGill C0DXB, 14 Farquhar Road, Maltby, Rotherham, South Yorks, S66 7PD, Tel: (01709) 814010 between 1900 and 2100.

PROPAGATION REPORT

Now for the Propagation Report and we start off down in Yeovil In Somerset with **Don McLean G3NOF**, who says: "Except for the 14MHz band, conditions on h.f. have been generally poor during the daytime. Once again 14MHz was the most reliable band and it never seemed to close. New Zealand and Australia were often quite strong between 0600 and 0900UTC on the long path, while a few short path openings to the same part of the world occurred after 2000UTC.

"On the 18MHz band there were a few openings over the North Pole into the Central Pacific area at around 0730 to 0830UTC and the short path to Asia was apparent from 1000 to 1600UTC with north Americans coming in at various times between the hours of 1100 and 2300 UTC.

"The short path to Asla was open on the 21MHz band between 0900 and 1800UTC, while a few Australian signals were heard around 2200UTC on the long path. North America came in between 1300 and 2300UTC, with south America In the late evenings. Some African stations were heard between 1600 and 1800UTC, with the band remaining open until the early hours".

"Both the 24 and 28MHz bands were very patchy this month, although there were some openings to north and south America at around 2200UTC on 24MHz and mostly south Americans were heard during, the momings and evenings on the 28MHz band".

YOUR REPORTS

Now on to your reports for the month starting with the 10MHz band, as our reporters have been DX hunting on the higher frequencies of late. First up comes **Carl Mason CW0VSW** of Skewen in West Glamorgan who has been using slightly higher power levels this month, at 50W into a halfsize GSRV.

Carl's 10MHz fist includes all c.w. contacts with J7/PA4EA (Dominica) at 0643UTC, V47WP (Federation of St. Kitts and Nevis Islands) at 0719UTC, JW/SM3CVNVP (Svalbard) at 1824UTC, as well as YR99E (Romania) at 1828UTC and TA2IJ (Turkey) at 2213UTC.

Between stints as the QRP Manager of the Milton Keynes ARS, Sean Gilbert G4UCJ has been about on the bands and reckons that conditions have ranged from "excellent to absolutely awful"! However, receiving the QSL card from ZL9CI cheered him up a bit, only to be disappointed again when he discovered that 10MHz contacts don't count for DXCC! Sean agrees with me that this is ridiculous. Why shouldn't contacts on the so called 'WARC' bands count towards awards such as DXCC? Dees anyone know?

Nevertheless, back to Sean's report and we see that his 30W c.w. reached out this month to 4U1UN [United Nations, New York] at 0051UTC, YW7C (Venezuela) at 0129UTC, CY9CWI (St. Paul Island) at 0034UTC, FGSFR (Guadeloupe) at 2348UTC and, finally, a 3W QRP contact with UN7CN (Khazakhstan) at 2359UTC.

THE 14MHz BAND

On to the 14MHz band now and celebrating his very first QRP c.w. contact with Australia is Eric Masters GUKRT of Milton Keynes: "I've already worked VK with QRP" says Eric, "but this is my first with c.w.".

Eric was operating from the Wimbledon & District ARS Annual Summer Camp at Chessington and the only antenna used for the contact was a GSRV. Not bad Eric and I trust you

regular



Fig. 1: Paul Godolphin 2E0AOK with just some of his awards.

and the lads (and lasses!) had a good time!

Eric's 14MHz report includes 5W c.w. contacts with RA3DAA (Russia) at 2135UTC, VK3DQS (Australia) at 0750UTC and UA9JMH (Asiatle Russia) at 2314UTC. His 100W s.s.b. contacts included LU1ALF (Argentina) at 2300UTC and VE1DFG/P (Canada) at 2310UTC.

Down in Yeovil, s.s.b. DXer Don McLean G3NOF has been busy around the bands. This month he spent more time on the higher bands but on 14MHz he lists contacts with CY9CWI (St. Paul Island), UE1TTT (Russia), VC6MP (Canada) and WP2Z (USA).

Meanwhile, using 3W c.w. into an Indoor dipole, Sean G4UCJ listed contacts with DL1GKG/HI3 (Dominican Republic) at 2217UTC, VP5NB (Turks & Caicos Islands) at 2243UTC, CO2JD (Cuba) at 2247UTC and ZP5GPM (Paraguay) at 0016UTC. This was followed by an early morning contact with YV5DTJ (Venezuela) at 0800UTC and a 30W contact with VP9/N0ED (Bermuda) at 2056UTC.

THE 18MHz BAND

It seems that 18MHz was 'the place to be' this month, as most of our reporters have very long lists for this band. However, **Ted Trowell G2HKU** has been under the weather of late and, as such, was unable to get on the air as much as he'd like to. However, he tells me that he's now on the mend, which is good news. Glad to hear that you're feeling better Ted! Ted's log includes all c.w.

contacts with UA0AZ (Asiatic Rossia) at 0800UTC, as well as 4Z5AD (Israel) at 1500UTC, while operating at 1800UTC brought in EX8F (Kyrghyzstan), plus JA2ODB and JL3TEM (Japan).

Don G3NOF certainly had a good crop on 18MHz judging by his Impressive log for the band, It included all s.s.b. contacts with BV58G (Taiwan), DSSRNW (Korea), KL7AC (Alaska), FW8WW (Wallis & Fotuna Island), R1ANZ (Antarctical, 9V1XE (Singapore), PJ7/K2CSJ (Saba Island), KH6/WE8P (Hawali), SW1SA (Western Samoa), and finally ZK1JD (Cook Islands).

Also on 18MHz, but this time 'bashing the key' was Carl GW0VSW, who used 50W and a GSRV artenna to hook up with TI2WGO (Costa Rica) at 0515UTC, CO8LY (Cuba) at 0530UTC, FP/W8MV (St. Pierre & Miquelon Islands) at 1232UTC and J45K (Greece) at 1400UTC.

Evening operation brought in FY5YE (French Guiana) at 1800UTC, as well as 9M6EE (Malaysia) at 1846UTC and a switch to s.s.b, brought in TA2BK (Turkey) at 1430UTC, CN2VA (Morocco) at 1441UTC and finally Z32FD (Republic of Macedonia) at 1506UTC.

THE 21MHz BAND

Also showing promise this month was the 21MHz allocation, which attracted the attention of Don G3NOF, whose 21MHz s.b. log includes contacts with the likes of AP2JZB (Pakistan), DU1LKY (Philippines), BY4BJA (China), FR5DX (Reunion Island), AC6AA (Arizona), 6Y5DA (Janaica), V31HS (Belize), ZD7VC (St. Helena Island), SH8TL (Tanzania), UADFF (Asiatlc Russia), XV7TH (Vietnam), as well as 9V1WW (Singapore), BQ7AN (Maldives Islands) and V73CW (Marshall Blands).

"Fifteen metres" was also the place where Sean G4UCJ had a nice catch, which included 30W c.w. contacts with P49V (Aruba) Island) at 1030UTC, 8Q2TV (Maldives Islands) at 1330UTC, EP2MKO (Islamic Republic of Iran), JH3AIU (Japan) at 1437UTC, KH0HX (Nonth Mariana Islands) at 1519UTC and LU6HUW (Argentina) at 2238UTC, The pick of his QRP crop was KC1XX (USA) at 1029UTC, CO8LY (Cuba) at 2143UTC, 4L1UN (Republic of Georgia) at 1821UTC and ZP5KO (Paraguay) at 2130UTC.

Ted G2HKU refused to lie down and take his medicine it seems, as he also includes reports of his activities on 21MHz as well, listing c.w. contacts with CN2BR (Morocco) QSL via FSIQG and E21EJC (Thailand) at 1700UTC, while operating at 1900UTC brought hlm 5A1A and Eric GOKRT lists a single contact for the band in the shape of 4S7AB (Sri Lanka) at 1751UTC.

THE 24 & 28MHz BANDS

Finally we come to the 24 and 28MHz bands, where It seems conditions have left a great deal to be desired! However, our intrepid reporters were not put out by this and despite the poor conditions managed to log up a few contacts here.

Ted G2HKU listed FY5YE (French Guiana) and ZD7BG (St. Helena Island) at 1800UTC on the 24MHz band, while Sean G4UCJ also using c.w. hooked up with 8Q7TV (Maldives Islands) at 0925UTC and 777C (Republic of San Marino) at 1611UTC on the 28MHz band.

Eric GOKRT also had a go at 24MHz c.w. and came up with RA6AU (European Russia) at 2012UTC and JA7KE (Japan) for a new country at 2123UTC. On 28MHz he hooked up with ZP7APO (Paraguay) at 1847UTC, as well as CX6ABZ (Uruguay) at 1811UTC and S57UYX (Slovenia) at 1108UTC.

SIGNING OFF

Treceive encless letters from our readers telling me that they find the information in the column of great use to their DXing, especially the times of contacts given and so on, as well as letters from new licensees saying that reading the reports in 'HF Far & Wide' gave them that extra 'boost' needed to pull their fingers out and go for the RAE and Morse Test.

It's always a pleasure to receive such letters, but I must be honest and say that it is your reports which make this column a success. I'm just the bloke who puts it all together! So, thanks to all reporters for their valuable time and effort. Keep up the good.work!

AS USUAL, REPORTS & INFOR-MATION (AND PHOTOS AS I'M STILL LOOKING FOR PHO-TOGRAPHS OF OUR REPORTERS!) BY THE 15TH OF EACH MONTH. DETAILS AT THE TOP OF THE COLUMN.

PW LISTENING & OPERATING WATCH LIST (All times are in UTO)

Charlie Blake M0AIJ listens and operates:

0500-0700 on 7.061MHz s.s.b. with an NRD-525 receiver & Sloping Wire antenna and Is also busy with his mobile rfg.

John Heys G3BDQ operates:

mainly weekends during daylight hours on the 136kHz band using 100W and an end-fed wire.

George Woods G3LPT (Suffolk) operates:

an open net on 29.630 f.m. every

weekday morning except Monday at 0930 local time.

Don McLean G3NOF operates:

1030 Saturdays on 3.685MHz on the ISWL Net or 1030 Sundays on the Yeovil ARC Net on 3.665MHz s.s.b. using a Kenwood TS-950 & trapped dipole antenna.

John Wheeler GOIUE monitors:

28.600 n.b.f.m. every evening between 1730 and 2230 regardless of conditions using a Yaesu FT-920 running 100W and a 2-element t.e.t. triband beam antenna/half-wave vertical antenna.

Leighton Smart GW0L8I operates:

On 1.949MHz s.s.b. and around 1.820-1.836MHz c.w. on weekday evenings between 1900 and 2230 using a Yaesu FT-747G QRP transceiver at 5W maximum and a 60m long wire Marconi antenna.

Rob Mannion G3XFD:

Is QRT from home at the moment due to a pending move to a new QTH soon. However, he'll continue to try to get on h.f. (also v.h.f.) from his car. Normal service will be resumed as soon as possible!

Sean Gilbert G4UCJ operates:

around 0700-1100 and 2100-0000 seven days a week on 14MHz and 7MHz using an FT-307 and an Alincö DX-70 transceiver at 3/30W output and a GSRV dipole antenna in the loft space.

DATA SCAPE

NEWS, VIEWS & PICTURES TO:

ROGER COOKE G3LDI TEL: (01508) 570278 E-MAIL: rcooke@g3ldi.freeserve.co.uk PACKET: G3LDI @ G87LDI

THIS MONTH ROGER COOKE G3LDI TELLS YOU HOW YOU CAN KEEP UP-TO-DATE WITH WHAT'S ON YOUR FAVOURITE WEB SITES, LOOKS TO THE FUTURE & FINALLY TELLS YOU A BIT MORE ABOUT DIGITAL TECHNOLOGY AND HOW IT MIGHT AFFECT RADIO AMATEURS.

Ever wished you could remember to keep a check on every one of your particular sites that you are interested in? Keeping updated need no longer be a problem. You can now ask somebody else to do it for you. Or rather, visit the Web page tracking service at www.netmind.com See Fig. 1 for their introductory page.

You can ask to receive an E-mail alert whenever your favourite page, or pages, are updated. This saves you the bother of trying to keep ahead. I REGULAR REPORT SECTION - FULL OF TIPS, IDEAS AND INFO ON THE VERY LATEST IN THE AMATEUR RADI





Fig. 1: Introductory page to be found at the Web page tracking service: www.netmind.com

recently signed up to receive an Emall alert for the GeoClock page. Sure enough, I just received the E-mail prompt for me to go look! It's easy and convenient and they even provide the URL for you too, so you only have to click on it to invoke your Web browser.

You can track hobbies, business information, job openings, band tours, sporting events, financial information and so on using the Web page tracking service. It has been rated among the *50 Most Incredibly Useful Sites" by Yahoo. To track any other pages or another site, you simply go to www.mindit.netmind.com/

If you're doubtful of the service working and have not received a prompt for a while, you will receive a reminder to let you know the system is still working, together with a note of all the pages/sites that are being monitored for you.

The only down-side to the service is that they do state you MAY. receive a sponsor message in the notifications to keep the service free, small price to pay I think! You can also send them feedback at feedback@netmind.com

LOOK TO THE FUTURE

Now for a look to the future an what will the new Millennium bring us. apart from being that much older? Well, leading PC's should have a 1GB processor, a minimum of 25GB hard drive and possibly a flat-screen instead of the most bulky component; of the present system, the old CRT monitor. This might be slightly delayed because of the cost. Presently it is still prohibitive for the average individual user, but the cost will reduce

Laptops will be faster and cheaper, most machines will be using the Celeron low-cost 300MHz chip and prices will be coming down to under £1000.

Competition from Internet-based telephone services will force telecom companies to cut, their charges. Internet service providers will be able to separate different kinds of digital data, giving a much smoother service and personally, I shall be happy if my Freeserve connection stops timing out! The PSK31 and

Hellscreiber modes will obviously become more popular in the new Millennium. However, the polar path is still proving to be an Insurmountable obstacle. This always thwarted me with h.f. Packet.

Although VE7PL was well over S-9 and likewise the reciprocal, he could never get past a connect with my BBS, quite frustrating. However, it is understandable. RTTY fares better than that, but then that is at 45.5bauds and two distinctly separate tones.

The following comments came in from Peter KD7MW recently: "This evening between 0400 and 0600UTC, I had my all-too-usual, frustrating experience of hearing several European stations on PSK31 that were too fluttery to copy much of the time.

"Evidently, the North Magnetic Signal-Eater is directly between my Seattle QTH and much of Europe, because t heard stations in Southern California and Texas successfully working these Europeans, I did manage a brief QSO with F8RZ, but that was all.

Signal strengths were \$4-\$7, and I could copy c.w. IDs with no problem. I believe that Feld-Hellschreiber signals would work well under these polar flutter conditions. Please, Europeans, Give Hellschreiber a try. If you're already using PSK31, your radio and your computer are already set up for Hellschreiber. All you need is the software".

Thanks Peter, information on Hellschreiber and links to software is available at:

http://www.qsl.net/zltbpu/ Also, there's excellent Windows/soundcard software (best with a Pentium) available at:

http://www.freeweb.org/varie/ ninopo/radio/Hell/index.htm

There are Web sites available for both PSK31 and Hellschreiber. At each one you can subscribe to receive all the news for each mode. If you tire

of reading it all, you can always unsubscribe to any subscribed site, so nothing is permanent. See Fig. 2a &b and Fig. 3

DIGITAL TECHNOLOGY

A controversial new Digital Powerline Technology (DPL), recently announced, could pose a major problem for the Radio Amateur. If you've ever lived near any major power-lines, you will appreciate the hash that these radiate, even more so when wet and this problem will be exacerbated if this new suggested technology takes place.

The proposal is to deliver internet access over power-lines and unless we protest at this, political pressure will force the government to deploy if and it is already presently on trial in Manchester, This power-line technology would give insufficient protection to Radio Amateurs and no precautions can be taken against the radiation from the power lines. Earlier this year, the Radiocommunications Agency (RA) warned that any service

launched using existing digital powerline technology could be shut down because

of potential interference with military. GCHO and the **Civil Aviation** Authority transmissions

Nor-Web has the trial Junning in Manchester at present and refutes any interference with any system in the domestic

with any published users of the radio spectrum. It might be a good idea for amateurs in the Manchester area to double-check on this before it's too late.

At speeds of up to 1Mb/s, DPL is a marked improvement over today's dial-up environment. In today's world, the provision of up to 1Mb/s symmetrical to the home or small business is more than adequate to satisfy current requirements. However, it's only a matter of time before the technology is approved, judging by the government's interest in Internet technology.

DIGITAL VIDEO DISK

Digital Video Disk (DVD) looks like becoming the future standard, with more DVD offerings on the way, prices will reduce and it will catch on, given time. The origins of DVD go back to 1994, when Philips and Sony,

the original developers of audio CD and CDROM, proposed the large capacity MM-CD.

Toshiba and Matsushita, among others, countered an alternative proposed format, SD, with even greater capacity. This early 'standards war' was a foretaste of things to come. Even now the DVD inclustry is still plagued by dissent, particularly over re-writable DVDs.

Sadly, the founding of the DVD Forum comprising most of the major CDROM manufacturers, has done little to end the battle of the standards between the nyal factions. Most observers agree this acrimonious bickering between the competing companies over the DVD format has set back its acceptance by both industry and consumers. Strange how little changes! I remember the same haitle over PAL and NTSC and the theoretical battles over digital TV standards!

To be fair, most DVD standards have stuck. Like CDROM, DVD is available in DVD-ROM, DVD-R, and DVD-RAM formats. The DVD-ROM serves as Read-Only Memory for

	Aline 🐋
72m (tr	a haven praced appreciate and presented by the statistics a pracedor and
thestalessons attact	* This bits in dedicated to the sole purpose of further as the abstract and invest of the Anatour Radia Community, Byths dry a boonsed Amatour Radia Constant you fire
SalastPlates	have apace on this server NOW.
Union Insur IP 915. Her Lanes	It sign Lip and you sell receive it we lip fail with forwarding to your values generate, stong with free server values to effort more your homograph to this server more your existing and, or loss of those estatement with freely START even
NAME OFFICE	P Pull FTP capabilities the granted with a strategy FTP and. This is provided for the purpose of Particiting Tableroot Footby 86 and Janeso R
The Hels Page	The set of the band part, what do you have to de 19 and the sector

Fig. 2a & b: The Web site of PSK31 and an example of what can be found at www.qsl.net/zl1bpu/

environment, or



computer data as well as for the DVD-Video.

The DVD-ROM was the first data format to be jointly developed by the computer and entertainment Industries. The basic capacity was originally determined by the US film industry and is large enough to hold a 133 minute MPEG-2 encoded movie.

The one-time writable DVD-R is principally used for disk premastering, while the DVD-RAM is guite similar to Magneto-Optical (MO) technology and is re-writable many times

DVD has the same form factor as the CD: a diameter of 120mm and a thickness of 1.2mm. A DVD disc. however, can consist of two 0.6mm thick disks that are glued together



Fig. 3: There's excellent Windows/soundcard software (best with a Pentium) available at: www.freeweb,org/varie/ninopo/radio/ Hell/Index.htm

back-to-back. Each side can also have two information lavers (dual laver).

As a result of this dual layer, a DVD-ROM disk can have one of four capacities, see Fig. 4 for more detail.

Dual-sided drives, either ROM or RAM, are not available at the moment. You have to manually flip a double-sided DVD disk to read or write the other side, rather like large canacity MO drives.

DVD-RAM drives are now available from makers such as Hitachi, Panasonic and Toshiba. Prices are falling under £300 now. Cartridges capable of 5.2Gb are available at less than £20 with singlesided 2.6Gb at around £13.

On top of this, DVD-RAM offers high reliability and usability and, like an ordinary hard disk, it is optimised for random, sector-level recording of data. It also supports defect management without the need for host-resident management software.

These characteristics make DVD-RAM suitable for many applications where the primary requirements are low cost per megabyte and fast access to data. This means that, in addition to conventional secondary storage applications, DVD-RAM is likely to find high acceptance in many backup and archive applications World-wide sales are estimated

to top 16 million In 1999 compared to around 736 000 in 1997. With figures like this, it's only a matter of time before the prices will tumble even further and make the rewritable DVD the user standard. With software such

as Office 2000 being distributed on seven CDROMS, it's conceivable that, as these programs grow, they will be eventually distributed on DVD. More information on the DVD Forum can be found at www.dvdforum.org

HEALTH & SAFETY

I wonder how many of us have actually thought seriously about Health and Safety when designing our computer installations? Most 'designs' are an AOG (Act Of God - anything which you can't explain) when looked at from the Health and Safety point of view

We put the computer on whatever work surface is available (it really is amazing how many horizontal surfaces are regarded as targets for our papers), grab what chair we can, accept the lighting that just happens to be there and so on. All this is not conducive to our health. If it happened in the work place, not only would we complain, but the employer would be legally liable.

Under the Health and Safety at Work Act 1974, computer installations should be designed in such a way that the users of the systems do not suffer health problems, stress or discomfort. The desk should have work space for pens and paper,

Fig. 4: Table showing the definitions of various **DVD** formats.

Definitions Of Various DVD Formats

Sentimonio	of fulloup by by brothing
DVD-ROM:	Multi-read function, backwardly compatible with CDROM, CDRW, CD-R and CD media.
DVD-RAM:	Rewritable technology with 2.6Gb capacity per side, agreed format for 4.7Gb per side production latter part of this year.
DVD-R:	One-time recordable technology with 3.95Gb capacity per side, agreed format for 4.7Gb per side production latter part of this year.
DVD-RW:	Rewritable technology with agreed format of 4,7Gb capacity per side, compatible with all CD formats as well as DVD video, DVD-ROM, DVD-RAM, DVD+RW, Still under development.
DVD+RW:	Non-DVD Forum approved standard, proposed by Sony/Philips/HP, alternative technology to DVD-RAM with rewritable technology and 3Gb capacity, compatible with all CD formats as well as DVD-ROMs. Still under development.

Web page tracking service: www.netmind.com Information on Hellschreiber: http://www.qsi.net/zl1bpu/ Windows Software available at: http://www.freeweb.org/varie/ninopo/ radio/Hell/index.htm DVD Forum: www.dvdforum.org

as well as room for the computer and other equipment. There should be space under the desk for the knees

The chair should be adjustable in both height and the back support, preferably with lumbar support and be a swivel type with castors. The monitor should be placed in such a position and at such a height that it does not cause neck-strain and should swivel and tilt. The keyboard should be stable and detachable.

The environment is important too. Working in a pleasantly decorated room in pastel colours with adequate ventilation and lighting all helps. Noise can be reduced with the use of acoustic tiles, carpets on the floor and curtains at the windows. The monitor shouldn't face a

window, avoiding reflections, an adequate desk angle-poise type lamp is ideal for the work-station, as is a copy-holder. Even a plant can add to the pleasant atmosphere. Fating, drinking and smoking at the computer is forbidden (that, lets me out - I usually have a glass of orange-juice around!). I wonder how many shacks: I have just described? Oh well, we can all dream of the ideal can't we!

LINUX RECEIVES BACKING

Linux recently received backing from IBM that could help the open source operating system win approval from corporate users. This system has its stalwart users and many amateurs among them, lots of software is now designed to be run under Linux.

Under the agreement with Red Hat Software, a Linux distributor. developers from both companies will work to improve performance, reliability and security for Red Hat Linux for commercial installations.

IBM has also released a beta. version of its DB2 database for Linux and is working on Linux versions of Lotus Notes and Domino software. IBM doesn't plan to sell computers with Linux pre-installed. Instead. resellers will load the operating system onto the machines. This should all be good news to the Linux minded among us!

That's all I have for you this month. Keep me informed of anything which you feel you would like mentioned in this column.

APOLOGIES

Finally, I have an apology to make. In last month's 'Data Scape', you may remember that I wrote about Ivor GIOAII's* spectular antenna system and I was able to print a Web site address for those of you interested in taking a look at more of the pictures.

Unfortunately, the Web site address wasn't complete and if you've tried it to no avail than that is why. The full address should be:

www.mscomputer.com/gi0aij/ Please take the opportunity to visit this site, it is very interesting and, once again, my apologies

Apologies from the Editorial department for saving (in the captions accompanying the 'Data Scape' column) that this site belonged to Fred VE7PL. It is actually Ivor GIOAIJ's Web site and his antenna arrays!

NEWS, VIEWS & PICTURES TO ME, **DETAILS AT THE TOP OF THE** COLUMN. UNTIL NEXT MONTH

73 Roger

BROADCAST

REPORTS AND INFORMATION TO ME PLEASE:

PETER SHORE **C/O PW EDITORIAL OFFICES** ARROWSMITH COURT STATION APPROACH BROADSTONE DORSET **BH18 8PW**

E-MAIL: petershore@pwpublishing.ltd.uk

IN THIS MONTH'S 'BROAD-CAST', PETER SHORE TAKES A FURTHER LOOK AT THE CUT-BACKS AT DEUTSCHE WELLE, THE FIRST COMMERCIAL DIGI-TAL RADIO LICENCE TO BE AWARDED AND FINISHES WITH A SPECIAL OFFER FROM KNLS.

We start this month with a look at some cuts in services. As a result of the reduction in the budget granted to Deutsche Welle (DW), Germany's international broadcaster has been forced to make massive cuts in staff and services. Around 740 staff will leave, including full-time and freelance employees.

A range of European languages are also going from DW, including Czech, Slovak, Slovene and Hungarian, along with Japanese and Soanish beamed to Asia and South America, Others affected include Albanian, Bosnia, Croatian, Macedonian and Serbian language services.

regular

Fig. 1:

stickers

from Deutsche Welle.

Fig. 2: Card from Volce

DW's move to a new purpose-built

building in Bonn which would

headquarters in a Cologne tower

block. The English service doesn't

appear to be one of the languages

affected, although its head, Michael,

Behrens, is moving to a new job in.

COMMERCIAL DIGITAL RADIO

In Britain, the first commercial digital

replace the asbestos-riddled

Mercedes-Benz corporate

communications department.

radio licence for London was

between Capital

Radio and EMAP

Radio. The new

digital services -

already running

Restricted Service

Licence - will be

Capital FM.

Xfm, Kiss 100, Magic, Sunrise, LBC

contemporary station, Not much new choice in that selection so, will radio

listeners po out and invest in a new

DAB radio to tune in? Prices of the

new generation of sets are falling,

apparently bringing out a hi-fi tuner

with a German manufacturer

and News Direct will be aired In

digital, along with a new adult

launched next

Capital Gold,

on a Radio

Authority

May

There's also a question mark over

of America(VOA).

Two



and an in-car set for around £300. (Look out for the receivers in the shoos around Christmas time).

FREQUENCY NEWS

If you've been tuning to 5.935MHz at around 2130UTC on weekdays, you

may have wondered what's become of the station that used to he on the air in English on that frequency. Radio Latvia used to transmit in English for just a few minutes

during the week, plus a full halfhour on Saturdays to Europe, But since August, Radio Latvla has been off the air.

The Riga station didn't have much success in getting its programmes heard far and wide by short wave, relying on a single 49 metre band frequency from a low power transmitter.

Now it has decided to rely on the Internet where it is possible to log on and hear news in English. Latvian and Russian in reasonable quality using the RealAudio system. Check out www.radio.org.lv for Internet radio from Latvia

Herald Broadcasting has ceased its short wave operations from Saipan in the Pacific. The transmitters on the island have now been sold to Radio Free Asia and Herald's programmes; intended for Asian listeners, now come from Taiwan through a deal between the UK transmission provider



Flg. 3: Programme guide from the BBC World Service.

Merlin Communications and Radio Taipei International.

At the same time, Radio Portugal International is being relayed from Taiwan to East Timor. the province of Indonesia that voted for independence during the

summer, Programmes, In Portuguese and Indonesian, are on the air via Taiwan at 1000 and 2200UTC on 11.55MHz, and direct from Portugal at 1000-1400UTC on 17.74MHz and at 2100-2300UTC on 17.60MHz. The Voice Of America

(VOA) has closed one of its short wave relay stations In the Philippines. Seven short wave transmitters were in operation at the Poro site, with powers from 35 to 100kW, according to a report on the VOA's Communications World.

The Poro site also has an important 1000kW (yes, 1MW!) medium wave relay transmitter which stays on the air on 1143kHz. The other site, in the Philippines at Tinang, remains on the air with 12 short wave transmitters operating at 250kW.

In last month's column I reported on Voice of Vietnam's foray into the world of Internet audio and now here's their current 'traditional' schedule of English programmes (all times are in UTO:

0100-0130 to North America on 7:25Mi-Iz 0230-0300 to North America on 7.25MHz 0330-0400'to North America on 9.83MHz 1000-1030 to Asia and the Pacific on 9.84 and 12.02MHz 1100-1130 to Asia on 7.285MHz 1230-1300 to Asia on 9.84 and 12.02MHz 1330-1400 to Europe on 9.73 and 13.74MHz 1600-1630 to Europe on 9,73 and 13.74MHz 1700-1730 to Europe on 12,07MHz 1800-1830 to Europe on 9.73 and 13.74MHz 1900-1930 to Europe on 9.73 and 13.74MHz 2030-2100 to Europe on 9.73 and 13.74MHz 2330-2400 to Asia on 9.84 and 12.02MHz

Some of the transmissions to America are thought to be broadcast from Russian short wave sites.

The Middle East has a range of interesting stations to listen to. particularly as the Peace Process gathers speed again after the General Election in Israel earlier this year. Try finding Radio Damascus from

Syrla, It broadcasts in Turkish at 1600UTC for an hour on 12.085MHz

and then in Russian from 1700 to 1800UTC on 13.61Hz. At 1805UTC there is an hour of German on 12.085 and 13.61MHz followed by French on the same channels. English is heard at 2005LEEC for two hours, the first beamed to Europe, the second to North America.

The UAE Radio Dubai service has English at 0330UTC for half an hour beamed towards North America on 15.40, 13.675 and 12.005MHz, at 0530-

0600UTC on 21.70: 17.83 and

Web Watch

Fig. 4: Card sent in from KNLS.

> programmes are in French and Arabic, including a high proportion of pop music with regular news bulletins in the two languages. You can also hear the station via RealAudio at www.medil.com

15.435MHz, at

1030-1100UTC on 15.395, 15.37 and

13.675MHz, and at

1330-14001/TC and 1600-1645UTC on

15.395, 13.675 and

commercial station,

Medi-1, that beams from Morocco on

9.575MHz from

0200UTC the

0500 through until

following day. The

There's a high

13.63MHz

nowered

You may remember that the BBC World Service closed its German service at the end of March. If you've ever wondered what goes on during the last few hours of a radio station that's been on the air for more than 60 years, log on to the unofficial 'Last Day' Web site put together by one of the members of the German Service-

www.schulze.demon.co.uk It has a range of pictures taken on the last day and at the party that took place immediately after the last programme came off the air.

SPECIAL OFFER

Finally this month, there's a special offer from KNLS, the religious station based in Anchorage, Alaska - and

thanks to Joanna Williams at PW's Editorial offices for sorting this out? Thanks to jo, we've found that

KNLS produces a couple of books that explain the intricacies of DXing and radio propagation for beginners. The station has offered the books, written by veteran American DXer Carl Mann. to 'Broadcast' listeners for just the price of a couple of international reply coupons (IRCs) that can be bought at any Post Office.

Write to English Service, KNLS, Anchor Point, Alaska 99556, USA and say that you've read about the books in PW. If you'd like to tune to KNLS, try the English service at 0800LITC on 9,615 or 7,365MHz. and again at 1300UTC on the same channels, KNLS also has programmes in Chinese and Russian.

THAT'S ALL FOR NOW - UNTIL NEXT MONTH'S COLUMN - THE LAST IN THE CENTURY WITH YEAR'S BEGINNING 19XX - GOOD **LISTENING!**

Peter

Internet radio from Latvia: www.radio.org.lv Medi-1's Web site: www.medi1.com Unofficial 'Last Day' Web site: www.schulze.demon.co.uk



UK's Premier Service Centre

12.5kHz CONVERSIONS

Save money and keep your existing rig. Castle can convert most makes and models. Call us to discuss your requirements

RIG CHECKS

Do you ever wonder if your rig still performs as it should? You suspect something's not quite right? Let Castle Electronics test your rig. We have been checking and servicing all the major brand names for many years. Call us for more details.

ICOM - KENWOOD - YAESU



TS-570DG MODS - RING FOR DETAILS

MAIL ORDER

Right in the heart of England, we are well placed to supply all the major brand names, at competitive prices by mail order.

Before you buy from anyone, give us a call. You might be pleased you did! FOR SERVICE ...

There really is only one choice. The choice many manufacturers have made when they want their own equipment serviced. When you send a repair or service to Castle Electronics, we do the job in house. We do not use subcontractors!

Castle Electronics Unit 20, Halfpenny Green Airport

Telephone (01384) 221036 Fax (01384) 221037

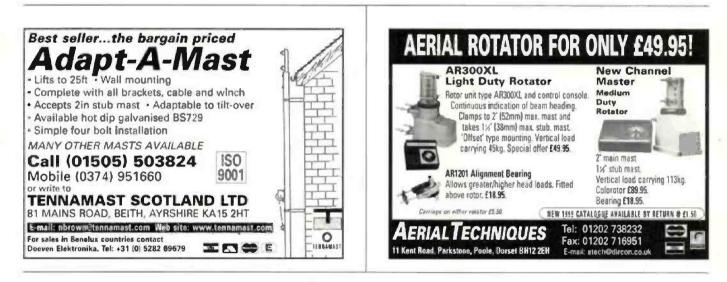
E-mail: services@castle-elect.demon.co.uk



MAIN DEALERS FOR ALL MAJOR BRANDS

TRADE ENQUIRIES WELCOME

Bobbington, Nr Stourbridge West Midlands DY7 5DY





Book Store

The books listed have been selected as being of special interest to our readers. They are supplied direct to your door. Many titles are overseas in origin. 不会

AN RAE STUDENTS NO

S are for

OOK

BOB GRIFFITIS



An RAE Students Notebook

This month's 'Book Of The Month' comes from the shack of Bob Griffiths G7NHB and is

quite topical for the time of year. If you've started an RAE Course this year, then An RAE Students Notebook could be just what you need to back up what you learn in the lessons.

It claims to have been "Developed and proved in practical use with 80% first time passes for students" and the author himself says that "This book is not enjoyable reading but is also essential for the aspiring radio 'ham' who wishes to make radio an interesting hobby". Flicking through the book, you'll discover that everything you need to pass the RAE is in this book but, most importantly, the author states that it will also help you to get the best out of the radio hobby.

This month the PW Book Store is offering An RAE Students Notebook to our readers for the price of £6.95 including P&P UK AND overseas. Hurry though, offer ends 30 November 1999!

To order please either use the form on page 82 or call the Credit Card Hotline on (01202) 659930 and quote PW 11.

	Pages	Price
LISTENING GUIDES		
Airband		
Abc AIRLINE LIVERIES 4th Edition. Gunter Endres	144	C9.99
Abc BRITISH AIRPORTS (6th Edition) A Wright		C8 99
Abc Civil, AIRCRAFT MARKINGS 1999, A. Wright Abc Civil, AIRLINER RECOGNITION 6th Edition, Peter R. March		£6.99 (9.99
Abc MILITARY AIRCRAFT MARKINGS 1999. A. Wright	192	(6.99
Abc AIRBAND RADIO GUIDE 4th Edition, G. Duke AIR BAND RADIO HANDBOOK 6th Edition, Devid J. Smith	101	(9.99
AIRCRAFT RADIO FREQUENCIES & GUIDE BOOK 2nd Edition		(5.99
AIR TRAFFIC CONTROL 7th Edition. Graham Duke	112	C8.99
AIRWAVES 99 CALLSIGN 99		C9.95
FUGHT ROUTINGS 1999 Williams		(7.95
NORTH ATLANTIC FLIGHT COMMUNICATIONS and Edition (Inc. software)		
WORLD AIRLINE FLEET & SELCAL DIRECTORY WORLDWIDE AERONAUTICAL COMMUNICATIONS FREQUENCY DIRECTORY		£16.00
2nd Edition, Robert E. Evans,	169	£19.95
Datamodes		
FAX & RTTY WEATHER REPORTS. Philip Mitchell		£11.50
GUIDE TO UTILITY STATIONS 1999. 17th Edition, Jourg Klingenfutt. GUIDE TO WORLDWIDE WEATHERFAX SERVICES. 18th Edition	-II-II-II-1580	630.00
Joero Klingenfuse		623.00
WEATHER REPORTS FROM RADIO SOURCES. Philip Mitchell		C7.50
RADIO OATA CODE MANUAL. 16th Edition. Joerg Klingenfuse		£30.00
Global Teleprinter & Data Communications, 1st Edition.	568	(20.00
DXTV		
DXTV FOR BEGINNERS, Simon Hamer, GUIDE TO DXTV, Keith Hamer & Garry Smith		£3.95
GUIDE TO WORLDWIDE TV TEST CARDS		£4.95
MASTS - PRACTICAL IDEAS FOR THE DXER, Hamer/Smith THIS IS BBC TV - FIRST JOYRS OF TV GRAPHICS. Keith Hamer & Garry Smith	36	C4.95
THE FIRST 30 YEARS OF BBC 2. Kelth Harner & Gatry Smith		£4.95
Frequency Guides		
FERRELL'S CONFIDENTIAL FREQUENCY LIST NEW 11th Edition		
PASSPORT TO WORLD BAND RADIO 2000.		C15.50
RADIO LISTENERS GUIDE 1999		
SHORTWAVE INTERNATIONAL FREQUENCY GUIDE	192	C12.95
WORLD RADIO TV HANDBOOK 1999		£19.60
General		
BUYING A USED SHORT WAVE RECEIVER NEW 4th Edition: F. Osterman		(5.95
GETTING ON TRACK WITH APRS. Stan Horzapa WAYLOU	165	C11.50
POP WENT THE PIRATES. Kelth Skues RADIO SCIENCE OBSERVATION Volume 1 (inc. CD ROM), Joe Carr	508	£16.95 £26.95
SHORT WAVE COMMUNICATIONS, Peter Rouse GUIDKO.		£4.50
SHORT WAVE EAVESDROPPER CD-ROM	174	£16.50 £14.95
SHORTWAVE RECEIVERS PAST & PRESENT (NEW 3rd Edition)	450	625.95
SHORTWAVE LISTENER'S GUIDE Ian Poole THE COMPLETE SHORT WAVE LISTENER'S HANDBOOK New 5th Edition	192	E15.95
		C1 9 95
Maritime		
ELECTRONICS AFLOAT. Tim Bartlett		C8.95
GMDSS EDITIONS MARINE SSB OPERATION, Michael Gale		£11.95
RADAR FOR SMALL CRAFT. Tim Bartlett		C11.95
SCANNING THE MARITIME BANDS, 2nd Edition	158	£9.75
SHORTWAVE MARITIME COMMUNICATIONS, B.E. Richardson, SIMPLE ELECTRONIC NAVIGATION, 2nd Edition, Mike Chenery	195	C16.50 C8.95
THE VHF GMDSS HANDBOOK, New Edition, Michael Gale WATCHERS OF THE WAVES, Brian Fault.ner		D8.95
Satellite		
AN INTRODUCTION TO SATELLITE COMMUNICATIONS BP326.F.A. Wilson		(5.95
ARRIL SATELLITE ANTHOLOGY 4th Edition.	150	C9.50
NEWNES GUIDE TO SATELLITE TV, Derek Stephenson SATELLITE HANDBOOK (ARRL) New Edition		C19.95
Martin Devident K2UBC. SATELLITE PROJECTS HANDBOOK, Lawrence Harris,	370	
SATELLITE TELEVISION. A laymon's guide. Peter Peerson.		C1.00
WEATHER SATELLITE HANDBOOK. Sth Edition. Dr Raiph E. Taggart W88DOT	192	C15.50

Pages Price Scanning AN INTRODUCTION TO BCANNERS AND SCANNING BP311. LD. Poole. SCANNER BUSTERS 2. D.C. Poole. SCANNERS 21 INTERNATIONAL. Poter Rouse GUIDKD. SCANNERS 3 PUTTING SCANNERS INTO PRACTICE. £4.99 £6.00 £12.95 100 .201 £10.95 £10.95 £16.95 Ath Revision. Peter Rouse. SCANNERS 4 SCANNING INTO THE FUTURE 'BIII Robertson. SCANNING SECRETS. Mark Francis. 245 .290 AMATEUR RADIO **Amateur Television** AN INTRODUCTION TO AMATEUR TELEVISION. Mills Wooding G600M & Trevor Brown G8CJS. THE AMATEUR TV COMPENDIUM. Man Wooding G610M ... 156 £5.00 (3.50 104 Antennas & Transmission Lines

35 SIMPLE ANATEUR BAND AERIALS BP125, E.M. Notl.
35 SIMPLE INDOOR AND WINDOW AERIALS BP136, E.M. Notl.
35 SIMPLE INDOOR AND WINDOW AERIALS BP136, E.M. Notl.
35 SIMPLE INDOOR AND MW BAND AERIALS BP136, E.M. Notl.
ANTENNA IMPEDANCE MATCHING (ARRIL), Wilfred N. Caron.
ANTENNA TOOLUIT (Inc. CO ROM1, Joseph J, Car.
ARRI, ANTENNA BOOK 18th Edition
ARRI, ANTENNA BOOK 18th Edition
ARRI, ANTENNA COMPENDIUM Volume One
ARRI, ANTENNA COMPENDIUM Volume Three. Edited by Jeny Holl K1TD.
ARRI, ANTENNA COMPENDIUM Volume File
COMPENDIUM Volume File
ARRI, ANTENNA COMPENDIUM Volume File
COMPENDIUM Volume File
ARRI, ANTENNA COMPENDIUM Volume File
COMPENDIUM Volume File
COMPENDIUM Volume File
ARRI, ANTENNA COMPENDIUM Volume File
COMPENDIUM Volume File
ARRI, ANTENNA COMPENDIUM Volume File
ARRI, ANTENNA COMPENDIUM Volume File
COMPENDIUM Volume File
ARRI, ANTENNA COMPENDIUM Volume File
COMPENDIUM Volume File
ARRI, ANTENNA COLLECTION (RISGB), LIE MARKING WOLN
ARRI, ANTENNA FOR NOVICES, John Mys G3BDO,
PRACTICAL ANTENNA FOR NOVICES, John Mys G3BDO,
PRACTICAL ANTENNA FOR NOVICES, John Mys G3BDO,
PRACTICAL ANTENNA FOR ANDIVICES, John Mys G3BDO,
PRACTICAL ANTENNA FOR ANDIVICES, John Mys G3BDO,
PRACTICAL ANTENNA FRANA FOR NOVICES, John Mys G3BDO,
PRACTICAL ANTENNA FRANA FOR NOVICES, John Mys G3BDO,
PRACTICAL ANTENNA FRANA FOR ANDENNAS A FROPAGATION, WILLIAM GOBING,
ANDOR OUT OF THEN AR HANDBOOK, CON WILL ON WISAL & S.D. Cowware W2LX
RECEIVING ANTENNAS FOR ANDENNAS FOR NOVICES, John Mys G3BDO,
PRACTICAL ANTE Antennas & Transmission Lines £1.95 £1.75 £1.75 £15.50 £25.00 63 54 195 214 732 C24.00 C28.00 E10.50 E10.50 E11.50 C16.50 E18.50 E18.50 E18.95 E18.95 E18.95 E18.95 E18.95 E18.95 176 269 .70 17.25 155 C10.99 E14.65 EE.95 E23.00 322 112 130 270 C15.50 .52 £5.30 C33.45 .580 .100 £8.95 £19.99 280 £8.50 £17.50 188 RADIO AMATEURA ANTENNA HANDBOOK, WIL Orr WESAI & S.D. Cowwen W2LX. 188
RECEIVING ANTENNA HANDBOOK, JOE Car. 189
SIMPLE, LOW-COST WIRE ANTENNAS FOR RADIO AMATEURS. 224
THE TRUTH ABOUT CB ANTENNAS. FOR RADIO AMATEURS. 224
WERTICAL ANTENNA CLASSICS LARREL R Schessen 123
WIFB'S ANTENNA CLASSICS LARREL R SCHESSEN 124
YOUR ANTENNA COMPANION. Paul Denzer 130 C17.50 C8.95 C8.95 C11.50 C11.50 C11.50 C11.50 C11.50 **Beginners** (inc RAE) E4 99 E14 99 E13.96 E4.95 150 E8.75 C12.60 C12.30 E13.96 165 104 127 C14 95 C6.00 124 Ian Poole G3YWX 150 64.95 THE RADIO AMATEURS' QUESTION & ANSWER REFERENCE MANUAL Fifth Edition, Rey Petri GOOAT, TRAINING FOR THE NOVICE LICENCE: A MANUAL FOR THE INSTRUCTOR (RSGB) .208 C13.95 John Case GW4HWR. YOUR FIRST AMATEUR STATION, (RSG8) Colin Redwood G6MUC .101 CB.75 120 Callbooks AMA C40.00 Computing AN INTRODUCTION TO THE WORLDWIDE WEB FOR PC AND MAC USERS. GP300 D.C & Q. Buhop. ELECTRONIC PROJECTS FOR YOUR PC BP320. R.A. Penfold. GETTING THE MOST FROM YOUR PC HARD DISK BP300. HOW TO EXPAND & UPGRADE YOUR PC BP450 R. A. Penfold. C5.99 C3.99 C3.95 C6.99 148 102 ...90 .170

INTERFACING PCs AND COMPATIBLES BP272 R. A. Penfold		
		£4.99 £5.95
MS-OFFICE ONE STEP AT A TIME (BP402). NEWNES COMPUTER ENGINEER'S POCKET BOOK Third Edition.		
Michael Tooley PERSONAL COMPUTERS IN THE HAM SHACK (ARRL).	256	\$12.95
THE INTERNET AND WORLD WIDE WEB EXPLAINED, J. Shelloy.		£5.95
WINDOWS '98 ASSISTANT (BP454) L Sincleir. WINDOWS '98 EXPLAINED (BP456). N. Kenterls & P. Ofiver	160	£6.99 £6.99
WINDOWS '98 - HARD DISK & FILE MANAGEMENT, (BP456) J. Getundy		
EMC ARRL RFI BOOK (Practical Cures For Radio Frequency Interference)	216	C 15.50
INTERFERENCE HANDBOOK, William R. Nelson WARFOG RSG8 GUIDE TO EMC. 2nd Edition. Robin Page-Jones G3JW.	250	£9.50 £18.50
		4,10.00
Historical 100 RADIO HOOK UPS. 2nd Edition Treprinted)		(3.35
1934 OFFICIAL SHORT WAVE RADIO MANUAL. Edited by Hugo Gerneback		£11.85 £17.95
COMMUNICATIONS RECEIVERS - THE VACUUM TUBE ERA, R.S. Moore HEATHKIT - A GUIDE TO AMATEUR RADIO PROJECTS, C. Penson	248	C21.95
HENLEYS 222 RADIO CIRCUIT DIAGRAMS (1924). HOW TO BUILD THE TWINPLEX REGENERATIVE RECEIVER. LINDBURY		£9.45
HOW TO BUILD YOUR FIRST VACUUM TUBE REGENERATIVE RECEIVER. T.J. Lindsay	_127	£5.75 £7.30
HOW TO BUILD YOUR RADIO RECEIVER (A4) (Popular Radio Handbook No. 1). HOW TO MAKE A NEUTRODYNE RECEIVER, Webb	100	£6.95 £5.00
OLD TIME RADIOS - RESTORATION & REPAIR J. Carr, SECRETS OF HOMEBUILT REGENERATIVE RECEIVERS (Rockey)	.258	£20.95
SEEING BY WIRELESS THE STORY OF BAIRD TELEVISION, Ray herbert THOSE GREAT OLD HANDBOOK RECEIVERS (1929 + 1934). VISION BY ADDO (1926) Lightilling		£4.95
THOSE GREAT OLD HANDBOOK RECEIVERS (1929 + 1934)		£6.95
DOUBLE TESLA OUDIN COL	- PEnn	£3.95
RADIO TESLA - THE SECRET'S OF TESLA'S RADIO AND WIRELESS POWER		£5.30 £3.95
TESLA - THE LOST INVENTIONS. TESLA - THE TRUE WIRELESS.	32	£4,75 £3.95
THE MAN WHO INVENTED THE TWENTIETH CENTURY: NIKOLA TESLA, FORGOTTEN GENIUS OF		
ELECTRICITY THE TESLA HIGH FREQUENCY COLL (1910)	245	£12.99 £6.95
	-120	10.30
Crystal Set Books (Xtal Set Society) THE XTAL SET SOCIETY NEWSLETTER. Volume 1 & 2 Combined. Phil Anderson WDX	-	(14.00
THE CRYSTAL SET HANDBOOK & VOL. 3 XTAL SET SOCIETY NEWSLETTER		
THE XTAL SET SOCIETY NEWSLETTER. Volume 4. Phil Anderson WOXI		\$7.00
CRYSTAL SETS. The Xtal Set Society Newsletter, Volume 5. Phil Anderson W0XI CRYSTAL SET BUILDING & MORE (Vol 6 & 7 of Xtal Set Society Newsletter)		£7.00 £11.00
CRYSTAL SET BUILDING & MORE (Vol 8 & 7 of Xial Set Society Newsletter) CRYSTAL RADIO HISTORY, FUNDAMENTALS AND DESIGN. P.A. Kinde CRYSTAL SET PROJECTS - 15 RADIO PROJECTS YOU CAN BUILD. Phil Anderson	122	£8.00
CRYSTAL SET FROJECTS - 15 RADIO PROJECTS TOO CAN BUILD, mit Anderson		
Maps & Log Books		
MATEUR RADIO LOGBOOK (RSG8). AMATEUR RADIO LOGBOOK (RSG8). AMATEUR RADIO WORLD ATLAS (A4 SIZE) GREAT CRICLE MAP 600mm x 600mm NORTH ATLANTIC ROUTE CHART. .740 x 52 .071 LOCATOR MAP OF EUROPE. New Edition .080 x 68		13.75
GREAT CIRCLE MAP 600mm x 600mm		£1.50
NORTH ATLANTIC BOUTE CHART	Ormans Orman	£8.50
RADIO AMATEURS MAP OF THE WORLD. New Edition	Densm	£7.00
RECEIVING STATION LOG BOOK (RSGB)	32	£3.75 £8.95
Morse		
the second		
SECRETS OF LEARNING MORSE CODE Mart/Francia		£6.95
Microwaves		
Microwaves AN INTRODUCTION YO MICROWAVES (89312). F.A. Wilson ARIL UNEMMICROWAVE EXPERIMENTER'S MANUAL Various Authors.	134	£8.95 (73.95 £15.50
Microwaves AN INTRODUCTION TO MICROWAVES (89312). F.A., Wilson ARRI, UNF/MICROWAVE EXPERIMENTER'S MANUAL Various Authors	134	£3.95 £15.50 £11.50
Microwaves AN INTRODUCTION TO MICROWAVES (BP312), F.A. Wilson ARIL UHF/MICROWAVE EXPERIMENTER'S MANUAL Various Authors. ARIL UHF/MICROWAVE PROJECT MANUAL VOL 2 ARIL UHF/MICROWAVES PROJECT MANUAL (ARRL) MICROWAVES & WIRELESS COMMUNICATIONS TECHNOLOGY, Joseph J, Carr.	.134 	23.95 £15.50 £11.50 £15.50 £27.50
MICROWAYES AN INTRODUCTION YO MICROWAYES (BP312), F.A., Wilson ARRL UNF/MICROWAYE EXPERIMENTER'S MANUAL Various Authors. ARRL UNF/MICROWAYE PROJECT MANUAL (ARRL). MICROWAYE & WIRELESS COMMUNICATIONS TECHNOLOGY, Joseph J. Carr. MICROWAYE & HANDBOOK - COMPONENT'S & O'REATING YOL 11 (RSGB).		23.95 £15.50 £11.50 £15.50 £27.50 £10.50
Microwaves AN INTRODUCTION TO MICROWAVES (BP312), F.A. Wilson ARIL UNF/MICROWAVE EXPERIMENTER'S MANUAL, Variour Authors, ARIL UNF/MICROWAVE PROJECT MANUAL, (Variour Authors, ARIL UNF/MICROWAVE PROJECT MANUAL, (ARIL) MICROWAVE AVIRELESS COMMUNICATIONS TECHNOLOGY, Joseph J, Carr, MICROWAVE HANDBOOK - COMPONENTS & OPERATING VOL 1 (RSGB). MICROWAVE HANDBOOK - CONSTRUCTION & TESTING VOL 2 (RSGB).		23.95 £15.50 £11.50 £15.50 £27.50 £10.50 £15.75
Microwaves An INTRODUCTION TO MICROWAVES (89312). P.A. Wilson ARRL UNFMICROWAVE EXPERIMENTER'S MANUAL Various Authors. ARRL UNFMICROWAVE PROJECT MANUAL (ARRL). MICROWAVE A WRELESS COMMUNICATIONS TECHNOLOGY, Joseph J. Carr. MICROWAVE HANDBOOK - COMPONENTS & OPERATING VOL 18 (RSGB). MICROWAVE MANDBOOK - BANDS & EQUIPMENT VOL 3 (RSGB). Operating & Handbooks		E3.95 £15.50 £11.50 £15.50 £27.50 £10.50 £15.75 £15.75
Microwaves AN INTRODUCTION TO MICROWAVES (89312), P.A. Wilson ARRI, UHEMICROWAVE EXPENIALENTER'S MANUAL Various Authors. ARRI, UHEMICROWAVE PROJECT MANUAL (Various Authors. ARRI, UHEMICROWAVE PROJECT MANUAL (ARRI). MICROWAVE A WIRELESS COMMUNICATIONS TECHNOLOGY, Joseph J, Carr. MICROWAVE HANDBOOK - COMPONENTS & OPENATING VOL 18 (RSG8). MICROWAVE HANDBOOK - CONSTRUCTION & TESTING VOL 2 (RSG8). MICROWAVE MANDBOOK - BANDS & EQUIPMENT VOL 3 (RSG8).	134 	23.95 £15.50 £11.50 £15.50 £27.50 £10.50 £15.75
Microwaves AN INTRODUCTION TO MICROWAVES (89312). F.A., Wilson ARIL UNF/MICROWAVE EXPERIMENTER'S MANUAL Varioun Authors. ARIL UNF/MICROWAVE PROJECT MANUAL (Varioun Authors. ARIL UNF/MICROWAVE PROJECT MANUAL (ARIL) MICROWAVE A WIRELESS COMMUNICATIONS TECHNOLOOY, Joseph J, Carr. MICROWAVE HANDBOOK - COMSTRUCTION & TESTING VOL 1 (RSG8). MICROWAVE HANDBOOK - CONSTRUCTION & TESTING VOL 1 (RSG8). MICROWAVE MANDBOOK - SANDS & EQUIPMENT VOL 3 (RSG8). Operating & Handbooks ARIL HANDBOOK 1999 T8h Edition. ARIL HANDBOOK 1999 T8h Edition.	134 446 160 352 436 110 120 140 	13.95 (11.50 (11.50 (11.50 (11.50 (11.50 (11.75 (11.75 (11.75 (11.75) (11.75) (11.75) (11.75) (11.75) (11.75) (11.50)(11.50) (
Microwaves AN INTRODUCTION TO MICROWAVES (89312). P.A. Wilson ARRL UNF/MICROWAVE EXPERIMENTER'S MANUAL Variour Authors. ARRL UNF/MICROWAVE PROJECT MANUAL (VARL) MICROWAVE ANDROCK * DAVID (1) MICROWAVE ANDROCK * COMPONENTS & OPERATING VOL 1 (RSGB) MICROWAVE MANDBOCK * CONSTRUCTION & TESTING VOL 1 (RSGB) MICROWAVE MANDBOCK * CONSTRUCTION & TESTING VOL 2 (RSGB) MICROWAVE MANDBOCK * BANDS & EQUIPMENT VOL 3 (RSGB) MICROWAVE MANDBOCK * BANDS & EQUIPMENT VOL 3 (RSGB) ALL ABOUT HAM RADIO, Mary Heims ARRL HANDBOCK 1999 78h Edition. ARRL HANDBOCK 1999 70h Edition. ARRL HANDBOCK 1999 70h CD ROM. ARRL OPERATING ANALUAL NEW EDITION. ARRL OPERATING KANDAL NEW EDITION. ARRL OPERATING SUPPERSIDENT VOL 1 (RSGB)		13.95 (15.50 (11.50 (11.50 (15.50 (15.75 (115.75 (115.75 (115.75 (115.75 (115.75) (115.75) (115.75) (115.50)
Microwaves AN INTRODUCTION TO MICROWAVES (89312). P.A. Wilson ARRL UNFMICROWAVE EXPERIMENTER'S MANUAL Varioun Authors. ARRL UNFMICROWAVE PROJECT MANUAL (Varioun Authors. ARRL UNFMICROWAVE PROJECT MANUAL (ARRL) MICROWAVE ANDROOK - COMPONENTS & OFERATING VOL 17, BASBI MICROWAVE HANDBOOK - CONSTRUCTION & TESTING VOL 2 (RSGB) MICROWAVE MANDBOOK - CONSTRUCTION & TESTING VOL 2 (RSGB) MICROWAVE MANDBOOK - BANDS & EQUIPMENT VOL 3 (RSGB) MICROWAVE MANDBOOK - BANDS & EQUIPMENT VOL 3 (RSGB) MICROWAVE MANDBOOK - DO	.134 .446 .160 .352 .438 .110 .120 .140 .290 .308 .78 .420 .204 .204	13.95 (15.50 (15.50 (15.50 (15.75) (15.75) (15.75) (15.75) (15.75) (15.75) (15.75) (15.75) (15.75) (15.75) (15.50) (15.75) (15.50) (15.75) (15.50) (15.75) (15
Microwaves An INTRODUCTION TO MICROWAVES (BP312), F.A., Wilson ARIL UNF/MICROWAVE EXPERIMENTER'S MANUAL, Varioun Authors, ARIL UNF/MICROWAVE PROJECT MANUAL (Varioun Authors, ARIL UNF/MICROWAVE PROJECT MANUAL (Varioun Authors, ARIL UNF/MICROWAVE PROJECT MANUAL (ARIL) MICROWAVE HANDBOOK - COMPONENTS & OPERATING VOL 1 (BSG8). MICROWAVE HANDBOOK - CONSTRUCTION & TESTING VOL 1 (BSG8). MICROWAVE MANDBOOK - BANDS & EQUIPMENT VOL 3 (RSG8) Operating & Handbooks AIL ABOUT HAM RADIO, Harry Heims ARIL HANDBOOK 1999 78th Edition. ARIL ABOUS HANDBOOK VOL 1 (QST Reviews 1981-1991). ARIL RADIO BUYERS SOURCEBOOK VOL 1 (QST Reviews 1991-1993). COMPLETE DXTER, Bob Locher. DSCOVERING DUMB (Edition), John Zondie	.134 .446 .160 .352 .438 .110 .140 .140 .290 	13.95 (15.50 (11.50 (11.50 (10.50 (11.50 (11.50 (11.57 (11.50 (11.50 (11.50 (11.50 (11.50 (11.50) (11.
Microwaves AN INTRODUCTION TO MICROWAVES (89312). P.A. Wilson ARRL UHF/MICROWAVE EXPERIMENTER'S MANUAL Variour Authors. ARRL UHF/MICROWAVE PROJECT MANUAL (Variour Authors. ARRL UHF/MICROWAVE PROJECT MANUAL (Variour Authors. ARRL UHF/MICROWAVE PROJECT MANUAL (ARRL) MICROWAVE HANDBOOK - COMPONENTS & OPERATING VOL 1 (RSG8) MICROWAVE HANDBOOK - CONSTRUCTION & TESTING VOL 2 (RSG8) MICROWAVE HANDBOOK - CONSTRUCTION & TESTING VOL 2 (RSG8) MICROWAVE HANDBOOK - BANDS & EQUIPMENT VOL 3 (RSG8) MICROWAVE HANDBOOK - BANDS & EQUIPMENT VOL 3 (RSG8) MICROWAVE HANDBOOK - BANDS & EQUIPMENT VOL 3 (RSG8) MICROWAVE HANDBOOK - BANDS & EQUIPMENT VOL 3 (RSG8) MICROWAVE HANDBOOK - BANDS & EQUIPMENT VOL 3 (RSG8) ARRL HANDBOOK (1999 TRH Edition. ARRL OPERATING MANUAL NEV EDITION ARRL ADIO BUYERS SOURCEBOOK VOL 1 1 (QST Reviews 1981-1991) ARRL RADIO BUYERS SOURCEBOOK VOL 1 2 (QST Reviews 1991-1993). COMPLETE DYFER Sob Locher DISCOVERING DXING EAGE Edition, John Zondio HAN RADIO MADE EASY (ARRL), Steve Ford HANTS AND KINKS FOR THE RADIO AMATEUR.		13.95 (11.50 (11.50 (127.50 (10.50 (11.50 (11.57) (11.50 (11.50 (11.50) (11.50) (11.50
Microwaves An INTRODUCTION TO MICROWAVES (89312), P.A., Wilson ARIL UHFMICROWAVE EXPERIMENTER'S MANUAL Various Authors. ARIL UHFMICROWAVE PROJECT MARUAL VOL 2 ARIL UHFMICROWAVE PROJECT MANUAL (ARIL) MICROWAVE A UMRELESS COMMUNICATIONS TECHNOLOGY, Joseph J, Carr. MICROWAVE HANDBOOK - CONSTRUCTION A TESTING VOL 1 (RSGB) MICROWAVE HANDBOOK - CONSTRUCTION A TESTING VOL 2 (RSGB) MICROWAVE HANDBOOK - CONSTRUCTION A TESTING VOL 2 (RSGB) MICROWAVE HANDBOOK - CONSTRUCTION A TESTING VOL 2 (RSGB) MICROWAVE HANDBOOK - CONSTRUCTION A TESTING VOL 3 (RSGB) MICROWAVE HANDBOOK - BANDS & EQUIPMENT VOL 3 (RSGB) MICROWAVE HANDBOOK - BANDS & EQUIPMENT VOL 3 (RSGB) MICROWAVE HANDBOOK - BANDS & EQUIPMENT VOL 3 (RSGB) MICROWAVE HANDBOOK - BANDS & EQUIPMENT VOL 3 (RSGB) MICROWAVE HANDBOOK - BANDS & EQUIPMENT VOL 3 (RSGB) MICROWAVE HANDBOOK - CONSTRUCTION A TESTING VOL 1 (SGT BANDAL A REV EDITION- ARIL HANDBOOK 1999 ON CD ROM ARIL HANDBOOK 1990 SUNCEBOOK VOL 1 (QST Reviews 1981-1991) ARIL ADIO BUYERS SOURCEBOOK VOL 1 (QST Reviews 1981-1991) ARIL ADIO BUYERS SOURCEBOOK VOL 1 (QST Reviews 1981-1991) ARIL ADIO BUYERS SOURCEBOOK VOL 1 (QST Reviews 1981-1991) ARIL ADIO BUYERS SOURCEBOOK VOL 1 (QST Reviews 1981-1993). COMPLETE DXTER, Bob Locher DISCOVERING DAVECEBOOK VOL 1 (QST Reviews 1981-1993). COMPLETE DXTER, BOD LOCHER ARIL ADIO AMATEUR. Edited by CHRESE AND AMATEUR. Edited by CHRESE AND AMATEUR.	-134 -446 -160 -352 -110 -110 -140 -140 -140 -140 -140 -140	13.95 (115.50 (115.50 (115.50 (115.50 (115.75) (115.75) (115.75) (115.75) (115.50 (115.50) (115.50 (115.50) (115.75) (11
Microwaves AN INTRODUCTION TO MICROWAVES (BP312). P.A. Wilson ARRL UNFMICROWAVE EXPERIMENTER'S MANUAL Variour Authors. ARRL UNFMICROWAVE PROJECT MANUAL (Variour Authors. ARRL UNFMICROWAVE PROJECT MANUAL (Variour Authors. ARRL UNFMICROWAVE PROJECT MANUAL (Variour Authors. ARRL UNFMICROWAVE PROJECT MANUAL (ARRL). MICROWAVE A WRELESS COMMUNICATIONS TECHNOLOGY, Joseph J. Carr. MICROWAVE MANDBOOK. CONSTRUCTION & TESTING VOL 1 (RSG8). MICROWAVE MANDBOOK. CONSTRUCTION & TESTING VOL 2 (RSG8). MICROWAVE MANDBOOK. BANDS & EQUIPMENT VOL 3 (RSG8). Operating & Handbooks ALL ABOUT HAM RADRO, Nerry Heims. ARRL HANDBOOK 1999 ON CD ROM. ARRL DOFENATING VOL 10 (DST Reviews 1981-1991). ARRL RADIO BUYERS SOURCEBOOK VOL 1 10ST Reviews 1981-1991). ARRL RADIO BUYERS SOURCEBOOK VOL 1 10ST Reviews 1981-1993. COMPLETE DUYERS SOURCEBOOK VOL 1 10ST Reviews 1981-1993. COMPLETE SOURCEBOOK VOL 1 10ST Reviews 1981-1993. COMPLETE MUTTING CARE Edition. DISCOVERING DXING CARE Edition. John Zondle HINTS AND KINKS FOR THE RADIO AMATEUR. Edited by Charles L Mutchinson and Devid NewKink. LUW PROTIEN AMATEUR RADIO STATION BYBOD. UD. Poole. SETTING UP AN AMATEUR RADIO STATION BYBOD. UD. Poole. SETTING UP AN AMATEUR RADIO STATION BYBOD. UD. Poole.	134 446 160 352 352 120 120 120 120 	(3.95 (115.50 (115.50 (115.50 (115.75 (115.75 (115.75 (115.75 (115.50 (115.50 (115.50 (115.50 (115.50 (115.50) (115.75)(
Microwaves An INTRODUCTION TO MICROWAVES (BP312). P.A. Wilson ARIL UHF/MICROWAVE EXPERIMENTER'S MANUAL Variour Authors. ARIL UHF/MICROWAVE EXPERIMENTER'S MANUAL Variour Authors. ARIL UHF/MICROWAVE PROJECT MANUAL (VARIL) MICROWAVE A WRRELESS COMMUNICATIONS TECHNOLOGY, Joseph J. Carr. MICROWAVE HANDBOOK. COMPONENTS & OFENTING VOL 1 (RSGB). MICROWAVE HANDBOOK. CONSTRUCTION & TESTING VOL 2 (RSGB). MICROWAVE HANDBOOK. BANDS & EQUIPMENT VOL 3 (RSGB). MICROWAVE HANDBOOK VOL 1 (IGST Reviews 1981-1991). ARIL HANDBOOK 1999 ON CD ROM. ARIL HANDBOOK 1999 ON CD ROM. ARIL HANDBOOK 1999 ON CD ROM. ARIL ADDO BUYERS SOURCEBOOK VOL 1 (IGST Reviews 1981-1991). ARIL RADIO BUYERS SOURCEBOOK VOL 1 (IGST Reviews 1981-1991). ARIL RADIO BUYERS SOURCEBOOK VOL 2 (ISST BUSING DISCOVERING DKING (2NG Editions, John Zondio HAN RADO MADE EASY (ARIL), Join Zondio HAN RADO MADE EASY (ARIL), Jim Keaman KR15. SETTING UP AN AMATEUR RADIO STATION BR900. LD. Poole. DY CONFLEX MATEUR RADIO STATION BR900. LD. Poole.	134 446 160 352 352 120 120 120 120 	13.95 (115.50 (115.50 (115.50 (115.50 (115.75) (115.75) (115.75) (115.75) (115.50 (115.50) (115.50 (115.50) (115.75) (11
Microwaves AN INTRODUCTION TO MICROWAVES (BP312), P.A., Wilson ARRL UHFMICROWAVE EXPERIMENTER'S MANUAL Various Authors. ARRL UHFMICROWAVE PROJECT MANUAL (Various Authors. ARRL UHFMICROWAVE PROJECT MANUAL (ARRL). MICROWAVE A WRELESS COMMUNICATIONS TECHNOLOGY, Joseph J. Carr. MICROWAVE HANDBOOK. COMPONENTS & DEFENTING VOL 12 (RSGB). MICROWAVE HANDBOOK. COMSTRUCTION A TESTING VOL 2 (RSGB). MICROWAVE HANDBOOK. COMSTRUCTION A TESTING VOL 2 (RSGB). MICROWAVE HANDBOOK. COMSTRUCTION A TESTING VOL 3 (RSGB). MICROWAVE HANDBOOK. COMSTRUCTION A TESTING VOL 3 (RSGB). MICROWAVE HANDBOOK. BANDS & EQUIPMENT VOL 3 (RSGB). MICROWAVE HANDBOOK. SANDS & EQUIPMENT VOL 3 (RSGB). ARL HANDBOOK 1999 ON CD ROM. ARL HANDBOOK 1999 ON CD ROM. ARL HANDBOOK 1999 ON CD ROM. ARH, HANDBOOK 1999 ON CD ROM. ARH, CANDO BUYERS SOURCEBOOK VOL 12 (QST Reviews 1991-1991). ARH RADIO BUYERS SOURCEBOOK VOL 12 (QST Reviews 1991-1993). COMPLETE DXTER. Bob Locher. DISCOVERING DANUME CARLESTING MANUME (ZMARLS SEVER FORD. HINTS AND KINKS FOR THE RADIO AMATEUR. Edide by CHRES EA THER R		13.95 (11.50 (11.50 (11.50) (10.50 (10.50 (11.57) (11.57) (11.57) (11.50 (11.50) (11.50) (11.50) (11.50) (11.50) (11.50) (11.50) (11.50) (11.50) (11.50) (11.50) (11.50) (11.50) (11.50) (11.50) (11.50) (11.57) (11.5
Microwaves AN INTRODUCTION TO MICROWAVES (BP312). P.A. Wilson ARRL UHE/MICROWAVE EXPERIMENTER'S MANUAL Varioun Authors. ARRL UHE/MICROWAVE PROJECT MANUAL (Varioun Authors. MICROWAVE A WIRELESS COMMUNICATIONS TECHNOLOGY, Joseph J. Carr. MICROWAVE HANDBOOK - COMPONENTS & OFERATING VOL 12 (RSGB) MICROWAVE MANDBOOK - CONSTRUCTION & TESTING VOL 2 (RSGB) MICROWAVE MANDBOOK - BANDS & EQUIPMENT VOL 3 (RSGB) ARAL HANDBOOK 1999 76th Edition. ARRL RADIO BUYERS SOURCEBOOK VOL 1 1 (DST Reviews 1981-1991) ARRL RADIO BUYERS SOURCEBOOK VOL 2 (AST Reviews 1981-1993). COMPLETE DUYERS SOURCEBOOK VOL 2 (AST Reviews 1981-1993). COMPLETE MUNTING. UNING DYNER SOURCEBOOK VOL 2 (AST Reviews 1981-1993). CONFERNE DUKERS FOR THE RADIO AMATEUR. Edited by Charles L. Mutchinson and David Newkirk. LOW PROFILE AMATEUR RADIO STATION	134 446 160 352 352 120 120 120 120 	13,95 (11,50 (11,50 (11,50) (11,50) (11,50 (11,55 (11,55) (11,56) (11,57) (11,
Microwaves AN INTRODUCTION TO MICROWAVES (BP312). F.A., Wilson ARRL UHF/MICROWAVE EXPERIMENTER'S MANUAL Various Authors. ARRL UHF/MICROWAVE PROJECT MANUAL (Various Authors. MICROWAVE A WIRELESS COMMUNICATIONS TECHNOLOGY, Joseph J. Cerr. MICROWAVE HANDBOOK. CONSTRUCTION A TESTING VOL 2 (IRSGB). MICROWAVE HANDBOOK. CONSTRUCTION A TESTING VOL 2 (IRSGB). MICROWAVE HANDBOOK. BANDS & EQUIPMENT VOL 3 (IRSGB). MICROWAVE HANDBOOK. Mary Heims. ARRL HANDBOCK 1999 78h Edition. ARRL HANDBOCK 1999 78h Edition. ARRL HANDBOCK 1999 78h Edition. ARRL OPERATING MANUAL NEW EDITION. ARRL HANDBOCK 1999 78h Edition. COMPORTING MANUAL NEW EDITION. ARRL HANDBOCK 1999 78h Edition. COMPORTING MANDEL RED		13.95 (11.50 (11.50 (11.50 (11.50 (11.50 (11.50 (11.55 (11.55 (11.55 (11.55 (11.55 (11.55 (11.55 (11.55 (11.55 (11.55 (11.55) (11.55 (11.55) (11.55 (11.55) (11.5
Microwaves An INTRODUCTION TO MICROWAVES (BP312), P.A. Wilson ARRL UHF/MICROWAVE EXPERIMENTER'S MANUAL Various Authors. ARRL UHF/MICROWAVE PROJECT MANUAL VARIOUS ARRL UHF/MICROWAVE PROJECT MANUAL (ARRL). MICROWAVE A WRELESS COMMUNICATIONS TECHNOLOGY, Joseph J. Carr. MICROWAVE HANDBOOK. COMPONENTS & OFENTING VOL 1 (RSGB). MICROWAVE HANDBOOK CONSTRUCTION & TESTING VOL 2 (RSGB). MICROWAVE HANDBOOK CONSTRUCTION & TESTING VOL 2 (RSGB). MICROWAVE HANDBOOK BANDS & EQUIPMENT VOL 3 (RSGB). MICROWAVE HANDBOOK BANDS & EQUIPMENT VOL 3 (RSGB). MICROWAVE HANDBOOK BANDS & EQUIPMENT VOL 3 (RSGB). MICROWAVE HANDBOOK VOL 1 (DST Reviews 1981-1991). ARRI, HANDBOOK 1999 ON CD ROM ARRI, HANDBOOK 1999 ON CD ROM ARRI, RADIO BUYERS SOURCEBOOK VOL 1 (DST Reviews 1981-1991). ARRI, RADIO BUYERS SOURCEBOOK VOL 2 (CST Reviews 1981-1991). ARRI, RADIO BUYERS SOURCEBOOK VOL 1 (DST Reviews 1981-1993). COMPLETE MANUAL VARAL, Steve Ford HINTS AND KINKS FOR THE RADIO AMATEUR. Edind by Charles L Auteinson and David Newkirk. LOW PROFILE AMATEUR RADIO STATION BIADO SIMPLIFIED. Joseph D, Moell & Thomas N. Curles. PADEXET R. MUNTING - RADIO OBRECTION FINDENG SIMPLIFIED. Joseph D, Moell & Thomas N. Curles. </td <td></td> <td>13.95 (115.50 (115.50 (115.50 (115.50 (115.50 (115.75) (115.75) (115.75) (115.75) (115.75) (115.50 (115.50) (11</td>		13.95 (115.50 (115.50 (115.50 (115.50 (115.50 (115.75) (115.75) (115.75) (115.75) (115.75) (115.50 (115.50) (11
Microwaves An INTRODUCTION TO MICROWAVES (BP312), P.A., Wilson ARRL UHFMICROWAVE EXPERIMENTER'S MANUAL Various Authors. ARRL UHFMICROWAVE PROJECT MANUAL (Various Authors. MICROWAVE A WRELESS COMMUNICATIONS TECHNOLOGY, Joseph J, Carr. MICROWAVE HANDBOOK - COMPORTIN'S & D'ERATING VOL 1 (RSGB). MICROWAVE HANDBOOK - COMPORTIN'S & D'ERATING VOL 2 (RSGB). MICROWAVE HANDBOOK - COMPORTIN'S & D'ERATING VOL 1 (RSGB). MICROWAVE HANDBOOK - SANDS & EQUIPMENT VOL 3 (RSGB). ARL ABOUT HAM RADKO, Mary Heims. ARRL HANDBOOK 1999 ON CD ROM. ARRL HANDBOOK 1999 ON CD ROM. ARRL CPERTING MANUAL NEW EDTION. ARRL ANDO BUYERS SOURCEBOOK VOL 1 (QST Reviews 1981-1991). COMPLETE DX'ER. Bob Locher. DISCOVERING DUKIES (2004 KVOL 1 (QST Reviews 1981-1993). COMPLETE DX'ER. Bob Locher. DISCOVERING DUKIES ROW THE RADIO AMATEUR. Edida by Charles L MUKTING AND AMATEUR. Edida by Charles L MUKTING AND AMATEUR. Edida by Charles L MUKTING RAD Edidio L John Zondio. HINTS AND KINKS FOR THE		13.95 (11.50 (11.50 (11.50) (11.50) (11.50) (11.50) (11.57 (11.50) (11
Microwaves AN INTRODUCTION TO MICROWAVES (BP312), P.A., Wilson ARIL UHFMICROWAVE EXPERIMENTER'S MANUAL Various Authors. ARIL UHFMICROWAVE PROJECT MANUAL (Various Authors. MICROWAVE A WRELESS COMMUNICATIONS TECHNOLOGY, Joseph J. Carr. MICROWAVE HANDBOOK - COMPORTIN'S A OFENTING VOL 12 (RSGB). MICROWAVE HANDBOOK - COMPORTIN'S A OFENTING VOL 12 (RSGB). MICROWAVE HANDBOOK - COMPORTIN'S A OFENTING VOL 12 (RSGB). MICROWAVE HANDBOOK - BANDS & EQUIPMENT VOL 3 (RSGB). ARIL HANDBOOK 1999 ON CD ROM. ARIL HANDBOOK 1999 ON CD ROM. ARIL HANDBOOK 1999 ON CD ROM. ARIL ADIO BUYERS SOURCEBOOK VOL 14 (QST Reviews 1991-1991). ARIL ADIO BUYERS SOURCEBOOK VOL 12 (QST Reviews 1991-1993). COMPLET DX'ER, Bob Locher. DISOUVERING DINING (2nd Editioni. John Zondie. HAM FADON MADE EASY VARIAL, Steve Ford. HINTS AND KINKS FOR THE RADIO AMATEUR. Edide by Chrise L Hutchinson and David Newkirk. LOW PROFILE AMATEUR RADIO GARDU. Jun Waser GAMRW. PACHER HUNTING - RADIO DIRECTION FINDING SIMPLIFIED. Jaseph D, Moeli & Thomas N. Curlies. <		13.95 (11.50 (11.50 (11.50) (1
Microwaves AN INTRODUCTION TO MICROWAVES (BP312), P.A., Wilson ARIL UHFMICROWAVE EXPERIMENTER'S MANUAL Various Authors. ARIL UHFMICROWAVE PROJECT MANUAL (Various Authors. MICROWAVE A WRELESS COMMUNICATIONS TECHNOLOGY, Joseph J. Carr. MICROWAVE HANDBOOK - COMPORTIN'S A OFENTING VOL 12 (RSGB). MICROWAVE HANDBOOK - CONSTRUCTION & TESTING VOL 2 (RSGB). MICROWAVE HANDBOOK - CONSTRUCTION & TESTING VOL 2 (RSGB). MICROWAVE HANDBOOK - BANDS & EQUIPMENT VOL 3 (RSGB). ARIL HANDBOOK 1999 ON CD ROM. ARIL HANDBOOK 1999 ON CD ROM. ARIL ADOU BUYERS SOURCEBOOK VOL 1 (QST Reviews 1991-1991. ARIL RADIO BUYERS SOURCEBOOK VOL 1 (QST Reviews 1991-1993. COMPLET DXTER, Bob Locher. DISCOVERING DXING (2nd Edition. John Zondie HAM FADON MADE EASY (ARRL). Jim Kearman RR15. SETTING UP AN AMATEUR RADIO GAMATEUR. Edide by Christes L Hutchingon and David Newkirk. LOW PROFILE AMATEUR RADIO STATION BP300. LD. Poole. TRANSMITTER HUNTING - RADIO DIRECTION FINDENG SIMPLIFED. Jeept DL, Moeil & Thomas N. Curles. POIGITAL COMPANION. Steve Ford.		13.95 (115.50 (115.50 (115.50 (115.50 (115.50 (115.75) (115.75) (115.75) (115.75) (115.75) (115.50 (115.50) (11
Microwaves AN INTRODUCTION TO MICROWAVES (BP312), F.A., Wilson ARRL UHFMICROWAVE EXPERIMENTER'S MANUAL Various Authors. ARRL UHFMICROWAVE PROJECT MANUAL Various Authors. ARRL UHFMICROWAVE A WIRELESS COMMUNICATIONS TECHNOLOGY, Joseph J. Car. MICROWAVE HANDBOOK - CONSTRUCTION A TESTING VOL 2 (IRSGB). MICROWAVE HANDBOOK - CONSTRUCTION A TESTING VOL 2 (IRSGB). MICROWAVE HANDBOOK - CONSTRUCTION A TESTING VOL 2 (IRSGB). MICROWAVE HANDBOOK - CONSTRUCTION A TESTING VOL 2 (IRSGB). ARL HANDBOCK 1999 TRI Edition. ARL HANDBOCK 1999 TRI Edition. ARRL HANDBOCK 1999 TRI Edition. STONERTING MANUAL NEW EDITION. ARRL HANDBOCK 1999 TRI Edition. STONE DUFFER SOURCEBOCK VOL 1 1 (DST Reviews 1981-1991). ARRL HANDBOCK 1999 TRI Edition. STONE DUFFER BADIC STATION MERANDE	-134 -446 -160 -352 -352 -120 -120 -140 -120 -140 -204 -240 -204 -204 -204 -204 -204 -2	13,95 (11,50 (11,50 (11,50 (11,50 (11,50 (11,50 (11,50 (11,57 (11,57 (11,50 (11,50 (11,50 (11,50 (11,50 (11,50 (11,50 (11,50) (11,50 (11,50) (11,50 (11,50) (1
Microwaves AN INTRODUCTION TO MICROWAVES (BP312), F.A., Wilson ARIL UH#MICROWAVE EXPERIMENTER'S MANUAL Various Authors. ARIL UH#MICROWAVE PROJECT MANUAL Various Authors. ARIL UH#MICROWAVE PROJECT MANUAL (ARIL) MICROWAVE A WIRELESS COMMUNICATIONS TECHNOLOGY, Joseph J, Carr. MICROWAVE HANDBOOK - COMPONENTS & D'ERAING VOL 12 (IRSGB). MICROWAVE HANDBOOK - COMPONENTS & D'ERAING VOL 12 (IRSGB). MICROWAVE HANDBOOK - COMPONENTS & D'ERAING VOL 13 (IRSGB). MICROWAVE HANDBOOK - COMPONENTS & D'ERAING VOL 13 (IRSGB). MICROWAVE HANDBOOK - BANDS & EQUIPMENT VOL 3 (IRSGB). MICROWAVE HANDBOOK - BOND & TESTING VOL 2 (IRSGB). MICROWAVE HANDBOOK 1999 ON CD ROM. ARIL HANDBOOK 1999 ON CD ROM. ARIL OPERATING MANUAL NEW EDTION. ARIL OPERATING MANUAL NEW EDTION. ARIL ADDO BUYERS SOURCEBOOK VOL 1 (QST Reviews 1991-1993). COMPACTING MANUAL NEW EDTION. ARIL ADADO MADE EASY (ARIAL). NEW EDTION. ARIL ADADO BUYERS SOURCEBOOK VOL 1 (QST Reviews 1991-1993). COMPARISON MADE EASY (ARIAL). NEW EDTION. ARIL HANDBOOK 1999 ON CD ROM STORO DYNER SOURCEBOOK VOL 1 (QST Reviews 1991-1993). COMPARISON MADE EASY (ARIAL). NEW EDTION. ARIL ADADO MADE EASY (ARIAL). SINK EXECTION FIDIONENCES (MPLIPIED.	-134 -446 -160 -352 -352 -120 -120 -140 -120 -140 -204 -240 -204 -204 -204 -204 -204 -2	13,95 (11,50 (11,50 (11,50 (11,50 (11,50 (11,50 (11,50 (11,57 (11,57 (11,50 (11,50 (11,50 (11,50 (11,50 (11,50 (11,50 (11,50) (11,50 (11,50) (11,50 (11,50) (1
Microwaves AN INTRODUCTION TO INSCROWAVES (BP312), F.A., Wilson ARRL UHFMICROWAVE EXPERIMENTER'S MANUAL Various Authors. ARRL UHFMICROWAVE EXPERIMENTER'S MANUAL Various Authors. ARRL UHFMICROWAVE PROJECT MANUAL (VARI). MICROWAVE A WIRELESS COMMUNICATIONS TECHNOLOGY, Joseph J, Carr. MICROWAVE HANDBOOK - CONSTRUCTION TECHNOLOGY, Joseph J, Carr. MICROWAVE HANDBOOK - CONSTRUCTION A TESTING VOL 2 (IRSG8). MICROWAVE HANDBOOK - CONSTRUCTION A TESTING VOL 2 (IRSG8). MICROWAVE HANDBOOK - CONSTRUCTION A TESTING VOL 2 (IRSG8). MICROWAVE HANDBOOK - SANDS & EQUIPMENT VOL 3 (IRSG8). ARL ANDOCK 1999 TRI Edition. ARL HANDBOOK 1999 TRI Edition. ARL HANDBOOK 1999 TRI Edition. ARL OPERATING MANUAL NEW EDITION. ARRI CONTRATING MANUAL NEW EDITION. ARRI CONTRATING MANUAL NEW EDITION. ARRI CONTRATING MANUAL NEW EDITION. ARRI CADIO BUYERS SOURCEBOOK VOL 1 1 (QST Reviews 1981-1991). ARRICONAUXE ENDITION CONTRECTION FINISHIES. DISCOVERING DUYER SOURCEBOOK VOL 1 1 (QST Reviews 1981-1991). COMPARIE DUYERS SOURCEBOOK VOL 1 1 (QST Reviews 1981-1991). ARIL HANDBOOK SIGN THE RADIO AMATEUR Edited by Charles L Hutchinson and Devid Newkird. LOW PROFILE AMATEUR RADIO STATION BYZON DUP TO BUSCHING COR GUNZU	-134 -446 -180 -352 -352 -352 -110 -120 -140 -200 -200 -200 -200 -200 -200 -200 -2	13.95 (11.50 (11.50 (11.50) (11.50) (11.50) (11.50) (11.57 (11.50) (11
Microwaves AN INTRODUCTION TO MICROWAVES (BP312), F.A., Wilson ARIL UH#MICROWAVE EXPERIMENTER'S MANUAL Varioun Authors. ARIL UH#MICROWAVE EXPERIMENTER'S MANUAL Varioun Authors. ARIL UH#MICROWAVE PROJECT MANUAL (ARIL). MICROWAVE A WIRELESS COMMUNICATIONS TECHNOLOGY, Joseph J, Carr. MICROWAVE HANDBOOK - CONSTRUCTION A TESTING VOL 2 (IRSG8). MICROWAVE HANDBOOK - CONSTRUCTION A TESTING VOL 2 (IRSG8). MICROWAVE HANDBOOK - CONSTRUCTION A TESTING VOL 2 (IRSG8). MICROWAVE HANDBOOK - CONSTRUCTION A TESTING VOL 2 (IRSG8). MICROWAVE HANDBOOK - BANDS & EQUIPMENT VOL 3 (IRSG8). ARIL HANDBOOK 1999 TRI Edition. ARIL HANDBOOK 1999 TRI Edition. ARIL HANDBOOK 1999 TRI Edition. ARIL OPERATING MANUAL NEW EDITON. ARIL PADEO BUYERS SOURCEBOOK VOL 1 (QST Reviews 1981-1991). ARIL OPERATING MANUAL NEW EDITON. ARIL HANDBOOK 1999 TRI Edition. OBSCOVERING DUHME (BROK GENER) COL VOL 1 2 (QST Reviews 1981-1991). COMPANIETE DYTER. Bob Locher DISCOVERING DUHME (BROK GENER) COL VOL 1 2 (QST Reviews 1981-1991). COMPANIETE AL HULDINGON and APEUR. Edited by Charles L HULDINGON and APEUR. Edited by Charles L HULDINGON and Newkirk. LOW PROFILE ANAMATEUR RADIO STATIONE BY DOL DLP DOLE. <td< td=""><td>-134 -446 -180 -180 -120 -110 -120 -140 -200 -200 -200 -200 -200 -200 -200 -2</td><td>13,95 (11,50 (11,50 (11,50 (11,50 (11,50 (11,50 (11,57 (11,57 (11,50 (11,50 (11,50 (11,50 (11,50 (11,50 (11,50 (11,50 (11,50 (11,50 (11,50) (11,50 (11,50 (11,50) (11,50 (11,50) (11,50) (11,50 (11,50) (11,50</td></td<>	-134 -446 -180 -180 -120 -110 -120 -140 -200 -200 -200 -200 -200 -200 -200 -2	13,95 (11,50 (11,50 (11,50 (11,50 (11,50 (11,50 (11,57 (11,57 (11,50 (11,50 (11,50 (11,50 (11,50 (11,50 (11,50 (11,50 (11,50 (11,50 (11,50) (11,50 (11,50 (11,50) (11,50 (11,50) (11,50) (11,50 (11,50) (11,50
Microwaves AN INTRODUCTION 10 MaCROWAVES (BP312), F.A., Wilson ARIL UHFMICROWAVE EXPERIMENTER'S MANUAL Various Authors. ARIL UHFMICROWAVE PROJECT MANUAL VARIO. ARIL UHFMICROWAVE PROJECT MANUAL (ARIL). MICROWAVE A WRELESS COMMUNICATIONS TECHNOLOGY, Joseph J, Carr. MICROWAVE HANDBOOK - COMPONENTIS & OPERATING VOL 12 (RSGB). MICROWAVE HANDBOOK - COMPONENTIS & OPERATING VOL 13 (RSGB). MICROWAVE HANDBOOK - COMPONENTIS & OPERATING VOL 13 (RSGB). MICROWAVE HANDBOOK - COMPONENTIS & OPERATING VOL 13 (RSGB). MICROWAVE HANDBOOK - COMPONENTIS & OPERATING VOL 11 (RSGB). ARIL HANDBOOK 1999 ON CD ROM. ARIL OPERATING MANUAL NEW EDTION. ARIL HANDBOOK 1990 ON CREEDOK VOL 12 (QST Reviews 1991-1993). COMPLETE DATER. Bob Lochel. DISCOVERING DAIME EANG Edition. John Zondlo. HAN ADO MADE EASY VARIAL, Sieve Ford. HINTS AND KINKS FOR THE RADIO AMATEUR. Edited by Charles L. Mutchingon and David Newkirk. LOW PROFILE AMATEUR RADIO STATION BP200. UP. Pode. TAN AMATEUR RADIO STATION BP200. UP. Pode. RANDITER HUNTING - RADIO OMECTION FINDING SIMPLIFIED. DOBITAL COMPANION. Steve Ford.	.134 .466 .160 .352 .436 .110 .120 .140 .290 .200 .200 .200 .200 .200 .200 .20	13.95 (11.50 (11.50) (
Microwaves AN INTRODUCTION TO MICROWAVES (BP312), F.A., Wilson ARRL UHFMICROWAVE EXPERIMENTER'S MANUAL Varioun Authors. ARRL UHFMICROWAVE EXPERIMENTER'S MANUAL Varioun Authors. ARRL UHFMICROWAVE PROJECT MANUAL (Varioun Authors. ARRL UHFMICROWAVE PROJECT MANUAL (Varioun Authors. MICROWAVE A WIRELESS COMMUNICATIONS TECHNOLOGY, Joseph J. Carr. MICROWAVE HANDBOOK - CONSTRUCTION A TESTING VOL 2 (IRSG8). MICROWAVE HANDBOOK - CONSTRUCTION A TESTING VOL 2 (IRSG8). MICROWAVE HANDBOOK - CONSTRUCTION A TESTING VOL 2 (IRSG8). MICROWAVE HANDBOOK - CONSTRUCTION A TESTING VOL 2 (IRSG8). MICROWAVE HANDBOOK - SANDS & EQUIPMENT VOL 3 (IRSG8). ARL ANDBOOK 1999 TRI Edition. ARL HANDBOOK 1999 TRI Edition. ARL HANDBOOK 1999 TRI Edition. ARRL PARDBOOK 1999 TRI Edition. ARRL AND BUYERS SOURCEBOOK VOL 1 1 (QST Reviews 1981-1991). ARRL PARDBOOK DUY CREADOX VOL 1 1 2 (QST Reviews 1981-1991). COMPACE DAYER AND KINKS FOR THE RADIO AMATEUR. Edited by Charles L Mutchinson and Devid Newkirk. LOW PROFILE ANATEUR RADIO STATION BY DOL D. Pode. TRANSMITTER MUNTING - RADIO DEMECTION PRIDING SIMPLIFIED. <	-134 -446 -180 -182 -352 -352 -352 -110 -120 -140 -200 -200 -200 -200 -200 -200 -200 -2	13,95 (11,50 (11,50 (11,50 (11,50 (11,50 (11,50 (11,57 (11,57 (11,50 (11,50 (11,50 (11,50 (11,50 (11,50 (11,50 (11,50 (11,50 (11,50 (11,50) (11,50 (11,50 (11,50) (11,50 (11,50) (11,50) (11,50 (11,50) (11,50
Mintropouction to Microwaves (BP312). F.A. Witson ARIL UNFMICROWAVE PROJECT MANUAL Various Authors. MICROWAVE A WIRELESS COMMUNICATIONS TECHNOLOGY, Joseph J. Car. MICROWAVE MANDBOOK - CONSTRUCTION A TESTING VOL 2 (IRSGB). MICROWAVE MANDBOOK - CONSTRUCTION A TESTING VOL 2 (IRSGB). MICROWAVE MANDBOOK - CONSTRUCTION A TESTING VOL 3 (IRSGB). MICROWAVE MANDBOOK - CONSTRUCTION A TESTING VOL 3 (IRSGB). ARIL HANDBOCK 1999 78h Edition. ARIL HANDBOCK 1999 78h Edition. ARIL HANDBOCK 1999 78h Edition. ARIL ADIO BUYENS SOURCEBOOK VOL 11 (DST Reviews 1981-1991). ARIL ADIO BUYENS SOURCEBOOK VOL 11 (DST Reviews 1981-1991). ARIL ADIO BUYENS SOURCEBOOK VOL 11 (DST Reviews 1981-1993). COMPORTING MANUAL REV DEDTION. ARIL HANDBOCK 1999 78h Edition. JOSOVERING DIVING Care RADICEBOOK VOL 11 (DST Reviews 1981-1993). COMPORTING MANUAL REVE DEDTION. ARIL ADIO BUYENS SOURCEBOOK VOL 11 (DST Reviews 1981-1993). COMPORTING NAMALE RADIO AMATEUR. Editid by Charles L Mutchinson and David NewKint. DWINTRO TOYAR MANTIN	-134 -446 -160 -152 -352 -436 -110 -120 -140 -200 -140 -200 -200 -200 -200 -200 -200 -200 -2	13,95 (11,50 (11,50 (11,50 (11,50 (11,50 (11,50 (11,57 (11,57 (11,50 (11,50 (11,50 (11,50 (11,50 (11,50 (11,50 (11,50 (11,50 (11,50 (11,50) (11,50 (11,50 (11,50) (11,50 (11,50) (11,50) (11,50 (11,50) (11,50
Mintroouction to Macrowaves (BP312). F.A., Wilson ARN, UHERMICROWAVE EXPERIMENTER'S MANUAL, Varioun Authors. ARN, UHERMICROWAVE EXPERIMENTER'S MANUAL, Varioun Authors. ARN, UHERMICROWAVE ENDERCT MANUAL (ARN). MICROWAVE A WIRELESS COMMUNICATIONS TECHNOLOGY, Joseph J, Carr. MICROWAVE HANDBOOK - CONSTRUCTION A TESTING VOL 2 (IRSG8). MICROWAVE HANDBOOK - CONSTRUCTION A TESTING VOL 2 (IRSG8). MICROWAVE HANDBOOK - CONSTRUCTION A TESTING VOL 2 (IRSG8). MICROWAVE HANDBOOK - CONSTRUCTION A TESTING VOL 2 (IRSG8). MICROWAVE HANDBOOK - BANDS & EQUIPMENT VOL 3 (IRSG8). ARL HANDBOOK 1999 ON CD ROM. ARK HANDBOOK 1999 ON CD ROM. STORTING MANUAL NEW EDTTON. ARK HANDBOOK 1999 ON CD ROM. ARK HANDBOOK 1999 ON CD ROM. STORTING MANUAL REVE EDTTON. ARK HANDBOOK 1999 ON CD ROM. STORTING MANUAL REVE EDTTON. ARK HANDBOOK STORT THE ROM CANCERDON NEWER		13,95 (115,50 (115,50 (115,50 (115,50) (115,50 (115,75) (

NOW TO USE OSCILLOSCOPES & OTHER TEST EQUIPMENT BP267, R.A. Penfold.		63.50
MORE ADVANCED TEST EQUIPMENT CONSTRUCTION BP249, R.A. Pantold		£3.50
MORE ADVANCED USES OF THE MULTIMETER BP266. R.A. Penfold		(2.95
		£17.99
TEST EQUIPMENT CONSTRUCTION 67248. R.A. Penfold. TEST EQUIPMENT FOR THE RADIO AMATEUR. Cive Smith G4F2M	104	£3.99 £10.95
Teanedoinment fon the nabio amateon. Live and outen		£ 10.00
VHF		
ALL ABOUT WIF AMATEUR RADIO, W. I. On WESAI,	163	CR.95
VHF/UHF HANDBOOK (RSGB). Dick Biddulph GIPDS	.103	£19.95
ELECTRONICS		
General		
BEGINNERS GLIDE TO MODERN ELECTRONIC COMPONENTS 8P285		E4.99
CIRCUIT SOURCE BOOK 1 - 8P321. R.A. Penfold		C4.96
CIRCUIT SOURCE BOOK 2 - 8P322, R.A. Penfold. DIGITAL ELECTRONICS (CD-ROM), Mile Tooley	214	E4.95
ELECTRONIC PROJECT BUILDING FOR BEGINNERS. R. Penfold. (8P382)	110	£4.95
ENCYCLOPEDIA OF ELECTRONIC CIRCUITS Vol. 7	1128	£32.96
FAULT FINDING ELECTRONIC PROJECTS 8P391		C4.99
GETTING STARTED IN PRACTICAL ELECTRONICS BP345. Owen Bishop	198	E4.95.
HOW ELECTRONIC THINGS WORK AND WHAT TO DO WHEN THEY DON'T, Goodman	n390	£16.95
HOW TO TEST ALMOST EVERYTHING ELECTRONIC.	326	£16.95
NEWNES AUDIO AND HI-FI ENGINEER'S POCKET BOOK 3rd Edition. Vivian Capalamente PARTS GALLERY & ELECTRONICS CIRCUITS & COMPONENTS (CD-ROM), Mike Tooley	pie and	£14.95
PICTUTOR (CD-ROM). John Declar	rva	£45.00
POWER SUPPLY PROJECTS BP76. R.A. Panlokt		£3.99
PRACTICAL DIGITAL ELECTRONICS FOR TECHNICIANS. WIII Kimber	262	£12.99
PRACTICAL ELECTRONIC FILTERS BP299, Owen Bishop.	99	E4.95
PRACTICAL ELECTRONICS HANDBOOK Ion Sinclair	430	£14.95 £4.99
PRACTICAL OSCILLATOR CIRCUITS BP393. A. Flind PREAMPLIFIER & FILTER CIRCUITS BP309. R.A. Penfold		£3.95
RADIO ENGINEERS FACTFINDER FOR WINDOWS (Floppy Disk) John Devices	inte	£18.00
RADIO FREQUENCY TRANSISTORS, PRINCIPLES & PRACTICAL APPLICATIONS		
Dye/Grenberg (Motorotal, Hardback		£39.95
TECHNICAL TOPICS SCRAPBOOK (RSGB), 1990-94. Pet Hawker THE ART OF SOLDERING BP324. R. Brewster	310	£13.50
		£3.99
		P12 60
UNDERSTANDING BASIC ELECTRONICS (ARRL)		C15.50
		£15.50 £4.96 £8.00
UNDERSTANDING BASIC ELECTRONICS (ARRL). UNDERSTANDING DIGITAL TECHNOLOGY, F. Wilson, (BP376)		£4.96
UNDERSTANDING BASIC ELECTRONICS (ARRL). UNDERSTANDING DIGITAL TECHNOLOGY, F. Wilson, (BP376)		£4.96
UNDERSTANDING BASIC ELECTRONICS (ARIL). UNDERSTANDING DIGITAL TECHNOLOGY, F. Wilson, (BP376)		£4.95 £8.00.
UNDERSTANDING BASIC ELECTRONICS (ARALL UNDERSTANDING DIGTAL TECHNOLOGY, F. Wilson, (BP376) W1FB's DESIGN NOTEBOOK (ARALL, Doug DeMaw W1FB.		£4.95 £8.00.
UNDERSTANDING BASIC ELECTRONICS (ARIL). UNDERSTANDING DIGITAL TECHNOLOGY, F. Wilson, (BP376)	314 110 195	£4.95 £8.00.
UNDERSTANDING BASIC ELECTRONICS (ARAL). UNDERSTANDING DIGITAL TECHNOLOGY, F. Wilson, (BP376) WIFB's DESIGN NOTEBOOK (ARAL), Doug DeMaw WIFB. Data ARAL ELECTRONICS DATA BOOK. Doug DeMaw WIFB. ELECTRONIC MOBBYIST DATA BOOK. Doug DeMaw WIFB. LF SOURCE BOOK (RSGB) 2nd Edman, Peter Doud PRACTICAL ELECTRONIC DESIGN DATA BP316. Owen Bishop.		24.96 08.00 28.95 15.95 28.95 28.95 28.95 28.95 28.95
UNDERSTANDING BASIC ELECTRONICS (ARIL). UNDERSTANDING DIGITAL TECHNOLOGY, F. Wilson, (BP376) WIFB's DESIGN NOTEBOOK (ARIL), Doug DeMaw WIFB. Data ARIL ELECTRONICS DATA BOOK, Doug DeMaw WIFB. ELECTRONIC MOBBYIST DATA BOOK, Doug DeMaw WIFB. ELECTRONIC MOBBYIST DATA BOOK, Doug DeMaw WIFB. ELECTRONIC MOBBYIST DATA BOOK, Doug DeMaw WIFB. PRACTICAL ELECTRONIC DESIGN DATA BP316, Owen Bishop. PRACTICAL ELECTRONIC DESIGN DATA BP316, Owen Bishop.		£8.95 £8.95 £5.95 £8.95 £3.95 £3.95 £19.99 £19.99
UNDERSTANDING BASIC ELECTRONICS (ARAL). UNDERSTANDING DIGTAL TECHNOLOGY, F. Wilson, (BP376) W1FB's DESIGN NOTEBOOK (ARAL), Doug DeMaw W1FB. Data ARIL ELECTRONICS DATA BOOK. Doug DeMaw W1FB. ELECTRONIC HOBBYIST DATA BOOK. Doug DeMaw W1FB. ELECTRONIC HOBBYIST DATA BOOK. Doug DeMaw W1FB. FACTICAL ELECTRONICS DATA BOOK. Doug DeMaw W1FB. FACTICAL ELECTRONICS DATA BOOK. Doug DeMaw W1FB. FACTICAL ELECTRONICS DATA BOOK. Doug DeMaw W1FB. FACTICAL FOR DOUG BOOK ISON DATA BP316. Oven Bibliop. PRACTICAL FF HANDBOOK 12nd Edition]. Ian Hickman. FOR CITICAL RF HANDBOOK 12nd Edition].	314 110 .195 200 242 130 327 302 176	£4.95 £8.00. £8.95 £5.95 £3.95 £3.95 £19.99 £19.99 £18.99
UNDERSTANDING BASIC ELECTRONICS (ARIL). UNDERSTANDING DIGITAL TECHNOLOGY, F. Wilson, (BP376): WIFB's DESIGN NOTEBOOK (ARIL), Doug DeMaw WIFB. Data ARIL ELECTRONICS DATA BOOK, Doug DeMaw WIFB. ELECTRONIC MOBBYIST DATA BOOK, Doug DeMaw WIFB. ELECTRONIC DESIGN DATA BOOK, Doug DeMaw WIFB. SCHOLD DESIGN, Chris Bowick. SECRETS OF RF CIRCUT DESIGN, New Edition (Hardback) Joseph Cerr.		£8.95 £8.95 £5.95 £8.95 £3.95 £3.95 £19.99 £19.99
UNDERSTANDING DIGTAL TECHNOLOGY, F. Wilson, (BP376)	314 110 .195 200 242 130 327 302 176	£4.95 £8.95 £5.95 £3.95 £19.99 £18.99 £18.99 £18.99
UNDERSTANDING BASIC ELECTRONICS (ARRL). UNDERSTANDING DIGITAL TECHNOLOGY, F. Wilson, (BP376) WIFB's DESIGN NOTEBOOK (ARRL), Doug DeMaw WIFB. Data ARRL ELECTRONICS DATA BOOK. Doug DeMaw WIFB. ELECTRONIC MOBBYIST DATA BOOK. Doug DeMaw WIFB. SECRETS OF RF CIRCUIT DESIGN. New Edition (Hardback) Joseph Carr. SOLID STATE DESIGN FOR THE RADIO AMATEUR (ARRL) Les Hayward W72OI & Doug DeMaw WIFB.	314 110 .195 200 242 130 327 302 176 .405	£4.95 £8.00. £8.95 £5.95 £3.95 £3.95 £19.99 £19.99 £18.99
UNDERSTANDING DIGTAL TECHNOL COX, F. Wilson, (BP376)		28.96 28.96 25.95 28.96 28.96 28.99 219.99 219.99 241.95 211.50
UNDERSTANDING BASIC ELECTRONICS (ARIL). UNDERSTANDING DIGITAL TECHNOLOGY, F. Wilson, (BP376): WIFB's DESIGN NOTEBOOK (ARIL), Doug DeMaw WIFB. Data ARIL ELECTRONICS DATA BOOK, Doug DeMaw WIFB. ELECTRONIC MOBBYIST DATA BOOK, Doug DeMaw WIFB. ELECTRONIC MOBBYIST DATA BOOK, Doug DeMaw WIFB. PRACTICAL ELECTRONIC DESIGN DATA BOOK, Doug DeMaw WIFB. PRACTICAL ELECTRONIC DESIGN DATA BOOK, Doug DeMaw WIFB. PRACTICAL RF HANDBOOK 12nd Edition), Ian Hickman. RF CIRCUT DESIGNS, Chris Bowick. SECRETS DC RF CIRCUT DESIGN, New Edition (Hardback) Joseph Cerr. SOLID STATE DESIGN FOR THE RADIO AMATEUR (ARIL) Les Hayward WIFD. SPREAD SPECTNUM SOURCE BOOK. TOWERS INTERNATIONAL MOSPOWER & OTHER PET SELECTOR. TOWERS INTERNATIONAL MOSPOWER & OTHER PET SELECTOR.	314 110 .195 200 242 130 327 302 176 .405 256 320 140 .476	£4.96 £8.95 £5.95 £19.99 £19.99 £19.99 £18.99 £14.95 £11.50 £15.60 £19.56 £19.5
UNDERSTANDING DIGTAL TECHNOL COX, F. Wilson, (BP376)	314 110 .195 200 242 130 327 302 176 .405 256 320 140	24.96 28.95 25.96 28.96 28.96 28.99 219.99 219.99 219.99 211.50 215.50 219.95
UNDERSTANDING DIGTAL TECHNOLOGY, F. Wilson, (BP376)	314 110 .195 200 242 130 327 302 176 .405 256 320 140 .476	£4.96 £8.95 £5.95 £19.99 £19.99 £19.99 £14.95 £11.50 £11.50 £15.60 £19.55 £14.95
UNDERSTANDING BASIC ELECTRONICS (ARIL). UNDERSTANDING DIGITAL TECHNOLOGY, F. Wilson, (BP376): WIFB's DESIGN NOTEBOOK (ARIL), Doug DeMaw WIFB. Data ARIL ELECTRONICS DATA BOOK, Doug DeMaw WIFB. ELECTRONIC MOBBYIST DATA BOOK, Doug DeMaw WIFB. ELECTRONIC MOBBYIST DATA BOOK, Doug DeMaw WIFB. PRACTICAL ELECTRONIC DESIGN DATA BOOK, Doug DeMaw WIFB. PRACTICAL RF HANDBOOK 12nd Edition), Ian Hickman. RF CIRCUT DESIGNS, Chris Bowick. SECRETS DC RF CIRCUT DESIGN, New Edition (Hardback) Joseph Carr. SOLID STATE DESIGN FOR THE RADIO AMATEUR (ARIL) Les Hayward WIFB. SPREAD SPECTNUM SOURCE BOOK. TOWERS INTERNATIONAL MOSPOWER & OTHER PET SELECTOR. TOWERS INTERNATIONAL MOSPOWER & OTHER PET SELECTOR.	314 110 .195 200 242 130 327 302 176 .405 256 320 140 .476	£4.96 £8.95 £5.95 £19.99 £19.99 £19.99 £14.95 £11.50 £11.50 £15.60 £19.55 £14.95
UNDERSTANDING DIGTAL TECHNOLOGY, F. Wilson, (BP376)	314 110 .195 200 242 130 327 302 176 .405 256 320 140 .476	£4.96 £8.95 £5.95 £19.99 £19.99 £19.99 £14.95 £11.50 £11.50 £15.60 £19.55 £14.95
UNDERSTANDING DIGTAL TECHNOL COY, F. Wilson, (BP376) WIJDERSTANDING DIGTAL TECHNOL COY, F. Wilson, (BP376) WIFB's DESIGN NOTEBOOK LARALL, Doug DeMaw WIFB. BARL ELECTRONICS DATA BOOK. Doug DeMaw WIFB. ELECTRONIC HOBBYIST DATA BOOK. Doug DeMaw WIFB. FSOURCE BOOK (RSGB) 2nd Edition, Pater Doud PRACTICAL ELECTRONIC DESIGN DATA BP316. Owen Bishop. PRACTICAL ELECTRONIC DESIGN DATA BP316. Owen Bishop. PRACTICAL FF HANDBOOK 12nd Edition, Ian Hickman. SECRETS OF AF CIRCUIT DESIGN. New Edition (Hardback) Joseph Carr. SOLID STATE DESIGN FOOT THE RADIO AMATEUR (ARRL) Les Hayward W7ZOI & Doug DeMaw WIFB. SPREAD SPECTNUM SOURCE BOOK. TOWERS INTERNATIONAL TRANSISTOR SELECTOR - UPDATE E. TRANSISTOR DATA TABLES (BP401). PROJECTS 33 SIMPLE WEEKEND PROJECTS/CO. 35 OPTO DESIGN. PROJECTS/CO.	214 110 195 280 242 130 327 302 176 405 256 320 140 478 178 689 104	24.96 28.96 25.95 21.99 21.8.99 21.8.99 21.8.99 21.8.99 21.8.99 21.8.99 21.9.50 21.9.50 22.4.95 22.4.95 23.96 23.96 25.
UNDERSTANDING DIGTAL TECHNOLOGY, F. Wilson, (BP376) WIPB'S DESIGN NOTEBOOK LARALL, Doug DeMaw WIPB. Data ARRL ELECTRONICS DATA BOOK, Doug DeMaw WIPB. ELECTRONIC MOBBYIST DATA BOOK, Doug DeMaw WIPB. PRACTCAL BELECTRONIC DESIGN DATA BP316. Owen Bishop. PRACTCAL BELECTRONIC DESIGN DATA BP316. Owen Bishop. PRACTCAL BELECTRONIC DESIGN DATA BP316. Owen Bishop. PRACTCAL BELECTRONIC DESIGN New Edition (Hardback) Joseph Carr. SOLID STATE DESIGN FOR THE RADIO AMATEUR (ARRL) Les Hayward W7201 & Doug DeMaw WIFB. SPREAD SPECTRUM SOURCE BOOK TOWERS INTERNATIONAL MOSPOWER & OTHER PET SELECTOR. TOWERS INTERNATIONAL MOSPOWER & OTHER PET SELECTOR. TOWERS INTERNATIONAL MOSPOWER & OTHER PET SELECTOR. 33 SIMPLE WEEKEND PROJECTS;CO. 33 SIMPLE WEEKEND PROJECTS;CO. 33 SIMPLE WEEKEND PROJECTS;CO.	314 -110 -195 200 242 -130 302 302 302 176 -405 256 320 140 -178 -178 -178 -178	24.96 28.95 25.96 28.95 24.96 24.96 215.90 219.99 24.95 25.96 27.96 27.96 25.96
UNDERSTANDING DIGTAL TECHNOLOGY, F. Wilson, (BP376) WIJDERSTANDING DIGTAL TECHNOLOGY, F. Wilson, (BP376) WIFB's DESIGN NOTEBOOK LARALL Doug DeMaw WIFB Data ARIL ELECTRONICS DATA BOOK. Doug DeMaw WIFB ELECTRONICS DATA BOOK. Doug DeMaw WIFB ELECTRONIC HOBBYIST DATA BOOK. Doug DeMaw WIFB ELECTRONIC HOBBYIST DATA BOOK. Doug DeMaw WIFB SOURCE BOOK RISOB TANE Edition, Lan Hickman. PRACTICAL ELECTRONIC DESIGN DATA BP316. Owen Bishop. PRACTICAL HE CTRONIC DESIGN DATA BP318. Owen Bishop. PRACTICAL HE CTRONIC DESIGN DATA BP318. Owen Bishop. PRACTICAL HE CTRONIC DESIGN DATA BP318. Owen Bishop. PRACTICAL HE CTRONIC DESIGN. New Edition (Hardback) Joseph Cerr. SCILID STATE DESIGN FOR THE RADIO AMATEUR (ARRL) Les Hayward W72018. Doug DeMaw WIFB SPREAD SPECTRUM SOURCE BOOK TOWERS INTERNATIONAL MOSPOWER & OTHER PET SELECTOR. TOWERS INTERNATIONAL TRANSISTOR SELECTOR - UPDATE 6. TRANSISTOR DATA TABLES (BP401). PROJECTS 33 SIMPLE WEEKEND PROJECTS:CO SO OPTO DISPLAY TERMINAL BLOCK PROJECTS BP140. BUILD YOUR OWN INTELLIGENT AMATEUR RADIO TRANSCEWER. Randy L. Hendersor COLID ESIGN & CONSTRUCTION MANUAL BP160. BL. Batami.	314 -110 -195 -280 -242 -130 -242 -130 -242 -130 -242 -130 -256 -320 -140 -478 -178 	24.96 28.95 25.95 25.99 24.99 241.95 211.50 215.50 214.95 224.95 224.95 224.95 224.95 224.95 224.95 224.95 225.95 225.95 23.95
UNDERSTANDING DIGTAL TECHNOL COY, F. Wilson, (BP376) WIJDERSTANDING DIGTAL TECHNOL COY, F. Wilson, (BP376) WIFB's DESIGN NOTEBOOK LARALL, Doug DeMaw WIFB. BARL ELECTRONICS DATA BOOK. Doug DeMaw WIFB. ELECTRONIC MOBBYIST DATA BOOK Days Relations FS SUBACE BOOK (RSGB) 2nd Edition, Peter Doud PRACTICAL ELECTRONIC DESIGN DATA BP316. Owen Bribtop. PRACTICAL ELECTRONIC DESIGN DATA BP316. Owen Bribtop. PRACTICAL ELECTRONIC DESIGN DATA BP316. Owen Bribtop. PRACTICAL RF HANDBOOK I 2nd Edition, I an Hickman. RF CIRCUT DESIGNS, Chris Bowick. SECRETS OF RF CIRCUIT DESIGN, New Edition (Hardback) Joseph Carr. SOLID STATE DESIGN FOR THE RADIO AMATEUR (ARRL) Les Haywand W7201 & Doug DeMaw WIFB. SPREAD SPECTRUM SOURCE BOOK TOWERS INTERNATIONAL MOSPOWER & OTHER PET SELECTOR. TOWERS INTERNATIONAL TRANSISTOR SELECTOR - UPDATE E. TRANSISTOR DATA TABLES (BP401). PROJECTS 33 SIMPLE WEEKEND PROJECTS/CO. 35 OFTO DESIGN AV TERMINAL BLOCK PROJECTS BP140. BUILD YOUR OWN INTELLIGENT AMATEUR RADIO TRANSCEIVER, Bandy L Henderson COLID DESIGN & CONSTRUCTION MANUAL BP160. BLB. Babani. HOW TO DESIGN & CONSTRUCTION MANUAL BP160. BLB. Babani.	314 -110 -195 -242 -130 -140 -140 -140 -140 -140 -140 -140 -14	24.96 28.95 15.96 15.96 15.99 19.99 19.99 19.99 19.99 19.99 19.99 19.99 19.99 19.99 19.99 19.99 19.99 19.99 19.95 19
UNDERSTANDING DIGTAL TECHNOLOGY, F. Wilson, (BP376) WIJDERSTANDING DIGTAL TECHNOLOGY, F. Wilson, (BP376) WIFB's DESIGN NOTEBOOK LARALL Doug DeMaw WIFB Data ARIL ELECTRONICS DATA BOOK. Doug DeMaw WIFB ELECTRONIC MOBBYST DATA BOOK. Doug DeMaw WIFB ELECTRONIC MOBBYST DATA BOOK. Doug DeMaw WIFB ELECTRONIC MOBBYST DATA BOOK. Doug DeMaw WIFB SOURDE BOOK RISGOT AND EDMA Present FS OURCE DOOK RISGOT AND EDMA RACTICAL ELECTRONIC DESIGN DATA BP386. R.A. Penfold PRACTICAL ELECTRONIC DESIGN DATA BP386. Owen Biebop. PRACTICAL ELECTRONIC DESIGN DATA BP386. Owen Biebop. PRACTICAL ELECTRONIC DESIGN DATA BP386. Owen Biebop. PRACTICAL ELECTRONIC DESIGN New Edition (Hardback) Joseph Cerr. SOLID STATE DESIGN FOR THE RANDO MAMTEUR LARALL LES HAyward W7201 & Doug DeMaw WIFB SPEAD SPECTRUM SOURCE BOOK TOWERS INTERNATIONAL MOSPOWER & OTHER PET SELECTOR. TOWERS INTERNATIONAL MOSPOWER & OTHER PET SELECTOR. TOWERS INTERNATIONAL MASISTOR SELECTOR - UPDATE & TRANSISTOR DATA TABLES (BP401) PROJECTS 3 SIMPLE WEEKEND PROJECTS/CO. 3 OFTO DISR'LAY TERMINAL BLOCK PROJECTS BP140. BUILD YOUR OWN INTELLIGENT AMATEUR RADIO TRANSCEVER. Randy L Henderson COL DESIGN & CONSTRUCTION MAALAL BP186. ELB Babani. HOW TO DESIGN & MAKE YOUR OWN PCBs BP121. R.A. Penfold.	314 110 195 280 242 130 2327 130 2327 130 2327 130 256 320 140 405 256 320 140 407 8 32 176 405 256 320 140 407 8 32 178 8 32 178 178 178 178 178 178 178 178 178 178	24.96 28.95 25.95 25.99 24.95 24.95 24.95 24.95 24.95 24.95 24.95 24.95 24.95 24.95 25.96 25
UNDERSTANDING DIGTAL TECHNOLOGY, F. Wilson, (BP376) WIJDERSTANDING DIGTAL TECHNOLOGY, F. Wilson, (BP376) WIFB's DESIGN NOTEBOOK LARALL, Doug DeMaw WIFB. Data ARRI, ELECTRONICS DATA BOOK, Doug DeMaw WIFB. ELECTRONIC MOBBYIST DATA BOOK, Doug DeMaw WIFB. ELECTRONIC MOBBYIST DATA BOOK, Doug DeMaw WIFB. ELECTRONIC MOBBYIST DATA BOOK, Davier Doud PRACTICAL ELECTRONIC DESIGN DATA BP316. Owen Bishop. PRACTICAL ELECTRONIC DESIGN DATA BP316. Owen Bishop. PRACTICAL RF HANDBOOK I 2nd Edition, I en Hickman. RF CIRCUT DESIGNS, Chris Bowick. SECRETS OF RF CIRCUT DESIGN. New Edition (Hardback) Joseph Cerr. SOLID STATE DESIGN FOR THE RADIO AMATEUR (ARRL) Lei Haywand W7201 & Doug DeMaw WIFB. SPREAD SPECTRUM SOURCE BOOK. TOWERS INTERNATIONAL MOSPOWER & OTHER PET SELECTOR. TOWERS INTERNATIONAL TRANSISTOR SELECTOR - UPDATE E. TRANSISTOR DATA TABLES (BP401). Projects 33 SIMPLE WEEKEND PROJECTS/CO. SO OPTO DESIGN & CONSTRUCTION MANUAL, BP160. ELB. Batani. HOW TO DESIGN & MAKE YOUR OWN PEB BP121. R.A. Perifold. MORE ADVANCED POWER SUPPLY PROJECTS BP182. R A Perifold. MORE ADVANCED POWER SUPPLY PROJECTS BP182. R A Perifold.	314 -110 -195 -280 -242 -130 -242 -130 -242 -327 -302 -256 -256 -256 -256 -140 -478 -178 	24.96 28.96 28.95 28.95 28.95 28.95 21.99 21.99 21.99 21.95 22.4.95 22.9
UNDERSTANDING DIGTAL TECHNOLOGY, F. Wilson, (BP376) WIJDERSTANDING DIGTAL TECHNOLOGY, F. Wilson, (BP376) WIFB's DESIGN NOTEBOOK LARALL, Doug DeMaw WIFB. Data ARIL ELECTRONICS DATA BOOK. Doug DeMaw WIFB. ELECTRONIC MOBBYIST DATA BOOK. Doug DeMaw WIFB. FOUNDER DOOK (RSGB) 2nd Edition, Part Doug PRACTICAL ELECTRONIC DESIGN DATA BP316. Owen Bishop. PRACTICAL LELECTRONIC DESIGN. New Edition (Hardback) Joseph Cerr. SCILD STATE DESIGN FOR THE RADIO AMATEUR (ARRL) Les Hayward W7201 & Doug DeMaw WIFB. SPREAD SPECTRUM SOURCE BOOK. TOWERS INTERNATIONAL MOSPOWER & OTHER PET SELECTOR. TOWERS INTERNATIONAL TRANSISTOR SELECTOR - UPDATE E. TRANSISTOR DATA TABLES (BP401). PROJECTS 33 SIMPLE WEEKEND PROJECTS/CO. 35 OPTO DISPLAY TERMINAL BLOCK PROJECTS BP140. BUILD YOUR OWN INTELLIGENT AMATEUR RADIO TRANSCENVER, Randy L. Hendersor COLID ESIGN & CONSTRUCTION MANULAL BP160. BL. Babani. HOW TO DESIGN & MAKE YOUR OWN PCBs BP121, R.A. Penfold. MORE SUPPLY PROJECTS IACOUNT OF SP122, R.A. Penfold. MORE SUPPLY PROJECTS IACOUNT OF SP122, R.A. Penfold. MORE SUPPLY PROJECTS IACOUNT OF SP122, R.A. Penfold. MORE ADVANCED FOWER SUPPLY PROJECTS BP122, R.A. Penfold. MORE ADVANCED FOWER SUPPLY REDUCTS BP324, R.A. Penfold. MORE ADVANCED FOWER SUPPLY REDUCTS BP326, R.A. Penfold. MORE ADVANCED FOR PROJECTS YOU CAN BUILD.	314 110 195 280 242 130 2327 130 2327 130 2327 130 256 320 140 405 256 320 140 407 8 32 176 405 256 320 140 407 8 32 178 8 32 178 178 178 178 178 178 178 178 178 178	C4.96 C8.96 C5.99 C19.99 C41.95 C19.99 C41.95 C19.95 C24.95 C24.95 C24.95 C24.95 C24.95 C4.99 C25.96 C19.95 C25.96 C19.95 C25.96 C19.95
UNDERSTANDING DIGTAL TECHNOLOGY, F. Wilson, (BP376) WIJDERSTANDING DIGTAL TECHNOLOGY, F. Wilson, (BP376) WIFB's DESIGN NOTEBOOK LARALL, Doug DeMaw WIFB. BARL ELECTRONICS DATA BOOK. Doug DeMaw WIFB. ELECTRONIC MOBBYIST DATA BOOK. Doug DeMaw WIFB. ELECTRONIC MOBBYIST DATA BOOK. Doug DeMaw WIFB. ELECTRONIC MOBBYIST DATA BOOK. Doug DeMaw WIFB. FSOURCE BOOK (RSGB) 2nd Edition, Pater Doud PRACTICAL ELECTRONIC DESIGN DATA BP316. Owen Bishop. PRACTICAL ELECTRONIC DESIGN DATA BP316. Owen Bishop. PRACTICAL ELECTRONIC DESIGN DATA BP316. Owen Bishop. PRACTICAL FF HANDBOOK 12nd Edition, Ian Hickman. BY CIRCUT DESIGNS, Chris Bowick. SECRETS OF RF CIRCUT DESIGN. New Edition (Hardback) Joseph Cerr. SOLID STATE DESIGN FOR THE RADIO AMATEUR (ARRL) Les Haywand W7201 & Doug DeMaw WITB. SPREAD SPECTRUM SOURCE BOOK. TOWERS INTERNATIONAL MOSPOWER & OTHER PET SELECTOR. TOWERS INTERNATIONAL MOSPOWER & OTHER PET SELECTOR. TOWERS INTERNATIONAL TRANSISTOR SELECTOR - UPDATE E. TRANSISTOR DATA TABLES (BP401). PROJECTS. 33 SIMPLE WEEKEND PROJECTS/CO. 53 OFTO DISPLAY TERMURAL BLOCK PROJECTS BP140. BUILD YOUR OWN INTELLIGENT AMATEUR RADIO TRANSCENTER. Randy L. Henderson COL DESIGN & CONSTRUCTION MANUAL, BP160. BLB. Batani. HOW TO DESIGN & CONSTRUCTION MANUAL, BP160. BLB. Batani. HOW TO DESIGN & MAKE YOUR OWN PER SUPPLY PROJECTS BP122. R.A. Penfold. MORE ADVANCED POWER SUPPLY PROJECTS BP132. R.A. Penfold. MORE ADVANCED POWER SUPPLY PROJECTS BP132. R.A. Penfold. MORE ADVANCED POWER SUPPLY PROJECTS BP132. R.A. Penfold.	314 110 195 2800 242 130 130 130 130 132 130 132 130 132 130 140 140 158 178 178 178 178 178 178 178 178 178 17	24.96 28.96 28.95 28.95 28.95 28.95 21.99 21.99 21.99 21.95 22.4.95 22.9
UNDERSTANDING DIGTAL TECHNOLOGY, F. Wilson, (BP376) WIJDERSTANDING DIGTAL TECHNOLOGY, F. Wilson, (BP376) WIFB's DESIGN NOTEBOOK LARALL, Doug DeMaw WIFB. Data ARIL ELECTRONICS DATA BOOK. Doug DeMaw WIFB. ELECTRONIC MOBBYIST DATA BOOK. Doug DeMaw WIFB. FOUNDER DOOK (RSGB) 2nd Edition, Part Doug PRACTICAL ELECTRONIC DESIGN DATA BP316. Owen Bishop. PRACTICAL LELECTRONIC DESIGN. New Edition (Hardback) Joseph Cerr. SCILD STATE DESIGN FOR THE RADIO AMATEUR (ARRL) Les Hayward W7201 & Doug DeMaw WIFB. SPREAD SPECTRUM SOURCE BOOK. TOWERS INTERNATIONAL TRANSISTOR SELECTOR - UPDATE E. TRANSISTOR DATA TABLES (BP401). PROJECTS 33 SIMPLE WEEKEND PROJECTS/CO. 35 OPTO DISPLAY TERMINAL BLOCK PROJECTS BP140. BUILD YOUR OWN INTELLIGENT AMATEUR RADIO TRANSCENVER, Randy L. Hendersor COLID DESIGN & ONSTRUCTION MAULAL BP160. BL. Babani. HOW TO DESIGN & MAKE YOUR OWN PCBs BP121, R.A. Penfold. MORE SUPPLY PROJECTS IACOMENT SUPPLY PROJECTS BP122, R.A. Penfold. MORE SUPPLY PROJECTS IACOMENT BADIO TRANSCENVER, Randy L. Hendersor COLID DESIGN & ONSTRUCTION MAULAL BP160. BL.B. Babani. HOW TO DESIGN & MAKE YOUR OWN PCBs BP121, R.A. Penfold. MORE ADVANCED FOWER SUPPLY PROJECTS BP122, R.A. Penfold. MORE ADVANCED FOWER SUPPLY READED TS BP120, R.A. Penfold. MORE ADVANCED FOWER SUPPLY ROJECTS BP120, R.A. Penfold. MORE ADVANCED FOWER SUPPLY READED TS BP120, R.A. Penfold. MORE ADVANCED FOR PROJECTS YOU CAN MATEURS & SVILS BP304, R.A. Penfold. MORE ADVANCED FOR PROJECTS YOU CAN BUILD.	314 110 195 2800 242 130 256 320 140 405 256 320 256 320 140 478 8 327 8 140 478 8 320 256 320 256 320 140 478 140 526 320 140 478 140 526 53 140 526 56 56 56 56 56 56 56 56 56 56 56 56 56	C4.96 C8.96 C8.96 C8.96 C8.96 C8.99 E18.99 E18.99 C41.96 C19.95 C24.99 C25.96 C4.99 C25.96 C3.96 C3.96 C3.96 C3.96 C3.96 C3.96 C3.96 C4.99 C4.99 C4.96 C4.99 C4.96 C4.99 C4.96 C4.99 C4.96 C4.99 C4.96 C4.99 C4.96 C4.
UNDERSTANDING DIGTAL TECHNOLOGY, F. Wilson, (BP378) WIPB'S ADNOING DIGTAL TECHNOLOGY, F. Wilson, (BP378) WIFB's DESIGN NOTEBOOK LARALL, Doug DeMaw WIFB Data ARAL ELECTRONICS DATA BOOK, Doug DeMaw WIFB ELECTRONICS DATA BOOK, Doug DeMaw WIFB ELECTRONIC MOBBYST DATA BOOK, Doug DeMaw WIFB ELECTRONIC MOBBYST DATA BOOK, Doug DeMaw WIFB ELECTRONIC MOBBYST DATA BOOK, Doug DeMaw WIFB FSOURCE DOOK RISOB TANG Edition, Len Mickman, RF CIRCUIT DESIGNS, Chris Bowck, SECRETS OF RF CIRCUIT DESIGN DATA BP318, Owen Beibop, PRACTCAL ELECTRONIC DESIGN DATA BP318, Owen Beibop, PRACTCAL RHANDBOOK 12nd Edition, Len Mickman, SECRETS OF RF CIRCUIT DESIGN, New Edition (Hardback) Joseph Cerr. SOLID STATE DESIGN FOR THE RANDO AMATEUR (ARRL) Les Hayward W7201 & Doug DeMaw WIFE SPREAD SPECTRUM SOLICE BOOK TOWERS INTERNATIONAL TRANSISTOR SELECTOR - UPDATE & TRANSISTOR DATA TABLES (BP401) PROJECTS 33 SIMPLE WEEKEND PROJECTS/CO 35 OFTO DISPLAY TERMINAL BLOCK PROJECTS BP140 BUILD YOUR OWN INTELLIGENT AMATEUR RAD TRANSCENVER, Randy L Hendersor COLD DESIGN & CONSTRUCTION MANUAL BP160. BLB Babani HOW TO DESIGN & MAKE YOUR OWN YERS BP121. R.A. Penfold MORE ADVANCED POWER SUPPLY PROJECTS IS P120. BUILD YOUR SIN BAKE YOUR OWN YERS INTERNATIONAL MORE ADVANCED POWER SUPPLY PROJECTS SP120. R.A. Penfold ROMER SUPPLY PROJECTS IS COLLECTS BP120. R.A. Penfold RADIO RECEIVER NOLLOGETS AND EDIBLES A RANDOM RADIO RECEIVER MOUNTING RAD RES SWILS BP304. R.A. Penfold RADIO RECEIVER MOUNT WATER RADIO R.A. POPFOLD SIMPLE SHORT WAVE RECEIVER CONSTRUCTION BP275. R.A. Penfold RADIO RECEIVER MOUNT WAVE RECEIVER CONSTRUCTION BP275. R.A. Penfold	314 110 195 2800 242 130 256 320 140 405 256 320 256 320 140 478 8 327 8 140 478 8 320 256 320 256 320 140 478 140 526 320 140 478 140 526 53 140 526 56 56 56 56 56 56 56 56 56 56 56 56 56	C4.96 C8.96 C8.96 C8.96 C8.96 C8.99 E18.99 E18.99 C41.96 C19.95 C24.99 C25.96 C4.99 C25.96 C3.96 C3.96 C3.96 C3.96 C3.96 C3.96 C3.96 C4.99 C4.99 C4.96 C4.99 C4.96 C4.99 C4.96 C4.99 C4.96 C4.99 C4.96 C4.99 C4.96 C4.
UNDERSTANDING DIGTAL TECHNOLOGY, F. Wilson, (BP378) WIPB'S DESIGN NOTEBOOK LARALL Doug DeMaw WIFB Data ARIL ELECTRONICS DATA BOOK. Doug DeMaw WIFB ELECTRONICS DATA BOOK. Doug DeMaw WIFB ELECTRONICS DATA BOOK. Doug DeMaw WIFB ELECTRONICS DATA BOOK. Doug DeMaw WIFB SOURDE BOOK RISGOT AND EDMAW DATA BP386. R.A. Penfold PRACTICAL ELECTRONIC DESIGN DATA BP386. R.A. Penfold PRACTICAL ELECTRONIC DESIGN DATA BOOK. Data Briston PRACTICAL ELECTRONIC DESIGN DATA BOOK DATA BP386. R.A. Penfold RACTICAL ELECTRONIC DESIGN DATA BP386. R.A. Penfold PRACTICAL ELECTRONIC DESIGN DATA BP386. R.A. Penfold PRACTICAL ELECTRONIC DESIGN DATA BP386. R.A. Penfold PRACTICAL ELECTRONIC DESIGN New Edition (Hardback) Joseph Cerr. SOLID STATE DESIGN FOR THE RANDO MAMTEUR (ARRL) Les Hayward W7201 & Doug DeMaw WIFB SPEAD SPECTRUM SOURCE BOOK TOWERS INTERNATIONAL MOSPOWER & OTHER PET SELECTOR TOWERS INTERNATIONAL MOSPOWER & OTHER PET SELECTOR TOWERS INTERNATIONAL MOSPOWER & OTHER PET SELECTOR TOWERS INTERNATIONAL MASISTOR SELECTOR - UPDATE E TRANSISTOR DATA TABLES (BP401) BUILD YOUR OWN INTELLIGENT AMATEUR RADO TRANSCEVERER. Randy L. Henderson COLD DESIGN & CONSTRUCTION MAALAL BP 166. E.B. Babani HOW TO DESIGN & MAKE YOUR OWN PCBS BP121. R.A. Penfold MORE ADVANCED POWER SUPPLY PROJECTS IN CLEAR SPI22. R.A. Penfold RADIO RECEVER ROULED SI ACONSTRUCTION MAATEUR RADO TRANSCEVERER. Randy L. Henderson COLD DESIGN & CONSTRUCTION MAALAL BP 168. E.B. Babani HOW TO DESIGN & MAKE YOUR OWN PCBS BP121. R.A. Penfold RADIO RECEVER ROLLECTS I A COBACINE SWILS PR34. R.A. Penfold RADIO RECEVER PROJECTS I A COBACINE SWILS PR34. R.A. Penfold RADIO RECEVER PROJECTS I ACOBACINE SWILS PR34. R.A. Penfold RADIO RECEVER PROJECTS I ACOBACINE SWILS PR34. R.A. Penfold RADIO RECEVER PROJECTS I ACOBACINE DOWN REPUSE. R.A. Penfold RADIO RECEVER PROJECTS I ACOBACINE SWILS PR34. R.A. Penfold RADIO RECEVER PROJECTS I ACOBACINE SWILS PR34. R.A. Penfold RADIO RECEVER PROJECTS I ACOBACINE SWILS PR34. R.A. Penfold RADIO RECEVER PROJECTS I ACOBACI	314 110 195 242 130 242 130 276 405 256 405 256 405 256 405 256 140 178 8 320 140 178 178 8 8 9 226 220 140 158 220 140 158 220 140 158 220 220 140 158 220 220 220 220 220 220 220 220 220 22	64.95 10.955
UNDERSTANDING DIGTLA TECHNOLOGY, F. Wilson, (BP376) WIPB'S DESIGN NOTEBOOK LARALL DOUG DeMaw WIFB. Data ARIL ELECTRONICS DATA BOOK. Doug DeMaw WIFB. ELECTRONIC MOBBYIST DATA BOOK. Doug DeMaw WIFB. PRACTICAL ELECTRONIC DESIGN LATA BP316. Owen Bishop. PRACTICAL LELECTRONIC DESIGN. New Edition (Hardback) Joseph Cerr. SCILD STATE DESIGN FOR THE RADIO AMATEUR (ARRL) Les Hayward W7201 & Doug DeMaw WIFB. SPREAD SPECTRUM SOURCE BOOK. TOWERS INTERNATIONAL TRANSISTOR SELECTOR - UPDATE E. TRANSISTOR DATA TABLES (BP401). PROJECTS 33 SIMPLE WEEKEND PROJECTS/CO. 35 OPTO DISPLAY TERMINAL BLOCK PROJECTS BP140. BUILD YOUR OWN INTELLIGENT AMATEUR RADIO TRANSCENVER, Randy L. Hendersor COLID ESIGN & CONSTRUCTION MANUAL BP160. BL. Babani. HOW TO DESIGN & MAKE YOUR OWN PCBs BP121, R.A. Penfold. MORE SUPPLY PROJECTS IACOUNT OWN PCBs BP121, R.A. Penfold. MORE SUPPLY PROJECTS SIDIA: T.R.A. Penfold. MORE SUPPLY PROJECTS VIC CAN BUILD. SIMPLE SHORT WAVE RECEIVER CONSTRUCTION BP375, R.A. Penfold. MORE SUPPLY PROJECTS OWNATEURS & SVLIS BP304, R.A. Penfold. MORE SUPPLY PROJECTS VIC CAN BUILD. SIMPLE SHORT WAVE RECEIVER CONSTRUCTION BP375, R.A. Penfold. SIMPLE SHORT WAVE RECEIVER CONSTRUCTION BP375, R.A. Penfold. MORE SUPPLY PROJECTS VIC CAN BUILD. SIMPLE SHORT WAVE RECEIVER CONSTRUCTION BP375, R.A. Penfold. SIMPLE SHORT WAVE RECEIVER CONSTRUCTION BP375, R.A. Penfold. SIMPLE SHORT WAVE RECEIVER CONSTRUCTION BP375, R.A. Penfold.	314 110 195 242 130 242 130 276 405 256 405 256 405 256 405 256 140 178 8 320 140 178 178 8 8 9 226 220 140 158 220 140 158 220 140 158 220 220 140 158 220 220 220 220 220 220 220 220 220 22	C4.96 C8.96 C8.96 C8.96 C8.96 C8.99 E18.99 E18.99 C41.96 C19.95 C24.99 C25.96 C4.99 C25.96 C3.96 C3.96 C3.96 C3.96 C3.96 C3.96 C3.96 C4.99 C4.99 C4.96 C4.99 C4.96 C4.99 C4.96 C4.99 C4.96 C4.99 C4.96 C4.99 C4.96 C4.
UNDERSTANDING DIGTAL TECHNOLOGY, F. Wilson, (BP378) WIPB'S DESIGN NOTEBOOK LARALL Doug DeMaw WIFB Data ARIL ELECTRONICS DATA BOOK. Doug DeMaw WIFB ELECTRONICS DATA BOOK. Doug DeMaw WIFB ELECTRONICS DATA BOOK. Doug DeMaw WIFB ELECTRONICS DATA BOOK. Doug DeMaw WIFB SOURDE BOOK RISGOT AND EDMAW DATA BP386. R.A. Penfold PRACTICAL ELECTRONIC DESIGN DATA BP386. R.A. Penfold PRACTICAL ELECTRONIC DESIGN DATA BOOK. Data Briston PRACTICAL ELECTRONIC DESIGN DATA BOOK DATA BP386. R.A. Penfold RACTICAL ELECTRONIC DESIGN DATA BP386. R.A. Penfold PRACTICAL ELECTRONIC DESIGN DATA BP386. R.A. Penfold PRACTICAL ELECTRONIC DESIGN DATA BP386. R.A. Penfold PRACTICAL ELECTRONIC DESIGN New Edition (Hardback) Joseph Cerr. SOLID STATE DESIGN FOR THE RANDO MAMTEUR (ARRL) Les Hayward W7201 & Doug DeMaw WIFB SPEAD SPECTRUM SOURCE BOOK TOWERS INTERNATIONAL MOSPOWER & OTHER PET SELECTOR TOWERS INTERNATIONAL MOSPOWER & OTHER PET SELECTOR TOWERS INTERNATIONAL MOSPOWER & OTHER PET SELECTOR TOWERS INTERNATIONAL MASISTOR SELECTOR - UPDATE E TRANSISTOR DATA TABLES (BP401) BUILD YOUR OWN INTELLIGENT AMATEUR RADO TRANSCEVERER. Randy L. Henderson COLD DESIGN & CONSTRUCTION MAALAL BP 166. E.B. Babani HOW TO DESIGN & MAKE YOUR OWN PCBS BP121. R.A. Penfold MORE ADVANCED POWER SUPPLY PROJECTS IN CLEAR SPI22. R.A. Penfold RADIO RECEVER ROULED SI ACONSTRUCTION MAATEUR RADO TRANSCEVERER. Randy L. Henderson COLD DESIGN & CONSTRUCTION MAALAL BP 168. E.B. Babani HOW TO DESIGN & MAKE YOUR OWN PCBS BP121. R.A. Penfold RADIO RECEVER ROLLECTS I A COBACINE SWILS PR34. R.A. Penfold RADIO RECEVER PROJECTS I A COBACINE SWILS PR34. R.A. Penfold RADIO RECEVER PROJECTS I ACOBACINE SWILS PR34. R.A. Penfold RADIO RECEVER PROJECTS I ACOBACINE SWILS PR34. R.A. Penfold RADIO RECEVER PROJECTS I ACOBACINE DOWN REPUSE. R.A. Penfold RADIO RECEVER PROJECTS I ACOBACINE SWILS PR34. R.A. Penfold RADIO RECEVER PROJECTS I ACOBACINE SWILS PR34. R.A. Penfold RADIO RECEVER PROJECTS I ACOBACINE SWILS PR34. R.A. Penfold RADIO RECEVER PROJECTS I ACOBACI	314 -110 -195 -280 -242 -130 -242 -130 -242 -130 -256 -256 -256 -256 -256 -256 -140 -140 -140 -140 -1478 -104 -104 -1078 -104 -1078 -104 -105 -256 -256 -256 -256 -256 -256 -256 -25	64.95 10.955
UNDERSTANDING DIGTAL TECHNOLOGY, F. Wilson, (BP378) UNDERSTANDING DIGTAL TECHNOLOGY, F. Wilson, (BP378) UNDERSTANDING DIGTAL TECHNOLOGY, F. Wilson, (BP378) Data ARRI, ELECTRONICS DATA BOOK, Doug DeMaw W1FB ELECTRONICS DATA BOOK, Doug DeMaw W1FB ELECTRONIC WOBBYST DATA BOOK, Developed demonstration of the source of the sour	314 110 195 280 242 130 242 130 242 256 320 176 405 256 320 140 478 178 140 478 178 140 478 140 478 140 475 140 140 140 140 140 140 140 140 140 140	64.95 03.95 03.95 04.95
UNDERSTANDING DIGTLA TECHNOLOGY, F. Wilson, (BP376) WIPB'S DESIGN NOTEBOOK LARALL DOUG DeMaw WIFB. Data ARIL ELECTRONICS DATA BOOK. Doug DeMaw WIFB. ELECTRONICS DATA BOOK. Doug DeMaw WIFB. ELECTRONIC HOBBYIST DATA BOOK. Doug DeMaw WIFB. ELECTRONIC HOBBYIST DATA BOOK. Doug DeMaw WIFB. FACTICAL ELECTRONICS DATA BOOK. Doug DeMaw WIFB. FACTICAL ELECTRONIC DESIGN DATA BP316. Owen Bishop. PRACTICAL ELECTRONIC DESIGN DATA BP316. Owen Bishop. PRACTICAL F. HANDBOOK 12nd Edition. Lin Hickman. SECRETS OF RF CIRCUIT DESIGN. New Edition (Hardback) Joseph Cerr. SOLID STATE DESIGN FOR THE RADIO AMATEUR (ARRL) Les Hayward W7201 & Doug DeMaw WIFE. SPREAD SPECTRUM SOURCE BOOK. TOWERS INTERNATIONAL MOSPOWER & OTHER PET SELECTOR. TOWERS INTERNATIONAL TRANSISTOR SELECTOR - UPDATE E. TRANSISTOR DATA TABLES (BP401). BY SIMPLE WEEKEND PROJECTS;CO. 33 SIMPLE WEEKEND PROJECTS;CO. 35 OPTO DISPLAY TERMINAL BLOCK PROJECTS BP140. BUILD YOUR OWN INTELLIGENT AMATEUR RADIO TRANSCENVER. Randy L. Hendersor COLI DESIGN & CONSTRUCTION MANUAL BP168. Babani. MOW TO DESIGN & MAKE YOUR OWN PCB. BP121. R.A. Penfold. MORE ADVACED POWER SUPLY PROJECTS BP120. R.A. Penfold. MORE ADVACED POWER SUPLY PROJECTS BP120. R.A. Penfold. MORE ADVACED POWER SUPLY PROJECTS MOLECTS BP120. R.A. Penfold. SIMPLE SHORT WAVE RECEIVER CONSTRUCTION MANDULA BP164. R.B. Babani. SIMPLE SHORT WAVE RECEIVER CONSTRUCTION BP225. R.A. Penfold. SIMPLE SHORT WAVE RECEIVER CONSTRUCTION BP320. R.A. Penfold. SIMPLE SHORT WAVE RECEIVER CONSTRUCTION BP320. R.A. Penfold. SIMPLE SHORT WAVE RECEIVER CONSTRUCTION BP325. R.A. Penfold. SIMPLE SHORT WAVE RECEIVER CONSTRUCTION MATEURS A WIER BP30. R.P. Penfold. SIMPLE SHORT WAVE RECEIVER CONSTRUCTION BP325. R.A.	314 -110 -195 -280 -242 -130 -242 -3327 -302 -256 -320 -140 -140 -178 -056 -140 -140 -178 -056 -056 -056 -056 -056 -056 -056 -056	64.95 68.00 10.95 10

Pages Price

1

RADIO RADIO VALVE GUIDE BOOK VOL 3. RADIO VALVE GUIDE BOOK VOL 4. RADIO VALVE GUIDE BOOK VOL 4. RADIO VALVE GUIDE BOOK VOL 5. MASTER INDEX TO VALVE TYPES, BOOKS 1-6. RCA RECEIVING TUBE MANUAL (Original Publishers Radio Corporation Of America). RCA TRANSMITTING TUBES (Original Publisher Radio Corporation of America). RCA TRANSMITTING TUBES (Original Publisher Radio Corporation of America). RADIO 62.96 62.96 62.96 61.50 1.1 44 80 384 £10.50 e-published by Antique £10.50 Electronic Supply (Arizona). TUBE SUBSTITUTION HANDBOOK. 318 E15.50 E25.00 19.95 .150 VALVE & MPLIFIERS, Morgan Jones, VALVE & TRANSISTOR AUDIO AMPLIFIERS, John Lindsay Hood. 374 310

The books listed have been selected as being of special interest to our readers. They are supplied direct to your door. Many titles are overseas in origin.



E-MAIL: bookstore@pwpublishing.ltd.uk FAX: (01202) 659950

OR USE THE ORDER FORM ON PAGE 82

Please note: Cash not accepted with mail orders.

H.

VISA

Practical Wireless, November 1999



DISCLAIMER

Some of the products offered for sale in advertisements in this magazine may have been obtained from abroad or from unauthorised sources. Practical Wireless advises readers contemplating mail order to enquire whether the products are suitable for use in the UK and have full after-sales back-up available. The publishers of *Practical Wireless* wish to point out that it is the nasponsibility of readers to ascertain the legality or otherwise of items offered for sale by obvertisers in this magazine.

Whilst prices of goods shown in advertisements are correct at the time of going to press, readers are advised to check both prices and availability of goods with the advertiser before ordering from non-current issues of the magazine.

For Sale

TECHNICAL MANUALS, AR88, CR100, R210, HR0. £5 each. Circuits £1.50. Hundreds available. SAE list. Bentley, 27 De Vere Gardens, Ilford, Essex IG1 3EB. Tel: 0181-554 6631.

THE UK's LARGEST SOURCE for Vintage Service data, circuits and manuals from 1900 to the 1970s. Free brochure from Tudor Gwilliam-Rees, Savoy Hill Publications, 50 Meddon St, Bideford, The Little White Town, North Devon, EX39 2EQ. Tel: 01237 424280. E-mail: tudor.gwilliam-rees@vlrgin.net

Visa & Mastercard accepted.

THE RF-KIT CATALOGUE. send 2x 2nd class stamps or browse www.rf-kits.demon.co.uk Hands Electronics, Tegryn, Llanfyrnach, Pembs SA35 OBL. Tel 01239 698427.

INTERESTED IN VINTAGE WIRELESS old TV's and telephones? Send 2 x 1st class stamps for catalogue of books, bits & pieces, etc. Old Time Supplies, PO Box 209, Banbury, Oxon OX16 7GR.

OUARTZ CRYSTALS 1kHz-250-MHz, >20,000 stocked. 32.768kHz/£1.65, 38kHz/£1.65, 400kHz/£3.95, 455.2kHz/£1.50, 3.2768MHz/£1.95. 7.03MHz/£3.95, 10.106MHz/£3.50, 10.7MHz/£1.75, 11.0592MHz/£1.60, 21.06MHz/£3.95 etc. SPXO/TCXO/VCXO devices from £2.50. Ceramic filters & oscillators. 26 page list. Circuits & applications booklet/£5.00. Q-Electonic Design. Tel: 0181-391 0545. Fax/Msge 0181-391 5258.

Holidays

NORTH WALES HOLIDAYS - Caravan bunkhouse - camping. Elevated rural site, two miles from beach, use of shack and antennas, open all year. Tynrhos, Mynytho, Pwilheli. Tel: 01758 740712. Packet address: GW4VAG@GB7BAY#55.GBR.EU

Miscellaneous

I BUY, SELL & P/EXCHANGE Amateur radios old or new. Cash waiting 9am -8pm daily. Phone Dave G3RCQ on 01708 374043 or E-mail g3rcq@easynet.co.uk Please visit my web site www.g3rcq.co.uk for further information, or write to G3RCQ, 9 Troopers Drive, Harold Hill, Romford, Essex RM3 9DE.

VALVE ENTHUSIASTS: Capacitors and other parts at attractive prices! Ring for free list. Geoff Davies (Radio). Tel: (01788) 574774.

OSL CARD PRINTING SERVICE No minimum quantity. Quick service. Economical. SAE samples: Armstrong, "Charmis", Gorsedd, Holywell CH8 80Z. Tel: 01352 711686.

Valves

VALVES GALORE Most valves available from stock. Otherwise obtained quickly, Please send SAE stating requirements or telephone. VALVE & ELECTRONIC SUPPLIES Chevet Books, 157 Dickson Road, Blackpool FY1 2EU. Tel: (01253) 751858 or Fax: (01253) 302979.

E-mail: chevet@globalnet.co.uk VALVES:- OVER 50000 STOCKED Ham, Vintage, Military, Audio. SAE for

Ham, Vintage, Military, Audio. SAE for FREE list to: Wilson Valves, (Jim Fish G4MH), 28 Banks Ave., Golcar, Huddersfield, West Yorks HD7 4LZ. Tel: 01484 654650. Fax: 01484 655699. E-mail: wilsonvalves@surflink.co.uk Visa etc. Fast & personal service.

CASH FOR VALVES. ECC32 £10. ECC33/35 £6. ECC83/EF86 £3.50. KT66 £35. KT88 £55. EL34 £20. EL37 £18. PX4 £70. PX25 £130. GZ34 £8. GZ32 £8. DA100 £150. 4212E £150. PT15 £10. Ask for free wanted list.

Colomor (Electronics) Ltd, Unit 5, Huffwood Trading Estate, Bookers Road, Billinghurst, W. Sussex RH14 9RZ. Tel: 01403 786559. Fax: 01403 786560. E-mail: giacomelli@colomor.demon.co.uk



Wanted

WANTED FOR CASH Valve or solid state communication receivers Pre-1980. Preferably working and in good condition. Non working sets considered also domestic valve radios. Items of Government surplus wireless equipment and obsolete test equipment. Pre-1965 wireless and audio components and accessories. Pre-1975 wireless and TV books and magazines. Also, most valves wanted for cash. Must be unused and boxed, CBS, 157 Dickson Road, Blackpool, FY1 2EU. Tel: (01253) 751858 or Fax: (01253) 302979.

E-mail: chevet@globalnet.co.uk

Aerials

E-TYPE DIPOLE 10-160m fits 28ft garden. Full sized anti-TVI models, traps, baluns. Info SAE, Aerial Guide £2. G2 DYM, R Holman, Uplowman, Devon EX16 7PH. Tel: 01398 361215 anytime.

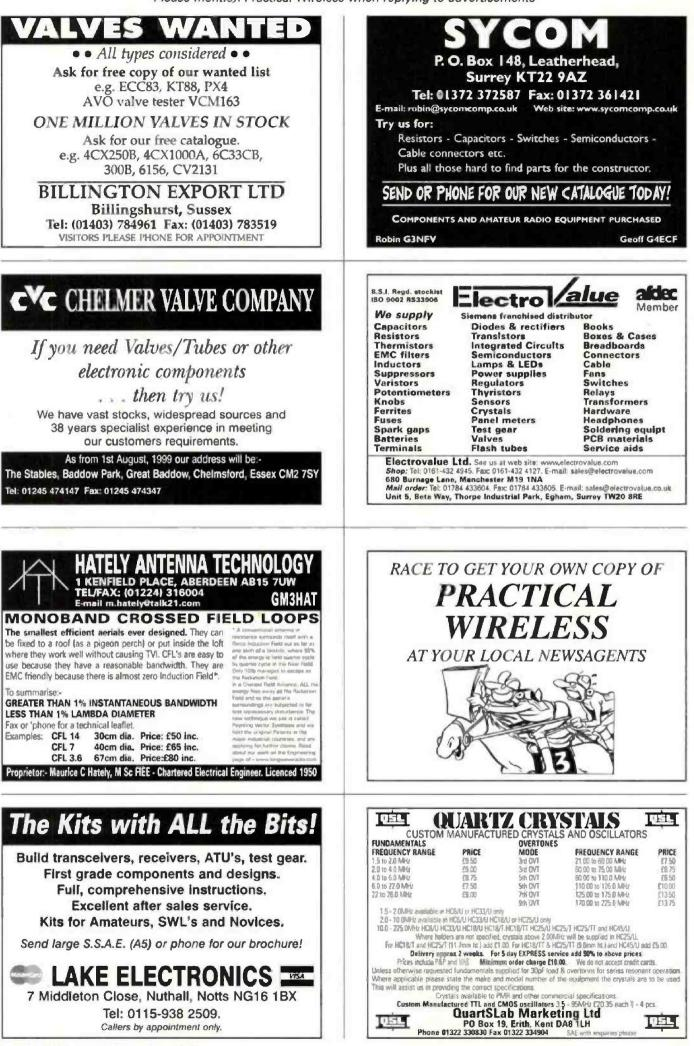
Computer Software & Hardware

PC-AMIGA SSTV-PACKET Tx/Rx interfaces from £28.50. SAE leaflets, demodisk £1. Peter Lockwood G8SLB, 36 Davington Road, Dagenham, RM8 2LR. Tel: 0208-595 0823 http://www.angelfire.com/ok/g8slb

ORDER FORM FOR CLASSIFIED ADS PLEASE WRITE IN BLOCK CAPITALS

The prepaid rate for classified advertisements is 42 pence per word (minimum 12 words), box number 70p extra. Semi-display setting £13.90 per single column centimetre (minimum 3cm). Please add 17.5% VAT to the total. All cheques, postal orders, etc., to be made payable to PW Publishing Ltd. Advertisements, together with remittance, should be sent to the Classified Advertisement Dept., Practical Wireless, Arrowsmith Court, Station Approach, Broadstone, Dorset BH18 8PW. Tel: (01202) 659920, Fax: (01202) 659950

Name:		
Address:		
Telephone No.:		
Box Number @ 70p: Tick if appropriate		
Category heading:		



Practical Wireless, November 1999'

Tel: 0115-938 2509. Callers by appointment only.



FOR ALL MAIL ORDER PURCHASES IN PRACTICAL WIRELESS Photocopies of this page are acceptable

Check out our Web Pages at: http://www.pwpublishing.ltd.uk



£

SUBSCRIPTION RATES

Practical Wireless - 1 year.

- E28 (UK)
- 25 (Europe Airmail)
- **£38** (Rest of World Airsaver)
- £45 (Rest of World Airmail)

Special joint subscription with Short Wave Magazine – 1 year.

- L £55 (UK)
- 🖵 £68 (Europe Airmail):
- LT4 (Rest of World Airsaver)
- L85 (Rest of World Airmail)

PLEASE START MY SUBSCRIPTION WITH

THE.....ISSUE.

Monitoring Times - 1 year (12 issues).

E38 (UK)

- L43 (Europe Airmail)
- L49 (Rest of World Airmail)

SPECIAL OFFER

■ Please send me.....copies of An RAE Students Notebook @ £6.95 including P&P, UK and overseas. Offer ends 30 November 1999.

Book Orders

	£
	£
\$\$\$\$\$	£
	£
********	£
	£
Postal charges:	
£1.25 for one, £2.50 for two or mo	re (UK)

£2.50 per book or £4 for two books Three or more books an additional 50p per item (overseas surface)

E4.50 per parcel (orders must be placed by 12 noon)

GRAND TOTAL

Thankyou for using PW for your purchases

PAYMENT	DETAILS
---------	---------

CREDIT CARD ORDERS TAKEN ON (01202) 659930 between the hours of 9.00am - 5.00pm. Outside these hours your order will be recorded on an answering machine.

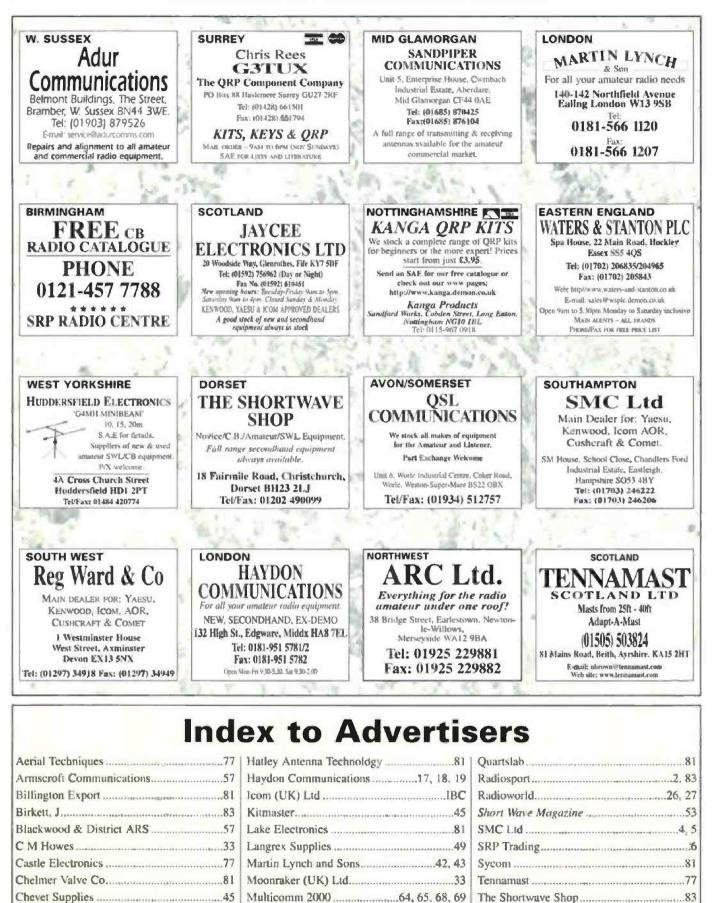
FAX ORDERS TAKEN ON (01202) 659950

or please fill in the details ticking the relevant boxes, a photocopy will be acceptable to save you cutting your beloved copy! To: PW Publishing Ltd., FREEPOST, Arrowsmith Court, Station Approach, Broadstone, Dorset BH18 8PW

Name		Card number		
Address		Valid from to		
		Signature		
Postcode.		Telephone number		
Telephone number		Orders are normally despatched by return of post but please allow		
I enclose cheque/PO		28 days for delivery.		
Payable to PW Publishing Ltd.)	£	Prices correct at time of going to press.		
		Please note:		
		ALL PAYMENTS MUST BE MADE IN STERLING,		
		CASH NOT ACCEPTED WITH MAIL ORDER.		
Charge to my Access/Visa card the sum of	£	CREDIT CARD ORDERS TAKEN ON (01202) 659930		
		EAY ORDERS TAKEN ON (01202) 659950		



YOUR LOCAL DEALERS



83

WACRAL.....

Yaesu UK LtdOBC

Eastern Communications.......45, 49, 53, 57

Electromail 44



THE 706 GOES FROM Strength To Strength The Package Deal of The Millennium



For mobile operators there's everything required to benefit from '706 features 'on-the-move'. Our package contains an AH-3 HF antenna tuner, FL-223 1.8kHz SSB filter, AH-2 mobile HF antenna, OPC-587 5m separation cable and both MB-62 and MB-63 mounting brackets. To celebrate the approach of the year 2000 we have put together two exciting IC-706MKIIG packages, making this unique radio even better value!



Whilst for those who prefer the comfort of their shack the base-station package is equally comprehensive, including an AT-180 HF/50MHz antenna tuner, FL-223 1.8kHz SSB filter, SM-20 high quality desk microphone (with adapter cable) and a PS-85 mains power supply.

Best of all, despite offering these two great packages, there's just one exceptional price: £1,499.99 including VAT, beat that!

Of course, with an offer like this there has to be a catch. Ours is simple, you have to buy your radio package during this millennium. Both packages are available from your local Icom dealer today, remember for quality and value, now and in the next millennium, you can always count on us!

Icom (UK) Ltd

ICOM

Sea Street, Herne Bay, Kent CT6 8LD. Telephone: 01227 741741. Fax: 01227 741742. Internet: www.icomuk.co.uk e-mail: info@icomuk.co.uk

Count on us!

HF ENTHUSIASM

Yaesu, Choice of the World's top DX'ers

FIELD COMMANDE

A=B

(|) DRP

Over 40 years of experience in HF transceiver design has firmly established Yaesu as the choice of the world's top DX'ers. The knowledge that produced unequaled RF technology and design that is found in the State of the Art FT-1000MP can also be found in the miniature FT-100. The FT-100 while small in size 6.3" \times 2.1" \times 8.1"(160 W \times 54 H \times 205 D mm :w/o knob) is large in features and performance. This is accomplished by using the most advanced manufacturing techniques and component mounting technology. High Dynamic range RF front-end technology and Advanced Digital technology such as DSP sets a new standard of receiver performance for miniature HF transceivers. The single piece die cast frame, dual cooling fan system and revolutionary RF high power design technique keeps the FT-100 running cool and smooth in the most adverse operating environments. (TX Power output=100W HF, 50W VHF/20W UHF) The TX Equalizer offers crisp, clear and clean TX audio reproduction that until now was only found in top of the line HF base stations. The optional ATAS-100 (active tuning antenna system) ushers in a new age of mobile and field day operation (from HF to UHF frequencies). Add the optional ATBK-100 base kit (Good for limited space, simple setup.) and you've got a base station that ranks among the best in the world.

SPI

10 01

RMR

Features

Frequency coverage:

4

- RX: 100 kHz-970 MHz
- TX: 160-6 m/144-146 MHz/430-440 MHz Power output : 100 W (160-6 m), 50 W (144 MHz),
- 20 W (430 MHz)
- DSP Bandpass Filter, Notch Filter, Noise Reduction, and Equalizer
- IF Noise Blanker
- IF Shift
- SSB, CW, AM, FM, AFSK, Packet (1200/9600 bps) operation
- Detachable Front Panel
- Two Antenna Jacks (HF/50 and 144/430)
- VDX
- Dual VFOs

- Available IF bandwidths of 6 kHz, 2.4 kHz, 500 Hz, and 300 Hz (6 kHz, 500 Hz, 300 Hz filters optional)
- Built-in Electronic Memory Keyer
- Speech Processor
- Built-in CTCSS and DCS for
- FM operation Automatic Repeater Shift and Auto-Range
- Transponder System Smart Search™ Automatic
- Memory Channel Loading System
- 300 memory Channels

1.295.00

Quick Memory Bank (QMB)

- Bright LCD with multi-function display
 - Optional FC-20 External Antenna Tuner
 - Compatible with ATAS-100 Active-Tuning Antenna System. Add the optional ATBK-100 base kit





For the latest news, hottest products: Visit us on the Internet! http://www.yaesu.co.uk

Specifications subject to change without notice. Specifications guaranteed only within Amateur bands.Some accessories and/or options are standard in certain areas. Check with your Incal Vacuu dealer for encodin riotails