Practical Wireless

RADIO BASICS







THREE REVIEWS!



ELECTRONICS IN ACTION

August 1998 £2.20









UK's Best Prices?

Than our Advert

- - on some items!

Even Lower

Call Us Now

10 Days Approval

Are You Missing Out!

Get The Catalogue

"Europe's Finest"

ISO 9002

4 Engineers

22, Main Road, Hockley, Essex. SS5 4QS
Open Mon-Sat 9.00AM - 5.30PM

Web Site:- http://www.waters-and-stanton.co.uk of Service to

Read the latest Hot News on our Web 0500 73 73 88

Orders:

Enquiries

01702 206835 01702 206835

01702 204965 FAX 01702 205843

E-mail sales@wsplc.demon.co.uk

3 Power levels - Wideband receive 40 Memories plus call channel

AR-146 2m 50W



Send for advanced data sheet

UK Amateurs

The NEW FT-100



- * 25 / 12.5kHz Steps* * 1750Hz Tone
- 130 170MHz Rx * 20 Memories
- [®] Scanning[®] * 5W (Ext 12V)
- * Battery Save 'LCD Readout
- * Keypad Entry* * Antenna•
- * 6 x AA cell case Manuai
- * 12 Month Full Warranty

This really is a superb performer. Don't be fooled by the price. Offers with our usual-

10 - Day approval.



7 Programmable steps

From HORA

AR-446 70cm 35W £269

70cms Handheld Full CTCSS

SPECIAL OFFER PRICE

Full CTCSS; 20 memories; 1.6MHz repeater shift; Priority channel, Scanning; Dual watch; Dual mode squelch; PTT lock; 12.5/25kHz steps, 230mW output - all from just 2 x AA cells

YAESU

FT-3000M 2m + Wideband RX





band, 9600 Packet ready, A bargain at this price!



AM Air Band

PW says: "an incredibly well priced radio - amazingly sensitive - audio - worked very well with 12.5kHz channel spacing - An Absolute Cracker"

- 2m / 70cm
- CTCSS encode/decode
- Full DTMF + 1750Hz tone Alphanumeric memories
- Full duplex
- CTCSS tone reader
- * 29 programmable features
- AM airband receiver
- Rx up to 990MHz
- Ni-cads and charger

Kachina 505DSP HF Transceiver



Main Features

100W HF All bands + Receive 100kHz - 30MHz Filters for SSB 3.5, 2.7, 2.4, 2, 1.7kHz Filters for CW 1kHz, 500Hz, 200Hz, 100Hz Band Scope, DSP filter, Memory keyer, log book, VSWR meter, Smith Chart, pre-amp, 20dB attenuator, plus many software controlled functions.

SGC-2020 QRP HF Transceiver



0 - 20 Watts SSB and CW with full break-in. Can run from 12 volts or internal pack. Delivery expected at the end of March

Some never advertised £3.95 post paid. Full refund if not delighted

Crammed with Products

176 Pages Full Colour

Radio Communication

UK's Top Dealer for YAESU, KENWOOD & ICOM

EXCLUSIVE 10 DAY APPROVAL - On All Mail Order Sales

YAESU FT-347 435.508.000 4ª 145.908.00

1.8MHz 432MHz

> Plus FREE PSU & Base Mic

ICOM IC-706 Mk II 1.8 - 146MHz

2m & 70cms FM & AM Rx

In Stock about NOW This pocket handheld provides

300mW of FM on 2m & 70cms plus wideband receive FM AM WFM from 30MHz - 1300MHz no gans Runs from 2 x AA cells

Dual Bander

DSP Module for existing Owners £59.95

The IC-706 Mk II transceiver as the best compact hf mobile bar none. It out performs and out specifies any other model. The only choice left is which dealer you buy it from! We offer you an unbeatable price and an unbeatable back-up service plus optional extended 5 year warranty for an extra £98!

KENWOOD TS-570 1.8 - 30MHz



Kenwoods new transceiver that is earning a reputation for offering one of the best receivers in the business. If you are looking for a hot little number that is not too expensive (Radio we mean!), send for brochure.

KENWOOD THG-71E Dual band

Dual Band 2m/70cm

200 memories Alphanumeric Display Full CTCSS

Up to 6W out

Wideband Receive Illuminated Keypad

PC Compatible Windows Programming

Send For Brochure



The world's Smallest HT From the

WK's Blaggwett

(Desiler)

Our best selling dual bander and one we would be happy to own.



MATCH 70cms

All in one

small package.

100W 1.8 - 50MHz * 50W 2m/70cm* SSB · CW - FM - AM * CTCSS * Alphanumenc * 0.1Hz steps * Packet ready 1200 & 9600 * DSP filtering * Dual display * squelch * IF shift * Notch filter * Power control * Tx monitor Electronic keyer * 12.5 / 25kHz switched FM filtering * Switchable pre-amp * Size 260 x 86 x 270mm * weight 7kg



+ Free FM board & AM Filters

FT-920 1.8 - 54MHz



FT-1000MPDC (AC £2199)

YAESU

Includes 70MHz Transcelve

MATCH

* 1.8 - 30MHz 100W * SSB - CW - FM - AM * Rx 100kHz - 30MHz Message memory * Dual in-band rx * EDSP filter * RF processor * RF pre-amp * Electronic keyer * IF shift width * Collins filters * omprehensive menu system * RS-232 interface and more - send for details

1.8 - 54MHz 100W * DSP filter * MOSFET PA * Internal ATU * Auto notch * Twin VFOs * Auto glow display * Shuttle jog * Digital: voice memory * Electronic keyer * RS-232C converter * Quick

memory bank + lots more phone or e-mail for colour leaflet

ICOM MHz - 146MHz Superb HF Performance Best Seller! 14, 195.7 Free PSU

YAESU

FT-840 1.8 - 30MHz



If you are looking for a good, reliable 100W transceiver; then this is just the job. Supplied with FREE Base Mic.

YAESU

FT-8100 Dual Bander Mobile





Yaesu's top selling dual band mobile transceiver, very-thing you could wish for including wideband receiver





TheIC-2100 Mobile transceiver from ICOM features switched filtering, 55 Watts with 113 memories. And all this at a very competitive price. In stock NOW

email: sales@wsplc.demon.co.uk

Alinco DX-70 HF Base / Mobile



Free Base Mic

- * 1.8 54MHz
- * SSB CW FM AM
- * 100W HE 10W 50MHz

CTCSS Tone unit

IC-207H 2m/70cm Mobile **ICOM**

* 2m & 70cm







50W / 30W * Detachable head

Rechargeable Alkaline Cells For Starter Kit

£599.95

Rechargeable Alkaline

- 1.5V cells
- No memory effects
- * Charge mid cycle is OK
- 5 year charge shelf life
- 3 x capacity of ni-cads
- * Very low cost

In stock now! * Note: you must use the special charger supplied with Starter Kit.

Starter Kit: Comprise 4 x AA cells and dedicated AC wall charger £13.99 + £2 p&p

4 x AA cells (ready charged) 8 x AA cells (ready charged 4 x AAA cells (uses standard charger)

£6.25 (£1.00 post)

* 5W output (13V) * 25 / 12.5kHz ready Wideband Rx Nickel Hydride batt Wide FM broadcast AM for airband £5.99 (£1.00 post) Rapid scanning £10.99 (£1.50 post)



Phone

UK's largest Catalogue £3.95 inc. post



The Best DSP Filter in the World!



Hear those weak signals - Get rid of the QRM - works better than any Internal rig DSP - 16 memories - totally programmable

Inductor

- * 1.8 54MHz 300 Watts
- Built-in 300W Load
- Wire balanced or coax
- Roller Coaster Inductor Active PEP meter (PP9 Batt)
- 4-way Antenna Switch
- Cross Needle metering

UK's Top-Selling Linear

- 160 10 Metres
- 600 W linear 7.5dB Gain
- Like a 3 element Monobanderl I leas low cost 811A tubes
- Built-in rugged AC Supply
- Instant by-pass switch
- PA V/A meter + Gnd meter
- Over rated variable capacitors

Fan cooled for long life



CW 50, 100, 200, 500Hz filter Suits all data modes

* Full adjustable pass band & filter

Ameritron AL-811X

DSP Data Audio Filter

£139.95

MFJ-781

FREE 48 Page Catalogues With Discount Vouchers

1.8-30MHz 300W ATU

300 Watts PEP 150W CW

Wire, coax or balanced line Ralum included for hest match 30 / 300W power meter - PEP / RMS

Antenna selector by-pass etc.

Same as MFJ-948 above but with internal

New QRN Noise Filter

1.8 - 30MHz - with easel

Just phone, write or e-mail for your copy of the com plete 48 page MFJ UK catalogue with discount vouchers Your chance to see the huge range plus save money on normal prices and it's completely

MFJ-948

MFJ-949

dummy load.

MFJ-1026

MFJ-969





"It's an Amazing Idea!"

Displays words, letters and numbers 3 to 35WPM with natural CW note

- Various modes including Famsworth
- Enormous vocabulary of words
- Actually sends QSOs as well!
- Individual characters or groups
- Headphone socket; Power from PP3 Sends text just like an actual test.

A tutor that displays what it sends

Nothing Compares

MFJ-259

1.8 - 170MHz

There's nothing else like it!

Connect to aerial or coax and adjust it in seconds. Turns hours into minutes and ideas into antennas! Give your antenna system a complete check out. Over 500 sold so far! A great piece of kit.

- 1.8MHz 170MHz * Digital Readout
- * Resonance * VSWR * Impedance * AA batteries or
- 12v external

MFJ Ameritron Vectronics

We'll match our competitor's advertised prices provided they have it in stock . PLUS we'll give you a genuine MFJ backed warrantyl

Warranty Warning!

MFJ USA wish it to be known that only stock imported by Waters & Stanton PLC and supplied to approved dealers carries the official FREE factory warranty.

All future MFJ stock will carry the official UK warranty cards (which have to be returned to us)and serial numbers. If your item does not have this card or serial number, phone us for guidance. If a product is purchased that does not come through the official channel, you could find yoursell at the mercy of a dealer who has no service information, is supplying old versions or non European models, has no access to factory parts or the backing of the UK service team! PHONE FOR FREE MFJ CATALOGUE



- * 1.8MHz 30MHz 300W ATU
- * Balanced, coax, long wire
- PEP, Average and VSWR
- 3-way antenna selector
- Built-in dummy load
- Thru position * Size 257 x 85 x 197mm

Vectronics HFT-1500 ATU



- 1.8 30MHz 1kW Power
- * Graphici PEP Meter * Roller Induct
- * Wire, Balanced or Coax * 6-way antenna switch * Crosse-needle meter
- Built-in 4:1 Balun

Work DX on 50MHz



6M SSB Transceiver

4-Way Coax Switch



Rated at 1kW with a frequency range from DC - 1GHz. Fitted SO-239 sockets. Ideal for shack antenna switching.

200W Low Pass Filter



- 50 Ohms impedance 50dB @ 50MHz 0.5dB at 30MHz

Auto ATU Matcher

Phases out noise at the antenna socket Kills local QRN - lets signals through

Rf sensed for transceiver use (150W)

Recovers signals below the noise! Adjust to suit local problems

No more electrical interference!

Up to 20dB noise reduction

Kill that thermostat problem



£59 95

£149 95

Lets your Auto ATU match any coax aerial .

Auto-Tuner Extender

Connect between transceiver and antenna no more problems with G5RVs and all those difficult antennas - 160 to 10 metres

Data Decoder

MFJ-462B



- Decodes CW, RTTY, ASCII, AMTOR FEC
- LCD 2 x 16 characters
- 8000 character RAM
- Key input for CW practice Epson compatible printer port Requires 12V at 300mA DC

Waters & Stanton Pl

22, Main Road, Hockley, Essex SS5 4QS Orders FREEPHONE 0500 73 73 88 Technical 01702 206835

E-mail sales@wsplc.demon.co.uk Web http://www.waters-and-stanton.co.uk



AUGUST 1998 (ON SALE JULY 9) **VOL. 74 NO 8 ISSUE 1097 NEXT ISSUE (SEPTEMBER) ON SALE AUGUST 13**

EDITORIAL OFFICES

Practical Wireless Arrowsmith Court, Station Approach Broadstone, Dorset BH18 8PW

Editor

Rob Mannion G3XFD

Technical Projects Sub-Editor

NG ("Tex") Swann G1TEX

News & Production Editor

Donna Vincent G7TZB

TO (01202) 659910

(Out-of-hours service by answering machine)

FAX: (01202) 659950

ADVERTISEMENT DEPARTMENT

ADVERT SALES & PRODUCTION

(General Enquiries to Broadstone Office)

Chris Steadman MBIM (Sales)

Carol Trevarton (Production)

Steve Hunt (Art Editor)

John Kitching (Assistant Art Editor)

Peter Eldrett (Adveri Typesetting)

T (01202) 659920

(9.30am - 5.30pm)

FAX: (01202) 659950

ADVERTISING MANAGER

Roger Hall G4TNT

PO Box 948, London SW6 2DS

TO 0171-731 6222

FAX: 0171-384 1031

Mobile: (0585), 851385

BOOKS & SUBSCRIPTIONS

Michael Hurst

CREDIT CARD ORDERS

TO (01202) 659930

(Out-of-hours service by answering machine)

FAX: (01(202) 659950;

E-MAIL

PWs Internet address is:

pwpublishing.ltd.uk

You can send mail to anyone at PW, just insert their name at the beginning of the address,

e.g. rob@pwpublishing.ltd.uk

- 17 RADIO BASICS Rob G3XFD's popular beginners' series has been extended to two pages from this month!
- 20 WHAT IS A ...? lan Poole G3WYX sets out to answer the question what is an IMPATT diode?
- 24 A FUN TO OPERATE, HIGHLY VERSATILE. FEATURE PACKED RADIO - THE ICOM IC-Q7E! Richard Newton GORSN discovered that size isn't everything when he reviewed the latest in 'micro' hand-helds from the Icom 'stable'.

ELECTRONICS IN ACTION

Three packed pages full of electronics hints, tips, ideas and news collated by Tex Swann GITEX.

33 HARDY AND HIS HOME-BREW Clive Hardy G4SLU has been busy

building and testing two complete project kits from the Ten-



This month George G3RJV shows you

how to build a portable 'test-box'. 46 ANTENNA WORKSHOP Peter McNally E19GT describes his idea for an antenna mast which he thinks is ideal for single-handed


raising and lowering.

49 **RUGGED & READY TO GO** The SGC-2020 could be useful if



- need to work in tough conditions says Rob G3XFD.
- 52 DUPED BY A DVM Ken Lee-Rand shows you how to verify the results given to you by your digital voltmeter.
- 56 LUNDY ISLAND - IT'S A BEAUTIFUL PLACE & RADIO'S ALLOWED TOO! Colin Blunn GOIFM recalls his combined holiday DXpedition to the island of Lundy.
- 58 GROUND LEVEL COMMUNICATIONS Roger Lapthorn G3XBM invites you to go 'underground' with low frequency operating.
- 62 **VALVE & VINTAGE** Ben Nock G4BXD is 'on duty' in the PW wireless shop.
- 64 RALLY ORIGINS John Worthington GW3COI delves into the past to try and discover how radio rallies actually began.

- 9 KEYLINES
- 10 LETTERS
- 12 NEWS
- 32 **SUBSCRIPTIONS**
- 40 **BOOK PROFILES**
- 65 **RADIO DIARY**
- 76 BARGAIN BASEMENT
- 80 **BOOK STORE**
- 83 COMING NEXT MONTH







All the regular band reports from your favourite authors.



of partils expressly forbidden. All reasonable precautions are taken by *Practical Wireless* to ensure that the Copyright O PW PUBLISHING SID. 1998. Copyright in all disswerings, photographs and strictes published of Practical Wireless is help interested and reproduction in whole of partial expressly fetrologies. At a sacrable preclaminors are reliable the counted however given and our readers are reliable the counted however given and resident and the counter however given to our readers are reliable the counter however given and readers are reliable the counter however given and resident and readers are reliable to the counter however given and readers are reliable to the counter however given before the counter as we go to the second Thursday of each morn by PVP publishing List, Arrowsmith Court, Station Approach, Broadstone, Dosset BH18 BPV. Tel (D1202) 659930. Phates are Report Subscriptions NUAND C25, EUROPE C03, REST of VVRDID DEZ (Assaws), REST of



100W HF Transceiver plus 100W on 6 mtrs



The DX70 TH packs a hefty 100W punch on all Ham bands 1.8 - 50MHz, It is backed by a superb receiver with narrow filters fitted as standard, Make no mistake - this is a real DX operators transceiver ideal for use at home, in the car, or for that portable DXpedition. General coverage receive Is Included and wideband transmit facilities for export customers. The detachable front panel allows remote mounting and additional security.

- TX all HF + 6mtr
- RX general coverage 150kHz 30-MHz 50MHz 54MHz
- . SSB, CW, AM, FM and digital
- · Detachable faceplate and remote
- mounting kit available Speech processor standard Narrow filters fitted as standard
- 100W output on HF & 6mtrs
 Selectable 4 stage RF gain -20dB to +10dB
- Superb TX audio and RX
- Excellent RX sensitivity
 Full break in on CW
- Ail mode squelch
- Scan facilities CTCSS encode
- Noise blanker
- Ouick offset for DX pile ups
- Separate HF & 6M antenna



- · Covers all HF Amateur Bands
- · General coverage receive (150kHz - 30MHz)
- 100 memories
- . 100W SSR CW & FM 40W AM
- · Built in speech compressor
- · Computer control with optional ERW-4 . Full OSK in CW modes
- . ORM/ORN reduction with IF shift. RF attenuator and optional CW filter
- Two VFOs + memory operation mode
- · Basic model upgradeable to (1) model with

EJ33U Electronic keyer.....£29.95 EJ35U CW filter Post and Packing £2.75



DJ-C1 2mtr Handheld £169.95

118-174MHz inc (AM) Air band DJ-C4 70cms Hondheld £169.95

440MHz transmit • Extendable receive 420 - 470MHz



EMS-49 Speaker Mic Miniature speaker mic with lapel clip for use with DJ-C1 and DJ-C4.

622.95 EZ PBP

0.J-65EY

Dual Band Handheld

- Spectrum channel display · Optional extended receive Including Airband 108-173.995MHz 400-511.995MHz 800-999.990MHz
- Full VHF/UHF Duplex
- Over air cloning
- Cross band repeat
- . Up to 5W RF output
- 100 memories

NEW LOWER PRICE



A brilliant twin band handheld that does everything including spectrum display of adjacent channels. The RX has a superb front end that does not suffer with breakthrough like some other handhelds. It has CTCSS/DTMF built in as standard.

DJ-191E

2 Metre Handheld

A new slim line 2 meter handheid that's easy to use and has an enormous clear display.

- . Up to 5W output (with 9.6V NiCad pack)
- 40 memories channels
- · Cloning capable
- CTCSS encoder DTMF fitted
- · Battery save facility
- Scan functions

6169.95 . Time out timer

DJ-1908

Low Cost 2mtr Handheld

A powerful super slim 2mtr handheld with a huge easy to read display.

- . Up to 5W RF output (with opt. EBP-36N battery pack)
- 40 memory channels
- · Includes NiCads and charger
- . CTCSS tone encoder-fitted
- · Battery save function
- Scan function
- · Time out timer setting



The DR-610E dual band transceiver equipped with Alinco's Advanced Channel Scope utilises a 'Real Time Monitor' on 11 different frequencies simultaneously giving you quick visual scanning capability and the potential for making numerous contacts.

- VHF 50W/UHF 35W max Optional extended · Channel Scope receive Inc airband
- · Full duplex VHF 108 - 174MHz

· AM Airband RX

MR-140E

2 Metre Mobile/Base

- . UHF 420 470MHz CTCSS encoder
- DR-150E 2 Metre Mobile

DR-610E Twin Band Mobile



A full featured 50W 144MHz FM mobile radio that's crammed full of extras. The DR-150 takes mobile radios Into the 21st century!

 Ontional receive to cover Airband, PMR,

· Channel Scope

- Marine, UHF, etc 135-950MHz (with gaps) • CTCSS encoder · 100 memories
- simultaneously displays 7 channels • 9600 BPS Interface

 - . On air cloning
 - . Time Out Timer
- Optional receive to cover Airband, PMR &
- 136-173.995MHz (FM) 51 memories
- 118-135.995MHz (AM)
- · Time out timer
- · Alpha numeric display
- . 50W FM output
- Electronic squeich · c/w DTMF mic

Simple to operate, easy to program and dependable

to use. It has optional extended receive coverage

for airband, business and marine radio.

DR-605E Dual Band Mobile



Easy to use twin band mobile TX that delivers both high power and performance with user friendly features.

- 50W (2m) 35W (70cms)
- 100 memories
- · CTCSS encoder fitted

DR-MOGTH 6mtr FM Mobile 50 - 54MHz

With the new 6 metre repeaters now up and running, this is the ideal radio for the Band, With an optimised receive front end, CTCSS encode and easy to use controls you will be amazed at the range achievable.

100 Memories

FDX-2 Auto Random Wire Antenna Tuner

• Programmable Repeater Shift

EDX-1 HF Antenna Tuner



The EDX-1 is a coaxial tuner with built in Power and SWR meters. The ATU is rated at 120W and covers 160-10 meters including WARC bands.



Quickly matches random wire antennas. mobile whips, verticals, inverted Ls. Wired for DX70 but can be used with most HF Transceivers. • 1.6MHz - 30MHz

3.5 - 30MHz (when used with EDX-2 auto ATU) Length: 2.7 metres

Covers:

HF stainless steel


mobile antenna c/w spring base.

• 200W PEP

NEW SUPER SLIM micro dual band transceiver

alinco DJ-C5E

The new Alinco DJ-C5E is so slim that it will hide in a shirt pocket and yet it has the power to work repeaters miles away. Clear, clean audio, 40 memory channels plus two call channels, one per band and a lithium ion battery that can be charged hundreds of times without memory effect.



- 40 memory channels plus one Call channel per band, each memory capable of non-standard splits
- CTCSS encode plus tone burst
- 300mW output
- Large capacity internal 500mAh lithium ion battery
- · Earphone/mic port
- Built-in loudspeaker
- Includes snap-in battery charger
- Fast 2 hour charging time
- 56(W) x 94(H) x 10.6(D)mm (without projections)
- Weight only 80g



- 144 146MHz transmit
- 430 440MHz transmit
- Extendable receive
 118 174MHz including
 (AM) air band
- Extendable receive
 420 450MHz



alinco EMS-49
SPERKER MIC
Minigture specker mic with lor

Miniature speaker mic with lapel clip for use with DJ-C5E

£22.95

style

ACCESSORIES

- Soft case
- Earphone
- Two hour charger
- · Rechargeable Lithium-ion battery
- · Flexible whip antenna
- Speaker Mic EMS-49

ALINGO

quality

NEVADA®

• 189 London Road • North End • Portsmouth • Hampshire • PO2 9AE • e-mail: info@nevada.co.uk • website: http://www.nevada.co.uk

innovation

tel: 01705 662145
 fax: 01705 690626



TELEPHONE

SALES ON:

922

Ask for Dave

(G1LBE)

Open 7 days per

week till 9.00pm

There is NO CHARGE for

using credit cards

WANTED

USED

EQUIPMENT

PX WELCOME

BEST PRICES

PAID!

(WEST MIDLANDS)

37 COPPICE LANE CHESLYN HAY, WALSALL WEST MIDLANDS WS6 7HA WE ARE 5 MINS AWAY FROM I11 M6

TEL SALES/FAX: 01922 414796

MOBILE TEL: 0850 099244

Main dealers for Alinco, Icom, Yaesu & Kenwood

Manufacturers warranty on all new equipment

YAESU

FT-920

HF & 6m built-in

tuner with FM &

FREE AM/FM Filter

FT-1000MP AC

Dual Receiver.

Digital 100W Competition radio.

FT-VK

1R

VHF/UHF

Handie.

Micro

small.



IC-706 DSP

HF 6m, 2m. Smallest DSP radio on the market.



IC-746

HF, 6m, 2m 100W, 100W, 100W with tuner built in.



PCR 1000 Computer Driven Receiver



IC-Q7E

lcom's new VHF/UHF Handie, Micro small wideband receive



FT-847

The new mobilebase. DSP HF 2m-70cm 50MHz

KENWOOD



TS-870

Still the only true DSP radio with TX.EQ N/R.



Dedicated HF mobile-base DSP with built-in tuner.



TH-**G71E**

Full 5 Watts power. Wide band receive.



TM-G707

THe new mobile package with features: High visability display, 5-in-1 programme memory, memory name function. multiscan facility & built-in CTCSS ???????

ALINCO



DX-70TH HF +6M



DR-M06 6M MOBILE 20W



DR-140 2M MOBILE 50W



DR-430 MOBILE 70CM



Telephone for our special deals and save £'sss.

CALL NOW FOR LATEST PRICES

Cushcraft

X9 £749.95

The latest multi-element beam - 9 elements

X7 £449.95

Same as the X9, slightly smaller with 7 elements on 10, 15 and 20m

D35 10-15-20m, 3 element....£389.95 AAS 10-15-20m, 4 element £469.95 A3WS 12-17m, 3 element.. £299.95 R7000 10-40 metre vertical £139.95 10-4CD10m el beam 2Kw.. 10-4CD10m 4CD 4 el beam 2Kw£269.95

Power Supplies

PS-30m 30/35A PSU twin meters,	
cigarette lighter socket	£110.00
PS-20m 20/25 A PSU twin meters,	
cigarette lighter socket	£89.95
PS-10 10/12A PSU	£47.50

Sirio Whips

Sirio 2m mono band Hi-gain mobile whip 1/2 wave x 2, 142-148 MHz £32.50 Sirio Hi-gain 2m/70cm dualband Hi-gain mobile whip, VHF 5.15dBi, UHF 8,15dBi £32.50 Sirio SA-270 dualband fibreglass base antenna £53.00

Comet base antennas

GP15N Triple band 50, 144, 430Mhz
length 2.4m 300W PEP £89.95
CA628 50Mhz 5/82 2 step 6.5dB
500W PEP £84.95
GP1 144/430Mhz 3/6dB 1.25m
200W £49.00
GP3 144/430 Mhz 4.5/7.2, 1.78m
200W £57.95
GP6 144/430Mhz 6.5/9.0.3.07m
200W £89.95
GP98 144/430/1.2Ghz 6.5/9.0/13.5dBi
2.94m 200W PEP £119.95
2.34111 20011 1 El L 113,33

Telephone our professional sales team for best prices We stock all Cushcraft antennas. Contact our Sales to and deals on new and used equipment. See our Traders help you decide the best antenna for your requirements. Table in this issue.



SERVICE ST

37 COPPICE LANE CHESLYN HAY, WALSALL EST MIDLANDS WS6 7HA

SERVICE /FAX: 01922 414796

WE ARE 5 MINS AWAY FROM J11 M6

TELEPHONE SALES ON:

01922

414796

Ask for Dave (G1LBE) Open 7 days per week till 9.00pm









There is NO CHARGE for using credit cards

Due to our success, we have now opened a Service Department to give our customers excellent after-sales service.

- **✓** All types of repairs undertaken and carried out by experienced staff
- **✓** Alignment and calibration using 'state-of-the-art' equipment
- **✓** Modifications undertaken

- ✓ Original manufacturers spares fitted
- ✓ All repairs guaranteeed
- We aim to turn around repairs within 7 working days at very competitive rates

Call now on 01922 414796

MONITORING TIMES

For the true state-side perspective on the world of radio monitoring, Monitoring Times is a must for your

shack with its variety of topical articles, news, views and extensive Engligh trode specularies wave broadcast guide. Published montally: Cruisin' with

Sub Rates (1 year): £33.....UK

£43.....Europe (Airmail) E49 Rest of World

SATELLITE THY ST

Satellite Times is the only magazine to explore all aspects of satellite communications and covers commercial,

military, broadcasting, scientific, broadcast, personal communications and private satellite systems. If it's in orbit,

it's in Satellite Times! Published monthly.



What are you waiting for? Subscribe NOW!

PW Publishing Ltd., Arrowsmith Court, Station Approach Broadstone, Dorset BH18 8PW

Tel: (01202) 659930. Fax: (01202) 659950. E-mail: bookstore@pwpublishing.ltd.uk

South Midlands Communications Ltd

Transceivers, Receivers, Short Wave Radios, Antennas and Accessories, Towers and Masts, Commercial Radio - Hire and Sales, Rotators, Radio Repair and Servicing Facilities

Mobile Transceivers

NEW NEW NEW LATEST YAESU FT-100 ALL Mode All Band Transceiver!



Breaking net ground in the f micro-m inture tra FT-100 i transceiver p 160 6 meter bank

and 43 unique, user-fri high-tech fo Processing.

performance capab of many bas as a compact mob

fregencie WHz 430-45 output: 100W (160-6 m), 50W (144 MHz), 20W (430 MHz!) . DSP Bandpass Filter, Notch Filter and Noise Reduction • IF Noise Blanker • IF Shift · SSB, CW, AM, FM, AFSK, Packet (1200/9600 bps) operation • Two Antenna Jacks (HF/50 and 144/430) . VOX . Dual VFOs . Available IF bandwidths of 6 kHz, 2.4 kHz, 500 Hz, and 300 Hz . Built-in Electronic Memory Keyer . Speech Processor . Built-in CTCSS and DCS for FM operation · Automatic Repeater Shift and Auto-Range Transponder System

> NOT AVAILABLE UNTIL LATE '98

· 200 memory Channels · Quick

Memory Bank (QMB) • Bright LCD &

multi-function display.

Kenwood TMG-707E FM Dual Bander



- · High visibility display · User friendly
- . "Five in one" programmable memory
- 180 memory channels Nameable memories . Multiple can functions . 1200/9600 CTCSS enco √decc **socket** panel.

HF Base Transceivers

Icom IC-746 HF+50+144 YET TO BE BEATEN!!

100W output on all bands . DSP as standard . Multi function LCD . Band scope · Nameable memories · Twin PBT settings . Split operation . 4 channel memory keyer · Auto antenna tuner · CTCSS encode/decode.

RRP £1695

Kantronics KAM Plus

OUR BEST SELLING ALL MODE DATA TERMINAL

Modes include:

AMTOR, RTTY, CW, ASCII, NAVTEX, PACTOR, GTOR, HF & VHF Packet (including DAMA), WEFAX • 128K RAM · Powerful Personal Message

System · GPS Support

· Built in KA Node.

ONLY £395.00

ludes cables for comparer and radio lus PC

CAT Interface

itions on your PC keyer. and Yaesu moatible with



re and logging

£69.95 ter and radio ables for co us PC software.

Worldband Radios

NEW SANGEAN ATS 909 NOW WITH RDS



SSB (USB + LSB) . 40Hz Step Fine Tuning . Auto scan and preset in priorty of signal strength in FM/MW/LW bands • 306 Memories. RDS (Radio Data System) on PI, PS and CT for station time and clock · 42 world times built in.

> NOW ONLY £139.00 Including AC Adaptor

SMC 40TH ANNIVERSARY FUN DAY - AUGUST IST

WITH A WIDE RANGE OF EXHIBITORS. REFRESHMENTS, RAFFLE, CAR BOOT SALE, SURPLUS STOCK SALE AND UNBEATABLE REDUCTIONS ON MANY NEW RADIOS.



· Full duplex capability · 110 Memory channels . Multiple high speed scan functions . Independant tuning . Remote control microphone . Simultaneous RX . Built in duplexer. RRP £495.00

Icom IC-207H Switchable Dual Bander

· CTCSS encode/decode · Subaudible tone encoder · Detachable front panel



• 182 memory channels • 9600 data socket · Built in duplexer. RRP £369.00

of signal stren FM/MW/LW

FT-920 HF + 50MHZ



 100W from 1.8 through 54MHz • Auto antenna Tuner . Direct Digital Synthesizer · Auto AGC · Computer control interface • FM Repeater features RRP £1699.00

Data Products

Paccomm Tiny 2 Mark 2 Packet TNC

32K RAM, Powerful PMS, KISS, GPS support, Upgradeable to 9600.

ONLY £139.00 Including cables for the computer and radio + PC software

NEW TELEPHONE NUMBERS FOR SOUTHAMPTON EL: 01703 246222 FAX: 01703 246206



South Midlands Communications Ltd HQ, SM House, School Close, Chandlers Ford Industrial Estate, Eastleigh, Hampshire SO53 4BY. Tel: (01703) 251549 Fax: (01703) 263507). Open 9-5.15pm Monday-Friday, 9-1pm Saturday. E:mail: amateur@smc-comms.com Web: http://www.smc-comms.com

Reg Ward & Co, 1 Westminster House, West Street, Axminster, Devon EX13 5NX.
Tel: (01297) 34918 Fax: (01297) 34949. Open 10-5pm Monday, 9-5.30pm Tuesday-Saturday. E:mail: regward@smc-comms.com



ost PW readers will realise that I'm a keen c.w. operator - not a good one - but someone who enjoys this simple mode and does so every day, even if it's only to get a short break from my magazine work. It has the great advantages of letting me communicate all round the world using relatively low power and simple antennas.

However, even though I am a keen c.w. operator I'm fully aware that although It has a great future for those who (like me) want to use it - as far as the regulating authorities are concerned - Morse has had its day as a requirement for access to h.f. for Radio Amateurs. And this statement leads me on to what I think must be one of the strangest decisions ever to come from the Radio Society of Great Britain

The strange decision?...it's the RSGB's widely publicised 'Let's do away with the Morse Test....but Let's have another Morse test instead'1

(RSGB) so far!

A member of the RSGB I have been concerned at several strange decisions that have been announced from Lambda House this year. But the strangest decision so far has got to be the suggested scrapping of the 12

words per minute (12w.p.m.) Morse test for another - albeit slower test.

As I understand the suggested idea it's regarded as an interim measure - but in my mind it seems very strange indeed! Surely, with the certain knowledge that the regulating authorities would support the replacement of 12w.p.m. Morse test with something regarded as more appropriate - it would have been better to announce the intention to scrap the Morse test altogether and start work on the replacement without introducing 'part-baked' or 'half' measures?

The Future

Personally, I think the future of the Amateur Radio hobby in the United Kingdom depends on many more important factors than a simplified Morse test. The factors include: Better access to the Radio Amateur's Examination, many more opportunities to take the examination throughout the year and a far faster results service.

I also think that the structure of the RAE itself has got to be looked at very carefully because I consider it's not serving the hobby or the candidate very well at all. I say this because whereas the Novîce RAE is well structured and seems to produce students who are well prepared and able to operate efficiently (in all senses of the word) - the RAE does not.

If the RSGB considers that they'll

generate more money - and members - by making access to h.f. easier by lowering the standards or dropping the Morse test altogether...l think they've got it badly wrong. The problem is far more serious and requires much more than the lowering of (admittedly an

outdated) a higher standard as an Interim measure. As far as I can see it - the decision will annoy both the 'must have Morse' camp and others who consider that something more appropriate must take Its place.

More Class Distinction?

As I consider England (in particular) to be still riddled with 'Class Distinction' in everyday life I'm loathed to see class distinction to be increased in our hobby. Over the years I've heard and read much disparaging and

Calling Malta GC

In the last two years I've had letters from younger radio enthusiasts in Malta GC explaining the difficulties in getting radio components. I'm now pleased to say there's a possibility I've found a way to help and I'd like to hear from anyone who has written on the subject ...so we can 'get the ball rolling'.

And as I write this 'Keylines' we're inundated with the 'World Cup' football extravaganza. What's the connection with Amateur Radio you may ask? Well, I can answer you by saying that it's a good idea to call 'CQ' on 18MHz on the opening night of the 'World Cup'. I did - and was inundated with calls from stations all over South America who could hear my 5W c.w. signals because the bands were so quiet.

I felt like a DX station. Oh well - for every dark cloud there's a silver lining, Roll on the Olympics.

I say!

unwarranted comments regarding 'A' and 'B' licence holders. So, personally speaking I would be very sorry to see a multi-layer American-style licence system introduced here in the UK.

I'm reminded of the possible increase in 'Class distinction' everytime I meet one particular G3??? at rallies. He and I worked together in broadcasting and when I joined the organisation he said "I'm glad you're a G3 Rob and not one of those dreadful G8s". His comment disturbed me greatly - not only because I want everyone to enjoy our hobby (after all - enjoyment is what it's all about!) but at that time most of the Class Bs working with us...were working in the forefront of technology and often had far more important jobs and were better technically than I ever could be!

So, whatever happens in the future regarding h.f. access to those that pass the RAE - whether it be from a specially re-vamped, redesigned and more regularly 'available' examination with speedler results - I fervently hope that our hobby will not continue to be tainted with 'Class Distinction' of any sort.

I'm reminded of the time (as a Junior Boy Entrant in the Royal Navy nearly 40 years ago) when I asked if it was possible for me to study for the RAE at HMS *Ganges* (the former Navy Training Base near Ispwich in Suffolk). Looking surprised, the Petty Officer Instructor told me "Amateur Radiothat's for officers only my son"! To encourage more people into our wonderful hobby we've got to lay such attitudes to rest now!

Rob Mannion G3XFD



STAR LETTER

Practically Interested

Dear Sir

It was 1958 when I looked upon Amateur Radio with nothing more than a cursory interest. But soon I was filled with an enthusiastic challenge to find out more about this hobby and quickly my need to explore the radio spectrum was paramount. Those days most cities boast ex-war surplus shops selling radio sets and it was with such receivers as the CR100 and the AR88D that I tuned the amateur bands within the h.f. spectrum.

The real challenge came when I tried my hand at radio construction and with home-made valve converters I monitored the 2m and 70cm bands, where practically all activity was on a.m. it was here I found my niche in Amateur Radio and my excitement to learn constructional techniques was fired with each successful project.

Today, most amateurs prefer factory made equipment with the challenge to experiment diminishing to all but a few enthusiastic constructors, and with it a declining use of some band space dedicated to the radio hobbyist above v.h.f. 70cm, a band once enveloped by constructional 'know how' and experimentation, is but one.

Now in the quietness of this band, I wonder if we the Radio Amateurs have a genuine need for the 10MHz of band space as we move towards the year 2000, and when frequencies within this band are allocated to users other than the Amateur Radio fraternity who except for the real enthusiast, has long since thought of as simplex challenging.

With today's technology where cheque book radio is surpassing the once viable challenge of table top constructional ingenuity, perhaps we can manage with less band space for our needs above v.h.f. There are still amateur experimenters keeping alive this rewarding part of our hobby, but with the majority of new radio licensees preferring the multi-functional computerised equipment offered by the giants of today's modern electronics industry. But for how long will the spark of enthusiasm hold the fascination and need to acquire the technical knowledge and expertise to enable the Radio Amateur to be builders of the equipment they use, rather than merely operators of someone else's commercially-made grey box?

The self achievement in using a piece of equipment we made ourselves can never be price tagged - and the band space to experiment is there, but for how long, lest we care to use it? Ingenuity is a gift to oneself. Keep wireless practical!

Frank G6TNO Greater Manchester

What If ...?

Dear Sir

It is a commonly accepted theory that nothing in this world goes to waste and that we can see light from the stars that commenced their journey millions of years ago, it is also accepted that everything works on a magnetic and wave principle, right? Just suppose in time our radio knowledge (for it has progressed in leaps and bounds during this century), just suppose we were able to produce a sophisticated piece of equipment that could pluck sound waves out of the ether from years ago. Would we be able to listen to the Battle of Waterloo? An opera sung by long dead singer before recording equipment was even thought of?

Daft idea? Is it? Just think about it for a moment. Does a sound wave ever die or merely diminish in intensity over the years? It may be weak but it's still there. A thought to ponder on maybe?

John Noble Kent

Editor's comment: I'm not so sure about sound waves John-but I wonder what our nearest nelghbours will think if they ever get to hear the long delayed (for example) chaotic signals associated with Amateur Radio contests! I've also heard it suggested that any aliens who might eventually receive TV signals from Earth may think that everyone speaks in what we know as an Australian accent!

Royal Approval For Marconi

Dear Sir

This year is the Centenary of the first use of wireless by the Royal Family, Queen Victoria was so. impressed by the achievements of Marconi that she gave orders for wireless communication to be established between Osborne House, her mansion at East Cowes on the Isle of Wight and the Royal Yacht Osborne on which her son the Price of Wales (later King Edward) was sailing. That was in August 1898 and proved a great success, over 150 messages being handled by means of the 10in spark coll

transmitters and coherer

This truly historical event is being re-enacted in period costume on Saturday 29th August this year, the special callsign GB0QV - for Queen Victoria - having been allocated to Douglas Byrne G3KPO (Me!), curator of the National Wireless Museum on the Isle of Wight. It is planned to transmit some of the original messages between Osborne House and a period yacht on the Solent. On board will be Rod Burman G4RSN, taking the part of Mr Kemp (Marconi's right-hand man). Unfortunately, I think I'm just a wee bit too antique to pass as a 22 year old Marconil

Any readers on holiday on the Isle of Wight at the end of August might be interested to know that Osborne House will be open to the public all day on 29 August and might like to witness this historic re-construction.

Douglas Byrne G3KPO Isle of Wight

Gee - You're Wrong!

Dear Sir

I have read Brian Kendal's excellent article describing Gee, the navigational equipment which assisted Bomber Command in those far off days. I would like to point out an error and suggest a correction to the picture of the Lancaster. The antenna shown and said to be the Gee antenna is in fact the SBA antenna. The Gee antenna on the Lancaster was on the upper part of the fuselage. just above the navigator's position (just forward of the astrodome). It was a whip antenna feeding into an antenna coupler, accessible to the navigator. The coupler contained several switched, slug tuned inductors, in order to meet the wide range of operating frequencies.

The Mkll receiver employed plug-in r.f. unlts. By changing this units, several alternative frequencies were available to the navigator. I recall three such units, RF24, RF25 and RF26, the latter having variable tuning by variable capacitor and slow motion drive, whilst the 24 and 25 offered four or maybe five switched alternatives, tuning was by preset LC circuits, the capacitor trimmer being the concentric Pye trimmer still in use today.

The suggestion that Gee

The Bad News...

Biots On Frequency

Dear Sir

'Keylines' in February 1998 PW referred to 'our marvellous hobby', a true description, but like most other aspects of modern society it has blots. One blot exists just above 3.7MHz late at night, where gathers a number of persons with no regard whatsoever for the conventions of normal conversation, both in speech and subject matter.

It is unfortunate that **Esde Tyler GOAEC** in the February 1998 Issue of *Radio Communications* has recommended that Novices listen on that frequency and time, one hopes that youthful listeners will not encounter this group of emphatically expressive creatures of the night. A cassette is enclosed, if you can steel yourself to listen to it all and I hope you will come to the same conclusion as the second and third opinion gathered locally here.

Something should be done to end this disgrace on British Radio Amateurs. Please use your influence to this end.

Ray Coley G3IFF Hampshire

Editor's reply: I did not need Ray's cassette - I've often heard the QSOs mentioned underway in the early hours. Such behaviour does us great discredit and they obviously just do not realise (or even care!) how many people are listening. You can be sure - whatever time of day it is - someone IS LISTENING to you. So please represent our hobby in the best way possible.

Followed by the Good News...

The Amateur Radio Spirit

Dear Sir

How's this for a fine example of the Amateur Radio spirit? Hearing that I needed a p.s.u. for a Russian set **Anatoly UA2AO** wrote to me and said he had just what I wanted and that I could have it free, but postage was very difficult from his location.

We managed to find a German Radio Club going on a visit to Russian. One of the members, **Horst DJ2HN**, was approached and asked if he could help. Despite a language problem, he with no English and my poor German, this was agreed. True to his word, a parcel eventually arrived from Germany containing the p.s.u. which he carried all the way from the USSR.

Now if that does not deserve a medal, I don't know what does! Also assisting in this operation were **Mike G4AYO** and **Arthur PAOAOB**. My thanks go out to all of them.

Ben Nock G4BXD Worcestershire.

Editor's comment: That's more like it - the true spirit lives on!

The Star Letter will receive a voucher worth £10 to spend on items from our Book or other services offered by *Practical Wireless*. All other letters will receive a £5 voucher.

became as ineffective as is intimated in the article, is certainly not so. The Mk I Gee, which used VR92 (Mullard EF50) valves was soon replaced by the Mkll, which used VR65 (Mazda SP61) valves. The MkII receiver was equipped with several, very effective, antijamming circuits. The combination of these together with the range of frequencies from the increased number of chains, considerably extended the useful employment of the system. The MkII was still in use long after H2S was introduced in 1943/44.

I have included a block diagram of the Gee Indicator Unit which might help readers to understand how the accurate measurements were obtained.

Gordon E. Lumley G3DJE ex 100 Sqdn. Bomber

Command

Editor's comment: Thanks for the correction Gordon. Brian Kendal (the author) was not responsible for the photograph - It came from a separate source. Sorry about the error - and readers who are interested in Gordon's block diagram can obtain a photocopy by sending in an s.a.e. to Donna Vincent
G7TZB at the PW offices. And
I don't suppose there are
many of us over 50 years old
who didn't come across those
wonderful RF units especially those with the
illuminated translucent
Muirhead dials (the RF27?).

Amateur Radio Valid?

Dear Sir

In these days of Global
Communications whereby we have instant control and more importantly instant access of both voice and data modes of communication via cellular telephones, Internet, FAXes, etc., is Amateur Radio still a valid and relevant medium? – bearing in mind its various limitations including unpredictable propagation trends, slow and unreliable packet access, etc.

Even the marriage of convenience which seen the dominance of the PC, Interlink with the hobby via SSTV, Packet, etc., seems to have reached its peak with the demise of these modes in favour of Internet subscription. I can recall many weekends whilst living in a

Glasgow flat precariously balanced on a tenement roof and erecting various masts and an assortment of antennae in search of that Holy Grail...the perfect signal.

The wind of change has arrived to effect our hobby inn a variety of ways. In order to embrace these changes we should abandon the RAE in its present form and dispense with the Morse requirement which is now of little relevance and serves no meaningful purpose whatsoever in a society versed in digital electronics and communications.

The hobby has come a long way since cosy Sunday afternoon 'rag chewing' on 'top band' and perhaps in many ways technology has left it behind.

S. Adams GM4PGL Scotland

Letters Received Via The 'Internet'

Many letters intended for 'Receiving You' now arrive via the 'Internet'.

And although there's no problem in general with E-Mail, many correspondents are forgetting to provide their postal address. I have to remind readers that although we will not publish a full postal address (unless we are asked to do so), we require it if the letter is to be considered. So, please don't forget to include your full postal address and callsign along with your E-Mail hieroglyphics! All letters intended for publication on this page must be clearly marked 'For Publication'.

Editor



Another PW Winner!

W



Pictured here is **David Anger M1ANA** who was the lucky winner of a Kenwood TH-235 in our wordsearch competition as run in November 1997 issue of *PW*. David is a regular visitor to the pages of *PW* and actually holds **three** callsigns - 2E1DXW, M1ANA and MOBMF - the latter being the latest one to be added to his list after recently passing his Morse.

The 'prize' Kenwood hand-held was used extensively by David during a 'Thinking Day on the Air' event held in February. The event was run by the Sudbury & District Radio Amateurs in conjunction with the Boxford Girl Guides using the special callsign GBOBGG.

David also put his new Kenwood through its paces during an even held on March 10 when the Sudbury & District radio club were on air for the Stour Valley Run. So, David is obviously geniunely pleased with his 'PW' prize and this just goes to show that if you enter our competitions you do have a chance of winning and that the prizes are won and used by 'real' people!

Examination Time!

Next month in PW we will be bringing you news of the various RAE, Novice and Morse courses that are due to start from September. So, if you are a representative from a college, radio club, examination centre, or a course tutor please make sure you send full details of the course to me, Donna G7TZB, c/o of the Editorial Offices or via E-mail to donna@pwpublishing.ltd.uk by 20 July to be included in the feature.

Recent Rigs And Receivers

Twrog Press of Penybont, Gellilydan, Blaenau Ffestiniog, Gwynedd LL41 4EP, Tel: (01766) 590341

have introduced a new publication entitled Recent Rigs and Receivers to their range. This A5 sized 40 page book, written by Dave Morgan GW4KYZ contains upto-date Information on equipment manufactured in the last three years.

Recent Rigs is intended as a supplement to Twrog's other publications, the Rig Review and the Receiver Review both of which were also written by GW4KYZ. The cost of Recent Rigs and Receivers is £3.50 post free and if you fancy getting hold of Twrog's earlier publications, they are still available at £5 each.



Tom Leaves Leeds

The Leeds Amateur Radio (LAR) Communication
Centre has recently moved to new premises in East Ardsley.
This move has been prompted by the fact that Tom
Beaumont has now reached

Beaumont has now reached 65 and is moving into retirement.


Tom and his wife Hazel have been trading at the LAR Communication Centre for the past 22 years and during that time have made many friends, in the trade and customers. They would like to thank all those who have supported them over the years and hope that the same support will be extended to Steve Pounder and David Wood G4TIW, the new proprietors.

The new location for the LAR shop is **Bradford Road**, **East Ardsley**, **WF3 2DN**. **Tel: 0113-2524580**, **FAX: 0113-252 4586**. East Ardsley is located between Exit 28 on the M62 and Exit 41 on the M1 and will soon be connected to the new A1-M1 link giving access from all directions.

Trading hours for the LAR
Communications Centre are
9.30am - 5.30pm Monday to
Saturday (closed on
Wednesdays afternoons).
There is ample parking on-site
and a full range of Amateur
Radio products on offer.

Waters & Stanton Open Day

The eighth Waters & Stanton Open Day, held on 7 June once again proved to be very successful. There was the usual queue of some 50 plus people waiting outside for



the doors to

open.

Free food and drink was on offer throughout the day with two of the highlights of the day being the free raffles with items donated by Kenwood and Icom and the auction held by Mark Francis where 20A power supplies fetched around £30 and a video recorder went for

Leicester For The Cup!

Leicester Radio Society are due to operate a very special event station using the callsign **GB98FLD** from 30 July to 16th August. The station will be put 'on-air' by members of the Leceister RS and is begin run in connection with the Football World Cup for footballers with learning disabilities.

The tournament 'kicks-off' at Leicester City Football Club ground on the 30 July and with 16 countries taking part and matches being played at various club grounds throughout Leicestershire and neighbouring counties until the final on 16 August it promises to be an exciting few weeks. Throughout the tournament GB98FLD will be activated on 3.5 and 28MHz s.s.b./c.w. and also on 144 and 430MHz using as many modes as possible.

The venues for operation will be as follows:


30 July - 4 August

5 - 12 August

13 - 16 August

Leicester Radio Society HQ World Cup Village, Victoria Park, Leicester Leicester Radio Society HQ

In commemoration of this Football event and also the unique callsign, the commemorative QSL card



has been designed. All QSL requests should be made either via the Radio Society of Great Britain's bureau or direct to PO Box 49, Leicester and QSL collectors and short wave listeners are also welcome to apply for this very special card.

The Leicester RS would like to thank the RSGB and the Radiocommunications Agency for the issue of the Special (Special) Event callsign. Thanks also go to club member **Arthur GOTNI** for his work in gaining the callsign.

just 20p!

The other major attractions of the day were antenna parts, alloy tubing, traps and brackets.
Customers were invited to pay £1 for as much as they could carry! You should have seen the rush, not to mention the over-laden cars that left Hockley with the goodies!

The total attendance for the day was believed to be in excess of 400 people and considering the event clashed with National Field Day it was a great turn-out. Both Practical Wireless & Short Wave Magazine were represented,

as were Yaesu, Icom and Kenwood.

A Digital Helping

The transmission and distributor provider for Independent radio, NTL, have launched a guide called A helping hand into digital radio for commercial radio stations, which is the first publication of its kind to be written for the commercial radio industry. The digital age is fast approaching and with digital radio being seen as the biggest challenge since the introduction of f.m. broadcasting it was decided by NTL Broadcast Radio that a simple-to-understand, 'jargon' free guide to the complex subject was much needed.

The radio team at NTL has been working on digital radio since 1995 and the new guide A helping hand into digital radio

for commercial radio stations examines the strategic and business issues involved in migrating commercial radio into it's new digital platform.

The new guide will be distributed to



commercial broadcasters and other interested parties. The team at NTL are also producing a companion publication to A helping hand into digital radio for commercial radio stations for engineers. This will be titled 'A helping hand into digital radio for engineers'.

For more information on how to obtain either of the NTL guides or for additional details on digital radio contact Emma. Bickerdike on (01962) 822891.

Fun Day

On 1 August 1998, South Midlands
Communications Ltd., will be holding their
annual Open Day at their HQ in Chandlers
Ford, Eastleigh, Hampshire. This year's event
marks the 40th anniversary of SMC and the
event promises to be a real 'fun day' with a
wide range of exhibitors in attendance, a
raffle, car boot sale, surplus stock sale and
bargains galore. For more information call
Ailsa on (01703) 251549.



Hereford Visit

Rob Mannion G3XFD recently visited the Hereford Amateur Radio Society (HARS), where he was presented with a £50 donation to be passed on to the Radio Amateur Invalid & Blind Club (RAIBC). The money was collected from that evening's meeting, which was also attended by members of the Abergavenny Radio Society.

As many of you are probably aware when Rob visits clubs to provide a 'PW talk' he doesn't charge for the privilege but instead asks for a donation to be sent to the RAIBC, so the donation from the Hereford and Abergavenny clubs was certainly well received.



The picture shows (I-r) Tim
Bridgland-Taylor GOJWJ
(Chairman of HARS), Rob G3XFD
and Eddie Wyman GOUDF
(Honary Secretary of HARS) during
Rob's visit on the evening of Friday
19 June.


Stockton Celebrates

The Stockton-on-Tees Special Events group. (G3YNB) will be running a special event station using the callsign GBOSRF from Friday 24 July through until Sunday 2 August. The station is being put on air from Gloucester House in Stockton-on-Tees to celebrate the Stockton International Riverside Festival.

Short wave listening reports are most welcome and QSL is 100%. Any direct QSLs should be sent to G0DOD (QTHR) and must include a stamped addressed envelope. More information on the GB0SRF special event station can be obtained by E-mailing mikeg0dod@compuserve.com

New Book

Now available from the PW Book Store is newly published CO-GTZM, Diary of a Maritime Radio Officer by Ross Bradshaw. The book, written in a diary format of a radio officer during the period 1973-1979, provides an insight into into the activities of maritime radio officers, the equipment that they used together with some technical information. Order your copy now from the PW Book Store for only £12.95 plus £1 P&P (UK), £2 P&P (overseas).



Plymouth Radio Club

Den Perryman G7NMA of the Plymouth Radio Club has dropped me a line to remind you of some interesting 'talks' that are taking place over the next few weeks. These are as follows:

Date

Talk Subject

August 4 11th 18th Fort Bovisand Underwater Centre Visit to the BBC Studio in Plymouth National Blood Transfusion Service

September 1 Air Ambulance

The Plymouth club meet in the basement of the Royal Fleet Club, 12 Morice Square, Devonport, Plymouth and all meetings open at 7.30pm for a 8pm start except on the occasion of a visit to another location when members are asked to arrive at 6.45pm for a 7pm start. For more information on the club's activites you are invited to contact Den on (01752) 346158 before 9pm.

Admiralty list

Just published by the United Kingdom Hydrographic Office in Taunton, Somerset is the Admiralty List of Radio Signals (ALRS) Volume 3 Radio Weather Services and Navigational Warnings, This A4 publication is now produced in full colour and has been fully updated to contain a complete guide to **Automatic Picture** Transmission (APT) and Weather Facsimile (WEFAX) services as well as all

maritime radio

broadcasts

weather services
and safety information

Full, international NAVTEX details are also included as are internet, telephone and telefaz marine weather services provided by national Meteorological Authorities. The information supplied is completed by SUBFACTS and GUNFACTS, which are broadcasts detailing submarine and practice firing activites.

The ALRS Volume 3 contains over 160 diagrams and tables and is produced in two parts. Part one covers Europe, Africa, and Aisa and Part two, the Philippines, Indonesia, Australia, the Americas, Greenland and Iceland. Both parts are available from appointed Chart Agents for the recommended price of £24. Further details can be

obtained from The United Kingdom Hydrographic Office, Public Relations Department, Admiralty Way, Taunton, Somerset TA1 2DN. Tel: (01823) 337900.



Free To A Good Home

Mr E. G. Thompson has recently contacted us with the news that he has a mint condition copy of the June 1985 copy of *Practical Wireless* which he'd like to give away free to a 'good home'. So, if your collection is incomplete and you've been desperately looking for a copy of the June 1985 issue then contact Mr Thompson at 16 Primrose Street, Clitheroe, Lancs BB7 1BZ. But hurry, it's first come first served!

INNOVATION FOR THE NEXT MILLENNIUM

ICOM

I C W 3 2



TRANSCEIVERS

Alinço DJ-190	£149.99
Alinco DJ-S41	£99.99
Icom ICT-7E	£279.99
Kenwood TH-22E	£209.99
Alinco DJ-G5	\$269.99
Yaesu FT-50	&Call
Yaesu FT-11	&Call
Alinco DR-140	\$219.99
Alinco DR-430	\$259.99
Yaesu FT-8100R	&Call
Yaesu FT-3000M	
Icom IC-207H	\$439.99
Icom IC-2710H	\$494.99
Icom IC-W32E	\$349.99
lcom IC-T8	

GARMIN GPS III



\$129.99
\$209.99
£204.99
\$229.99
£Call
&Call
& Call
&Call

NIGHT VISION from £179.99

USR PALM PILOTS
from £149.99

DIGITAL CAMERAS
from & 199.99

LASER POINTERS

MAGELLAN

GP5

Color

T R

A K





MAIL ORDER HOTLINE

Fax: 0171-637 3728 E-mail: sales@sun-rise.co.uk

229 Tottenham Court Road, London W1

All prices include VAT. Next day delivery available

YUPITERU

M V T 7 1 0



SCANNERS

Welz WS-1000	\$209.99
Icom IC-R10	\$259.99
Uniden 220XI.T.	\$169.99
Uniden 60XLT	\$49.99
Yupiteru MVT-9000	
Yupiteru MVT-7100	£199.99
Uniden BC-80XLT	£89.99
AOR AR8000	\$289.99
Alinco DJX-10	\$289.99
Yupiteru MVT-3300	£154.99
AOR AR3000	
Icom ICR-8500	£1499.00
Yaesu FRG-100	
Icom PCR-1000	\$Call

\$ RIGS OF DISTINCTION

Credit Cards G3RCO & SON Definance

WE BUY AND **SELL HAM GEAR**

We don't give interest free credit, we don't take credit cards. We do, however, SELL GOOD GEAR AT REASONABLE PRICES.

40 years of buying and selling gives G3RCQ a wealth of knowledge. If you are selling a TCS12 or a BC348 to the latest state of the art gear think G3RCO.

Having won the lottery several times over funds are unlimited - CASH is always available for your gear WORKING, BROKEN, OLD or NEW. It makes sense to phone Dave, Maree or Michael, the family team, for the best deal in the universe. OK, OK, I know it's corny but you're reading this and more importantly I want you to remember G3RCQ is the GENTLEMAN DEALER of the amateur radio world.

CALL DAVE G3RCO ON:

Showroom (01708) 374043 Mobile (0956) 854947 Pager (01523) 133511

E-mail: radiog3rcq@compuserve.com 0440444444444444444444444444444

CYC CHELMER VALVE COMPANY

If you need Valves/Tubes or other electronic components etc. ... then try us!

We have vast stocks, widespread sources and 35 years specialist experience in meeting our customers requirements.

Dept PW, 130 New London Road, Chelmsford, Essex CM2 0RG. England Tel: 44-01245 355296/265865 Fax: 44-01245 490064

Electro /alue Siemens franchised distributor

Diodes & rectifiers

We supply

Canacitors **Thermistors EMC filters** Inductors Suppressors Varistors **Potentiometers** Knobs **Ferrites** Fuses Spark gaps

Batteries

Transistors
Integrated Circuits
Semiconductors Lamps & LEDs Power supplies Regulators **Thyristors** Sensors Crystals Panel meters Test gear Valves Flash tubes

Books Boxes & Cases Breadboards Connectors Cable Fans Switches Relays Transformers Hardware Headphones Soldering equipt PCB materials

Electrovalue Ltd.

Tel: 0161-432 4945 Fax: 0161-432 4127

680 Burnage Lane, Burnage, Manchester M19 1NA

e-mail: sales@electrovalue.demon.co.uk

web site: www.electrovalue.com

Come and see us at a Radio Fair

2 Chase Cottages New Road Aldham Essex CO6 3QT

Tel: (01206) 213322 Fax: (01376) 561373

Suppliers of quality electronic thingies at very friendly prices.

Oczikov Drobo

OSZIFOX Prot	JE
20MHz Oscilloscope	£75
Laser Pointer Pen	£15
Laser Pointer 10 in 1	£20
CCD Camera module B/W	£50
CCD Camera module colour.	£145
Camera Scart kit B/W	£85
Camera Scart kit colour	£175
Date & time module	£45
4 channel switcher	\$50

ALL MONEY, CHEOUES, POSTAL ORDERS, VISA & ACCESS ACCEPTED

16 The Ridgeway, Fetcham, Leatherhead Surrey KT22 9AZ

Tel: 01372 372587 Fax: 01372 361421

Callers by appointment only.

Try us for:

Resistors - Capacitors - Switches - Semiconductors -Cable connectors etc.

Plus all those hard to find parts for the constructor.

Send or phone today for your catalogue

★ See us at the rallies ★

COMPONENTS AND AMATEUR RADIO **EQUIPMENT PURCHASED**

Robin G3NFV

Geoff G4ECF

J. BIRKETT

SUPPLIERS OF ELECTRONIC COMPONENTS

EX.-MOO RF POWER MODULE with 2N429, 2N4431, 2N431, C12-28. No info @ £5. HF AERIAL AMPLIFIER Ex-aircraft. No details @ £3 [P&P £1.50].

COLLINS MODULE FREQUENCY STABILIZER with two mechanical filters ex-6187.



#25 (PAP £2)
WHE TRANSMITTER-RECEIVER 1985 with 21 valves, dynamotor, 10 crystals acc. #25 (PAP £1d)
POLYESTER CAPACITORS 0 01µF, 0022µF, 0.1µF. All 400 vs. #2 20p each, discs 0.01µF 500 vs., 0.01µF 1000 vs. Both #8 12
for £1, SILVER MICA CAPACITORS 350 vs. 20, 39, 52, 70, 82, 100, 120, 150, 180, 240, 400, 540, 820, 1000, 1422, 2200 pF. All #8

ZUP each.

SURPLUS DIE CAST 8 0XES 3" x 1/2" x 1" @ £1,4" x 7" x 1" @ £1.50,4" x 3" x 1" @ £1.95, 7" x 4" x 7 @ £4.50.7" x 4" x 7 @ £4.75.

PNP 1GHz TRANSISTOR 21\4959 @ 50p, 5 for £2, 2N2907 A @ 6 for 50p.

NEW METERS 130mm dis 300 volt AC for monitoring mains @ £5 (P&P £2)

AIR SPACED VARIABLE CAPACTIONS 154-15pf @ £3.50, 10×10×20pf @ £3.50, 200×300pf @ £3.50, 300×400pf @ £3.50.

EXAMINED 105 7596 5506 6 6 6 6 55 6 a a ch.

C804 types 10pf, 25pf, 50pf, @ £3 50 each

EX-AIRCRAFT RADIO CONTROL BOXES Harrier type PV1754 @ £15 (P&P £5), ex-Lynz 17169 @ £15 (P&P £5), ex-V Bomber intercom und @ £10 IP&P £31, radio box ex-fumrod @ 15 [P&P £51, Tacan box 183 @ £5 [P&P £31, Tacan box 182 @ £3 [P&P £3], ADF box ex-Hercules @ £15 [P&P £5] RF POWER TRANSISTORS S01487, 100W, 12 volt @ £12.95, £22 pair, CTC 711584 matched quads @ £15, ABC 71153C @

12. TRW PT5741 @ £4. 5448LY @ £4. FERRITE RINGS Approx size ext dia 12.5mm, int dia 7.5mm @ 8 for £1.

ACCESS, SWITCH, BARCLAYCARD & AMERICAN EXPRESS cards accepted.

C.M. HOWES KITS. Available by post and for callers.

KE ELECTRON

The Kits with ALL the Bits!

Established for more than 12 years as premium design and suppliers of kits, components and accessories for Radio Amateurs and SWLs, our range now includes: The DTR range of QRP transceivers - ATUs (Tx and Rx)

'CARLTON' 3-band receiver - Audio and noise reduction filters - Antenna coupling transformers ("Magnetic Baluns") -QRP power meter (20W CW/AM/FM plus 40W PEP SSB) -

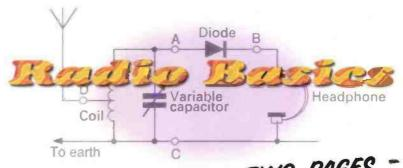
SWR meter - Code practice oscillator. For a FREE illustrated catalogue, send a large (A5) SSAE to:

Lake Electronics, Dept PW, 7 Middleton Close Nuthall, Nottingham NG16 1BX Phone: 0115-938 2509




E-mail: radkit@compuserve.com Callers by appointment only





NOW EXTENDED TO TWO PAGES -



By now I hope you've had a little practice in designing, drawing preparing and etching some little printed circuit boards (p.c.b.s) of your own. And if you've followed my advice you'll have made the boards shown in Fig. 2 of last month. If so - it's on with the process, if not - make your boards and

It's very simple to prepare the p.c.b. material - whether epoxy based paper or glass fibre material. And a tip I can pass on is not to cut it with a saw. My method is to use a sharp file to divide the boards, using a 'straight edge' (usually another board) to guide the file.

then join in the fun!

I think the file method makes a much neater job and there's less chance of damaging the board. Additionally, you don't need a large hacksaw or bench vice to do the job, only something heavy enough to hold the job

down while you file.

The design I'm using for the introduction to p.c.b. techniques, is the simple diode detector and one stage of audio receiver from the April issue. It's a case of 'one step backwards' (by using a circuit you know already) and several steps forward by introducing the p.c.b. technique.

Incidentally, the simple p.c.b. method I'm introducing will be in use throughout this series from now on. However, although I strongly advise you to make your own p.c.b.s it is still possible to use the drawing-pin and board system.

Surface Mounting

I suppose you could call the method of mounting wire ended components - as I'm about to describe - as a crude system of 'surface mounting'. Fig. 1: The p.c.b. partly assembled, the two vertical wires to the right of the ferrite rod are used to connect the tuning capacitor. The coil centre tap can be seen attached to its solder pad, as can the main connection at either end of the coil. Note how the components are mounted directly to the solder pads without using mounting holes. Heat shunting (by gripping the leads with pliers or tweezers) is essential when soldering the diode and transistor.

However, in reality the only real connection is that the components are mostly mounted on the same side as the copper etched track using traditional wire ended components.

The components directly mounted on the copper tracks, as shown in Fig. 1. This photo was taken during an early stage of assembling the project. As drilled mounting holes aren't used, larger connecting 'pads' are necessary. But that's no problem with the 'Dalo' pen method applying the etch resist because it's easier to make thicker tracks than thinner ones!

From the photograph, Fig. 1, you can clearly see that the stress and loading on the copper track is spread somewhat by the larger surface area of the pads. The stresses involved get even smaller if you use lighter, modern components but in practice I've used many differing types over the years and it's rare indeed to over stress the copper foil

laminate and 'lift' it off the board.

Finished Board

The finished board for the project is shown in Fig. 2. In this photograph the tuning coil (inductance) wound on to a small ferrite rod, is shown mounted (it can be secured with a spot of hot wax or blobs of adhesive at the ends of the rod) on the board with its two 'flying lead' ends soldered to the pads as indicated. The coil centre tap is soldered to the pad marked 'antenna' on the board.


How easy it is to make these boards is shown by the slight variations in the photographs in this issue and from the 'Radio Basics' column from the July issue. This is because I made four boards, in less than an hour, to show the various stages of construction. And because they were all drawn 'freehand' there's bound to be slight differences between them.

The Polyvaricon tuning capacitor - mounted to the

Radio Basics is continued on page 18

Last month Rob Mannion G3XFD introduced you to the techniques involved in designing, preparing and etching your own printed circuit boards. This time, Rob goes one step further by describing a simple p.c.b. assembly technique.





right of the tuning inductanceis secured by adhesive to the board and connected by two vertical wires (see Fig. 1). The tuning knob/dial has been removed for clarity in the photograph.

All the other components to be mounted on the board are straightforward to install. Note however that it's a good idea to mark 'E, B, C' (Emitter, Base, Collector in the case of a simple transistor) on the boards you make. Correct placing of the transistor during assembly is then much easier.

For the 'phones' audio output I suggest you use multistrand wire rather than single core. This reduces wire 'fatigue' breakages at the soldering point.

Switch On

Once you've finished the assembly and checked all the connections, and all is well - you can switch on by connecting the battery supply. A PP3 9V battery is ideal and the 'press stud' type of connector with colour coded leads, connected to the -V and +V pads can be used.

Connect the antenna, and the earth and you're off! If you built the original 'drawing pin' version you won't be surprised at the performance - but if you did - although it performs the same It looks much neater doesn't it?

And of course, if you prefer

Fig. 2: Annotated photograph showing the completed p.c.b. ready for use. The ferrite rod inductance and the tuning capacitor (left) can be attached to the board with adhesive or by using a small amount of melted wax. Note the connections on the Polyvaricon. (Centre connection is 'common'). The circuit used is the one that appeared on page 22 of the April 1998 issue of PW.

to use the 'old fashioned' open framed variable capacitors for tuning - you can easily modify your boards for these excellent components. This system is that flexible!

Next time I'm going to take you on yet another step forward by describing a true 'tuned radio frequency' receiver, which also incorporates a 'regenerative' detector. It will of course be built onto your own 'homebrewed' p.c.b.s! In the meantime - keep practising making your own boards.



Interested?

Want to join in with 'Radio Basics'? You can - if you send in an s.a.e. with a 50p stamp requesting the free 'Radio Basics' Information Sheets 1 & 2 to Donna Vincent G7TZB at the Editorial offices. Also available are reprints of G3XFD's original 'Getting Started the Practical Way' 5-part series which was first published in 1986. If you require this please enclose a cheque (payable to PW Publishing Ltd.) or Postal Order for £2,50.

Fig. 3; This photograph is included in 'Radio Basics' to illustrate how the p.c.b. material 'chassis' construction technique lends itself to 'quick home-brewing' in a very effective way. The p.c.b. sections can be soldered together to form the 'chassis' and is remarkably strong and lightweight. The photograph shows an 'OXO' 7MHz QRP c.w. transmitter (Designed by George Burt GM3OXX and published in Sprat - the G-QRP Club's journal). The versatility - and simplicity - of the technique is demonstrated by the mixture of the variable crystal oscillator (VXO) capacitor which dates from the 1930s, and two solid dielectric variable capacitors for the (milliwatt) p.a. stage and a plastic till-roll centre for the coil! In the final 7MHz version the transmitter has an output of less than 500mW and has provided QSOs all over Europe - from a transmitter built over a weekend entirely from p.c.b. off-cuts!



Technical productsyours for under

The Electromail CD-ROM Catalogue provides a virtual technical superstore, product encyclopaedia, and a help line with round-the-clock service - the moment you slip it into your computer!

It's quite amazing just how much you can get out of it. Products from

batteries to bearings, fuses to fans, semi-conductors to computers, hand to power tools. On-line advice, and access to a full library of data

sheets, providing detailed information on almost every product in our

range. But the best thing about Electromail, is that it's open just when you

And in most cases your order will be despatched on the very

want to go shopping. 24 hours a day. 365 days a year.



same day you order (failing that, the next working day).

The Electromail CD-ROM Catalogue offers you more products and services than any of the alternatives. Send for your copy and get a head

start in your business, your home or hobby ... and at just £3.99 with free delivery, it's not worth struggling on without it!

HOW TO ORDER









Tel 01536 204555 or Fax 01536 405555

When ordering by fax or phone quote stock no. 313-6988 and have your credit cord details handy. Alternatively, you can open your own Electromail account - please ask for details.

Electromail, P.O. Box 33, Corby, Northants, NN17 9EL. Tel: 01536 204555 Fax: 01536 405555

Colchester Radio Amateurs Rally and Giant Boot Sale

26th July 1998 Open 10.00am

St. Helena School, Sheepen Rd, Colchester. Entry: £1.50.

This year there will be: Radio, Computers, Hobby stalls, Crafts, Modelling, Cars, Trains, Kits, Golf, Fishing, Antiques, tools, Bric-a-brac, Clothes, Books and more!

BRING & BUY MORSE TESTS REFRESHMENTS

SOMETHING FOR ALL THE FAMILY

, book early or arrive on the day. gates open 8.00am for traders to set-up ready for the general public (10.00am).

FOR FURTHER DETAILS GONTAGT RALLY DIRECTOR ON (01206) 369226.

Outside pitch - £5.00. Inside hall table - £10.00. Power point (hall only) - £5.00.

LEICESTER AMATEUR RADIO SHOW COMMITTEE PRESENT THE

at a new venue

CASTLE DONINGTON INTERNATIONAL EXHIBITION

near juction 23A M1 motorway & East Midlands International Airport

on

Friday 25th & Saturday 26th SEPTEMBER, 1998 Direct bus services from Barnsley, Bradford, Leeds, Leicester, Sheffield,

Loughborough, Milton Keynes, Nottingham and Wakefield to East Midlands Airport. Free shuttle bus from airport to exhibition hall.

Nearest railway stations: Derby and Loughborough on Midland Mainline from Leeds, Sheffield, Wakefield, Kettering, Wellingborough, Luton, Bedford, London (St. Pancras) and the continent. Central trains from Birmingham and the South-West serve Derby also. Central trains from Cambridge and the East serve Leicester. Air flights from the UK and the World via the British Midland Airways link from Schipol Airport, Amsterdam, Holland.

ALL THE USUAL FEATURES BUT EVEN BIGGER THAN EVER. 150 STANDS, A CONVENTION AND FLEA MARKET.

For stand and table bookings contact John Theodorson, G4MTP. Tel/Fax: [01604] 790966 E-mail: G4MTP@lars.org.uk
For further details contact Geoff Dover, G4AFJ.

Tel: (01455) 823344 or Fax: (01455) 828273

or see our internet site http://www.fars.org.uk with maps and all sorts of information on how to reach the show and all its features.



lan Poole G3YWX sets about answering the question What Is A ... IMPATT Diode?

he IMPact Avalanche Transit Time (IMPATT) diode is used for generating radio frequency signals in the microwave region between about 3 and 100GHz and beyond. There are a number of types of diode used for generating microwave signals, but the IMPATT is the most powerful.

The basic idea for the diode can be traced back to a

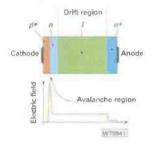


Fig. 1: An example of a typical IMPATT diode.

paper written by Shockley in 1954 where he proposed the use of a p-n junction. A further idea for a slightly different type of structure using a p+/n/i/n+ was proposed by Read in 1958. However, it was not until 1965 that a working diode was made and the first IMPATT oscillations were observed at Bell Labs. Since then a number of different types of structure have been used, but all employ the same basic principle of operation.

Different Structures

A variety of different structures can be used for the IMPATT diode. In general they are variations of a p-n junction often with an intrinsic area in the structure as shown in Fig. 1. The most common form of diode, the Reed diode is shown here for simplicity as it shows the mode of operation particularly well. Other forms are generally variations of a p n junction where avalanche breakdown is made to occur in a high field region.

The typical realisation of the Reed diode is also shown

in Fig. 2. Here it can be seen that the diode is made in a vertical structure with vertical current flow. Typically the n layer is about 1-2mm and the Intrinsic laver is between 3-20mm, although thicknesses of 0.5mm may have to be used for frequencies in excess of 100GHz.

A variety of materials can be used. Silicon and gallium arsenide are the most common, although germanium, indium phosphide, and others have been used.

Diode Operation

The operation of the IMPATT diode is based around the fact that there are two basic areas. The first is called the avalanche or injection region. Here the current carriers (electrons or holes) are generated.

The second area is a drift region. Here the carriers move across a region of the diode taking a certain amount of time. The fact that the carriers take time to cross this region is crucial to the operation of the diode

The IMPATT is operated under reverse bias so that avalanche breakdown occurs in the p-n junction. The electric field at the *p-n* junction, formed by the heavily doped *p* and n regions, is very high. Here a voltage appears across a very narrow gap.

In this circumstance any carriers will be accelerated very quickly. When they collide with the crystal lattice they may free one or more carriers, which in turn may be accelerated and will collide again freeing more carriers.

Avalanche breakdown due to the impact occurs when one carrier frees more than

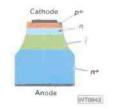


Fig. 2: A vertical IMPATT diode structure.

one other carrier from the lattice. However, for this to occur a certain voltage must be exceeded across the junction. But, this is only the first part of the story

The way in which an IMPATT operates relies on a phenomenon called negative resistance to cause and sustain the oscillation. This effect occurs when an increase in voltage gives a decrease in current. Normally an increase in voltage would give a corresponding increase in current.

The negative resistance effect does not occur at d.c. Instead here it's an a.c. effect that is brought about by phase

differences that are seen at the frequency of operation.

When an a.c. signal is applied the current peaks are found to be 180° out of phase with the voltage, i.e. when the voltage is positive the current is negative. This results from two delays which occur in the device. These are injection delay and a transit time delay as the current carriers migrate or drift across the device.

The summary of the two effects which cause this delay are seen in Fig. 3. As the voltage rises a point is reached where breakdown occurs.

As can be seen from the diagram, Fig. 3, the rate of breakdown does not occur when the voltage peaks. Instead it is delayed. The reason for this is that the generation of carriers results not only from the electric field that's present, but also from the number of carriers that are already present.

After the field passes its peak value the number of carriers continues to grow. This results in the maximum generation of carriers occurring about a quarter of a cycle (90°) after the peak of the voltage waveform. Once the field falls to zero and becomes negative the generation process stops and the current starts to fall.

When the charge carriers have been created they move across the n+ region creating an external current. In Fig. 3 you can see the current takes a finite time to flow across the drift region and it is out of phase with the voltage.

The second delay causes another phase shift of the current of about 90° giving a total delay of about 180°. In other words the voltage and current are out of phase with one another.

The result of the phase difference is that when the correct voltage is applied across the device an oscillation starts and is chiefly dependent upon the delays across the device. In this way the IMPATT diode can be used as a very simple microwave oscillator.

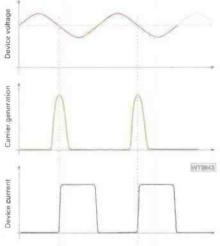


Fig. 3: Examples of IMPATT voltage and curent waveforms.

Application Variety

In view of the high power capability of the IMPATT diode when compared to other microwave generators it's used in a variety of applications from low power radar systems to alarms. Its main drawback is the high level of phase noise which results from the statistical nature of the avalanche process. Nevertheless is still makes an excellent microwave generator for many applications.

PW

VICOMMUNICATIONS

MAIL ORDER: 0181-951 5781/2

London showroom & Mail Order 132 High St. Edgware, Middx HA8 7EL. Tel: 0181-951 5781/2. Fax: 0181-951 5782 Open Mon-Fri 9.30-5.30pm. Sat 9.30-2pm



(or easy to remember number:- "07000 HAYDON"

(NEXT DAY DELIVERY £10 TO MOST AREAS)

W. Midlands showroom

Unit 1, Canal View Ind. Est., Brierley Hill, W. Mids. Showroom now quadrupled in size. Open Mon-Fri 9.30-5pm. Sat 9.30-2pm





MF TRANSCEIVERS



IC-756 The ultimate HF+ 6m transceiver on the market.

ONLY £1495.00



IC-746 The UK's best selling mid-priced HF + 6m transceiver.

£1595.0**U** Buy one this month and get £200 cash-back!



IC-706 MkII

With free DSP. £995.00

Buy one this month and get £100 cash-back!



FT-847

£To low to print



FT-920 HF + 6m transceiver.

ONLY £1299.00 Buy this one and get £100 cash-back.



FT-1000MP

lowest price



TS-870S £1699.95

Alinco DX-70TH.....our price £Phone

VMF/UNF TRANSCEIVERS



TM-G707E

Dual band mobile with detachable head and optional

wide band Rx. £299.00



FT-8100R

£399.00

£Unprintable



FT-290RII

2m all mode. SCOOP PURCHASE £349.95



VX-1R

2m + 70cm transceiver with wide band Rx.

£239.00

+ £20 cash-back



TM-G71E

2m + 70cm transceiver with optional wide band Rx.

£239.00



DJ-G5E

£269.00 + £40 cash-back



£349.00+ £50 cash-back

Hora C408our price £79.95 Standard C5900D.....our price £599.00

RECEIVERS



PCR-1000

Computer receiver. 100kHz-1300MHz (all mode). £349.00.

£Censored



AR7030 plus

ANNIVERSARY SPECIAL With free notch filter & noise blanker &

telescopic antenna.

ONLY £879.00

FRG-100 + PSUour price £429.00



AR3000A

£649.00



The latest all mode innovation in handies. There's too many features to list.

£349.00 (to be confirmed)



AR8000 NEW LOW PRICE

£269.00

Soft case for AR8000 £17.95



MVT-9000

£319.95

Soft case for MVT-9000 £19,99



MVT-7100

£199.00

Soft case for MVT-7100 £19.99

SUPER LOW PRICE SMORTWAVE PORTABLES

SONY SW-100E

Award winning miniature portable SW receiver. Its performance is brilliant for its size. The best shortwave receiver for under £250. RRP £220. SALE PRICE £149.95



SONY SW-55E

Superb quality portable SW receiver with 125 presets. 100Hz step tuning for

shortwave. Includes compact antenna, stereo headphones and carry case. RRP £299.95. SALE PRICE £235.00



ROBERTS R-861

Portable SW receiver with SSB and RDS.

RRP £199.95. OUR PRICE £169.00

MAIL ORDER: 0181-951 5781/2

London showroom & Mail Order 132 High St. Edgware, Middx HA8 7EL. Tel: 0181-951 5781/2. Fax: 0181-951 5782 Open Mon-Fri 9.30-5.30pm. Sat 9.30-2pm



(NEXT DAY DELIVERY £10 TO MOST AREAS)

W. Midlands showroom

Unit 1, Canal View Ind. Est., Brierley Hill, W. Mids.

Showroom now quadrupled in size.
Open Mon-Fri 9.30-5pm. Sat 9.30-2pm





(or easy to remember number:- "07000 HAYDON"

罗佩	56	COUMEARS	P&P	£8.50
1	+ +	NEW LOW PRICES	+ +	

X X NEW LOW FRICES X	A .
TSB-3608 GF 50/144/70, 2.15/6.2/8.4dBi gai	n£59:95
TSB-3315 GF 144/70, 8.5/11dB (5.4m)	£99.95
TSB-3301 GF 144/70,6.5/9dB (3m)	£54.95
TSB-3302 GF 144/70, 4.5/7.2dB (1.7m)	£39.95
TSR-3303 GF 144/70, 3/6dR (1.1m)	629.95

ACCESSORIES P&P £2.00 on the following	
TSA-6001N Duplexer (+Coax) 2/70 (N/N259) £24.9.	5
TSA-6003 Duplexer (Coax) 2/70 (PL/259's)£19.93	ć
CFX-514 Tripleyer (6/2/70) (Coay) £56.9	5

MOBII	LE ANTENNAS £6.50 delivery	
TSM-1612	6/2/70 (2.15/6/8.4dB) 2.1M	£54.9!
DB-7900	144/70 cms, (5/7.6dB) 1.5m	£29.99
DB-770M	144/70 cms, (3/5.5dB) 1m	£24.9
DB-1304	144/70 cms, (2.15 / 3.8dB) .41cms	£19.9
DB-EL2E	144MHz, 1/ths, 4.5dB (1.8m)	£29.9!
DB-285	144MHz, %ths, 3.4dB (1.3m)	£15.95
DI GM	EAMULT / water / last	

	And the first transfer of the state of the s
ACCE	SSORIES P&P £2.50 on the following
	H/Duty Mag Mnt + Coax Top Quality £24.95
MT-3302	H/Duty Hatch/Trunk Mnt. Top Quality £24.95
CF-BPF2	2m band pass filter £49.95
Q-Tek	6m band pass filter£42.95

G-TER ANTENNAS

O-TEK ZL SPECIALS

5ele (boom 45"/9dBd)	£36.95
7ele (boom 60"/11dBd)	£45:95
12ele (boom 126"/13.8dBd)	£69.95
7ele (boom 28"/11dBd)	£24.95
12ele (boom 48"/13.8dBd)	
	7ele (boom 60"/11dBd)

Q-TEK YAGIS FOR 2/4/6m + 70cm

-		
2m	5ele (boom 63"/9dBd)	£36.95
2m	8ele (boom 125"/11dBd)	£46.95
2m	11ele (boom 186"/12.7dBd)	£65:95
2m	5ele crossed (boom 64"/9dBd)	£69.95
2m	8ele crossed (boom 126"/11dBd)	
4nı	3ele (boom 45"/7dBd)	£39.95
4m	5ele (boom 128"/9dBd)	
6m	3ele (boom 72"/7dBd)	
6m	5ele (boom 142"/9dBd)	£69.95
70cm	13ele (boom 76"/12dBd)	
70cm	13ele crossed (boom 83"/12dBd)	

Q-TEK HB9-CV

70cm	HB9CV (boom 12")	£16.95
2mtr	HB9CV (boom 20")	
4mtr	HB9CV (boom 22.5*)	£29.95
6mtr	HB9CV (hoom 32.5")	£36.95
10mtr	HB9CV (boom 52")	£65.95

NEW HF MOBILE WHIPS (PL-259)

Easy to mount HF mobile whips ready to go with PL-259

titting.	
PL-80	80m whip (approx 1.5m long)£21.95
PL-40	40m whip (approx 1.5m long)£19.95
PL-20	20m whip (approx 1.5m long)£19.95
PL-6m	6m whip (approx 1.2m long)£16.95

END FED HALF WAVES

Orounu	plane free	
4m	Length 92" (SO239)	£39.95
6m	Length 126" (SO239)	£49,95
2m	Length 52" (SO239)	£25.95
70cm	Length 26" (N-type)	£20.95

Q-TEK ACCESSORIES

Q-TEK PENETRATOR

_	///////////////////////////////////
*	1.8 - 60MHz HF vertical
*	15 foot high
4	AL APPRIL

* No ATU or ground radials required

SEND SAE FOR LEAFLET ONLY £150.00 delivery £10

O-TEK INTREPID - Half waves



HF single band end fed wire antenna - "requires no ATU". (IkW).

ITP-80	80m version	(40.7m) £69.95	P&P £6
1TP-40	40m version	(20.3m) £59.95	P&P £6
ITP-20	20m version	(10.lm) £49.95	P&P £6
Atso	AVAILABLE IN	OTHER BANDS, PLEASE PHON	NE.

DELUXE G5RV Multi-stranded plastic



coated heavy duty antenna wire. All parts reusable. Stainless steel and galvanised fittings. Full size - 102ft. Only £39.95

Half size 51ft. Only £34.95 Carriage £6.00.

STANDARD G5RV

Full size	102ft£24.00	P&P £6
Half size	51ft£21.00	P&P £6

NEW O-TEK INDUCTORS

80mtr inductors. Add them to your & size G5RV and convert it to a full size. (New length only 69 feet total).£22.95 P&P £2

COPPER ANTENNA WIRE (All 50mt) relies

Enamelled	£9.95	P&P	£5
Hard drawn	£12.00	P&P	£5
Multi-Stranded (Grey PVC)	£8,95	P&P	£5
Extra H/duty (Clear coated)			
Flexweave (H/duty)	£30.00	P&P	€5
Flexweave H/duty (20 mtrs)	£12,00	P&P	£5
Flexweave (PVC coated 20 mtrs)	00,813	P&P	£5

Q-TEK BALUNS

Wound on ferrite rod and encapsulated into a dipole centre with an \$O239 socket. Brass terminals form the balun output and stainless steel screw eyes offer an anchor point for the ends of the antenna. Ratio power

Idu	ing is toon wates.				
1.1	Balun £22.9	5	P&P	£2	
4.1	Balun£22.9	15	P&P	£2	
6.1	Balun £22.9	5	P&P	£2	

O-TEK TRAPS

40 mtrs	Traps£25.00		
80 mtrs	Traps£25.00	P&P	£4
10 mtrs	Traps£25,00	P&P	£4
15 mtrs	Traps £25.00	P&P	€4
20 mtrs	Traps £25.00	P&P	£4

Q-TEK WINCHES SEND SAE FOR SPEC SHEET

DESK MICS & HEADSETS

D-308B BLACK DELUXE



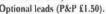
	Of the time to the ter at the	*
A-08	8 pin "Alinco" round	£9.95
K-08	8 pin "Kenwood" round	£9.95
1-08	8 pin "Icom" round	29.95
AM-08	Modular phone "Alinco"	
YM-08	Modular phone "Yaesu"	

U-120 headset

A high quality headset that will fit most hand portable and most HF & VHF/UHF tevrs via optional interface.

£24.95 P&P £3.50

Supplied with two pin molded plugwill fit Alinco/Yaesu/Standard/ADI/ Icom hand helds).



Optional is	eads (F&F L1.50).	
F-3035	8 pin "Standard" round	£16.95
F-303Y	8 pin "Yaesu" round	£16.95
F-303K	8 pin "Kenwood" round	£16.95
F-3031	8 pin "Icom" round	£16.95
F-303YP	Modular "Yaesu" plione	£16.95
F-303KP	Modular "Kenwood" phone	£16.95
E-3031P	Modular "lcom" phone	£16:95

TELESCOPIC MASTS

5 section telescopic mats. Starting at 212" in diameter and finishing with a top section of 114" diameter we offer a 8 metre and a 12 metre version. Each mast is supplied with guy rings and stainless steel pins for locking the sections when erected. The closed height of the 8 metre mast is just 5 feet and the 12 metre version at 10 feet. All sections are extruded aluminium tube with a 16 gauge wall thickness.

8 mtrs £69.95 12 mtrs £99.95

Carriage \$10.00.

Free standing tripod for the above telescopic masts £84.95 P&P£10

GUY WIRE KITS	P&P E6
Standard kits (complete with wire)	£22.95
Heavy duty kits (complete with wire)	£25.95
MAST HEAD PULLEY Easy to fit pulley	with mast
clamp (up to 2")	.50 P&P £1.50

SECTIONAL MASTS Carriage £8.50

4 x 5 foot aluminium sections each swaged at one end.

114" dia	£19.95		
112" dia	£29.95		
134" dia	£36:95		
2" dia	£45:95		

WALL BRACKETS + MAST BASE PLATES

4	mast base plate	rar	2.0
Stand	off£6.95	P&P	€5
9"	Stand off£8.95	P&P	€5
12"	T&K Brackets£12.00	P&P	£
18"	T&K Brackets£18.00	P&P	£
24"	T&K Brackets£20.00	P&P	£

WE WANT SINISS



AMAZING PRICES D. PHONE NOW FIRST CLASS ERVICE, SAVINGS AND SUPPORT.

NISSEI METERS



NISSEI METERS

RS-102	1.8-150MHz (200W)£59.95 p&p £5
RS-402	125-525MHz (200W)£59.95 p&p £5
RS-101	1.8-60MHz (3kW)
RS-502	1.8-525MHz (200W)£99.95 p&p £5
RS-40	144/430MHz Pocket PWR/SWR
	Meter (200W) (SO239)£34.95 p&p £1
RS-ION	As above with N-type£39.95 p&p £1



GARMIN GPS-III

Latest UK version complete with moving map of UK & Europe. £449.00.

OUR PRICE £3	19	.95

	our rines de la la caracteria	
GPS-12	Navigator	£129.95
GPS-12XL	Includes Europe CPD	£209,95
GPS-II	New version	£245.00
Cigar power	lead	£20.00
	ount antenna	

HF ACCESSORIES



P-2512 'M'

25-30 amp power supply with variable volts (3-15). Dual meters (Volts + amps). The UKs best selling power supply. RRP £99.95.

_	_	_
CF	Annroyed	

CE Ap	proved	OUR PRICE 209	.95
-1012	12 amp	PSU	£49.95
000	Dontable	DCII	CHEOR



VECTRONICS VC-300DLP

UK's most popular 300W ATU

with built-in dummy load. t-in dummy load. \$119.95

Special offer.



MFJ-259 HF digital SWR analyser + 1.8-170MHz counter/resistance meter.

ONLY £169.00 P&P 55



SP-350V

Be protected this summer! In-line lightning surge protector.

INTRO PRICE £19.99 P&P EI

COAN CHUTCHEC

ı	CO	AX 5WII CHE5 (P&P £3.00)
ı	CX-401	4 way (SO-239) £49.95
ı	CX-401 'N'	4 way (N TYPE)£54.95
ı	CX-201	2 way (SO-239)£18.95
		2 way (N-type)£24.95

SPECIAL OFFERS

MILITARY SPEC RG-241µ

Same size as RG-213 but centre condutor has 7 stands x 0.7mm which are silver plated. Double screened outer again silver plated. Imp 50Ω cap 96p F/M. Max (DC) 5Kv. Max working volts 1.25Kv (RMS). Att'n @ 150MHz-3.2dB/100ft. Att'n @ 450MHz-5.8dB/100ft.

SPECIAL OFFER £25.00 per 10m. Del £8.00. £225 per 150m. Del £10.00

★ ★ SPECIAL PURCHASE ★ ★ Large entry N-plugs silver plated green para 4 for £10.00 + £1.50 P&P. LIMITED STOCK

SGC PRODUCTS



SGC-230

Superb ATU will work with any HF transceiver. £349.

£980 nn

SALE OU Z	
SGC-2020 HF QRP TCVR	£559.00
SGC power clear (DSP speaker)	
SGC-500 powercube	£949.00
SGC-231 HF + 6m Smartuner	£449.00

CUSHCRAFT PRODUCTS

COD	TOTAL TIMODOG	
R-6000	6-20 meters	£275.00
R-7000	10-40 meters	£329.00
X-7	10, 15, 20 meters 7 ele yagi	£449.00
X-9	10, 15, 20 meters 9 ele yagi	£649.00
A-35	10, 15, 20 meters 3 ele yagi	£329.00



OPTOELECTRONICS PRODUCTS

Tectoyz micro counter TNC-100 Optional antenna	
Opto Cubour price	
Opto Scoutour price	£349.9
R-11 Intercepterour price	
Opto Xplorerour price	£795.0
Opto Lynx computer interface	£129.9
Micro DTMF decoder	£89.9.

SCOOP PURCHASE

O-TEK HF-M5

5 band HF mobile antenna system (with interchanging cable whips). RRP £39.95. Antenna length: 130cm. Longest whip: 100cm. Fitting: * UNF base. Freq cov.: 20-10m (incl WARC). Max power: 200W PEP. (can be used for base by adding 1/4 wave SPECIAL PRICE £29.95. Del £4.50

SPECIAL PURCHASE

M-120 speaker mic Fits most Yaesu/Alinco/Icom/

Standard/ADI handies. With volume control. £12.95, RRP £1.50.



HANDNELD ACCESSORIES



Nissei EP-300T

Over the ear carpiece with lapel mic & PTT. Fits Kenwood, Alinco, Yaesu or Icom. New low price £19.95 P&P£I

This Ear/Mic comes with an "over the ear" earpiece as EP-300

MS-107 Fist microphone to fit Kenwood, Yaesu Icom & Alinco.

£16.95 + £1 P&P

(PLEASE SPECIFY MAKE OF RADIO WHEN ORDERING)



NB-30W 2M FM handheld amplifier 2-5W input. 30W output (for 5W lp). Turn your handheld into a mobile for under £50

RRP £49.95 P&P 52

T-2602

2m/70cm/23cm (2/3/5.5dB) flexible antenna with wideband receive (14" long BNC). **OUR PRICE** £22.95

P&P £I

DB-770H

High gain 2m + 70cm telescopic antenna with wideband receive. OUR PRICE £24.95 P&P £1



belt or attached to the quick release body holster.

£19.95 + P&P EI Waterproof case for handheld ... 13 P&P 00.013



OS-200

Mounts on the air vent grille on a car dashboard to allow easy and safe operation of most handhelds.

£9.95 P&P £2



MA-339

Mobile holder for handhelds

£9.99 + P&P £2

QS-200 Air vent holder......£9,99 P&P £2



OS-300

A fully adjustable desk top stand for use with all handhelds. Fitted coaxial fly (FAI) with BNC & SO239 connectors

OUR PRICE £19.95 P&P £2



EP-300

Deluxe over the ear earpiece.

A Fun To Operate, Highly Versatile, Feature Packed Radio The Icom IC-Q7E.

Richard Newton GORSN tries out the latest in micro hand-helds available on the amateur market and this time it comes from the Icom stables in the form of the IC-Q7E.

"The received audio on the IC-Q7E is really quite impressive"

Power is supplied by two AA cells as there is no provision for external power to be used. he Icom IC-Q7E dual-band handheld is the latest micro hand-held to hit the market. Measuring just 580 x 860 x 270mm it has got to be one of the smallest hand held radios around at the moment. The Q7E appears to be well made, is finished in high impact grey plastic and its rounded edges and ergonomic design give the radio a reassuringly professional feel.

The Q7E is supplied with a belt clip, carry strap and a rather long helical antenna. This antenna looks (and to be frank is) out of keeping with the unit's miniature size. But I have no doubt that Icom have done this to give the customer the best possible all round performance.

Two AA cell batteries are used to power the radio. However, batteries are not included.

The IC-Q7E not only transmits on the 144 and 433MHz Amateur Bands but also has wide-band receive capabilities that include the

f.m. broadcast bands. Using the supplied antenna gives a good all-round performance. But you can purchase smaller antennas designed for more specific uses. For all my tests I used the supplied helical antenna, except when I put the Q7E on my external WX1 antenna.



Controls Simple

The IC-Q7E is very simple in design as most of the controls can be found on the front of the radio.

Switching between memory and v.f.o. is a one-button process and is as easy as recalling the 'call' channel.

Changing the band and

volume control are also 'instant access' and although adjusting the squelch is a two-button operation, this is not a problem with the Q7E as I found the squelch very reliable and I didn't have to adjust it once.

All the controls on the Q7E are multi function, this means that the radio is simple to use, has the minimum of controls but enjoys an impressive range of options should the operator wish to use them. On the whole I think the controls are well set out and functions easy to access.

Repeater Offset

The one problem I did encounter was selecting a repeater offset in v.f.o. mode. This was, to be frank again, laborious.

Firstly, you have to select the Function Menu, once in the function menu you have to rotate the dial until duplex is found. This in turn then has to be set to plus or minus and then you have to 'exit' back to normal operation. Then you can transmit using the repeater offset.

If you then want to return to simplex you have to reverse the whole operation. (The USA version has automatic repeater shift facility). Icom advertise the IC-Q7E as 'Ideal for short range contacts and repeater operation'.

The only way around the repeater shift problem is to store all repeater frequencies

".... it's highly versatile and offers a wide range of features as well as a wide range in frequencies"

and their offsets into memory channels. Once programmed repeater access is simple as a 1750kHz tone-burst can be transmitted by just 'double clicking' the p.t.t.

I was impressed greatly with the IC-Q7E's versatility. The function menu can be 'expanded' to give the operator greater control over advanced features or can be kept simple for those who do not want 'bells and whistles'. One small point which particularly impressed me was the fact that when in Memory mode, if the **Band** key is depressed for approximately two seconds the memory contents are copied to v.f.o.

Formidable Options

Icom have also given their IC-Q7E a formidable range of scanning options. Up to 20 scan ranges can be programmed; these are likely to be needed by some operators as this radio covers frequencies between 30 and 1300MHz.

The receiver can scan its whole range, it can also scan between two programmed frequencies. The IC-Q7 will also scan memories, either memories in bank 0 – 99 or bank 100 – 199 or all 200. Operators can set any memory channel to 'skip' if scanning is not desired.

The last option in the scanning armoury is the Frequency Skip Scan. I thought this option was great!

The frequency skip scan is used in conjunction with band scan or programmed scan, where v.f.o. frequencies are being monitored. You can also set the IC-Q7E to skip unwanted frequencies in the v.f.o. range that would impede good scanning.

For example when I was scanning the airband frequencies the local airport information service kept stopping the scanning. This is a low power looped transmission and as I live near to the airport it stops me scanning the airband. Not so with the Q7E!

To compliment the already impressive range of scanning options the IC-Q7E has a Priority Watch. This checks for signals on a frequency every five seconds while operating on a v.f.o. frequency or while scanning. There are three types of priority watch, all of which can be used with an audible alert.

The three types of priority watch available on the IC-Q7E are: Memory or Call channel watch, Memory Scan watch and VFO Scan Watch. The memory or call channel watch will check a specific memory or the call channel every five seconds while you are monitoring a v.f.o. frequency.

I found the watch facility very

useful, as there are several local amateur chat frequencies in use near to my QTH, some of which more used than others. I was able to monitor the v.h.f. one on the v.f.o. while keeping half an eye on the u.h.f. frequency stored in the memory.

The memory scan watch is also very useful, while monitoring a v.f.o. frequency the IC-Q7E will check each memory in turn every five seconds. If all 200 memories are full and none are set to skip this will

take a long time, however if you configure the radio for this option it could prove very useful indeed.

The final and for me most impressive and useful watch facility was the v.f.o. scan watch. While scanning a v.f.o. range priority watch checks a chosen memory channel every five seconds. This meant that I could enjoy monitoring airband or the 145MHz band while still keeping a watchful eye on the local chat frequency.



Having programmed the IC-Q7E with the repeater frequencies I decided to see how the radio fared on the air.

First I tuned to BBC Radio 2 on the

f.m. broadcast band, the audio was quite simply wonderful. I was extremely

impressed. Tuning through the broadcast band I compared the Q7E with my dedicated a.m./f.m. Hitachi radio in my kitchen. Considering that the Hitachi was manufactured to receive the broadcast bands the IC-Q7E did very well (the Hitachi did have the edge, but not by very much!).

The IC-Q7E is supplied with a rather long helical antenna which is rather out of keeping with this transceiver's miniature size.





"Icom have also given their IC-Q7E a formidable range of scanning options"

The next test I carried out was with the low power continuous loop information transmission from the local airport. This is my 'yard stick' for airband.

The Q7E received the signal with a fair amount of background noise. (This compares very well with a dedicated airband receiver). For general airband use I found the Q7E excellent, even when using the suppled helical whip antenna.

The IC-Q7E puts out 300mW of r.f. power. I found that when using the the helical antenna this was not enough to open the local repeater from my home address. As I live about 6.4km (as the crow flies) away from the repeater site.

However, I had no problem with accessing the repeater when I put the radio on my WX1 antenna. To do this I had to use a BNC to SMA adapter, which can be purchased as an optional extra.

Audio Reports

The received audio on the IC-Q7E is really quite impressive. So, I wondered what reports I would get on the transmitted audio?

I spoke to **Terry G7VJJ** on a 145IMHz simplex frequency. Terry lives quite close to me and gave the Q7E a very favourable

30 - 1309,995MHz

a.m., w.f.m.

report indeed.

"That audio is really good Richard, what radio are you using"?

So, I told Terry about the Q7E, he said, "I didn't think it was your normal one". Thanks Terry!

I then called through the local repeater, GB3SC but got no reply. However, I knew that my brother William G7GMZ

was due to be travelling down to Bournemouth.

Eventually, I met up with William on GB3SC, again using the WX1. William gave me a good report and he also mentioned the transmitted audio, giving it a glowing report.

Next we decided to try a simplex contact, William was still about 11km away from my location but by using the WX1 antenna on the IC-Q7E we managed a simplex

contact. Just goes to show that power is not everything - but a good antenna system is! Alas our enthusiastic QRP contact still failed to draw any more interest and I didn't get any other reports.

Considering the very wide frequency coverage of this little radio I was expecting a few break-through problems when I put it on the WX1.



I had none despite being very close to a nightmarish nest of pagers. This impressed me greatly and the IC-Q7E also offers all the modern bits and pieces such as CTCSS and Tone identification.

Next I spoke to Laurence MOAUY who actually owns a Q7E. He loves his and has great fun while walking around Bournemouth town centre chatting on the local 433MHz repeater, GB3SZ, which is located in the town centre itself.

Due to the limited time I was able to have the Q7E to trial I was not able to

get as many contacts under my belt as I would have liked. Unfortunately I also didn't have the opportunity to monitor the 50MHz band long enough to hear anybody.

The Q7E has a very good receiver and the battery life appears to be excellent. The radio is powered only by battery and there is no facility for external power to be used.

There are several optional extras available for the transceiver. These include a speaker microphone, VOX head set and soft case.

Transmitter

General

Frequency range

Memory channels : Useable temperature range

Frequency stability

Power supply requirements

Current drain (v.h.f.Au.h.f.

Tuning steps

at 3.0V d c.i

Rated Audio

Power saved

Antenna connector

Weight MIC/SP-Connector

Standby

Modulation system: Output power: Spurious emmissions: Maximum frequectry deviation: Variable reactance 350mW typ. (v.h.f.) Less than -40dB ±5kHz

Manufacturer's Specifications

430 - 440MHz

-10°C to +60°C

5. 6.25, 10, 12.5, 15, 20.

-10°C to +60°C (+600m)

cells (negative ground)

440mA/380mA (typical)

4-conductor 3.5mm 2kΩ/8Ω

170mA (typical)

95mA (typical)

38mA (typical)

58 x 85 x27mm

25, 30, 50 & 100kHz

Transmit 144 - 146MHz

Receiver

Recevier system: Intermediate frequency:

Triple conversion superheterodyn 1st 266 7MHZ; 2nd 19.65MHz; 3rd 450kHz

30 - 117.995 MHz 0.32µV

Sensitivity: FM (at 12dB SINAD)

118 - 174.995MHz 0.16µV 175 - 246.995MHz 0.22µV 247 - 329.995MHz 0.4µV 330 - 379.995MHz 0.32µV 380 - 379.995MHz 0.18µV 470 - 749.995MHz 1.0µV 750 - 999.995MHz 0.32µV 1000 - 1199.995MHz 0.79µV 1200 - 1300MHz 0.5µV 0.18µV (144 - 148MHz) 0.22µV (430 - 450MHz) More than 15kHz/6dB

Selectivity f.m./a.m.; Image rejection ratio: Audio output power:

Squelch sensitivity:

Less than 30kHz/-60dB More than 60dB (amateur bands only) 100mW typ_at 10% distortion

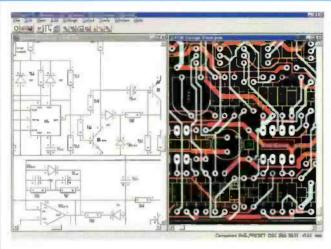
Fun To Operate

The Icom IC-Q7E is good fun to operate, it's highly versatile and offers a wide range of features as well as a wide range in frequencies. In my opinion it would only serve as a main rig to the most dedicated QRP operators. However, I think the Q7E would be a good choice for an all round second radio for use at rallies, field days and a local community. Even considering the low output power of the radio, I think that it represents superb value for money.

My thanks go to Icom UK for the Ioan of the IC-Q7E, which is available from all Icom approved dealers for the recommended price of £215.

New Easy-PC

Professional CAD for Windows 95 and NT



- Produce Complex Designs Faster.
- Revolutionary Time Saving Features Dramatically Improve productivity.
- Track and Component Editing a dream!
- Full links to our Analogue, Digital and Electromagnetic Simulators.
- NO pin, net or layer limits!
- Powerful, high speed Shape based Autorouters available.
- Very Competitive Pricing.

Number One Systems

Ask for demo disc or download working demo from web site

UK/EEC:

Ref: PW, Harding Way, St. Ives, Cambridgeshire, PE17 4WR, United Kingdom

Tel: 01480 461778

Fax: 01480 494042

International: +44 1480 461778/494042

USA:

Ref: PW, 126 Smith Creek Drive, Los Gatos, CA 95030

Tel/Fax: (408) 395-0249

http://www.numberone.com

SERP TREADING



Antenna Rotator AR-300XL

Max load 60kg (with support bearing), 360

deg rotation in approx 65 sec. (cable not supplied). Support bearing optional extra. £49.95 + free P&P (mainland UK only).



SRP-905 Communications Speaker

5 watt 8 ohm filter/mute extension

speaker complete with 3.5mm mono jack. £13.95 + free P&P (mainland UK only).



Syncron SX-144/430

2m/70cm cross needle direct reading SWR/1000W power meter, £39.95 + free



and plug. £19.95 + free P&P (mainland UK only).

Radio shack DX-394 communications receiver – 150kHz to 30MHz base station AM, CW, USB, LSB communications receiver. Features

include clock and timer, signal meter, 100+ memories, RF gain control and direct frequency entry.

A steal at £149.95 + £7 P&P.



Yupiteru MVT-7100 Scanner

Full spec wideband scanner complete with accessories. ERing for this month's special offer

SRP Mini-Mag 2/70

mobile antenna featur-

ing super strength mini-

magnet (only 30m diam-

eter) c/w miniature coax

2m/70cm dual band

SEP Trending, West British Trend South, Textural, Birmingian TVS WE

Opening times: Mon-Sat 9.30am to 5.30pm. We are Kenwood, Yaesu, Icom, & Alinco dealers,

Call Rod (G8SUP), Richard (G60RA) or Mary (M0BMH) on TEL: 0121-460 1581, 0121-457 7788 FAX: 0121-457 9009

20% discount for PW readers on audio and of signal generators



AG2601 audio generator £119 inc VAT & del.

Vann Draper is offering over 20% discount to readers of *Practical Wireless* on both their audio and rf signal generators.

Both units normally sell for £151.58 but for readers of *Practical Wireless* the price is just £119 fully inclusive of VAT and delivery.

The generators are supplied ready to use complete with mains lead, operating manual and a 12 month guarantee.

To order simply post the coupon to:

Vann Draper Electronics Ltd., Unit 5, Premier Works, Canal Street, South Wigston, Leicester LE18 2PL.

Alternatively telephone 0116-277 1400 or Fax 0116-277 3945

or e-mail sales@vanndraper.co.uk

AG2601 audio signal generator specification

Frequency range : 10Hz-1MHz, 5 ranges + variable Frequency accuracy : +/-5% of full scale

Output waveforms : Sine and square

Output impedance : 600ohm

0dB amplitude : >20Vpp no load
-20dB amplitude : >2Vpp no load
-40dB amplitude : >200mVpp no load
Sinewave distortion : <0.05% (500Hz-50kHz)
Size & weight : 150 x 250 x 130mm, 2.5kg
Power requirement : 115/230Vac 50/60Hz

SG4160 rf signal generator specification

Frequency range: 100kHz-150MHz, (450MHz 3rd

harmonic)

Frequency accuracy : +/-5% of full scale
Rf output : 100mV rms no load

Output control : High/low switch & fine adjust Int modulation : 1kHz (AM) 30% approx Ext modulation : 50Hz-20kHz at <1Vrms input

Audio output : 1kHz min 2Vrms
Crystal oscillator : For 1-15MHz crystal
Size & weight : 150 x 250 x 130mm, 2.5kg
Power requirement : 115/230Vac 50/60Hz



SG4160 rf signal generator £119 inc VAT & del.



Vann Draper Electonics Ltd.

the test & measurement specialists www.vanndraper.co.uk

Use	this	coupon	for	vour	order
				,	

Please supply me:

.....AG2601 audio gen(s) at £119.00 inc VAT and delivery

......SG4160 rf signal gen(s) at £119.00 inc VAT and delivery

Name:
Address:

Post code

Tel No:

Total £.....
Cheques payable to Vann Draper Electronics Ltd

or debit my visa, master, access or switch card

Card type:

Card No:

Expiry date: Switch iss no:

Signature:

OVERSEAS READERS CAN STILL OBTAIN THIS DISCOUNT BUT CARRIAGE CHARGES VARY ACCORDING TO COUNTRY. PLEASE TELEPHONE, FAX, E-MAIL OR WRITE TO VANN DRAPER.



elcome to Electronics-in-Action' (Ei-Al, a news and views column where you, as readers, decide the direction. Pose a question and I'll find an answer for you - or if I can't, I'll try and find a person that can. I also hope to publish your electronic tips and tricks and the authors of the ideas I use in any month will get a voucher to 'spend' at our PW Book Store. And in each issue I'll have a look at a few books to suit all levels of knowledge and



Let me get the 'nasty bits' over and done with! With that I mean that I have to make my apologies for the 'clangers' in the June issue of E-i-A. I'll start with Harry Leeming G3LLL, where in the news section of the June issue of E-I-A I made it appear that Harry (of Holding Amateur Electronics) was to stop all work on his retirement.

Harry has asked me to say that, as soon after retirement as possible, and when he has a workshop set up at home, he will start doing repairs again. So, I'm more than happy to oblige and correct the statement, and you can contact Harry (until his proposed retirement) at: 45 Johnstone St, Blackburn, BB2 1EF. Tel: (01254) 59595 on Thursdays to Saturdays only.

My apologies must also go to Conundrum No. 3 winner Colin Hawkins GOCEU to whom I inadvertently gave the callsign GOCEV. My apologies to both of you. Ooops 'SRI OMs', and if I've got that blt wrong as well - it's because I'm still struggling to learn Morse - sorry!

I managed to get both the callsign wrong and mis-spell Walter Farrar G3ESP's name, for which I also offer

ACTION

THE ANSWERS TO CONUNDRUM-3 – REVIEWS – SOME BOOKS TO READ AND ANOTHER CONUNDRUM TO KEEP YOU BUSY

my apologies. I was able to give my apologies in person to Walter, when he and his XYL made a flying visit to the office whilst in the area. Once again the sackcloth and ashes were being worn openly by GITEX!

Help Wanted

J often get requests for help with a variety of projects and information, and I've had an E-mailed plea from Eddie Wheaton G7OMK. Eddie wrote "About four years ago I purchased a 'hands-free' set irom Heatherlite. On checking it over the weekend I found the tone burst was about 3kHz, thus it didn't open any repeaters! Do you, or anyone at PW, know where I can get a circuit diagram of the unit (a Kenwood version)?

Eddie went on to say "I know I could work it out from the components, but I thought I would try the easy way and get the circuit first! The control inside only brings the tone down to about 2kHz so a component must have gone, but which one?" I have to admit Eddie that I have also drawn a blank - can any reader help Eddie with a circuit diagram of the Heatherlite hands free unit for a Kenwood rig?

Sometimes readers ask for information about projects that have

appeared in past issues of PW and very often the projects were by George Rayer G3OGR, During the 1960s and 1970s there were periods when a project from George seemed to be in almost every issue.

It was one of George's radios that was the subject of a letter from John Blaylock, who asked for a reprint of the General

coverage Receiver that appeared in the March and April 1970 issues of PW. Whilst I was looking at the article in the archives, I thought that it was a good introduction to the technicalities of a receiver.

Although the components used are now fairly well out-of-date, the layouts and descriptions and sections are simply lald out. The receiver covered medium wave and up to 30MHz with a.m./c.w. and s.s.b. reception. I think it would make good course material for RAE students and instructors. With a little research, the circuit could be changed from the pnp Germanium transistor, that it used originally, to more modern npn Sillcon devices. Anyone keen to try out the idea?

Another request for advice was from David Clifford, who been given a Datong RF Speech Clipper of about 1981 vintage. He is looking for some information of its method of operating and possibly a circuit diagram of the unit. I was unable to help David - can any reader help him with the information he is looking for?

A letter about his 'CR100 needing completely rewiring' was the start point from Roger Grenville. Roger then went on to mention an article in QEX called 'Synthesizing Vacuum Tubes' and asked if it would be possible to replace the valves in his CR100 with j.f.e.t.s?

Roger's question set me thinking about the possibilities, and the problems that might be experienced with such a scheme, as there are

many similarities between valves and j.f.e.t.s on first glance. Then I remembered the 'Fetron' that was available in the early 1970s (a special report appeared in the May 1973 issue of PW.

The Fetron was a direct pin-for-pin replacement for some types of valve, although only a few small signal amplifier devices appeared. The

Fetron was rapidly overtaken by the rush to put integrated circuits into equipment and its general cost.

As the Ferron is no-longer an

available option for valve replacement I considered Roger's idea as an interesting possibility. I've done some of the work towards an article on valve replacement with semiconductors, but it will have to wait until next time due to space. Iimitations this month.

Signal Generator

Now I'll take a look at a signal generator. One very useful piece of test equipment for anyone interested in radio, is - of course - a signal generator. And I've had the opportunity over the last two months to evaluate the Loadstar SG4160B from Vann Draper Electronics.

The \$G4160B covers, with six ranges, from 100kHz to 150MHz on fundamentals and it gives coverage up to 450MHz on harmonics on the upper range. The six ranges are 100-300kHz, 300-1000kHz, 1-3.2MHz, 3-10MHz, 10-35MHz and the top range of 32-150MHz (plus harmonics 96-450MHz).

The unit offers a basic accuracy of within ±3% of the displayed reading, a two step plus variable



Fig. 1: The Lodestar 4160B signal generator is the subject of a special offer this month in PW (see text).

attenuator, and an a.m. and unmodulated r.f. output. The internal modulating frequency is 1kHz, but the external modulation can be almost any audio frequency at a medium level.

A large semicircular (120mm diameter) dial shown in the front view photograph, Fig. 1, allows reasonably easy frequency setting. However, as the scale is analogue, It can be somewhat difficult resetting to a frequency as previously set. But even expensive signal generators

Kanga's Kit

I've been looking at some of the kits that Dick Pascoe GOBPS, supplies as part of the Kanga range. The kit I've had the chance to build is the Kanga Stockton bidirectional power meter. A bi-directional power meter may be used as an alternative to an s.w.r. meter (though it is not an s.w.r. meter) - as It gives a better indication of the actual 'goings-on' between the transceiver and the coaxial feedline. A bi-directional power meter show the real power flowing in both directions (forward and reverse) along the coaxial cable.

The circuit of the, David Stockton GM4ZNX designed, bi-directional wattmeter is shown in Fig. 2 as published in the May 1996 issue of PW ('A Low Cost Bi-Directional Wattmeter' By Ken Fisher GOLKX). In many respects as the Kanga Kit and the PW project are both based on David's work and they may be viewed as complimentary.



Fig. 2: The circuit of a Stockton bl-directional power meter - as it appeared in the May 1996 *PW*.

with analogue scales can have that difficulty - so, this is understandable.

I found that for best frequency accuracy a digital frequency counter was the best idea. And I found after a period of 'warming-up' (about half an hour) the signal remained quite stable. I also tried the long term, frequency stability at several frequencies on all the bands and found it very good, given the simplicity of the circuit.

The frequency stability of the unit I tried out was within ± 0.05% on all bands and, whilst not up to the standard of modern synthesised signal generators, it was, I thought, more than acceptable. Frequency

KANGA PRODUCTS

Fig. 3: The Kanga kit of parts including the two meters and a variety of resistors to set the maximum measured power.

The Kanga kit itself came in a heat-sealed plastic bag and a separate neutral grey 'painted' aluminium case as shown in Fig. 3. Enclosed in the bag were two edge reading meters, two yellow ferrite rings, two SO239 sockets, two lengths of RG58 coaxial cable, some single strand covered wire. There were insulated stand-offs nuts and bolts and two feedthrough capacitors (which are not needed if It's built as a self contained unit).

The kit also has four 100Ω 1W carbon film resistor to make up the two 50Ω pads. Where the kit varied from the *PW* project was that Kanga supplied a series of resistors to give differing peak power readings on the meters (from 1-100W max). The meters themselves are marked as signal level meters with a 0-30dB scale (so removing the need to have different scales marked depending on the

stability is by far the the more important proviso and the SG4160B performed well In my tests. I set the unit to 10MHz and monitored the output frequency over several hours, and the drift was a little under ± 1kHz in that period.

The output attenuator is rather simplistic in nature, being a rotary potentiometer and two-level matching pad. At the low level setting, the matching pad gives an output impedance of about 70-75 Ω . The output impedance at the high setting of the level switch is around 150-200 Ω .

The coils used in the oscillator circuit are all air-cored and the double tuning capacitor is a sturdy

maximum power).

The kit is suitable for all levels of knowledge, even though the Instructions are a little spartan (contained on three sides of A4). The main requirements are an ability to cut and drill the soft aluminium of the case accurately and, although a layout is given in the instructions (about full size) no dimensions are given for the meter cutouts.



Fig. 4: The layout I adopted for the kit I built up from the Kanga parts.

I marked (on the removable film) the size and oblong shapes needed for the meters. I started the holes with a largish drill and then roughly cut out the holes with a nibbler, before finishing of with a mediumecut flat file. After making sure all the meters and sockets fitted the



Fig. 5: A simple blue colour was sprayed onto the case to finish off the project.

holes, I removed the protective film and keyed the grey surface before spraying it a simple blue colour. The photos in Fig. 4 and 5 show the finished project. In operation it worked well and I found I could get very useable and reasonably accurate readings from h.f. to up into the 144MHz band. I noted though that on the 144MHz band the reverse power readings were higher than they should have been.

The unit failed to work at all well on 430MHz, but there again that was to be expected. All in all a very good projects and kit well worth it and you have a very useful piece of test equipment afterwards. The Stockton Power meter is available as two options, it's just £19.95 without meters or £32.95 with meters and is available from Kanga at Seaview House, Crete Road East, Folkestone, Kent CT18 7EG. Tel/FAX: (01303) 891106, or E-mail sales@kanga.demon.co.uk Home page

http://www.kanga.demon.co.uk



Fig. 6: Inside the SG4160B, the aircored coils and a sturdy tuning capacitor both aid frequency stability.

framed unit (Fig. 6). Both of these design points provide a degree of frequency stability. The mains input socket for the p.s.u. is on a separate panel that 'butts' up against an opening in close fitting box. The box was so close fitting, that I had difficulties taking the unit apart to photograph it!


All-in-all the signal generator is a very good value for money unit from Vann Draper. For more details see page 28 for their exclusive offer to *Practical Wireless* readers, offer this month.

Books

I've been looking at a few books again on your behalf this month and I've found four that I think are very Interesting. In the many years I've been in electronics, one book I always wanted to 'get my hands on'




Practical RF Handbook



Valve Amplifiers



Scroggie's Foundation Of Wireless And Electronics



Practical digital electronics for technicians

All of these books may be obtained from the PW Book Store featured elsewhere in the magazine.

OKS MENTIONED THIS MONTH







ACTION

Conundrum

Finally, this month I turn to the conundrum corner. There were many correct answers to Tex's Conundrum No 3. (the answer was 4950Ω or $4.95k\Omega$ by the way), and first out of the hat as the winner of the PW Bookstore voucher is: Bill Rowley M1BQZ

There were many of you trying for the 'brevity' prize with your answers, usually on a postcard. Just a few of the postcards that stood out were: a 'furry' 1950s Robert's radio from J. Bell, a Heath Cartoon from Walter Farrar G3ESP (I hope I've got them both right this time), and a rather nice reproduction of an oil painting of 'MIss Anna Alma-Tadema 1883' from M. Wright G0VWH.

If you have internet access

A selection of the postcard conundrum answers.

then the answers to all my conundrum questions have been posted on our website http://www.pwpublishing.ltd.uk for down loading. An on that subject, I have to give a great big vote of thanks to Dick Koehl for all his help, as I passed numerous trial '.PDF' files to him for 'cross-platform' evaluation

If anyone would like copies (on disk) of the answer pages (you will need the Adobe PDF Reader on your machine) a formatted disk (IBM or Macintosh) to me at the office, along with a sticky self addressed label is all I need.

New Conundrum

This month's conundrum is fairly simple and it again concerns the Wheatstone bridge circuit shown in Fig. 7. The question is: what are the two reading on the meter M1 (a centre zero movement, the $10k\Omega$ shown

for R3 is its internal resistance) when Rx is a short circuit, and when Rx is open circuit?

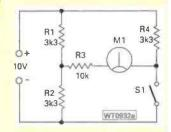


Fig. 7: Tex's conundrum uses the Wheatstone bridge circuit again (see text).

Your answers to me please, at the editorial address (or via E-mail to tex@pwpublishing.ltd.uk) marked 'Tex's Conundrum 4' by Monday 17 August. The first correct answer drawn out of the editorial hat wins a voucher to spend in the PW Bookstore.

was Scroggie's Foundation Of Wireless And Electronics. or more usually just known as 'Scroggie's'.

I was always unable to prise Scroggie's out of the hands of the owners, and had practically given up on ever getting hold of one. Now from Newnes comes the eleventh edition revised and updated by S. W. and R. S. Amos. Published originally in 1936, but updated regularly the latest edition covers all aspects of radio and electronics in 28 chapters and five indices.

Chapters cover topics such as: electricity, capacitance, inductance, alternating current, diodes, tuned circuits, valves, transistors, transmission lines, radiation, detection, amplification at r.f. and audio, the list goes on. Each topic is dealt with in a clear concise manner with many tables and illustrations.

The mathematics used has been kept down to the minimum, being used only where it is necessary for the understanding of any toplc. Without a doubt, this is a very worthy continuation of the "Scroggie" tradition. An excellent book for all levels of knowledge.

RF Handbook

Another book from Newnes is the *Practical RF Handbook* (second Edition) by **Ian Hickman**, who is well known for the quality of his writing on electronic subjects. This 300 page book, that's a little bigger than A5, is packed with information and explanations of such topics as: components (both passive and active), transmission lines, transformers, power amplifiers,

aniennas, attenuators and measurements.

There are 14 chapters and 14 appendices in this book that covers each topics in good detail. There are few pages that do not have accompanying illustrations, and in these cases the explanations themselves are easy to follow.

The information held in each appendix is useful on its own, being a compilation of details on such topics, as filters, coaxial cable, crystals, wire gauges, frequencies and so on. A very good first and intermediate level book, that explains many topics of r.f. design and common usage.

Valves Again

I make no apologies for including a book on valves again in this section, as they are fascinating subjects in their apparent simplicity. Valve Amplifiers by Morgan Jones is aimed squarely at the audiophiles who want to build, or to understand the design ideas used, in valved audio amplifiers.

Broken down into seven chapters and one appendix, the book covers all aspects of designing and building valved audio amplifiers. Chapter one 'Circuit Analysis' is a good treatise about the many aspects of electronic design. The 'Basic Building Blocks' chapter looks at the various type of amplifier and valves and when to apply each type.

After a chapter dealing with components there are chapters about the three areas of an amplifier (pre and power amplifiers and the p.s.u.). An excellent book if you are

Interested in valved amplifiers - or just in valves in general.

Final Book

The final book I shall be looking at In this section of E-I-A, is also from the Newnes stable. Practical digital electronics for technicians by Will Kimber is a book I wish I'd had back in the distant days when I was struggling with my HND in electronics. It is copiously illustrated with diagrams and truth tables, it makes light going of a somewhat logical(I) subject. There are 12 areas in the book

dealing with Logic gates, Combinational logic, Karnough mapping, Logic (i.c.) families, Elipflops as well as multivibrators, counters, and display components. Usefully there are many practical exercises that you can carry out to reinforce the explanations within each section. Logically, it's a book well worth reading for beginners-to intermediate students.

That's all I have space for this month in E-i-

A, see you again in the October issue.

Dealers in Your Area

Let me now turn to the section about dealers, and I have two names for you this month. Firstly, if you have been to the Leicester show any time over the last few years then you have most certainly seem a team of hard working young ladies, usually dressed in

John Higgins of Mainline has sent me another well laid out catalogue of very desirable bits and pieces for radio and electronics and a news release. Mainline are to open (what was originally) the old 'Eley Electronics Component Shop at 102 Beatrice Road, Newfoundpool Leicester by the middle of July. It's a shop to look out for if you're in the area. For more information contact Mainline at: PO Box 23, Leicester LE2 9SH. Tel: 0116-277 7648, or FAX: 0116-247 7551. You could visit their website at: http://www.mainlinegroup.co.uk

red, working behind the Mainline Electronics stand.

As I'm mentioning the world-wide-web, just a quick mention this month, of a site I found in one of my 'Web-trawls' for information about some older semiconductors. One of the addresses I found was Mushroom Components at http://www.mushroom.co.uk who deal in old or obsolete semiconductors. Their 'real' address is Unit 3 Bradfield Road, Finedon Road Industrial Estate, Wellingborough, Northants NN8 4HB. Tel: +44 (0)1933 275345.

If you're an avid reader of the UK's

Only independent Amateur Radio

magazine you might like to

Consider taking out a subscription.

Taking out a **Subscription** to your favourite radio magazine not only **Saves** you **money** but ensures you don't **miss** a single issue and you also get the extra **benefits** of:

Seeing your copy **before** it gets to the Newsagents!



Ensuring that you're right-up-to-date with all the latest

news and reviews!



Making sure you don't miss out on the best Amateur Radio

features in print!




Having PW delivered direct to your door every month!



Protecting yourself against cover price rises during your

subscription period!





So, what are you waiting for? Don't delay, make sure you
don't miss out on your radio
reading - Order your
subscription today!

Subscription today!

Subscription today!

Subscription today!

Subscription today!

N

To order your subscription please use the Order form on page 82 of this issue or call the Credit Card Hotline on (01202) 659930 and quote Subs 8.

5-R

he two kits I've assembled for PW this time are from Ten-Tec, a company famed for the h.f. transceivers so beloved of QRPers. Ten-Tec have their factory in Dolly Parton Driveway, Sevierville, Tennessee, in the good ole' US of A. That must rank as one of the more interesting addresses for an electronic kit maker! In Britain the company's kits are marketed by Adur Communications based in West Sussex.

As it's the more unusual of the two kits -I'll start of by describing the RF Ground Counterpoise 1251 project. What's that? you may ask - and to find out I suggest you read on!

Artificial Ground

Ten-Tec describe their r.f. counterpoise kit as the most compact and economical approach to 'Artificial Ground' technology, and claim that it will perform "useful functions in apartment, condo, or travel situations".

Still baffled? Then think of the counterpoise as a box full of inductance and capacitance to attach between the ground side of the radio's antenna connection and a short length of counterpoise in situations where it isn't possible to have a full length counterpoise. That's what it does!

In a more ideal situation the radiating section of an antenna will be operating against ground or a counterpoise. And while it's often possible to string up a long radiating wire at temporary operating places such as those encountered on holiday, often there isn't a suitable ground connection available, or room to install a counterpoise.

With the Ten-Tec counterpoise it's possible to make the radio think that there's a lot more counterpoise system out there than there really is.

However.....it doesn't enhance a poor antenna's performance, which is why Ten-Tec say that it isn't a substitute for proper radials or a good ground connection.

What the Ten-Tec counterpoise will


do is provide a route for earth currents that means a suitable load is presented to the transmitter. But enough of the technicalities for now, I'll tell you how it performed later.

Read The Manual

Of course, being a good constructor you read the manual first as it really is a good idea, and the manuals are very readable documents full of useful Information. When it comes to writing instruction manuals the Americans always do a good job.

The breakdown of the instructions and the language make it easy for the novice kit builder to follow without seeming to talk down to the more experienced constructor. The instructions take the builder step-by-step through construction and operation...all helped along by lots of advice.

Clive Hardy G4SLU - well known for his kit building and homebrewing on behalf of PW - takes a look at the newlyintroduced Ten-Tec RF Ground Counterpoise & SWR/RF Wattmeter





There are several very neatly drawn diagrams, with helpful guidance for building and operating the equipment. However, I had to refer to the circuit diagram to be totally sure of what wire to connect to what around the inductor in the counterpoise.

The only bits of information I thought were lacking also related to the counterpoise. One of these was the frequencies it is intended to cover. The other was some idea of the maximum level of transmitter power that the counterpoise could cope with.

Something else that I did like was the drawing of components inside the front cover, and the nice little snippets of information to aid in component recognition on the back cover. Everything was presented in tidy, well written, easy-to-follow manuals. (At least nine out of ten here Ten-Tec).

Very Professional

Having read the manual it's time to unpack the bits and pieces and the first impression I got was of very professional kits. The black metal cases, which are the same size and style for both kits, are robust and the white screen printing on the front panels is very tidy.

For each kit the whole unit is in a vacuum sealed wrapping and all the internal components are neatly packaged in resealable clear plastic bags. And apart from solder, tools, and glue, everything else is provided.

Counterpoise Firs

I decided to build the counterpoise kit first. In this project there's one toroidal inductor, with a 'wiper' in contact with the outside of the winding, and this 'shorts out' unwanted turns and so varies the inductance used.

Seven fixed capacitors are individually selected by a rotary switch. The capacitor and inductor are connected in series between the transmitter ground and whatever length of wire counterpoise can be attached.

The first and major construction task is to wind the inductor. Ten-Tec apologise for putting the builder through the effort, but do explain that it's the only way!

But winding the inductor really isn't that difficult. The wire fits in grooves in a neatly

".... these kits are very well made and present no problems in building"

around the toroid).



Fig. 1: First you start with your bits....

feels themselves to be a 'dab hand' with a soldering iron, pliers, and a small screwdriver.

Apart from having to find two different sizes of Allen key to tighten the grub screws in the control knobs everything went without a hitch. (I would have preferred those grub screws to have simple slots so that they could be tightened with an ordinary screwdriver).

The only very slight modification I made to the kit was to put a couple of strips of double sided foam fixing behind the meter. This provided a cushion to hold it firmly in place against the outer casing.

When completed I think the counterpoise has the appearance and the weight to suggest that it will easily withstand the rigours of being abused by your average Radio Amateur!

Three Controls

When assembled the counterpoise has three rotary controls. One to adjust the inductance, one to select the required capacitor, and another to adjust the sensitivity of the tuning

meter.

The meter indicates the relative success of any efforts to arrive at the right mix of inductance and capacitance for the situation at hand. The

greater the meter reading...the greater the success.

moulded plastic cover over the toroid. (The grooves keep the wire in the right place

Because the wire used on the inductor is non-insulated (because of the rotary 'wiper' type slector control) the turns can't be allowed to touch. There are suggestions about using your feet, pliers, or a friend to keep the wire tight when it's being wound. I managed alone with my bare hands, but you do need the ability to pull the wire straight.


The rest of the construction is pretty straightforward. Completing the project should be within the abilities of anyone who

The SWR/RF Waltmeter

All my complimentary comments about the manual and kit quality referring to the counterpoise also apply to the s.w.r. bridge project. Additionally, in the case of the s.w.r./wattmeter 1202 kit the manual has an additional one sided A4 sheet printed with extra advice about building.

The points covered are some things that have been learned since the manual was

Practical Wireless, August 1998.



printed. Nothing major, more like further hints and tips. The next edition will no doubt incorporate those items.

Much the same general comments apply to this kit as to the counterpoise. Everything went according to plan yet again. The only item worth watching slightly is the hook-up wire between the two p.c.b. sub-units.

The wire is tinned multicore so it behaves mechanically in a similar way to single core. This means that if the wire is moved about a bit too much during construction and soldered to a p.c.b. there's a risk of it breaking off close to the p.c.b. That said, it's probably easier to use than ordinary multicore with the possibility of stray strands causing problems.

Incidentally, the bridge shares the counterpoise's case design. And it looks just as good.

Independent Circuits

The s.w.r. bridge/wattmeter has two independent circuits, one for h.f., the other for v.h.f. Both can be connected at the same time, although only one can be read at a time.

In use the r.f. through the unit is coupled to the detector circuit by striplines at v.h.f., and transformer coupling at h.f. The detected and rectified r.f. voltage is amplified by opamps to sufficiently high levels to drive the indicating meter to the required full deflection at quite low transmitter powers. (Ten-Tec claim sensitivity down to 2W on 1.8MHz).

Power to drive the op-amps can either be supplied by an internal 9V battery, or an external 9-15V supply. Either option can be selected with a front panel switch. Just as I found with the counterpoise project, the s.w.r. bridge/wattmeter was a pleasure to build. Practical Wireless, August 1998

Rest Test

Obviously one of the best ways to test the kits is in a real operating situation. And as the counterpoise is specifically intended for use at temporary locations I did my best to set one up.

For an antenna I used 30 something metres of wire antenna strung out from my living room window across my garden. About six metres of wire was connected to the counterpoise and thrown across the floor of the room. But Instead of using a transmitter I used an MFJ Antenna Analyser to check the performance of the counterpoise.

What Ten-Tec suggest is that you experiment with the wire lengths connected to the counterpoise to help it create a match to the transmitter. However, I used the wires that I had set up and found that it was quite easy to bring that antenna system into resonance with a v.s.w.r. well below 2:1 on some h.f. bands.

A few bands proved totally stubborn, although on all bands some impact on resonance was made by the counterpoise. I did try connecting the counterpoise wire to a heating radiator for some extra ground, but that proved unsuccessful.

So, rather than juggle with changing the lengths of the wire attached to the counterpoise I opted to use the counterpoise in conjunction with a PI -match a.t.u. connected to the antenna wire. Using that in conjunction with the counterpoise I managed to obtain an acceptable v.s.w.r. on all bands except 1.8MHz. But that was probably more to do with my short (for Top Band anyway!) wire antenna rather than any failings of the counterpoise.

Of course, the more artificial antenna connected to a transmitter rather than wire slung into the air, the less of the signal from

".... go on build one ... or both ..."



Fig. 2: And then you end up with your finished kits.....(the 'Artificial Ground' & Counterpoise).



Fig. 3: The complete SWR/Wattmeter project.

Make sure you
buy next
month's PW as
we'll be giving
you the chance to
win the RF
Ground
Counterpoise &
SWR/RF
Wattmeter kits
as built and
tested by Clive
G4SLU!

DON'T
MISS IT!

the transmitter that will be pushed into the 'ether'. As Ten-Tec say, this isn't for use at permanent installations where greater antenna efficiency should be achieved a better antenna. It's for use in temporary locations to make a relatively useless antenna into something that can be used to advantage.

Maximum Reading

To adjust the counterpoise to its best setting all that's needed is to obtain the maximum possible reading on the front panel meter. Using the counterpoise in conjunction with the s.w.r. bridge it proved remarkably easy to match the antenna system to the transmitter.

Having proved to myself that it was possible to match the antenna system I connected an h.f. radio with a 10W transmitter, and used the Ten-Tec s.w.r. bridge to monitor the match between transmitter and antenna system.

The s.w.r. bridge performed exactly as expected. The extra power through the counterpoise was enough to drive the meter. At this point I discovered the connections to the meter had to be reversed. However, I had wired it according to the circuit diagram, so perhaps the meter in the kit was from a different batch from the one used in the original design?

Wired correctly the meter gave a clear unambiguous indication that the counterpoise was doing its job. As its meter reading went up, the relative s.w.r. reading went down.

Power Measurement

Now it's time to take a look at setting up for power measurement - and this is about the only point where I think the wattmeter falls down. I'm not criticising the performance mind you...but the equipment needed to adjust the power readings.

To get it set accurately the unit has to be compared with previously calibrated equipment and adjusted accordingly. Some people may find it difficult to access such equipment and as I think the unit is far more use as a s.w.r. bridge anyway, I wouldn't have lost much sleep if I hadn't calibrated it.

Instead, I did some approximate calibration using transmitters whose power output I was pretty sure of, and then did a more accurate calibration later.

Well Made

As you'll have already realised, I think these kits are well made and that they'll present no problems in building. The resultant boxes of tricks look excellent and do what the manufacturer claim.

The s.w.r./r.f. wattmeter is useful in any shack. The counterpoise is useful for anyone who operates away from their main station. On its own the counterpoise won't tune a dodgy temporary antenna set up, but used with a good a.t.u it will make a significant contribution to matching it to the transmitter.

The cost for the kits is £49.95 each plus £5 P&P (Adur aplogise for the high postage costs but stress that it is because of the weight of the steel cabinets). For both items this seems to be pretty good value for money. My advice is go on, build one...or both, you won't regret the decision!

My thanks go to Phil Godbold G4UDU of Adur Communications, Belmont Buildings, The Street, Bramber, Steyning, West Sussex BN44 3WE. Tel: (01903) 879526 for supplying the kits for review. In addition to supplying Ten-Tec kits Adur offer a repair service for complete project kits in the range.



For full details of the Ten-Tec kit range check out http://www.prestel.co.uk/adurcomms

Complete Projects

...America's Best!

T-Kit Modules

2m and 6m FM mobile transceivers.

40m, 30m and 20m QRP CW transceivers, short wave receivers, 20m - 6m, 2m - 6m, 10m - 2m all-mode transverters, SWR bridge and RF wattmeter, RF ground counterpoise, transmatch tuning bridge, electronic keyer smart squelch, universal BFO, active antenna, receive convertor, speech processor.

PLUS! Repair service for all Ten-Tec kits

Adur Communications

Tel: (01903) 879526

ttkits@adurcomms.prestel.co.uk

Belmont Buildings, The Street, Bramber, West Sussex BN44 3WE

Products from our range designed to increase your range ...

Our superb Alpha Power amplifiers need no introduction! With an easy 1.5kW out, these loaf along at the UK limit. See Feb '97 RadCom review by Peter Hart for an independent verification of their quality. We reproduce his verdict on the 91b manual-tuning amplifier (£2,199 currently – but must increase



after the next shipment) "An excellent amplifier in all respects", and he called the no-tune 87A (£5.295) "The Rolls-Royce of all amplifiers". As the 87A interfaces with all brands of HF radio (unlike other "no-tune" amplifiers), you can change your radio to any make without losing amplifier compatibility.

Antennas? We have a huge choice of both HF and VHF antennas, from HyGain, Cushcraft, KLM, M-squared, Force 12, Eagle Antennas and GemQuad. In stock now, the amazing C-4SXL (£829) from Force 12. This antenna implements 40-20-15-10 yagis on one 24ft boom and weighs only 48lbs.

For those who would like to have a super signal on 20 through 10m, including the 17 and 12m bands, the GemQuad is an excellent choice. For only £380, the all-band version of the Gem takes a lot of beating for its low windload and weight compared with other quads. We have *lots* of others, and as we list everything from 70cm verticals to a 4 ele 80m yagi, we have something for you!

Rotators? Rotators 'r us! Call us for the latest and best.

Specials? We have good stocks of baluns, cable, wire, tribander stacking units, "four-square" vertical phasing systems and (nice one this) an antenna switch that can be driven by any "band data output" Yaesu or Icom transceiver, or from your PC LPT port (with appropriate software) to change up to six antennas automatically, triggered by a band change on the radio.

Eagle Antennas - now available again!

We are pleased to announce that manufacture of these excellent VHF yagis has recommenced. 6m, 4m, 2m and 70cm models are available. The six and four metre range are proving very popular and prices are shown below. Please call for 2m/70cm pricing.

Model	Band	Eles .	Boom	Gain dBd	£
6m-3dx	50MHz	3	2.3m	7.0	79.00
6m-4dx	50MHz	4	3.6m	8.0	99.00
6m-5dx	50MHz	5	5.2m	9.0	125.00
6m-6dx	50MHz	6	6.9m	10.3	180.00
4m-3dx	70MHz	3	1.7m	7.0	79.00
4m-5dx	70MHz	5	3.7m	8.0	105.00
4m-6dx	70MHz	6	4.96m	10.3	120.00
4m-8dx	70MHz	8	8.5m	12.2	180.00

GAP verticals-see the glowing review in July PW!

The reviewer bought the TITAN after reviewing it he thought it was so good. TITAN's need no radials, work all bands 80 through 10, (and 6 and 2 metres see the review!). The TITAN is only 25ft tall and needs no buried earthing system. At only £299 - super value!

From T E Systems we present a series of the highest-quality VHF/UHF amplifiers. All have GaAsFET preamp, with RF VOX, or PTT switching. What is more - the output specified is what you get, Here is just some of T E's range.

Band	Pin	P Out	£	Band	P In	P Out	£
6m	10	170	319	2m	25	350	509
6m	10	375	499	2m	80	350	459
6m	25	375	459	70cm	10	100	359
2m	2	150	319	70cm	10	185	569
2m	10	200	329	70cm	25	185	529

Vine Antenna Products, The Vine, Llandrinio, Powys SY22 6SH. Tel: (01691) 831111 Fax: (01691) 831386. E-mail: ron@gw3ydx.demon.co.uk Opening hours 0900-2200, Mon-Sat. Callers by appointment please.



TICOMM 200

★ FINANCE AVAILABLE ★ LARGE SHOWROOM * BEST PRICES



$YAESU \star YAESU \star YAESU$

Choice of the top DXer's

FINANCE AVAILABLE

FOR A FINANCE EXAMPLE, PLEASE SEE OPPOSITE PAGE


FINANCE AVAILABLE



YAESU FT-1000MP DC

Yaesu's flagship 1.8 - 30MHz 100W all mode. EDSP filter, auto ATU. Collin's filters. The ultimate HF transceiver.

OUR PRICE £2199:00 or 36 mths @ £71.82



The one we've all been waiting for! We expect our first shipment anytime now. Deposits

are now being taken! CALL US NOW FOR OUR BEST PRICE. or 36 mths @ £45.56





YAESU FT-920

Despite competition from Icom & Kenwood, the 920 clearly remains our most popular transceiver ever sold, Full HF + 6m coverage. Now supplied with AM & FM. OUR PRICE £1299.00

or 36 mths @ £42.43

YAESU FT-900AT

We are now able to offer this semi-mobile tranceiver at the lowest price ever. Full HF all mode coverage. Auto ATU as standard.



OUR PRICE £799:00 or 36 mths @ £26.10



YAESU FT-840

Yaesu's entry model HF transceiver. General coverage receiver. Full 100W output. Great value for money and fabulous performance for its price.

OUR SPECIAL PRICE £649.00 or 36 inths @ £21.20

YAESU FT-8100

This great value for money dual band mobile transceiver features detachable front panel, 50W on 2m, 35W on 70cms, wide band receive & easy to read display.

OUR PRICE £399:00 or 36 mths @ £13.03



WE NOW OFFER **FINANCING**

10% deposit on most of our selection of

NEW OR USED EQUIPMENT

Take up to 36 months to pay

"ALL MAKES"

YAESU VX-1R

What a superb dual band handheld transceiver and scanner. All in one complete package. Alpha numeric display, CTCSS, dual watch & 16 hours receive compatability,
OUR PRICE £239:00

or 36 mths @ £7.81

ICOM



CHARGE CARDS ACCEPTED

APR 19.9%



ICOM IC-746

Latest HF + 6 + 2mtr transceiver. Extremely high spec and great value for money at £1395.00 or 36 mths @ £45.56,



ICOM IC-756

Now available at a greatly reduced price. This transceiver offers the very best value for money. Not discontinued. OUR SPECIAL PRICE £1399.00

or 36 mths @ £45.70.



ICOM IC-706 DSP

into such a small transceiver? DSP now fitted as standard. HF +

6 + 2mtrs. OUR PRICE £925.00 or 36 mths @ £30.21.



ICOM IC-207H

Dual band transceiver. Detachable-front panel. 50W on 2mtrs & 35W on 70cms. Super wide band receiver with AM

OUR PRICE £299.00 or 36 mths & £9.77.



SALES HOTLINE 01480 406770

 \star USED EQUIPMENT ALWAYS WANTED **★ GUARANTEED TOP PRICES PAID**





ALINCO DX-70T (H) HF + 6, 100W CTCSS & CW

PHONE FOR SUPER LOW PRICE

or 36 mths @ £24,52,

DR-M06T	20W, 6mtr	£249.00
	6mtr	
DR-150	2mtr, 50W	
DD COS	Don't hand	C200 A







Interesting HF transceiver. Great Alinco value Great Alinco quality.
OUR PRICE £659:00 or 36 mths @ £21.52.



ALINCO DR-610 Twin band high power ... £499-60



ALINCO DJ-G5 EY Brilliant value for money. Dual band transceiver. Wide band Rx. PHONE FOR OUR LOW

PRICE or \$6 mths @ £7.35.

EDX-1	HF ATU	£159.0
EDX-2	Auto HF ATU.	
DF-191	2mtr hand-held	d£169.0
DR-430	70cms, 35W	£259.00

PRICES DO

NOT INCLUDE

P&P

ALL PRICES INCLUDE VAT



IRC NRD-545DSP Orders being taken now! PHONE FOR OUR **SPECIAL PRICE**

AOR AR7030 CASH PRICE £679.00

£22.18

£37.85

AOR AR8000 **CASH** PRICE £269.00 of 36 miles @ £8.79

AOR AR5000 CASH **PRICE** £1159.00 or 36 mths @



RECEIVERS

FINANCE EXAMPLE All examples do not include PPP. Payment Protection Plan is available upon request. 36

months @

£9.44

WRITTEN QUOTATIONS AVAILABLE UPON REQUEST

WE HAVE AN EXTENSIVE RANGE OF NEW AND

PREVIOUSLY OWNED EQUIPMENT.

FOR THE MOST ACCURATE AND UP-TO-DATE

LIST, PLEASE VISIT OUR WEBSITE AT:

http//www.multicomm2000.com

MOST OF OUR USED EQUIPMENT CARRIES A

FULL 12 MONTH WARRANTY



DRAKE SW-2 **OUR PRICE £429.00** or 36 mths @ £14.01

deposit

£29.00

Cash

price

£289.00



ICOM IC-R8500 Professional quality, all mode receiver. 0.1 - 2GHz. **OUR PRICE £1269.00**

or 36 mths @ £41.45

Total

credit

£368.84

APR

19.9%

BEARCAT 9000XLT Fantastic value for money, AM/FM switchable. **OUR SPECIAL PRICE** £229.00 or 36 mths @ £7.48

AOR AR3000A



CASH PRICE £689.00 or 36 mths @ £22.50

ALINCO DIX10 **CASH** PRICE £259.00 or 36 mths @ £8.46

YAESU FRG-100 **CASH**



PRICE £429.00

or 36 mths @ £14.01

FAX: 01480 356192

E-mail: sales@multicomm2000.com Website: http://www.multicomm2000.com

UNIT 3, 86 CAMBRIDGE STREET, ST. NEOTS, CAMBS PE19 1PJ


This month the PW **Editorial team** have selected a number of books associated with testing and testequipment. This aspect of the radio hobby is often overlooked by many enthusiasts so armed with a good book, a test-meter and an oscilloscope that faulty item of equipment can work again if you put your mind to it!

Book **PROFILES**

How To Use Oscilloscopes **And Other** Test Equipment

Robert Penfold is a prolific writer and has many titles in the Babani 'stables'. This book deals mainly with the use oscilloscope and if you are considering buying one (you'd be very wise if you did!) this slim paperback will introduce you to it in an informal, informative and well-illustrated way. Ideal for the beginner in oscillography.


Recommended first book on oscilloscopes.



practical circuits and drawings). Chapters include vertical amplifiers, probes, trigger circuits, timebase generators, power supplies, cathode ray tubes, measurements, storage tubes and

Hands On Guide Oscilloscopes

This book provides an excellent 'followon' to the Babani publication. With chapters on the various stages of the oscilloscope, how they work and what they do it provides a higher level of 'in depth' descriptions on the ubiquitous scope, and how to use it (with



sampling 'scopes, choosing an instrument, first time operation, calibration. In fact this book can really be considered as an oscilloscope owner's manual, Highly Recommended.

Getting The Most From Your Multimeter

The PW team have recommended this book on previous occasions to readers. We don't hesitate to do it again because like many relatively simple

Most From Your

Multimeter

Andia and acoustics

Circuits and projects

Date and reference

Test equipmen

instruments multi-► Getting The meter's capabilities are often overlooked by many owners. There's much more they can do other than continuity testing you know!

The author, Robert Penfold discusses how you can choose a meter and the advantages and disadvantages of analogue and digital types, and then leads you through the many tests for individual components and items of equipment. If you're keen to learn more by using your meter - this is the book for you.

Ideal for the beginner this book should be sold with every new

form in this issue or telephone Michael or Shelagh on [01202] 659930.

multimeter. Highly recommended beginner's book.

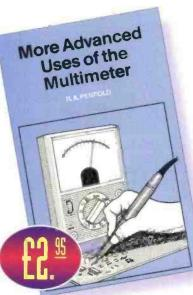
More Advanced Uses of the Multimeter

As the title suggests this book takes the reader past the beginner's stage and on to the higher levels including the testing of digital circuitry (including integrated circuits). There's also a chapter which describes how you can extend vour multimeter's usefulness by external extensions (r.f. probe, etc). A useful followon to Robert Penfold's beginner's book.

Test Equipment For The Radio Amateur

This RSGB book is one of their 'hidden jewels'. It's hidden and not so well known as other publications perhaps because the building, designing and use of test equipment is often mistakenly thought to be beyond the average Radio Amateur.

Clive Smith
G4FZH introduces
the reader to his
eminently practical
book with a short
introduction before
launching immediately
into a wealth of
projects ranging from
simple wavemeters to



direct reading capacity meters, signal sources and attenuators and r.f. and antenna measurements Primarily this is a thoroughly 'practical' book with enough ideas and projects for you to build a complete testequipment workshop but it's also a good reference work. It's worthwhile having for the section on wavemeters and analysers alone. Highly recommended - a thoroughly practical publication.



How To Test (Almost) Anything Electronic 3rd Edition

This American

book will prove useful both as an occasional reference (when something goes wrong) or as an educational source for readers wishing to extend their 'I can repair it' knowledge on a extremely varied range of equipment and components. Although not written in the same 'chatty' and

'chatty' and
'conversational style as
the famous 'Smithy's
Workshop' from the
long closed Radio
Constructor magazine the approach and
writing style brought
back memories to at
least one of the PW
editorial team!
Fault-finding flow-

Fault-finding flow-charts and information on using multimeters and oscilloscopes are provided and it can honestly be said that the coverage of this book will be far wider than needed by the average radio enthusiast.

Very readable, informative and in 'bite size' chunks this book will prove very helpful on your bookshelf.

Recommended reference and informative reading source.





e Amati Network



FOR THE LARGEST SELECTION OF NEW & **USED EQUIPMENT IN EUROPE**

Call now

FAX: 0181 - 566 1207

CUSTOMER CARE: 0181 - 566 0 566

WEB SITE: MLandS.co.uk

E-MAIL: sales@MLandS. co.uk

FINANCE EXAMPLE

All examples do not include P&P.

Cash	10%	36	Total	APR
Price	Deposit	Months@	Credit	
£289.00	£29.00	£9.44	£368.84	19.9%

Written quotations available on request

YAESU VX-1R

Because the VX-1R is the smallest Handie in the world, we know that you will take this postage stamp radio with you when you wouldn't bother with the others! One Watt out on 2m & 70cm, wide band RX 0.5-1.7MHz AM & 76-QQQMH7 FMAX/RFM

RRP £269 ML Price Emake your eyes water! CALL



Standard C510

One of the nicest (and certainly easiest) twin banders on the market. If you are looking for a 'halfway house' between the Yaesu VX-1R and a FT-50/THG-71E then have a closer look at the new C510 from Standard Clear large digital display extended receive and more

RRP £249 ML Price £199.95

IC-821H The IC-821H has

proved to be the best performance 2/70 Base Station money can buy, Whilst

the new breed of 'Super-Rigs' offer every frequency from DC to blue light, they obviously compromise on performance somewhere. The IC-821H has been specifically designed for users who want the best on two bands -144MHz and 432MHz. If you are serious about VHF operation then the IC-821H is for you

RRP £1595 ML Price: £1295 or £14.99 Deposit & 54 x £35 p.m.



ALINCO DRM-06

STANDARD C156

C156 with the rest of the

why people choose this one every

RRP £149.95 ML Price £129.95

'budget' handles and you can see

Compare the quality of the new Standard

The only 6m FM 20W transceiver available

on the market. No frills, simple in operation & which is all you need to get on Six Metre simplex or through the ever-growing array of repeaters.



Available now! Only £239



STANDARD C5900 Still the only Triple Band mobile on the market with all three bands fitted as standard! 2m. 6m & 70cm with the power

output to match. Superb engineering with remote head capability.

RRP £799 ML Price £599 or £16.99 deposit & 29 x £25 p/m

ICOM IC-207

A very compact Twin Band mobile that



works well in the car or the shack Remote Head (surprise surprise) Loadsa power on both bands!

Hrriel

RRP £389 ML Price £339 or £34.15 deposit & 12 x £28 p/m



KENWOOD TMG-707

Dual Band 2/70 Mobile Fantastic display. Nice en Easy to use in the car. 180 memories and Remote



RRP £349 ML Price £329 or £24.15 deposit & 12 x £28 p/m

product

ICOM IC-T8E FREE FINANCE on this

The only TRIPLE BAND 2/6/70 Handle on the market. Fortunately it's brilliant.

RRP £349 or £49 deposit & 12 x £25 p/m ZERO FINANCE CHARGES



YAESU FT-8100

A full Dual Bander (i.e. you can receive two bands at once), Remote, 50W on 2m * 35W on 70cm. One of the best in the RX division tool

RRP £449 ML Price £399 or ZERO DEPOSIT! & 18 x £25 p/m



140-142 NORTHFIELD AVENUE, EALING, LONDON

eur Radio Callnow L Chart 0181-566 1120 HF Top Ten

YAESU FT-847GX

Calling all
Earthlings.
We've developed
a Transceiver that
does everything accept



make your British cup of tea. We think that the radio will be so much fun you'll probably forget about drinking anyway, HF + 6m + 4m + 2m + 70cm

RRP £1699 ML Price £1599 or £35.86 deposit & 60 x £40 p/m



ICOM IC-746

We like this one.
Huge display,
brilliant DSP and 100
Watts on HF + 6m + 2m.



We've also crammed in an auto ATU to save you twiddling your fingers more than usual.

RRP £1695 ML Price £1595 or £31.86 deposit & 60 x £40 p/m



FT-1000MP/AC

Yaesu's best selling HF Transceiver since the FT-101ZD. The ultimate R.F. performer now available on Interest Free.



RRP £2499 ML Price £2199 or £183 deposit & 18 x £112 p/m ZERO FINANCE CHARGES.



FT-920AF

If it's good enough for the Spratty Island Dxpedition it's good



enough for you. Excellent value HF + 6m at 100 Watts. Now fitted with AM/FM options.

RRP £1499 ML Price £1299 or £18.99 deposit & 54 x £35 p/m



IC-706mk11 DSP

Attention anyone
out there that does not
understand that this little
box REALLY IS an HF. Six



Metre & 2 Metre wireless. We won't mention the DSP, wide band FM and extended receive coverage and optional SSB and CW narrow filters. Still doesn't make Tea.

RRP £1099 ML Price £999 or £22.03 deposit & 60 x £25 p/m



Built like a brick out house, if you just want good H.F performance in one compact (but not micro) package then order an FT-900ATC. HF, auto ATU & 'Collins' SSB filter fitted as standard.

RRP £949 ML Price £799 or £15.53 deposit & 43 x £25 p/m

1

IC-775DSP

The flagship 200 Watt Bruiser. Built in PSU and ATU, If you only want HF



operation and can live without every other band between DC & Blue light place your order nowl...

RRP £2995 ML Price £2795 or £187.33 deposit & 50 x £75 p/m



KENWOOD TS-870S

Still the reigning DSP
Base HF Transceiver.
Get used to the



operation of the Digital machine and you won't want to go to bed. Unless there is a 6° 2" blue eyed blond waiting for you.

RRP £1999
ML Price £Phone and ask for 'wilky' special!

Linear Amp U.K. Ranger 811 Easy to tune minimum 400 Watts out (upto 8001) HF Linear Amplifier Includes built in PSU and metering. Better

still it's made in Great Britain.



Priced at Only £895 or £25.77 deposit & 50 x £25 p/m.

YAESU FT-100 Although at our No. 10 slot this is primarily due to its non-availability until the end of '98. Once again we're asking for a £25 deposit to secure earliest delivery, just like all of

you that placed a deposit for the FT-847GX and got ahead of the rest of the suppliers! HF + 6m + 2m + 70cm (4m ?? Don't know!) All in a package the size of a Dual Band mahile



ACCESSORIES

A full range of accessories for all main aquipment is always in stock or on order with the manufacturer. You can include a selection of filters, a power supply or Tuner In the new finance deal.

WIDEST CHOICE

As the official U.K's largest dealer of Yaesu, Icom, Standard & Kenwood products, you'll find everything you could ever dream of under one roof. Our friendly (and non pushy) sales team will be delighted to show you around and supply you with as much coffee as you can drink.

SELLING YOUR EQUIPMENT

We're always short of good quality used gear and currently have £150,000 to spend on increasing our used stock. So if you're wanting to sell your current transceiver (or accessory) for cash we would be pleased tio hear from you.

FIVE YEAR EXTENDED WARRANTY

ML&S was the first company to Introduce a meaningful 5 Year cover plan for your equipment. Don't let high servicing costs put you off!

£25 DEPOSIT

Most of the products advertised by ML&S are available from a small £25 deposit and if you choose to pay more you can enjoy a reduced monthly payment.

DELIVERY TO YOUR OOOR

Our next day couriers are waiting to safely deliver your new purchase direct to your door, anywhere In the U.K. or most overseas locations.

FLEXIBLE FINANCE

Let our professional sales team tailor a finance package to suit your individual requirements. Our super new Budget Plan makes paying for your new purchase so much easier.

PART EXCHANGE

We desperately need your part exchange right now - top prices paid. Don't let it depreciate over another twelve months, we'll take your current transcelver now at an agreed CASH price and still have your new rig on finance if you wish!

CASH-IN

If the value of your part exchange is greater than the value (or deposit) of the new purchase, we'll give you back the difference! Turn the value of your old gear into cash for the start of the year.

DIAL-A-DEAL

Call any of our sales hot lines now - we're eagerly awaiting your call - everything sorted over the phone, model, trade-in, collection, delivery and financel Even if you do not live locally you can still have the peace of mind feeling when dealing with ML&SI

OPENING TIMES

Open 6 days a week - 9:30-6.00



CORPORATE SPONSOR OF THE SPRATLY ISLANDS DXPEDITION

Marun Lynch can also offer mance terms up to 60 months. Deposits from a minimum of LZ5, we welcome your part exchange against any new (or used!) product, provided its clean and in good working order. Call the Sales Desk today, APR; 19.9%. Payment protection is also available up to 36 months. All units are brand new and boxed and offered with full manufacturers RTB warranty. All prices quoted for cash/cheque or Switch/Delta card. No additional charges for credit cards. Martin Lynch is a licensed credit broker. Full written details are available on request. Finance is subject to status. E&DE.£10 p&p on all major items.

* Budget Plan requirements: Full time employement (or disabled/tretired), over 18 and below 71, Current bank account for building society. For instant finance pease ensure you have UK driving losnce and cheque guaranteebredt card or Electrichy Gas 81 bill with your current name and address. Finance subject to status APR 19,5%.

Summer (hopefully!) is here and the Rev. **George Dobbs** G3RJV's thoughts turn to the possibility of portable operation. And to help and encourage you to get 'out and about' · there's an interesting little portable 'test-box' on offer this month and a quotation of course!

Still, it should be our very best."

Robert Browning 1812 - 1889

Carrying on the actica

summer, many Radio Amateurs turn their thoughts towards planning of portable operations...or so they say! Very few things can beat a warm day, a clear blue sky, a makeshift antenna hanging in the trees and some QSOs with a little QRP transceiver. Some

operators think about OUT DEST IS DAD, NOT DEATS THE TEST just taking a little transceiver at the bottom of the suitcase on holiday...in the hope that it might rain.

> However, just as some holiday-makers are tempted

to pack everything including the kitchen sink, It's

tempting to pack a lot of 'just in case' items to go with a portable station. Unfortunately it's then all too easy to pack half of the workshop, accessories, tools and test equipment, in fear of an unexpected problem! That's when I thought of the 'Testbox'.

Common Problems

The 'testbox' I'm describing here should provide the means for dealing with most of the common problems that may occur with a

station in the field. It serves as a wattmeter for checking transmitter output, a resistive s.w.r. bridge for matching the transmitter to the antenna, a voltage checker for 12V supplies and a continuity tester.

Hopefully the facilities provided will see off any likely problems encountered far from the home workshop. The circuit is shown in Fig. 1.

The same meter is used for all the tests. I've built the Testbox around the common edgewise reading meters often found on the surplus market, designed as S-Meters for CB transceivers or VU meters for audio systems.

Almost all of the surplus meters I have encountered seem to have a full-scale deflection (f.s.d.) of around 200µA. This was the case in the meter used in my prototype.

If the meter you choose to use has a f.s.d. much greater or much less than 200µA, some of the resistors in the circult will require adjustment...but I will point these out as we look at the

Selects Functions

A 3-pole, 4-way wafer switch selects the Testbox functions, so now let's follow the four switch positions in turn. And to help I have separated out each function in smaller drawings, which are easier to follow.

In position 1 (see Figs 1 and 2) eight 100Ω , 1W resistors are connected in series-parallel across the input of the transmitter. This presents the transmitter with a 50Ω load.

The power output of the transmitter can be determined by measuring the r.f. voltage appearing across the 50Ω load. A BAT85 diode and a series resistor allow the meter to read the voltage.

The value of the resistor will depend upon the

maximum power level you require to read and the full-scale deflection of the meter. In my prototype I found that a 100kΩ resistor indicated 5W conveniently near the top of the meter scale.

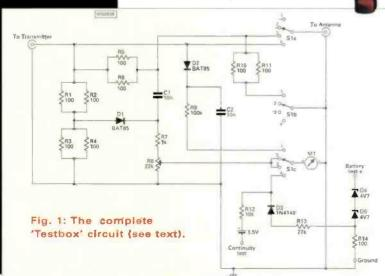
Fortunately,

most of the surplus meters open up quite easily and it is worth calibrating the meter scale against another calibrated r.f. wattmeter. I promise myself...will get around to it one day!

Switch positions 2 and 3 (see Figs 1 and 3) provide a resistive s.w.r. bridge for QRP operation. You may remember that I've described such a bridge circuit in this column in the past and it's a very simple way to make an s.w.r. indicator for low power transmissions.

The circuit is based upon a resistive bridge, so beloved and known by physics masters as the Wheatstone Bridge. Three 'legs' of the bridge are formed by 50Ω resistors (two 100Ω , 1W resistors in parallel).

The antenna forms the fourth 'leg' when the switch is in position 3. This corresponds to the Reverse or Reflected positions found on other types of s.w.r. meter. When all four legs are at the



same resistance (impedance in this case) there is no voltage across the centre of the bridge and a null occurs.

Very often, portable antennas are simply odd lengths of wire tuned with an antenna tuning unit (a.t.u.) to match the transmitter. If the a.t.u. is adjusted so the bridge 'sees' 50Ω , the bridge will null.

The centre of the bridge has a diode with a capacitor which acts as an r.f. voltage detector. The detected voltage is then fed to the meter via a series resistance, part of which is a pre-set resistor. In use the a.t.u. is adjusted for the lowest meter reading.

Setting the meter to read full scale in this position gives a suitable voltage range for the Reverse position reading. Incidentally, the preset variable control could be an external control potentiometer but in practice I think that most users will be testing with the same transmitter most of the time.

The Advantage

In use the resistive s.w.r. meter has the advantage that the transmitter output is connected to a low resistance the whole time the adjustments are being made. This can be very useful with homebuilt transmitters which may have poorly protected power amplifiers and make-shift antennas which can require a lot of adjustment.

The disadvantage of the resistive type of s.w.r. meter is that the d.c. resistance in the bridge has to be removed from the transmitter output in actual operation. This is carried out by switch position 4 (see Figs 1 and 3) which connects the transmitter output directly to the antenna

Another switch (SW2) has to be added to remove the resistive load from the antenna. This is a single pole miniature toggle switch inserted at the top of the resistance bridge. This switch must be open for transmitting through the Testbox and closed when making measurements.

Other Functions

The other two functions of the Testbox are d.c. tests and these are performed with the switch in the Operate (position 4). These functions are selected by choosing two of three terminals on the Testbox. The three terminals are marked Ground, Battery and Continuity (See Figs. 1 and 4 and 5).

Very often, portable operation requires battery power supplies and probably the use of rechargeable batteries. And as many of will realise...a useful facility is being able to check the battery voltage.

With this project I've assumed that the battery is a 12V type. And although the meter could be configured to act as a voltmeter ...the scale on these meters is rather small for a complete 0 to 12V range. So, I've arranged that in the Testbox, choosing terminals **Battery** and **Ground** allows the meter to function as an expanded scale voltmeter.

Two 4.7V zener diodes in series (or a 9V zener diode would also serve) act to compress the meter scale so that it reads from just above 9 to about 15V across the whole range. This is the useful range for checking the state of a 12V battery.

The series resistor (27k\(\Omega\) in my case) may need adjustment with some meters to set the top Practical Wireless, August 1998

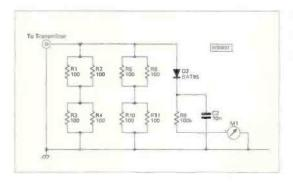


Fig. 2: The Wattmeter circuit (see text).

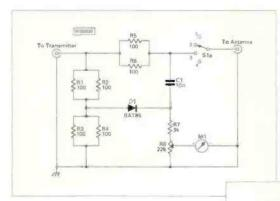


Fig. 3: Catibration s.wr. (reverse) facilities (see text).

of the range. The diode is added for d.c. isolation from the meter. It's probably enough to make a mark on the meter scale to correspond with a reading of 12V but the more fastidious constructor could add the other voltage calibration points.

Continuitu Testino

Choosing the **Continuity** and **Ground** terminals will provide a very crude ohmmeter for continuity testing (See Figs. 1 and 5). For this facility 1.5V battery cell is connected in series with a resistor and the meter.

A direct short between the two terminals gives a full reading. The $10k\Omega$ resistor used in my prototype gave a reading of almost full scale deflection when the terminals were shorted. This value may require adjustment.

Those of you who want to 'go to town' with this facility could make the series resistance adjustable to set the f.s.d. on shorted terminals. Others with more patience than me could calibrate the scale to read in ohms.

The zero reading on the meter will correspond to some thousands of ohms and probably give quite a useful range. But my aim was only to have a facility that could check for open circuit and short circuit conditions.

The Testbox can be built in any style, in any enclosure. My prototype has all the parts for the s.w.r. bridge and wattmeter mounted on a piece of perf-board with Vero-pins used as solder terminals. Obviously more or less functions could be included with your version.

PW

So, get busy and be prepared. Pack that picnic box up - load the car up and off you go for portable working. See you on the bands!




Fig. 4 (Top): The expanded voltmeter circuitry (see text).

Fig. 5
(Lower): The
(very basic)
continuity
test facilities.
See text for
G3RJV's
notes on
expanding
this facility to
provide
individual
options.



Antenna Workshop

Peter McNally EI9GT, describes an ideal mast for singlehanded raising and lowering that shouldn't cost the earth to make.

hen I was constructing my
'antenna farm' I found that I
needed a 10 metre mast.
Whatever form it ended up in,
it had to be simple to
construct and materials had to
be readily available and
relatively cheap. Most importantly, I
wanted a mast that I could raise and
lower myself.

I wanted the mast mainly to support wire antennas, verticals and possibly a v.h.f. or u.h.f. beam. However, the main task of the new mast, would be to support one end of a G5RV antenna. The other end of the antenna would be supported from a pole attached to the house.

The mast I'm about to describe is the results of my requirements. For ease of fabrication I decided that the mast would be made from three interconnected parts, A five metre base length, a four metre middle section, see Fig. 1. Because I intend supporting a G5RV antenna on the mast, the final upper part is made from wood that has been well weatherproofed.

The installation uses the 'law of leverage' to make the mast easier to erect. I've found that in many commercial tilt-over systems, the pivot point is rather close to the ground, making it quite difficult to raise the mast single-handed.

My mast however, has its pivot point at a height of about two metres above ground. Pivoting at this height gives tremendously improved leverage. It's a simple matter to erect the mast on your own, simply pull on the raised end and the mast will rise easily. Lowering it is just as pleasant with an easily controlled descent.

To Begin

When you begin the installation, for maximum stability of the completed structure, the area

"Pivoting at this height gives tremendously improved leverage" that you need must be good and firm. It's no good putting a solid concrete base in if the ground is soft and easily dug.

So, after finding a suitable location, I started by digging a hole a metre deep and about 300mm square. However, a hole of this size is rather a difficult job, due to the restricted access the deeper down you get.

The hole can, of course, be wider than the 300mm suggested, although the amount of concrete that you'll need goes up quite alarmingly as the hole becomes larger. It's better to dig the hole just a little deeper, and fill the bottom with old brick rubble (or stones found during the digging). These should be tamped down quite tightly to form a drainage base.

Once the hole is dug out and prepared, the two four metre long side support poles should be placed in the hole. For maximum support strength, these two poles should be parallel (80mm apart) and vertical front-to-back as well as side-to-side, see Fig. 2.

As a limiter to the travel of the mast itself, I placed a piece of pole, 500mm long, 'behind' the support poles, see Fig. 3.
This prevents the mast passing the vertical when erected. It's a good idea to put together a temporary wooden frame to hold them in place until after the concrete has set.

Set Properly

A few days later, after the cement had set properly, I placed the five metre pole between the two uprights. A hole was then drilled through all three poles in situ, and a 250mm carriage bolt was inserted as the pivot (Fig. 2) through the support poles and the lower part of the mast.

The next task was to drill smaller diameter holes through the support poles and the lower section of the mast somewhere just above the ground level. These holes would take the thinner securing bolt, which locks the mast in place (Fig. 3)

With the mast in the lowered





Fig. 1: The 10m length of the mast is achieved by using three lengths joined together.

First Time

For those of you that haven't mixed concrete and made up a base before, just a few words of help. Do get hold of good quality clean ballast mixture and fresh cement to make up the concrete.

Use the minimum amount of water to mix the concrete and add it slowly to the mixture. If you cannot mix the whole amount of concrete in one 'go' then make sure you use the same ratio (as far as possible) of ballast, cement and water each time. The mixture should be firm and not 'runny' or watery in any way.

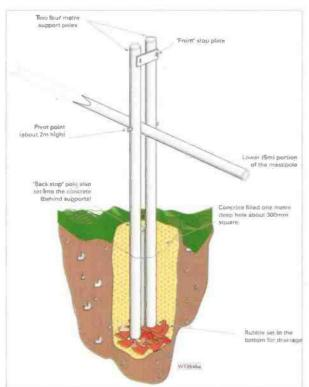
When the hole is about three quarters full of concrete it's time to do a little consolidation or 'settling' of the mixture. Using a long length of wood or alloy tubing about 25-35mm in diameter, push it into the concrete, and with a vigorous up-and-down motion throughout the mixture, work the concrete to settle the ballast towards the bottom.

As the mixture settles, the excess water will come to the surface, and if more than a few millimetres deep, the excess should be skimmed away. Pour more concrete in to fill the hole to the brim, and repeat the settling with the stick or metal tube. If you didn't work up a sweat mixing the concrete you most certainly will at this stage.

To allow the concrete to harden and set takes several days depending on the weather and temperature. I've always found it best to put a piece of sacking or polythene over the concrete for the first day or so to minimise it drying out unevenly before it has set properly. G1TEX

position, connect the four metre pole using a correct clamp coupling. To complete the mast, a one metre length of wooden pole was bolted to the top of the four metre pole, to the top of which, I fixed a pulley.

Fig. 2: For drainage put brick rubble at the bottom of the 300mm square hole.



"The solid base and the high pivot point, make the mast quite secure"

A lightweight line was run through the the pulley to raise and lower wire antennas The guy wires were also attached at this stage. For maximum stability the guying lines, and four are better than three, should be about 45° to the vertical.

To work out how far up the lines should be attached, take the width of the area that is around the mast and divide it by two. This is the optimal height above ground for the lines to give a 45° run.

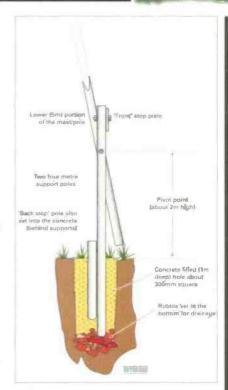


Fig. 3: The two four metre long support poles should parallel and be vertical in both front-to-back and side-to-side directions.

Pulling Down

Raising the mast is a simple case of pulling down on the base of the pole. It swings up and into position quite easily. A word of warning though; Keep your fingers clear as the mast comes up towards, and reaches the vertical position.

Catching your fingers between the mast and the uprights is painful, as well as dangerous. I did it once and that was a sufficient warning. I certainly will not do it again!

When you have raised the mast to the upright position the locking bolt can be inserted. The mast is now secure enough to stand, albeit slightly wobbly, on its own. All that remains now is to tighten the guy wires, to to give the top the final stability as a support point for the G5RV antenna.

Because of the simple, but efficient pivot point design, the mast can be raised and lowered by one person. I had at first thought that when high winds were forecast I'd have to drop the mast but, in practice I've not had to lower it very often at all.

The solid base and the high pivot point, make the mast quite secure. The mast, as I've described it, has stood for more than three years now. It has weathered many storms without mishap.

I consider the mast a great success. A combination of easy-to-erect mast and the pulley system, make changing antennas a simple task now.

The mast I've shown, is quick and easy to construct and it will not cost you the earth! So, go on - get one up!

"For ease of fabrication I decided that the mast would be made from three inter-connected parts"

BOULTON ROAD, STEVENAGE, HERTS SG1 4QG.

TRANSCEIVERS (€ approved £193.74 incl VAT (Add £6 P&P)



2 MTR MODEL 2001 144.500-145.98.75

PTT tone burst. Listen on input, Facility, 12.5kHz. Spacing 25/5 walls.

4 MTR MODEL 4001 70.250-70.4875

12.5kH: Spacing. Power. 25/5 watts.



6 MTR MODEL 6001 50.500-51,990

10kHz spacing where applicable, 25/5 watts. CTCSS tone held in non volatile memory.

70 CMS MODEL 7003 432,500-435.00

25kHz Steps, Pewer 3 walts. PTT tone hurst. Listen on input.



AKD HF Converter

Model HFC1/BNC

The HFC1/BNC Converter is designed for use with various scanners and is supplied with BNC termination (12V DC). The converter uses a SBL1 (double balance mixer) with a low pass filter on the input which cuts off around 65MHz. The insertion

oscillator is at 100MHz making it easy to translate the receiver frequency by simply tuning the scanner within the range 100MHz to 160MHz. This will enable reception between 100kHz to 60MHz. No RF



Model HFC1/FRG

handling capacity is achieved.

This Converter supplied as HFG1/BNG-but with adaptor to allow Converter to be connected to the FRG9600/965 (8-9.6V).

Price £52.40 ms. YAT - ELPEP

TVI PROBLEMS?

Are you having trouble receiving a warchable picture on your TV? If so, the cause may be aerial-borne interference. For many years AKD has manufactured a low cost range of in-line interference suppression filters that are easily inserted into the aerial system to help reduce the effects of interference from local taxi radio, CB, amateur radio, airport radar, etc. Each filter is terminated in standard aerial co-ax plug and socket and requires no external power. Fitting could not be more simple. No technical knowledge is needed. There are 13 standard stocked filters in our range, but individual filters can be tuned to reject interference at specific frequencies if required. If you are not sure which filter type to order or have any questions regarding interference phone our helpline on 01438 351710 and ask for John who will be pleased to assist you in making the









AKD internet details:- Web site: http://www.kbnet.co.uk/akd E-mail: akd@kbnet.co.uk

> TEL: 01438 351710 FAX: 01438 357591



CAN'T GET HOLD OF YOUR COPY OF PRACTICAL WIRELESS?

You should be able to obtain PW from WH Smith and John Menzies stores throughout the UK from the day of publication (2nd Thursday of every month). It should appear on the shelves, but if you cannot find it ask, or enquire about reserving a copy.

Many independent newsagents also stock copies of PW and if you want to make sure you don't miss out ask your newsagent to reserve a copy for you on a regular monthly basis.

If you continue to experience problems in getting Practical Wireless from any newsagent please

Donna Vincent, Distribution Complaints on (01202) 659910.

12.5kHz CONVERSIONS

Save money and keep your existing rig. Castle can convert most makes and models. Call Castle to discuss your requirements.

SERVICE

Rig problems? You'll want to know that when things go wrong, they're put right - back to the way the manufacturer specifies, and back to the way the rig worked when new. Castle Electronics has been servicing rigs for years; is trusted by some of the largest names in the industry to put their equipment into good shape, and can be trusted by you to make your station operational in the best and most efficient way. Make Castle your first stop for service!

KENWOOD YAESU ICOM

dealer

Castle Electronics

Unit 20, Halfpenny Green Airport **Bobbington, Nr Stourbridge** West Midlands DY7 5DY

Tel: (01384) 221036 Fax: (01384) 221037 Geoff G4AQU - John G6VJC



showroom ance terms meit onder

Rugged & Ready To Go The SGC-2020 HF Transceiver Review

If you're keen on QRP c.w. operating, working maritime mobile or portable in tough conditions or are contemplating a safari in Africa...Rob Mannion G3XFD suggests a SG-2020 might be a rig to consider.

he American company SGC Inc. are becoming increasingly active in the Amateur Radio field. Evidence of this is shown by their high profile presentations at the Dayton HamVention in the USA and advertising in **Amateur Radio magazines** here in Europe. However, even a brief look at SGC equipment will tell even the casual observer that their products were not originally designed for the Amateur Radio market. Obviously styled for professional maritime and Military use, now that their products are being aimed at another specialised sector of the market (Radio Amateurs!) SGC have chosen to continue with the general purpose 'Military & Marine' look and clearly state in their promotional literature that the SG-2020 has been designed "for a whole panorama of h.f. users".

In the past I've had the opportunity to review other SGC products. But this time the arrival of the low power SG-2020 h.f. portable transceiver has been awaited with interest because I'm reliably informed that the designer is the same man who originally designed the Index Laboratories QRP Plus



Fig. 1: Reviewed in the February 1995 issue of PW the popular 'QRP Plus' transceiver (formerly produced by the Index Laboratories) comes from the same designer's drawing board as the new SGC Inc. SG-2020 transceiver (see text).

transceiver,

The excellent, brim-full of 'character' little ORP Plus (immediately nicknamed 'the rig on a leg' in the PW office) transceiver was reviewed in the February 1995 PW by John Goodall GOSKR, but

eventually

became extremely difficult to obtain before the manufacturers ceased production and the designer was recruited by SGC.

Although SGC make no mention of any connection at all between the previous Index Laboratories transceiver and the SG-2020 in the latter's promotional material, the same designer's hand can be seen at work, particularly in the type of filters used. However, SGC make it clear that they are not, and cannot become involved with

not, and cannot become involved with the original equipment, repairs or any inquiries regarding the original 'QRP Plus' transceiver.

So, without further ado - let's take a look at the SG-2020 transceiver and see how it performed for G3XFD.

Low Power Heavyweight

The SGC-2020 is most certainly a rugged, low power heavyweight rig. Encased in an extremely robust metal (but not waterproof as it uses an ordinary paper cone loudspeaker) housing it looks and feels like a typical miniature military h.f. transceiver.

Based on a single conversion superhet design, the receiver uses an i.f. of 60MHz. The r.f. selectivity is

r.f. selectivity is provided by a 7-pole ladder filter at 60MHz and bidirectional circuitry is used in the i.f. and filter chain. Additional filtering is

"...I had over 300 QSOs - mainly on 7, 14 and 18MHz - and mostly using c.w."

The SGC-2020... a low power heavyweight! provided at a.f. with switched capacitor filters (see comment later).

The manufacturers claim that sensitivity is better than 0.55µV for 10dB S/N+N with intermodulation better than +18dBm 3rd order intercept. Unusually for today's modern equipment the receiver is provided with a rotary r.f. gain control along with the standard noise blanker. Standard rotary tuning is provided and frequency resolution

is 10Hz.

Incorporating a single loop synthesiser, the SG-2020 uses 10kHz steps with intermediate steps of 10Hz obtained through direct microprocessor control of the reference.

The frequency display is a large easyto-read l.c.d. type with a separate I.e.d. display for providing S-meter, and relative output indications.

Filtering is provided by front panel selected audio frequency bandpass and provides bandwidths from

100Hz to 2.7kHz in 100Hz steps. The audio output from the top mounted loudspeaker is 1W. General coverage receive is provided from 1.8 to 30MHz and coverage of m.f. is also available (400kHz to 1.6MHz) with the broadcast filter by-passed.

Offering a maximum r.f. output of 20W p.e.p. which is front-panel adjustable from milliwatts to the full output, the transceiver

> provides s.s.b. and c.w. transmission. The transmitter incorporates r.f. speech processing using a voice operated audio gain device (v.o.g.a.d.) and r.f. clipping.

> A built-in electronic keyer is provided and this can be operator adjusted (in IAMBIC 'Mode B') from five to 60w.p.m. I tried the keyer - it works very well indeed but I prefer to use my hand key all my QSOs were achieved using my Kent 'straight' model.

There are also 20 memory locations.

some of which have been factory pre-set but all of which are user-definable and can be reset at any time by the operator.

accompanying plug (supplied made up on to

quite easily and I found that even the weight

heavy duty cable by SGC) does not 'lock'

into place. As a result it can detach itself

mounted plug arrangement and the

Power supply input is by an unusual rear-

superhet and this is further backed by the truly excellent selectable a.f. bandpass filtering. This filtering has to be heard in action to be fully appreciated - it certainly provides the very 'hard edged' extremely



Fig. 2: Inside top chassis view of the transceiver.



Fig. 3: Under view (screen removed).

of the cable (if it wasn't supported) pulled the plug out on various occasions.

The supplied cable is of a far higher current carrying capability than the pins on the plug and socket arrangement - especially when you bear in mind the SG-2020 is a 20W p.e.p. transceiver. As I've already mentioned, it also 'un-plugs' itself very easily as it does not 'lock'. Definitely a re-think needed here SGC!

It's not often I get the chance of a really long review period for a newly-introduced h.f. transceiver - but in the case of the SG-2020 it was in my shack for close on a month. In that time I had over 300 QSOs - mainly on 7, 14 and 18MHz - and mostly using c.w.

With its relatively low r.f. output power l quickly found that the transceiver struggles on s.s.b. Audio reports were good but the QRP level output means that QSOs on the bands are a real challenge - which I know some operators prefer!

Personally I think the SG-2020 could be of interest to the dedicated c.w. operator interested in a rugged portable transceiver because in this mode the QRP is no real barrier to DX. Indeed - I worked into various South American countries on 18MHz using only 5W, and in once case managed to work a PY (Brazil) with only 3W! But of

"The SGC-2020 is most certainly a rugged, low power heavyweight rig"

course....not many people have beams for 18MHz and my long wire antenna seems to do very well on this band.

The frequency display is exceptionally crisp and clear on the transceiver, but I'm afraid I did not like the l.e.d. type of S-meter indicating device. This facility - made up from a series of very bright l.e.d. indicators - is extremely rugged and although perhaps ideal for use in a vehicle - annoyed me very much! Although I should say that Tex Swann G1TEX, Technical Projects Sub-editor (and our photographer) said he liked it! So, this must be a subjective point.

On c.w. I found that my signal reports were always T9 and even though I was often operating the transmitter at well below 3W I often got 579 from the other station who could often be running up to 100W. Yes - c.w. in my opinion is the ideal mode for QRP working and my log book with contacts around the globe on QRP c.w. proves this.

The high i.f. on the SG-2020 provides excellent selectivity for a single conversion sharp filtering needed for the busy QRP frequencies.

Tex Swann G1TEX compared the effect of the filtering with DSP - the main difference being that it was slower because the operator selects the filters. It takes some 'getting used to' but left me thinking that I should consider including switched capacitance filtering of this sort in my next home brew receiver!

Tuning on the SG-2020
proved to be very laborious
for me - it's certainly a twohanded job! This is because
to select the fastest tuning
rate the operator has to press
the Fast button while rotating the
main tuning control. I found it to be very
difficult and frustrating - and even Tex

G1TEX found it frustratingly difficult and slow - especially when changing bands.

In fact many of the control facilities we take for granted - instantly selectable receiver and transmit RIT for example - are set out in a way that reflects the military and marine operating methods rather than Amateur Radio. However, I really appreciated the variable of cain

I really appreciated the variable r.f. gain control - the continually adjustable gain often helped me when I was working on busy (and incredibly noisy) frequencies. It's certainly

good to have full control!



General Coverage

The general coverage receiver provided on the SG-2020 works well but because of the laborious tuning and band-changing method I didn't really 'tune about' as much as I would have done otherwise. But the receiver copes very well with a.m., c.w. and s.s.b. transmissions.

Listening to h.f. broadcast transmissions on a.m. requires the use of the 'exalted' carrier technique - and the operator can choose to listen to either sideband. I found this to be quite effective and it's something an SG-2020 owner would soon get used to in practice.

Listening on the m.f. ('a.m.') band requires the broadcast filter to be bypassed and the operator's manual (which is presented in the usual comprehensive easy-to-read and use SGC style) explains how this can be done by re-locating a jumper wire to an alternate position. Sensitivity on the 400kHz to 1.6MHz band is good and more than adequate for broadcast reception use and it's sensitive enough to receive the slow Morse marine/aeronautical beacons.

Manufacturer's Specifications

General

Operating modes:

Receiver coverage:

Transmit frequency range: Operational temp. range: Microprocessor type: Freq. resolution: Freq. display: Transmit-receive switching: Battery volt-meter:

Dimensions: Approximate weight:

Transmitter

Output power:

Speech processing (nf3):

Transmit current consumption: Transmit Intermodulation @ 20W: Transmitter spurious signals: Microphone:

Electronic keyer:

Receiver

Circuitry: IF Frequency: Sensitivity:

Intermodulation:
Selectable a.f bandpass:
Audio output:
Noise blanker:
RF gain:
BFO:
Current consumption:

c.w., l.s.b, and u.s.b. (see text ref. a.m.) 1.8 to 30MHz (also 400kHz to 1.6MHz see text) 1.8 to 30MHz -30 to +70°C MC68HC711E9 10Hz -than 10ms digital (l.c.d.) on main display 70 x 152 x 178mm

2kg (approximately)

front panel selected 0-20W p.e.p. VOGAD baseband and r.f. clipping max output power, 4A -28dB or better -50dB on Amateur Bands Dynamic, fist-held type with p.t.t. fully adjustable Mode B IAMBIC 5 to 60w.p.m.

Single conversion superhet 60MHz better than 0.5µV for 10dB S/N+N +18dBM 3rd order intercept 100Hz to 2.7kHz 1W r.m.s. Pulse and ignition blanking front panel controlled Processor controlled <a href="https://www.characterists.com/blanking-rocessor-controlled-rocesso

Mu Vote?

So, after the many QSOs and a lot of experience with the SG-2020 does it get my vote? In short I have to say no - the rig doesn't appeal to me but the quirky design does have some attractions and In an odd way I liked some of the features. But I honestly don't think it will appeal to many Radio Amateurs.

I really think that this robust little transceiver will find its true home as a professional h.f. rig for use as a low power mobile vehicle-to-vehicle or mobile-to-base radiotelephone operations by relief and emergency organisations, particularly in countries such as Africa, etc.

I think the SG-2020's small size and its facilities will also prove of interest to the maritime mobile radio operator. It's extremely well built inside and is presented in a form where it can be conveniently setup and left for an operator to use p.t.t. radiotelephony.

view showing power supply plug and socket (see text for comments). The robustness of the external casing of the transceiver can be judged by the thickness of the casting.

Fig. 4: Rear panel

My thanks go to Waters & Stanton PLC of 22 Main Road, Hockley, Essex SS5 4QS. Tel: (01702)206835, for the loan of the review transceiver which costs £599 plus £6 carriage.

Duped By A DVM

They're wonderful things those voltmeters (d.v.m.s)! They can show results down to four or five decimal places, but are they accurate? Ken Lee-Rand shows you how to verify your belief in your own d.v.m.

n intermittent problem arose with my TV set a little while ago. On investigation I found that the control over the tuning voltage had been lost. The first thing to do according to the service sheet was to check the high tension (h.t.) line and set it to 145±0.5V.

So, out with what I thought was my trusty eastern manufactured d.v.m., and I adjusted the voltage. However, the problem became even worse!

Checking around the circuit I found many voltages appeared to be high. This worsening of the problem set me thinking that the d.v.m. might be wrong. Most unlikely I thought, the figures are there on the screen aren't they! So, I'd better check-but how?

Ouick Check

I carried out a quick check with three different multimeters plus an oscilloscope. They were connected in parallel to a variable voltage supply, and showed some interesting results.

The three multimeters used were, a Pullin series 100 10k Ω /V analogue meter (purchased in 1947), a home-brew f.e.t. 11M Ω input analogue (which I made in the late 1960s) and the three year old 10M Ω input d.v.m.

Taking the 'scope reading as correct, the results were: the Pullin read low by 3-5%, (to be expected as the Welwyn pink 1% 'Histab' resistors are 47 years old), the home-made f.e.t. agreed with the scope. But the real surprise was that the d.v.m. read about 15% high!

So, the 145V setting on the TV power rail was, in actuality, more like 126VI No wonder the problem became worse. Hard lesson number one, d.v.m.s are not perfect, they can - and do go wrong.

Absolute Volt

What is an absolute volt? How was I to check the accuracy of the multimeters? For those who want to be, or must be absolutely correct, (shame about Heisenberg's uncertainty input. Ed.), there is only one course of action.

"I adjusted the voltage - however, the problem became worse!"

The only course of action for absolute accuracy is to send an instrument to a calibration service test centre. The cost of doing this is expensive and besides, do you really want this kind of accuracy? (In the UK The National Physical Laboratory (NPL) is the defining service).

For my own purposes, the answer is (a definite) No - to a calibration service bill. So, where could I get a reference voltage from?

Simple Answer

The answer is quite simple - use a reference integrated circuit regulator to create your own 'standard' voltage. There are many voltage reference devices on the market with sufficient accuracy for the average hobbyist.

I first considered using an LH070 (LH0070), but the cost, originally, proved excessive. If you want to go this route follow the circuit of **Fig. 1**, and keep current consumption below 5mA or you will lose accuracy.

A lower cost solution is to use the somewhat older LM369 shown in **Fig. 2**. Notice that both devices have an output of 10V. In the case of the LM369 regulator the consumption must be kept below 1mA.

The LM369 low power regulator is now difficult to source, and you may have to hunt around to find one. And I note that there are now a series of LH0070 variants with '-0', '-01' and '-02' suffixes in ascending order of accuracy (and price)!

The direct output of of the reference circuit may be used to set up the d.v.m. on the 20V range. But how do you maintain comparative accuracy on the lower voltage ranges?

Special Altenuator

The instructions for my d.v.m. called for the setting the calibration at 190mV on the 200mV range that would call for a special attenuator. So I made a single step attenuator, from a 10V input to 0.19V output to do the job. But I was disappointed to find that the other ranges read progressively high.

So, now I had a suitable 10V source, and, as most of the time I use the 0-20V range on the d.v.m. I opted to make this the most accurate using the 10V source. This meant that an attenuator can be dispensed with.

However, as I had an attenuator made-up I felt it was easy to make the circuit of more universal use. But to maintain accuracy, the attenuator had to have a significant loading to 'swamp' any loading of attached meters, that's when I decided that I needed a current booster.

The diagram of the boosted output circuit is shown in **Fig. 3**. Some readers might find it useful, and I'd recommend it whichever regulator i.c. you use. This circuit keeps the regulator i. c. load to around 1mA, and you should choose resistor R12 to keep the dissipation of Tr1 to a low value at maximum output (I found a start value of 150Ω useful).

Added Bonus

An added bonus of the attenuator network, **Fig. 4**, is that of the constant load has a stabilising effect on the output voltage.

Practical Wireless, August 1998

Although it looks easy to make up, achieving the correct voltage at each test point takes a lot of patience because all resistors have a tolerance which have to be accounted for in practice.

The resistive equivalent of the network was measured at and found to be 897 Ω , so at 10V input, it draws a little over 11mA. This loading means that a current amplifier of Fig. 3 is a necessity rather than a suggestion for maximum accuracy.

Having adjusted the d.v.m. to be accurate on the 0-20V range, wire the attenuator up completely. Due to the way I've built it the 3, 2 and the 1V steps may need a little adjustment.

Start at R1 and adjust add series or parallel resistor so that the 3V test point is 3V on your newly calibrated d.v.m. Then turn to adjust R2, if required, then R3 so that the 2V and 1V test points are correct. At this point you will probably need to go back and check the 3V and the 2V points.

Work Is Over

When the 1V test point is correct, most of the work is over, as there should be little adjustment required

on the rest of the resistors. It would be a good idea to draw up a table and note all the voltage changes for every adjustment you make and it will soon become apparent how one adjustment effects all the others.

As an example R1 in my case turned out to be $7610\Omega + 470\Omega$ in series across an 820Ω resistor. Resistor R3 turned out to be a 3470Ω in parallel with the 91Ω . (All the values I've quoted are as marked on the body of the resistor).

For best effects I recommend that you use high precision metal film resistors of the best quality. You won't regret it.

Always Suspect

Why do most of us assume that readings from analogue multimeters are always suspect and those from digital ones are never suspect? (the same assumption is made about watches. Ed.) The Pullin Multimeter that I purchased when I was an apprentice for £10 (about six month's wages at the time) has done well over the years, as the tests proved.

Additionally the home-brew f.e.t. meter is Practical Wireless, August 1998

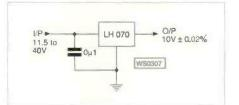


Fig. 1: This circuit proved to be expensive due to the cost of the i. c. although it's able to handle up to 20mA. (The LH070 i.c number has been superseded by LH0070).

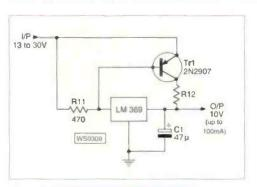


Fig. 3: A few components added to the circuit of Fig. 1 (or Fig. 2) gives greater current capability. In practice, Tr1 and R12 may be changed to reflect the maximum current taken).

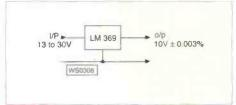


Fig. 2: A cheaper solution, but with a lower current capability. An additional amplifier may be needed. (note the LM369 is becoming more difficult to obtain, as it's an older i.c. G1TEX).

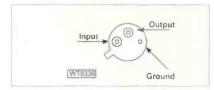


Fig. 5: The pin-out of the LH0070 voltage reference integrated circuit:

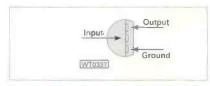


Fig. 6: The pin-out of the LM369 voltage reference integrated circuit.

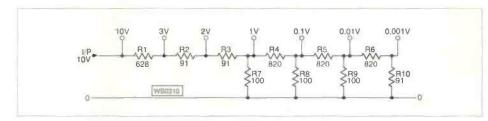


Fig. 4: From a stable and accurate 10V supply this attenuator will give a variety of reference voltages. (If you are using a 2.56V regulator then use the '1V' output as 256mV and the '0.1V' output as 25.6mV etc. G1TEX).

still as accurate as the day I made it. I used Philips MR2 resistors and semiconductors which may have something to do with the successful project. It's only the digital one that has let me down!

The overall accuracy of the f.e.t. meter, through all the ranges, is superior to the d.v.m., which is a big disappointment. I, like many others I suspect, had expected the

'Digital multimeters are not perfect, they can - and do go wrong"

quality, accuracy and reliability to be much improved in this day and age.

The lesson I have learnt is that a d.v.m. may look good and be easy to use, but 'all that glisters is not gold' so do not be fooled. Check your d.v.m. regularly, as in my case it has proved less reliable than a home-brewed instrument.

Maybe I was just unlucky to get a Korean 'Friday machine'. So, as I have yet to see an instrument manufacturer who will guarantee accuracy with ageing on any of their glossy brochures, be warned by this omission.

text tend to be more of a 'professional' item you may have trouble ocating supplies of them. Farnell, can supply the LH0070-0 (order code 411-619 Price around £10.30 each), at Canal Road. Leeds LS12 2TU. Tel: 0113 263 6311.

As the precision

reference i.c.s

nentioned in the



FICOMM 200

* FINANCE AVAILABLE * LARGE SHOWROOM * BEST PRICES



AMERITRON 811CEX 600W linear, 1.8 - 30MHz. **OUR PRICE £699.00**

or 36 mths @ £22/83



AMERITRON 1200CEX

1500W output. 3CX1200A7 ceramic valves.

OUR PRICE £1799.00

or 36 mths @ £58.77



AMERITRON 800CEX

1200W output. 3CX800A7 valves. OUR PRICE £1395.00

or 36 mths @ £45.56



AMERITRON 82CEX 1500W output. 2 x 3-500Z valves OUR PRICE £1699.00

or 36 mths @ £55.50

B-5016 2mtr, 160W.....£299.00 A-0105 6mtr. 150W-....£325.00 2mtr, 160W.....£349.00 B-1016 B-1030 2mtr, 300W.....£715.00 B-108 2mtr. 80W. £225.00 2mtr, 150W.....£349.00 B-215 B-2516 2mts, 160W £299.00





D-3010 D-26n BD-35 D-100ATVN B-34

B-34

B-1060

70/60 £269.00 2/70....£119.00 70/100....£405.00 2mtr. 35W.....£99.00 2mtr, 35W.....£75.00 2mtr. 600W £1095.00

70cms, 100W£359.00


BBENCHER, INC.



BENCHER **LAMBIC KEYERS**

BY-1 ... BY-2£78.00

Original de-luxe £149.00 Vibro keyer de-luxe £139.00





KENWOOD TS-570D **OUR PRICE** £999.00



ICOM PCR-1000 **OUR PRICE** £345.00





CUSHCRAFT RANGE OF ANTENNAS NOW IN STOCK. R-7000 HF-VERTICAL. GREAT PERFORMANCE £329.00



SGC POWER CLEAR

DSP speaker. **OUR PRICE** £269.00

TIMEWAVE

DSP-599ZX

OUR PRICE £299.00



"LINEAR AMP UK" . . . Linears are now available. Phone for best price.



PALSTAR 30 amp fan cooled PSU PRICE £89.00

SGC-230 OUR PRICE £279.00



SGC-2020 HF QRP transceiver.
Orders being taken now **OUR PRICE** £569.00





SALES HOTLINE 01480 406770

★ USED EQUIPMENT ALWAYS WANTED **★ GUARNTEED TOP PRICES PAID**

IMPORTED DIRECT FROM THE USA











OPENING HOURS Monday - Friday 9.00-5.00pm. Saturday 9.00-2.00pm. Closed Sundays,

BEST UK

PRICES

MFJ-259 MkII HF/VHF antenna analyser. £169.00

MFJ 862 VHE/UHF SWR power £44.00

MFJ 941 E 300W HF ATU including 4:1 Balun £79.00

MF 901 B Brilliant BUDGET HF ATU £55.00

WORLD-WIDE DELIVERY

Our efficient couriers ensure a guaranteed next day delivery. in the UK and a 48-hour worldwide service if required.

PART EXCHANGE



MFJ 931 Artificial RF ground £65.00



MFJ 934 Antenna tuner & artificial ground £145.00



MFJ 945 E HF + 6mtr 300W ATU £69.00



MFJ 264 1.5kW dummy load £45.00



MFJ 418 NEW CW tuto? £55.00



MFJ 784 B Fully featured DSP filter £179.00



MFI 959 B Receiver antenna pre-amp £69.00



MFJ 969 C 300W HF + 6 £139.00



MFJ 921/924

VHF or UHF ATU's

£65.00

MFJ 989 C 3kW HF ATU £275.00

MFJ-105B	
MFJ-112	£21.00
MFJ-212	£65.00
NIP 1-2224	2.130.00
MFJ-260C	£26.00
MF1-462B	£159.00
MFJ-557	£21.00
MFJ-564	£44.00
MFJ-702	
MFI-704	£29.00
MFJ-722	£65.00
MFT-752C	£89.00
MF1-781	
MFJ-812B	£29.00
MF -815B	£45.00
MF1-816	£20.00
MFJ-817	
MFI-860	
MFJ-862	£45.00
MFJ-864	
MFJ-903	
MFJ-906	
MFJ-910	

MFJ 948 B 300W HF ATU

...0.000

MFJ 949 E 300W HF ATU +dummy load £99.00 £85.00



MFJ 1798 10 hands £225.00

MFJ-912. MFJ-914. £29.00 £52.00 -1040B 1214 PC

MFJ-916 MFJ-921 £29 nn £55.00 MFJ-924 MFJ-931 £55.00 £65.00 MFI-956 £32.00 MFJ-959B £69.00 MF1-962D £189.00 MFJ-971 £69.00 MEL-1090B £65.00 MF-1022 £35.00 MF £89.00 £139.00 MF MFI-1278B DSF £999 00 MFJ-1621 £62.00 MFJ-1702B MFJ-1704... MFJ-1786... MFJ-1788... £14.00 £39.00 £259.00 £299.00 £189 nn £245.00

We urgently require your treasured set. We buy outright for cash. Alternatively, use your old equipment as a deposit on finance for a new or used set.

FINANCE

We now can offer you a competitive finance package with only 10% deposit. Multicomm 2000 Is a licensed credit broker. Written quotations are available upon request.

ACCESSORIES

Here at Multicomm 2000 we also have a large selection of books, antennas, linears, etc. If we don't have it in stock we can order it!

USED EQUIPMENT

We probably have the largest range of used equipment in the country.

Most of our used equipment carries a full 12-month warranty and can be purchased on finance (if required).

LARGE SHOWROOM

We have a large, modern, showroom crammed full of new and used equipment. All are available for demonstration.

Callers are welcome anytime!

PRICING POLICY

We source many products direct and usually offer an unmatchable price on all of our products.

UNIT 3, 86 CAMBRIDGE STREET, ST. NEOTS, CAMBS PE19 1PJ

SALES HOTLINE 01480 406770 FAX: 01480 356192

MFJ 1796

6 bands

£189.00

EMAIL: Sales@multicomm2000.com WEBSITE: www.multicomm2000.com

Lundy Island

It's A Beautiful Place & Radio's Allowed Too!

Colin Blunn GOIFM, having held a passion for Lundy Island, the place that's usually associated with postage stamps and Puffins, finally got to visit in 1995 and during his holiday also managed to make over 400 QSOs.

"Lundy means Puffin in Norse"

The mast and antenna set-up as used by Colin G0IFM while on Lundy Island (see text). undy Island had always interested me from my early years, after hearing its name on the shipping and weather forecasts on long wave broadcast radio. In 1994, I visited St Tudwal's Island (IOTA EU-106) for a four day DX operation with colleagues from the Leicester Radio Society and had enjoyed the experience of being on an island and operating Amateur Radio. This got me thinking - "What do we do for next year's holiday"?

A trip to Lundy Island was particularly appealing to me, because it could be a holiday that I could enjoy a holiday with my XYL, experience lovely coastal walks, observe the wildlife, all in a wonderfully quiet and peaceful environment and operate Amateur Radio as well!

Lundy island is situated in the Bristol Channel, 19.2km off Hartland Point, near Ilfracombe. To get to Lundy, you sail on the MS Oldenburg, the island's own vessel. The MS Oldenburg, is a 288 tons vessel and can carry 267 passengers, with 20 tons of freight at 12 knots. Journey time to the Island takes about two and a quarter hours from Bideford or three hours from Ilfracombe.



Our outward journey provided an eventful start to our holiday. Prevailing easterly winds made it impossible to land at the customary point of Old

Man's Cove on the east side of the island and we had to journey around to the west side to be in calmer waters, where we could be put ashore in Jenny's Cove.

We disembarked via a Zodiac inflatable with about eight passengers each time. Getting ashore this way was only for the fit and able, because we had to clamber up a 300ft cliff! This was the first test for getting some of the radio equipment ashore in one piece as I had my keyer, a.t.u. and paddle in my hand luggage! However, with a little help from my XYL and fellow climbers, we managed to get the bag to the top of the cliff intact, (the rest of the luggage from the hold came ashore later, via the island's tender).

Although Lundy Island is perhaps best known for its postage stamps and Puffin birds, the island's history dates back many years.

Archaeological exploration has found evidence dating back to the Stone Age.

The fact that Celtic peoples lived and farmed on the island is in no doubt. In her book Lundy—An Island Without Equal, Lois Lamplugh gives a fascinating and very detailed history through the Middle Ages and up to the 18 and 19th centuries.

In 1969 the island was purchased by the National Trust, although it is currently





The specially designed QSL card for G0IFM's trlp. (The card was designed by Andrew Blunn)

administered and maintained by the Landmark Trust. There are 23 holiday cottages available of all types and sizes (you can even stay in a 19th Century lighthouse - we stayed in a converted stable). Together with a small camp site, there is capability for up to 100 people to stay on the island at any time of the year.

People visit Lundy island to observe the wildlife and generally disengage from hectic



The MS Oldenburg, Lundy island's support ship.

mainland lifestyles. During our stay, we found that there was a visiting group of bell ringers, who gave the church bells regular exercise and put a solid '599' signal around the village for hours on end.

On occasions when I was operating, it did feel as if it was contributing to the QRM and general band noise, to the degree that once I sent 'SRI OM QRM FRM BELLS PSE REPEAT BK".

Whilst aware that the island is acknowledged as a wildlife setting, I was surprised to learn that Lundy was designated as the first Statutory Marine Nature Reserve in Britain. Washed by the Gulf stream, it has some of the richest marine life to be found outside of the tropics. As many as 2500 creatures can be observed in a single square metre of sea bed and it is the only place where all five types of British coral can be found.

The Puffin bird (Lundy means Puffin in Norse) is perhaps considered the species of wildlife most associated with the island. There are only about 20 pairs now nesting. Apparently Lundy Island is on the edge of the Puffin's breeding area and the species is under some pressure. Their numbers are reducing because of a loss of their sand eel diet and rats taking eggs.

We observed only one Puffin all week. This

was a 'DX' spotting, needing the 'linear' assistance of the Warden's high-powered telescope because the bird was so far off!

Island Radio

In preparation for my radio operation from the island, I had secured the special callsign **GB5LI**. This combination had also been chosen because of its ease of sending in Morse code.

My own interests are predominately operating c.w., generally as QRP. Most of my QSOs were therefore in c.w., as this offered the attendant benefit when operating with headphones

and a paddle key, for my XYL to still be nearby and enjoy reading books and relaxing, without being invaded by me shouting 'GOLF BRAVO FIVE LUNDY ISLAND QRZ" constantly!

The equipment I used was a Kenwood TS-140S with Starmaster memory keyer and Bencher paddle. The antenna was a half-sized G5RV with a single centre support at about 7m high. This setup fitted nicely between our cottage and a neighbouring one.

When I was putting up the mast and antenna, I experience the usual interest, with our neighbours thinking that I must be (amongst other things) a fisherman, a bird ringer, or a butterfly catcher. Eventually, all was explained.

My operating was confined to early morning, late afternoon, and evening, thus allowing the main part of the day to be spent with my wife exploring the beauty of the island. Morning operations were usually confined to the 7MHz band, while in the afternoon and evening I operated on 14MHz.

I was able to work back to my friends at the Leicester Radio Society on club night via 7MHz and also have regular skeds with some of the same people each morning. After four days, my rigs developed a problem from overheating, because the internal fan had stopped working and the transmit would cut out.

However, if I kept my power output to about 35-40W, the rig kept going with no problems. This I knew would not be too much of a disadvantage because being a regular QRP operator at my home QTH I knew what could be achieved with modest power levels and c.w. mode, and the fact that contact chances were made even better if you had an interesting callsign!

Six Days

In all, over the six days of operating, I made 404 QSOs with 32 countries. Most of the contacts were European of course, with 98 QSOs with Germany, 35 with France and 76 with UK stations.

The best DX I had was with JA3FYC. Whilst other notables were G5RV himself and a Spanish station working only 800mW which I was still able to hear despite the 'pile-up'.

I hope that you too can one day enjoy the beauty of Lundy Island for yourselves. However, should you decide to give away some QSOs for the Island Chasers and the IOTA award by taking your radio with you, remember to get the necessary permission for the installation of an antenna and for radio operation from the island.

"Earth mode operation can be the start of a whole series of experiments"

Ground Level

Roger Lapthorn G3XBM discusses real 'ground level' radio by taking a look at 'earth mode' communications using the low frequency Amateur Radio bands. He thinks this fascinating technique, using 'underground radio' has some interesting possibilities.

Ithough events - such as the introduction of the new 136kHz allocation and the announcement of the eventual withdrawal of the 73kHz frequency - have overtaken this article, one major problem still remains: and that's the size of antennas! For example, on 73kHz a quarterwave end-fed is over 1km long (!) and not the sort of antenna to fit into a typical 1990s back garden.

Certainly if long distance working is an objective it will be essential to optimise the antennas and earth systems used on the band. However, there's another approach which will be worthy of some experimentation for very local QSOs and that's by using 'earth mode'. Interested? - then read on!

ldea simple

The idea behind earth mode communication is simple. Pass a small electric current into a grounded electrode and current will flow through the earth to the second electrode completing the

circuit back to the source. The current path will flow not only by the most direct path between the electrodes but also via a whole range of paths including the path between two more distant electrodes.

If the injected current is at very low frequency (v.l.f.) or low frequency (l.f.), the potential difference can be picked up, amplified and filtered in the distant receiver connected to the two remote electrodes. Notice - no antennas and all very simple.

Long History

The use of the earth itself as a means of propagating a signal by conduction currents has a long history going back nearly 150 years. And in modern times it was seriously considered by the military as a means of providing buried nuclear bases with almost totally secure communications using rock strata as a conductive medium {1}. In tests by the US army in the 1960s, ranges of many hundreds of km using earth mode were achieved.

In the late 1940s, trials were carried out to see if earth mode could be used for emergency communications in mines {2}. The results were promising but I don't

believe it was then ever used in serious mining or caving applications.

Later, in the 1970s and 1980s a project codenamed Sanguine (3) achieved worldwide ranges at 40Hz (yes 40 Hertz!) to communicate with submerged submarines using the minuscule radiated power of earth mode transmitters.

In the case of Sanguine, the grounded antenna arrays were extremely long and covered vast areas of Wisconsin and the power inputs were measured in megawatts. So, don't get your hopes up!

Amateur Operation

Let's now comeback to amateur operation and amateur power levels. Over the last 30 years or so people have experimented with audio frequencies to communicate over short distances through the ground {4}, despite this it has never been too clear whether or not such systems are strictly legal in the UK.

Although radiotelephony (r.t.) is usable, c.w. allows greater range. With hi-fi amplifiers at the transmitting end, and reasonable filters and some gain at the receiving end, ranges of up to 2-3km have been achieved around 1kHz with rod separations of 50-100m.

Even with rod separation as low as 10m distances up to 500m can be achieved. Where the background noise level from 50Hz mains and its harmonics is severe, and the electrical 'smog' is thick, the ranges can be much shorter unless the interference can be removed in some way.

At 73 and 136kHz the attenuation of signals travelling through the earth should be greater than at 1kHz. However, 50Hz mains 'hum' is no longer an issue, receivers with good sensitivity and narrow c.w. filters are plentiful, and phase cancelling units capable of removing local interference sources are easy to make and effective.

So, the achievable ranges on the l.f. amateur frequencies may be no worse than at 1kHz. Also, with the limit on transmitter power being expressed as effective radiated power (e.r.p.) it should be possible to apply a great deal of input power at the transmitting end before the 1W e.r.p. limit is reached.

In practice, it would be hard to exceed the e.r.p. limit with amateur power levels when using earth mode. Attenuation is proportional to distance cubed for conduction currents in earth mode - double the distance and the signals will be eight times weaker.

A very small amount of power will actually be radiated (mW levels at best). So it may be worth experimenting with elevating the wires from the transmitter to the ground rods to see if range increases...the small signal radiated may be

References & Further Reading

1: Radio Communications at Frequencies Below 10kHz. By Roger Lapthorn G3XBM, published in Radio Communication, April 1995. 2: Subterranean Communications by Electric

Waves. By H. Paul Williams PhD, published in the Journal of the British Institution of Radio Engineers, March 1951.

Institution of Radio
Engineers, March 1951.
3: Long Range
Communications at
Extremely Low Frequencies.
By Bernstein, Burrows, et al.
Proceedings of the IEEE,
Vol. 62, No. 3, March 1974.
4: Ground Communication
System. By Robert Penfold,
published in Practical
Electronics, September 1983
(see also 'Communications
through the Ground' in

Practical Wireless, May

1964).

Communications



You too could work some 'Underground' DXI

audible beyond the range of that conducted through the ground.

Equipment Needed

So, if you don't want to upset the neighbours or the Air Ministry by erecting a 1km vertical antenna...think about doing some earth mode experiments!

To operate an earth mode station you will need the following readily obtainable and inexpensive items. Firstly, you'll require a p.a. capable of working at 73 or 136kHz (This should have an upper frequency cut-off just above the working frequency and should have as much power as possible. Fortunately these days power levels of 50W are quite easily and cheaply obtained from good hi-fi amplifiers.

On the lower frequency the p.a. can be driven with a 73kHz oscillator which can be keyed for c.w. QSOs or run from a memory keyer in a beacon mode. A simple way to obtain a stable 73 or 136kHz signal is to divide down the output from a higher frequency crystal oscillator source. You'll need to listen carefully on the precise frequency so it's important to know the exact frequency, especially if the receiver has a narrow c.w. filter.

Ideally, you'll also need some form of power matching from the p.a. into the resistance presented by the ground, this will be worthwhile as the ground presents a much higher load impedance than hi-fi loudspeakers. The objective is to get the maximum current flowing from the p.a. into the ground.

You will also require ground rods, and a minimum of two are needed. These should be as long and as far apart as possible - try putting one at the bottom of the garden and one near the house. One end may be connected to a **metal water pipe** (Note water - avoid gas pipes!) as it enters the house. They need to be switched between the receiver and the transmitter between 'overs'.

At each end, use as many ground rods as you can linked together - the aim is to produce a good

low resistance contact into the ground. Keep losses in the cables carrying the 73 or 136kHz signal to the rods as low as possible as the current flowing into the ground will depend on how effective your ground rods are, the resistance of the wires, and or soil conductivity.

Most gardens and roads are criss-crossed with cables and pipes. So you may need to experiment with rod positions to get the maximum range in any particular direction

The Receiver

Ideally the receiver should be fitted with a good c.w. filter, have accurate frequency calibration (you

may be looking for very weak slow c.w. signals). Ideally, it should also be equipped with an external phasing unit to null out local interference sources. If you don't have an I.f. receiver build or buy an 'upconverter' to feed your h.f. receiver. And even if the receiver is pretty modest you'll still enjoy the experimenting although the results won't be as good of course.

Induction Communications

Notice that the same equipment (except for the ground rods) will also be useful for experiments with induction communications using loop antennas as well as 'real DX' tests using radiated (rather than conduction or induction) signals. So, earth mode operation can be the start of a whole series of experiments.

One particularly interesting experiment could be to compare ranges with loop antennas with the ranges obtained with earth mode. Another experiment will be to see how effective a loop antenna will be at detecting the conduction current flowing in the earth. This technique is, in fact, used to trace buried pipes in the water industry: one side of the transmitter is connected to a water pipe and the other end to a remote ground rod. The signal passing through the metal water pipe can be detected at the surface with a loop picking up the induced field from the signal in the pipe.

Simple & Challenging

Earth mode communications could provide a simple and challenging way to experiment on the l.f. bands. It could be useful for contacts over your very local area, for example around a small village.

It would be a good project to be undertaken by a local club with several members in a very local area trying to make contact with each other. Remember though that new 73kHz band Notices of Variation (NoVs) are not now being issued. But there's nothing to stop you trying earth mode on 136kHz - good luck and you too may work 'underground' DX!

"... one major problem is the size of the antennae

38 Bridge Street, Earlestown, Newton-le-Willows, Merseyside WA12 9BA

OPEN Tue-Sat 10am-5pm FREE PARKING

We are the largest stockists of both new and secondhand amateur radio equipment in the north of England fact not fiction! Our company boasts a full time service department authorised by all the major suppliers. When you buy from us you have complete peace of mind!

HF TRANSCEIVERS



ICOM IC-706 MkII DSP

The only HF + 2 + 6m HF transceiver the size of a dualband mobile. If you are looking for a nig you can't live without, your search has red F1094 RRP

HONE NOW FOR OUR SPECIAL CASH PRICE!! Now complete with New UT-106 DSP MODULE

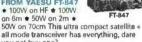
NEW HF MODELS ON THE MARKET



ICOM IC-746 Latest HF/VHF transceiver from Icom. Superior design, HF to

50MHz through to 144MHz, possessing VHF base station capabilities. DSP and 100W RF output. Sure to be one of the best selling radios of 199811 £1695 RRP. £PHONE

Now in stock! NEW FROM YAESU FT-847



£1695 approx, Phone now for details.

ICOM IC-756

The perfect HF-6m all mode transceiver for



of functions designed to give you the edge! It is an impressive looking radio, sure to be

PHONE NOW FOR OUR CASH PRICE!

VHF/UHF MOBILES



DOWN IN PRICE. ICOM IC-207H DUALBAND MOBILE

New RRP £369 + 2m & 70cms 50W/30W * Detachable head * Packet 9600 bps ready * 180 memory channels

TEL FOR SPECIAL ARC PRICE! **NEW FROM ICOM**

- ICOM IC-2100 # 12.5/25kHz
- **★** 55W

* 113 memories £269 YAESU FT-8100R

The new FT-8100R from Yaesu combines high

power and the industry's most versatile memory system with the ease

of installation afforded by its remote-head capability. Be a part of the dual-band revolution with the FT-8100R, £449 RRP.

KENWOOD TM-G707



After the excellent review in PW June issue, the new TM-G707 is promising to be a real winner. This compact mobile dual-bander is easy to

price! £349 RRP. PHONE FOR ARC PRICE.

USE YOUR CREDIT CARD

VHF/UHF HANDHELDS NEW ON THE MARKET

ICOM T-8E TRIPLEBANDER

Another first from Icomil This compact handy enables you to operate on 2m/5m/70cms, plus wideband receive and many more features. The first to use Ni-MH battery pack which means you can charge it when you like. Don't miss out on this super hand hald RRP F349

PHONE FOR ARC PRICE

LATEST KENWOOD



 Alphanumeric display * Full CTCSS
 DTMF * Wideband Rx * Illuminated RRP £279 keypad * PC compatible * Windows programming

TEL FOR ARC PRICE



YAESU VX1-R Smallest ever dualbander, seeing is ady a top seller at ARC £269 RRP

T PERIOD

PROBLEMS WITH YOUR RIG?

Come to the EXPERTS. We are one of the select number of officially appointed service centres for Alinco, Icom, Kenwood and Yaesu. In fact, we have been servicing and carrying out repairs to amateur radio equipment over the past 16 years and our reputation goes without saying!

If you want a job doing efficiently, quickly and at an affordable price, (our rates are probably the lowest in the UK), then phone us on

> 01925 229881





el: 01925 229881/Fax: 01925 229882



New Publications from the RSGB

The RSGB Yearbook

1998 Edition

Edited by Brett Rider, G4FLQ

This new edition of the ever-popular RSGB Call Book and Information Directory has been further enhanced with the inclusion of even more information on amateur radio than ever before!

This year you will find a trade listing, giving details of all the regular advertisers in RadCom, as well as the complete UK callsign fisting. Over 100 pages of associated amateur radio information - an essential guide to keep close to hand in your shack



Price: £13.95 plus £1.25 P&P

The VHF/UHF Handbook

Edited by Dick Biddulph, G8DPS



This guide to the theory and practice of amateur radio reception and transmission on the VHF and UHF bands gives the reader the background to such essential topics as antennas, EMC, propagation, recelvers and transmitters, together with constructional details for many items of equipment. As most amateurs today use commercial transcelvers, the emphasis is on accessories and add-ons which are relatively simple to build. Specialized modes such as data and television are also covered, making this handbook one of the most complete guides around.

Don't be without it if you're a VHF/UHF radio operator.

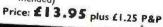
RSGB CallSeeker '98 CD-ROM

Complete 1998 UK callsign listing

The first RSGB callsign listing on CD-ROM is available as a companion product to the 1998 Yearbook!

System requirements:

- 486 or higher processor and a CD-ROM drive VGA or high resolution screen supported by Microsoft
- 10 15MB spare hard disk space
- Windows 95 or later with 8MB of RAM (16MB recommended) or Windows NT Workstation version 3.51 or later with 16MB of RAM (24MB recom-



Price: £18.80 plus £1.25 P&P

Your First Amateur Station By Colin Redwood, G6MXL

The second book in the RSGB 'Pocket Guide' series, this book has been written to help the newly-licensed radio amateur move on to the next stage - setting up his or her very own radio shack. So many new Ilcensees have asked the question "What do I do now?" that we decided to publish this guide to help all new amateurs through those early uncertain days.

Price: £5.85 plus £1.25 P&P

To order any of the above books, or for a complete list of RSGB publications, contact the RSGB Sales Office on tel: 01707 660888; fax: 01707 645105; or E-mail: sales@rsgb.org.uk



Radio Society of Great Britain

http://www.rsgb.org

Lambda House, Cranborne Road, Potters Bar, Herts EN6 3JE 😁 01707 659015

special offer

Save £20!

Educate Yourself The Electronic Way!

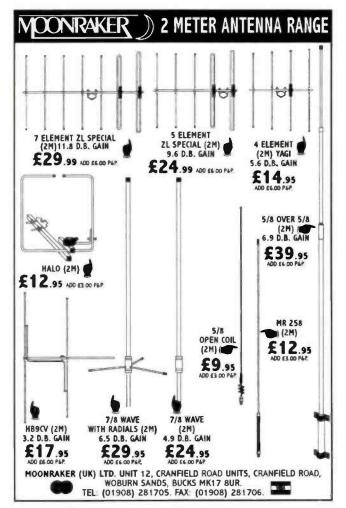
Don't forget we're offering you the chance to buy a copy of one of the latest electronic educational software programs now available on the market – *Electronics Principles 5.0* from EPT Educational Software. This software is 'billed' as 'a complete PC based electronics course' and as Tex G1TEX discovered when he reviewed it in his 'Electronics in Action' section of *PW* in June, it offers the user a wide range of electronics principles covering just about everything from simple atomic structures to the latest microcontroller workings.

The Electronics Principles 5.0 software package would normally cost £119.44 including VAT and P&P. However, we're offering you the chance to buy yours for just £99.00 including VAT and carriage (UK mainland, overseas readers please add £3.50 P&P). To order either use the form as published in PW July, page 27, or call the Credit Card Hotline on (01202) 659930.

If you want to find out more before ordering either point your web browser at: http://www.eptsoft.demon.co.uk

or call Tex on (01202) 659910 or see PW June page 24.

OFFER OPEN UNTIL WEDNESDAY 30 SEPTEMBER 1998.



New Radio Books

RECEIVERS

Short Wave Receivers Past & Present

This new comprehensive edition covers over 770 receivers including European ones manufactured from 1942-1997. Tabletop (non-portable) general coverage, amateur, short wave and speciality receivers are featured. Whether you are a short wave listener or amateur radio operator, here is the information you need in an easy-to-use format. Organised for quick reference, entries include receiver type, photograph, features, specifications, accessories, variants, availability, date sold, size and weight, reviews, cost when new, used value, value rating and status.

Price: £19.50 +£3,50 UK post. European post £5.50 or £12 elsewhere.



North Atlantic Flight Communications

Plot trans-Atlantic flights with your HF radio and computer. Enter the flight details and watch in real-time as the program plots the flight's progress across the North Atlantic on high resolution charts. The accompanying large book clearly explains all the procedures from filing the flight plan right through to landing at the destination, and describes the radio

through to landing at the destination, and describes the radio communications system in depth. Software requires IBM/PC. Please state if you require to run it on Windows95 or 3.1.

Price: £15 + £1.25 UK post. Postage for Europe add £2.25 or £5 airmail to other destinations.

The UK Scanning Directory An Editor

The UK Scanning The UK Scanning Directory

This new 6th edition covering 26MHz to 1.8GHz, confinues to imaze everybody. The tens of thousands of frequencies include Civil and Military Aviation. Army, Navy, the largest Police list ever published. DSS Snoopers, GCHQ, Eye-In-the-Sley Links, Bailiffs, Prisons, Motor Racing, Universities, Railways, Couriers and many more we dare not mention. Separate parts cover the Civil Aviation Band and European frequencies for Duers. This book remains Britain's largest and best selling scanning directory, the undisputed leader in the field. No other book dares to list so many frequencies and In such great detail.

Price: £18.50 - £1. UK post. For Europe add £3.25, elsewhere £7.50.



Ask for free catalogue. Allow 14 days delivery



INTERPRODUCTS (P88)
8 Abbot Street, Perth PH2 0EB, Scotland
Tel & Fax: 01738 441199

E-mail: interproducts@netmatters.co.uk

Valve Vantage

The brisk sound of marching feet and radio operators in battle fatigues announces that it's Ben Nock G4BXD 'on duty' this month bringing a military presence to the PW vintage 'wireless shop'

ello once again and I hope you're all enjoying the good weather! So, off we go then with a few more vintage sets out of the collection and I hope they will be new to you and interesting at the same time. Most of us know of the T1154/R1155 transmitter and receiver combination was the RAF's basic Second World War bomber set-up. But how about the opposition...what did 'they' use?

In German aircraft the basic war time bomber setup consisted of several sets operating on l.f., m.f. and h.f. frequencies. And I'll start off with the EK and SK range of sets as these are akin to the R1155 and T1154.

The Receiver

The EK, the E standing for Empfänger, the German word for receiver, was the h.f. set covering 3 to 6MHz. And as can be seen from the photograph in Fig. 1, the controls were very basic.

Controls consisted of a main tuning knob (the really large one in the picture) a gain control, bottom left and next to it a mode switch that turns the b.f.o. on and off. Then the headphone socket then finally, bottom right, a fine tune control.

The round disk to the right of the main tuning

knob and the four small windows at the top right are for four preset frequencies, or 'click stops', such as those used on the old 19 Set. In the aircraft the set was powered from a rotary generator, referred to as the U10/E.

The small 10-pin socket, bottom right,

is for metering purposes. A small magnifying glass over the moving scale provided a good view and reasonable re-setting accuracy.

The set uses eight valves and comprises a standard superhet design. It consisted of a single r.f. amplifier, separate oscillator and mixer, two stages of i.f. amplification, detector, audio and b.f.o stages.

The matching transmitter, the SK, S for Sender (which is German for, well, Sender?) has even fewer controls. A main tuning knob, bottom centre, and a fine tune knob top left.

Another 10-pin socket allows metering and another small magnifying window views the dial. Again, four preset frequencies can be catered for. The transmitter has only three valves and there's a single h.t. feed of 800V which supplies the v.f.o. and the two parallel p.a. stage valves.

There are no p.a. tuning controls on the SK. Instead, a low impedance feed from the set comes out at the rear which would have gone to a separate antenna matching unit.

The power supply, known as the U10/S, comprised of a rotary generator running from the 28V d.c. supply in the aircraft to provide the 800V transmit h.t., 210V screen h.t. and an amazing -280V grid bias. And although the complete layout for the Fug 10 system as It's known does show a microphone...I find It difficult to see how modulation is achieved.

The screen supply goes to both v.f.o. and the p.a. but there are separate grid 1 connections brought out for keying. So perhaps the p.a. g1 is used for amplitude modulation? If anyone knows for sure, I and other readers would be pleased to hear from them.

Hrieos Marine

It's time to transfer from the German Air Force, the Luftwaffe, to the Navy (Kriegs Marine) now. The photograph, Fig. 3, shows the Hagenuk Ha5K 39 which was used by Naval services on small boats for instance, and in and around harbours, etc. I have also heard of these sets being located and used in Norway and Crete

during the Second World War.

A 5W output transmitter, the Ha5K set has a three valve t.r.f. receiver with regenerative detector and a three valve transmitter. Two versions of the set covered 2 to 5MHz and 3 to 6MHz, the latter being the version shown in Fig. 3.

Independent receiver and transmitter tuning knobs are used on the Ha5K with the receiver's on the SK SK

Fig. 2: Photograph of the German S10K transmitter, also showing the lack of controls. The two pins (bottom left and right) hold the equipment into the alreraft's racking.

left and the transmitter's on the right. The socket (bottom left) goes to the power supply which can be used with 110 or 220V a.c. or 12V d.c. supplies.

The meter (top left) allows the various voltages to be monitored and the meter (top right) provides an indication of r.f. output. The set can operated on a.m. or c.w. and I have received good reports on the quality of the c.w. note when I worked **Ray G3IFF**, on 3.5MHz recently.

Fig. 1: The E10K
h.f. receiver, with
minimal controls.
The main tuning is
carried out by the
large knob and the
four preset
indicators are on
the top right (see
text).






Fig. 3: The Hagenuk Ha5K 39 transmitterreceiver. The receiver section is on the left, transmitter on the right. Power socket bottom left with the microphone, key and phone socket above.

Japanese Version

Now to the land of the rising sun again and a set awaiting the hand of the restorer... How about a Japanese version of the popular HRO receiver? Using very similar plug in coils, see Fig. 4, this 9-valved set is very nicely constructed.

Although I've not yet translated the wording on the controls yet...it's probably safe to assume the big knob right of centre is the tuning, and the other controls are for volume, b.f.o., filters, etc. However, whereas the HRO has the coil pack in the centre, the Japanese HRO (or Chi-ich), has its slightly right of centre. Incidentally, there are 9 coils packs in a set.

An interesting feature is that the i.f. transformer assemblies are plug-in types. Apparently there are two sets of i.f. transformers, one using 85 and the other 456kHz (presumably on the lower received frequencies. the lower range was used). As with the HRO, this set has an external power supply but you'll notice there's no meter provided for signal strength evaluation.

The Japanese set is of a similar size and weight to the normal HRO. Hopefully, I can get around to cleaning, restoring and getting the set working in the near future.

There's also a German made version of the HRO. I have not seen one yet but hopefully in the future one will come my way. For all I know, there might even be a Russian version?

Another set on the restoration shelf is a further Japanese receiver, Fig. 5, which is from a 94 Mk3C station, a Mk 41 Type D receiver. Unfortunately though, this set really has been through the 'wars' and is in a real poor state.

No valves, no knobs and most of the lettering plates missing. But, hopefully with a little help from friends in Japan, these can be replaced or certainly reproduced.

The set uses six valves and once again, a plug-in coll pack. The receiver is a superhet and came with its battery tray which sits in the case beneath the receiver. The receiver itself sat in a wooden chest with its matching transmitter, hand generator and accessories and was used as a field set in the jungle and elsewhere.

lest Meter

Next I've got a neat little Japanese test meter, Fig. 6. Though the lettering is in Japanese script, the

numbers are standard Roman numerals. The meter is dated December 1941, a date that will live in infamy, as someone once said (Pearl Harbour attack).

Designated TRA-18 the little test set measures ohms, d.c. and a.c. to 1000V and current to 250mA. Obviously, just what I need to



Flg. 4: The Japanese version of the HRO receiver. The coil pack is mounted on the lower right with antenna and earth connections on the right. Headphone sockets bottom left.

help in the restoration of my Japanese receivers!

Reallu Advanced!

Now, for the really advanced collector or historian how about: Funkpeilung Als Alliierte Waffen Gegen Deutsche U-Boote 1939-45. (Radio Location Used As A Weapon Against German U-Boats) and is also has a sub title of "How it weakened the

radio command of U-Boats during the 'Battle of the Atlantic'.

The book, by Arthur O. Bauer, delves into the fascinating world of radio communication during the Second World War as seen from the submariner's point of view. The book gives an in-depth technical debate on the Huff-**Duff (High Frequency Direction** Finding) used by the Allies against the German U-boat wireless communications. The author also talks about the German Kurier fast transmission system as well as the Giant Goliath VLF transmitter system (100 kW) the world's first megawatt valve transmitter.

Including information on the wireless organisation of the U-

Fig. 6: The Japanese

1941 (see text).

TRA-18 Test Set, dated

(see text). boat's, the book has 323 pages in hard back A4 size

format. The printing is first class and the photographic reproduction is excellent. The author makes a point that, with the

exception of two, all photographs used in the book have never been published before. Unfortunately though, from the English reader's point of view, the book is published in the German language, which is a real shame as I'm sure many non German readers would like to have read this one in full.

The diagrams, charts and photographs are self explanatory and with a basic understanding of the language, many points can be gleaned from the pages. Priced around £25 the ISBN is 3-00-002142-6, and it's available from Leibich Funk GmbH, D-47486 Rheinberg, Germany, Postfach

That's all for now. As usual, I can be contacted by Email. G4BXD@compuserve.com or via 'snail mail' at 62 Cobden St, Kidderminster, Worcestershire DY11 6RP, Have a nice summer and a good read!



Fig. 5: The Japanese Mk 41 Type D receiver showing the coil pack extracted. The tuning shaft and dial are on the left hand side

Rally Origins How did rallies actually begin? John Worthington GW3COI delves into the past to try and find out.

allies as we know them today are events which are without any close parallel in any other hobby in the matter of the number held each year. Yet they only started from very small beginnings without any written record of how or why.

There might be someone reading this article who can claim to have been one of the original founders but I am sure it all started when mobile operation was made possible legally in the late 1950s. Up to that time, there was nothing to stop you having a rig in your car and operating it so long as you stopped the car.

I was such an operator and used to pull up in a nice bit of countryside, fire up a rig made of assembled exgovernment bits feeding into a surplus army tank whip mounted on the roof, and put out many CQs. I had very little joy as I didn't really understand that such an outfit had only a very short range.

Monetary Reward

At one point I even used to offer monetary reward to anyone who would work mebut still no result until I abandoned the whip and tuned up a long piece of wire. But, being an early user of rigs 'in the field' I was already well versed in such expertise.

However, it was the

compactness of the car-borne rig that I was interested in and I blundered on. I kept trying different matching units and coils at the base of the antenna until one day when I was parked on a grassy heath I was joined by a car sporting a base loaded whip of massive proportions.

The driver/operator of same was soon calling CQ and to my surprise was answered by three stations at once. I soon found out from him the secret of 'getting out' from a whip lay in getting it resonant for the band by fitting a coil you could tap experimentally and get the whip plus coil resonant for the frequency you wanted to work on.

I know this is putting the

technology too simply, but I'm trying to explain how rallies originated. The business of dabbling with different sized coils and whip antennas coupled with time in the open air gradually caught on.

Popular Meeting Place

Soon, in the Midlands, Highgate Common became a popular meeting place to compare ideas and designs and what designs! A dividing line developed between advocates of the large coil and those who favoured the large whip and to this day controversy on those ideas can be stirred into life by a chance remark.

Some of the long whips had to be guyed to prevent them becoming a public nuisance but eventually it became generally accepted that for 'Top Band' anyway, 2m long whips were adequate for most purposes, and could be mounted on the rear bumper of most cars.

How many mobile radio equipped vehicles made a rally? Well, I think the biggest number I saw was ten and as the Common was relatively small, model aircraft enthusiasts and other games players plus vendors of ice cream, etc., all created an atmosphere which I think spawned the first organised event that grew into the great number of rallies we experience today!



RALLIES STARTED FROM VERY SMALL BEGINNINGS WITHOUT ANY WRITTEN RECORD OF HOW OR WHY

July 12: The 18th Sussex Amateur Radio & Computer Fair will take place at the Brighton Race Course from 1030 to 1600. There will be free on-site parking and admission to the event is £2. The rally is one of the largest in the South of England with well over 100 trade stands covering Amateur Radio and CB radio, computer and electronics, etc. There is also a large Bring & Buy display area. Refreshments and bars at reasonable prices and a picnic area with views over the South Downs makes this a rally not to be missed! Further details on (01323) 485704.

July 19: The McMichael Mobile Rally will be held at the Haymill Youth & Community Centre, 112 Burnham Lane, Slough. Doors open at 1000. There will be trade stands, car boot sale, food and licensed facilities. Talk-in on S22. There will be disabled facilities also. Dave Chislett on 101628) 625720 or for information on bookings, ring 0118-972 3504.

July 26: The Coichester Radio & Computer Rally is to be held at St Helena School, Sheepen Road, Coichester, adjacent to the Coichester bypass, Avenue of Remembrance. Doors open 1000 till 1600, There will be a wide range of radio and computer traders, amateur radio, car boot sale and a Bring & Buy, RSGB Morse Tests on demand - don't forget to bring two passport size photos. Admission is £1,50. Them will be ample free parking and disabled parking which is adjacent to the entrance with full access for wheelchair users. David 2E1FRO on (01206) 369226.

July 26: The Rugby Radio Rally will take place at the BP Truckstop, A5 Watling Street, Nr Rugby. Arthur MOASD on (01788) 550778 or (0966) 433497.

*August 2: The RSGB National Mobile Rally Is to be held at Woburn Abbey, Doors open 1000, Norman Miller G3MVV, 180 Warley Hill, Brentwood, Essex CM14 5HF.

August 9: The Flight Refuelling ARS Hamlest 98 will take place at the Flight Refuelling Sports Centre, Merley, Wimborne, Dorset. The event will run from 1000 tid 1700 and will include the usual mix of traders, a Bring & Buy, craft exhibitors, car boot sale and field events. Overnight camping facilities are available for Saturday 8th. Talk-in will be on \$22. Richard Hogan G4VCQ on (01202) 691021.

August 14: The Cockenzie & Port Seton Amateur Radio Club are holding their 5th Annual Radio Junk Night at the Cockenzie & Port Seton Community Centre, South Seton Park, Port Seton, East Lothian. Open from 1830 to 2130. Bring along your "junk" and sell it yourself. Tables will be provided on a first come first served basis (no charge for the table). A raffle will be held at approx. 2100. Refreshments will also be available, and there is access for any disabled visitors. Entry fee is £1 for all persons. All money will be donated to the British Heart Foundation. Further details from Bob Glasgow GM4UY2 @ GB7EDN or telephone on (01875) 811723.

August 16: The 9th Great Eastern Radio & Computer Rally is to be held at Wallington Hall, Nr Kings Lynn. Doors open at 1000 (0948 for disabled visitors). The event will feature Amateur Radio, computer and electronic component exhibitors, a Bring & Buy, and lots more. Food and drink is served all day. Talk-in on S22. There is also ample free parking. For further details or trader information, contact Jan COBMS on (01553) 765614.

August 16: The 3rd Cardiff Amateur Radio & Computer Fair will be held at The Star Sports & Recreation Centre, Splott, Cardiff, Doors open 1030 till 1500. Stuart Robinson GWOWMT on (01222)

August 16: The Stroud Radio Society Rally will be



held at Archway School, Stroud, Glos. Doors open 1030 (1000 for disabled visitors). There will be a talkin S22 and admission is £1.50. There will also be a Bring & Buy. Stuart GOGNM on (01453) 752411 or Steve G7EUW on (01453) 758032.

August 23: The Telford Rally will be held this year at the Telford International Centre. There will be major dealers, a flea market, Bring & Buy, all in purpose built exhibition halls with good disabled access and plenty of space to move around. There will be catering, Morse testing and good local attractions including the famous fronbridge Gorge Museum. Jim GBUGL on (01962) 684173 or Tony MOAMP on (01743) 235619, E-mait

zeroamp@hotmail.com

August 30: The Galashiels and DARS are holding their Open Day and Rally in the Volunteer Hall, St Johns Street, Galashiels, Scottish Borders from 1100 to 1600. There will be traders, refreshments, Bring & Buy, etc. Jim GM7LUN on (01896) 850245 or packet @ GB7JED.

August 31: The Huntingdonshire Amateur Radio Rally Annual Bank Holiday Monday Rally is to be held at Emulf Community School, 5 Neots, Cambridgeshire (near Tesco Superstore on A428). Doors open 1000 to 1400 and admission is £1. There will be hot and cold refreshments available and a hall and car boot sale on hardstanding. Talk-in on S22. David Leech 670IU on (01480) 431333 (between 9900 and 2100).

*September 6: The Lincoln Hamfest will be held at the Lincolnshire Showground. There will be the usual trade stands and a Bring & Buy. Sue Middleton on (01522) 525760.

September 6: The Bristol Computer & Radio Rally will be held at the Brunel Centre, Temple Meads Station, Bristol. Doors open 1030 until 1600 (from 1015 for disabled visitors). Admission is £1, accompanied children under 12 go in for free. There will be a large Bring & Buy, under £30 bring & Buy, refreshments, 150+ tables, table hire at £15 each and parking opposite in the NCP for £1. Muriel Baker, 62 Court Farm Road, Whitchurch, Bristol BS14 OEG, or telephone on (01275) 834282 (24 hour answerphone).

September 6: The Coleraine & District Amateur Radio Society will be holding their annual Radio Rally at the new venue of the Bohill Hotel & Country Club, located a short distance outside Coleraine on the main road to Bushmills and the Giants Causeway, Doors open at 12 noon and admission is £1,50. Further information from John MIOAAZ on (01265) 54930 or by E-mail iohn@miOaaz, force9.co.uk

September 6: The Annual Wight Wireless & Computer Rally will be held at the National Wireless

Museum, Arreton Manor, Newport, Isle of Wight. Admission is free and so is the parking. **Douglas G3KPO** on (01983) 567665,

September 6: The Bury Radio Society's 14th Annual Rally will be held at the Castle Armoury (TA Centre), Castle St., Bury. Doors open 1030 (1000 for disabled visitors). Talk-in on S22, Morse tests, Bring & Buy and all the usual traders. Further information and boolong forms from Alan GORFE on (01706) 621263 or via E-mail g0/fe@zen.co.uk

September 12: Reddish Rally is to be held at St Mary's Parish Hall, Reddish, Stockport. More Information from John G4ILA on 0161-477 6702

September 12: The 4th Northampton Radio & Computer Rally is to be held at the heart of the Shires Shopping Village Showground on the A5, just two miles north of Weedon, easy access. Rally opens at 0900, There will be a Bring & Buy, organised by the Northampton Radio Club. Bring the family as they can spend the day in the "ole worlde" village. Refreshments and toilets are on site. Admission is only £1. Contact Steve MOARZ or Paul GOHWC on (01604) 632478.

September 13: The 1998 BARTG Rally will be held at Sandown Exhibition Centre, Esher, Surrey. Doors open 1030. Attractions include free parking, bring & Buy, many trade stands, a licensed bar and catering. DataStream 98 forms an integral part of this Rally, DataStream 98 will consist of a series of lectures looking at various aspects of amateur radio data comms. More info. from Alan Hobbs GBGOJ, 33 St Peters Street, South Croydon, Surrey CR2 7DG, 0181-688 2564 (evenings) or http://www.bartg.demon.co.uk/rally.htm or mailto:rally@bartg.demon.co.uk

September 13: The Milton Keynes & District Amateur Radio Society are holding their Annual Rally and Boot Sale in Bletchtey Park. More information from Dave White G3ZPA on (01908) 501390.

*September 13: The 13th Lincoln Hamfest will be held on the Lincolnshire Showground. This is on the A15 just five miles North of the City, Talk-in on 70cm. There is extensive parking available on the day and overnight on the 1/1/2th for caravans and tents. The will be many trade stands, a Bring & Buy, Flea Market and Car Boot Sales. Morse tests will be available by arrangement, there is also catering and a licensed bar. Admission is £2, (free for those 14 and under). John & Sue on (01522) 525760 or John Imobile) on (0335) 738976.

September 20: Their will be an Electro-Jumble Sale (4th) to be held at The South Yorkshire Aircraft Museum. The organisers planned the event for constructors, restorers and collectors of electrical radio and radar equipment up to the 1950s and 1960s.

[both commercial and military], to buy, self or swap pieces of kit, transmitters, receivers, components, connectors, cables, handbooks, test gear, etc. and those odds and ends you've had for years but cannot use and do not know what they are for! Starting time is 1000, setting up from 0800. Admission is free and so is the parking. More information from Mike Diprose on (01453) 631296 or Mike Green on (01253) 347176.

*September 25/26: Leicester Arnateur Radio Show will this year be held at the Donington International Exhibition Centre at Donington Park, Castle Donington, Leicestershire. Many traders have already reserved space at what will be the biggest UK Arnateur Radio event this year. The hall itself is purpose built and features a floor area approx. One third larger than the two Granby Halls combined and the car parking is unlimited and free. There will be 150 stands and many new features such as camping and caravanning on site, a meeting room for clubs and societies and a convention. Geoff GAAFJ on (01455) 823344, FAX: (01455) 828273.

October 19: The North Monaghan Hobby Radio & Computer Exhibition will be held in the Four Seasons Motel, Monaghan (function violen in room and not the disco), freland. Doors open at 1130 and the rally finishes at 1630. All the usual retailers will be in attendance including large displays of computer equipment and a Bring & Buy. Refreshments are available in the hotel along with full facilities for OSLing via the brewery. Stephen Hand on (Irish Republic number) (01365) 751479 evenings or E-mail Stephen.hand@virgin.net/Ren O'Reitly on (01365) 738981 or E-mail

October 24: The Carrickfergus Amateur Radio Group welcome everyone to their annual rally, which takes place at 1200 at the usual venue which is Downshire School, Carrickfergus. Talk-in on 145,550MHz (V44 (S22)).

*November 7/8: The Twelfth Wales Radio & Electronics Show is to be held at Aberconwy Conference Centre & New Theatre, Llandudino Promenade. The shows opens at 1000 each day and the entrance fee is £1.50 for adults, children under 14 free. M. Mee GW7NFY on Tel/FAX: (01745) 591704 or the Secretary Greg Robbins GW7NAU on (01492) 878288.

November 8: The Midland Amateur Radio Society (MARS - Birmingham) are holding their 10th Radio & Computer Railly at Stockland Green Leisure Centre, Slade Road, Erdington, Birmingham Doors open at 1000 and admission is £1. There will be a large free car park, a free hampers draw plus many trade stands, local clubs and special interest exhibits. For trader details contact Norman G8BHE on 0121-422 9787 or for general information, contact Peter G6DRN on 0121-443 1189.

November 14: The SAMS'98 Computer & Electronics Show is to be held in the Bingley Hall, Staffordshire Showground, Weston Road, Stafford (A518 Stafford-Uttoxeter Road), signposted from junction 14 on M6, (bus shuttle from Stafford Railway Station). Doors open 1000 to 1600. Admission for adults is £3, children under 14, 50p, Concessions, OAPs, RSGB Members, Student Card, UB40, £2, (Advance Tickets £2 plus s.a.e.). There will be masses of free parking a licensed bar from 1100 and refreshments, meals and a cafeteria. A great day out! Sharon Alward, Sharward Promotions, Knightsdale Business Centre, 30 Knightsdale Road, Ipswich, Suffolk [P1 4JJ, Tel: (01473) 741533, FAX; (01473) 741361 or E-mail:

If you're travelling a long distance to a rally, it could be worth 'phoning the contact number to check all is well, before setting off.

The Editorial Staff of PW cannot be held responsible for information on Rallies, as this is supplied by the organisers and is published in good faith as a service to readers. If you have any queries about a particular event, please contact the organisers direct. Editor

T	R			B	A	1
FIND	ING	PW	EA	CHU	MO	NTH

We need to know if any of you are having problems obtaining Practical Wireless. If you can't find a regular outlet, then let us know. Please contact Donna Vincent, Distribution Complaints by telephone (01202) 659910, FAX: (01202) 659950, E-mail: dist-comp@pwpublishing.ltd.uk or by letter to: Distribution Complaints, PW Publishing Ltd., Arrowsmith Court Station Approach, Broadstone, Dorset BH18 8PW.

WE CAN HELP YOU, IF YOU KEEP US INFORMED.

You can always place a regular order with your local newsagent. To help make this easier, please fill in and cut out the coupon on this page.

Dear Newsagent,	Distributed by Seymour
please reserve/deliver my monthly copy o	f Practical Wireless
Name	******************************
Address	
-22	
Postcode	***************************************
Signed	

Due to the fast turn around of popular secondhand items, readers should check on availability of advertised stock. In other words...if you spot something you fancy...don't delay or you could miss it!



YOUR GUIDE TO SECOND-HAND EQUIPMENT

WATERS & STANTON 01702 206835

WATERS AND STANTON PLC SECONDHAND STOCK LIST AS AT 23rd May 1998. PLEASE NOTE SECONDHAND ITEMS COME WITH FULL, 3 MONTH PARTS & LABOUR GUARANTEE FOR MORE INFORMATION PHONE STEVE DAVIES ON 01712-20683 OR FAX,01702-205843

HF TRANSCEIVERS Loom IC-725 Base Transceiver 12V Loom IC-736 Base Transceiver with 6m Mairrs. 2875 Loom IC-736 Base Transceiver with 6m Mairrs. 2875 Loom IC-736 Base Transceiver 12V E575 MFJ MFJ-9020 02 20m CW QRP Transceiver E125 Ten-Tex Sount 555 Mobile Transceiver (8lm:40m:2lmi)_4379 Thin TS-5305 Base Transceiver Mairrs (MC-50 and PWR meter) E325 Thin TS-8305 Base Transceiver Mairrs (MC-50 and PWR meter) E325

VEHTADIF BASE/MOBILE TRANSCEIVER	
AKD 2001 2m FM Mobile 25W	£125
Albrecht AE-550 2m FM Mobile 25W	_£HK
Alineo DR-110E 2m FM Mobile 45W	_£]6!
Alinco DR-605E 2m/70cm FM Mobile 50W/35W'	£27
Jerun IC-229E 2m FM Mobile 25W	£195
"Icom IC-290H 2m All Mode Mobile 25W	£17
Kenwood TM-742E 2m/70cm FM Mobile 50W/35W.	£39
Yaesu FT-211RH 2m FM-Mobile 45W.	E13
Yaesa FT-5200 2m/20cm FM Mobile SOW/35W	434

VHEWHE HAND HELD TRANSCEIVER	
ADI AT-201 2m FM H/Held	£10!
ADI AT-600 2m/70cm FM H/Held	£175
Alinco DI-560 2m/70cm FM H/Held	
Alinco DI-FI 2m FM N/Held	
	149
lour IC-2SET 2m FM 19 Held.	
icum IC-24ET 2m/70cm FM H/Held	
Hours IC-PAE 70cm FM H/Held	.£16
	£199
John JC-WZE 2m/70cm FM H/Held	
kom IC-W21E 2nv70cm FM H/Held	(19
Kenwood TH-26E 2m FM H/Heid	
Kerwood TH-28E 2m FM H/Held	£14
Standard C-528 2m/70cm FM, H/Held with Rapid	
DeskClurger	5724
	E175
Yacsu FT-17UR x22to/70cm FM H/Held	EBR

SHORTWAYE RECEIVERS

SCANNERS MOBILE/BASE

£299	
AOR AR-7030 12V Base/Mobile Receiver with NB-7	030
£699	
Drake RISE Base Station Receiver	1
Grandig YB-206 Portable Receiver with FM	
Grandig YB-500 x2 Partable Receiver with SSB £145	
Icom IC-R70 Base Station Receiver	_£375
Ilcom IC-R72 Base Station Receiver.	1549
Love HF-150 x2 12V BaseMobile Receiver	£259
Lowe RF-250 x2 12V Base/Mobile Receiver	
Realistic DX-394 x2 Base Station Receiver Main/129	/_£115
Roberts R-MIR Portable Receiver	869
Roberts R-876 Portable Receiver with Stereo FM	
Sanecun ATS-803A x3 Partable Receiver with SSB	
Sony ICF-SW30 Partable Receiver with FM	£55
Sony ICF-SW35 13 Portable Receiver with SSB	E189
Sony ICF-SW77 Portable Stereo Receiver with SSB &	295

AOR AR-3030 12V Base/Mobile Receiver with Collins Filter

Nevada Ms-1000 SOOkHz-600MHz,800-1300MHz AM,FM,WFM
SCANNERS HAND HELD
AOR AR-1000 0.8-1300MHz (with page) AM,FM,WFMELP
AOR AR-2000 0.5-1300MHz AMJPM,WPM 1000Ch£125
AOR AR-8000 x2 0,5-1900MHz All Mode 1000Ch6228
Character of the property of the same and the party of the same of

AUR AK-BARUS-LURINEZ (WIRI gaps) ANLENI, WENELHY
AOR AR-2000 0.5-1300MHz AMJPM,WPM 1000Ch£125
AOR AR-8000 x2 0,5-1900MHz All Mode 1000Ch
Commed Com-204 58-999MHz (With gaps)
Icom IC-R1 0,1-1300MHz AM.FM, WFM 100Ch
Sony As-7 FM, MW, LW, SW with 108-137, 144-174MHz, £95
Yupiteru VT-225 x2 108-142,150-160,220-391MHz AM, FM
109Ch

SOUTH EAST COMMUNICATIONS (REP OF IRELAND)

00353 51 871278

Kenwood TS50S	£549.00
Icom 1C706 mk1	£599.00
Icom IC738	£799.00
Yaesu FT1000mp/ac	£1699.00
Kenwood TS440sat	£649.00
Kenwood TS690s HF+6m	£549.00
Yaesu FT920 Demo	£1199.00
Yaesu FT840	£499.00

VHF/UHF TRANSCEIVER	₹:
Yaesu FT8100 2m/70cms	£299.00
Alinco DJJ91 handheld	£109.00
Alinco DJ191+ctcss	£129.00
Yaesy FT290 mk2	£249.00
Yaesu FT3000m Demo	£275.00
Alinco DR130	£169.00

SHORTWAVE RECEIVERS				
Kenwood R5000 mint	£599.00			
JRC NRD535 delux base:	.£899.00			
Lowe HF150 with keypad	£275.00			
Lowe HF225 with keypad	£299.00			
Sony ICF SW55	£175.00			
Sony ICF SW7600 boxed	£99.00			
AKD HF3	£99.00			
Trio R-600	£199.00			
Yaesu FT7000	£149.00			

BASE/MOBILE SCANNERS	
Icom IC7000 .5-2000mhz	£699.00
AOR 3000A 0-2036mhz	£499.00
Realistic Pro2037 66-956mhz	£129.00
Yupiteru MVT8000 0-1300mhz	£199.00
AOR 8000 boxed	£209.00
Bearcat 3000xlt 25-1300mhz	£129.00
Realistic Pro2006	£149.00
Icom PCR1000	£239.00
Icom ICR9000	2499.00
Icom ICR-10 + case	£219.00
Alinco DX10	£209.00

STATION ACCESSORIES	
	£140.00
MFJ 259 antenna, analayzer	
Diamond SX200 swr/pwr mete	
Diamond GSU-3000 30amp PS	
Watson 20amp PSU	
Opto scout latest version	
Watson frequency counter	
Watson multi mode decoder	£49.00
Datong tutor D70	£39.00
NB30 30watt 2m amp	£45.00
GP45XL	£189.00
Mirage B-34-G amp	£89.00
GPS3000	£79.00
GPS2	£189.00
Global AT2000	£69.00
Smartuner SG230	£219.00
MFJ 259 tuner	£199.00
MFJ 949E	£119.00
All Prices are in Sterlin	e.

NEVADA

01705 662145

01703 002143	
AEA PK232	£145
AEA PK232 AKD 4001 3M FM AKD TARGET HF Receiver AGR 7030 HF Receiver ATLAS 350XL HF Transceiver DATWA PS304 II PSU DENPA M-22 2MTR MOBILE TX DRAE 24A PSU DRAKE RKA + VIIF Converier DRAKE RKE REFERENCE	£125
AKD TARGET HF Receiver	£125
ATLAS 350XL HF Transceiver	£299
DAIWA PS304 II PSU	_£89
DENPA M-22 2MTR MOBILE TX	£129
DRAFE DRA A VHE Company	£79
DRAKE RSE Receiver	£599
DRAKE RRE RECEIVER DRAKE TR7 Line Up ICOM IC-228H 2m Mobile ICOM IC-W2E HF - 2m Mobile	£599
ICOM IC-228H 2m Mobile	£185
ICOM IC-706 HF 2m Mobile	£650
ICOM IC-728 HF Transceiver	£629
ICOM IC-706 HF 2m Mobile ICOM IC-728 HF Transceiver ICOM M-56 Marine Mobile ICOM R-72 + Options	8225
IST 100 Complete Line He	£400
JST 100 Complete Line Up KPC 9612 D.PORT TNC1200/9K6	£175
KENWOOD AT-330 ATU KENWOOD AT-390 ATU KENWOOD DFC-230 Freq Controller KENWOOD R-3000 + VHF KENWOOD TH-215E 2m Mobile	£185
KENWOOD DEC 330 Eng Controller	£225
KENWOOD BY 2000 + VHF	£399
KENWOOD TH-215E 2m Mobile	£145
KENWOOD TH-219 Im Mobile KENWOOD TH-2010W HF AMP KENWOOD TM-2012m Mobile KENWOOD TM-451E 70cm Mobile KENWOOD TM-732E 2770 Mobile KENWOOD TR-751E 2m All Mode KENWOOD TS-440S HF Transcriver KENWOOD TS-440S HF Transcriver KENWOOD TS-680S HF-64m	£185
KENWOOD TM-2017 2m Mobile	£189
KENWOOD TM-73ZE 2/70 Mobile	£349
KENWOOD TR-751E 2ni All Mode	£425
KENWOOD TS-440S HF Transceiver	£525
KENWOOD TS-850Choice from	£999
LOWE AP 150 Audio Processor	£155
MEI 086 3AW ATTI	£395
PALSTAR KH-6 + Options	£125
KENWOOD TS-940 HF Transceiver LOWE AP 150 Audio Processor LOWE HF 225 + Extras MFJ 986 3kW ATU PALSTAR KH-6+ Options REALISTIC PRO-2042 1010 Channel REALISTIC DX-394 HF RECEIVER REXON RL-402 70cm Handle ROBERTS RC-828 RX + Cassettés SANGEAN ATS-803A Receiver STANDARD C780 70cm Handle STANDARD C780 70cm Handle STANDARD C800 2m Mobile STANDARD C800 2m Mobile STANDARD C800 2m Mobile	£179
REALISTIC DX-394 HF RECEIVER	X100
ROBERTS RC-828 RX + Cassette	£129
SANGEAN ATS-803A Receiver	£85
STANDARD C78 70cm Mobile + AMP	£199
STANDARD C800 2m/70mi Handie	#175
STANDARD C8900 2m Mobile	£189
TEN TEC CORSAIR II HF 100W. TOKYO HL 130U 70CM AMP. TOKYO HX 640 im HF Transverter. TOKYO HX 650 im HF Transverter. TRIO TS-830S HF Transceiver TRIO TS-930S HF Transceiver. YAESU FL-2000R HF Linear	.£450
TOK YO HL-130U 70CM AMP.	£275
TOK YO HX-650 6m HF Transverter	£199
TRIO TS-830S HF Transceiver	£399
TRIO TS-930S HF Transceiver	£695
YAESU FL-2000B HF Linear	£345
YAESU FRG-9600 Scanning Receiver YAESU FT-77 FM HF Trans + PSU	.4399
YAESU FT-107M 100W HF Transceiver	.£425
YAESU FT-208 2m Handie + EXTRAS	£179
YAESU PT-290 II 2m AlLMode	#325
VAESII REA70 Im/70cm Handie A Aces	#179
YAESU FT-707 HF Transceiver + PSU	£425
YAESU FT-707 HF Transceiver + PSU YAESU FT-726R 2m 70cm HF YAESU FT-757 AT HF Transceiver	£799
YAESU FT-840 - FM HF Transceiver	£125 £575
YAESU FT-980 HF Transceiver YAESU FT-1000D HF Transceiver	\$699
YAESU FT-1000D HF Transceiver	£1699
YAESU FT-2500M VHF Mobile CTCSS	£249
YAESU FT-3000M VHF Mobile	£329
VAFSU FTV.700 3m Transverter	E199
YAESU FV-107R 2M/70 CMS XVER	£249
YAESU FV-700DM Mem/VFO YAESU FT-767GX + 6M HF BASE	£69
YUPITERU MVT-7100 Handheld scanner	£145

RADIOWORLD

01922 414796

- , , ,	1922 41479	<u> </u>
MAKE	MODEL	PRI
ADI	AR146 2m FM (as new)	E185
AEA	DSP 232	£275
AEA AEA	PIC900 dual port	£100
Almo		6550
Cushcraft	TEN-3 3 element 28-29,7MHz	£100
FDK	MULTI 750E multi-mode	£175
HI-Cuin	TH3 JNR 3 clement tri-band new.	
leom	Antenna naner 160 ATU	
Spin.		£525
icom		D850
lcom	IC-R7100 25-2000 receiver	
leom leom	IC-R72 0-30 receiver	£224
leom	IC-WEST 27/17 Bandle (Rew)	
lcom	IC-706MkII	ESSI
Kenwood	TS-940SAT built-in tuner	EXSO
Kenwand	TS-930SAT built-in tuner filter	EADO
Kenwood	TS-140 HF transceiver new	0003
Kenwood	PS33 power supply.	
Kenwood	SM230 scope	£500
Kenwood	TL-922 amp (late model)	_£1000
Kenwind		£225
Kenwood Kenwood		E250
Kenwood	TR-9130 multi-mode	#250
Kenwood	TS-450SAT	€695
Kenwood	TS-50S	£525
Kenwood	TS-530SP.	£275
Kenwood	TS-570D.	:DN95
Kenwood	TH-78E dual-band handle	_£175
Kenwood	TS-790E 2/70	
Kenwood	TS-8308	£375
Kenwood	TS-850	ENDO
Kenwood	TS-850SAT TS-870SAT DSP	£875
Kenwood	TS 950SD digital	£1450
Kenwood	TS-950SD distrial ²	£1550
Kenwood	DRU2 digital recorder	E90
Kemiood	SO2 stabilising crystal	EKS
Kenwood	YK-88SNI L8k filter	640
Kenward	YG-ISSC1 500Hz CW filter	
Kenwood	YK-88C1 CW filter	£40
Kenwood	PS-52 heavy duty supply	
Kenwood	SP-31 speaker	£100
MFI MFI	2 off 1272 TNC rue int SW	CA0
MFJ	784 DSP filter	£150
	modules 2m 100W AMP	£12i
	Perth-Plus mobile acrual	
Paccom	Tirry I I interface	_E100
Sinkin-	Multi-Cut interface	£50
Yacsu		EIBO
Yaesu	FC-10 tuner 840	E185
Yaesu	'FL-2100Z WARC	£475
Yaesu		£100
Yacsa	PT-102 FT-23R 2m handie	C350
Yacsu Yacsu	FT-757GX general coverage	£400
Yaesu	FT-726 2/6/70 SAT	£650
Yacsa	FF-736 2/70/6 with CW filter key	
Yacsu	FT-840 FM with CW filter	€524
Yacsu	FT-8500 2/70	£356
Yaesu	FT-920 AM/FM	
Yaesu	FT-920 AM/FM (new)	
Yaeso ·	FT-990AC	£1050
Yacsu	MDI with insert	£50
Yacsu	PT-290 MkH + accessories	

PLEASE MENTION TRADERS' TABLE WHEN ENQUIRING ABOUT ANY ITEMS ON THESE PAGES!



Table

YOUR GUIDE TO SECOND-HAND EQUIPMENT

ARC EARLESTOWN 01925 229881

HF TRANSCEIVERS	
2 x Yaesu PT-757GXI + boxed	ETEL
Yaevu FT-980	£799
Yaesu FT-101ZD MRIII + PC-902/FCV-	
incl 2m/6m	£799
Yaesu FT-747 + FC-700 boxed,	£475
Yacsu FT-102	£375
Yaesu FT-101Z	£299
Yaesu FT-757GX-+ FC-750SAT	6650
2'x lcom IC-765 VGCfit Yaesu FC-700 boxed	m £1300
Yaesu FC-700 boxed	
Kenwood TS-520 Kenwood TS-930 vgc	£275
Kenwood TS-930 vgc	£750
Kenwood TS-120S .juntaja	ETEL
MOBILE/BASE VHF/UHÉTRANSCI	EIVERS
Kenwood TS-711E +SP430 boxwd	ETEL
Alinco DR-112 + bool/microphone Navico AMR-1000 2m mobile	E115
Navico AMR-1000 2m mobile	£160
Yaesu Ft-480R boxed	£250
Kenwood TS-700S	
Icom IC-229 - boxed	£199
Icom IC-290D	£300
Yaesu FT-230	£175
Icom IC-251E	ETEL
Yaesu FT-290RII boxed	£325
Yaesu FL-2025	£99
Kenwood TR-9130.	£275
Icom IC-551	£375
Trio TS-770E	ETEL
RECEIVERS/SCANNERS	
Yupiteru MVT-9000 - mint condition	ETEL
Yaesu FRG-8800 + FRT-7700	£525
Icom IC-R8500 - as new	£TEL
Drake R-8E - vgc Bearcat UBC-860XLT	£650
Bearcat UBC-860XLT	ETEL
Icom IC-R71E boxed,	£599
Regency MX-7000	CTEL
Lowe HF-225 Icom IC-R100 - mint condition.	£299
Icom IC-R100 - mint condition.	£275
Yaesu FRG-7700M + ATU	
Pocom AFR-2070	
Realistic DX-394	ETEL
Icom IC-R7000 + book	CTEL
Roberts R-600	ETEL
Roberts R-876	ER5
Yupiteru MVT-7100 boxed	£150
AOR AR3000A VGC	

SHORTWAVE SHOP

01202 490099

01202 490099	
HF TRANSCEIVERS	£575
Icom IC735 HF 100W-Base - Good Condition	
Index QRP PLUS HF 5W CW/SSB All Bands	£350
Kenwood TSSO & ATSO Mobile RF and ATEL	
Trio TS830M HF with Valve PA	1275
Yaesa FT747GX Basic Spec HF 100W Base	_£395
Yaesu FT77 Basic HF with FM-Board	_£325
ATUs Diawa CNA 1001 × Auto ATU	£145
MFJ-956 SW/MW/LW Receive ATU	£30
VHEAGUE	
Icom IC-P4ET 70cms Handheld with Al	£135
Icom IC02E 2M Handheld with Keypad	
fret PRC-638 30-80MHz FM 4W 25KHz Spacing	
Kenwood TM751E 2M Multimode Mobile 25W	
Trio TR9130 2M Mobile Muhimode 25W	£295
Yaesu FT400R 2M Multimode Base 10W. Yaesu FT290R11 - 2M M/mode Bracket & Amp	£225 £395
Yaesu FT290RII - 2M Nomode Mobile	£325
Yaesu FT40R Compact 70cms H/Held	1139
AOR 950 VHF/UHF Mobile Scanner	£135
Drake SW8 HF. Gen Cov Rx with VHF Air	£349
John JC-R70 Deluxe HF General Coverage RX.	E495
Icom IC-R7000 VHF/UHF Comms Receiver	£595
JRC NRD525 Deluxe HF Rx - MINT	_£495
Lowe HF125 HF Gen Cov RX Adjustable Filters. Lowe HF225 HF Gen Cov RX Adjustable Filters.	_E199 _£325
Trio IRSOUS Ham Bund HF Receiver	£85
Yaesu FRG9600 VHF/UHF Communications RX	£295
Yaesu FRG8800 with VHF	£495
SCANNERS	
Alsneo DI-X1E Compact H/Held Scanner	_£135
Lowe FS10 10Ch Marine Scanner Realistic Pro38_10Ch FM H/Held Scanner	£75
Realistic Prostal UCh FM H/Held Scienter	
Yupiteru MVT/000 8MHz-1300MHz Scanner	
MISCELLANEOUS Diamond SX-400 VHP/UHF 200W SWR Meter	£59
Diawa AF606K Active Audio Filter	£75
Diawa DK210 Kever	£85
Icons AG-25 2M Masthead Preamp	£89
Microset R432-90 - 90W 70cms Amplifier	_£349
Microwave Modules 30W 70cms Amplifier	£95
Optoelectronics 3300 - Frequency Counter	
Scopex 4S6 6MHz Scope - As New	
SEM QRM Eliminator Filter Unit	250
Spectrum TRC6-10 10M->6M Transverter	E155
Welz SP400 130-500MHz-L50W SWR Meter	£85
Yaesu FP700 Heavy Duty 20A Matching PSU	.095
Yaesu G500A Elevation Unit - VGC	£165
Visit our WEBSITE!	
http://www.xhormeave.co.uk. For latest updates	E.,
Disclaimer	

Advertisements from traders for equipment that is illegal to possess, use or which cannot be ficensed in the U.K. will not be accepted, While the publishers will give whatever assistance they can to readers or buyers having complaints, under no circumstance will the magazine accept liability for non-receipt of goods ordered, late delivery or faults in manufacture.

PHOTO ACOUSTICS

01908 610625

01900 010025
HF TRANSCEIVERS
Icom IC-761 100W General Coverage transceiver
with built-in auto ATU and PSU,
Icom IC-756 (SUPERB) 100W HF General
coverage + 6M + VDU + DSP All Mode Still has
18 months warranty £1250.00
JRC JST-135 100W HF General Coverage
transceiver ALL MODE fitted with BWC (Variable
Bandwidth Control) and PSU (MINT) £899.00
Trio TS-770E 2m/70cm multimode base station
10W.on both bands. Mains powered
Yaesu FT-736R Fitted with 2m/70cm & 6m
(excl cond)
Kenwood 171-75E 2m/70cm hand-held CW carger,
nicad & aerial
SHORTWAVE & SCANNING RECEIVERS
HF-150 general coverage receiver
Icom IC-R7100 Widehard HF/VHF/UHF Receiver
ALL MODE (SUPERB) 6629.00
AOR-7030 General Coverage receiver ALL MODE
(SUPERB RECEIVER) 2349.00
Icom IC-R7000 Wideband HE/VHF/UHF toseiver

ALL MODE, built-inPSU... Yaesu FRG-100 General coverage receiver (MINT COND) with PSU..... Trio R600 General coverage receiver (Ideal E199,00E699,00 PSU. (SUPERB UNIT) Kenwood R5000 General coverage receiver fitted with VHF unit (ALL MODE), C/W box & AOR-3000 Wideband receiver, ALL MODE, £429.00 computer controllable.... Realistic DX-394 General coverage receiver, ALL MODE

Yupiteru VT-125II Airband handheld receiver
(EXCELLENT RECEIVER) €99.00 £109,00 Nevada MS-1000 Wideband receiver AM/FM/WFM (Mobile/Desk).....

Vantan a La Cambine Dearl	21/2.00
VEF/UHF TRANSCEIVERS	
Yaesu FT-290RJI 2M Multimode c/w mat	chine
25W linear, carry case box & manual	
Yaesu FT-290RH 2M Multimode	
Yaesu PT-290R1 2M Multimode	
Yaesu FT-4700 2M/70cms mobile.	
Kenwood TM-431E 70cms mobile	
Kenwood TM-701E 2M/70cms mobile.	
Kenwood TM-411E 70cms mobile	
Alineo DJ-580E 2m/70cms handheld, wid	
(CCCIVE	
Afinco DJ-FIE 2M handheld	E140.00
Alinco DJ-180E 2M handheid (AS NEW)	
Kenwood TH-21SE 2M Handheld c/w spe	
mic.	E129.00
Kenwood TH-28E 2M handfield c/w speak	her mic,
CBC	£129.00
Trio TR-9000 2M Multimode 10W	£199.00
, aminora il inn	
ACCESSORIES	a sa to
200W Dummy Load	_ £49.00
LAR VHF ATU	£.39.00

MULTICOMM 2000

01480 406770

HF TRANSCEIVERS	
ALINCO DX-70 NEW	£529
ALINCO DX-NIT AS NEW (BOXED)	5579
ICOM IG/06 AS NEW	£599
KOMLIC-725 AS NEW	E479
ICOM IC-720 AS NEW + CW FILTER	£599
ICOM IC-735 (BOXED)	£499
ICOM IC-735 (BOXED) AS NEW	£475
ICOM IC-735 (BOXED) AS NEW	_(469
KENWOOD TS. 680S HF 4-6-MTRS	£499
KENWOOD TS-180S GOOD CONDITION	£325
KENWOOD TS-570D + CW : TXCO (EX-DEMO)	.2995
KENWOOD TS-850SAT MINT CONDITION	_EN69
KENWOOD TS-850S AT MINT CONDITION	6000
KENWOOD TS-450SAT MINT CONDITION	£849
KENWOOD TS-850SAT MINT CONDITION	EEES
KENWOOD TS-940SAT (BOXED) AS NEW	
SWAN LINE UP INCLUDING 2-TX/RX	£375
YAESU PT-102 (JUST SERVICED)	E269
YAESU FT-767GX HF + 2-HTRS, GREAT COND.	ESHI
YAESU FT-990 HF TRANSCEIVER GREAT COND.	
YAESU FT-980 HF TRANSCEIVER GREAT COND	
YAESU FT-990 AS NEW	£958

VHE/UHF TRANSCEIVERS	
ALINCO DIGSEY EX DEMONSTRATOR	
ICOM IC-271 2-MTR, MULTIMODE BASE	£32
ICOM IC-201E 2-METRE MULTI-MODE 25W	
ICOM IC-2E 2MTR HANDHELD	(69)
ICOM IC-ZUE 2-MTR HAND HELD	_E10
ICOM ICU-16T FOCMS HANDHELD AS NEW	CHI
KOM ICW-21-ET DUAL BAND HANDIE	E19
KENPRO KT-22 3-METER HAND/HELD.	- 17
KENWOOD TH-36 + ACCESSORIES.	116
KENWOOD TH-28E 2-MTR HANDHELD	(3)
KENWOOD TH-75E PLUS EXTRAS	£15
KENWOOD TH-78E DUAL BAND	_£17
KENWOOD TH-7KE DUALBAND + XTRA BATTE	RY ELT
KENWOOD TM-301A 30WAFT 2-METER FM	612
	. 517
KENWOOD TM-721E DUAL BAND MOBILE	. £772
KENWOOD TS-730 VHF/UHF BASE	£39
STANUARD C-508 (EX-DEMO)	[]9
YAESU FR-290R MK-IL(BOXED) AS NEW	(23
YAESU FT-10R 2-METER HAND HELD	
YAESU PT-211-2-MTR. MOBILE	FILE
YAESU FT-211-2-MTR. MOBILE	
YAESU FT-290R MIK-LAS NEW	
YAESU FT-30008113-WEEKS OLD:	£33
VAESU FT-480R (MINT CONDITION)	1716
YAESU FT-MOR (MOXED) YAESU FT-MOR (MINT CONDITION) YAESU FT-726 2/10/HF YAESU FT-726 2-MTR. TRIBAND MULTIMODE	25
YAESU FT-480R (MINT CONDITION)	623
YAESU FT-736 2/70/HF	156
YAESU FT-726 2-MTR. TRIBAND MULTIMODE	(33)
YAESU FT-726 2/10/AIF/SAT	555
YAESU FT-727R DUALBAND WITHALL ACC	13
YAESU FE-736 BASE MULTIMODE, 2-70	
YAESU FT-736 BASE MULTIMODE, 6-2-70	
YAESU FT-736R 26/70 CTCSS ETC	_039
	0

· · · · · · · · · · · · · · · · · · ·	
ACCESSORIES	
ALINCO 2-MTR LINEAR-FW IN SUM-OUT UNUSED	13
BNOS 144/100/10 LINEAR.	E11
HOKA CODE 3 V5 ALL OPTIONS.	049
ICOM AT-100 AUTO ATU MINT.	194
ICOM IC SP-3 SPEAKER	16
ICOM PS-15 20-AMP PSU	57
ICOM RC-12 REMOTE	D
ICOM RM-3 REMOTE	. 64
KENWOOD AT-230 (BOXED)	69
KENWOOD AT-250 AUTO ATU	518
MF7-247 HF ANTENNA ANALYSER	.09
MFJ-948 300W ATU (EX-DISPLAY)	.09
MICROWAVE MODULES 100/14/LS AS NEW	
MICROWAVE MODULES 30/VIAH LINEAR	
RAN 6-MTR. TXVT/2-MTRS. IN	116
TOKYO HF LINEAR (COST £1779 6-MONTHS AGO	1874
WELZ SP-122 HF SWR POWER METER	_19
YAESU FC-757 AUTO ATU.	
YAESU FL-2025 2-MTR LÉNEAR (BOXED)	59
YAESU FL-210US INC, WARC'NEW PA'S.	_039

PLEASE MENTION TRADERS' TABLE WHEN ENQUIRING ABOUT ANY ITEMS ON THESE PAGES!

Alinco DJ-G5 Dualband Handheld -- boxed .£180

SDU-5000 Spectrum Display Unit - as new £599
AT-230 - box 959 £175
MFJ-784 boxed £175

SP-102 speaker

£175

HANDHELDS

Kenwood TH-79 boxed...

Datong FL-3.

kenwood TH-27 - boxed ... Yaesu VX-1R - complete,...

Mail Order to: Eydon, Daventry,

Northants. NN11 3PT **T** 01327 260178







Build Your Station in Easy Stages!

DC2000 SSB & CW Receiver Kit

Great for the beginner as well as the experienced QRPer. Plug-in band system. DC2000 Kit: £22.90 (one band module included). Extra band module kits: £7.90 each, from 160 to 10M. HA22R hardware (pictured top left): £18.90.

TX2000 QRP Transmitter Kit

5W CW RF output (adjustable) on 160 to 20M bands, about 1W on 10M. Plug-In band filter. Very clean signal. Use with Rx and linking module for transceive. TX2000 Kir: £24.90 (with one band filter). Extra band filter kits: £6.90 each. HA23R hardware pack (pictured lower left): £16.90.

LM2000 Linking Module

Fits in receiver to link to transmitter. Side-tone, muting, IRT, CW filter. Kit: £16.30

Total to build this QRP Station: £99.90 (plus postage)

Multiband SSB Receiver DXR20, Covers SSB and CW on 20, 40 & 80M bands as standard. Optional extra plug-in band modules available. Can link to TX2000 or AT160 for transceive (by adding LM2000 linking module). Versatile and

DXR20 Kit: £39.90. DCS2 "S meter" Kit: £10.90. HAZOR hardware pack: £28.90

popular, with great performance!

Great projects for Holiday, Portable and the Home Station!

HOWES

Audio Filter - £29.80!

Clean up your reception!

Reduce noise and interference . Sharp SSB/Speech filter with faster roll-off than IF

crystal filters! - 300Hz bandwidth CW filter - Printed and punched front panel - All aluminum case - Simply connects between radio and external loudspeaker or headphones -

Suits receivers & transceivers • ASL5 Kit plus HA50R hardware: £29.80

ACCESSORY KITS

AA2	Active Antenna, 150kHz to 30MHz	€8.90
AA4	25 to 1300MHz Active Antenna	£19.90
AB118	118 to 137MHz Active Antenna	£18.80
ASU8	RX Antenna Selector/Attenuator	£27.90
CSL4	Internal SSB & CW Filter for our RXs	£10.50
DCS2	"S Meter" for direct conversion RXs	£10.90
CBAZ	Counter Buffer (fit to Rx to feed DFD	5) £5.90

Add-on Digital Readout for superhets £49.90 OFD5 Digital Frequency Counter/Readout £54.90 Scanner Preamp, 4 to 1300MHz €15.90 Morse Side-tone/Practice Oscillator ST2 £9.80 SWB30 SWR/Power Indicator, 30W 1-200MHz £13.90 Crystal Calibrator, 8 intervals + ident £16.90

(optional hardware packs are available to suit many of the above klts, please enquire)



Top Value Receiving ATUs

CTU8: covers 500kHz to 30MHz. Efficient, flexible "T match" circuit, SO239 sockets. Improve your antenna performance!

Factory Built: £49.90. Kit (including case and all hardware): £29.90.

CTU9: as CTU8 plus balun, bypass switch and terminal posts. The fully featured Rx ATUI Factory Built: £69.90. CTU9 Kit (including case and all hardware): £39.90.

Please add £4.00 P&P, or £1.50 P&P for electronics kits without hardware.

HOWES KITS contain good quality printed circuit boards with screen printed parts locations, full, clear instructions and all board mounted components. Sales, constructional and technical advice are available by phone during office hours. Please send an SAE for our free catalogue and specific product data sheets, or you can browse this information on our Internet Website (URL at top). UK delivery is normally within seven days.

73 from Dave G4KQH, Technical Manager.



BURN SPEC OW OFFER



FIVE OF THE BEST DFFERS AT THE SHOW SUBSCRIPTION DFFEES

Klingenfuss - Guide to Utility Stations. 15th edition 1997. £35.00.....£15.00

Klingenfuss - Guide to Worldwide Weatherfax Services. 16th edition 1996/97 £25.00....£10.00

Seeing By Wireless 2nd edition 1997. £4.95....£3.00

Ferrells Confidential Frequency Listing 10th edition. £19.95.....£10.00

Short Wave Communications Peter Rouse. £4.50....£3.00

Practical Wireless and Short Wave Magazine subscription offers

AVAILABLE TODAY

PW 2 issues FREE. 14 issues for the price 1 year of 12£25.00 3 years 3 years for the price of 2£50.00

SWM 1 year 14 issues for the price of 12....£30.00 3 year 3 years for the price of 2£60.00

JOINT OFFER

1 year 14 issues for the price of 12....£50.00 3 years 3 years for the price of 2£100.00

THE BOOK OFFERS ARE ONLY AVAILABLE AT THE WOBURN RALLY AND ARE ONLY FOUND ON OUR STAND. THESE ARE NOT BY MAIL ORDER.

RadioScene

VHF REPORT

REPORTS & INFORMATION BY THE LAST SATURDAY OF EACH MONTH.

DAVID BUTLER G4ASR, YEW TREE COTTAGE, LOWER MAESCOED, HEREFORDSHIRE HR2 0HP

TEL: (01873) 860679

E-MAIL: butlerd2@boat.bt.com

Packet Radio @ GB7MAD

UK DX Cluster @ GB7DXC

THIS MONTH DAVID BUTLER G4ASR HAS NEWS OF ADDITIONAL ACTIVITY ON THE 70MHIZ BAND AND A NEW 40MHIZ BEACON BAND. THERE'S ALSO DETAILS OF EUROPE'S LARGEST VHF CONVENTION IN WEINHEIM.

The great news this month is that according to an E-mail received from Stane S53VV all Slovenian (S5) Radio Amateurs now have authorisation to use the 70MHz band. The permit came into force on June 13 and allows all licence classes to use the band on a secondary basis.

The Slovenian band plan is virtually the same as ours; 70.000-70.030MHz exclusively for beacons, 70.030-70.150MHz for beacons, c.w. and s.s.b., 70.150-70.250MHz for c.w. and s.s.b., 70.250-70.300MHz for other modes and 70.300-70.450MHz for narrow band modes (presumably narrowband f.m.). The power limits are 100W output for 1st Class operators and 50W output for 2nd Class operators. I wonder who will claim to be the first UK operator to work \$5 on the 70MHz band?

Additionally from June 13 (as part of an IARU initiative) at beacon band between 40.660-40.700MHz has been authorised. The beacons must use narrowband f.s.k. with a power limit of 10dBW e.r.p.

On the 50MHz band the power limits have been raised to 100W for 1st Class operators and 50W for all other licence holders and the band has now been made available to all licence classes. (They've also been given access to the 3.4GHz band and 135kHz). Further to this comes news that

the Portuguese station CT1DHM was hoping to receive a special permit in June to allow s.s,b. operation on the 70MHz band. This should be one to look out for if it turns out to be legal.

Frank van Dijk PA3BFM passes on the news that he is now set up for crossband operation between the 50 and 70MHz bands. Crossband operation, for those that don't know, simply means transmitting on one band (50MHz) and listening on another (70MHz) for a reply.

You can use any band you wish but for DX-type contacts it's normal practice to use the 28 50, 70 and 144MHz bands. Popular centres of activity are 28.885, 50.185, 70.185 and 144.185MHz but please remember to move off these specific frequencies once contact is established.

Microwave operators adopt similar practices (called talkback) by listening on 144.175 or 432,350MHz and transmitting on one of the s.h.f. hands. At the OTH of PAREM an Icom IC-706 MkII transceiver and 3-element Yagi are used to receive signals on the 70MHz band, Frank mentions that he is looking for schedules with suitably equipped 50/70MHz ÚK stations. He can be contacted by telephone at 0031 302287223 or via E-mail at six@knoware.nl

DUTCH NOVICES

In 1997 the International Amateur Radio Union (IARU) made alterations to the 144MHz band plan which necessitated v.h.f. beacons moving to the sub-band 144.400-144.490MHz. Unfortunately just prior to this event the Dutch authorities granted permission for Novice licensees (PD) to use the band 144.440-144.490MHz for single-sideband (s.s.b.) and Morse (c.w.) contacts. This was an inopportune coincidence but one which east coast DXers had to live with until the Dutch authorities revised the allocation.

Fortunately changes have recently been made and from June 1 all PD0-PD9 Novice call signs should now use the subband 144.275-144.350MHz for s.s.b. and c.w. Additionally Dutch Novices can use 144.110-144.130MHz for c.w. and 144.992-145.795MHz for

data and f.m. telephony. They also have access to the 430MHz band with allocations between 430.000-432.500MHz and 433.392-433.583MHz. In all cases the maximum allowable power is 25W.

WEINHEIM CONVENTION

Wolfgang Mahlke DF1GW has reminded me that this year's Weinheim v.h.f. exhibition and convention (the 43rd) is being held over the weekend of September 19-20. The event is certainly the largest specialist v.h.f. meeting in Europe, if not the world, and caters for anyone interested in the v.h.f., u.h.f. and microwave bands.

The venue in the centre of Weinheim (JN49) is easily accessible by road, being situated close to the main autobahn between Darmstadf and Heidelberg. The event last year attracted more than 9400 visitors to a stadium area of some 7000 square metres where a total of 500 flea market stalls and 110 commércial exhibitors were located.

In addition there was a comprehensive series of lectures (36 in total) held in an adjoining school. A large proportion of these were given in English and were aimed at up-to-date aspects of the hobby.

For example Matajaż Vidmar \$53MV introduced his zero-i.f. transceivers for the 1.3G, 2.3 and 5.7GHz bands and Stefan Stegar DL7MAJ discussed Amateur Radio via orbital satellites. For many though the event is really about meeting and socialising with like-minded amateurs from all over Europe.

Although you can stay in one of the nearby hotels many people (including myself) prefer to stay in a tent, caravan or mobile home at the Weinheim Radio Club (DLOWH) site. Although facilities are basic there are toilet and washing facilities available. There's no formal charge for camping but it is normal to make a donation for its use.

Over 200 people camp on the site (shown in the photograph, Fig. 1), many turning up on the Friday afternoon in readiness for the evening barbecue. In my opinion this event is one of the highlights of the trip and it never ceases to amaze me that everyone makes it to the convention on the following day!

On the Saturday evening the German magazine *Dubus* hold a dinner in a local brewery. This is a very popular event and you can meet many DXers that specialise in tropo, meteor scatter (m.s.) or earthmoon-earth (e.m.e.) communication. Then it's back to the camp fire at DLOWH for some more socialising!

Contact me (details at the head of this column) if you want more information regarding this event.
Alternatively you can telephone the organisers on 0049
6201592091 or access the Weinheim Convention page on the Internet at

http://www.hamradio.de/wein

ON THE AIR

Following the first real signs of Sporadic-E (Sp-E) propagation in April the season really got going during the month of May with almost daily openings being recorded on the 50MHz band. As expected this band was open to virtually all countries throughout Europe with contacts up to 2000km away being easily made.

According to my DX Cluster records over 44 European countries were worked from the UK during May. It was good to see increased activity from the ex-Russian Republics with stations such as EK6AD (LN20), ER1AAZ, EU1AB (KO33), US5CCO (KN59) and UT1PA (KO21) being worked by many operators. I'm not certain how many of these stations actually have permits though.

On a number of days propagation also extended into the eastern Mediterranean area and the Middle East. Among the stations worked were JY9QJ (KM74), 4X1IF (KM72), 4Z5JA (KM72) and 5B4/EU1AA (KM64).

The Lebanon beacon OD5SIX (KM74) was heard in the UK on May 16, 18, 19 and 29 as was the Cyprus beacon 5B4CY which was also recejved on the 70MHz band.

Contacts with stations such as CN8LI (IM64), CT3FT (IM13), EH8BPX (IL18) and EH9Al (IM75) were also made and all count as Africa of course. A few dedicated enthusiasts also managed to work into deepest Africa during an opening on May 18. The event was caused by trans-equatorial propagation (t.e.p.) assisted by Sp-E. The station of Z22JE (KH52) located in Zimbabwe was worked between 1700-1730UTC and the Malawi beacon 7Q7SIX was also heard around the same time. Another opening to Z22JE also occurred on May 20 at the same time. The station of 3C51 (Equatorial Guinea) was heard by G3IBI on May 25 and it is believed a ZS6 station was also

RadioScene

received in the UK at the same time.

The onset of the Sp-E season has generated a useful number of reports and the first out of the bag is one from John Hilton GM1ZVJ (1086). He has a choice of transceivers, using either a Yaesu FT-726R (10W) oran Alinco DX70TH (100W) into a 5-element F9FT Yagi at 10m above ground.

John caught his first Sp-E opening on May 3 working CT1DNE (IN51) for a new country. In the period May 14-16 he found conditions very good to the south working many stations in Italy and Spain

Noel Moore GI7CMC passes on the news that the Belfast Royal Academy MI1BRA has recently installed a Yaesu FT-690R transceiver running 3W output and a W2000 vertical antenna in order to permit some novice operation on the 50MHz band. One of the club's novice operators Jonathan Cummings 211FVN was pleasantly surprised to make his first contacts from the station during Sp-E openings on May 25-26. Stations contacted by Jonathan included IK4WTU, IW5BML, OK1FBI, \$57CBP. \$59F and 9A1CCB

Jamie Ashford GW7SMV mentions that at his QTH (1081) the 50MHz Sp-E season has been very slow to start. However, in a two week period commencing May 15 Jamie made s.s.b. contacts with stations located in CT, DL, EH, I, ISO, IT9, LA, LY, OE, OH, OK, OZ, SM, SP, S5, YO, YU, ZB2, Z3, 9A and 9H so conditions couldn't have been that bad.

Notable contacts included the stations of LY2BI (KO14), ZB2CF and ZB2/DL3JMM (both in IM76) and Z32MA (KN02). Jamie uses an Icom IC-575H running 100W into a 4-element Yagi. Andrew Edgcombe G6TOI (IO80) has been inactive for a number of years but is once again QRV on the 50MHz band.

Andrew uses a Yaesu FT-221 transceiver into a Mutek transverter running 10W output into a 4-element Jaybeam Yagi at 12m above ground. During May a total of 9 countries (CN, EH, ES, I, ISO, OE, SP, LY, 9H) were worked via Sp-E propagation.

At the station of Jerry Russell G4SEU (1092) s.s.b. contacts were made on May 1 with CN8LI and CN8NK (both Moroccan stations being in IM64), EH7AH (IM67) and EH9AI (IM75). Other stations worked to the south included EH8BPX (IL18) and EH9IB (IM85) on May 14 and CT98CIU (IN61) on the following day.

Jerry was pleased to note increased activity from Romania (perhaps more permits have been issued) making contacts on the 50MHz band with YO2LAM (KN05) YO3ACX, YO3APJ and YO4FRJ/P (all in KN34) and YO7CGS (KN15). During the first 5-months of this year G4SEU had worked 31 countries on the 50MHz band. He mentions that he has just received, from the RSGB v.h.f. awards Manager, a certificate sticker for 375 confirmed squares and 90 confirmed countries

Although no European Sp-E contacts were reported on the 144MHz band during May I have received details of events across central parts of the USA which occurred on May 28-29. John W4UE (EM90) believes he may have set a new record when he contacted KF7UV (DM08) at 0113UTC on May 29. The contact was on 144.200MHz s.s.b. and calculations give the distance as 3652km, some 157km further than the existing North American record.

AURORAL OPENINGS

As I mentioned last month the beginning of the period saw a large increase in geomagnetic activity which gave rise to auroral back-scatter openings on May 2, 3, 4 and 5. Although all events were relatively weak in the UK the openings on May 2 and 5 did produce some reasonable DX on both the 50 and 144MHz bands.

Jerry G4SEU was active on the 50MHz band during the event on May 2 contacting seven Scottish stations (in IO67, IO75, IO85, IO86 and IO87) and GIOOTC (IO65) between 1512-1653UTC. The station of GM1ZV) also participated in the opening, from 1500-1725UTC making s.s.b. contacts with EI7GL (IO51), GOAEV (IO81), GOUYI (IO82), G3FPQ (IO91), GM0GLV (IO75), GM0HGF (IO67) and GW0GEI (IO73).

Situated in South Wales the 144MHz station of GW7SMV runs 100W from an Icom IC-275H into an Eagle 10-element Yagi. On this band Jamie caught both auroral openings, working four GM stations and OZ/PEINGE/P (JO45) on May 2 and MM08QI (IO85) and



Many people attending the Weinheim Convention choose (like David G4ASR to camp for the weekend.

MM1BUO (IO87) in the event on May 5. The auroral conditions 27-days later (approximately one solar rotation) on May 29 were much weaker with only stations in the north of England and Scotland reporting any noticeable DX signals.

QUIET CONDITIONS

Nigel Booth, a s.w.l. from Norwich, reports that he found tropospheric conditions on the 144MHz band relatively quiet, during April. His receiver is an Icom IC-290E and the antenna is a 5-element Maspro Yagi.

On April 16 he heard PA3GOX, his best DX so far. Hopefully, Nigel, you may have heard further afield during this summer's Sp-E openings. Tropo conditions during May were also generally uninspiring but there were some brief enhancements particularly on the u.h.f. and s.h.f. bands.

David Dodds GM4WLL was hoping that conditions would be 'up' for the RSGB 144MHz contest held on May 2-3. Using a Trio TR9130 transcelver into a Tokyo 100W amplifier and an 8-element Yagi he operated as GM4WLL/P from an elevated site in the Borders Region.

David thought that the hot weather might encourage widespread tropo ducting but all he found was a limited opening across the North Sea to the southern part of Norway. A total of 151 stations were worked in 7 countries, the best DX being LA2PHA (JO38 at 639kms), LA1ZE (JO28) and LA6LI (JO38).

Other notable stations worked included GOMSA/P (JOOD), G4ADV/P (IO70 Comwall), GMOHTT (IO89 Orkney Islands), GM4CQR/P (IO67 Benbecula in the Western Isles) and E13GE (IO63). One other station worth mentioning was that of G1WQC located on the Isle of Wight (IO90). Using only 50W to a Halo antenna Ricky was a clear 52 with GM4WLL/P over a path of 577km. David comments that

you don't need a tall mast of multiple arrays to work long distances.

MARITIME MOBILE

Now I'll turn to another update received from Andy Adams GW0KZG/MM aboard the Royal Research Ship Charles Darwin. During May he was active from a number of 'wet' locator squares in the North Atlantic Ocean mainly to the west and north of the Shetland Islands.

Operation was carried out on the 144MHz band using a Trio TR9130 transceiver and a 3CX800A7 amplifier running 500W output into an 11-element Yagi. Normally whilst carrying out his paperwork duty Andy has been monitoring the s.s.b. calling frequency on 144.300MHz but apart from receiving 'pings' of signals via meteors that frequency has generally been dead.

Several weak tropo signals have been received from Dutch stations being worked on m.s. around 1000km distant but these have not been of sufficient strength to be able to try for a contact. Apart from one QSO on May 30 with LA2BR (JP20) whilst Andy was in locator IP81 no other tropo signals have been heard.

Andy did manage to catch a brief auroral opening on May 29 between 1615-1700UTC whilst in locator square IP80. Two contacts were made on c.w. with the stations of DL9MS and OZ1BUR and one on s.s.b. with OZ6ABA.

As there was no Sp-E propagation on the 144MHz band during May most of the contacts from GW0KZG/MM have had to be made via high speed meteor scatter (h.s.m.s.). Contacts via this mode were made with LY2WR, OH5IY and with 18 stations in DL and PA.

UK stations didn't miss out as GOCUZ, GOFIG, G3IMV, G4FUF, G4PIQ, G4YTL and G4ZH1 all appeared in the log book. Collin Morris GOCUZ (IO82) reports that he was very pleased to work Andy (whilst in IP91) as he was using a small make-shift antenna at the time.

WEST COAST PROPAGATION

Although it's early days yet for F2 propagation, now might be a good time to remind operators that Europe is still 'rare' on the West coast of the USA. Art KB7WW (ex-WA7RTA) sent an E-mail mentioning that many (W6 and W7) operators active on the 50MHz band during the last solar cycle still need Europe for the Worked Ali Continents (WAC) award.

Art reports that one of the problems is that there are few active operators between central USA (WO call area) and the West coast. He thinks that most European operators left the band far too early after an opening instead of waiting another hour or so to see if propagation moved further west.

Art reckons you really must stick around, listen and make some noise after you think the band has gone dead. He also makes the point that many W6/W7 operators are proposing to operate on c.w. below 50.100MHz to get away from the QRM of the East coast operators.

During the last cycle a number of UK stations (including myself) did work into the W7 call area. Looking back at my records for 1989 showed that the best time for this area was between 1700-1830UTC.

If you want to work into W6 (propagation permitting) you might have to wait to 1900UTC or later. Unfortunately this will be midmorning in Los Angeles or San Francisco and most operators will probably be at work. If the band does open up then it's more than likely that contacts will be made on c.w. I suggest you start to get some practice in now.

EXPEDITIONS

Keep a look out for the Jersey Amateur Radio Society who are planning to go to Maitresse Ile located on the Minquiers reef (IN88). Joe Bette-Bennett GJONYG reports that they will be there to operate in the Islands On The Air (IOTA) contest during the period July 25-26.

When loe is not operating in the h.f. contest he will be active on the 50MHz band. Equipment will be a Yaesu FT-650 transceiver and a 5-element F9FT Yagi. The society also plan to go to Maitre Ile on the Ecrehous reef (IN99) on September 5-6 and will be QRV again on the 50MHz band. All of this activity is very much dependant on the weather since the group must use a dingy for the last 100m or so.

DEADLINE TIME

That's it again for another month - it's deadline time. The summer Sp-E season is now at it's peak so don't forget to pay close attention to the 50 and 144MHz bands.

I want to hear what DX you've been working so please forward any reports, news, comments or photographs to the address and by the date given at the top of the column.

THANKS FOR YOUR LETTERS AND GOOD LUCK WITH THE SUMMER DX. SEE YOU AGAIN NEXT MONTH.

73 David GAASR

HF FAR & WIDE

REPORTS & INFORMATION (AND PHOTOGRAPHS) BY THE 15TH OF EACH MONTH PLEASE.

LEIGHTON SMART GWOLBI, 33 NANT GWYN, TRELEWIS, MID-GLAMORGAN CF46 6DB, WALES

TEL: (01443) 710749 (9AM - 6PM)

FAX: (01443) 710789 (9AM - 6PM)

LEIGHTON REPORTS THAT DESPITE BAND CONDITIONS RANGING FROM 'MEDIOCRE TO PATCHY' SOME EXOTIC DX HAS BEEN WORKED AND OUR HF REPORTERS HAVE BEEN BUSY!

We're leaving the month of May behind as I write this month's column, and our reporters say that band conditions have ranged from mediocre to patchy, and even non-existent! Not a very merry month of May for some eh?

Certainly, the great deal of solar activity that's been taking place has had a very detrimental effect on the high frequency bands. On some days conditions were so bad that people even admit to checking whether their antennas were still connected to their radios!

We all expect some sort of disturbance when the sun becomes more active, and we tend to learn to live with it. But nevertheless, a fade-out can literally wipe out amateur activity on the bands sometimes for days on end, and can be a pretty annoying event!

However, it's not all bad news, as our reporters show, with quite a bit of exotic DX being worked despite the poor propagation conditions.

Really speaking, these sort of conditions are where a beam

antenna has a very noticeable edge over those of us who use simple wire antennas, but having said that, don't give up if you are using such simple antennas! Very often it pays to persevere, and as all amateurs know - and certainly as our reporters show this month - being in the right place at the right time is what it's all about!

YOUR REPORTS

Space is at a premium this month, so I'll delve straight into your reports, starting with the 7MHz band.

First up comes Ted Trowell G2HKU from the Isle of Sheppey in Kent. Ted says that poor conditions and fine weather for gardening means that radio has taken a back seat, but offers two 7MHz c.w. contacts in the shape of V31HE (Belize) and CO2HT (Cuba), both at 0600UTC.

Sean Gilbert G4UCI in Milton Keynes, just using 3W of C.w. worked HB0/N7OV (Lichtenstein) at 2300, while 30W brought contacts with T15NW (Costa Rica), and NP3G (Puerto Rico) at midnight, while operating at 2000UTC gave him a contact with JW/D}3KR on Svalbard Island.

THE 14MHz BAND

The 14MHz band was where most of our reporter's DX traffic took place this month. Our Intrepid Yeovillan reporter, Don McLean G3NOF has been rather busy here, working on s.s.b. to contact BY1QH (China) at 1451, FM5DN (Martinique Island) at 2300, FR5HA (Reunion Island) at 1618, HS1RU (Thailand) at 1749, KG4WD (Guantanamo Bay) QSL via W4WX at 2300, VP8CTU (Falkland Islands) at 2042, QSL via Christine, PO Box 260, MPA, Falkland Islands, and 3B7RF (St. Brandon Island) at 2000UTC, (QSL to

Also busy on '20' this month was Carl Mason GW0VSW of

Skewen in West Glamorgan. A low power buff, using just 4W of c.w., Carl worked ZL4SEA (New Zealand) at 0600, T9/G0AYD (Bosnia) at 0900, HP1AC (Panama City) at 2200, while 4W of s.s.b. brought in ZB2FX (Gibraltar) at 0900, FG5FC (Guadeloupe) at 2137, and V44KMC (Nevis Island) at 0043UTC.

Being in the middle of exams doesn't give one much time to play 'wireless' but Eric Masters GOKRT, of Worcester Park in Surrey, another arch-QRPer, managed to hook up with RV3YW and RU3WS (Russia) with just 5W and a wire antenna.

Meanwhile in Milton Keynes our cheerful 'mobileer' Charlie Blake MOAIJ has been taking advantage of the fine weather to work the bands from his mobile station. Charlie latched on to CT3/DL6NBR (Madeira Islands) at 0930, RA2FI/MM (somewhere in the Baltic Sea) at 1052, K1UA (USA) at 1125, and 3V8BB (Tunisia) at 1048. Fixed operation gave him contacts with JY4MB (Jordan) at 0500; and SV1TP/P (Poros Island) at 1432UTC.

THE 18MHz BAND

On the 18MHz band, Don G3NOF again used s.s.b. to hook up with AP2KSD (Pakistan) at 1748, BD4ED (China) (QSL via PO Box 085 299, Shanghai). Also worked were TF3FK (Iceland) at 0930, HL3VQ (South Korea) at 1245, 9V1ZB (Singapore) - QSL via JL3WSL, and VP9KK/M (Bermuda) at 2056UTC.

Out of the garden and on 18MHz, Ted G2HKU swapped c.w. with no less than EA8TB (Canary Islands) at 100, OM3TBG/MM (off the coast of Algeria), W7DUD (Utah) JY9QJ (Jordan), and CT3FT (Madeira Island) at around 1500UTC.

THE 21MHz BAND

Still bashing away at the low

They made 75,000 QSOs in a fortnight! Leighton GW0LBI's QSL card confirming his 1.8MHz c.w. QSO with the 4th Malyj Vysotskij Island (MV Island) DXpedition in 1992. The venture was a joint effort by the OH2AQ, OH1AF and UZ1AWT Club Stations.



RadioScene

power c.w., though this time on 21MHz, Eric GOKRT hooked up with UA3GO (Russia) at 1926, and UT5USO (Ukraine) at 1945, and a rare QRP s.s.b. contact for him, TA2DS (Turkey) at 0800UTC.

Working on the 15m band enabled Sean G4UCJ to hook up with W6GV (California) at 1603, BV4HB (Taiwan) at 0900, VU2BK (India) at 1250, XV75W (Vietnam) at 1000, UT5FB/MM (off Senegal) at 1611, and 3B8/K5KG (Mauritius) at 1050UTC, all on c.w.

Using 80W of s.s.b. this time was Carl GW0VSW, who logged contacts with 5N8SHE (Nigeria) at 1600, and 5A1A (Libya) at 1740UTC.

While again from his mobile station Charlie MOAIJ reports working 7X2ARA/P (Algeria) at 1100, 9A3NC/MM (off the coast of Western Sahara) at 1330 and EKIX (Armenia) at 1300. Finally from Charlie comes 4X50AT (Israel) celebrating 50 years of Israel's existence.

THE 28MHz BAND

Finally, just enough room for abrief peep at 28MHz. Ted G2HKU reports working ZS6ME (South Africa) and 5B4/DL1CW (Cyprus) around 1500, while Don G3NOF logged OD5PN (Lebanon) at 1617UTC.

Sean G4UC) hooked up with a string of stations including VP8CXV (Falkland Islands), R1ANL (Antarctica), and 5X1T (Uganda). He also logged TR8XX (Gabon), and LU9AUY (Argentina), all between 1200 and 1600UTC.

SIGNING-OFF

That wraps it up for this month folks! As you can see, poor conditions don't necessarily mean no DX!

Some of our reporters use high powers and beams, while others use simple antennas and relatively low powers. All have one thing in common - they all work the DX to some degree, and as that's the name of the h.f. game, all of them come out as winners!

THANKS TO ALL REPORTERS FOR YOUR SUPPORT FOR THE COLUMN, WHICH KEEPS IT A LIVELY FORUM FOR OUR READERS, ESPECIALLY THOSE NEW TO OUR HOBBY. CHEERIO UNTIL NEXT TIME!

73, Leighton GWOLBI

RADIO 'SCAPE

REPORTS & INFORMATION TO ME PLEASE.

MIKE RICHARDS G4WNC, PO BOX 1863, RINGWOOD, HANTS, BH24 2ZD

E-MAIL: mike.elaine@btinternet.com

WEB SITE: http://www.btinternet.com/~m ikespage

MIKE RICHARDS G4WNC
OFFERS SOME POINTERS ON
HOW TO GET GOING ON
THE INTERNET CHEAPLY AS
WELL AS LOOKING AT THE
INTERNET RELAY CHAT
SERVICE.

If you're vol. already on the Internet you've probably been put off by the potential cost of getting going and the complexity of deciding which of the 1001 service providers to try. So, I thought it might be useful if I gave you a few tips on how to get started on the cheap.

One of the first points to consider is the capabilities of your PC. If you have less than a 486DX33 then you will probably struggle with most of the commercial software packages as they all demand lots of memory and processing speed. This doesn't mean you can't get on the Internet - you just need to be more choosy with your Internet Service Provider (ISP) and the software you use.

You'll therefore need some expertise to make it all fit together. If you've got this expertise then you will no doubt have got yourself a faster PC! If you're lucky enough to own a suitably fast PC then getting on the Internet is really quite easy - let's face it the ISPs have to make connection simple in order to keep new business rolling in!

With a suitable PC to hand, the next item you need is a modem and a 'phone line. Choosing a suitable modem can, in itself, be difficult due to the huge choice available. But there are some really good prices around at the moment.

If you want to keep the cost

right down you could try looking out for a second-hand 33.6k modem. The 33.6k represents the modem data rate and equates to 33,600 bits per second. Whilst not the lastest, this is about the minimum speed you should be using.

You should be able to pickup a second-hand 33.6k unit resonably cheaply. The local free advertising paper is usually a good place to find bargains, and its often a good idea to see If the seller will give you a demo before you part with your cash.

If you want to go for the fastest modem technology you will need to get one of the 56k modems that you'll find advertised in all the PC magazines. At the time of writing the general VAT inclusive price for these was around £80 with special offers at around £60.

The best offer I could find was the Aries Global Commander 56k at £58 internal and £75 external. My personal preference for modems is to use external models for a number of reasons.

The most important thing to condsider for radio enthusiasts is that the use of an internal modem ties-up a valuable serial port. This creates a problem if you want to connect decoding systems for data modes i.e. Packet, Pactor, FAX, RTTY, etc.

The solution I use is to always buy external modems and use a manual data switch that connects between the required com port and the modem, decoder, etc. Don't be tempted to use any form of automatic data switch - it won't work. This is because most decoders use the serial port wires in a non-standard way which will confuse any form of automatic switch.

The use of a manual switch is by far the easiest way to add serial devices to your PC. Connecting your modem to the 'phone line is dead easy - all you need is a spare line-Jack socket.

However, if you're anything like me, every available Jack is either in use or in the wrong place! The easy answer is to get a simple two-way adapter.

If you've bought a new modem you will usually find that this adapter is included. If not, you can get one from almost any electrical or d.i.y. shop. If there isn't a handy socket you can use standard telephone extension leads to reach your modem.

The next step is to choose

your service provider. If you want to just get on the Internet at minimum cost, by far the best way is to take advantage of the 'free' offers that seem to come with just about every computer or Internet magazine.

Most computer magazines give away around a month's worth of access which is often unlimited. Whilst you usually have to go through a registration routine and give credit card details, there's no charge providing you cancel by the due date.

I ought to clarify a couple of terms at this point. While most service providers provide basic Internet access along with some Web space and E-mail accounts there is another breed of service provider. These are known as OSPs or On-Line Service Providers.

In addition to the basic Internet access, these providers have their own on-line services that are only available to their members. This usually includes lots of special interest areas as well as useful extras such as general news, weather, travel, etc. Some of the major players in this area are CompuServe, AoL and Line-One.

All the ISPs and OSPs are obvlously hoping that their free offers will persuade you to stay with them. The cheap access trick is to cancel in good time and move onto someone else's free offer!

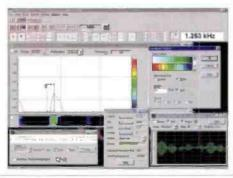
There is a snag of course. When you change ISPs you will generally have to uninstall their software and reinstall the new ISP/OSP package.

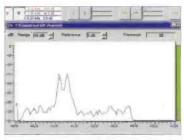
Perhaps the main snag is that you will have to keep changing your E-mail address. The advantage of using these free offers is that you can take your time to see what the Internet has to offer for you and compare the range of services offered by the various suppliers.

UPGRADES

If you've got a flash upgradable 33.6k modem, K56flex or x2 don't forget to keep an eye on the 56k Web site at http://www.56k.com to check for the availability of upgrades. Alternatively you can check your manufacturer's Web site.

The Analyzer 2000 program main screen.





An example of f.s.k. arralysis using Analyzer

CHAT WITHOUT RADIO

This month I've taken some time out to play with Internet Relay Chat or IRC as it's more connonly called. This extremely versatile service allows you to chat, via the keyboard, to other Internet users all over the world.

The system originally started back in 1988 and was pioneered by Jarkko Oikarinen in Finland. The wider potential of the system was soon recognised and it rapidly spread throughout the Internet community:



Waterfall f.s.k. analysis.

The great thing about IRC is, that you can quickly set-up a topic of conversation and start chatting. So, let's start with a fook at just how you can get started with IRC.

The first thing you need is a client - this is just the software package that runs on your PC. Like most things on the Internet there's plenty of free/demo software around so it won't cost you anything to try it out.

There are around three or four main clients for the PC but by far the most popular is mIRC. This can be found at FTP sites all over the Web or on their home page at

http://www.mirc.co.uk/index.h

The download file is around 1Mb so it should only take 5 minutes or so to download. Once downloaded installation is dead easy thanks to the built-in installer.

However, before you can start chatting you need to enter a few details via the set-up menu. You will need to enter your name, E-mail address, nickname and an alternative nickname.

The nickname is required to help make chatting easier. When you look at an IRC screen you will see that the comments from each user start

with the nickname.

Now, if you had to put your E-mail address or your full name at the start of each message your screen would soon get totally cluttered-up. To overcome this IRC systems now work with short nicknames.

These nicknames can be up to any nine alphanumeric characters long. You can also change your nickname at anytime by returning to the set-up

screen. With all this complete you can now get logged-on to a server and start looking around for an interesting channel.

Selecting a server is done through the set-up screen. All you have to do is choose a local server from the drop-down list. Next you need to 'hit' the log-on button and you're in business.

When you first log-on you will be presented with a screen showing the currently available channels. Channels in this context are virtual places - you can think of them as being a bit like a room that you can enter

to chat on a particular subject.

If this is your first time on IRC start by joining one of the newbies channels. These are specifically designed for new users so you can ask all the basic questions you like.

If you have a particular interest, i.e. radio, you can go to the Channel List button and start a search for a channel by using the Matching Text field. This could be just Radio or maybe antennas or QRP - whatever you like really. I tried this and came up with around 15 radio related channels.

I ended-up chatting with an advisor from Tech Radio in Virginia US. They operate a help service for computer problems which looks very useful. In fact there were, not surprisingly, lots of channels dealing with different aspects of computing. I suppose the only thing you need to be wary of is the unsavoury element, but this exists throughout the Web and it's the price we pay for free speech.

If you find that there are no

channels for your particular interest all you have to do is start one! When mIRC asks what channel you want to join all you do is type in the name of the channel you want to create.

Once it's been set-up the channel starts with you as the only user. You then have to wait to see if anyone else wants to join in.

When you start your channel you can also right click your mouse to set-up the conditions for the channel. A good thing to do is to add a topic - this saves having to explain the purpose of the channel to everyone who joins. From this screen you can also set-up lots of other options including banning anyone who's causing a problem.

That's about it for this quick insight to IRC - maybe I'll meet you there. When I'm on

I usually start a new channel called shortwave. If you've found any particularly good channels why not drop me an E-mail?

SIGNAL ANALYSIS

As my mention of Spectrograph a few months ago caused such a lot of interest I think it's fairly safe to assume that many of you are interested in signal analysis tools.

The latest signal analysis to hit the streets is Analyzer 2000 from Brown Bear Software. This is a comprehensive analysis tool that provides high resolution time-frequency analysis using your PC's sound card as the input device.

The analysis is very quick and allows real-time processing with sample rates from 8kHz through to 44.1kHz. However, where the Analyzer 2000 program really excels is with its multiple display and measurement options.

The multiple display and measurement options can have the main screen set-up as a spectrum analyser with a waterfall type spectrogam running immediately beneath it. The benefit of this is that you

can combine both tools to speed-up analysis of a signal.

If you want to run Analyzer 2000 you will need a reasonably last PC and the authors recommend a 486DX100 as an



anyone else wants to The mIRC main screen.

absolute minimum spec with a 166 Pentium recommended. For the operating system you will need *Windows '95* or *Windows NT 4.0*.

You will also need a 16-bit sound card with the appropriate Windows drivers and a 256 colour graphics system capable of 800 x 600 pixel resolution. Like most *Windows '95* programs, installation was very straightforward and the *Analyzer 2000* program comes



The comprehensive options from mIRC.

with a comprehensive help file to get you out of trouble.

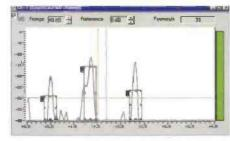
Once the system is up and running you just have to connect the signal to be analysed to the microphone input on your PC and the display will burst into life. If it's some form of data signal you're analysing I would suggest you go to the Tools menu and select 'Average'.

This will cause the display to average the incoming signal and has the effect of reducing the deflection caused by noise whilst increasing the deflection due to the coherent wanted signal. It's also worth adjusting the Range and Reference levels to secure the clearest view of your signal.

Once you have the signal trapped you can use the powerful markers and rulers to make some precise measurements. The provision of two markers is just right for data signals as you can use one for each tone of the signal.

All you have to do is dab a marker on the top of each of the two signal lobes and you then get a read-out of both the frequency and the signal level. An alternative is to use the ruler system to measure and set both

Pic 4 Morse decoding screen.



RadioScene

frequency and level. This was particularly handy as the ruler lines ran through both the spectrum display and the waterfall making it very easy to both spot and measure the signal.

If you want to use the program to analyse data signals you will find the adjustable time rulers a real asset. With these you can spot the elements of a data signal and then use the rulers to measure the time difference between two points.

If you were doing this with a RTTY signal you could use it to measure the width of a signal mark and so easily work out the baud rate of the signal. As you can see this has lots of potential for checking and analysing all types of audio signals.

If you don't want to operate in real time Analyzer 2000 can also record and analyse standard .WAV files, making it extremely versatile. You can also use the built-In recorder to save snap-shots or longer signal butes.

And If this was not enough the review version of Analyzer 2000 included an automatic Morse decoder. A look through the help file revealed that there are a number of tasty enhancements planned for the near future which include: Low i.f. input on 11.025kHz ±5kHz for real i.f. analysing capability; TCP/IP server for remote controlled operation (via LAN/WAN) with multi client capability; Baseband analysis with constellation diagram. phase diagram, frequency diagram for signal classification; Demodulation of FSK/PSK signals with bit analysis.

Not surprisingly the package is not free. The demo version has a self extending start-up delay and the program automatically shuts down after 15 minutes of operation. However, this is plenty long enough to decide whether or not you like it - especially as you can immediately re-start the program.

For the full version you need to register with Brown Bear Software at a price of \$98 US or DM180. For more information you can contact Brown Bear at: Brown Bear Software, Thomas Braunstorfinger und Martin Hisch, GbR St.-Sylvester-Str. 15A 85661 Forstinning, E-mail: MHBAER@AOL.COM or BTF1@AOL.COM

If you want to give the demo version of the Analyzer 2000 program a try you can

download your copy from: http://memberl.aol.com/btf1/A nalyser2000.html (Note the last character of btf1 is the number one not an l or !!)..

SPECIAL OFFERS

If you'd like a copy of Hamcomm/JVFAX, etc. I've arranged a very special offer with the **Public Domain and Shareware Library** (PDSL). They have put together a library set of all five disks for just £12, all inclusive.

Using PDSL also makes ordering simpler as they accept all the usual credit cards so you can order by 'phone - you don't even have to write a letter! Please direct all orders and enquiries about this disk set to-PDSL Winscombe House, Beacon Road, Crowborough, Sussex TN6 1UL, Tel: (01892) 663298 and request library volume: H008739abcde.

The sofware is only available as a set of five disks as follows: IBM PC Software(1.44Mb disks): Disk A - JVFAX 7.1, HAMCOMM 3.1 and WXFAX 3.2; Disk B - DSP Starter plus Texas device selection software; Disk C - NuMorse 1.3; Disk D - UltraPak 4.0 and Disk E - Mscan 1.3 and 2.0.

THAT'S IT FOR THIS TIME, SO UNTIL NEXT MONTH HAPPY 'SURFIN' AND DON'T FORGET TO LET ME KNOW OF ANY INTERESTING RADIO SITES YOU FIND WHILST WANDERING AROUND THE 'WEB.

73 Mike GAWNC

FOCAL POINT

REPORTS & INFORMATION TO ME PLEASE.

GRAHAM HANKINS GBEMX, 11 COTTESBROOK ROAD, ACOCKS GREEN, BIRMINGHAM B27 6LE

E-MAIL: graham@ghank.demon.co.uk

PACKET: G8EMX@GB7SOL. #29.GBR.UK

THIS MONTH GRAHAM GREMX HAS NEWS OF SEVERAL NEW FM REPEATERS THAT ARE CURRENTLY IN

THE PLANNING STAGES.

It was good to see several Amateur TV stations during the Summer Fun contest in June, as mentioned in the last 'Focal Point'. Next month (September) sees the International, followed by the Autumn Vision contest in November. But it's back to familiar territory this month, with developments on the 10GHz (3cm) and 1.3GHz (24cm) bands.

The New 10GHz ATV repeater GB3DJ is located at St. Georges, about 1km north of Telford and became operational on May 7. This repeater was built by members of the Shropshire ATV Repeater Group, with Dave Hall GBVZT as Group Secretary and holder of the Notice of Variation (NoV).

Dave says: "GB3DJ is entirely home-brew, even down to the p.c.b.s. The 3cm transmitter achieves around 100mW at 10.135GHz and the repeater has been seen at Stoke-on-Trent and even as far north as Manchester. The 'DJ repeater receives at 10.425GHz and has around 12 regular users."

While the Telford repeater was being switched on in May, another new 10GHz ATV repeater was being granted approval. "GB3BG will be at Sedgley, in the West Midlands", says Alan Kendall, who is Chairman of the Beacons Repeater Group (BRG).

Alan continues: "I will) shortly be applying for an NoV to my licence, and expect the repeater to be in service by mid-summer. The GB3BG repeater will use an input of 10.425GHz, transmitting on 10.135GHz".

Meanwhile, the Beacon's Repeater Group is slowly progressing its 1.3GHz project to the north of Birmingham. At the site, the BRG needs to achieve either a safe access to the top of an existing high structure, or provide a new means of mounting the dual-slot antenna. So, a scaffold tower system has been erected, which should at least provide a working platform and stable

mounting for a length of mast and the dual Alford-Slot antenna during test transmissions.

More permanently, three sections of triangular mast structure are also available - these can be supported from within the scaffold before tethering to the ground. Quite a mechanical and transportation task ahead, because the sections are each 3 metres long, quite heavy and need taking to the site.

The opening statement of a letter by Roger Glover G8IUC and John Douglas G4DVG reads: "It seems odd that there is, as yet, no 1.3GHz Amateur TV Repeater operating in the London area". Roger and John together with a number of other keen ATV operators, have formed the North London Television Group to try and remedy this situation.

Creation of the North
London TV Group (NLTG), with
Roger as chairman and John as
secretary, is the latest move in a
number of schemes for an ATV
repeater that have been put
forward over a period of time.
Most recent of these has been
the preliminary work by the
Cheshunt and District Amateur
Radio Club - indeed, members
of the Cheshunt ARC built a lot
of the repeater hardware.

However, a licence application was never submitted, so no substantial further progress was made. The NLTG alms to build on what already exists and progress the essential administrative details.

The proposed site for the north London ATV repeater is atop the Enfield Civic Centre. Using back-to-back bow-tie antennas, line-of-sight path predictions indicate that these will provide a good service to Inner, north and south London, with topography and radiation pattern preventing interference to neighbouring ATV repeaters CB3TV (Dunstable) to the north west, CB3HV (High Wycombe) to the west and CB3KT (Kent) towards the south east.

LOCAL SUPPORT

Please remember that all

Mike Sanders G8LES with the 1.3GHz ATV repeater GB3HV (High Wycombe).



Repeater Groups - ATV or voice - need ongoing support from the local Amateur Radio community. The initial work, and in many cases finance to put a repeater on air may very well have been provided by just a few people, who were prepared to make this commitment in order that the project would be completed.

However, ATV repeaters 'grow' as facilities are added, and also 'grow old' and so need replacements and additionally there are the running costs of insurance and, usually, electricity. So, don't leave all this to 'the few'; repeaters are provided for the 'many'.

After all the reports this month of new and planned f.m., repeaters on 10 and 1.3GHz, it's easy to forget that a.m. ATV on 430MHz continues to be available. Okay, so there are some limitations - no intercarrier sound, and a relatively narrow band with many other users (so ATV operators are encouraged not to transmit colour and to limit their monochrome bandwidth).

But vision on 70cm has an appeal of its own. From the transmission viewpoint, higher r.f. powers are more easily attainable - there is still room here for valve techniques and there is substantial personal satisfaction on achieving a correctly modulated vision carrier. Receiving 70cm ATV is very simple - all you need is an up-converter into a domestic u.h.f. TV set.

Incidentally, New Zealand Certainly has an active 70cm ATV scene, as my overseas correspondent Michael Sheffield ZL1ABS reports:

"The monthly 70cm ATV Net on the 70cm National System was held on May 27. This ran from before 8pm until after 9pm, with a Conference award Net in the middle. "The 70cm Net controller was Grant ZL1WTT, handicapped a bit by an 'iffy' 70cm rig".

THE BRITISH AMATEUR TV CLUB

The British Amateur TV Club (BATC) was due to hold its bienniel general meeting next month (September). Instead, the BATC Committee has decided to move the meeting to September 1999 and make the event a major promotion of Amateur TV to mark the 50th anniversary of the BATC. Date and venue will be announced in 'Focal Point' and on the BATC Web site, which can be found at:

http://www.batc.org.uk
Membership of the BATC is
not restricted to licenced Radio
Amateurs. Anyone with a
technical or artistic/production
interest in TV is welcome to

If you are handy with a camcorder and keen to extend

or use your creative skills, contact the BATC membership Secretary Dave Lawton at 'Grenehurst', Pinewood Road, High Wycombe, Bucks HP2 4DD or via E-mail to memsec@batc.org.uk

CHEERIO FOR NOW, KEEP SENDING ME THAT ATV NEWS, FROM WHERE EVER YOU ARE, TO ME (ADDRESS AT THE TOP OF THE COLUMN).

73 Graham G8EMX

BROADCAST

REPORTS & INFORMATION TO ME PLEASE.

PETER SHORE, C/O PW EDITORIAL OFFICES, ARROWSMITH COURT, STATION APPROACH, BROADSTONE, DORSET BH18 8PW

E-MAIL: petershore@pwpublishing.ltd.uk

The output of BBC World Service, along with domestic radio and television services, was disrupted in early June during a 24-hour strike by members of the technicians union, BECTU. The union was protesting about the transfer of all technical staff to a new wholly-owned subsidiary, BBC Resources, which It was claimed was the first step towards privatisation of the Corporation.

Negotiations at the conciliation service, ACAS, prevented a second 24-hour stoppage, although it failed to resolve all differences between the two sides. World Service news was severely curtailed, with programmes like Europe Today off the air, replaced by repeats of Outlook and other feature material.

Faring equally badly at present, though as a result of political rather than industrial action, is Radio Australia. When problems flared up in Indonesia in May, there were calls for the Darwin transmitting station to be reopened to allow Radio Australia to beam news and information to the country with better reception.

However, Richard Alston, the Australian government minister who helped to slash the Melbourne station's budget, refused, saying that neither Indonesians nor expatriate Australians "need a unique Australian perspective on their own difficulties, and that 'they can get it [the news] from the BBC".

A few thousand miles to the

south-east of Australia, Radio New Zealand International has been more successful in its dealings with its government. The station's budget is being maintained at the same level as last year, meaning that no cutbacks are necessary. And if you've been trying the frequencies I published last month, can I suggest that early in the morning, maybe around 0400-0500UTC, is the best time to catch the Wellington-based broadcaster.

Sri Lanka is back on the air on medium wave after a brief break. The Sri Lanka Broadcasting Corporation took the decision in April to move all its services to the f.m. band, but was met with howls of protest and by the end of the same month, m.f. senders were on the air once more.

An hour of Englishlanguage programmes from the Voice of Russia disappeared on 1 June as a result of budget cuts which also led to the end of Nepalese programming. The English-service at 1800UTC has now gone (which seems to me to be a peak listening time for the station's European audience), as has an hour of Arabic, Spanish and Portuguese plus 30 minutes of Hindi and Bengali, and 15 minutes each of Czech and Hungarian.

FREQUENCY ROUND-UP

On now to a round-up of frequency news from around the world, starting with Mongolia. The Voice of Mongolia (formerly Radio Ulaanbaatar) has English at: 1210-1240 on 12.085; 1430-1500 on 9.72 and 12.085 and 1830-1900 on 9.72 and 12.085MHz.

Radio Havana Cuba has English: 0100-0500 on 6.00, 9.82 and 13.605 (usb); 0500-0700 on 9.55, 9.82 and 9.83 (usb); 2030-2130 on 13.715 and 13.75 (usb) and 2230-2330 on 9.55MHz.

Voice of Turkey in English can be heard at: 0300-0400 on 7.27 and 9.655; 1230-1330 on 11.995, 15.185 and 15.29; 2030-2130 on 7.21 and 2200-2300 on 7.19 and 9.655MHz.

Pakistan, along with India, has been in the news a great deal in the early part of this summer. You can tune to Radio Pakistan in English at: 0230-0245 on 7.485 and 13.61; (dictation speed news) 0805-0810 on 15.53 and 17.835; 1105-1120 on 15.53 and 17.835 (dictation speed news); 1400-1410 on 11.57 and 9.65 and 1600-1630 on 9.65, 11.57, 15.17 and 17.72MHz.

The Voice of the Mediterranean is now broadcasting on short wave from Italy and Russia, despite its base on the island of Malta. English is on the air daily except Friday 0500-0600 on 711kHz

from Libya, Sundays at 0800-0930 on 9.60 from Italy and dally except Friday 1900-2000 on 12.06MHz from Russia.

United Arab Emirates Radio Dubai airs English at: 0330-0400 on 12.005, 13.675 and 15.40; 0530-0600 on 17.83 and 21.70; 1030-1110 on 13.675, 15.37, 15.395 and 21.605; 1330-1400 on 13.63, 13.675, 15.395 and 21.605; and 1600-1640 on 13.63, 13.675, 15.395 and 21.605MHz.

Radio Almaty International from Kazakhstan has English at 1100-1120 on 9.505MHz and via Ukrainian transmitters on 9.62 and 11.72MHz on Tuesday, Wednesday, Friday and Saturday only.

Radio Tashkent in Uzbekistan broadcasts in English at 0100-0130 on 7.19, 9.375, 9.53, 9.715; 1200-1230 on 7.285, 9.715, 15.295, 17.775; 1330-1400 on 7.285, 9.715, 15.295, 17.775; 2030-2100 on 9.54 and 9.545 and 2130-2200 on 9.54 and 9.545MHz.

Radio Romania International has English at 0200-0300 on 6.155, 9.51, 9.57, 11.94; 0400-0500 on 5.99, 6.155, 11.74, 15.335; 0600-0700 on 5.965, 6.095; 0640-0700 on 7.105, 9.51, 9.625, 11.775; 0700-0800 on 15.365, 17.775; 1300-1400 on 15.25, 15.39, 17.735, 17.745; 1700-1800 on 9.69, 11.94; 2100-2200 on 5.99, 5.995, 6.175, 7.195 and 2300-2400 on 5.995, 7.195, 9.57, 11.83MHz.

OVERNIGHT RADIO

Finally, if you live in or plan to visit the USA this month, tune in to the local National Public Radio (NPR) affiliate station in the town or city you're in. From 1 August, World Radio Network (WRN) is providing an overnight radio service to NPR affiliates between midnight and 0500, Eastern Time (that's New York time).

The WRN service includes a mix of the news, current affairs and feature material which is heard on the worldwide English service, WRN1, repackaged with a five minute NPR national news bulletin at the top of each hour.

If your local NPR station doesn't carry the service, ask them why - after all, we need to spread the word about international radio to people who have never even heard of short wave, and this seems one of the best ways to let them hear the fantastic programmes international stations produce.

THAT'S ALL FOR NOW SO, UNTIL NEXT MONTH, HAVE A WONDERFUL SUMMER (IF YOU LIVE IN THE NORTHERN HEMISPHERE, THAT IS!), AND GOOD LISTENING.

Peter

SEND YOUR ADVERT TO PRACTICAL WIRELESS, BARGAIN BASEMENT, ARROWSMITH COURT, STATION APPROACH, BROADSTONE, DORSET BH18 8PW

photograph of your equipment (a good idea if it's really unusual) 10 accompany your advert. Please note that all photos will onl be published discretion and returnable.

When sending in your advert, write clearly in BLOCK CAPITALS up to a maximum of 30 words, plus state your contact details. Please use the order form provided.



Advertisements from traders or for equipment that is illegal to possess, use or which cannot be licensed in the UK, will not be accepted.

No responsibility will be taken for errors.

You should state clearly in your advert whether the equipment is professionally built, home-brewed or modified.

The Publishers of Practical Wireless also wish to point out that it is the responsibility of the buyer to ascertain the suitability of goods offered for purchase.

For Sale

10m (28MHz) multi-mode professionally converted Superstar 2000 with RA permit, boxed and with manual, £90 plus postage. Tel: Boumemouth (01202) 420909.

30ft galvanised antenna tower - free to good home. New owner to dismantle and collect. Tel: (01280) 813794.

Alinco OJ-G5 dual-band hand-held with S mic. and 9.6V NiCad, unused, £225. Yaesu FR-101 receiver, good condition, £75. Tel: Putney 0181-785 7314.

Alinco DR146 2m (144MHz) mobile hoved as new, £150 or p/ex PK232MBX with cash adjustment. Peter GOBAG, Hampshire. Tel:

Amstrad multi-band portable receiver, long wave, medium wave, t.m. marine band, aircraft and two short wave bands from 2.5 to 22MHz, mains or battery, £25. Buyer collects or pays postage. John Noble. 1 Mierscourt Farm Cottages, Mierscourt Road, Rainham, Kent ME8 8PJ, Tel: (01634) 233058.

Antique valves: GEC CV 1040/PX 25 Mullard AC 042, ECC 32, YL 1240, STC 4304 CB, 4033 L, 4242 A, RCA 76, 805, 801, 2 A 3, KEN RAD 6 A 3, TFK EM 35, EBF 15, EAA 11, MOV N T 40 (Globe), ML 6 (ceramic base), OSRAM KTW 74M, MX 40. Peter Fernando, 87 Church Road, Kandana, Sri Lanka, lamron@sh.lk@sh.lk

AOR 2002 plus power pack, etc., top brand scanner, £185. Norelco Philips large short wave portable lots of buttons, much chrome, needs attention to v.h.f. dial, suit collector of quality portables, £30. Tel: (01244) 310267.

AOR 7030, excellent condition with Collins s.s.b. filter and Murata data filter, boxed with manual, remote, power supply, £495. o.n.o. Yaesu FT-221R MuTek t/e, but faulty hence £95 a.n.o. Mike G8RCG. Knutsford, Tel: (01565) 722262

AOR AR8000 scanner with CU823R computer interface and DOS and Windows software, as new, boxed, with all manuals, £300, Tel: Scunthorpe (01724)

AR88 comms RX, 535-32000kHz, complete with original speaker unit and copy in good, clean condition, £85 Mullard high speed valve tester, complete al and test cards, £40. G4FZG, OTHR, Tel: Chekenham, Tel: (01242) 254634.

Attenuator, switchable 0-121dB, 600Q. excellent condition, £35. Tel: E. Yorks (01482) 653200.

ATU s.w.l. omni-match made by LAR Modules Ltd., Leeds, range covered 200kHz to 30MHz, as new, rarely used, in heavy steel and all. case, £20. Buyer collects or pays postage. John Noble, 1

Mierscourt Farm Cottages, Mierscourt Road, Rainham, Kent ME8 8PJ, Tel: (01634)

Automatic antenna tuner Heathkit 2500 (2kW), £420. JM Nunes CT1BRM, Portugal. Tel: 351-1-7577786,cmb@mail.telepac.pt

Butternut HF6V vertical, complete with TBR-160 conversion kit for top band, £100.

J-Beam VR3 vertical, 10-15-20, £30

Datong r.f. processor, £20 + carriage.

Derick G4XKF, Brighton, Tel: (01273)

CapCo mag loop, 10m, 15m, 20m (14/21/28MHz) + rotator, power supply, etc., £50. Tel: Suffolk (01284) 768084.

Codar CR70A in v.g.c., works well, £55 o.n.o. Tel: (01450) 379217.

Collins KWM2 516F2 p.s.u., 30Li finear, spare tubes, £650. Atlas 210X with mains console, £250. TS-50S, boxed, like new, £500. KW-202, KW204, £125 pair. Roller inductor a.t.u., £125. 7030, £500, Tel: (01925)

Decoder MCL1100 Easyreader, with auto baud rate, auto align lock, normal and auto mode, auto speed, RTTY, c.w., NAVTEX, FEC, ARQ, SITOR, AMTOR, with Reuters, monitor, only, £120 includes post. Frank on (01295) 670108

Drake TR7A, PS7, RV7, RV75, new, MS7, SP75, Drake desk mic., Fl.2 filter, insect filter, MFJ-949E, new, manuals, w/shop manual, n/blanker, all filters, nice. Tel: Beds (01234) 743175.

Oremel Multi 395/3950, drills, grinds, polishes, engraves and much much more, forty tools included, one only used, as new cost, £84, will accept, £50. Instruction manual, etc., in heavy duty plastic case, runs from mains, collect or postage extra. John Noble, 1 Mierscourt Farm Cottages, Mierscourt Road, Rainham, Kent ME8 8PJ, Tel: (01634) 233058

DXTV multi standard v.h.f. u.h.f. 22in colour with audio offsets, old but works well, best offer secures, buyer inspects and collects (an, Walsall, Tel: (01922) 630668 after 5pm.

FC-902 a.t.u., good, £85. Kantronics Plus, boxed, manuals, leads, £185. Tokyo line 1-60W, 50MHz, new and boxed, £85. Mutek 144MHz pre-amp, £15. All plus carriage or collect. Joe, Nth Wales (01341) 250790.

Ferranti 146, £10. Melody Maker 494AC, £20. Deutscher Kleinempfänger, £95. Bush DAC90A, £30. Rhapsody delux, £45.
Morse buzzer key 10F/4067, £25. ND48
battery box, £10. R208, £50. Ericsson
crystal set, £50. Tel: (01326) 241054.

Four Icom H16 transceivers, high-band v.h.f. use, batteries, two micropho two wall chargers, three aerials, £175. Tel: (after 5pm any day) Swansea (01792) 416089, ask for Mr Hibbard. FT-757GX, boxed, manual, excellent condition, £420 plus postage G4YRY, Bournemouth Tel: (01202) 420909.

FT-840R multi-mode, v.g.c., £215, Standard C8800 2m (144MHz) mobile, £105. Instant Morse CD ROM, all postage paid. PMR a.m. mobiles, convert 4m (70MHz), £5 each, A200 amps, 4.6m, £10 plus post last two. Tom G1LXU, Cleethorpes. Tel. (01472)

Goldstar oscilloscope dual-beam, current model OS 9020G, 20MHz, with built-in wave generator, sine square tri d.c.-100MHz, consider exchange FT-747GX, etc., £295 o.n.o. Trio R2000 comms receiver with v.h.f. converter fitted, wide coverage, £295 o.n.o. Grundig Satellit 650 comms receiver analogue and digital read out, top of the range, £165 o.n.o. Tel: 0181-308 1704,

Heathkit SB101 transceiver. oscilloscope, \$8600 speaker, \$P23 power supply (faulty), no mic., p.w.o., v.g.c., unknown value, open to offers, buyer uplifts or pays P&P. Tel: (01383) 831714 leave message.

Howes DXR20 multi-band receiver. covers 20-40-80m (3.5, 7, 14MHz) amateur bands, additional bands can be added, p.c.b. module professionally built, 'S' meter fitted, as new, excellent working order, £70. Check Howes price lit and you will see you are getting a bargain, if not collected, postage extra. John Noble, 1 Mierscourt Farm Cottages, Mierscourt Road, Rainham, Kent ME8 8PJ, Tel: (01634) 233058

Howes TRF3 short wave broadcast receiver, tuning range 5.7MHz to 17MHz in three switched bands, p.c.b was professionally built. CSL4 dual bandwidth filter fitted, good solid little receiver in g.w.o., £40 o.n.o. Buyer collects or pays postage. John Noble. 1 Mierscourt Farm Cottages, Mierscourt Road, Rainham, Kent ME8 8PJ, Tel: (01634) 233058.

Howes XM1 crystal calibrator with work sheets, £12. Buyer collects or £2 postage extra. John Noble, 1 Mierscourt Farm Cottages, Mierscourt Road, Rainham, Kent ME8 8PJ, Tel: (01634) 233058.

Icom 737 h.f. with auto a.t.u, and general coverage, as new, unmarked, boxed, fist mic., £600, GOMKA, 17 Trevor Road, Swinton, Manchester M27 0YH

Icom IC-PCR1000, three months old, as new condition, reason for sale, intend purchasing h.f./6m transceiver, price, £300 or very near offer considered. Tel: (01405)

Icom IC-R71E receiver with IC6X257 f.m. unit, boxed with manual, mint condition, £425. fcom IC-R10 all-mode scanner receiver, mint, boxed, £185. Kenwood TH-22E trans/rec. hand-held, mint condition, boxed, £150. Graham after 6pm on (01634) Icom IC-R71E RX plus joymatch, a.t.u. £400. Tel: (North Hampshire) 0118-981 2476.

Kenwood R2000, fitted with VC10, like new boxed with manual, only, £340. Also MCL1100 decoder with Reuters monitor, only, £90. Howes a.t.u., £20. Frank on (01295) 670108

Kenwood TR851E 70cm (430MHz) multi 5-25W, as new, £425 o.n.o. Kenwood TS-530S h.f. TX/RX, WARC bends, AT230, SP230, £400 o.n.o. Kenwood TS-711E 2m (144MHz) multi, 2.5-25W, 13.8V only, hence, £350. All good condition. G4KIT, Worthing. Tel: (01903) 766418.

KW2000A transceiver, p.s.u., manual, £150 Racal RA17L receiver (2 available), £130 each. Racal RA137 Lf. adapter, £85. Halficrafters S37 receiver, 128-214MHz, £125. Genuine R1155 transit-case, £40. HRO receiver, (no case), working, coils, 650 Tel: Vorkshire (01482) 869682

Midland CB transceiver, model no. 77-095 complete with microphone, antenna, s.w.r meter, manual, brackets (for mobile use) 40 channel, 12V d.c., cost £60, will accept £30. Brand new, used once, buyer collects or pays postage. John Noble, 1 Mierscourt Farm Cottages, Mierscourt Road, Rainham, Kent ME8 8PJ, Tel: (01634) 233058

NAG 2m (144MHz) amplifier, 4CX3506 250W out, £210. Jaybeam two 14-ele parabeams, new, boxed, £32 each, all plus postage, G4YRY, Bournemouth, Tel: (01202)

Pair of Ross mono or stereo earphones. adapter supplied with individual volume control on each phone, brand new, £5. postage extra. John Noble, 1 Mierscourt Farm Cottages, Mierscourt Road, Rainham, Kent ME8 8PJ, Tel: (01634) 233058.

PRO2039 as new boxed handbook and external speaker, £80 p. paid. John G3OAZ on (01256) 465126

Psion palmtop PC3A 2Mb computer with 1Mb RAM disk, 2Mb flash disk, mains adaptor, printer cable, stand, PS WIN and noney applications, all as new, £80 p.v.n.p. Paul on (01234) 240877 anytime.

PW Meon 50MHz transverter 28MHz it. 1W, £50. 10m s.s.b./f.m. rig, £55. Tel: Beds (01525) 630259.

Pye PFX 1.5W handy TX/RX 70cm (430MHz) with antenna, NiCads, £100. EPROMS blown for 4m, 2m, 70cm for your own conversion, £15 each. G4XIV on [01904] 330502

Racal 1772, 1217, 117E, 17L/Eddystone 750X digital read-out, speaker, 'S' meter/R210 int. p.s.u.-SRR, all good condition, sell, swap, p/ex, wanting Plessey PR1556 WO, also scrap TCS 12RX. Eric, Lancs. Tel: (01254) 705454 or (01254)

Racal prime collection of RA117E receivers. pre-selectors. adapters. converters inc. pan dual RA153 with nsus USA Lavoire lab's inc. spectrum analyser, 10MHz to 16k MHz in eight bands, all cash and collect. Offers please. Tel: Barnet 0181-440 3534

Racal RA1792, 0-30MHz, v.g.c. receiver, all filters fitted, new l.c.d.s, fully aligned by ex Racal engineer, £780 o.n.o. Tel: High Wycome (01494) 816342.

RadCom/Practical Wireless 1982-1995 Short Wave Magazines 1982-1990s plus Ham Radio Today, Amateur Radio, best offers secures, buyer must collect all. G4YRY, Bournemouth. Tel: (01202) 420909.

Radio Shack DX394 s.s.b. short wave receiver, direct access, tuning memory and search tuning, 160 memories, five program timers, dual time, scans, 150kHz to 30MHz, 14 International short wave bands, brand new, boxed, £100, genuine reason for sale. Tel: (01243) 268816.

RN transverter, 8m (50MHz), 28MHz in, 50MHz out, 1-3W drive, 25W out, £105 plus postage, G4YRY, Bournemouth, Tel: (01202)

Roberts 861 short wave radio, new, allwave bands, perfect condition, accept, £100 (new £165), reluctant sale. M. Allen on 0114-246 4186.

Search9 RX 2m (144MHz), £25 o.n.o. Icom Search NA 2m (144Mm2), £25 0.n.o. Icom IC-HMIO scanner microphone with pre-amp, £15. Icom HM-46L speaker microphone, £5. Variable amplified speaker with built-in scanning f.m. radio (broadcast), £10, all plus P&P. Tel. (01603)

Short Wave Receivers, Past & Present, second edition, £10 + post. Tel: Leics (01530) 222840

Sony CRF-320 world zone, 32 bands, classic radio, £350, HF-150, like new, £200, Sony 2001D with airbands, £150. Trio 9R-59, v.g.c., b.f.o., valves, £100. Drake 8E, like new, £600. Grundig 320 (16 bands) trawler, like new, £50. Toshiba, 11 bands, £50. Grundig Trawler, £30 Tet: London 0181-813

Sought after JRC h.f. station separates, NRD-515 TX, p.s.u., NRD-515 RX, NDH-518 memory unit, NCM-515 controller, matching loud speaker, excellent condition, boxed manuals, sell, £900, possible exchange for classic British motorcycle. Tel: Sattls (01538) 360760.

Superb radio QTH Eastbourne, two bed bungalow, GCH, SUOG, see PW Dec 1996 £75k or exchange similar property near Headingley. Eric Gray G3CPS on (01323) 643172.

Tagra 2m (144MHz) 16-element Yagi beam antenna, £50 o.n.o. Tel: 0113-217 8661 after 4om.

Trio R1000 communication receiver, g.w.o. with manual, £150. John Davie's Morecambe, Tel: (01524) 414820 after 5pm.

Trio TS-9130 2m (144MHz) multi-mode v.h.f. transceiver, never used mobile, £250. Kernvood TS-940AT h.f. transceiver, slight fault sub panel not working, plus Yaesu base mic., MD1B8 and dummy load, £700 o.n.o. Tet. Caernarion (01286) 674455 eveninos.

Two sectioned 25' steel mast, rotator and control unit, two 8 element 2m Yagis, £75. DRAE power unit, Microwave Modules 30W pre-amp, v.s.w.r, meter, £75. Yaesu 290R case, charger mic., £100. John Mirams, 33a The Moors, Kidlington, Dxon DX5 2AH, Tel; (01865) 374868.

Viceroy power pack, £10. Boxed valves. 50L6, 35L6, 25L6, many others, mainly American WWII, some UX bases, WWII valve tester, case shabby, £10., s.a.e. for valves please. G3HWD, 1 Alan Road, Padstow, Cornwall PL28 8DS, Tel: (01841) 532723

Wharfedale Linton receiver, four, Wharfedale Linton 2 speakers, Linton DC9 tape deck for sale, what offers? Please ring after 6pm. Tel: (01200) 42378.

WS19, from, £150. RA10B, £40. R1155A int. needs attention, £50. R1155 p.s.u/a.f. amp, £30. Eddystone 400 coils DD/CC, £10 ea. Bird TS-2609 s.w.r/p.w.r. meter, £30. Minimitter a.m/c.w. 160-40, £40. Command racks MT-63, £35. MT-65, £40. Command racks MT-63, £35. MT-65, £40. WT-69, £30. 52 Set a.t.u, £40. Fullsrphone (part), £15. Ten way SWBD, £25. KW2000E p.s.u/mic., £145. Ben on (01562) 743253 or E-mail 106312.1035@compuserve.com

Vaesu FL/R400 h.f. transmitter receiver, £150 with manuals, Racal R417L, £100. Scanner PRO-2035, £180. Connoissuer turntable, £25. All clean and g.w.o. Tel-Lowestoft (01502) 560869.

Yaesu FRDX400 with external speaker and workshop manual, very good on s.s.b., c.w. on 20-40-80m [3.5, 7, 14MHz], needs attention but overhaul works quite well, heavy, buyer will have to collect or pay cerniage, 255. John Noble, 1 Mierscourt Farm Cottages, Mierscourt Road, Rainham, Kent MES 8PJ, Tel. (01634) 23058.

Yaesu FRG-7700 h.f. RX with FRA-7700 and FRY-7700, £250. Alinco 0R-110 2m (144MHz), £110. Icom IC-2284. 2444MHz), £100. Kenwood TM-741E 2706 triple band, £375. Chris, Stoke on Trent. Tel: (01782) 319316 or E-mail g6tpi®aol.com

Yaesu F7-1012 MkIII, WARC, g.w.o., 500Hz c.w. filter, spare p.a. valves, mirc, manual, £250 o.n.o. Jim G4(TB on 0116-276 6405 or mobile on (0831) 148876.

Yaesu FT-102 h.f. transceiver, needs attention, £200. Yaesu FL21002 linear, never used, £300. MM 2m transverter, £20 or £500 the lot David on (01706)

Yaesu FT-290RII 144MHz multi-mode, still boxed, £250. Remote s.w.r/power meter, £25. Fibreglass ohmi antenna, £15. Five element Yagı, £25. Light use rotator, £15 or £300 the lot lan, Suffolk. Tel: (01787) 281913 after 7pm.

Vaesu FT-707 h.f. s.s.b. transceiver plus digital v.f.o., power supply, amtenna coupler, complete base station. FT-290R portable transceiver + FL-2010 linear amplifier, also manuals, books, s.w.r. meters and extras, genuine sale reason, £700 the lot. Chris, Norfolk. Tet. (01953) 885647.

Yaesu FT-736 v.h.f. u.h.f. transceiver, 2m/70cm [144/430MHz] with SP767 filtered speaker and voice board, all mint and boxed, used mainly on receive only, 5950 o.n.o. Craig G10LT on (01246) 410409 between 9-5pm weekdays only. Yaesu FT-736R, 2m/70cm/6m (50, 144, 430MHz), one and a half years old, hardly used and as new, boxed with manual with FIF-232C computer interface and CFX-514 triplexer, £1250. Tel: Scunthorpe (01724) 852991.

Yaesu FT-747 h.f. station, p.s.u., a.t.u., vertical antenna, speaker, odd bits, £550 o.n.o. Transverter 2m in, 10m out, £30. Also wanted working or scrap CB rigs for spares, Tel: 0117-963 3306.

Yaesu FT-757GX transceiver - GC receive, 2400. Matching FP-757HD, £80 or £450 pair. Yaesu FT-221R 2m (144MHz) all-mode. £200. Sommerkamp FT-307CBM (similar Yaesu FT-107 plus CB). £300. Yaesu FT-227R mobile, £60. More items. Tel: Leicester 0116-288 £618.

Yaesu FT-840 h.f. base/mobile, mint, fitted l.m. adapter, 6kHz a.m. and 500Hz c.w. filters. £500. Tel: (01252) 890283

Yaesu FT-840, fitted f.m., general coverage with microphone, boxed with manuals, as new, £500 o.n.o. Tel: Sidcup (0956) 208003 or 0181-308 0051.

Yaesu FT-840, Imint condition, £550, 486DX2/ 50 computer, mini tower, 12Mb RAM, 520Mb HD, 10 x CD, 28 800 Internet modem, Sound Blaster sound card, new Tatung SVGA monitor, regret sale, first 5300. Tel: Northants (01536) 522007 or (04325) 226289 and leave message.

Yaesu FT/7B TX. 80/10, complete with manual, in very good condition, £250, GW00SQ, Pontypool. Tet; (01495) 757221.

Exchange

70cm mobile rig, ex p.m.r., w.h.y.? for repeater use 10W or above, exchange for Kenwood TR2300, Yaesu FT-709R or back to back u.h.f. handies, can be crystalised for 70. N. Martin, Chichester, Tel: 1012431 771829.

Exchange for v.h.f./u.h.f. ham gear, 1 Bakelite TV (Bush make) with magnifyer Viernaster model B home constructors TV with plans in large wooden case, vanous old radios and lots of "old" radio magazines. Tel: 0121-355 0236 after 6pm, ask for Gordon.

Olivetti P100 lap top computer, 16Mb RAM, 1 Gb HD, 6 x CDROM, 16 -rt sound, Windows 95, a.c. power/charger, all as new with box. Wanted h.f. with built-in a.t.u. Tet: (01443) 772387

Paccomm Tiny 2 c/w software and Wood & Douglas 2m packet transceiver, needs frequencies resetting, plus Amstrad PC with leads for above, exchange for Yaesu antenna rotor and controller load, approx. 15kg in g.w.o. MOBLM, Buckingham. Tel: {01280}

Teac X2000 professional reel-to-reel tape recorder, excellent condition, boxed, manuals, 150 tapes, exchange for Racal 1772, JRC 565 or Collins 75A-4 or w.h.y.? Tet 101685; 377512.

Yaesu FT-1012D (f.m.), Icom 505 6m, all-mode, both w.g.c., swap TS-680S or 430S + 430 matching a.t.u. + p.s.u., must be w.g.c. Andy on 0115-930 8096.

Wanted

All early wireless gear, crystal sets, valves, horn speakers, top prices for itams made by Marconi, Burnden, Pye, BTH, Gecophone, Ericsson, sarious collector, will pay well and collect any area. Jim Taylor G4ERU, 5 Luther Road, Winton, Bournemouth BH9 1LH, TeVFAX: (01707) 510016

Bush mains table radio, model VHF64 or Telefunken Opus studio tuner amplifier, model 2650MX and Pye Cambridge International model J.PE80 or model H.PE60. H. McCallion, B Strathard Close, Coleraine, Ca. L. Derry, N. Ireland BT51 3ES. Tel-1012651 43792

Circuit for Eddystone 640RX Jim on (01232) 283789

CobbWebb h.f. serial wanted any condition, willing to refurbish. Chris G4LDS, 0THR. Tel: (01621) 785704 or G4LDS@GB/DXM

Delta 1 934MMz or similar transceiver in working order, £25 paid. Tel: (01905) 421638.

Denco coils, green No. 4, No. 5 and any others might interest me for s.w. v.h.f. Dave on 0121-504 3142 day or 0121-427 3307 evenings.

Diamond antenna W-8010 double dipole, into on rigging and tuning please, I only have the Japanese version, MVOBLQ/DAIBLS - 49 2163 32590 or DAIJONES® abol.com

Does anyone have Quickroute 3 designer special computer software they could sell me? I have contacted the manufacturer, but they tell me that this particular version of Quickroute is obsolete and are thus unable to satisfy my request. D. Allen, Gloucestershire. Tel: (01242) 511750.

Drake FS-4 syn., w/manual, working or non working, good price paid, also 6kHz or 5kHz a.m. filter. Bil on 0141-562 4571.

Eddystone 909A or 960 wanted, any condition Tel: {01686} 630255 or E-mail forwyn@aol.com

Eddystone, still seeking models 358X, 960, 890, 930 and scrap sets for spare parts, collection is possible, please look

in your loft now! Peter Lepino, Surrey. Tel: (01372) 454381 or (0374) 128170 anydme.

Field telephone, telephone type D Mk-5, complete, reasonable, Dug G818 on (01235) 521319.

FL2060 10W finear, clip on Yaesu 690RII, would consider complete transceiver with linear 690RII, G6VVMT on (09209) 891348.

Grundig Satellit stereo short wave radio, model 2400, professional Lw., m.w., 7 s.w. and k.h.f. stereo or Grundig Satellit model 1400 or Sony short wave radio, model CRF160 in p.w.o. Hugh McCallion, 8 Svarthard Close, Coleraine, Co. L. Derry, N. Ireland BT\$1 3ES, Tel. (01265) 43793.

HRD 100-200kHz coil wanted, will buy or swap 14-30MHz coil in u.g.c. Derek, Bexhill-on-Sea, Tel: {01424} 225872.

HRD receiver, especially HR0-5T but anything considered, including incomplete or rough one. Also HR0 coils, selling AR88D in fine condition, £70. AR88 spare case, £10. RAF PSU234A for R1132, R1392, £10. Peter, \$t Albans. Talk (11/27) #3990B.

Info. on conversion of CB transceiver to 10m or trile of book on subject. Roy GW4KGD on (01758) 712108.

Instruction book for Kenwood 930S wanted, will pay what you want. Old age pensioner would very much appreciate, Warted Vectronics VC300DLP a.t.u. or MFJ-948. Tel. (01283) 221870.

KW77 receiver, would John who 'phoned last month with KW77 receiver please 'phone me again, thanks. Ken G3RFH, Blackpool Tel: (01253) 341074.

Manual or circuit diagram for Drake SSR-1, also manual or circuit diagram for Eddystone EC10 MkII. Brian G4FQW on (01254) 391682.

Manual/circuit for Cambridge audio P40 ampliffier, Dell NL25 floppy disk drive, considering machine for breaking but FDO must work, circuit/alignment data on Mende MS216W table radio, photocopy ok. W. Milne, SW London. Tel: 0181-543 9542

Marine d/l B-TDSI loop, g.w.o., very cheap, also man/CCT for Ajax marine R/T, photocopy ok. G3ICB, QTHR. TeVFAX (01635) 864345.

Power supply for Collins TCS TX 400V plus 200V at approx 1A (home-brew no problem), w.h.y.? Peter G4VUN on (01287) 634397 9-5pm, will ring you back.

R1154 transmitter, complete, in good condition, with no mods and any

accessories for same. Tel: (01482) 869682

Racal equipment MA91, MA92, PU156; RA121, RA218, MA176, MA177, MA350, MA1350, also manual for RA153 and PU153, Rob on (01636) 686392.

Smaller Oscilloscope: I need an oscilloscope to replace my old (very larget) Cossor 1034, can you help? Reasonable price paid for a 'scope that will fit on my bench and work up to 10MHz or so, Contact Rob G3XFD at PW offices.

Software for receiving data signals, suited to Pentium PC running Windows95, also PK232, etc. and HOKA. TeVFAX: Matlock (01629) 735974.

SSB adapter for Grundig Satellit 2100. Tel: Verwood (01202) 827369.

Stereo decoder i.c. Can you help me find an obsolete HA1156 14 pin DIL decoder chip as fitted in older Sony Band II v.h.f. tuners such as the ST73? Contact Rob G3XFD at PWoffices.

Turner table microphone, any type. Steve G4MJW, Essex. Tel: (01376) 584799 E-mail: skylites@aol.com

Tutor for intelligent teenager wishing to take RAE in few years time, must be qualified or expenienced and living near SW London. Lessons at student's house in evenings or weekends. Jonathan Hunt, Elbury House, 37 Blenheim Road, Raynes Part, London SW20 9BA.

Wanted for new station cheap(ish) test equipment, GDO(S) wavemeter(S), etc., v.h.f./h.f. ranges (home-brew fine if good), Howard, Notts. Tel: 0115-970 4184.

Yaesu FRT-7700 antenna luner and 1996 or 1997 Radio Amateur Callbook International Listings, Alex, W. Kent. Tel: (01732) 864920.

Please use the Form provided to send your advert in or write it neatly on a postcard.

BARGAN BASEMENT ORDER Please insert this advertisement in the next available issue of the second sec	Practical Wireless.		
☐ FOR SALE ☐ WANTED ☐ EXC	CHANGE		
Name	please write		
Telephone Number	capitals	(30)	
CONTACT DETAILS FOR ADVER			
Please only write in the contact details you wish to be published with you			
ie, do you want your name & address, or just your telephone numb Your advert, you decid	er?		(12)



To advertise on this page see booking form.

Valves

VALVES GALORE Most valves available from stock. Otherwise obtained quickly. Please send SAE stating requirements or telephone. VALVE & ELECTRONIC SUPPLIES Chevet Books, 157 Dickson Road, Blackpool FY1 2EU.
Tel: (01253) 751858 or Fax: (01253) 302979.

VALVES WANTED for cash: KT88, PX4, PX25, DA100, EL34, EL37, CV4004, ECC83. Valves must be Mullard/GEC, West European to achieve this price. Ask for free wanted list. Prompt and courteous service. Visitors please phone for an appointment (we are a very busy Export Warehouse). Billington Export Ltd. Billingshurst; West Sussex RH14 9EZ. Tel: (01403) 784961. Fax: (01403) 783519.

E-mail: BillingtonExportLtd@btinternet.com

VALVES:- OVER 50000 STOCKED Ham, Vintage, Military, Audio. SAE for FREE list to: Wilson Valves, (Jim Fish G4MH), 28 Banks Ave., Golcar, Huddersfield, West Yorks HD7 4LZ. Tel: 01484 654650. Fax: 01484 655699. E-mail: wilsonvalves@surflink.co.uk Visa etc. Fast & personal service.

CASH FOR VALVES. ECC32 £10. ECC33/35 £6. ECC83/EF86 £3.50. KT66 £40. KT88 £65. EL34 £20. EL37 £18. PX4 £70. PX25 £130. GZ34 £8. GZ32 £8. DA100 £150. 4212E £150. PT15 £10. Ask for free wanted list.

Colomor (Electronics) Ltd, Unit 5, Huffwood Trading Estate, Bookers Road, Billinghurst, W. Sussex RH14 9RZ.

Tel: 01403 786559. Fax: 01403 786560. E-mail: giacomelli@colomor.demon.co.uk

TOP PRICES PAID

for all your valves, tubes, semi-conductors and ICs.

Langrex Supplies Ltd.

1 Mayo Road, Croydon
Surrey CR0 2QP.

TEL: 0181-684 1166. FAX: 0181-684 3056.

For Sale

QUARTZ CRYSTALS 4kH-300MHz FM £1.50. Ceramic, SAW filters. TTL oscillators FM £2.50. New 16 page list.

Q Electronic Design. Tel: 0181-391 0545. Fax: 0181-391 5258. TECHNICAL MANUALS, AR88, CR100, R210, HR0. £5 each. Circuits £1.50. Hundreds available. SAE list. Bentley, 27 De Vere Gardens, Ilford, Essex IG1 3EB. Tel: 0181-554 6631.

THE UK's LARGEST SOURCE for Vintage Service data, circuits and manuals from 1900 to the 1970s. Free brochure from Tudor Gwilliam-Rees, Savoy Hill Publications, 50 Meddon St, Bideford, The Little White Town, North Devon, EX39 2EQ. Tel: 01237 424280.

E-mail: tudor.gwilliam-rees@virgin.net Visa & Mastercard accepted.

INTERESTED in vintage wireless? Send 2 x 1st class stamps for latest list of books, bits & pieces etc. Old Time Supplies, PO Box 209, Banbury, Oxon OX16 7GR.

JAPANESE TRANSMITTING TUBES and microwave semi-conductors for broadcasting, communication and industrial use. T. Yoshihara, Osaka, Japan. Fax: 816-338-3381.

SIGMA HF WIRE ANTENNAS 150 models, traps, shorteners, baluns, etc. MOSLEY HF BEAMS/VERTICALS The USA's best. AUTEK RF1/RF6 Smallest HF/VHF/UHF antenna analysers. DELTA COAXIAL SWITCHES Precision switches surge protected. VIBROPLEX MORSE KEYS The oldest name in amateur radio. PERSONALISED CALLSIGN CLOCKS The ideal gift for radio amateurs. DELTA LOWPASS & BANDPASS FILTERS Keep the neighbours happy. SIRIO DELUXE VHF/UHF base & mobile antennas . CQ-DX VHF/UHF BEAM ANTENNAS Built to last.

Main catalogue, £2 stamps. CQ Direct, Cavendish House, Happisburgh NR12 0RU. Tel: 01692 650077. Website: www.cqcqcq.com

ICOM IC-746 with SM-20 desktop microphone. Boxed as new. £1195. Tel: Gwynedd (01341) 422058.

MORSE KEYS Army Clansman series with lead & plug £16.50. DUMMY LOAD HF 50 ohm 20 watt enclosed with connec. £9.50. SOLID STATE VIBRATORS for use in army C42/5 equip. £9.50. BEARING Tx unit with 360° Ind Desyn type 24V DC. £14.50. HEADSET with boom mic & swt. £19.50 also spk. mic. with TNC Ae connec. £12.50 both Clansman series. ARMY INTRUDER ALARM 4 chan infra-red 12V see list. £95. List 64/1 free on request. Prices include postage. B Slater, 6 Palmer Rd. Sutton on Trent, Newark NG23 6PP.

WE BUY & SELL HAM GEAR New and used amateur equipment bought and sold, PX welcome. Ring Dave G3RCQ the gentleman dealer on: showroom (01708) 374043 or office 0956 854947. Open 7 days 9am-10pm. 9 Troopers Drive, Harold Hill, Romford, Essex RM3 9DE.

VINTAGE RADIO VALVES circuits parts etc. SAE for details. PO Box 42, Sleaford, Lincs NG34 0TX.

Whilst prices of goods shown in advertisements are correct at the time of going to press, readers are advised to check both prices and availability of goods with the advertiser before ordering from non-current issues of the magazine.

Wanted

WANTED FOR CASH Valve or solid state communication receivers Pre-1980. Preferably working and in good condition. Non working sets considered also domestic valve radios. Items of Government surplus wireless equipment and obsolete test equipment. Pre-1965 wireless and audio components and accessories. Pre-1975 wireless and TV books and magazines. Also, most valves wantedfor cash. Must be unused and boxed. CBS, 157 Dickson Road, Blackpool, FY1 2EU. Tel: (01253) 751858 or Fax: (01253) 302979.

QSL Cards

HIGH QUALITY BUT LOW PRICES personal and specialist designs from 'standard' to B&W and full colour photographs including SWL, fast service. SAE for samples: Adur Village Press (G4BUE), Highcroft Farmhouse, Gay Street, Pulborough, W Sussex RH20 2HJ. Tel 01798 815711.

Miscellaneous

VALVE ENTHUSIASTS: Capacitors and other parts at attractive prices! Ring for free list. Geoff Davies (Radio), Tel; (01788) 574774.

VIDEO TAPE CONVERSIONS NTSC PAL SECAM digital processing. Includes conversions. Fast service. G3LQP QTHR. Tel 0181-642 4956.

Holidays

NORTH WALES HOLIDAYS - Caravan bunkhouse - camping. Elevated rural site, two miles from beach, use of shack and antennas, open all year. Tynrhos, Mynytho, Pwllheli. Tel: 01758 740712. Packet address: GW4VAG@GB7BAY#55.GBR.EU

Computer Software & Hardware

PC SSTV-DATA Tx/Rx pack £35.95. Other PC/AMIGA SSTV/Packet Interfaces. SAE leaflets, Super Demo-Utils disk £1. Peter Lockwood G8SLB, 36 Davington Road, Dagenham RM8 2LR. Tel/Fax: 0181-595 0823. E-mail: g881b@zbee.com

HAM/SCANNER SHAREWARE External range, Free disk list. Tel: 01732 852146. Pentium systems also sold.

ORDER FORM FOR CLASSIFIED ADS Pt The prepaid rate for classified advertisements is 42 pence per word (minimum 12 words), box num centimetre (minimum 3cm). Please add 17.5% VAT to the total. All cheques, PW Publishing Ltd. Advertisements, together with remittance, should be sent to the Classified A Station Approach, Broadstone, Dorset BH18 8PW. Tel: (01202) 659920, Fax: (01202) 659950 Please insert this advertisement in the	per 70p extra. Semi-display setting £13.90 per single column postal orders, etc., to be made payable to display devertisement Dept., Practical Wireless, Arrowsmith Court,
Name:	
Address:	
and the residence of the second specifical second s	
Telephone No.:	
Box Number @ 70p: Tick if appropriate	
Category heading:	

PHONE

1166

CL33 E88CC E180F E810F EABC80 EB91

EBL31 ECC33 ECC35 ECC81 ECC82 ECC83 ECC85 ECC88 ECC808 ECC90 ECC90 ECC90 ECC90 ECC90 ECC90 ECC90 ECC90

ECL82 ECL86

ECLLBO EF37A EF39 EF40 EF86

EF183/4 EL33

EL34 EL34G

EM81/4/7 EM91 EZ80/81 GZ32

GZ33

3/37

0181 684

THE VINTAGE WIRELESS LISTING

Published regularly containing 100s of out of print and collectable wireless hooks and magazines. Vintage and valve communications receivers, valves and components for the short wave enthusiast and amateur. Send six first class stamps for next listing or £4 for next four llstings or £8 for next four catalogues and eight issues of "The Vintage Wireless Trader" containing our latest aquisitions and subscribers wants and sales. Published at approx six week intervals.

NEW BOOKS

Naval Command and Control by W. T. Packenbam. Published by Brasseys Weapons and Technology series. Gives details of naval command electronic warfare systems - sonar and underwater surveillance. radar and naval communications including HF, broadcasts, ship to shore and submarine nunications. Many photos. 147pp. \$8.50 P&P \$2.50,

The Ultra-Magic Deals by B. F. Smith. A well researched book on ultra-code breaking operations providing a fascinating study of the technologies, personalities and politics of Britain and America's nost mysterious secret - the pooling of their cryptological intellegence against Germany and Japan. Includes recently released details of Blerchley Park operations and is one of the few books published on cryptanalytic operations. 276 pages. Bublished at \$47.95. Our price \$11.50 P&P \$2.50.

World Naval Weapon's Systems A hefry volume by the Naval Institute Press. Gives details on weapons mand and control systems, shipboard radar, tactical communications and data systems, sonar devices, shipboard electronic warfare etc. Some 509 pages, large format with 700 phorus and draw giving days, characteristics and development histories making this an invaluable reference work. \$22.50 P+P \$7.50 (foreign postage extra).

Radar by P. S. Hall. (et al). An absorbing and informative study by authors from The Royal Military College of Science, Covers the origin, development and operation of military radar from Chain Home to Painot, etc. Numerous phones and illustrations of equipment and its principles of operation. 170pp. Published by Brasseys Wearon Technology series at £25. Our price £7.50 P&P £2.50

Admiralty B40 Receiver Contains detailed description, circuits, operating Instructions, illustrations etc. Approx 48 large format pages. Facsimile reprint \$13.50 incl postage

R.1155 Receiver Data. Contains circuits and technical notes. 47 large format pages, facsimile-reprint. \$11.75 incl P&P

Callers welcome to our vintage wireless shop, address below. Open Tuesday, Thursday, Friday and Saturday, 10am - 6pm, other times by appointment.

Vintage components in stock, also government surplus and valved communications receivers

(Dept PW) CHEVET SUPPLIES LTD.



157 Dickson Road, BLACKPOOL FY1 2EU Tel: (01253) 751858, Fax; (01253) 302979.



SYCOM (SYON TRADING)

OPEN TO CALLERS MON - FRI 9AM - 4PM. CLOSED SATURDAY.

This is a selection from our stock of over 6000 types, Please enquire tor types not listed. Obsolete Items are our speciality. Valves are new mainly original British or American brands. Terms CWO/ min order £10 for credit cands.

P&P 1-3 valves £2.00. 4 - 6 valves £3.00. Add 17.5% VAT to total including P&P. E-mail: langrex@aol.com

LANGREX SUPPLIES LTD

DISTRIBUTORS OF ELECTRONIC VALVES

TUBES AND SEMICONDUCTORS AND I.C.S

1 MAYO ROAD • CROYDON • SURREY CRO 2QP

24 HOUR EXPRESS MAIL ORDER SERVICE ON STOCK ITEMS

6AU5GT

6AU6 6AW8A 6B4G 6BA6

68E6

68H6 68Q7A 68R7 6BR6 6BW6 6BW7 68Z6 6C4

6CR6A

6CL6 6CG7 6CH6 6CW4

6DQ5

6F6G 6FQ7 6GK6 6J5G 6J5M 6J7

6JB6A

BJESC

6JS6C 6K6GT

6K6GT 6L6GC 6L6WGB 6Q7 6SA7 6SC7 6SG7 6SJ7 6SJ7

6SL7GT 6SN7GT 6UBA

3.00 2.00 20.00 7.50 4.00 2.00 4.00

22.00

3,00 2,00 3,00 5,00

3.00 7.50 3.00 6.00 17.50 10.00 6.00 7.50 4.00 4.00 3.00 27.50 27.50 27.50

4.00 15.00 15.00 10.00 3.00 3.00 3.00 3.00 3.00

6XSGT

12AT7-

12AX7

12AX7A 12AX7WA

128E6 128H7/A 128Y7A 120W7 12E1 13E1 572B

607ZA

6080 6146B

6201 6336A

6550A 6883B

7581A

Prices correct when

7586 7587

10.00 12.00 8.00 3.00 3.00 3.00 2.00 2.00 2.50 2.50

6.00 3.00 2.00 3.00 10.00 4.00 3.00 1.58 12.00 5.00 10.00 12.00

8.00 1.50 5.50 2.00 2.00 4.00 12.00

N78 OA2 OB2 OC3 OD3 PCF80 PCL82 PCL85/805 PCL96 PD500 PL36 PL36 PL504 PL504 PL508 PL509/519 PL800A

PY800/80

QQV02-6

QQV03-10 QQV06-40A QQV06-40A U19 UABC80 UCH42 UCL82 UCL83 UF89

UL41 UL84

VR105/30 VR150/30 Z759 Z803U 2D21 3B2B 4CX250B 5R4GY 5U4G 5U4GB

5V4G 5Y3GT

5Z3 5Z4G

3.50 20.00 2.00 1.50 1.50

3.50

25.00 3.50 2.75 4.00 10.00 2.00 15.00 15.00 15.00 12.00 15.00 15.00 15.00 15.00 15.00 15.00 16.00

FAX

8.00 4.00 3.00 3.00 3.00 3.50 5.00 7.50

6.00 2.00 10.00 15.00 15.00 95.00 95.00 25.00 25.00 25.00 6.00 6.00 6.00 6.00 6.00 15.00 1

0181 684

16 The Ridgeway, Fetcham, Leatherhead, Surrey KT22 9AZ Tel: (01372) 372587 Fax: (01372) 361421

FIBREGLASS TELESCOPIC MAST

The Fibreglass Telescopic Mast with an overall length of 33ft is designed to construct antennas for portable purposes, such as field day events, during holidays and weekends away. Unassembled it is compact and light (3.3lbs./1.5Kg.) and only 3ft 10ins in length. The telescopic segments need only to be pulled out and twisted to lock. No tools are required. £57.95.

VERTICAL LOOP ANTENNA (10 - 40 metres)

Loop antennas are very effective DX-antennas due to their low radiation angle which is achieved at relatively low heights. As opposed to long wire antennas this solution offers good signal levels on all the bands. (7 - 28MHz). £56.95.

Carriage charge £4.00

SEE THEM AT THE RALLIES

dur Communications

Belmont Buildings, The Street, Bramber West Sussex BN44 3WE. Tel: (01903) 879526 e-mall: service@adurcomms.prestel.co.uk

Repairs and alignment to all amateur and commercial radio equipment.

SEE OUR BOOK STORE PAGES FOR DETAILS ON THE PUBLICATIONS YOU CAN OBTAIN FROM US.

All makes, types, models of any vintage, domestic, military, professional radio equipment including any accessories. adaptors, etc. Also test gear, valves, components, literature in any condition or quantity.

Please telephone or write to:-

Centre Electronics

345 Stockfield Road, Yardley, Birmingham B25 8JP. Telephone 0121-706 0261

SHOP OFENING HOURS: Monday, Tuesday evening 7-9pm. Thursday, Friday & Saturday 10-4pm.

NATIONWIDE COLLECTION SERVICE

G6XBH G1RAS G8UUS

AGENTS FOR: YAESU • ICOM • KENWOOD • ALINCO Accessories, ReVex/Diamond range of SWR/PWR, Adonis Mics, Mutek products, Barenco equipment, MFJ products.

* ERA Microreader & BPS4 Filter, SEM Products *

AERIALS, Tonna, Maspro, plus full range of base/mobile antennas

Radio Amateur Supplies

3 Farndon Green, Wollaton Park, Nottingham NG8 1DU Off Ring Rd., between A52 (Derby Road) & A609 (likeston Road)

G6XBH G1RAS G8UUS Tel: 0115-928 0267

Practical Wireless, August 1998

(Nottingham

VISIT YOUR LOCAL EMPORIUM Large selection of New/Used Equipment on Show WE SPECIALIZE IN ALL TYPES OF PLUGS, ADP, ETC * Full range of Scanning Receivers * BRING YOUR S/H EOUIPMENT IN FOR SALE JUST GIVE US A RING

ottingham

The books listed have been selected as being of special interest to our readers. They are supplied direct to your door. Many titles are overseas in origin.

FREE POST & PACKING ON BOOKS MARKED *



UNDERSTANDING BASIC ELECTRONICS

If you've been following Rob G3XFD's 'Radio Basics' series then this reference and learning source book is the ideal compliment to the series.

Rob says that: "the ARRL have produced an excellent textbook and I think that their statement that they have aimed the book at being a basic introductory source for all students (not just Amateur Radio) is spot on and they have scored a direct hit"! Understanding Basic Electronics covers the subject of introductory electronics in concise 'blocks' with excellent text, diagrams and occasional humorous cartoons and comment.

Order yours now at the special price of £15.50 inclusive of P&P (UK only, for overseas orders please add £2 P&P). So what are you waiting for? - Place your orde

form on page 82 or call the Credit Card Hotline on (0

LISTENING GUIDES Airband ABC CIVIL AIRCRAFT MARKINGS 1998, Alan J. Wright ABC MILITARY AIRCRAFT MARKINGS 1998, Alan J. Wright . AIR BAND RADIO HANDBOOK 6th Edition, David J. Smith... 192 pages£6.99 192 pages£9.99 AIRBAND RADIO GUIDE 3rd Edition. Graham Duke. 96 pages£8.99 AIRCRAFT RADIO FREQUENCIES & GUIDE BOOK 2nd Edition 96 nages £5.99 AIR TRAFFIC CONTROL 7th Edition. Graham Duke... 112 pages ____£7,99 AIRWAVES 98. .100 pages£8.95 CALLSIGN 98 .156 pages£8.95 FLIGHT ROUTINGS 1998 Willfams CR.95 INTERNATIONAL AIR BAND RADIO HANDSOOK, David J. Smith. .192 pages£9.99 UNDERSTANDING ACARS .80 pages ____£9.95 280 pages£12.50 WORLDWIDE AERONAUTICAL COMMUNICATIONS FREQUENCY DIRECTORY 2nd Edition. Robert E. Evans. 260 pages ...£19.95 **Datamodes** FAX & RTTY WEATHER REPORTS. Philip Mitchell... GUIDE TO UTILITY STATIONS, 16th Edition, Joerg Klingenfuss. GUIDE TO WORLDWIDE WEATHERFAX SERVICES, 17th Edition, Joerg Klingenfuss..... .588 pages....£35.00 .436 pages£25.00 WEATHER REPORTS FROM RADIO SOURCES. Philip Mitchell. RADIO DATA CODE MANUAL 15th Edition, Joerg Klingenfuss604 pages £28.00 DXTV FOR BEGINNERS, Simon Hamer... .31 pages£3.95 GUIDE TO DX-TV. Kenth Harner & Garry Smith. GUIDE TO WORLDWIDE TV TEST CARDS... .60 pages£4 95 THIS IS BBC TV - FIRST 30YRS OF TV GRAPHICS. Keith Harner & Garry Smith..... ..38 pages£4.95 THE FIRST 30 YEARS OF BBC-2. Keith Hamer & Garry Smith THE STORY OF BBC COLOUR TELEVISION. .60 pages£4.95 .36 pages£5.95 Frequency Guides 1998 SHORTWAVE FREQUENCY GUIDE, Joerg Klingerfuss. 584 pages£23.00 1998 SUPER FREQUENCY LIST CD-ROM. Joerg Klingenhuss. _____ • FERRELL'S CONFIDENTIAL FREQUENCY LIST 10th Edition..... £25.00 .450 pages£19.95 40 pages£3.95 GLOBAL RADIO GUIDE 1998. PASSPORT TO WORLD BAND RADIO 1998. 528 pages£15.50 RADIO LISTENERS GUIDE 1998. .112 pages.....£4.50 SHORTWAYE INTERNATIONAL EREQUENCY GUIDE 176 pages£12.95 VHF-UHF SCANNING FREQUENCY GUIDE. BIII Lover..... 192 pages ...£12.95 WORLD RADIO TV HANDBOOK 1998. 608 pages£18.95 BUYING A USED SHORT WAVE RECEIVER 3rd Edition (Booklet). F. Osterman . .23 pages£2.95 GETTING ON TRACK WITH APRS, Stan Horzepa WA1LQU.... .165 pages£11.50 POP WENT THE PIRATES. Keith Skues568 pages£15.95 *SHORT WAVE COMMUNICATIONS, Peter Rouse GUIDKD. .187 pages£4.50 SHORT WAVE DIRECTORY (LOOSE LEAF). Bob Grove 00.83 SHORT WAVE DIRECTORY BINDER... £4.00 SHORT WAVE RADIO LISTENING FOR BEGINNERS .174 pages ... £13.95 SHORTWAVE RECEIVERS PAST & PRESENT (NEW 3RD EDITION)..... 450 pages .. £25.95 SHORTWAVE LISTENER'S GUIDE, lan Proble 192 pages ...£14.99 THE COMPLETE SHORT WAVE LISTENER'S HANDBOOK New 5th Edition 410 pages...£19.95 Marine GMDSS EDITIONS MARINE SSB OPERATION, Michael Gale. 96 pages£11.95 GMDSS EDITIONS MARINE VHF OPERATION, Michael Gale. 48 pages ____£7.95 .94 pages£11.95 GMDSS FOR SMALL CRAFT, Alan Clemmetson... SCANNING THE MARINE BANDS, F.F. O'Brian... .152 pages £ 9.50 SHORTWAVE MARITIME COMMUNICATIONS. B. E. Richardson 195 pages....£16.50 SHIP TO SHORE RADIO FREQUENCIES, Ken Davins,95 pages£5.99 SIMPLE GPS NAVIGATION Mik Chinery. .96 pages£10.96 AN INTRODUCTION TO SATELLITE COMMUNICATIONS BP328.F. A. Wilson... 230 pages£5.95 ARRI SATELLITE ANTHOLOGY 4th Edition. .150 pages £9.50 NEWNES GUIDE TO SATELLITE TV. Derek Stephenson. .371 pages....£18.95 NEWNES SATELLITE COMMUNICATIONS POCKET BOOK, James Wood. 220 pages.__£12.99 SATELLITE EXPERIMENTER'S HANDBOOK 2nd Edition. Martin Davidoff K2UBC

1202) 659930 and quote PW8.	
SATELLITE PROJECTS HANDBOOK, Lawrence Harris.	
SATELLITE TELEVISION. A layman's guide. Peter Pearson. SATELLITE TELEVISION INSTALLATION GUIDE. 5th Edition. John Breeds	
WEATHER SATELLITE HANDBOOK, 5th Edition, Dr. Ralph E. Taggart WBBDQT.	
THE PERSON OF THE PROPERTY OF THE PERSON OF	in the building the tale
Scanning	
AN INTRODUCTION TO SCANNERS AND SCANNING BP311, L.D. Poole.	
SCANNER BUSTERS 2. D.C. Poole	
SCANNERS 3 PUTTING SCANNERS INTO PRACTICE.	mator pages
4th Revision, Peter Rouse.	271 pages£10.9
SCANNING SECRETS. Mark Francis	
JK SCANNING DIRECTORY, NEW 6th Edition.	540 pages £18.5
AMATEUR RADIO	
Amateur Television	
AN INTRODUCTION TO AMATEUR TELEVISION, Mike Wooding GOOM & Trever Brown GBCJS.	155max 65 0
SLOW SCAN TELEVISION EXPLAINED. Mike Wooding G6IQM	
THE AMATEUR TV COMPENDIUM, Mike Wooding G6IOM	
Antennas & Transmission Lines	
25 SIMPLE AMATEUR BAND AERIALS 8P125 E.M. Noit.	
25 SIMPLE INDOOR AND WINDOW AERIALS BP136, E.M. Noll.	
25 SIMPLE SHORT WAVE BROADCAST BAND AERIALS BP132. E.M. Noll	
ES SIMPLE TROPICAL AND MW BAND AERIALS BP145, E.M. Notl	
ANTENNA EXPERIMENTERS GUIDE (RSGB), Peter Dodd G3LDO.	
ANTENNA IMPEDANCE MATCHING (ARRL), Wilfred N. Caron.	
INTENNAS FOR VHF AND UHF BP301, I.O. Poole.	
INTENNAS & TECHNIQUES FOR LOW BAND DXING (ARRL).	394 pages£15.5
ARL ANTENNA BOOK 18th Edition	732 pages£24.0
ARRL ANTENNA COMPENDIUM Volume One	
ARRL ANTENNA COMPENDIUM Volume Two	
ARKL ANTENNA COMPENDIUM Volume Three, Edited by Jerry Hall KTID.	
ARRL ANTENNA COMPENDIUM Volume Five.	200 pages£15.5
BEAM ANTENNA HANDBOOK, W.I. Orr W6SAI & S.D. Cowen W2LX	
BUILDING & USING BALUNS Jerry Sevick	
CUBICAL QUAD ANTENNAS 3rd Edition. William Orr W6SAI and Stuart Cowan W2LX	
EXPERIMENTAL ANTENNA TOPICS BP278. H.C. Wright	70 pages£3.5
GORP CLUB ANTENNA HANDBOOK	
Compiled and edited by P. Linsley G3PDL & T. Nicholson KA9WRI/GWOLNO.	
F ANTENNAS FOR ALL LOCATIONS (RSGB), Les Moxon G6XN.	
MORE OUT OF THIN AIR (PWP).	
RACTICAL ANTENNAS FOR NOVICES, John Heys G3BDQ.	
RACTICAL ANTENNA HANDBOOK 2nd Edition, Joseph J. Carr.	.437 pages£29.9
PRACTICAL ANTENNA HANDBOOK 2nd Edition, Joseph J. Carr	100 pages
RADIO AMATEUR ANTENNA HANOBOOK, W.L. Orr W6SAI & S.D. Cowan W2LX	
RECEIVING ANTENNA HANDBOOK, Joe Carr.	189 pages£17.5
SIMPLE, LOW-COST WIRE ANTENNAS FOR RADIO AMATEURS. V.1. Orr W6SAI & S.D. Cowan W2DX.	100
V.I. Orr W6SAI & S.D. Cowan W2LX	
	is a pageser
Beginners (inc RAE)	
MATEUR RADIO FOR BEGINNERS (RSGB), Victor Brand G3JNB.	
AN INTRODUCTION TO AMATEUR RADIO - NEW EDITION, Ian Poole G3YWX	
ASIC RADIO PRINCIPLES & TECHNOLOGY, Ian Poole G3YWX	262 pages£14.9
BASIC RADIO & ELECTRONIC CALCULATIONS, Rey Petri GOOAT	
AN RAE STUDENTS NOTEBOOK, Bob Griffiths G7NHB	/6 pagesLb.3
HOW TO PASS THE RADIO AMATEURS' EXAMINATION (RSGB)	RR names F9 7
NOW WE'RE TALKING (ARRL)	
RACTICAL RECEIVERS FOR BEGINNERS (RSGB). John Case GW4HWR	
HE NOVICE RADIO AMATEURS EXAMINATION HANDBOOK (BP375)	
	£4.9
THE RADIO AMATEURS' QUESTION & ANSWER REFERENCE MANUAL	
	208 pages£13.9
Pith Edition. Ray Petri GOOAT.	
Fifth Edition. Ray Petri GOOAT. RADIO AMATEURS EXAMINATION/END OF COURSE TEST PAPERS. Ray Petri GOOA'	
Fifth Edition, Ray Petri GOOAT,	127 pages£8.7

UNDERSTANDING

BASIC

SMORTWAVE RADIO LISTENING FOR BEGINNERS. Anna Louise McCormick KA8KGI.	
TRAINING FOR THE NOVICE LICENCE A MANUAL FOR THE INSTRUCTOR (RSGB)	176 pages£13.9
John Case GW4HWR	101 pages£6.7
W1FB'S HELP FOR NEW HAMS (ARRL), Doug DeMaw W1FB,	
YOUR FIRST AMATEUR STATION, (RSG8) Colin Redwood G6MXL	120 pages£5,7
Callbooks	
RSGB YEARBOOK 1996 EDITION, Edited by Brett Rider G4FLO JOINT INT/N.AMERICAN CALLBOOK CD-ROM 1998	
Computing ACCESS 95 ONE STEP AT A TIME BP408	118 marine
ELECTRONIC PROJECTS FOR YOUR PC BP320. R.A. Penfold.	
-MAIL ON THE INTERNET, BP420	156 pages£6.9
EXPERIMENTING WITH PCs. P. Brunning	
GETTING THE MOST FROM YOUR PC HARD DISK BP280	90 pages
R. A. Penfold.	
NTERFACING PCs AND COMPATIBLES BP272. R. A. Penfold. MS-OFFICE ONE STEP AT A TIME (BP402)	
MS WORKS FOR WINDOWS 95 EXPLAINED BP405	
NEWNES COMPUTER ENGINEER'S POCKET BOOK Third Edition.	175 payes
Michael Tooley.	256 pages£12.9
PERSONAL COMPUTERS IN THE HAM SHACK (ARRL)	
THE INTERNET AND WORLD WIDE WEB EXPLAINED. J. Shelley	
	, (75 pages
EMC	050
INTERFERENCE HANDBOOK, William R. Nelson WA6FQG	
Historical	
1934 OFFICIAL SHORT WAVE RADIO MANUAL. Edited by Hugo Gernsback	
DLD TIME RADIOS - RESTORATION & REPAIR J. Corr. COMMUNICATIONS RECEIVERS - THE VACUUM TUBE ERA. R.S. Moore	
CRYSTAL SET BUILDING & MORE (Inc Newsletters Vol 6 & 7 of Xtal Set Society)	
CRYSTAL SET PROJECTS. Phil Anderson	160 pages£9.5
EXPERIMENTAL TELEVISION (1932)	312 pages£11.7
HEATHKIT - A GUIDE TO AMATEUR RADIO PROJECTS. C. Penson	
HOW TO BUILD YOUR RADIO RECEIVER (A4) (Popular Radio Handbook No. 1)	
SECRETS OF HOMEBUILT REGENERATIVE RECEIVERS (Rockey)	
SEEING BY WIRELESS - THE STORY OF BAIRD TELEVISION. Ray Herbert	
THE XTAL SET SOCIETY NEWSLETTER, Volume 1 & 2 Combined, Phil Anderson WOX	
THE CRYSTAL SET HANDBOOK & VOL. 3 XTAL NEWSLETTER. Phil Anderson WOXI THE XTAL SET SOCIETY NEWSLETTER. Volume 4. Phil Anderson WOXI	
THE CRYSTAL SET HANDBOOK & VOL. 5 XTAL NEWSLETTER, Phil Ancierson WOXI	
CRYSTAL RADIO HISTORY, FUNDAMENTALS AND DESIGN. P.A. Kinzie	
THOSE GREAT OLD HANDBOOK RECEIVERS (1929 + 1934)	
VISION BY RADIO (1925) (Jenkin) WIRELESS FOR THE WARRIOR VOL. 1 (Wireless Sitts 1-88)	
WIRELESS FOR THE WARRIOR VOL. 2 (Hardback - Standard Sets of World War II)	430 pages£36.0
	430 pages£36.0
Maps & Log Books	
	50 pages£3.7
Maps & Log Books AMATEUR RADIO LOGBOOK (RSGB), AMATEUR RADIO WORLD ATLAS (A4 SIZE) NORTH ATLANTIC ROUTE CHART.	50 pages£3.7 20 pages£8.0 740 x 520mm £8.5
Maps & Log Books AMATEUR RADIO LOGSOOK (RSGB). AMATEUR RADIO WORLD ATLAS (A4 SIZE) NORTH ATLANTIC ROUTE CHART. OTH LOCATOR MAP OF EUROPE. NEW EDITION.	50 pages
Maps & Log Books AMATEUR RADIO LOGBOOK (RSGB). AMATEUR RADIO WORLD ATLAS (A4 SIZE) NORTH ATLANTIC ROUTE CHART. OTH LOCATOR MAP OF EUROPE, NEW EDITION. T.00 RADIO AMATEURS MAP OF THE WORLD, NEW EDITION.	50 pages£3.7 20 pages£8.0 740 x 520mm £8.5 1080 x 680mm
Maps & Log Books AMATEUR RADIO LOGBOOK (RSGB). AMATEUR RADIO WORLD ATLAS (A4 SIZE) NORTH ATLANTIC ROUTE CHART. OTH LOCATOR MAP OF EUROPE, NEW EDITION. E7.00 RADIO AMATEURS MAP OF THE WORLD, NEW EDITION. RECEIVING STATION LOG BOOK (RSGB).	50 pages
Maps & Log Books AMATEUR RADIO LOGBOOK (RSGB). AMATEUR RADIO WORLD ATLAS (A4 SIZE) NORTH ATLANTIC ROUTE CHART. OTH LOCATOR MAP OF EUROPE, NEW EDITION. T.00 RADIO AMATEURS MAP OF THE WORLD, NEW EDITION.	50 pages
Maps & Log Books AMATEUR RADIO LOGBOOK (RSGB). AMATEUR RADIO WORLD ATLAS (A4 SIZE) NORTH ATLANTIC ROUTE CHART. OTH LOCATOR MAP OF EUROPE, NEW EDITION. ECT.00 RADIO AMATEURS MAP OF THE WORLD, NEW EDITION. RECEIVING STATION LOG BOOK (RSGB). RSGB PREFIX GUIDE. Morse	50 pages
Maps & Log Books AMATEUR RADIO LOGBOOK (RSGB). AMATEUR RADIO WORLD ATLAS (A4 SIZE) NORTH ATLANTIC ROUTE CHART. OTH LOCATOR MAP OF EUROPE, NEW EDITION. E7.00 RADIO AMATEURS MAP OF THE WORLD, NEW EDITION. RECEIVING STATION LOG BOOK (RSGB). RSGB PREFIX GUIDE. MORSE CODE FOR RADIO AMATEURS (RSGB).	50 pages
Maps & Log Books AMATEUR RADIO LOGBOOK (RSGB). AMATEUR RADIO WORLD ATLAS (A4 SIZE) NORTH ATLANTIC ROUTE CHART. OTH LOCATOR MAP OF EUROPE, NEW EDITION. TO.00 RADIO AMATEURS MAP OF THE WORLD, NEW EDITION. RECEIVING STATION LOG BOOK (RSGB). RSGB PREFIX GUIDE. Morse Morse MORSE CODE FOR RADIO AMATEURS (RSGB). SECRETS OF LEARNING MORSE CODE Mark Francia.	50 pages
Maps & Log Books AMATEUR RADIO LOGBOOK (RSGB). AMATEUR RADIO WORLD ATLAS (A4 SIZE) NORTH ATLANTIC ROUTE CHART. OTH LOCATOR MAP OF EUROPE, NEW EDITION. ECT.00 RADIO AMATEURS MAP OF THE WORLD, NEW EDITION. RECEIVING STATION LOG BOOK (RSGB). RSGB PREFIX GUIDE. Morse Morse Morse Code For Radio AMATEURS (RSGB). SECRETS OF LEARNING MORSE CODE Mark Francis.	50 pages
Maps & Log Books AMATEUR RADIO LOGBOOK (RSGB). AMATEUR RADIO WORLD ATLAS (A4 SIZE) MORTH ATLANTIC ROUTE CHART. OTH LOCATOR MAP OF EUROPE. NEW EDITION. ET.00 RADIO AMATEURS MAP OF THE WORLD. NEW EDITION. RECEIVING STATION LOG BOOK (RSGB). RSGB PREFIX GUIDE. MORSE CODE FOR RADIO AMATEURS (RSGB). SECRETS OF LEARNING MORSE CODE Mark Francis. Microwaves AN INTRODUCTION TO MICROWAVES (BP312). F.A. Wilson.	50 pages £3.7 20 pages £8.0 740 x 520mm £8.5 1080 x 680mm £7.6 60 pages £3.7 28 pages £4.2 £4 pages £6.5
Maps & Log Books AMATEUR RADIO LOGBOOK (RSGB). AMATEUR RADIO WORLD ATLAS (A4 SIZE) NORTH ATLANTIC ROUTE CHART. OTH LOCATOR MAP OF EUROPE, NEW EDITION. ECT.00 RADIO AMATEURS MAP OF THE WORLD, NEW EDITION. RECEIVING STATION LOG BOOK (RSGB). RSGB PREFIX GUIDE. Morse Morse Morse Code For Radio AMATEURS (RSGB). SECRETS OF LEARNING MORSE CODE Mark Francis.	.50 pages
Maps & Log Books AMATEUR RADIO LOGBOOK (RSGB). AMATEUR RADIO WORLD ATLAS (A4 SIZE) MORTH ATLANTIC ROUTE CHART. OTH LOCATOR MAP OF EUROPE. NEW EDITION. E7.00 RADIO AMATEURS MAP OF THE WORLD. NEW EDITION. RECEIVING STATION LOG BOOK (RSGB). RSGB PREFIX GUIDE. Worse MORSE CODE FOR RADIO AMATEURS (RSGB). SECRETS OF LEARNING MORSE CODE Mark Francis. Microwaves AN INTRODUCTION TO MICROWAVES (BP312). F.A. Wilson. ARRL UHFIMICROWAVE EXPERIMENTER'S MANUAL. Various Authors.	50 pages
Maps & Log Books AMATEUR RADIO LOGBOOK (RSGB). AMATEUR RADIO WORLD ATLAS (A4 SIZE) MORTH ATLANTIC ROUTE CHART. DITH LOCATOR MAP OF EUROPE. NEW EDITION. PRECEIVING STATION LOG BOOK (RSGB). RECEIVING STATION LOG BOOK (RSGB). RECEIVING STATION LOG BOOK (RSGB). MORSE CODE FOR RADIO AMATEURS (RSGB). SECRETS OF LEARNING MORSE CODE Mark Francis. MICTOWAVES AN INTRODUCTION TO MICROWAVES (BP312). F.A. Wilson. ARRIL UHF MICROWAVE EXPERIMENTER'S MANUAL. Various Authors. ARRIL UHFMICROWAVES PROJECT MANUAL LARRIL. MICROWAVE HANDBOOK - COMPONENTS & OPERATING VOL 1 (RSGB). MICROWAVE HANDBOOK - CONSTRUCTION & TESTING VOL 2 (RSGB).	50 pages
MAPS & Log Books AMATEUR RADIO LOGBOOK (RSGB). AMATEUR RADIO WORLD ATLAS (A4 SIZE) MORTH ATLANTIC ROUTE CHART. OTH LOCATOR MAP OF EUROPE. NEW EDITION. ET.00 RADIO AMATEURS MAP OF THE WORLD. NEW EDITION. RECEIVING STATION LOG BOOK (RSGB). RSGB PREFIX GUIDE. WOrse MORSE CODE FOR RADIO AMATEURS (RSGB). SECRETS OF LEARNING MORSE CODE Mark Francis. MICTOWAVES AN INTRODUCTION TO MICROWAVES (BP312), F.A. Wilson. ARRL UHF/MICROWAVE EXPERIMENTER'S MANUAL. Various Authors. ARRL UHF/MICROWAVES PROJECT MANUAL (ARRL). MICROWAVE HANDBOOK - COMPONENTS & OPERATING VOL 1 (RSGB). MICROWAVE HANDBOOK - CONSTRUCTION & TESTING VOL 2 (RSGB). MICROWAVE HANDBOOK - CONSTRUCTION & TESTING VOL 1 (RSGB). MICROWAVE HANDBOOK - CONSTRUCTION & TESTING VOL 2 (RSGB).	.50 pages
Maps & Log Books AMATEUR RADIO LOGBOOK (RSGB). AMATEUR RADIO WORLD ATLAS (A4 SIZE) MORTH ATLANTIC ROUTE CHART. 271.00 RADIO AMATEURS MAP OF EUROPE. NEW EDITION. RECEIVING STATION LOG BOOK (RSGB). RSGB PREFIX GUIDE. MORSE CODE FOR RADIO AMATEURS (RSGB). SECRETS OF LEARNING MORSE CODE Mark Francis. MICTOWAVES AN INTRODUCTION TO MICROWAVES (BP312). F.A. Wilson. ARRL UHF MICROWAVE EXPERIMENTER'S MANUAL. Various Authors. ARRL UHF MICROWAVES PROJECT MANUAL LARRL.) MICROWAVE HANDBOOK - COMPONIENTS & OPERATING VOL 1 (RSGB). MICROWAVE HANDBOOK - CONSTRUCTION & TESTING VOL 2 (RSGB). MICROWAVE HANDBOOK - BANDS & EQUIPMENT VOL 3 (RSGB). DOR BUY ALL 3 FOR	.50 pages
Maps & Log Books AMATEUR RADIO LOGBOOK (RSGB). AMATEUR RADIO WORLD ATLAS (AM SIZE) MORTH ATLANTIC ROUTE CHART. CITH LOCATOR MAP OF EUROPE, NEW EDITION. PROBLEM STATION LOG BOOK (RSGB). RECEIVING STATION LOG BOOK (RSGB). RESGB PREFIX GUIDE. MORSE MORSE CODE FOR RADIO AMATEURS (RSGB). SECRETS OF LEARNING MORSE CODE Mark Francis. MICTOWAVES AN INTRODUCTION TO MICROWAVES (BP312). F.A. Wilson. ARRL UHF/MICROWAVE EXPERIMENTER'S MANUAL, Various Authors. ARRL UHF/MICROWAVES PROJECT MANUAL (ARRL). MICROWAVE HANDBOOK - COMPONENTS & OPERATING VOL. 1 (RSGB). MICROWAVE HANDBOOK - CONSTRUCTION & TESTING VOL. 2 (RSGB). MICROWAVE HANDBOOK - BANDS & EQUIPMENT VOL. 3 (RSGB). OR BUY ALL 3 FOR	.50 pages
MAPS & Log Books AMATEUR RADIO LOGBOOK (RSGB). AMATEUR RADIO WORLD ATLAS (A4 SIZE) NORTH ATLANTIC ROUTE CHART. OTH LOCATOR MAP OF EUROPE, NEW EDITION. PLANDIO AMATEURS MAP OF THE WORLD, NEW EDITION. RECEIVING STATION LOG BOOK (RSGB). RSGB PREFIX GUIDE. MORSE MORSE CODE FOR RADIO AMATEURS (RSGB). SECRETS OF LEARNING MORSE CODE Mark Francis. MICTOWAVES AN INTRODUCTION TO MICROWAVES (BP312). F.A. Wilson. ARRL UHF/MICROWAVE EXPERIMENTER'S MANUAL, Various Authors. ARRL UHF/MICROWAVES PROJECT MANUAL (ARRL). MICROWAVE HANDBOOK - COMPONENTS & OPERATING VOL. 1 (RSGB). MICROWAVE HANDBOOK - CONSTRUCTION & TESTING VOL. 2 (RSGB). MICROWAVE HANDBOOK - BANDS & EQUIPMENT VOL. 3 (RSGB). OR BUY ALL 3 FOR Operating & Handbooks ALL ABOUT HAM RADIO, Harry Heims.	.50 pages
MAPS & Log Books AMATEUR RADIO LOGBOOK (RSGB). AMATEUR RADIO WORLD ATLAS (A4 SIZE) NORTH ATLANTIC ROUTE CHART. OTH LOCATOR MAP OF EUROPE, NEW EDITION. TO.00 RADIO AMATEURS MAP OF THE WORLD, NEW EDITION. RECEIVING STATION LOG BOOK (RSGB). RSGB PREFIX GUIDE. MORSE CODE FOR RADIO AMATEURS (RSGB). SECRETS OF LEARNING MORSE CODE Mark Francis. MICROWAVES AN INTRODUCTION TO MICROWAVES (BP312), F.A. WILSON. ARRL LIHF MICROWAVE EXPERIMENTER'S MANUAL, Various Authors. ARRL LIHF MICROWAVE EXPERIMENTER'S MANUAL, Various Authors. ARRL LIHF MICROWAVE HANDBOOK - COMPONENTS & OPERATING VOL 1 (RSGB). MICROWAVE HANDBOOK - CONSTRUCTION & TESTING VOL 2 (RSGB). OR BUY ALL 3 FOR Operating & Handbooks ALL ABOUT HAM RADIO, Harry Helms. AMATEUR RADIO OPERATING MANUAL (RŠĠB), Ray Eckersley G4FTJ, AMATEUR RADIO OPERATING MANUAL (RŠĠB), Ray Eckersley G4FTJ,	50 pages
MAPS & Log Books AMATEUR RADIO LOGBOOK (RSGB). AMATEUR RADIO WORLD ATLAS (A4 SIZE) MORTH ATLANTIC ROUTE CHART. OTH LOCATOR MAP OF EUROPE. NEW EDITION. E7.00 RADIO AMATEURS MAP OF THE WORLD. NEW EDITION. RECEIVING STATION LOG BOOK (RSGB). RSGB PREFIX GUIDE. Worse MORSE CODE FOR RADIO AMATEURS (RSGB). SECRETS OF LEARNING MORSE CODE Mark Frencis. MICTOWAVES AN INTRODUCTION TO MICROWAVES (BP312). F.A. Wilson. ARRL UHF/MICROWAVE EXPERIMENTER'S MANUAL, Various Authors. ARRL UHF/MICROWAVES PROJECT MANUAL (ARRL). MICROWAVE HANDBOOK - COMPONENTS & OPERATING VOL 1 (RSGB). MICROWAVE HANDBOOK - CONSTRUCTION & TESTING VOL 2 (RSGB). MICROWAVE HANDBOOK - CONSTRUCTION & TESTING VOL 2 (RSGB). OR BUY ALL 3 FOR OPERATING & HANDBOOK - BANDS & EQUIPMENT VOL 3 (RSGB). OR BUY ALL 3 FOR OPERATING & HANDBOOK - AND SOLUTION & TESTING VOL 2 (RSGB). ANATEUR RADIO OPERATING MANUAL (RSGB). RECEIVED & HANDBOOK - RANDS & EQUIPMENT VOL 3 (RSGB). AMATEUR RADIO OPERATING MANUAL (RSGB). ARRL HANDBOOK 1998 75th Edition. ARRL HANDBOOK 1998 75th Edition. ARRL HANDBOOK 1998 75th Edition. ARRL HANDBOOK 1998 PON CD-ROM.	.50 pages
MAPS & Log Books AMATEUR RADIO LOGBOOK (RSGB). AMATEUR RADIO WORLD ATLAS (A4 SIZE) NORTH ATLANTIC ROUTE CHART. OTH LOCATOR MAP OF EUROPE, NEW EDITION. PLAND RADIO AMATEURS MAP OF THE WORLD, NEW EDITION. RECEIVING STATION LOG BOOK (RSGB). RSGB PREFIX GUIDE. MORSE MORSE CODE FOR RADIO AMATEURS (RSGB). SECRETS OF LEARNING MORSE CODE Mark Francia. MICROWAVES AN INTRODUCTION TO MICROWAVES (BP312). F.A. WILSON. ARRIL LIHF MICROWAVE EXPERIMENTER'S MANUAL, Various Authors. ARRIL LIHF MICROWAVE EXPERIMENTER'S MANUAL, Various Authors. ARRIL LIHF MICROWAVE HANDBOOK - COMPONENTS & OPERATING VOL 1 (RSGB). MICROWAVE HANDBOOK - CONSTRUCTION & TESTING VOL 2 (RSGB). MICROWAVE HANDBOOK - BANDS & EQUIPMENT VOL 3 (RSGB). OR BUY ALL 3 FOR Operating & Handbooks ALL ABOUT HAM RADIO, Harry Heims. AMATEUR RADIO OPERATING MANUAL (RŠĠB), Ray Eckersley G4FT.J., ARRIL HANDBOOK 1998 75th Edition. ARRIL HANDBOOK 1998 ON CD-ROM. ARRIL DPERATING MANUAL NEW EDITION.	.50 pages
MAPS & Log Books AMATEUR RADIO LOGBOOK (RSGB). AMATEUR RADIO WORLD ATLAS (A4 SIZE) MORTH ATLANTIC ROUTE CHART. QTH LOCATOR MAP OF EUROPE. NEW EDITION. E7.00 RADIO AMATEURS MAP OF THE WORLD. NEW EDITION. RECEIVING STATION LOG BOOK (RSGB). RSGGB PREFIX GUIDE. MORSE CODE FOR RADIO AMATEURS (RSGB). SECRETS OF LEARNING MORSE CODE Mark Francis. MICTOWAVES AN INTRODUCTION TO MICROWAVES (BP312). F.A. Wilson. ARRIL UHF MICROWAVE EXPERIMENTER'S MANUAL. Various Authors. ARRIL UHFMICROWAVES PROJECT MANUAL LARRIL. MICROWAVE HANDBOOK - COMPONENTS & OPERATING VOL 1 (RSGB). MICROWAVE HANDBOOK - BANDS & EQUIPMENT VOL 3 (RSGB). OR BUY ALL 3 FOR OPPERATING & HANDBOOK - BANDS & EQUIPMENT VOL 3 (RSGB). OR BUY ALL 3 FOR OPPERATING & HANDBOOK - BANDS & EQUIPMENT VOL 3 (RSGB). ARRIL UHR RADIO OPERATING MANUAL (RSĞB), Ray Eckersley G4FTJ, ARRIL HANDBOOK 1998 7516 Edition. ARRIL HANDBOOK 1998 ON CD-ROM. ARRIL OPERATING MANUAL NEW EDITION. COMPLETE DA'ER BOD LOCHER.	50 pages £3.7 20 pages £8.0 740 x 520mm £8.5 1080 x 680mm
MAPS & Log Books AMATEUR RADIO LOGBOOK (RSGB). AMATEUR RADIO WORLD ATLAS (A4 SIZE) NORTH ATLANTIC ROUTE CHART. OTH LOCATOR MAP OF EUROPE, NEW EDITION. PLAND RADIO AMATEURS MAP OF THE WORLD, NEW EDITION. RECEIVING STATION LOG BOOK (RSGB). RSGB PREFIX GUIDE. MORSE MORSE CODE FOR RADIO AMATEURS (RSGB). SECRETS OF LEARNING MORSE CODE Mark Francia. MICROWAVES AN INTRODUCTION TO MICROWAVES (BP312). F.A. WILSON. ARRIL LIHF MICROWAVE EXPERIMENTER'S MANUAL, Various Authors. ARRIL LIHF MICROWAVE EXPERIMENTER'S MANUAL, Various Authors. ARRIL LIHF MICROWAVE HANDBOOK - COMPONENTS & OPERATING VOL 1 (RSGB). MICROWAVE HANDBOOK - CONSTRUCTION & TESTING VOL 2 (RSGB). MICROWAVE HANDBOOK - BANDS & EQUIPMENT VOL 3 (RSGB). OR BUY ALL 3 FOR Operating & Handbooks ALL ABOUT HAM RADIO, Harry Heims. AMATEUR RADIO OPERATING MANUAL (RŠĠB), Ray Eckersley G4FT.J., ARRIL HANDBOOK 1998 75th Edition. ARRIL HANDBOOK 1998 ON CD-ROM. ARRIL DPERATING MANUAL NEW EDITION.	50 pages £3.7 20 pages £8.0 740 x 520mm £8.5 1080 x 680mm
MAPS & Log Books AMATEUR RADIO LOGBOOK (RSGB). AMATEUR RADIO WORLD ATLAS (A4 SIZE) MORTH ATLANTIC ROUTE CHART. OTH LOCATOR MAP OF EUROPE, NEW EDITION. PET.00 RADIO AMATEURS MAP OF THE WORLD, NEW EDITION. RECEIVING STATION LOG BOOK (RSGB). RSGB PREFIX GUIDE. MORSE MORSE CODE FOR RADIO AMATEURS (RSGB). SECRETS OF LEARNING MORSE CODE Mark Francis. MICTOWAVES AN INTRODUCTION TO MICROWAVES (BP312). F.A. Wilson. ARRL UHF/MICROWAVE EXPERIMENTER'S MANUAL, Various Authors. ARRL UHF/MICROWAVES PROJECT MANUAL (ARRL). MICROWAVE HANDBOOK - COMPONENTS & OPERATING VOL. 1 (RSGB). MICROWAVE HANDBOOK - CONSTRUCTION & TESTING VOL. 2 (RSGB). MICROWAVE HANDBOOK - BANDS & EQUIPMENT VOL. 3 (RSGB). OR BUY ALL 3 FOR OPERATING WANDBOOK - BANDS & EQUIPMENT VOL. 3 (RSGB). ARRL HANDBOOK 1998 75th Edition. ARRL ARDIO MAPE EASY (ARRL). Steve Ford. HINTS AND KINKS FOR THE RAOIO AMATEUR.	.50 pages
MAPS & Log Books AMATEUR RADIO LOGBOOK (RSGB). AMATEUR RADIO WORLD ATLAS (A4 SIZE) MORTH ATLANTIC ROUTE CHART. OTH LOCATOR MAP OF EUROPE. NEW EDITION. E7.00 RADIO AMATEURS MAP OF THE WORLD. NEW EDITION. RECEIVING STATION LOG BOOK (RSGB). RSGB PREFIX GUIDE. WORSE CODE FOR RADIO AMATEURS (RSGB). SECRETS OF LEARNING MORSE CODE Mark Francis. MICTOWAVES AN INTRODUCTION TO MICROWAVES (BP312). F.A. Wilson. ARRIL UHF MICROWAVE EXPERIMENTER'S MANUAL. Various Authors. ARRIL UHF MICROWAVES PROJECT MANUAL (ARRIL). MICROWAVE HANDBOOK - CONSTRUCTION & TESTING VOL 1 (RSGB). MICROWAVE HANDBOOK - BANDS & EQUIPMENT VOL 3 (RSGB). OR BUY ALL 3 FOR OPERATING MANUAL (ARRY Helms. AMATEUR RADIO OPERATING MANUAL (RŠĠB), Ray Eckersley G4FT.J., ARRIL HANDBOOK 1998 75th Edition. ARRIL HANDBOOK 1998 75th Edition. ARRIL HANDBOOK 1998 75th Edition. ARRIL OPERATING MANUAL NEW EDITION. COMPLETE DX'ER, BOB LOCHER. HAM RADIO MADE EASY (ARRIL). Steve Ford. HINTS AND KINKS FOR THE RADIO (ARRIL). Jim Kearman KR15. LOW PROFILE AMATEUR RADIO (ARRIL). Jim Kearman KR15.	50 pages
MAPS & Log Books AMATEUR RADIO LOGBOOK (RSGB). AMATEUR RADIO WORLD ATLAS (A4 SIZE) MORTH ATLANTIC ROUTE CHART. OTH LOCATOR MAP OF EUROPE. NEW EDITION. E7.00 RADIO AMATEURS MAP OF THE WORLD. NEW EDITION. RECEIVING STATION LOG BOOK (RSGB). RSGB PREFIX GUIDE. MORSE CODE FOR RADIO AMATEURS (RSGB). SECRETS OF LEARNING MORSE CODE Mark Francis. MICTOWAVES AN INTRODUCTION TO MICROWAVES (BP312). F.A. Wilson. ARRL UHF/MICROWAVE EXPERIMENTER'S MANUAL, Various Authoris. ARRL UHF/MICROWAVES PROJECT MANUAL (ARRL). MICROWAVE HANDBOOK - COMPONENTS & OPERATING VOL 1 (RSGB). MICROWAVE HANDBOOK - BANDS & EQUIPMENT VOL 3 (RSGB). MICROWAVE HANDBOOK - BANDS & EQUIPMENT VOL 3 (RSGB). OR BUY ALL 3 FOR OPERATING WANDADOK 1998 ON CD-ROM. ARRL HANDBOOK 1998 75th Edition. ARRL HANDBOOK 1998 75th Edition. ARRL HANDBOOK 1998 ON CD-ROM. ARRL OPERATING MANUAL NEW EDITION. COMPLETE DX'ER BOS LOCHE!. HAM RADIO MADE EASY (ARRL). Steve Ford. HINTS AND KINKS FOR THE RADIO ARRL). Jim Kearman KR1S. RADIO COMMUNICATIONS HANDBOOK (RRIPL). Jim Kearman KR1S. RADIO COMMUNICATIONS HANDBOOK (RRIPL). Jim Kearman KR1S.	.50 pages
MAPS & Log Books AMATEUR RADIO LOGBOOK (RSGB). AMATEUR RADIO WORLD ATLAS (A4 SIZE) MORTH ATLANTIC ROUTE CHART. OTH LOCATOR MAP OF EUROPE. NEW EDITION. ET.00 RADIO AMATEURS MAP OF THE WORLD. NEW EDITION. RECEIVING STATION LOG BOOK (RSGB). RSGB PREFIX GUIDE. MORSE CODE FOR RADIO AMATEURS (RSGB). SECRETS OF LEARNING MORSE CODE Mark Francis. MICTOWAVES AN INTRODUCTION TO MICROWAVES (BP312). F.A. Wilson. ARRL UHF/MICROWAVE EXPERIMENTER'S MANUAL, Various Authors. ARRL UHF/MICROWAVE SPROJECT MANUAL (ARRL). MICROWAVE HANDBOOK - COMPONENTS & OPERATING VOL 1 (RSGB). MICROWAVE HANDBOOK - BANDS & EQUIPMENT VOL 3 (RSGB). OR BUY ALL 3 FOR OPPERATING & HANDBOOK SEATING MANUAL (RSGB). ARRL DEPARTING MANUAL (RSGB). ARRL HANDBOOK 1998 75th Edition. ARRL DPERATING MANUAL (RSGB). ARRL HANDBOOK 1998 ON CD-ROM. ARRL DPERATING MANUAL NEW EDITION. ARRL DPERATING MANUAL NEW EDITION. COMPLETE DX'ER. 80b Locher. HAMN BADIO MADE EASY (ARRL). Steve Ford. HINTS AND KINKS FOR THE RADIO ARMATEUR. Edited by Charles L Hutchinson and Oavid Newkirk. LOW PROFILE AMATEUR RADIO (ARRL). JEN Kearman KR1S. RADIO COMMUNICATIONS HANDBOOK (RSGB). SETTING UP AN AMATEUR RADIO (ARRL). JEN Kearman KR1S. RADIO COMMUNICATIONS HANDBOOK (RSGB). SETTING UP AN AMATEUR RADIO (ARRL). JEN Kearman KR1S. RADIO COMMUNICATIONS HANDBOOK (RSGB). SETTING UP AN AMATEUR RADIO STATION BP300. LD. Poole.	.50 pages
MAPS & Log Books AMATEUR RADIO LOGBOOK (RSGB). AMATEUR RADIO WORLD ATLAS (A4 SIZE) MORTH ATLANTIC ROUTE CHART. QTH LOCATOR MAP OF EUROPE. NEW EDITION. E7.00 RADIO AMATEURS MAP OF THE WORLD. NEW EDITION. RECEIVING STATION LOG BOOK (RSGB). REGERING STATION LOG BOOK (RSGB). REGERING STATION LOG BOOK (RSGB). REGERING STATION LOG BOOK (RSGB). MORSE CODE FOR RADIO AMATEURS (RSGB). SECRETS OF LEARNING MORSE CODE Mark Francis. MICTOWAVES AN INTRODUCTION TO MICROWAVES (BP312). F.A. Wilson. ARRIL UHF MICROWAVE EXPERIMENTER'S MANUAL. Various Authors. ARRIL UHF MICROWAVES PROJECT MANUAL LARRIL. MICROWAVE HANDBOOK - COMPONENTS & OPERATING VOL 1 (RSGB). MICROWAVE HANDBOOK - SANDS & EQUIPMENT VOL 3 (RSGB). OR BUY ALL 3 FOR OPERATING WANDEN CONSTRUCTION & TESTING VOL 2 (RSGB). ANATEUR RADIO OPERATING MANUAL (RSGB). ARRIL HANDBOOK 1998 75th Edition. ARRIL HANDBOOK 1998 75th Edition. ARRIL HANDBOOK 1998 75th Edition. ARRIL OPERATING MANUAL NEW EDITION. COMPLETE DX'ER BOO LOCHEY. HAM RADIO MADE EASY (ARRL). Steve Ford. HAM RADIO OPERATING MANUAL NEW EDITION. COMPLETE DX'ER BOO LOCHEY. HAM RADIO MADE EASY (ARRL). Steve Ford. HAM REGION MADE EASY (ARRL). Steve Ford. HINTS AND KINKS FOR THE RADIO (ARRL). Jim Kearman KR1S. RADIO COMMUNICATIONS HANDBOOK (RSGB). SECTING UP AN AMATEUR RADIO (ARRL). Jim Kearman KR1S. TRANSMITTER HUNTING - RADIO DIRECTION FINDING SIMPLIFIED.	50 pages
MAPS & Log Books AMATEUR RADIO LOGBOOK (RSGB). AMATEUR RADIO WORLD ATLAS (A4 SIZE) MORTH ATLANTIC ROUTE CHART. OTH LOCATOR MAP OF EUROPE. NEW EDITION. ET.00 RADIO AMATEURS MAP OF THE WORLD. NEW EDITION. RECEIVING STATION LOG BOOK (RSGB). MORSE CODE FOR RADIO AMATEURS (RSGB). SECRETS OF LEARNING MORSE CODE Mark Frencis. MICROWAVES AN INTRODUCTION TO MICROWAVES (BP312). F.A. Wilson. ARRL UHF/MICROWAVE EXPERIMENTER'S MANUAL, Various Authors. ARRL UHF/MICROWAVE SPROJECT MANUAL (ARRL). MICROWAVE HANDBOOK - COMPONENTS & OPERATING VOL 1 (RSGB). MICROWAVE HANDBOOK - BANDS & EQUIPMENT VOL 3 (RSGB). OR BUY ALL 3 FOR OPPERATING & HANDBOOK SANDS & EQUIPMENT VOL 3 (RSGB). ARRL HANDBOOK 1998 75th Edition. ARRL HANDBOOK 1998 ON CD-ROM. ARRL DPERATING MANUAL (RV EDITION. COMPLETE DX'ER BOD Locher. HAM RADIO MADE EASY (ARRL). Steve Ford. HINTS AND KINKS FOR THE RADIO AMATEUR. Edited by Charles L. Hutchinson and Oavid Newkirk. LOW PROFILE AMATEUR RADIO (BARRL). Jim Kearman KR1S. RADIO COMMUNICATIONS HANDBOOK (RSGB). SETTING UP AN AMATEUR RADIO GRANDE SIMPLIFIED. JOSEPH D. Moeil & Thomas N. Curiee.	.50 pages
MAPS & Log Books AMATEUR RADIO LOGBOOK (RSGB). AMATEUR RADIO WORLD ATLAS (A4 SIZE) MORTH ATLANTIC ROUTE CHART. OTH LOCATOR MAP OF EUROPE. NEW EDITION. E7.00 RADIO AMATEURS MAP OF THE WORLD. NEW EDITION. RECEIVING STATION LOG BOOK (RSGB). REGERVING STATION LOG BOOK (RSGB). REGERVING STATION LOG BOOK (RSGB). REGERVING STATION LOG BOOK (RSGB). MORSE CODE FOR RADIO AMATEURS (RSGB). SECRETS OF LEARNING MORSE CODE Mark Francis. MICROWAVES AN INTRODUCTION TO MICROWAVES (BP312). F.A. Wilson. ARRIL UHF MICROWAVE EXPERIMENTER'S MANUAL. Various Authors. ARRIL UHF MICROWAVE PROJECT MANUAL LARRIL. MICROWAVE HANDBOOK - COMPONENTS & OPERATING VOL 1 (RSGB). MICROWAVE HANDBOOK - BANDS & EQUIPMENT VOL 3 (RSGB). OR BUY ALL 3 FOR OPERATING & HANDBOOK - BANDS & EQUIPMENT VOL 3 (RSGB). OR BUY ALL 3 FOR OPERATING MANUAL LARRY HEIMS. ANATEUR RADIO OPERATING MANUAL (RSGB). Ray Eckersley G4FTJ. ARRIL HANDBOOK 1998 75th Edition. ARRIL HANDBOOK 1998 75th Edition. ARRIL OPERATING MANUAL NEW EDITION. COMPLETE DX'ER BOD LOCHEY. HAM RADIO MADE EASY (ARRL). Steve Ford. HINTS AND KINKS FOR THE RADIO AMATEUR. Edited by Charles L. Hutchinson and Oavid Newkirk. LOW PROFILE AMATEUR RADIO AMATEUR. Edited by Charles L. Hutchinson and Oavid Newkirk. LOW PROFILE AMATEUR RADIO AMATEUR. Edited by Charles L. Hutchinson and Oavid Newkirk. LOW PROFILE AMATEUR RADIO AMATEUR. Edited by Charles L. Hutchinson and Oavid Newkirk. LOW PROFILE AMATEUR RADIO STATION BP300. LD. Poole. TRANSMITTER HUNTING - RADIO DIRECTION FINDING SIMPLIFIED, Joseph D. Moell & Thomas N. Curies. Packet	50 pages
MAPS & Log Books AMATEUR RADIO LOGBOOK (RSGB). AMATEUR RADIO WORLD ATLAS (A4 SIZE) MORTH ATLANTIC ROUTE CHART. OTH LOCATOR MAP OF EUROPE. NEW EDITION. E7.00 RADIO AMATEURS MAP OF THE WORLD. NEW EDITION. RECEIVING STATION LOG BOOK (RSGB). RSGB PREFIX GUIDE. WORSE WORSE CODE FOR RADIO AMATEURS (RSGB). SECRETS OF LEARNING MORSE CODE Mark Frencis. MICTOWAVES AN INTRODUCTION TO MICROWAVES (BP312). F.A. Wilson. ARRL UHF MICROWAVE EXPERIMENTER'S MANUAL. Various Authors. ARRL UHF MICROWAVES PROJECT MANUAL (ARRL). MICROWAVE HANDBOOK - COMPONENTS & OPERATING VOL 1 (RSGB). MICROWAVE HANDBOOK - SANDS & EQUIPMENT VOL 3 (RSGB). OR BUY ALL 3 FOR OPERATING WANDBOOK - BANDS & EQUIPMENT VOL 3 (RSGB). OR BUY ALL 3 FOR OPERATING MANUAL NEW EDITION. ARRL HANDBOOK 1998 75th Edition. ARRL HANDBOOK 1998 75th Edition. ARRL HANDBOOK 1998 ON CD-ROM. ARRL OPERATING MANUAL NEW EDITION. COMPLETE DX'ER BOD LOCHER. HINTS AND KINKS FOR THE RADIO AMATEUR. Edited by Charles L. Hutchinson and Gavid Newkirk. LOW PROFILE AMATEUR RADIO (ARRL). Siew Ford. HINTS AND KINKS FOR THE RADIO (ARRL). Jim Kearman KR15. RADIO COMMUNICATIONS HANDBOOK (RSGB). SETTING UP AN AMATEUR RADIO (ARRL). Jim Kearman KR15. RADIO COMMUNICATIONS HANDBOOK (RSGB). SETTING UP AN AMATEUR RADIO STATION BP300. LD. Poole. TRANSMITTER HUNTING - RADIO DIRECTION FINDING SIMPLIFIED. JOSEPH D. Moeil & Thomas N. Curies. Packet NOS INTRO: TCP/P OVER PACKET RADIO, Ian Wade G3NRW	50 pages
MAPS & Log Books AMATEUR RADIO LOGBOOK (RSGB). AMATEUR RADIO WORLD ATLAS (A4 SIZE) MORTH ATLANTIC ROUTE CHART. OTH LOCATOR MAP OF EUROPE. NEW EDITION. E7.00 RADIO AMATEURS MAP OF THE WORLD. NEW EDITION. RECEIVING STATION LOG BOOK (RSGB). REGERVING STATION LOG BOOK (RSGB). REGERVING STATION LOG BOOK (RSGB). REGERVING STATION LOG BOOK (RSGB). MORSE CODE FOR RADIO AMATEURS (RSGB). SECRETS OF LEARNING MORSE CODE Mark Francis. MICROWAVES AN INTRODUCTION TO MICROWAVES (BP312). F.A. Wilson. ARRIL UHF MICROWAVE EXPERIMENTER'S MANUAL. Various Authors. ARRIL UHF MICROWAVE PROJECT MANUAL LARRIL. MICROWAVE HANDBOOK - COMPONENTS & OPERATING VOL 1 (RSGB). MICROWAVE HANDBOOK - BANDS & EQUIPMENT VOL 3 (RSGB). OR BUY ALL 3 FOR OPERATING & HANDBOOK - BANDS & EQUIPMENT VOL 3 (RSGB). OR BUY ALL 3 FOR OPERATING MANUAL LARRY HEIMS. ANATEUR RADIO OPERATING MANUAL (RSGB). Ray Eckersley G4FTJ. ARRIL HANDBOOK 1998 75th Edition. ARRIL HANDBOOK 1998 75th Edition. ARRIL OPERATING MANUAL NEW EDITION. COMPLETE DX'ER BOD LOCHEY. HAM RADIO MADE EASY (ARRL). Steve Ford. HINTS AND KINKS FOR THE RADIO AMATEUR. Edited by Charles L. Hutchinson and Oavid Newkirk. LOW PROFILE AMATEUR RADIO AMATEUR. Edited by Charles L. Hutchinson and Oavid Newkirk. LOW PROFILE AMATEUR RADIO AMATEUR. Edited by Charles L. Hutchinson and Oavid Newkirk. LOW PROFILE AMATEUR RADIO AMATEUR. Edited by Charles L. Hutchinson and Oavid Newkirk. LOW PROFILE AMATEUR RADIO STATION BP300. LD. Poole. TRANSMITTER HUNTING - RADIO DIRECTION FINDING SIMPLIFIED, Joseph D. Moell & Thomas N. Curies. Packet	.50 pages
MAPS & Log Books AMATEUR RADIO LOGBOOK (RSGB). AMATEUR RADIO WORLD ATLAS (A4 SIZE) MORTH ATLANTIC ROUTE CHART. OTH LOCATOR MAP OF EUROPE. NEW EDITION. ET.00 RADIO AMATEURS MAP OF THE WORLD. NEW EDITION. RECEIVING STATION LOG BOOK (RSGB). RSGB PREFIX GUIDE. Worse MORSE CODE FOR RADIO AMATEURS (RSGB). SECRETS OF LEARNING MORSE CODE Mark Francis. MICTOWAVES AN INTRODUCTION TO MICROWAVES (BP312), F.A. Wilson. ARRL UHF/MICROWAVE SPROJECT MANUAL (Various Authors). ARRL UHF/MICROWAVES PROJECT MANUAL (ARRL). MICROWAVE HANDBOOK - COMPRONENTS & OPERATING VOL 1 (RSGB). MICROWAVE HANDBOOK - CONSTRUCTION & TESTING VOL 2 (RSGB). MICROWAVE HANDBOOK - CONSTRUCTION & TESTING VOL 2 (RSGB). OR BUY ALL 3 FOR OPERATING WANDLO CONSTRUCTION & TESTING VOL 2 (RSGB). ARRL HANDBOOK 1998 75 HE Edition. ARRL HANDBOOK 1998 ON CD-ROM. ARRL DOPERATING MANUAL NEW EDITION. COMPLETE DX'ER BOB LOCHEY. HAM RADIO MADE EASY (ARRL). Steve Ford. HINTS AND KINKS FOR THE RADIO (ARRL). JIM Keurman KR1S. RADIO COMMUNICATIONS HANDBOOK(RSGB). SETTING UP AN AMATEUR RADIO STATION BP300 LD Poole. TRANSMITTER HUNTING - RADIO GARRLI, JIM Keurman KR1S. RADIO COMMUNICATIONS HANDBOOK(RSGB). SETTING UP AN AMATEUR RADIO STATION BP300 LD Poole. TRANSMITTER HUNTING - RADIO DIRECTION FINDING SIMPLIFIED, JOSEPH D. MOEIL & Thomas N. Curlee. Packet NOS INTRO: TCP/P OVER PACKET RADIO. Ian Wade G3NRW. PACKET RADIO PRIMER (RSGB). Dave Comber GBUYZ & Martyn Corft G8NZU.	50 pages £3.7 20 pages £8.0 740 x 520mm £8.5 1080 x 680mm £7.0 60 pages £3.7 22 pages £5.7 28 pages £5.7 28 pages £6.9 446 pages £15.5 400 pages £15.5 400 pages £15.7 140 pages £15.7 140 pages £15.7 140 pages £15.7 290 pages £15.7 240 pages £15.7 2504
MAPS & Log Books AMATEUR RADIO LOGBOOK (RSGB). AMATEUR RADIO WORLD ATLAS (A4 SIZE) MORTH ATLANTIC ROUTE CHART. OTH LOCATOR MAP OF EUROPE. NEW EDITION. ET.00 RADIO AMATEURS MAP OF THE WORLD. NEW EDITION. RECEIVING STATION LOG BOOK (RSGB). REGERING STATION LOG BOOK (RSGB). REGERING STATION LOG BOOK (RSGB). REGERING STATION LOG BOOK (RSGB). SEGRETS OF LEARNING MORSE CODE Mark Francis. MICROWAVES AN INTRODUCTION TO MICROWAVES (BP312). F.A. Wilson. ARRL UHF MICROWAVE EXPERIMENTER'S MANUAL. Various Authors. ARRL UHF MICROWAVE EXPERIMENTER'S MANUAL (VARIOUS AUTHORS.) MICROWAVE HANDBOOK. COMPONENTS & OPERATING VOL 1 (RSGB). MICROWAVE HANDBOOK. BANDS & EQUIPMENT VOL 3 (RSGB). OR BUY ALL 3 FOR OPPERATING & HANDBOOK. ALL ABOUT HAM RADIO. HARTY Helms. AMATEUR RADIO OPERATING MANUAL (RSGB). ARRL HANDBOOK 1998 75th Edition. ARRL HANDBOOK 1998 75th Edition. ARRL HANDBOOK 1998 ON CD-ROM. ARRL PROFILE AMATEUR RADIO (ARRL). IM KOWATEUR RADIO STATION BP300. LD POOIE. TRANSMITTER HUNTING - RADIO DIRECTION FINDING SIMPLIFIED. JOSEPH D. Moeil & Thomas N. Curies PACKET, SFEED & MORE SPEED APPLICATIONS (ARRL). PACKET RADIO PRIMER (RSGB). Dave Comber GBUYZ & Martyn Corfi GBNZU. PACKET, SFEED & MORE SPEED APPLICATIONS (ARRL).	50 pages £3.7 20 pages £8.0 740 x 520mm £8.5 1080 x 680mm £7.0 60 pages £3.7 22 pages £5.7 28 pages £5.7 28 pages £6.9 446 pages £15.5 400 pages £15.5 400 pages £15.7 140 pages £15.7 140 pages £15.7 140 pages £15.7 290 pages £15.7 240 pages £15.7 2504

QRP	-
G-ORP CLUB CIRCUIT HANDBOOK. Edited by Rev. G. Dobbs G3RJV	96 pages £9.0
	£6.1
W1FB's QRP NOTEBOOK (ARRL), 2nd Edition Doug DeMaw W1FB,	175 pages£7.!
Test Equipment	
GETTING THE MOST FROM YOUR MULTIMETER BP239, R.A. Peniold.	102 names - £2.5
HANDS-ON GUIDE TO OSCILLOSCOPES. Barry Ross	
HOW TO USE OSCILLOSCOPES & OTHER TEST EQUIPMENT BP267, R.A. Penfold	
MORE ADVANCED TEST EQUIPMENT CONSTRUCTION BP249. R.A. Penfold	102 pages£3.!
MORE ADVANCED USES OF THE MULTIMETER BP265. R.A. Penfold	
AN INTRODUCTION TO THE ELECTROMAGNETIC WAVE BP315. F.A. Wilson	
PRACTICAL TRANSMITTERS FOR NOVICES, John Case GW4HWR,	
TEST EQUIPMENT FOR THE RADIO AMATEUR. Clive Smith G4FZH .	170 pages£10.
VHF	
ALL ABOUT VHF AMATEUR RADIO, W. I. Orr W6SAI.	163 pages£8.0
VHF/UHF HANDBOOK (RSGB). Dick Biddulph G8PDS	190 pages£18.
ELECTRONICS	
A REFERENCE GUIDE TO PRACTICAL ELECTRONICS TERMS BP287, F.A. Wilson	
BEGINNERS GUIDE TO MODERN ELECTROINIC COMPONENTS BP285	
CIRCUIT SOURCE BOOK 1 - BP321, R.A. Penfold.	
CIRCUIT SOURCE BOOK 2 - BP322, R.A. Penfold. FAULT FINDING ELECTRONIC PROJECTS BP391	
GETTING STARTED IN PRACTICAL ELECTRONICS BP345. Owen Bishop.	
HOW TO TEST ALMOST EVERYTHING ELECTRONIC	
NEWNES AUDIO AND HI-FI ENGINEER'S POCKET BOOK Third Edition, Vivian Cape	
NEWNES ELECTRONICS ENGINEER'S POCKET BOOK. Kelth Brindley.	
POWER SUPPLY PROJECTS BP78. R.A. Penfold.	89 pages
PREAMPLIFIER & FILTER CIRCUITS BP309 R.A. Penfold	
PRACTICAL ELECTRONIC FILTERS BP299. Owen Bishop.	
PRACTICAL ELECTRONICS HANDBOOK, Ian Sinclair	
PRACTICAL OSCILLATOR CIRCUITS BP393, A. Flind.	
TEST EQUIPMENT CONSTRUCTION BP248, R.A. Penfold,	
	314 pages£15.
VALVE AMPLIFIERS. Morgan Jones	
W1FB's DESIGN NOTEBOOK (ARRIL), Doug DeMAW W1FB.	
ELECTRONIC HOBBYIST DATA BOOK BP396, R.A. Penfold,	
PRACTICAL ELECTRONIC DESIGN DATA BP315. Owen Bishop.	
PRACTICAL RF HANDBOOK 2ND EDITION, Ian Hickman.	
SECRETS OF RF CIRCUIT DESIGN Joseph Cert	405 pagesE23.
	256 pages£11.5
SPREAD SPECTRUM SOURCE BOOK	
TOWERS INTERNATIONAL MOSPOWER & OTHER FET SELECTOR	140 pages£19.
TOWERS INTERNATIONAL TRANSISTOR SELECTOR - UPDATE 5	
TRANSISTOR DATA TABLES (BP401)	178 pages£5.
Projects	
BUILD YOUR OWN INTELLIGENT AMATEUR RADIO TRANSCEIVER, Randy L. Hendersc	
COIL DESIGN & CONSTRUCTION MANUAL BP160 B.B. Babani	
HOW TO DESIGN & MAKE YOUR OWN PCBs BP121, R.A. Penfold	
MORE ADVANCED POWER SUPPLY PROJECTS 8P192, R.A. Penfold.	
PRACTICAL RF HANDBOOK (2nd Edition), Ian Hickman	
	312 pages£19.
SIMPLE SHORT WAVE RECEIVER CONSTRUCTION BP275. R.A. Penfold	
Valves/Tubes	
ELECTRON TUBE LOCATOR. George N. Fathauer	
SSENTIAL CHARACTERISTICS (TUBES & TRANSISTORS) (Original publishers Gen	
Re-published by Antique Electronic Supply (Arizona)	
HANDBOOK OF RADIO, TV, INDUSTRIAL & TRANSMITTING TUBE & VALVE EQUIV.	ALENTS 60 pag
PADIO VALVE GUIDE BOOK VOL 1	54 magne ca
RADIO VALVE GUIDE BOOK VOL 1	54 pages£2.
RADIO VALVE GUIDE BOOK VOL 3	40 pages£2.5
RADIO VALVE GUIDE BOOK VOL 4	48 pages£2:
RADIO VALVE GUIDE BOOK VOL 5	
RCA RECEIVING TUBE MANUAL (Original Publishers Radio Corporation Of America	
Antique Electronic Supply (Arizona)	
RCA TRANSMITTING TUBES	
Onginal Publisher Radio Corporation of Americal Re-published by Antique	
	210 (210)
Electronic Supply (Arizona). TUBE SUBSTITUTION HANDBOOK.	



E-MAIL: bookstore@pwpublishing.ltd.uk

FAX: (01202) 659950

OR USE THE ORDER FORM ON PAGE 82

Please note: Cash not accepted with mail orders.











Photocopies of this page are acceptable

Order Form











SUBSCRIPTION RATES Practical Wireless – 1 year.	BINDERS/BOOKS	5	
£25 (UK) £30 (Europe 1st class)	Please send me Practical @ £6.50 each.		
£32 (Rest of World Airsaver) £37 (Rest of World Airmail)	£1 P&P UK, £2 P&P overseas Books Please send me the followin	g books	
Special joint subscription with Short Wave Magazine – 1 year. £50 (UK) £59 (Europe Airmail) £63 (Rest of World Airsaver) £74 (Rest of World Airmail) PLEASE START MY SUBSCRIPTION WITH THE	£ Postal charges: £1 for one, £2 for two or more (UK) £2 per book or £10 for five books or more items (overseas surface) £2 per binder (overseas surface) NEW FASTER NEXT DAY SERVICE (UK MAINLAND ONLY) £4 per parcel (orders must be placed by 12 noon)		
Satellite Times – 1 year (12 issues). 1 £38 (UK) 1 £43 (Europe Airmail) 1 £49 (Rest of World Airmail)	FOR ALL MAIL ORDER PURCHASES IN PRACTICAL WIRELESS		

CREDIT CARD ORDERS TAKEN ON (01202) 659930 between the hours of 9.00am - 5.00pm. Outside these hours your order will be recorded on an answering machine.

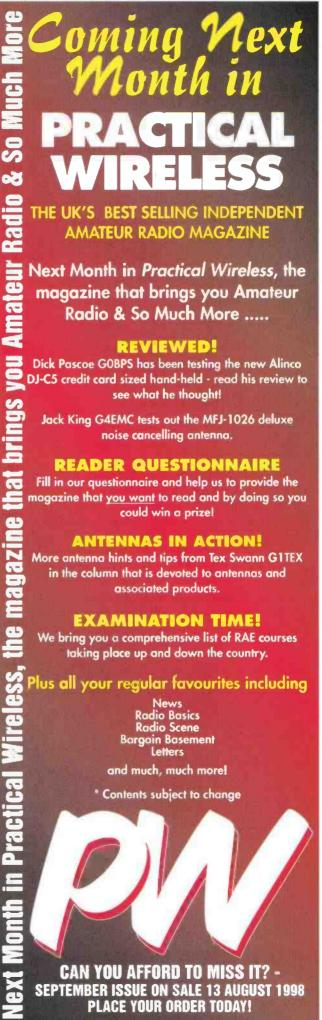
FAX ORDERS TAKEN ON (01202) 659950
or please fill in the details ticking the relevant boxes, a photocopy will be acceptable to save you cutting your beloved copy!
To: PW Publishing Ltd., FREEPOST, Arrowsmith Court, Station Approach, **Broadstone, Dorset BH18 8PW**

Name		Card number
Address		Valid from to
		Signature
Postcode		Telephone number
Telephone number I enclose cheque/PO Payable to PW Publishing Ltd.)	£	Orders are normally despatched by return of post but please allow 28 days for delivery. Prices correct at time of going to press. Please note:
		ALL PAYMENTS MUST BE MADE IN STERLING, CASH NOT ACCEPTED WITH MAIL ORDER.
Charge to my Access/Visa card the sum of	£	CREDIT CARD ORDERS TAKEN ON (01202) 659930



FAX ORDERS TAKEN ON (01202) 659950





YOUR LOCAL DEALERS

N. IRELAND

micron electronics

124 Great Victoria Street BELFAST

YAESU, ICOM, KENWOOD, ALINCO + AMATEUR & SW radio specialists PART EXCHANGE WELCOME

TEL: (01232) 438610

SURREY



Chris Rees **G3TUX**

The QRP Component Company PO Box 88 Haslemere Surrey GU27 2RF

Tel: (0) 428) 661501 Fax: (01428) 661794

KITS, KEYS & QRP

MAIL ORDER - 9AM TO 6PM (NOT SUNDAYS) SAE FOR LISTS AND LITERATURE

MID GLAMORGAN **SANDPIPER**

Unit 5. Enterprise House, Cymbuch Industrial Estate, Aberdare. Mld Glamorgan CF44 0AE

COMMUNICATIONS

Tel: (01685) 870425 Fax:(01685) 876104

A full range of transmitting & receiving antennas available for the amateur commercial market.

LONDON

MARTIN LYNCH & Son

For all your amateur radio needs

140-142 Northfield Avenue Ealing London W13 9SB

0181-566 1120

0181-566 1207

BIRMINGHAM

FREE CB RADIO CATALOGUE

PHONE 0121-457 7788

SRP RADIO CENTRE

SCOTLAND

JAYCEE ELECTRONICS LTD

20 Woodside Way, Glenrothes, Fife KY7 5DF Tel: (01592) 756962 (Day or Night)

Fun No. (01592) 610451 New opening hours: Twesday-Friday 9am is Saturday 9am to 4pm, Closed Sunday & Mo KENWOOD, YAESU & ICOM APPROVED DEALERS A good stock of new and secondhand equipment always in stock

KANGA QRP KITS

We stock a complete range of QRP kits for beginners or the more expert! Prices start from just £3.95.

Send an SAE for our free catalogue or check out our www pages; http://www.kanga.demon.co.uk

Kanga Products Seaview House, Crete Road East Folkestone, Kent CT18 7EG TeVFax 01303 891106

EASTERN ENGLAND WATERS & STANTON PLC

Spa House, 22 Main Road, Hockley Essex SS5 4QS

> Tel: (01702) 206835/204965 Fax: (01702) 205843

Web; http://www.waters-and-stanton.co.uk E-mail: sales@wsplc.demon.co.uk Open 9am to 5.30pm Monday to Saturday inclusive MAIN ACTIONTS -- ALL BRANDS PHONE/FAX FOR PREE PRICE LIST

DORSET

BOOKS BOOKS

PW PUBLISHING BOOK SERVICE

Tel: 01202 659930 Fax: 01202 659950 DORSET

THE SHORTWAVE SHOP

Novice/C.B./Amateur/SWL Equipment. Full range secondhand equipment always available

18 Fairmile Road, Christchurch, Dorset BH23 2LJ Tel/Fax: 01202 490099

AVON/SOMERSET

QSL COMMUNICATIONS

We stock all makes of equipment for the Amateur and Listener.

Part Exchange Welcome

Unit 6, Worle Industrial Centre, Coker Road, Worle, Weston-Super-Mare BS22 OBX

Tel/Fax: (01934) 512757

SOUTHAMPTON SMC Ltd

> Main Dealer for: Yaesu, Kenwood, Icom AOR & Cushcraft

SM House, School Close, Chandlers Ford Industrial Estate, Eastleigh, Hampshire SO5 3BY Tel: (01703) 255111 Fax: (01703) 263507)

To reach almost 40,000 readers every month, ring Chris on

(01202) 659920 and advertise

YOUR company

LONDON

HAYDON COMMUNICATIONS

For all your amateur radio equipment, NEW, SECONDHAND, EX-DEMO

132 High St., Edgware, Middx HA8 7EL Tel: 0181-951 5781/2

Fax: 0181-951 5782

Once Mon. For 9 30, 5 30 Ser 9 30, 7 00

NORTHWEST

ARC Ltd.

Everything for the radio amateur under one roof!

38 Bridge Street, Earlestown, Newton-le-Willows, Merseyside WA12 9BA

Tel: 01925 229881 Fax: 01925 229882 SCOTLAND

TENNAMAST

SCOTLAND LTD

Masts from 25ft - 40ft Adapt-A-Mast

(01505) 503824

Index to Advertisers

Adur Communications37, 79	Icom UK85	Radioworld6/7
AKD48	Interproducts61	RAS Notts79
ARC60	J Birkett16	RSGB60
Castle Electronics48	Lake Electronics16	Short Wave Magazine83
Centre Electronics79	Langrex79	SMC8
Chelmer Valve Co16	Leicester AR Show19	SRP Trading27
Chevet Supplies79	Martin Lynch & Son	Sunrise Electronics
Colchester AR Rally19	Monitoring Times7	Syon Trading16, 79
Electromail19	Moonraker61	Vann Draper Electronics28
Electrovalue16	Multicomm 200038/39, 54/55	Vine Antennas37
G3RCQ16	Nevada Communications	Waters & StantonIFC/1, 2
Flaydon Communications21, 22/23	No Nuts	Yaesu86
Howes C M68	Number One Systems27	

ICOM . VHF/UHF FM

o c i u a i



spike up your shorts* with a Q7

the IC-Q7E - ideal for short range contacts* and repeater operation

Owning an Icom IC-Q7 will not be a painful experience, in fact far from it, as this mini-handheld definitely falls into the 'mighty atom' category, including wide-band Rx capability for VHF broadcast, airband, FM and TV.

- Receives 30~1300MHz
 wide frequency range
- Ultra compact body with drip-resistant construction
- Economical ~ only 2 x AA (R6) alkaline or Ni-Cd batteries needed
- Economical output ~ 300mW RF
- Compact design ~ 58(W)x86(H)x27(D)mm

- Band switching and a minimum of function switches give simple operation
- 200 memories provided for storing operating frequencies and other settings such as tuning steps, operating mode etc.
- EEPROM memory ~ needs no back-up battery and gives maintenance-free memory storage
- Digital squelch for highspeed squelch attack and release
- Large internal speaker
- LCD backlight with timer
- Power-save function
- Tone scan function
- and much, much more...



Icom (UK) Ltd. Sea Street Herne Bay Kent CT6 8LD. Telephone: 01227.741741. Fax: 01227.741742. internet: http://www.icomuk.co.uk e-mail: icomsales@icomuk.co.uk

FT-847

Ultra-Compact Satellite and All Mode Transceiver

FEATURES

- · All band performance (SSB, CW, FM, AM
- . 100 Watt output on HF/50MHz bands
- . 50 Watt output on 144/430 MHz bands
- Cross-band full Duplex operation
- Normal/Reverse tracking for satellite operation
- · CTCSS & DCS encode/decode built-in
- High resolution 0.1Hz tuning steps for ultra smooth tuning
- Digital Signal Processing filters
 (Bandpass, Notch, Noise Reduction)
- Simplified tuning with Shuttle Jog control
- Direct frequency keypad entry
- Dedicated satellite memories, with 8-character Alpha Numeric Labels
- TX Freq (MHz): 1.8 50 (amateur band)
 - 144-146/430-440
- RX Freq. (MHz): 0.5-30/50-54 108-174/420-512
- Emission modes: LSB, USB, CW, AM, FM. PACKET(9600/1200bps: External input,)
- Freq. Steps(Min): 0.1Hz for SSB and CW 10Hz for AM and FM
- Modulation Types:

SSB: J3E Balanced, filtered carrier
AM: A3E Low-level (early stage)
FM: F3E Vanable reactance
FSK:J1D, J2D, F2D Audio frequency
shift keying (external input), F1D
Frequency shift keying
(V/UHF: external input)

Options:

FC-20 Automatic Antenna Tuning Unit (External) FVS-1A Voice Synthesiser ATAS-100 Active Tuning Antenna System

YAESU

...choice of the World's top DX'ers

4 into 1 does go!

Technology moves inexorably onward, evolving, adapting, forever changing. At the same time, today's Radio Amateur puts even more demands upon designers to build quality, sophisticated, but easy to use stations for Voice, Packet, Satellite, CW, VHF, UHF, HF, Just to mention a few. Yaesu's designers took on that challenge, and following in the footsteps of the revolutionary FT1000, FT1000MP and FT920 are now proud to offer today's Radio Amateur the station in a box - the all new FT-847!

The Yaesu FT-847 Ultra-Compact Satellite and All Mode Transceiver has jumped the technology with a transceiver ready for the new millennium. With it's high-tech design and revolutionary features, the FT-847 is truly the one radio that can do it all! Massive band-width coverage from a single unit, the FT-847 has many features to keep it at the top of the evolutionary pile. These include crystal clear 100 watts on HF and 50MHz, a massive 50 watts on 2 meters and 70cms, Yaesu's effective DSP for bandpass, noise reduction and notch filter, and direct input of frequency on the supplied keypad. Silky smooth tuning with 0.1MHz tuning steps, Cross band and full duplex, CTCSS and DCS encode and decode built in. And for Satellite reception, normal and reverse tracking. A matching ATU (Automatic Antenna Tuning Unit) is also available as an option.



http://www.yaesu.co.uk

Specifications subject to change without notice. Specifications guaranteed only within amateur bands. Some accessories and/or options are standard in certain areas. Check with your local Yaesu dealer for specific details.

FT-920

The highest performing HF6 meter rig in its price class with Yaesu's renowned Omni-Glow¹⁹ display



YAESU UK LTD. Unit 2, Maple Grove Business Centre, Lawrence Road, Hounslow, Middlesex, TW4 6DR, U.K. 0181-814-2001