ractical

APRIL 1994 £1.90

PW Explores The Challenging World Of Amateur Radio Low Power QRP Gommunications



**G4SLU Builds The Yeovil 3.5 And 14MHz HF Transceiver** 

Peter Barville G3XJS Reviews The Poky-toky OVER-A 144MHz Ultra-ORP Transceiver

Milliwatting On 1.8MHz The Yeovil QRP Convention 10 Years On

**Product Reviews** 

Richard Newton GORSN Pays Credit To The New Standard C408 Miniature UHF Transceiver

# And

Ed Taylor G3SQX Tries The W9GR DSP11 Audio Filter

# Build

Part 2 Of The PW Jubiles 14MHz SSB Mobile Transceiver

# Plus

Bits & Bytes - Valve & Vintuge Focat Roint And Much More!



3

THE THREE POINTS OF THE KENWOOD TRIANGLE REPRESENT ADVANCED TECHNOLOGY, QUALITY AND STYLE

KENWOOD

T TUNE

AIP/ATT

PHONE!

# KENWOOD PROUDLY ANNOUNCES THE TS-50S. AN H.F. TRANSCEIVER THAT DOESN'T MEASURE

HF TRANSCEIVER TS-50

SCAN

UP TO ITS RIVALS.

A VFO

If Kenwood's TS-50S wasn't the world's smallest H.F. transceiver, it would still be a mighty impressive piece of equipment.

KENWOOD

Its maximum output of 100W, combined with 100 memory channels, gives its operators a versatility that other, bulkier H.F. transceivers struggle to match.

The multi-function microphone,

menu system and user-friendly "fuzzy logic" Direct Digital Synthesiser makes it simple to operate on the move. And a host of features, from Advanced Intercept Point to switchable AGC circuit, means that although the TS-50S is small, its performance is a big talking point.

RIT - Ə- IF SHIFT

Your local Kenwood specialist

dealer has the full technical story. So all that remains to add is the price: around £1000.

After all, the Kenwood TS-50S may be the world's smallest H.F. transceiver. But you don't need the world's biggest bank account to own one.





APRIL 1994 (ON SALE MARCH 10) VOL. 70 NO. 4 **ISSUE 1045** 

> NEXT ISSUE (MAY) **ON SALE APRIL 14**

# **1994 CONTENTS** PRIL

-

## 14 **Novice Natter**

This month Elaine Richards G4LEM takes a look a some more of your letters, as well as offering more useful hints and tips.

## 18 The PW Jubilee 14MHz **SSB Mobile Transceiver Part 2**

The Rev. George Dobbs G3RJV continues his description on how to construct this useful ORP mobile h f transceiver

20 Review - The Standard C408 Hand-**Held UHF** Transceiver




**Richard Newton GORSN** reviews a talking 'credit card' from the Standard stables

## 22 The Yeovil Club - Half A **Century Coming Up!**

Mike Glasson G70WG reminds PW readers that the 10th ORP Convention takes place on May 8 1994.

## 24 **Review** -The Pokytoky OVER v.h.f. transceiver Peter Barville takes a look at a pair of single channel low power 144MHz transcelvers.



Milliwatts On 1.8MHz Leighton Smart GWOLBI carrles out a

communications experiment using milliwatts of power on 1.8MHz



# 26 Nesting Dipoles

John Wood G3EAY shows you how to make a nest of nortable dinole antennas

## 29 **Review - The Yeovil 3.5** And 14MHz Transceiver Kit

Clive Hardy G4SLU takes the opportunity to build an Interesting kit transceiver designed by G3PCJ.

## 34 **Review - The W9GR DSP Audio Filter**

Ed Taylor G3SQX tries out an accessory.

that could

be useful to

have when

operating

on the crowded amateur bands

# 37

## **Care & Maintenance Of Nets**

John Worthington GW3COI offers some advice on net keeping.

## 50 **Focal Point**

Andy Emmerson G8PTH asks the question what got you into amateur television?

## **Book Reviews** Rob Mannion G3XFD takes a look at a selection of

books for your shack bookshelf.

## **Other Regular** Features

- 60 Advert Index
- 46 Antenna Workshop
- 51 Arcade All PW Services under one roof
- 56 Bargain Basement
- 40 Bits & Bytes -The Computer In Your Shack
- 16 Club News
- 41 HF Bands
- 12 News '94
- 43 Packet Panorama
- 27 Radio Diarv
- 10 Receiving You
- 42 Satellite Scene
- 48 VHF Report

We apologise, that due to pressure on editorial space 'Equipment Specifications -The Mysteries Explained' has been held over.

## COMING NEXT MONTH

**Practical Wireless** takes a look at computing in amateur radio.

DON'T MISS IT!

## Staff

k

EDITORIAL & ADVERTISEMENT OFFICES Practical Wireless Arrowsmith Court Station Approach Broadstone Dorset BH18 8PW (0202) 659910 (Out-of-hours service by answering machine)

## **CREDIT CARD ORDERS**

(0202) 659930 (Out-of-hours service by answering machine) FAX (0202) 659950

Editor **Rob Mannion G3XFD** Art Editor Steve Hunt Layouts: Richard Gale Technical Projects Sub-Editor NG ("Tex") Swann G1TEX Production/News Donna Vincent

Practical Wireless, April 1994

**Editorial Assistant** Zoë Shortland Advertisement Manager **Roger Hall G4TNT** PO Box 948 London SW6 2DS 071-731 6222 Celiphone (0850) 382666 FAX 071-384 1031

Advert Sales and Copy (Broadstone Office) Lynn Smith (Sales), Ailsa Turbett (Production) (0202) 659920 FAX (0202) 659950

**COVER PHOTOGRAPHY** Main photograph by Craig Dyball. Other photos by Tex Swann GITEX.

1

Copyright © PW PUBLISHING LTD. 1994, Copyright In all drawings, photographs and articles published in *Practical Wireless* Is fully protected and reproduction In whole or part is expressly forbilden. All rosenable precautions are taken by *Practical Wireless* to ensure that the device and data given to our readers are reflable. Wo cannot however guarantee it and we cannot accept legal responsibility for it. Prices are taken by *Practical Wireless* to ensure that the device and data given to our readers are reflable. Wo cannot however guarantee it and we cannot accept legal responsibility for it. Prices are taken by *Practical Wireless* to ensure that the device and data given to our readers are reflable. Wo cannot however guarantee it and we cannot accept legal responsibility for it. Prices are taken by oursemit b Court, Station Appreach, Broadstone, Dorset BH18 8PW, Tei (0202) 559910. Printed In England by Southernprint Nveb Offsel Ltd. Distributed by Seymour, Windsor House, 1270 London Road, Norbury, London SW18 4DH, Tei: 081-679 1899, Fax: 081-678 6907, Tolex: 8812945. Sole Agents for Australia and Now Zealand - Gordon and Gotch (Asia) Ltd. South Africe - Central News Agency, Subscriptions INLAND E22, EUROPE £25, OVERSEAS (by ASP) £27, payable to PRACTICAL WIRELESS. Subscriptions Department PW Publishing Ltd. Arrowsmith Court, Station Appreach, Broadstone, Dorset BH18 MPW, Tei: 0202) 55930. PRACTICAL WIRELESS is sold subject to the following conditions, namely that it shall not, without written consent of the publishers first having been given, be lent, re-sold, hird out or otherwise disposed of by wave 1 trade at more than the recommended selling price shown on the cover, and that it shall reary or pictorial matter whatsoever. *Practical Wireless* is published monthy tor S45 per year by PW Publishing Ltd. Arrowsmith Court, Station Appreach, Broadstone, Dorset BH18 8PW, UK Second Class postage paid al Middlesew, N.J. Postmaster, Send UGA address changes to *Practical Wireless*, *clo* Permit to post at Hacken

# WATERS & STAN **UK'S LARGEST SELECTION OF**



## SSB/CW 1.8MHz-30MHz Capability!

- 5-50Watts Output SSB/CW
- Plug-in Band Modules (40m included.) Variable Xtal Filter 500Hz-2.4kHz +
- VSWR, Power & S-meter
- Full Break-in Built-in Speaker
- **100Hz resolution 12 Volt operation**

Just arrived from USA. It's the cheapest HF rig with the famous Ten-Tec Pedigree, Just pay for the bands you want. Extra band modules £39.95. Measuring  $2.5^{\circ} \times 7.25^{\circ} \times 7.25^{\circ} \times 7.25^{\circ}$ , where the two periods of the state of the

## Special Yupiteru Purchase.

## MVT-5000 Scanner £229.95 25MHz - 550MHz 800Mhz - 1300MHz AM - FM

We've managed to purchase the last production run of this receiver at a special price. Full coverage of all the popular channels including the full aircraft. marine and ham bands etc. Compare the cost of its competitors! This is a fully specified scanner that comes from the most respected name, Yupiteru, 100 memories and a highly sensitive receiver.

Includes ni-cads AC charger 12v Cigar lead, softcase, Antenna, Earpiece

## 2m 30W Mobile Amplifier for £59!

## P335

This amplifier converts your 2m FM handheld into a 30W output mobile or base system.

- **RF** sensing \*
- 1.6-5W Input
- Ideal for FM
- 12dB power gain
- SO-239/BNC plug
- 12-14V DC
- 74 x 50 x 24mm



## **On Glass Antennas**



Models for: 2 metres **Dual Band** Scanners 30-1300MHz

Here's just what you want for the modern car. These antennas mount firmly on the glass surface and come with internal matching box and 17ft of coax cable. You get low VSWR and no scratches on the car. Want to remove it? Just purchase the optional kit that enables the aerial to be safely removed and re-mounted with new disposable parts.

£29.95 GM-144 2m GM-270 2m/70cm £39.95 TGSP Scanner £32.95 **New! AOR-3030 Receiver £689** 30kHz-30MHz



The latest receiver from AOR is amazing value using Collins fitters it boasts 7 different modes and frequency steps down to 5Hz. You get 100 memory channels and a lovely silky smooth tuning drive. We've tried it and it really is a beauty. Not the plastic gloss finish of many Japanese receivers, but a good looking professional job that really looks the business. Phone or write for information. And remember, you get a good solid deal from us and a meaningful warranty.

## W9GR DSP Audio Filter

## £299



Cuts out almost all noise including power lines, static, ignition, hetrodynes, etc. Pass bands down to 30Hz and bands to suit. Packet RTTY and Amtor etc. Brings the wanted audio up and reduces the noise by several S-points! It can make an SSB signal with band noise sound just like a local FM signal!

Amazing device that has rocked the USA. It's not cheap at £299 but when you hear it you'll realise how much it can cut down listening fatigue.


# MASPRO

The only ones you can n vertically without le

144-WH5, 5 el, 2m	£29.95
144-WH8, 8 el. 2m	
144-WH10, 10 cl. 2m	£49.95
435-WH8, 8 el, 70cms	
435-WH12, 12 el, 70cms	
435-WM15, 15 el, 70cms	£44.95
KSB-50, Vertical mounting kit	£9.95
KSB-80, Heavy duty offset boom	

## **Price Crusher!**

- 20 Memories \*
- 2 Watts Output ٠  $\star$
- Wide-band Rx Key-pad entry
- **Hand-helds** Full scanning



## £199 (2m Version)

ADI - 2m & 70cms

We've cut the price to the bone on these rigs. You get great value, guaranteed reliability and superb performance. Fully featured, these rigs are well recommended for the beginner or experienced user. You get two dry packs, one taking 4 AA cells, the other 6 x AA cells. The 70cms model is ideal for the NOVICE operator. By direct selling these we have been able to offer you the very best value. Includes aerial and belt clip. Ni-cads and chargers extra.

AD-145 2m model	£199
AD-450 70cms model	£219

All accessories now in stock

# Ham Radio Catalogue

From the Super Store with all the stock, good prices and friendly staff.

Get your FREE copy today. It's packed with information and details of our products. Send 2 first class stamps. Simply scan through the pages to find what you want. lift up the telephone and quote your credit card number. We'll tell the you on rare



occasion if its not in stock and ask you if you want us to hold the order. Look at our Mail Order Code. Can you risk dealing with anybody else?

# **HF Rig Discounts!**

... on most models.



#### Kenwood Icom Yaesu

We can give you a good deal. One that is fair to you, We can give you a good deal. One that is fair to you, competitive, yet allows us to give you an honest warranty backed up by our own service department. We could shave another 5% off the price, send your rig back to the suppliers when it goes wrong and make all kinds of excuses why it is taking so long. That's not our way. We are here to serve you before, during and after your purchase. Call us old fashioned if you like. Better still call us on 0702 206835!

## MF.I-1278 Data Controller £339 10 Modes World Leader



The most advanced and best value product of its kind on the market. The most advanced and best value product of its kind on the market. Ideal for TX or just receive, you will be enthralled for days with the capabilities of this item. All you need to add is an IBM PC, receiver or transceiver and software. Most modes can be operated using shareware or MFJ-1244 pack at £20.95, For Fax & SSTV you need the 1289 software pack for £69.95. Conie and see our demo unit in action, There's lots of activity (14.065-14.080) and data comes through at speeds faster than you can type! Even when signals are weak. All in a narrow bandwidth that even 250Hz filters can pass!



SX-100	1.6 - 60MHz 3kW	£132.95
SX-200	1.8 - 200MHz 200W	£89.95
SX-400	140 - 525MHz 200W	£109.95
SX-600	1.8 - 525MHz 200W	£134.95
For detai	ils of the full range includ	ling the automatic models,
	send for our ca	talogue.

Practical Wireless, April 1994





Uneb	beams r	
nount		P
,	T	
oss!		1
el. 2m		
el, 2m		

# ELECTRONICS HAM RADIO PRODUCTS 0702 206835 or 204965

# ALINCO - factory fresh from the importers!

NEW DJ-G1E 2m Tx Dual-Band Rx With Spectrum Display



14550

2M/70cms

80 memories, 2 Watts on nicads. 5 Watts on 12V. But the unique feature is the Spectrum Display. The bargraph shows the strength of the signal you are receiving plus the strength of signals on the 3 channels either side. Watch a Spectrum Display of the activity as you tune the band. It's the most amazing handheld we have seen!

D.J-580E Wide-Band Rx 42 Memories Full Duplex

The DJ-580E is the latest feature-packed handheld from ALINCO. You get ALINCO tough engineering and excellent reliability. You even get AM airband receive. No corners have been cut with the DJ-580E and to add to its pedigree, it has been selected by many groups for RAYNET operation. No doubt because of its auto repeater mode. Get the facts today and find out more about this lovely rig.



# **D.I-180EB** £229

**2m Budget Class Rig** 10 memories (Expandable) Auto Power Off Scanning & wide-band Rx **Rotary Control** Ni-cads & Charger

You won't purchase a better quality rig at this price. Derived from their commercial design, this rig is tough and reliable. Ideal as a second rig or/and appealing to those who don't want all the frills (and the expense). Get the adaptor and you can make it into a 5 Watt mobile! And if 2 metres gets boring or goes quiet, you can always listen between 130MHz and 174MHz to pass the time. Get the full details now.

# DR-130E 2m Mobile



**50 Watts Output** Meinories CTCSS Encoder

**Time Out Feature** Channel or Freq. Display Compact size

This is the newest mobile rig to come from ALINCO and with 50 Watts output it really does pack a punch. Its simple front panel belies its many features yet making operation safer. You can switch between frequency display or channel numbers: nice for "no the move" display or channel numbers; nice for "on the move" up/down buttons on the mic. Repeater access is taken care of by the 1750Hz tone with reverse repeater in an instant. And if you get tired of 2 metres you can always listen to the segment 130MHz-174MHz. Everything you need to mount and operate the rig is supplied. Just connect 13.8V.

# LED's are OUT! **Opto-3300** 1MHz-2.8GHz £169.95

The problem with LED counters is that you can't see them in daylight and they consume massive amounts of current. The new M-3300 counter has LCD readout and is super sensitive.

- ★ 6 gate times
- \* Hold switch
- ★ Pocket size 10MHz standard
- ★ 50 Ohm BNC
- \* Highly sensitive
- \* Ni-cads and charger \* Serial etc.



## **UK SCANNING DIRECTORY**

We've got the new 3rd edition in stock. Is it legal or is it not? Get your copy before the whole lot get taken off the market! As a service to our many mail order customers we are offering this post free. £16.95

## **MF.J-203 Dip Meter** £119.95



\* 1.8-30MHz ★ No coil sets ★ No spurious responses ★ No frequency pulling The '203' is a brand new idea in dip meters.

It uses a single probe for complete coverage of 1.8–30MHz. None of the old vices of dip meters! Handbook tells you how to measure resonance, velocity factors, capacitance. inductance, circuit Q and other parameters

## **HF Mobile Aerials** Low - Low - Prices! From Pro-Am in the USA

These single-band fibre-glass antennas are imported direct by us from the USA. They have a fibre-glass bottom section and stainless steel top adjustable whip. Highly efficient and with  $3/8^{"}$  stud thread. We can supply matching bases or PL-259 adaptor.

PHF-10/15 or 20m Antenna	£19.95
PHF-40m Antenna	£22.95
PHF-80m Antenna	
PHF-160m Antenna	£54.95
PL-259 Adaptor	£4.95
3401 3 section magnetic mount	
AB5-10, 15, 20, 40 & 80 5 bander £79.95	

#### arehouse Clearance. W-21E $\frac{\text{DR-112E}}{\text{E}} \pm 249$ 2m/70cm ICOM 45W FM £329 ALINCO \*.5W Max £439 \* 70 memories ALMED Auto Power Off 下 5 原 \* Very Compact £369 Scaning Modes **Compact and Rugged** \* Illuminated Display 14 Full-function Memories **Reverse Repeater Big Savings** Programmed Scanning \* Rx 130 - 174MHz **Full Warranty** DJ-F1E 2M 5W **DJ-S1E 2M 5 W** IJ £3A9 £244 £199 Same basic features as DJ-S1E \* 40 Memories but with quick keypad entry and \* Rx 130 - 170MHz fast access to features. \* 6 Channel Steps \* 8 Scan Modes - 14550 \* Key Pad Entry \* Scanning Modes \* DTMF Module \* Dry Cell Case \* Ni-cads & Charger \* Dial Illumination \* AM Airband Rx \* Reverse Repeat


DJ-F4E70cms Handheld! Was £329 £289!

Head office: Retail and Mail Order: 22 Main Road, Hockley, Essex SS5 4QS. Tel: (0702) 206835/204965. Fax: 205843 Retail only: 12 North Street, Hornchurch, Essex. Tel: (0708) 444765





# WINTER 1993/94 CATALOGUE



# The new enlarged Catalogue is out now!

- > New direct phone lines for prompt service
- ➤ 16 more pages
- ➤ £££'s worth of discount vouchers
- ➤ 100's new products
- > 240 pages, 26 sections, over 4000 products
- New section of entertainment and accessories including disco equipment, audio mixers, car amplifiers, crossovers, speakers and boosters
- > Complete range of Velleman kits now stocked
- > The latest scanning receivers and accessories
- ► New Ni-cad batteries and chargers
- > New range of telephone equipment and accessories
- ► Published December 1993
- Available from most large newsagents or direct from Cirkit



Practical Wireless, April 1994

New from Nashville, USA – The Ultimate Country Music Program Free Magazine

## Exclusive Magazine

- Exclusive CD
- All New Tracks
- Up to 10 New Songs every Month
- Plus FREE CD **Buying Service**

## Here's Good News If You **Enjoy Country Music.**


As everyone knows, today's country music scene is hotter than ever. With bright new sounds, dynamic new stars and an incredible new wave of popularity. Now there's an easy, one-of-a-kind way for you to stay on top of what's happening in Country music and keep up with your favorite

artists and their latest songs - it's called NEW COUNTRY MUSIC MAGAZINE. We're making this generous free offer to introduce our program to people like you, folks who really love Country music.

## 1. EXCLUSIVE MAGAZINE.

New Country Music Magazine gives you an exclusive look into the world of Country. Enjoy intimate, friendly chats with superstars like Alan Jackson, Trisha Yearwood, Travis Tritt and more. Linger over page after page of photographs, features and articles. And get the low-down on the

latest sounds with New Country Music's album review section featuring over 100 in-depth album reviews and ratings every month - you won't find anything like it anywhere else. It's a lavish treasure for Country music fans - and the first



issue is yours FREE!

## 2. EXCLUSIVE CD.

Each month, with every issue of New Country Music Magazine, you will also receive a full-length Compact Disc or Cassette that is not available anywhere else. This exclusive music offer features new releases from a variety of hot country artists - the very people shaping the world of country music today. It's great entertainment and a great way to explore the sounds of the artists and groups you'd like to add to your music collection. And remember, like your first issue of New Country Music Magazine, your first CD or Cassette is FREE.

## 3. A PERSONAL **COUNTRY MUSIC BUYING SERVICE.**

You may order CDs and Cassettes reviewed in the New Country Music Magazine, if you wish. A convenient way to



Not available in stores.

Nothing more to buy, ever!

(See details

below)

shop, but never an obligation. Plus, you will also receive special offers to get concert merchandise like t-shirts, posters, caps and more.

Some of this gear is hard to find elsewhere ... some of it is designed just for our service.

## 4. TO CLAIM YOUR FREE MAGAZINE AND FREE CD.

Simply fill out and return the order form below for your FREE copy of New Country Music Magazine and your FREE CD (or CASSETTE).

## Satisfaction Guaranteed!

Price

You will

always be

low price of

£2,99 plus

£2.29 postage

and packagin every month

for the

magazine and

CD for as lon

s vou remain

active member

n the program

Free CD or cassett

ULTIMATE COUNTRY MUSIC PROGRAM

100 NEW ALBUMS REVIEWED AND RAVED

Listen to the music, read the magazine. If at any time in the program you're not completely satisfied - for any reason at all - return them with no further obligation. Mail coupon below NOW! New Country Music Service, FREEPOST 16 (WD6037), London W1E 3ES.

					-
The	Complete	Monthly	Guide to	Country	Music

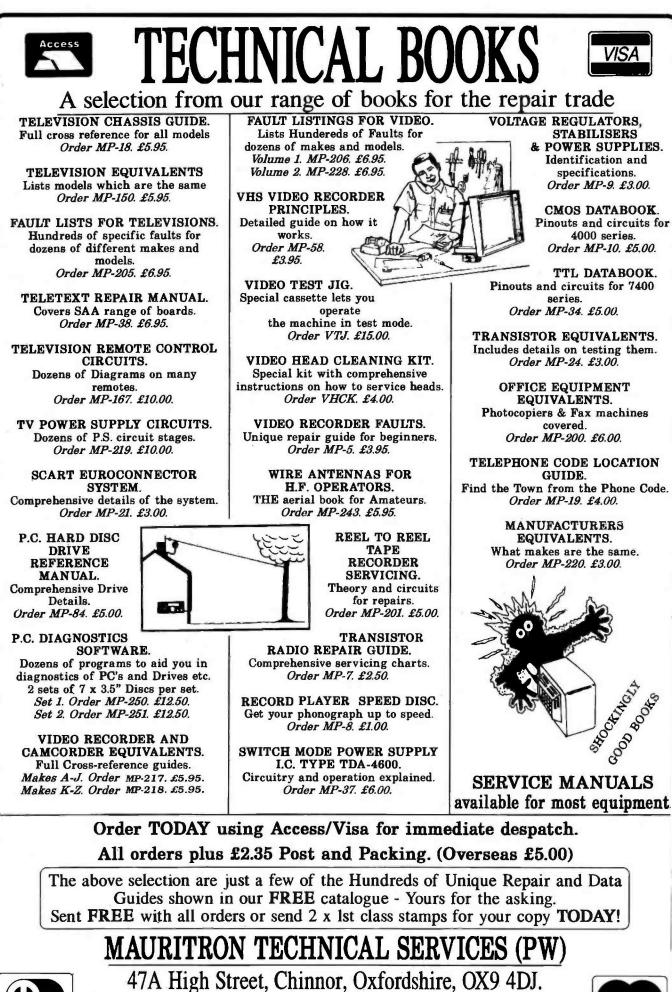
## E Service, FREEPOST 16 (WD6037), London W1E 3ES.

Please send me my FREE copy of New Country Music magazine plus my FREE CD or CASSETTE. Bill me for just £2.29 postage and packaging. Thereafter, I will receive New Country Music magazine and an exclusive CD or CASSETTE every month. As a subscriber to this special offer, I will always be guaranteed the low Guaranteed **Protection:** monthly price of £2.99 plus £2.29 postage and packaging for as long as I remain an active member in the program.

I have no obligation to buy anything and I may cancel any time.

guaranteed the D Check here if you prefer your monthly recording on cassette.

Name		(please print)
Address	4	
City	County	Postcode
Phone(	)	
Have you ever boug	ht anything by mail in the las	6 months 🖸 Yes 📮 No
Do you have a credi	t card? 🖸 Yes 🗖 No	SBL P2
		reject any application, or cancel any st issue. Limited to new members;
one membership per fa	amily.	an 1



Tel:- 0844-351694. Fax:- 0844-352554.

MasterCard



## THE LONDON SALC&A D **BARGAIN STORE** COMMUNICATIONS

## SAVE £'S WITHOUT COMPROMISING PERFORMANCE **'BUY' WARRANTED SECONDHAND & EX-DEMO EQUIPMENT**

70CM Transceiver Handheld

70CM Handbeld Transceiver

70CM Portable multimode 2M/70CM Transceiver

Transmitter 70CM Transceiver

2M Transcerver

2M Transceiver 2/70 Transceiver

2M Mobile

ANNERS

Pre-amp Ant

Handheid Scanner

Receiver

Received

Scanne

Receiver

Scanner

Scanne

Receive

HF Receive

Scanner

Scapper

Scanner HF Receiver

HE Receiver

Mobile Scanner

2M/70CM Handheld

£165.00 £135.00 £330.00 £150.00

£249.00 £225.00

£350.00

\$295.00

£249.00

£155.00 £350.00

£599.00

269.99

£425.00

£885.00

£220.00 £229.00

£169.00

£108.99

£169.00

£159.00 £250.00

£199.00 £285.00

£450 00

£626.00

£265.00

£695.00 £289.00

0.00 0.00 0.00

£ inc. Vat.

HF EQUIPMENT PX FT1000 SE FT107M Yaesu Yaesu PX FT767GX (X2) PX FT757GX2 PX FT767GX Yaesu Yaesu Yassu PX HL2K Tokyo PX HT180 (X2) Tokyo PX 1C725 PX 1C761 Icom lcom PX TS140 PX FT747 Kenwood Yaesu PX FT 101Z Yaesu PX FT101Z PX FTONE Yaesu Yaesu PX TS440SAT PX KWM380 Kenwood Collins PX FT767GX Yaesu AX ARGOSY AX FI747GX (X2) Tented Yaesu AX 10725 lcom AX IC751A lcom AX IC761 AX TS430S AX TS50S icom Kenwood Kerwood AX TS690S Kenwood AX TS700 Kenwood AX TS4305 Kenwood AX FT101ZD Yaesu CX FT757GX Yaesu LX TS140 Kenwood LX TS8208 Kenwood BX FT1012MK3 BX FT102 Yaesu Yaesu Yaesu Yaesu **RX FT747GX** RX FT767GX **RX FT767GX** Yaesu RX FTONE Yaesu VHE FOUIPMENT PX DJ120 Alinco PX FT690R2/A Yaesu PX FT76 Yaesu PX TH46E Kenwood PX TH78E AX C56080 Kenwood Standard AX C844 Comunique AX FT225RD Yaesu AX FT290R Yaesu PX TS790E AX FT290R2 Kenwood Yaesu AX FT480R AX IC2GE Yaesu lcom AX KT22 Kenpro AX KT400 Kenpro AX KT44E AX MX2 AX TH28E Kenpro Kenwood AX TR2100M Trio AX TR751E AX TR9130 (X2) Kenwood Trio AX FT225RD AX FT26 Yaesu



No. 10	and the second		and the second se
	000	Õ.	
TH78E (X2)	Kenwood	Dualband Handheid	£385.00
DJ500E	Alinco	Handheid	6189.00
ET2088	Varsu	2M Handheld	C115 00

Yaesu

AX FT208R	Yaesu	2M Handheld	£115.00
CX FT290	Yaesu	2M Transceiver Multimode	\$299.00
CX FT470	Yaesu	2M/70CM Transceiver	£399,00
CX FT73R	Yaesu	UHF Transceiver	£159.00
CX TH205E	Kenwood	2M VHF Transceiver	£175.00
LX FT2400	Yaesu	2M Transceiver	£310.00
LX FT736R	Yaesu	Transceiver	£1199.00
LX FT811	Yaesu	UHF Handheld	£220.00
BX FT290R2	Yaesu	2M Transceiver Multimode	£389.00
8X FT470R (X2)	Yaesu	Dualband handy TXA	£325.00
BX FT690R2	Yaesu	6M Transceiver	£350.99
BX TH77E	Kenwood	Dualband Handheld 2N/70CM	£299.00

BX FT811	Yaesu
<b>FIX 204</b>	
RX IC4SRE	Icom
RX C500	Standard
RX FT290/1 (X2)	Yaesu
RX FT290R	Yaesu
<b>RX FT290R2</b>	Yaesu
BX FT727	Yaesu
RX FT76	Yaesu
RX FT790R	Yaesu
RX IC24ET	lcom
RECEIVERS	S AND SO
PX A93000	ADR
PX 0707	Diamond
PX FRG6800	Yaesu
PX ICR7000	lcom
PX MVT6000	Yupiteru
PX PR02005	Realistic
PX PRO80	Sony
PX PR09200	Realistic
AX ICF2001D	Sony
AX 800XLT	Bearcat
AX FRG7000	Yaesu
AX HP200E	Fairmate
AX ICR1	lcom
AX ICR70	Icom
AX ICR71	lcom
LX MVT800	Yupiteru
LX 85000	Kenwood
AX MVT8000	Yupiteru
AX MX7000	Regency

AX F

£ inc. Vat



AX R532	Signal	Airband Receiver	£100.00
AX SW77	Sony	Receiver	£299.00
AX ICR1	lcom	Scanner	£275.00
AX BJ200	Black Jag	Scanner	£85.00
CX D2935		Receiver	£152.75
CX ICF2001D	Sony	Receiver	£168.00
CX ICR71	lcom	HF Receiver	£564.00
CX R100	lcom	VHF Receiver	£395.00
LX AR1500E	AOR	Scanner	£240.00
LX FRG7	Yaesu	HF Receiver	£185.00
BX VT125MK2	Yupiteru	Scanner	£139.00
RX 200XLT	Bearcat	Scanner	£185.00
RX AR2002 (X3)	AOR	VHF Receiver Scanner	£299.00
RX FR400	Yaesu	HF Receiver Amateur	£150.00
RX FRG9600	Yaesu	Scanning Receiver	£299.00
RX HX850	Regency	Scanner	£79.99
DATA EQUI	PMENT	3	inc. Vat
PX COM-FAX	ICS	Com-Fax Cartridge, handbook	£39.00
PX HANDIPAK		TNC	£149.00
PX MM1000 (X2)	11/14	ASC11 to morse	E49.00
PX PK232/BBC	ICS	E-PROM overlay, cable	£19.00
PX TNTERM (X2)	ICS	Software (BBC)	£19.00
AX AR21		Modern	£115.00
AX PK232MBX	ICS	Modem 7 mode Data Terminal	£249.00
AX PP1		Phone patch	£139.00
AX ST5		Decoder	\$29.00
LX ICR100	lcom	Scanner with SSB	£450.00
LX PK64		TNC	265.00
BX PK232MBX	ICS	7 Mode TNC	\$269.00
ACCESSOR	IES		
PX 12/25A	Bnos	25A Power supply	£189.00
PX BC15A	Kenwood	Desk charger	\$59.00
PX F50-L/U	Bnos	Filter	£19.95
PX FMUT747	Yaesu	FM unit for FT747	£35.00
PX FMUTONE	Yaesu	FM unit	£35.00
PX FP700	Yaesu	PSU	£159.00
PX FP707	Yaesu	PSU	£139.00
PX FR8757	Yaesu	Relay	£10.00
PX FS500V (X2)	Yaesu	Power meter	E79.00
PX FS710V	Yaesu	Power mater	£79.00
PX HC2000	Tokyo	2KW HF ATU	£300.00
PX HL1008/10	Tokyo	10M Band amplifier	£155.00
PX HL100B/10	Tokyo	10M Band amplifier	£155.00

 142000	
6	
• (( ))	
	the second se

PX KR2000	Kenpro	Rotator	£345.00	
PX LA2080H	Daiwa	Linear amplifier 2m	£119.00	
PX LPM50/10/100	Bnos	6M 10-100W amp	£199.00	
PX MMB20 PX MMK1296 (X2)	Yaesu M/M	Mount FT757/FT890 1296MHz Convertor 2MIF	£19.95 £59.00	
PX OSCAR 2	Oscar	CB Transceiver	£39.00	
PX SPC3000	Yaesu	HF ATU	£285.00	
PX FL7000	Yaesu	HF Linear 500W	£1495.00	
PX LPM144, 10100	Bnos	2M Linear 10-100 Watts	£195.00	
AX AL84	Ameritron	HF Amplifier	£399.00	
AX AT50	lcom	Antenna tuner	£229.00	
AX CWR501E		Decoder	£150.00	
AX EP2500 AX FC757AT (X3)	Alinco Yaesu	PSU Tuper ht automatic	£59.99 £250.00	
AX HL62V	Tokyo	Amplifier	£129.99	
AX HS15	lcom	Microphone	£50.00	
AX LPM144/10/100	Bnos	2M Amplifler	£125.00	
AX M75		Pre-amp	£55.00	
AX MC85		Microphone	£85.00	
AX MD1B8	Yaesu	Microphone	£64.99	
AX MFJ722	da.	MFJ filte:	269.00	
AX MMT28/144 AX PC1 (X2)	Ŵ/M	Transvertor Convertor	£79.00 £110.00	
AX PS31	lcom	Power supply	£145,00	
AX PS55	icom	Power supply	£150.00	
AX R&N	R&N	Transvertor	£129.00	
AX RAMA250FC		SWR Power meter	£65.00	
AX RS3050		Power supply	£99.99	
AX SSTV		Draeslow ScanTV	£139.00	
	Oewsbury	Memory keyer	£45.00	
AX SW100B	Marrie	Møter	£40.00	
AX Y0100 AX PS430	Yaesu Kenwood	Monitor scope PSU	£99.99 £115.00	
AX AT230	Kenwood	Antenna tuner	£129.00	
AX FV101DM	Yaesu	VFO	£150.00	
AX FC902	Yaesu	HF Antenna tuner	£200.00	
AX OPTO2300	Opto	Counter	£99.99	
AX SG2305GS		Antenna tunar	£299.99	
AX T-200	Toyo	Dummy load	£49.00	
AX DLABOH CX ARAGO	Oaiwa Dressler	2M Amplifier Active AE	£285.00 £135.00	
CX FL2010	Yaesu	2M Linear amp	£135.00 £51.70	
CX SB1000	10030	HF Linear	£423.00	
LX 12/25	Bnos	12V/25A PSU	£150.00	
LX FP757HD	Yaesu	PSU	£240.00	
LX G-1000SDX	Yaesu	Antenna rotator	£348.00	
LX TB3MK2	Jaybeam	HF 3 Element beam	£350.00	
BX FRT7700	Yaesu	RX Antenna tuner	£59.00	
RX 12/25A	Bnos	12V 25A PSU 12V 6A PSU	£194.99	
RX 12/6A RX 144/28	Bnos Yaesu	Convertor	£60.00 £85.00	
RX BC72	lcom	Charger	£75.00	
RX FL2025	Yaesu	2M Linear FT290R2	£110.00	
RX FL2025	Yaesu	2M Linear	£85.00	
RX FL2100Z	Yaesu	HF Linear	\$750.00	
RX FL400	Yaesu	HF Transmitter amateur	£150.00	
RX FRA7700	Yaesu	Active antenna	£45.00	
RX FTV107R/2 RX FV101	Yaesu Yaesu	Transvertor Ext VFO	£135.00 £105.00	
RX LF30A	Trip	Low pass filter	£25.00	
RX MMB49	Yaesu	Bracket	£16.00	
RX NC15	Yaesu	Base charger	£50.00	
RX TC35DX		Antenna	\$69.99	
KEY				
PX SMC SOUT	AMPTON	TEL: 0703 251549/2	55111	
BX SMC BIRMI		TEL: 021 327 1497/6313		
CX SMC CHEST		TEL: 0246 453340		
LX SMC LEEDS		TEL: 0532 350606		

AX ARE LONDON TEL: 081-997 4476 TEL: 0297 34918 RX REG WARD AXMINSTER

Carriage on Transceivers is D Carriage on VHF Handles & Mobiles is C or by quotation

Special Offers subject to availability Carriage B=£5.00 C=£7.50 D=£12.50 E=£16.50

South Midlands Communications Ltd, S.M. House, School Close, Chandlers Ford Ind. Est., Eastleigh, Hants SO5 3BY Showroom + mail order 0703 251549 HQ showroom hours 9.30-5 weekdays 9-1pm Saturday

HQ & Mail Order Southampton (0703) 255111 Leeds (0532) 350606 Birmingham 021-327 1497 Axminster (0297) 34918 Chesterfield (0246) 453340

Service Department Direct Line Monday - Friday 9am - 5pm (0703) 254247 Personal callers and mail order welcome at all branches



VISA

8

AX AX

Practical Wireless, April 1994



regard writing Keylines as a monthly privilege. As such, I always try to introduce a fresh topic or comment. However, this time I'm going to break my own rule because of what seems to have become a real nuisance here in the UK - Subscription Services Ltd.

Have you ever tempted fate and suffered the consequences? Well, last month I did just that in Keylines and I'm hoping that I'm still (legally speaking) G3XFD!

If you read the March editorial, you may well remember my comments about the problems many radio amateurs seem to be having with Subscriptions Services Ltd., who handle the Amateur Radio Licence system. It was shortly after writing that editorial when my troubles began.

My licence renewal for G3XFD is due at the end of January and various members of the PW and SWM team reminded me that I'd better not



forget to renew the licence. They need not have worried, because I'm responsible for three callsigns -G3XFD, G3SWM and G0RSC (Clayesmore School Radio Society) - I take care to make sure everything is in order. Can't have the Editor of PW as a pirate can we?

I duly sent off my cheque for £15 about two weeks before the licence was due for renewal. 1 always prefer to pay by cheque, as I've had problems with direct debits with the predecessors of SSL.

Approximately three weeks later, I received a very polite letter and a cheque for £15 from SSL in Bristol. The letter duly informed me that "According to their records, 1 had paid twice for my licence". Literally in the same post came the licence validation document.

It's very pleasant to receive money through the post. It's not often money comes in to me, as it's usually going the other way! However, as much as I could do with an extra helping of pocket money (I'm saving up for the Dayton HamVention trip). I was,

concerned that when they realised their mistake, my licence would be void.

I telephoned SSL in Bristol and informed them of my problem. I assured them that it was difficult to get money out of me once, let alone twice! However, to be sure that the problem could be highlighted, I also contacted the Radiocommunications Agency in London.

The RA asked me to send the cheque from SSL and a copy of the letter direct to them to sort out the problems with the sub-contractors (they're actually part of the Post Office).

A helpful lady in the RA's Waterloo Bridge House office in London then spoke to me on the telephone and intimated that SSL had told her the difficulty was caused by troubles with my direct debit instructions. In answer to that 1 told her that it would cause difficulties, especially as I had NOT filled in a direct debit form!

I was then told to "disregard the letter that's on the way to you" regarding the direct debit. It was

fortunate, I had not used the direct debit system, but I wonder if someone else had their account debited for £15 before they realised the mistake?

So, it was back to 'Square one' for the RA's lady, as she had been told (wrongly) the reason behind my licence fee refund. At the time of writing this column I've heard nothing more but as far as I know (I've got the Validation Document to prove it) I'm still legally G3XFD.

In my letter to the RA I made a very strong point. Something has got to be done about SSL. Surely, the inefficiency highlighted by my problems and that of very many other amateurs must be costing the Government money?

And, even if they don't seem to worry about much else -Government Departments usually worry if the money side of their operations are not running smoothly. At the moment, the Amateur Radio Licence is cheap compared to other licenses. But if the RA loses money because of SSL's inefficient operations I'm left wondering if the 'customers' (us of course) will end up by paying more.

To round off this month's comment, I must pay a compliment to the RA's staff in London. They are, and have been most helpful every time we have had to complain about SSL. I'm just thankful that there's someone 'out there' to listen and Rob Mannion G3XFD

COMPETITION CORNER Wordsearch

## Wordsearch rules:

Twelve different words have been hidden in the letter grid. They have been printed across (forwards or backwards), up and down, diagonally, but they are always in a straight line without odd letters between. You can use the letters in the grid more than once for different words. Once you have found all 12 words, mark them on the grid and send it, along with your name and address (photocopies accepted with the corner flash) to our editorial address, marked 'Competition Corner' Wordsearch April 1994.

Name
Address
****
Construction and a table as a second which with a second flack b to a

Competition Corner, Wordsearch Competition, April 1994, PW Publishing Ltd., Arrowsmith Court, Station Approach, Broadstone, Dorset BH18 8PW. Editor's decision on the winner is final and no correspondence will be entered into.

S	S	С	W	S	D	J	υ	в	I.	L	ε	Е	Q	в
D	С	W	L	L	L	F	А	0	Ρ	Y	J	W	J	V
в	F	D	0	G	W	Е	D	Y	S	Е	L	Q	L	U
В	1	U	R	L	W	Ń	Ν	S	к	R	R	S	К	A
L	1	Т	Ζ	0	G	0	Е	в	ε	0	Т	М	G	S
R	А	ε	А	0	Y	Ν	S	L	А	Ν	Т	Ÿ	V	S
Y	F	С	F	А	1	Ζ	ε	Ζ	Е	R	К	С	Т	F
Ρ	Ρ	М	1	L	Т	S	Т	М	R	н	G	Т	Ρ	Р
0	S	S	Y	Т	S	Y	Е	Ζ	S	1	А	А	н	в
S	J	Е	Y	Y	С	s	Ρ	В	L	W	Х	х	1	Е
А	к	к	R	к	А	А	Н	0	I	Į.	S	1	Н	N
F	Ν	D	F	В	0	Q	R	L	W	U	V	к	к	Q
В	F	В	R	J	D	Ρ	L	Ρ	L	E	Q	0	Т	V
А	Н	W	W	G	С	1	Q	1	Y	'n	R	к	ε	U
Ρ	V	Ρ	А	к	M	х	Ζ	х	М	R	F	U	D	Y

## Words To Find

Toky
Wireless
Yeovil

FIRST PRIZE: A year's subscription to Practical Wireless or a £20 book voucher.

SECOND PRIZE: A six month subscription to Practical Wireless or £10 CONPETITION CON CONPETITION CON book voucher. **VOUCHER** 

**SUBSCRIPTION** 

Entries to reach us by Friday 22 April 1994.

Send your letters to the editorial offices in Broadstone. They must be original, and not duplicated in any other magazine. We reserve the right to edit or shorten any letter. The views expressed in letters are not necessarily those of *Practical Wireless*. The Star Letter will receive a voucher worth £10 to spend on items from our Book or other services offered by *Practical Wireless.* All other letters will receive a £5 voucher.

## A Reply From The RSGB

## **Dear Sir**

I should like to respond to recent correspondence in *Practical Wireless* from G3BIK and G0GPF concerning the Radio Amateur's Examination in order to outline the RSGB's viewpoint.

It is a fundamental premise of the Society that any person wishing to use the airwaves as a licenced UK radio amateur should be properly trained to operate their equipment in a safe and well disciplined manner. To this end, it is natural that some technical competence and practical skill must be associated with achieving the required standard for licensina.

In wishing to carry out its responsibility to maintain essential entry standards, the RSGB currently works in close co-operation with the City & Guilds who are contracted by the Radio Communications Agency to run the RAE/NRAE examinations.

The RSGB holds the view that improvements are always there to be made as situations and needs change. Although the RSGB does not rule out the possibility of running examinations for radio amateurs, as is the case in many other countries, notably the USA where the National Society has this responsibility, it is not the main consideration of the Society at present.

In his letter G0GPF raised the question of the Morse Examination which is operated through a volunteer based scheme set up by the RSGB in 1986. This scheme has operated extremely successfully, providing a wider choice of venue at more frequent times and at a lower cost than previously. In fact, the RSGB won the contract to carry out Morse Tests for these very reasons.

Since April 1993, the RSGB Morse Test Service has been extended to encompass the Novice Morse Test and because of the popularity and success of the QSO format used in this test, the 12w.p.m. test was later rationalised.

This was agreed with the RA after the review of the first year of the Novice Morse Test. Since the introduction of the 12w:p.m. QSO format examination, the pass rate has been consistently higher than that of the old style test.

In his letter G0GPF also raised the subject of the Novice Licence. As he states, the RSGB did send out a question-

naire to all of its members prior to the full discussions with the RA. The initial enthusiasm (80% of those who responded said they liked the concept of the Novice Licence) for this new type of licence has been maintained, with over a thousand Novices a year obtaining their licences. Certainly the Novice route for attracting beginners into amateur radio has proved very successful even though it is still early days.

RECEIVING

As to the future, the **RSGB** will continue to work with the UK licensing authority, the RA and the City & Guilds to improve the examination process. Currently the RSGB is carrying out a major review of training methods and the examinations leading to the radio amateurs qualification. It is exploring many avenues including the need for a 'hands on' practical element as well as looking at a competence based assessment and awards system. To broaden the debate, the RSGB's. Training and Education Committee will shortly be inviting input from anyone interested in this subject. Peter Kirby GOTWW

General Manager

## Similar Experience

## Dear Sir

I was sorry to read Mr Jones's letter in February *PW* recounting his attempt to pass the RAE. I too had a similar experience.

I bought the course published by The Rapid Results College in early 1992 and bought other books from *PW* and the RSGB throughout that year.

I sat the examination in December 1992 and was shocked when I turned over the paper to discover that many of the questions were on topics not covered by the postal course, or in any of the textbooks. I was luckier than Mr Jones because I have other technical qualifications and I passed the examination.

I believe that the problem is communication (or lack of it) with the City & Guilds of London Insitute. The RSGB and The Rapid Results College books were, in my estimation, about four years out of date, and the CGLI is ever (quite rightly) altering the syllabus of the RAE to take account of new technology.

One answer is to take one of the many college courses, which I assume, are governed by the CGLI and will be up-to-date. They may seem to be expensive, but they have a good pass rate and the cost of retaking even one of the parts of the RAE is both time consuming and more expensive. Postal courses and textbooks should, in my opinion, be treated with care.

T. M. Pirrie G70CV Warwickshire

Editor's comment: We have received many letters in the office regarding Mr Jone's letter published in the February *PW*. The majority urge him to 'try again' and not lose heart. Hopefully, he will be encouraged by the support of other readers.

## No 'B' For Birmingham

## Dear Sir

Oh! Mr Editor, we're all in such a stew, There is no B for Birmingham, and we don't know what to do We thought we'd use the spare one - line 6 column 3 But then, Oh Calamity!, found that valve had lost its E!

Editor's reply: We don't normally publish anonymous letters, but this one regarding the problems with the February *PW* wordsearch had to be the exception! Here's our reply:

Sorry for causing such a to do, Our mistakes we try to keep down to just a few, This time it was down to our department of art, Who failed to fully play their part!

## **Citizens' Band Radio**

## **Dear Sir**

I'm writing about Mr Howlett's (G1HBE) letter in the January issue of *Practical Wireless*. He seems to be under the impression that CB is only for people who want to clown around and play stupid games.

I'll grant him, yes, there are some people who only want to play music and swear at other CB users, but also there are a lot of sensible people who enjoy communicating with local stations and also, as with DXers, occasionally get the chance to talk a bit further a field.

Basically, what I am trying to say is that CB is not just used by immature idiots as Mr Howlett portrays, but also by responsible and friendly people. Neil Lindsay (aged 15) Lancaster

## **Failure Of The RAE**

## **Dear Sir**

I am writing to your reply to W. Jones (February PW) concerning the failure of the RAE. When the NRAE was launched at the National Exhibition Centre, I went along to see what it was all about.

For many years I thought the full RAE was too hard for a CB operator with no electronics knowledge. The RSGB gave me the name of a local Novice Instructor, who gave me the help and support I needed to pass my exam first time.

The RAE is not impossible, it just takes determination and lots of effort. George Benbow's book is only a study aid for the exam, so some points may need deeper explaining.

I feel sure that given a good 'Elmer', lots of study and taking the exam when you are ready, a pass will be assured.

So, to all of you thinking of becoming radio amateurs, good luck!

Many thanks to my own 'Elmers', Dave G0MJY and Phil G4SPZ for all their help. If W. Jones would like to study for the RAE, I may able to find him an 'Elmer' too.

G. R. Coultas Worcestershire

## **Europe For QRP Weekend**

## Dear Sir

In October, I participated in the 'Europe for QRP' weekend and, as usual, communications were marred by non-QRP stations. I have never believed that the maximum power levels permitted, and the higher powers illegally used by some, are really necessary.

Consider this: If a 1kW output signal is received at S-9 and the operator then reduces his power to a mere 4W, the signal would still be received at an adequate S-5.

I therefore propose

that on at least one 24hour period each year (not necessarily (International QRP Day') the international QRP frequencies ±10kHz be reserved for QRP only (max. 5W output), other stations being requested by adequate publicity to respect this arrangement. This would demonstrate what really can be done with low power and skill. It might tempt some of the QRO brigade to turn down their wicks and join in, and be surprised! W. Farrar G3ESP Pontefract

## Amateur Radio In Sudan

## **Dear Sir**

I have been a radio enthusiast, on and off for many years, and within the last few years have returned to the fold so to speak. In October of last year I was very fortunate to hear an Amateur radio station in Sudan, Khartoum to be precise. His name is Ali and his callsign ST2/G4OJW. He was QRP at 15W using an IC-735 into a dipole

I was very grateful to receive a response to the card and letter I sent to Ali and in return he asked me to make known in the UK the following information. In his letter Ali states that for many decades there has been no legally licensed operators in the Sudan and after recent demonstrations that he gave his authorities, they are now prepared to issue formal licences. The first licensed station is a club with the callsign of STOK and all QSL cards should be sent to the following address: PO Box 617, Khartoum, Sudan.

However, your readers may like to be aware that IRCs are not easy to exchange, though not impossible and any QSL exchanges should be supported by an SAE preferably \$1US or two IRCs. STOK can be heard usually between 0800-1200Z in c.w. on 18.069, 21002 or 24.895-905MHz and 28MHz when open every day except Friday. The club station uses 100W to a dipole and for the record I heard Ali on 14.06146MHz at 1957Z on October 8 1994.

I hope this information is useful to your readers and wish you continued success in what is probably the best communications magazine on sale. John Ireland (G-20603), Buckinghamshire

# \* \* STAR LETTER \* \*

## Above 30MHz

## Dear Sir

Why do the RSGB and the popular publications enforce the h.f. bands so much. And, if there is any mention of 'above 30MHz' it is more often then not 50MHz which is covered.

I fully understand that 144 and 432MHz do get a mention in the odd article or even your recent 'VHF Special'. But is this really enough to probably the most popular part of the spectrum for new and not'so new comersito the hobby, how many 2E1s are there compared with 2E0s7

The other thing which confuses me is why Special Event stations don't normally cover 430MHz - working h.f. and 144MHz metres only?

My other main gripe is the attitude shown by some class A operators towards class Bs and Novices. Is this attitude the best way to get new blood into the hobby?

At the end of the day, Amateur Radio is just a hobby, whatever band of frequencies people choose to transmit on.

**Bob Taylor G1WEX** West Midlands

Editor's reply: Bob Taylor has raised some interesting points regarding the 'world above 30MHz'. Do YOU think v.h.f. and above is neglected in PW? Let's hear your opinion!

## **Looking For Amateur Radio** In London

## **Dear Sir**

I was in London in September 1993 and I was looking for any amateur radio store or club. I asked the taxi drivers, I went through the Yellow Pages and even asked the hotel at which I was staying (Royal Garden Hotel). It was useless, but suddenly I remembered Practical Wireless and I bought a copy!

Many, many thanks to Practical Wireless, because without PWI could buy nothing, and thanks to Paul G7MNI for his help (Icom Hamstore in Hendon, London)

Hassan Bin Ali Al-Is'HAQ A71AC **State of Qatar** 

Editor's comment: Thank you for the compliment Hassan. Hopefully next time you can come when the Picketts Lock or Leicester Show are on.

## Getting Started

## Dear Sir

In the recent past you published a series of articles - 'Getting Started The Practical Way' concerning an introduction to amateur radio written by **Rev. George Dobbs** G3RJV.

I understand that these articles were to be compiled and published in book form. If this were to be the case, these most helpful notes for the Novice or youngster would make an invaluable addition to the PW range of radio books.

I look forward to their appearance and would like to place an order for one of the first copies.

Thank you in anticipation. J. D. Bottomley G3TQQ Halifax

**Editor's reply:** Thank you for the comments Mr **Bottomley.** We would be interested in hearing what other readers think of the suggestion regarding G3RJV's series.

## Trader's Service

## Dear Sir

On reading J. Fairgreaves' letter about traders giving bad and poor service and cheque clearance, I must mention Martin Lynch's good service regarding cashing cheques.

When I ordered my MVT-7000 I forgot to sign my cheque. The Yupiteru was sent to me along with the unsigned cheque and a request to sign it and return. How's that for service and trust

**Bill Buchan** Inverness Scotland

Send in your news, photographs and product information to Donna Vincent at the editorial offices in Broadstone.

# NEWS

## Overwhelming Demand

South Midlands Communications Ltd. have informed *Practical Wireless* that due to the overwhelming demand for the Yaesu FTC703 and FTC740 they have managed to get hold of further stocks.

The FTC703 is a 3W, 6 channel hand-held transceiver without crystals and the FT740 a 40W, 12 channel mobile transceiver again without crystals. Both models were primarily designed for the 73-80MHz range and therefore may require minor component changes for use on 70MHz. Complete details on any changes are supplied with each set. The FTC703 is available for £49 including VAT plus £5 carriage and the FT740 for £99 including VAT plus £7.50 carriage.

Both transceivers, subject to availability, can be bought from the South Midlands Communications stand at the London Amateur Radio Show on March 12 & 13 or direct from School Close, Chandlers Ford Industrial Estate, Eastleigh, Hants SO5 3BY. Tel: (0703) 255111.

## Repeater Group Trap Misusers

The group which runs the GB3SN 145.725MHz repeater in Four Marks, Hampshire, has installed a new method of 'capturing' those who persistently exceed the two minute 'time-out' period, or make regular use of the repeater without contributing to its upkeep.

They have installed an advanced voicerecognition system which is capable of recognising different users' voices and extracting the callsign from the spoken words. The more it has heard a voice the better it can recognise it, even after a few words. The system is fully maintained by the repeater's battery back-up system and stores the usage data on a disk.

The disk is regularly transferred to a computer system which analyses the usage and provides a fully detailed report of the repeater's use and automated invoices for those who often exceed the two minute talk period. Pilot invoices, at 10p per timeout, were distributed to a few 'lucky' individuals at the Group's AGM. The recipients were shocked by the accuracy, some of them clocking up over £5 of 'fines' in one month.

Colin Lansley GOLOX, the Group's Membership Officer, said, "All repeater users should support their local group, that way we will have a network that covers the country. However, we cannot allow those who misuse the facilities to get away with it." The system will be fully operational from April 1.

Further details from GB3SN, PO Box 6, Alton, Hants.

## Radio Kits Catalogue

Northamptonshire based C. M. Howes Communications have recently published a new edition of their *Radio Kits Catalogue*. The 12-page catalogue containing more kits and metalwork packages than before is said to be the biggest edition of the *Radio Kits Catalogue* ever produced.

The Radio Kits Catalogue is illustrated with plenty of photographs of kits and completed projects giving a good idea of how smart home-built equipment can look. There is also an article on starting out in amateur radio to help those who are thinking about taking up the hobby.

If you would like to obtain a copy of the *Radio Kits Catalogue* just send an A5 or A4 sized s.s.a.e. (25p stamp UK/overseas customers are asked to send a couple of IRCs) to **C. M. Howes** 

Communications, Eydon, Daventry, Northants NN11 3PT. Please note the new post code, the post office have changed it, C. M. Howes haven't moved!

## Apologies To Kanga

### C.M.HOWES COMMUNICATIONS



and the equipment huts have been purchased from Hampshire County Council, who have not used the site for some time. The site is large enough that should the Group's use of the adjacent water tower for antenna support ever become threatened they could erect their own mast.

Repeater

Landowners

The UK (FM) Southern Repeater Holding Group who run the GB3SN 145.725MHz repeater at Four Marks have become, it is believed, the first

group to own their

After several

months of negotiations

the small piece of land

own site.

Group Become

Greg Wood G0KVT, the Chairman of the Group, said, "This puts us in a secure position for the future".

Membership details from GB3SN, PO Box 6, Alton, Hampshire.

Practical Wireless would like to apologise to Kanga Products for the errors that crept into 'Kits And Bits' in the January 1994 issue.

Dick Pascoe would like to point out to *PW* readers that Kanga's telephone number is (0303) 891106 not (0303) 276171. He would also like to emphasise that the kits he produces are Kanga Kits not G3ROO kits.

For more information on the full range of Kanga Kits contact Dick Pascoe, Kanga Products, Seaview House, Crete Road East, Folkestone, Kent CT18 7EG.

# New All Band

The latest offering from the loom stables is the IC-736 h.f. 50MHz all band transceiver which will be available in early March. Icom claim that the IC-736 is not just an IC-737A with the capability of covering 50MHz.

Features of the IC-736 include an all-in-one design with antenna tuner and a.c. power supply, 100W output for h.f and 50MHz, newly developed DDS circuit for 1Hz resolution and a quick split function with programmable offset.

The price of the IC-736 will be around the £1800 mark. For more information contact Icom (UK) Limited, Sea Street, Herne Bay, Kent CT6 8LD. Tel: (0227) 741741 or any Icom approved dealer.

## **New Dealer**

Trio-Kenwood UK Limited have recently announced the appointment of a new official Kenwood Amateur Radio Dealer. Castle Electronics, who are based in Kingswinford, near Birmingham are an already established specialist service and repair organisation for the amateur market.

Castle Electronics have opened a new showroom at their premises to enable them to sell Kenwood Amateur Radio products. It is hoped that under the direction of John Taylor G6VJC and Geoff Wainhouse G4AQU the appointment of Castle Electronics will strengthen Kenwood's representation in the West Midlands.

More information on the Kenwood range of products is available from either Trio-Kenwood UK Limited, Kenwood House, Dwight Road, Watford, Hertfordshire WD1 8EB. Tel: (0923) 816444 or from Castle Electronics, Unit 3 Baird House, Dudley Innovation Centre, Pensnett Trading Estate, Kingwinford, West Midlands DY6 8XZ.



## **All India Radio**

The All India Amateur Radio Convention, Hamvention '94 is being held in Bangalore, India on April 9 and 10 1994. The Hamvention is sponsored by the National Institute of Amateur Radio and the Institution of Engineers (Karnataka State Centre) Bangalore.

The theme of the convention is 'Ham Radio - A Global Fraternity' and will focus on various aspects of the hobby. There will also be an exhibition of instruments relating to amateur radio, HAMPEX-94 (a stamp exhibition on subjects related to radio) and a Ham-Esperanto meeting. Delegates from India and abroad are invited to participate.

Registration forms and a free brochure are available by writing to Nagesh Upadhyaya VU2NUD, General Convenor, PO Box 1129, Bangalore 560 011, India.

## New MFJ Model

Since 1992 the Mississippi based MFJ Enterprises Inc. have sold thousands of their MFJ-249 hand-held digital s.w.r. analysers around the world. Waters & Stanton Electronics have notified *PW* of a new MFJ SWR analyser that has been added to the range.

The MFJ-259 is an h.f./v.h.f. s.w.r. analyser, which has all the features of its predecessor the MFJ-249 plus an r.f. resistance meter. The 259 allows you measure r.f. feedpoint resistance up to  $500\Omega$  at a minimum SWR using the side-byside r.f. Resistance and s.w.r. meters.

Waters & Stanton Electronics, 22 Main Road, Hockley, Essex SS5 4QS. Tel: (0702) 206835 are selling the MFJ-259 for £249.

## Eddystone Administration

The Eddystone Users Group administration work has been carried out by Kathy Moore for the past four years. Unfortunately due to pressure of work Kathy is no longer able to continue with this task.

However, Chris Pettit the Managing Director of Eddystone Radio has arranged that as from April all administration wil be carried out by a group of volunteers at the Eddystone Works in Birmingham. All subscriptions and queries should, as from April, be sent to The Eddystone User Group, **Eddystone Radio** Limited, Alvechurch Road, West Heath, Birmingham B31 3PP. All cheques and money orders should be in Sterling and made out to Eddystone User Group as before. Subscription fees remain at £10 for 1994/1995.

## **FEAST With GB2NCM**

The Norfolk Amateur Radio Club, using the callsign GB2NCM (Norwich Castle Museum) will be taking part in the Norwich Science Festival of Engineering, Art, Science and Technology (FEAST). The festival is taking place during the week of 18 - 26 March 1994 and is just one event being held during a national week of science, engineering and technology called SET<sup>7</sup>.

The contribution to FEAST by GB2NCM will be the organisation of a workshop on building a receiver and helping children of all ages discover the world of amateur radio. GB2NCM will be operating on 144MHz and all h.f. frequencies. They will also be issuing special QSL cards enabling one adult and one child free admission to the Norwich Castle Museum.

## **Trio Of Transceivers From Kenwood**

Trio-Kenwood have added a trio of new transceivers to their range. The first of these is the TM-255 144MHz all-mode mobile transceiver.

The TM-255 covers f.m., s.s.b. and c.w., gives 40W of r.f output power and has a detachable front panel. Kenwood say that the built-in dual tuning knobs, through type main tuning knob and click style sub-tuning knob are designed to aid the ease of mobile operation.

Other features include a built-in 9600baud packet connector, Advanced Intercept Point, i.f. shift and noise blanker. The TM-255 is available for £899.95 either direct from Trio-Kenwood UK or from any of their authorised dealers. There is also a 430MHz version, the TM-455 available for £999.95.

The second new offering is the TS-60S 50MHz multi-mode transceiver which is designed to cover s.s.b., f.m. and c.w. delivering 90W of r.f. power. It also covers a.m. giving 25W of r.f.



The design of the TS-60S employs MRF492 transistors arranged in a pushpull configuration as well as a cooling fan and heat sink to give a more stable output. The TS-60S is available for £999.95.

The TM-251 is a 144MHz f.m mobile transceiver featuring a digital recording function, DTSS complete facilities

with pager and sub and cross band operation facilities.

The TM-251 has 40 multi-function memories plus one call channel, enabling the independent storage of transmit and receive frequencies, CTCSS tone and DTSS codes. It is also possible to increase the number of

memory channels to 200 by adding an optional memory expansion unit.

Other features that are supplied as standard are a 1200/9600 baud packet terminal, wireless cloning function, memory channel number display and CTCSS encoder.

The TM-251 will cost you £389.95 or £429.95 for the TM-451 430MHz version.



For more information on any of the new Kenwood transceivers contact Trio-Kenwood UK Limited, Kenwood House, Dwight Road, Watford, Herts WD1 8EB. Tel: (0923) 816444 or any of the Trio-Kenwood authorised dealers.



Suredata Supplies Badger
Suredata the Amstrad repair and second user sales

Suredata the Amstrad repair and second user sales company who are based in Middlesex are agents for the Badger range of PCs, manufactured by T&A Peripherals.

John Serlin G3TLU proprietor of Suredata would like to remind potential customers that he can supply a brochure showing the Badger range complete with a variety of options. John will be happy to quote for any combination, to suit individual requirements, as well as for individual base units or for parts of systems for customers who want to upgrade existing systems. A 486DX33 Base Unit complete with keyboard,

2Mb RAM, 1.44Mb floppy drive, two serial ports, one parallel port, one games port, IDE controller and 256K VGA card will cost you

£610 including VAT and delivery. Systems are also available including an extra 2Mb RAM, VLBus mouse, MS DOS 6.2 and either a mono or colour SVGA monitor. The price for the complete 486DX33 is £1099 for mono or £1199 for colour including VAT and delivery.

Suredata offer a three month return to base warranty on all second user equipment and a 12 month return to base warranty on new equipment. For more information on the complete Badger range contact Suredata, Unit 5 Stanley House (opposite Dorothy Avenue), Stanley Avenue, Wembley, Middlesex HAO 4JB. Tel: 081-902 5218. This month I want to apologise to all of you who are waiting for a reply to your letters. Harmonic number three made an unscheduled early appearance at Christmas and has made letter writing a bit difficult, although I'm getting back into routine now.

I hope to have caught up with all the correspondence by the end of January/beginning of February. Thank you for all your recently received letters, don't worry if you don't see anything about your topic in print for a while after you have written to me, it's all to do with magazine deadlines.

I wrote this copy before the end of January and you'll be reading it in early March. But I will get around to mentioning all the input just as soon as I can.

## Flashcards

I've had two letters from **Eileen 2W1BPS** over the last few weeks. In the first she enclosed a 'flashcard' her husband **Wyn GW8AWT** gets his Novice students to make as a



## Fig. 1: Eileen 2W1BPS hard at work using the G3RJV 'Sudden' 3.5MHz receiver.

useful reminder to carry with them.

The card is about the size of a credit card. It has the alphabet in Morse and phonetics on one side and the resistor colour codes on the otherside, along with their multipliers. For example:

0	black	100
1	brown	101
2	red	102
and	so on.	

I must admit that when I was taught Morse (more years ago than I care to admit!) I also used 'flashcards' to help with



## Elaine Richards G4LFM, PO Box 1863, Ringwood, Hants BH24 3XD.

the learning process. So I can vouch for the fact that this sort of thing really works.

I could go on trying to describe this little learning aid, probably unsuccessfully! So, if you would like a copy of this 'flashcard', just send a stamped self-addressed envelope and I'll send you one that you can colour in with the appropriate resistor colours then attach to a piece of card. The college where Wyn

teaches the Novice course is in Llandovery. They obviously do the job well as you can see Eileen in the photograph (Fig.

> 1) operating her station.

> > Wyn points out that Eileen is a grandmother (with a teenage grand-daughter), so age is no barrier to successfully becoming a Novice. Eileen is operating the G3RJV 'Sudden' receiver on 3.5MHz.

## **More Space**

The next letter this month comes from **Sonia Jones 2E1BOR** who starts her letter by asking for more space on Novice matters (Mr Editor please note, beg, beg!!). I'll try and include as much as I can about the hobby as well as hints and tips to passing the RAE.

Sonia would like to see Novices allocated up to 10W. That way, she says, Novices wouldn't get complaints from other amateurs about them sitting on the repeaters. They also wouldn't get fed up trying to work simplex on the 430MHz band and getting nowhere. She's sure this is the reason Novice licence holders get disillusioned and give the hobby up.

## Antenna Design

Perhaps, we'll have to look into ways of improving a station over the next couple of months. If

you have a favourite antenna design that you find works well, or can recommend a type of cable that has really low losses, drop me a line and let me know.

l'm especially looking for

home-made antennas as **Duncan Walters** took me to task for only mentioning commercial versions.

Unfortunately, my favourite antenna booklet is out of print at the moment. If you can beg, borrow or steal a copy of *Out* of *Thin Air* then do so, as it contains loads of really good and easy-to-build antenna ideas.

I still have very fond memories of my Slim Jim antenna, built for the 144MHz band. This was used, propped up on the window sill of my first flat ground floor and at sea level! It worked very well when I was first licensed.

Duncan points out that several antenna books from the RSGB or ARRL may be available from your local library. Building your own antennas can be a good way of experimenting without it costing huge sums of money.

Many of the bits and pieces you'll need for antenna building can be bought at radio rallies up and down the country over the spring and summer months, an ideal time of year to be messing about with antennas. But please don't go climbing around on roofs unless you know what you're doing. I don't think this column has got enough readers yet to go losing them in accidents!

## Success On Air

Jon Cope 2E1CHH has written to tell others of the activity he found on the 50MHz band back in December. On the 12th at 1700UTC he heard WA1EKV using 50.420MHz u.s.b. and that signal rated an S3, unfortunately he couldn't make contact. He had more luck on the 22nd from 1800-2000, when he




Fig. 2: QSL card from Sonia 2E1BQR.

made contact with EH1DVY, EH7AH and EH7AJ all at good signal strength.

Jon uses a 5-element beam fed from a 28 to 50MHz transverter via 20m of coaxial cable. He's surprised that his 500mW works as well as it does. Let's hope that now all the festivities are over and things are settled again that 50MHz will pick up.

If you've worked any good stations recently, that's something else I'd like to hear about. It encourages others to keep trying and shows just what can be done with limited power.

# Free FAX And SSTV Software!

You can have free FAX and SSTV software, well very nearly - just the cost of three first class stamps. Have I caught your attention yet? Seriously though, I am able to offer copies of the very successful JVFAX software for IBM PCs or compatibles.

The program is written by Eberhard Backeshoff from Mettmann Germany. Mike G4WNC & I have permission to freely distribute the program on his behalf.

Perhaps the first thing I ought to do is specify the computing requirements so you can see if your computer is suitable. The program is designed to run on any fully IBM compatible PC or clone running DOS versions 3.0 or higher.

However, the best results are to be obtained when using computers with a 386 or faster processor. If you only have access to an older/slower machine you can adjust the program to cope with this.

The latest version (6.0) of JVFAX is very sophisticated and gives access to amateur and commercial FAX plus a wide range of amateur SSTV signals. Once you've got the program, all you need is a very simple interface to start receiving and transmitting!

I'll give more details on how you can use JVFAX next month. But for now you just need to send me three first class stamps, a return address label and a formatted 3 5in 720K or 1.44Mb disk to the address at the head of this column. Don't worry about sending disk mailers, I've a good stock of suitable padded envelopes sat waiting for your disks.

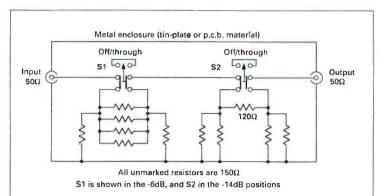
## **Dodgy S-Meters**

Following on from my natter on dodgy S-meters back in the November issue, Wyn Mainwaring GW8AWT wrote with a useful tip.

Wyn's advice is to fit a 6dB pad. The idea is that if you fit a switchable 6dB attenuator in the antenna lead of your receiver you can use this to check the accuracy of your meter at any frequency.

To check your meter do this you just tune to a steady signal that gives a reading on the point you want to check, then switch in the attenuator and

HOWES



see if the reading drops by one whole point. If the reading is wrong, you can always add a thin strip of masking tape to the face of the meter and add your own calibrated S-points.

If you fancy trying some DIY, Wyn has supplied a simple circuit, Fig. 3, for a combined 6 and 14dB attenuator. The beauty with this design is that you can switch in both attenuators to give a useful 20dB that can be great for controlling very strong signals. Happy building.

Fig. 3: Simple S-meter checker circuit.

That's it for another month as space has caught up with me again. Don't forget to keep sending me your questions along with any helpful hits you'd like to pass on. Cheerio for now.



\$17

Single Band Receiver

## RECEIVER KITS

TRF3 Shortwave Broadcast TRF receiver for AM/SSB/CW, 5.7 to 12.8MHz. Complete electronics kit plus Hardware Pack: £41.40 DcRx Single Band SSB/CW for 80, 40, 20M amateur bands or 5.45MHz HF Air. Complete kit with HA80R Hardware Pack and DCS2 "S Meter": £57.70 DXR10 Three band 10,12 & 15M SSB/CW complete kit with HA10R Hardware Pack and DCS2 "S Meter": £64.30 The above items are also available with assembled PCB modules, and as basic electronics kits without the hardware. Assembled PCB Kit ACCESSORY KITS - optional hardware packs also available Automatic Speech Processor £16.80 £24.90 AP3 Add-on Digital Read-out for superhet radios DFD4 £49.90 £69.90 CTU30 ATU covers all HF bands + 6M for receiving or 30W TX £39.90 £46.90 £57.90 £49.90 CTU150 ATU - all HF Bands up to 150W Morse Side-tone or practice oscillator Crystal Calibrator for frequency checking £9.80 £15.90 ST2 XM1 £16.90 £22.90 TRANSMITTER KITS - expandible into transceivers with matching receiver and VFO kits 40 or 80M Band versions very popular QRP TX £15.50 £22.90 стх MTX20 20M 10W CW TX - work the World! £29.90 £39.90 Dual Band 80 & 160M AM/DSB/CW .5 to 10W PEP AT160 £39.90 £62.90 £49.90 £79.90 HTX10 10 & 15M SSB/CW Exciter (matching PA etc. available) AA2 150kHz to 30MHz ACTIVE ANTENNA The HOWES AA2 is the active antenna for general coverage HF reception. Broad-band

performance that does not tail off at the higher frequencies. The neat compact answer for those with limited space, holiday use, mobile operation etc. Two selectable gain settings, local or coax powering (12 to 14V). Good strong signal performance, IP3 + 38dBm. Easy to build, and much liked by customers! AA2 Kit: £8.90

Assembled PCB Module: £13.90

Mail Order to: Eydon, Daventry, Northants NN11 3PT V/SA

Tel: 0327 60178

#### **ACTIVE ANTENNA FOR SCANNERS** AA4

Covers 25 to 1300MHz. Broad-band performance in a neat, compact package. Just over 16 inches long - the answer to space/visibility problems for home or portable use. A low noise microwave IC gives good performance with a low parts count, making construction straightforward. Excellent performance in a small space AA4 Kit: £19.90 Assemble Assembled PCB Modules: £27.90

## **AB118 AIR-BAND ACTIVE ANTENNA**

Optimised for the VHF air-band, 118 to 137MHz. Excellent long range reception with omnidirectional coverage using an end-fed half-wave antenna element with low noise pre-amplifier, band-pass filter and switchable 10dB attenuator. Fits standard 1.5 inch plastic water pipe for easy weather-proof installation, or use it "naked" in the loft. Should rm your air-band reception if you are still using a general purpose antennal **18 Kit: £18.80 Assembled PCB modules: £25.90** transf AB118 Kit: £18.80



receivers and transceivers . Excellent receiver upgrade! ASL5 Filter Kit (£15.90) + HA50R Hardware (£13.90) = £29.80

PLEASE ADD £1.50 P&P for kits or £4.00 P&P if ordering hardware.

HOWES KITS contain good quality printed circuit boards with screen printed parts locations, full, clear instructions and all board mounted components. Sales, and technical advice are available by phone during office hours. Please send a good size SAE for our new (and bigger) free catalogue and specific product data sheets. We have lots more kits in the range! Delivery is normally within seven days.

73 from Dave G4KQH, Technical Manager.

## Antrim

Carrickfergus ARG. Tuesdays, 7pm, Downshire Secondary School, Downshire Road, Carrickfergus. GIOJOF on (0960) 351807.

### Avon

North Bristol ARC. Fridays, 7pm. Self Help Enterprise, 7 Braemar Crescent, Northville, Bristol. RAE & Morse tuition available for members. March 11 - Relax & Chat, 18th - Setting Up A Packet Station, 25th - How To Use A Wave Meter, April 8 -Committee Meeting. Tony G4ROX on (0272) 513573.

Shirehampton ARC. March 11 - Chat Night, 18th -VHF Test Equipment by G4DPJ, 25th - Chat night. Fridays. Ron Ford on (0272) 770504.

## Bedfordshire

Shefford & DARS. Thursdays, 8pm. Church Hall, Ampthill Road, Shefford, Bedfordshire. March 17 - Members Activity Night, 24th - Junk Sale, 31st - Members Activity Night. Paul GIGSN on (0462) 700618.

## **Berkshire**

Maidenhead & DARC. The Red Cross Hall, The Crescent, Maidenhead, 7.45pm. March 15 - AGM. Neil G8XYN on (0628) 25952.

Newbury & DARS. 4th Wednesdays, 7.30pm. Bucklebury Memorial Hall. March 23 - Talk By Rob Mannion Editor Of *Practical Wireless*. Norman on (0635) 863310.

## Buckinghamshire

Aylosbury Vale RS. 1st & 3rd Wednesdays, 8pm, Village Hall at Hardwick. March 16 - AGM, April 6 - Surplus Equipment Sale. Martyn G4XZJ on (0296) 81097.

## **Central Region**

Dollar Academy ARC. Most afternoons, after 3.30pm. Geoff Collier GMOLOD, Tait House, Academy Place, Dollar FK14 4JF on (0259) 742126.

Stirling & DARS. Thursdays 7.30pm. Clubrooms, Bandeath Industrial Estate, Throsk, Nr. Stirling, March 31 - Video Presentation Dn DXpedition. Brain Mulleady GM0KWL, QTHR on (0324) 636235.

## Cheshire

Mid-Cheshire ARS. Wednesdays, Morse & RAE classes held. Cotebrook Village Hall, Cotebrook, Nr. Northwich, Cheshire. March 16 - Cairo Night, 23rd - Quiz Night, 30th - Video Night, April 6 - On Air/Construction, 13th - Rally Planning Night. Mike Baguley G7LQD on (0606) 331210.

Stockport RS, 2nd & 4th Wednesdays, 7.45pm. Room 14, Dialstone Centre, Lisburne Lane, Offerton, Stockport, Cheshire, March 11 - Multi Media by GOHJQ, 18th - Computer Set-Up Procedures by GOHAL, 23rd - Surplus Equipment Sate, 25th -Amtor/Pactor Demonstration by G3KAF, April 14 - A Beginners View Of TCP/IP by GOUDC. Jim France G3KAF on 061-439 4952.

## Cornwall

Poldhu ARC. Tuesdays and Fridays, Wednesdays HF Net, 7.30pm. April 3 - Committee Meeting, 12th - Monthly Meeting. (0326) 290638.

## Cumbria

Eden Valley RS. Odd months, 7.30pm. BBC Club, Penrith. March 31 - AGM. John Pape GONYQ, 2 Mill Hill, Appleby-in-Westmoreland on (07683) 52106/52148.

## **Derbyshire**

Buxton Radio Amateurs. Lee Wood Hotel, Buxton, 8pm. March 22 - Why Is CW Better Than Phone? Derek Carson G4IHO on (0298) 25506,

Derby & DARS. Wednesdays, 7.30pm. 119 Green Lane, Derby. March 16 - The Crich Tramway Museum by Bob Hall, 23rd - AGM, 30th - Designing Receivers by John Wilson, Lowe Electronics, April 6 - Surplus Sale. **Hayley Winfield G7PXA on (0773)** 856904.

## Devon

Exeter ARS. 2nd Mondays, 8pm. The Moose International Centre, Blackboy Road, Exeter. March 14 - Construction Competition, April 11 - Quiz Night, Ray Donno on (0392) 78710.

Plymouth RC. Tuesdays, 6:30pm RAE class, 7:30pm Morse class, 8pm club activities. (As from June for the summer, meetings will be fortnightly). The Basement, The Royal Fleat Club, Devonport. March 12 - Dinner Dance, 15th - Business Meeting/Natter Night, 17th - Visit To Brixham Coastguard Ops Room, 22nd - Talk by Lifebont Crew Member, 23rd - Visit To Crownhill Police Station Comms Room, 27th - British Summer Time Begins, 29th - Talk On The Pressures Of The CW Exam, April 1 - Easter Weekand, 5th -Night On The Air. F. P. Russell G7LUL, 63 Fleet Street, Keyham, Plymouth PL2 2BU on (0752) 563222.

Torbay ARS. Fridays, 7.30pm. ECC Social Club, Highweek, Newton Abbot. March 18 - Talk by Peter Thornhill. W. Hipwell G3HTX on (0803) 526762.



## Dorset

Bournemouth RS. 1st & 3rd Fridays, 8pm. Kinson Community Centre, Pelhams Park, Millhams Lane, Kinson, Bournemouth. March 12 - Picketts Lock Visit, 17th - An Evening With Jack Loader, 27th - 7th Annual Sale At Pelhams. Ian G2BDV on (0202) 866887.

Flight Refuelling ARS. Sundays, 8pm. Flight Refuelling HQ, Merley, Wimborne, Dorset, March 13 - DX Packet Cluster by GOOFE, 20th - Island Chasing by G4WFZ, 27th - Guest Speaker, April 3 - Falconet Video by G4FDS, 10th - DF And The Wild Life by G4NWJ. John Hart on (0425) 653404.

Poole RAS. 2nd Fridays, 7pm. Lady Russell-Coates House, Lower Constitution HIII Site, Bournemouth & Poole College of FE. March 11 - Final Steps In A Simplo Transceiver by GITEX. Vernon Cotton G3BC1 on 0202) 760231.

South Dorset RS. 1st Tuesdays, 7.30pm. Wessex Lounge of Weymouth Football Club. March 1 - Bring , Buy & Bartef. Mike Lenzi G7HNY on (0305) 773860.

## Down

Bangor & DARS. Ist Fridays, 8pm. Bangor Technical College, Room A13. April 8 - Presentation Dn Workshop Practice by Crawford GIOEZD & Harry GIAJTF at Winston Hotel, Queen's Parade. Keith GIOSSA on (0247) 883315.

## Dfyed

Aberystwyth & DARS. 2nd Thursdays, 8pm. Scout Hut, Plascrug Avenue, Aberystwyth. March 10 - Natter Night & Skywatching Video, 12th - Bring & Buy Sale at Aberaeron Youth Club, 31st -GW0ARA On The Air, April 14 - RAYNET AGM/Construction from Les GW3S0N. Kathy GW0SF0 on (0545) 580675.

## **East Sussex**

Crowborough & DARS. Thursdays, 8pm. Plough & Horses, Crowborough. March 24 - The Biggest Aspidistra In The World, BBC Overseas Broadcasting by Les G3FET. Michael Smith G6UUO on (082) 661807.

Southdown ARS. 1st Mondays, 7.30pm. Main Hall of the Chaseley Home for Disabled Ex-Servicemen, South Cliff, Eastbourne. Wednesdays (Morso) & Fridays (Novice & RAE), 7.30pm at the clubrooms, Hailsham Leisure Centre, Vicerage Road, Hailsham. April 11 - Bring Your Own Thing. Bob Fox G7LHX on (0323) 484282 or G7LHX @ GB7HAS.

## **Essex**

Braintree & DARS. 1st & 3rd Mondays, 8pm. The Clubhouse, Braintree Hockey Club, Church Street, Bocking. March 14 - Club Net, 21st - Waters & Stanton Come To The Club, 28th - Club Net, April 4 - Construction Contest. J. F. Button G1WQQ c/o G4JXG, 88 Coldnailhurst Avenue, Braintree, Essex CM7 5PY or Publicity Secretary on (0376) 327431.

Colchester RA. Colchester Institute, Sheepen Road, Colchester. March 10 - Contests And Why by Alan G0EGX & Dave G10GY, 12th - Morse Test, Bookings In Advance to RSGB, 24th - Travel In China by Adrian G4HPU.Trevor Bradber G0URJ on (0206) 764034.

Vange ARS. Thursdays, 8pm. Barnstaple Community Centre, Long Riding, Basildon, Essex. March 31 - Easter Buffet, April 7 - Junk Sale, 14th - Steam Trains by Bob G7JJX. Doris on (0268) 552606:

## **Grampian Region**

Aberdeen ARS. Fridays, 8pm. Queen Mother House, Aberdeen. March 11 - Measurements And Test Equipment, 18th - Wet String. Listening Competition, 25th - Building The Yearling Part 2, April 1 -Junk Sale.

## **Greater London**

Acton, Brentford & Chiswick ARC. 3rd Tuesdays, 7.30pm. Chiswick Town Hall, Heathfield Terrace, London VV4. March 15 -General Awards/Discussion. Colm Mulveny GOJRY on 081-749 9972.

Clifton ARS. Kidbrooke House Community Centre, Room 9, 90 Mycenae Road, Blackheath SE3 7SE. MArch 11 - Tony & Sue's Visit To Tonga, 25th - QRP Evening. Keith Lewis on 081-859 7630.

Cray Valley RS. 1st & 3rd Thursdays, 8pm. Progress Hall, Admiral Seymour Road, Eltham SE9. March 17 - RSGB Video, April 7 - Test Equipment Talk by GOFDZ. Bob Treacheron 081-850 1386.

Crystal Palace & DRC. 3rd Saturdays, 7.30pm. All Saints Parish Rooms, Beulah Hill, London SE19 (opposite junc. Grange Road). March 19 - Computers In Amateur Radio by Tony Swainsbury.

## Wilf Taylor G3DSC on 081-699 5732 or Bob Burns G300U on (0737) 552170.

Edgware & DRS. Watling Community Centre, 145 Orange Hill Road, Burnt Oak, 8pm. March 10 -AMTOR by Hank Kay GOFAB, 24th - Marse TrainIng Evening, April 14 - Computer PCs by John Cobley G4RMD. Rad Bishop GOSQL on 081-204 1868.

Loughton & DARS. Room 12 of Loughton Hall, 7.45pm. March 18 · Voice Procedure On Aeronautical Airwaves by Tony Mothew GOLWM. John Ray GBD2H on 081-508 3434.

Silventhorn RC. Fridays, 7,30pm. The Chingford Community & Adult Education Centre, Friday Hill House, Simmons Lane, Chingford, London E4 BJH. March 11/18th - Night Dn The Air/Social, 25th - Junk Sale. Andrew Mowbray GOLWS on 081-529 4489 between 5.30 & 6.30pm weekdays only.

Southgate ARC. 2nd & 4th Thursdays, 8pm. Winchmore Hill Cricket Club Pavilion, Firs Lane, Winchmore Hill, London N21, March 10 - Normal Club Meeting, 11th - Show Set Up Day, 12th/13th - London Amateur Radio & Computer Show, April 14 -The Grand Surplus Sale, Brian Shelton GOMEE on 081-360 2453.

## Greater Manchester

Rochdale & DARS. Mondays, 8pm. The Cemetery Hotel, 470 Bury Road, Rochdale, Lancs. March 21 - Lego Bricks PC by G3RIK. Brian on 061-653 8316 or John on (0706) 376204.

Tameside ARS. Wednesdays, 7.30pm. ATC Camp, Moorcroft Street, Droylsden, Tameside. A. N. Laughlan G1YCM, 8 Kempton Close, Droylsden, Tameside, Manchester M35 7LJ.

## Gwynedd

Dragon ARC. 1st & 3rd Mandays, 7.30pm. Four Crasses Hotel, Menai Bridge. March 21 - Videos On Electricity Distribution by Norman Grice GWOMKP, April 4 - Surphus Equipment:Sale. Tony Rees GWOFMQ on (0248) 600963.

Porthmadog & DARS. 3rd Thursdays, 8pm. Harbour Cafe, Ffostiniog Railway, Porthmadog. March 17 - Ffestiniog Railway Signals by Alan GWOSAY. Pat Vernalis (0766) 770546.

## Hampshire

Itchen Valley RC. 2nd & 4th Fridays, 7.30pm. Scout Hut, Brickfield Lane, Chandlers Ford. March 11 - Open Meeting & Natter Night, 25th - Club Annual Junk Sale. Les Kennard G3ABA on (0703) 732997.

The Three Counties ARC. Every other Wednesday, 8pm. Railway Hotel, Liphook Hampshire. March 16 - Antennas & Feeders by Nigel Gerdes (37CAW, 30th - SAREX by Doug Loughmiller, April 13 - Aeronautical Communications by Duncan Tribute G10EQ. Tom Milne on (0428) 606298.

## **Hereford & Worcester**

Bromsgrove ARS. 2nd & 4th Tuesdays, 8pm. Lickey End Social Club, Alcester Rond, Burcot, Bromsgrove. March 22 - On The Air Night-Invitation to Scouts/Novices. Mr B. Taylor GOTPG on (0527) 542266.

Bromsgrove & DARC. 2nd Fridays. Avoncroft Arts Centre, South Bromsgrove, Worcester. March 11 - AGM, April 8 - Annual Constructors Competition. Joe Poole G3MRC on (0562) 710010.

## Hertfordshire

Hoddesdon RC. Alternate Thursdays, 8pm. Conservative Club, Rye Road, Hoddesdon, Herts. March 17 - Visit To Martin Lynch's Shop, 18th - Club Annual Dinner at The Chequer's Inn, Wareside, 31st - Fast Scan ATV by Adrian GODJVY, April 14 - Inter Club Dart Match. John G7DCI on (0920) 466639.

Stevenago & DARS. Tuesdays, 7.30pm. Stevenage Day Centre, Chells Way, Stevenage. March 15 - Quiz Night, 22nd - Video Evening, 29th - Radio Experiences. Neil Ravilious 2E1ASZ on [0428] 350882.

## Humberside

Goole R & ES. Fridays, 7.30pm. West Park Pavillon, West Park, Goole, last Fridays at the 'Old George Inn', Market Place, Goole. March 11 - Junk Sale, 18th - Contest Planning, 25th - Social Evening, April 1 - Night On The Air, 6th - ARDF The Easy Way by G6YYN. Steve Price G8VHL on (0405) 769130.

## Isle Of Wight

Iste of Wight RS. Unity Hall, Mill Square, Wootton, Isle of Wight P033 4HS. March 14 - NRAE (0983) 872620.

## Kent

Bromley & DARS. 3rd Tuesdays, 7.30pm. The Victory Social Club, Kechill Gardens, Hayes, Kent. March 15 - Miniature Antenna Demonstration by Ian.Daniels & Jim Burr. Alan G7GBH on 081-777 0420

Dover RC. Wednesdays. Duke Of York's School, Guston, Nr. Dover. March 16 - Natter Night/Committee Meeting, 23rd -Construction Contest. Mike Bowers G7NOR on (0304) 825030.

Hilderstone RS. Fridays 7.30pm. Hilderstone College, St. Peter's Road, Broadstairs, Kent CT10 2AD. March 11 - Equipment Sale, 18th - Practical Evening, 25th - Quiz, (0843) 869812. Medwey AR & TS. Fridays. Tunbury Hall, Catkin Close, Tunbury Avenue, Walderslade, Chatham, Kent, Visitors & new members welcome. March 18 - Morse for Better Or Worse by Smudge G3GJW. Mrs Gloria Ackerley G70VI, 40 Linwood Avenue, Strood, Rochester, Kent ME2 3TR. Tel: (0634) 710023.

## Lancashire

Fylde ARS. 2nd & 4th Tuesdays, 7.45pm. Blackpool South Shore Lawn Tennis Club, Midgeland Road, South Shore, Blackpool. March 22 - Informal, April 12 - Equipment Sale. Eric Fielding G4IHF on (0253) 726685.

Thorton Cleveleys RAS. Mondays, 8pm. 1st Norbreck Scout HQ, All Hallows Road, Bispham, Blackpool, March 14 - Final Norbreck Rally Planning, April 5 - Meeting On The Air. Trevor Simpking G7PDS, 25 Onslow Road, Layton, Balckpool, Lancashire.

## Lincolnshire

Grantham RC. 1st & 3rd Tuesdays, 8pm. Kontak Sports & Social Club, Barrowby Road, Grantham, March 15 - Sine Waves-Decibels And Falling Off Logs by Mike G3PJR, April 5 -QSL Card Night, John Kirton G8WWJ on (0476) 65743.

## Mersevside

Liverpool & DARS. Tuesdays, 8pm. Churchill Club, Church Road, Wavertree, Liverpool. March 15 - History of Computers, 22nd The Mark 123 Spy Set by G3XSN, 29th - Surplus Sale, April 5 - Oliver Lodge Centenary Arrangements. Ian Mant G4WWX on 051-722 1178.

Setton ARC, Liverpool Prison Officers Social Club. G4KIN on 051-531 0991.

Wirral ARS. Irby Cricket Club, Mill Hill Road, Irby, Wirral, 8pm. March 16 - Possible Lecture by Mr G Robbins, April 6 - The Thetis Affair. Peul Robinson GOJZP on 051-648 5892.

## Norfolk

Dereham ARC. 2nd Thursdays, 8pm. St. Johns Ambulance Hall, Yaxham Road, Deroham. March 10 - Fax Machines How They Work GOFVG, April 14 - Discussion On Your Own Antennas. Mark Taylor GOLGJ on (0362) 691099.

Fakenham ARC. 1st Tuesdays, 7.30pm. Trinity Church Room, Hempton. April 5 - 75 Glorious Years Of The RAF by Paddy GOMQU. Dave G4DCJ on (0485) 528633.

Norfolk ARC. Wednesdays, 7.30pm. University Arms, South Park Avenue, Norwich. March 13 - Club Coach To Picketts Lock, 16th - First HF NFD Briefing, 23rd - The Making Of Anglie At War by Richard Kennan, 30th - AGM, April 6 - Committee Meeting, 13th - Basic Digital Electronics by Mike G4EOL Dale Simkin on (0603) 37393.

## Nottinghamshire

Manslield ARS. 2nd Mondays, 7.30pm. Polish Catholic Club, off Windmill Lane, Woodhouse Road, Mansfield. March 14 -Junk Sale, April 11 - The Novice Licence - A New Dimension by Gerald GONRA, Mary GONZA on (0623) 755288.

Nottingham ARC. Thursdays, 7.30pm. Sherwood Community Contro, Marshield Road, Nottinghem, March 10th. - Tuning The Club's HF Rig & Amplifier by Trevor GOLXR, 24th -Construction/Activity Night, 31st - Annual Construction Exhibition And Competition Night, April 7 - AGM, 14th -Forum/Night On The Air. Simon GOLEG on (0602) 501733,

## Oxfordshire

Oxford & DARS. 2nd & 4th Wednesdays, 7.45pm. North Oxford Grove House Club. Terry Hastings GOCFN on (0865) 863526.

## Shropshire

Salop ARS. Thursdays, 8pm. Oak Hotel, Shrewsbury. March 10 - Construction Project Discussions by Terry G8D1Q & Paul G7LRB, 24th - Construction Projects Final Part by Terry & Paul, 31st - Packet By Don Goddard G3UBH, April 14 - Talk by Specialist Antenna Systems. Sheila Blumfield GOSST on (0743) 361935.

## Somerset

Wincenton ARC. 1st & 3rd Mondays (except Bank Holidays -2nd & 4th), 7.30pm. The Community Lounge, King Arthur's Community School, Wincanton, Somerset. March 21 - Open Evening, Dave G32XX on (0963) 34360 or Andy G1FPW on (0747) 51381.

## South Yorkshire

Sheffield ARC. Mondays 7.30pm. Firth Park Pavilion, Firth Park Road, Sheffield. March 21 - Operation Of Club's HF & Construction Night, 22nd - Ten Pin Bowling, April 5 - RAYNET, 11th - Talk On Crashed Planes On The Sheffield Moors. (0742) 445787

## **Staffordshire**

Bloxwich RS. 2nd & 4th Mondays, 7.30pm. All meetings are non-smoking. March 14 - Construction Project, 28th - Easter Social, April 11 - VHF/UHF Locator Systems. Rob Briggs GOTDF on (0902) 722830.

## Suffolk

Ipswich RC. March 16 - Navigation, 23rd - Sociaf In Bar, 30th -CW Evening, April 6 - Trinity House by Colin G0STW, 13th -

Please send in all of your 'Club News' items to Donna Vincent at the editorial offices in Broadstone,

## Social In Bar. Mrs S. Elden GBHYE, 124 Larchcroft Road,

lpswich IP1 6P0

Sudbury & DRA. 1st Tuesdays, 8pm. Wells Hall Old School, Great Conrad, Sudbury, Suffolk. 3rd Tuesdays, 8pm. Five Bells Public House, Bures Road, Great Conrad, Sudbury. March 15 -Nattor & Noggin, April 1 - Sudbury Fun Run, 5th - Equipment Exchange & Junk Sele. Tony Harman G8LTY on (0787) 313212 Exchange & Junk Sale or G8LTY @ GB7NNA.

## Surrey

Dorking & DRS. The Friends Meeting House, South Street, Dorking, 7.45pm.: March 22 - Digital Comunications by Neil Lasher G6HIU. John Greenwell G3AEZ on (0306) 631236.

Horsham ARC. Guide Hall, Denne Road, Horsham, West Sussex, 8pm. April 7 - Wartime Coolham Airfield by Dick Sherwin G3VIN. Peter Stevens G8SUI on 0737) 842150.

Surrey RCC. Terra Nova' The Waldrons, Waddon, Croyden, Surrey, March 21 - Natter Night, Berni G8TB on 081-660 7517.

Sutton & Cheam RS. 3rd Thursdays, 7.30pm. Sutton United Football Club, The Borough Sports Ground, Gander Green Lane, Sutton, Surrey, Netter Nights - 1st Thursdays. March 17 - The 7th Cavalry, The Pogo Stick And Guide To Personal Communications by Brian Cannon G8DIU, 19th - Annual Dinner at Sutton United Football Club, April 7 - Natter Night. John Puttock G0BWV, 53 Alexandra Avenue, Sutton SM1 2PA.

Wimbledon & DARS. 2nd & last Fridays. St. Andrews Church Hall, Herbert Road, Wimbledon SW19. March 25 - Top Band DF, April 8 - Book Sale. George Cripps G3DWW on 081-540 2180.

## **Tayside**

Dundee ARC. Tuesdays, 7pm. College of Further Education, Graham Street, Dundee. March 15 - Lecture, 22nd -Construction Night, 29th - Lecture. George Miller GM4FSB, 30 Albert Crescent, Newport-on-Tay, Fife DD6 8DT.

## Warwickshire

Coventry ARS. Fridays, 8pm. Baden Powell House, 121 St. Nicholas Street, Radford, Coventry. March 11 - Club Project Starts, 18th - On The Air Night/Morse Code Tuition, 25th -Cheesa & Wine Supper, April 1 - On The Air Night/Morse Code Tuition. David G10RG on (0203) 311468.

Stratford-Upon-Avon & DBS, 2nd & 4th Mondays, 7 30nm Home Guard Club, Main Road, Tiddington, Stratford-Upon-Avon, Warwickshire. March 14 - Something In The Sky by K Sheldon G4NIJ, 28th - AGM. Alan Beasley GOCXJ on (0608) by Ken 97495

## West Midlands

Aldridge & Barr Beacon ARC. 1st & 3rd Mondays, 7.30pm. Aldridge Central Community Centre, Middlemore Lane, Aldridgel, Wasall WS9 8AN. Charles Baker GONOL on (0922) 36162.

## West Yorkshire

Denby Dale & DARS. Pie Hall, Denby Dale, Nr. Huddersfield, 8pm. March 16 - Video Editing by M. Williams G0ISX, April 5 -Talks On The Duties Of An RLO & The Dangers Of Drink Driving by Dereck RSGB RLO West Yorks. Ivan Lee, Clayton Lodge, Sunnyside, Edgerton, Huddersfield HD3 3AD.

Halifax & DARS. 1st & 3rd Tuesdays, 7.30pm. March 15 -Receiver Construction by George Dobbs G3RJV. David Moss G0DLM on (0422) 202306.

Keighley ARS. The Ingrow Cricket Club, Ingrow, Keighley, 8pm. March 10 - Local Life Between The Wars by Ian Dewhirst, 17th - Packet On The Air by GUKRS/GTKRC, 24th -Junk Sale, 31st - Natter Night, April 7 - Natter Night, 14th -Computer Logging by GOMDO. Kathy Conlon GORLO on (0274) 496222.


Spen Valley ARS. Thursdays, 8pm. Old Bank Working Men's Club, Mirfield. Alternate Thursdays - 'Noggin & Natter Nights'. March 17 - AGM, April 7 - Contest Operating by John G4RCG. Tony Gelvin G0IKD on (0532) 534437.

Wakefield & DRS. Tuesdays, 9pm. First Floor Rooms, Ossett Community Centre, Prospect Road, Ossett. March 10 -Committee Meeting, 15th - Monthly Meeting, 19th - Annual Dinner, 22nd - HF Night On The Air, Roy Harvey (GOTBY), 12 Hillcrest, Altofts. Normanton. Yorks WF6 2NT.

## Wiltshire

Salisbury R & ES. Tuesdays, 7.30pm. 3rd Salisbury Sea Socut Hut, St Marks Avenue, Salisbury. March 15 - Bring & Buy, 22nd - Contests, 29th - HF Operating, April 5 - Microwave Part 1 by Martin GSFA, 12th - Marconi Day Planning. David edy G7GWF on (0722) 330971.

Trowbridge & DARC. 1st & 3rd Wednesdays, 8pm. Southwick Village Hall, 8pm. March 16 - Open Evening, April 6 - IBM Computers by S. Farthing. Ian GOGRI on (0225) 864698.



## TIMEWAVE TECHNOLOGY USA ELIMINATE HETERODYNES.

**REDUCES NOISE & INTERFERENCE. PRODUCE RAZOR SHARP AUDIO!** 

## ADVANCED FILTERING TECHNOLOGY

Both TW DSP filters feature third generation Tarres . 16-bit processors for unmatched performance. Multiple filter combinations provide simultaneous noise reduction, automatic search & elimination of heterodynes and QRM removal. FIR linear phase filters minimise ringing, prevent data errors and produce razor sharp audio.

## Call for details. TW DSP-9 CW/SSB FILTER Designed for the ham who wants CW and SS8. Easy to operate selectable filtering ......£169.00

TW OSP-59 MULTI-MODE FILTER With 320 filter variations the unique TW DSP-59 has filters for operational modes ..... £299.00

## **VECTRONICS ATU**

American-built ATU

• 1.8 - 30MHz • PWR 150W



SPECIAL OFFER £129.95 + £4.75 p&p

## MEJ ANTENNA ANALYSEBS

MFJ-249 SWR FRO counter from 1.8 - 170MHz. £249.00 MFJ-209 Same as MFJ-249 above - but with calibrated dial ... £129.95 MEJ-207 Same as MEJ-209 but covers 10-160mtr £99 95 MFJ-949E 300W Antenna Tuner with in-built dummy load \_£169.95

## HARI HF ANTENNAS

Professionally designed, high quality antennas. Constructed from heavy duty multi-stranded wire. WINDOM(80-10)mtrs (M) - 200W, Balun, 42mtrs long...... £59.95 WINDOM(80-10)mtrs (H) - 1kW, Balun, 42mtrs long ......£79.95 WINDOM(40-10) mtrs (M) - 200W, Balun, 21mtrs long...... £49.95 WINDOM(40-10)mirs (H) - 1kW, Balun, 21mtrs long . £69.95 W30ZZ 80/40 T/DIPOLE - 200W, Balun, 34mtrs long . £79.95 W30ZZ 80/40 T/DIPOLE - 1kW, Balun, 34mtrs long..... £99.95 WARC SAND T/DIPOLE - 200W. £79.95 GSRV HIQ ½ Size - Power 1kW £34 95 GSRV HIQ Full Size - Power 1kW. £39.95 Hari 1:1 Balun - 200W/SO239 Connectors... .E23.83 Hari 1:1 Balun - 1kW/SO239 Connectors. £32.70 SHORTWAVE RECEIVING ANTENNA Covering 1-30MHz, Broadcast Bands - 14mtrs long. £59.95 **VHF MOBILE AMPLIFIERS** 

A new range of 2mtr amplifiers with built in low noise GaAs FET RX pre- amp. Input Pwr 1.5 Watts.	
NB-30R, 2mtr 35W Amp FM/SSB	£69.9
NB-80R, 2mtr 100W Amp FM/SSB	£119.9

## NEW TO HIGH AUALITY WHE ANTENNAS

NB-100R, 2mtr 110W Amp FM/SSB ...

NEW TS HIGH QUALITY VHF ANTENNAS	
BASE ANTENNAS	
TSB 3002, 144MHz, 6.5dB gain, 2.87 mtrs long	£39.95
TSB 3301, 2/70cms, 6.5/9dB gain, 3.07 mtrs long	£79.95
TSB 3603, 2/70/1200, (6.5/9.0/9.0dB gain), 3.07 mtrs long	£99.95
TSB 3302, 2/70cms base, 4.4/7.2dB gain, 1.79 mtrs long	£69.95
MOBILE ANTENNAS	
TSM 1339, 2/70cms, 3/5.5dB gain, 0.89 mtrs long	\$26.95
TSM 1316, 2/70cms. 2.15/3.8dB gain, 0.44 mtrs long	221.95
TSM1309, 2/70cms, 3.0/5.5dB gain, 0.93 mtrs long	£29.95
TSM 1002, 144MHz, 4.1dB gain, 1.43 mirs long	£22.95
USE YOUR CREDIT CARD FOR NEXT DAY DELIV	ERY!
	-

NEVADA COMMUNICATIONS HOTLINE (0705) 662145 . FAX (0705) 690626 189 LONDON ROAD, NORTH END, PORTSMOUTH PO2 9AE

£149.95

# Amateur Racionae On The Nove The PW Jubilee 14MHz SSB Mobile Transceiver Part 2

The Rev. George Dobbs G3RJV continues to describe the construction of the PW Jubilee s.s.b. mobile transceiver for h.f. This month, George takes a look at the switching arrangements and explains the techniques involved. He also provides more of the main circuitry for the project and explains what each section does in the project.

One of the prototype PW Jubilee 14MHz transceivers designed and built by G3RJV. n the PW Jubilee, the basic board has a simple transmit/receive switching arrangement. The circuit for this is shown in Fig. 2.1.

A small relay, RL2 is grounded by the p.t.t. (press to talk) switch and this switches a 12V transmit (12V TX) and 12V receive (12V RX) line.

The i.c., IC8, provides a permanent 9V line for the oscillators. Other i.c.s, and IC4 and IC5 provide stabilised voltages for appropriate parts of the receive and transmit circuits.

This simple system is replaced by a key operated change-over arrangement for c.w. operation. Simplicity is the key to reliability!

IC11. This is done so that the 2N3819 f.e.t., Tr5, has the minimum of voltage variation.

Control of receiver incremental tuning (r.i.t.) is provided for by the arrangement of D17 and 18. This circuitry allows for manual or fixed offset via diode D16.

## The Mixers

The diagram, **Fig. 2.3**, shows the circuit of the receiver mixer board. Centred around IC9, an SL6440, the mixer is quite straightforward in action.

In **Fig. 2.3**, D10, 11 and 12 form a voltage dropping network to provide the correct supply level

## Frequency Stability

Frequency stability is an important factor for any modern piece of amateur radio equipment. It's perhaps even more important with equipment that's likely to be used in a portable or mobile environment.

The circuit of the v.f.o. I've adopted for the PW Jubilee, is shown in **Fig. 2.2**.

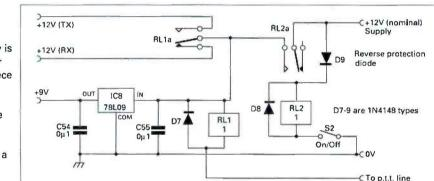


Fig. 2.1: The basic switching circuit used in the PW Jubilee showing the 9V regulated supply for use in the project, plus reverse polarity protection (see text).

Frequency control is controlled by C86, this should allow full coverage of the band. Receiver offset is achieved by the use of varactor diodes, for simplicity and maximum stability for mobile/portable use. The v.f.o. is provided with a stabilised supply via



for pin 4 on IC9. The dots on T2 and 3, mark the beginning of the windings and are included for reference purposes.

The transmitter mixer and driver stage is shown in **Fig. 2.4**. Again, the mixer function is provided by an SL6440, IC10.

As in the receiver mixer circuitry, IC10 is provided with a supply via 1N4148 diodes. The supply, via D13, 14 and 15 utilises the voltage drop over the diodes to provide the correct supply level.

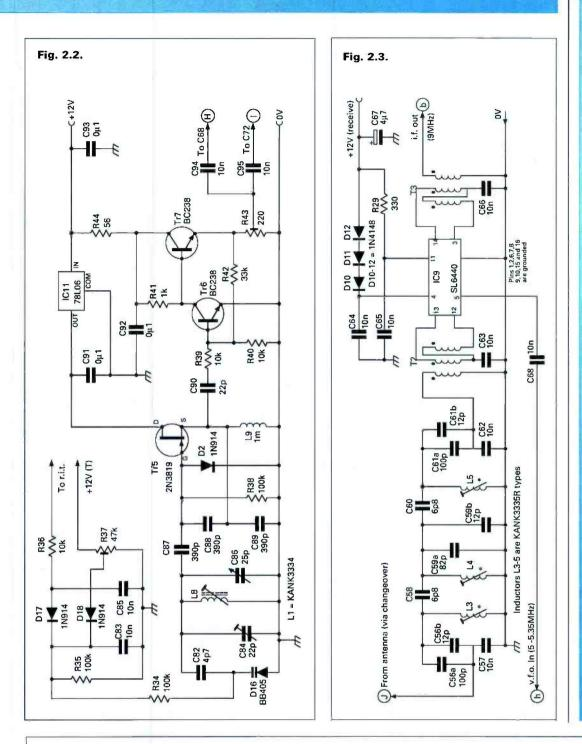
The 47k $\Omega$  variable resistor, R32, is a front panel mounted 'drive' control. The transmitter driver f.e.t. Tr4, a MFE201 provides the necessary amplification of the 14MHz signal for the separate power amplifier stage.

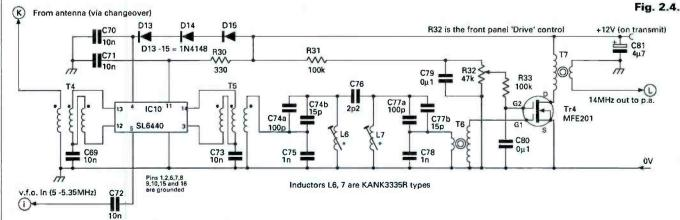
## Power Amplifier

I have designed the Jubilee with the idea of using a widely available kit power amplifier stage. The output level from the transmitter mixer board will enable you to make your own, or use one of several kits from suppliers I'll include in the main shopping list.

Next time, I hope to provide you with the final constructional details, the p.c.b. layouts and associated overlays. There will also be a comprehensive shopping and suppliers list.

Practical Wireless, April 1994





# Amateur Radio on The Move

Fig. 2.2: The circuit of the v.f.o. employed by G3RJV for use in the Jubilee employing varactor diodes for frequency control. The v.f.o. has its own regulated power supply for stability, provided by IC11 (see text).

Fig. 2.3: The receiver mixer circuitry for the transceiver. The identification letters refer to the interconnections to the other p.c.b. used on the Jubilee. The small dots marked on the windings of the toroidal transformers indicate the beginning of each winding.

Fig. 2.4: Circuit of transmitter mixer board for the Jubilee project. The dots on T4 indicate the beginning of the separate windings. The output level of this board is designed to provide enough r.f. drive to enable it to use a variety of ready-made p.a. circuit boards, including that produced by Cirkit **Distribution Ltd.** 

Practical Wireless, April 1994

# The Standard C408 Hand-Held UHF Transceiver

# Richard Newton GORSN aims to take the full 'credit' for reviewing the latest hand-held transceiver to appear from the Standard 'stables'.

Regular readers may remember that in my previous reviews I have remarked on how small hand-held transceivers are getting. Well they've finally done it - *PW* has given me a talking credit card to review!

The Standard C408 u.h.f. f.m. hand-held is a miniature transceiver. The radio is supplied with a user manual and a helical antenna, (the NiCad battery pack and the charger are optional extras).

The user manual supplied with the review C408 consisted of twelve photocopied A4 sheets. However, I understand that this is a temporary, stop-gap measure.

Although the manual was infomative to a degree, the diagrams were scarce. However, the illustrations provided were good quality.

The manual will get you on the air. But the information that was sadly lacking was the technical data and a list of specifications.

## Smart Grey

The radio is finished in a smart charcoal grey plastics case. The top panel of the unit is home to the helical antenna. It's not a BNC fitting and to be honest, I don't think that one would have fitted1

The antenna fitting is, in actual fact, an SMA type. I understand this is a standard fitting used on mobile telephones, and seems to be similar to a miniature TNC fitting. A patch lead ready made to connect the SMA to an SO239 is available from Lee Electronics for around £12.50.

Also on the top panel is a rotary control. This tunes through the v.f.o. and memory channels and also provides access to the user menu. More about that later.

The top panel also houses the standard speaker/microphone jack sockets. These are protected by a strong rubber cover.

As the transceiver faces you, the **Press To Talk** button can be found on the left side panel. And on the right side panel is the rotary volume control.

The volume control protrudes slightly to the front of the unit, this is how the user gains access to it. My immediate worry was that this control would be easily moved accidently when placed in a pocket.

However, my fears were unfounded. In practice it's not difficult to use and is so designed that accidental use is highly unlikely. The front panel of the radio is slightly curved. The l.c.d. display therefore is situated at a very slight upward angle. The slight curve makes the display very easy to read when the unit is standing on a desk or similar surface.

The curved design, coupled with the very effective green back light and the large numerals in the display, suggests some thought went into the design of this radio. I found this to be a useful and helpful touch.

## Seven Buttons

Also on the front panel are seven buttons. These controls are well labled and considering the size of the unit, easy to use although I clid find it a bit 'fingers and thumbs' on occasions.

The control buttons are positive to the touch. They're also well recessed to minimise accidental operation.

The button control functions are: Power on/off, Lamp on/off, Gaining and access to the user function menu. Also included are Squelch defeat or Monitor, Recalling the Call frequency, Scan and Switching between v.f.o. and Memory.

On the rear panel there is provision for a belt clip, although one was not supplied with the review radio. There's also the battery compartment housing the two AA cells which power the transceiver.

The battery compartment cover is the only part of the case that gave me cause for concern. In my opinion it seems a bit flimsy.

In use, the battery compartment cover is only held on by one small hard plastics clip. I was left wondering how long it would be before this became loose or broke completely.

There are no facilities provided to connect the C408 to an external power supply. The transceiver delivers about 230mW r.f. output when the batteries are in good order.

## Credit Card

To give you some idea of the size of this radio I laid it down on my desk and placed a normal sized credit card on it. The credit card covered the radio! All you could see was the the antenna.

I was afraid to take the transceiver out in high winds in case it blew away! Anyway, enough of this I'd better tell you what it does!

I think I will start with the hardest thing to describe, the User Menu or Set mode. This enables the user to set cetain parameters, it also sets the repeater shift and facilitates the



programming of the unit's 20 memories.

Other things you can set up are functions such as Key lock and disabling the Transmit. The Automatic squelch can be set to high or low sensitivity. The lamp can be set to remain on all the time.

The monitor or squelch defeat can be set to latch on or just work while you depress the MONI key. There's also a facility where you can monitor the v.f.o. frequency and the last used memory at the same time.

The usual battery save and auto-off functions are present. Reverse frequency monitoring is also possible but a little cumbersome. The offset shift can be set to any frequency between zero and 39.9875MHz, as long as the frequency can be obtained using the unit's set channel steps.

## **Channel Steps**

The channel steps availiable on the C408 are 5, 10, 12.5, 20, 25 and 50kHz. The transceiver also has auto-repeater shift, but this is set to the American repeater frequencies and can't be used in the UK.

Selecting a repeater offset is not too difficult. But it requires you to move in and out of the user menu.

What I did find to be very tiresome was the

following. If I tuned to (for example) to 433.375MHz and then selected the offset, and received no reply when I called, through, and therefore retuned to 433.350MHz, I had to reselect the repeater offset.

I had to reselect the offsets - everytime! The obvious way around this problem is to put all your favourite repeater frequencies in memories.

The unit will deliver a 1750kHz tone for repeater access. This is achieved by depressing the **Call** key whilst transmitting.

The v.f.o. of the C408 will cover the entire 430MHz band and a little bit more each side. However, transmission is only possible on the amateur band.

The C408 has four scan features. It will scan over a 1MHz range, between two programmed limits. It will also scan the memories or scan only selected memories.

The scan can be set to pause on a busy frequency for about five seconds or until the carrier drops.

If the user menu seems daunting to you don't worry! You don't have to use it to enjoy this ractio, unless you're programming memories which I found quite straight forward after a little practice.

## **Charger Unit**

With the review transceiver I was also provided with the 'stand-in' charger unit and NiCad battery pack. However, as I mentioned before, these are optional extras.

The charger seems well made and worked well, but the one thing that did annoy me was that it had a two-pin plug. I do wish manufacturers would put the correct plugs on equipment that's to be sold in the UK.

The prongs on the charger's two-pin plug were very thin. Because of this, they didn't fit properly into the shaver adaptor that I had bought. Another optional extra!

Eventually I had to secure the two-pin plug to the adaptor with Blu-Tack to prevent it from falling out! This was far from acceptable, I can only hope the problem is a stop-gap measure like the instruction manual.

## **Power Level**

The Standard C408 is a very nice little transceiver. It's unfortunate however, that the output power level could not have been pushed up to 500mW. Although I do appreciate that this perhaps would cause problems with the battery life and the design of such a small unit.

However, I live on the outskirts of Bournemouth and I was unable to access the local repeater GB3SZ. This repeater is sited in Bournemouth town centre.

I did on the other hand have some simplex contacts. Several of these were with other people about three miles away and I was given good reports. The QSOs were over an unobstructed, line of sight path.

As you imagine from the output level of this transceiver, it's not really an ideal choice for a main set. Despite this comment, I must say that I think that the receive sensitivity is fantastic! Using only its own helical antenna the C408 sat, inside my bungalow on the outskirts of Bournemouth and received the GB3SD repeater some 20 miles away in Weymouth.

## **Specifications**

General

Frequency range Modulation Voltage range Rated voltage Current consumption

Microphone impedance Loudspeaker impedance Dimensions Weight

## Transmitter

Output power Spurious emmisions Maximum deviation Built-in microphone

Receiver Type IF frequencies

Sensitivity Signal/Noise ratio Squelch sensitivity Audio output 430.000 439.995MHz F3 (f.m.) 2.2 - 3.5V(two NiCads or AA cells) 3.0V 230mA (approx) in transmit 30mA (on receive) 8mA (with battery save option) 0.5mA (auto powered down)

600Ω 8Ω 58 x 80 x 25mm (HWD) 130g (inc. batteries and antenna)

230mW (approx) -60dB or better ±5kHz electret condenser type

double superheterodyne 23.05MHz (first) 450kHz (second) -10dB (0.3μV) >30dB (at 0.5μV input) -14dB 100mW (8Ω and 10% distortion)

We apologise for the fact that we haven't been able to carry out the PW Workshop tests on this transceiver. GITEX

## Summing Up

In summing up, the C408 struck me as a very well made, versatile and novel radio. Something perhaps for family holidays if there are two licencees in the household. It's the ideal radio for keeping in touch with friends at a rally or similar event.

Then I talked to a good friend of mine Bob G6DZM, who is very involved with RAYNET. He came up with another possible application.

The RAYNET organisation obtain permits to operate cross-band repeaters. This technique is where a dual band transceiver is modified so it transmits on one band whatever it receives on the other band.


For example, the main dual bander is set to, let's say, 145.400 and 433.450MHz. Whatever the radio receives on 433.450MHz is immediately transmitted on 145.400MHz and vice versa.

The C408 has obvious advantages with the RAYNET cross-banding. A member could go out into the field with their very small, light and easy to carry C408. They would then transmit on 430MHz with low power, therefore minimising the chance of interfering with other stations, but enjoying the communication advantages of 144MHz.

There's one problem though - the price. The Standard C408 and helical antenna without anything else is expected to retail at about £229. The NiCad pack is going to be around £15 and the charger about £35. The C408 is a wonderful little radio, but that much money for a low power, single band basic transceiver without NiCad pack or charger? I would have liked to see the whole package for

under £200. Well, despite my comment, I found the Standard C408 to be a reliable and well built radio. Its perfomance on transmit was what you would expect of such low power on u.h.f., but the performance on receive was breathtaking. I'm sure that if the Standard C408 is ever realistically priced it will sell like the proverbial hot cakes.

My thanks for the loan of the review transceiver go to Lee Electronics of 400 Edgware Road, London W2. Tel: 071-723 5521, which they can supply for £229. The charger unit is available for £35 and the NiCad pack costs £15.



# The Yeovil Club -Half a Century Coming Up!

There are anniversaries galore in the air for Yeovil Amateur Radio Club says Mike Glasson G7OWG. Mike, official historian for the club reminds us that the 10th QRP Convention will be taking place on May 8 1994, that Club members claim they made the first transistor contact just over 40 years ago on February 21 1954, and the club will be 50 years old in 1996.

The very start of the Club was an advert placed in the local press by Bill Kirkland G8FP (now a silent key) in September, 1946. Three weeks later, on Thursday 17th October, the first meeting was held at the Wellington Inn. Yeovil.

Ten members attended; they formed the committee and established the name. Since then, the club has had nine headquarters, being guests of such worthy organisations as the British Legion, the Ministry of Defence and currently the British Red Cross Society.

## **Callsign Issued**

In April 1947 a callsign was issued - G3CMH (first held by G3BEC on behalf of the club) - and the acquisition of a class B licence - G8YEO celebrated the first 30 years of the club's life.

The appropriate callsign of G8YEO was coming up for issue and the opportunity was. seized to help put the club on the map.

Thousands of stations have been contacted since 1947, among the most notable being contact with K2ZXM/MM, Captain Kurt Carlsen, Master of the ill-fated ship the *Flying Enterprise*.

In 1989 Yeovil was delighted to welcome Joy-VK2EBX and her husband Dan from Yeoval in New South Wales. At the time Joy was the only amateur in the town of about 500 inhabitants, presumably named by emigrants from Somerset.

The Club likes to show the flag at local events such as Air Days at Royal Naval Air Station Yeovilton, the Yeovil Festival of Transport and the Royal Bath & West Agricultural Show; each with a special event callsign.

# Fig. 1: Peter G3CQR operating the special event station GB3LOW during the Yeovil QRP Convention.



## The QRP Convention

The Club also organises the annual QRP Convention (callsign GB2LOW) the tenth airing of which is to be mounted in May.

The Club and several individual members belong to G-QRP Club; Rob G3MYM and then chairman Tim Healey G4WMV, (now a silent key) conceived the idea for a forum where amateurs could expound the science and technology of low power, long distance radio communication.

Implemented by Tim Healey the Convention has gone from strength to strength. Those who have attended include QRP notables George Burt GM3OXX Chris Page G4BUE Bob Hudson G4JFN and PW's own Rob Mannion G3XFD.

The Convention programme includes lectures, on-air stations, displays of equipment and a Constructors' Challenge. In this event a problem is set - last year it was to measure two frequencies in the 3.5MHz band.

Much ingenuity and skill goes into the devices. And the spectators derive much amusement from the weird and wonderful contraptions on display. This year the emphasis is on the number 10. The task will be to construct the most sensitive receiver using ten components.

## **Transistor Transmitter**

The transmitter used to test the QRP Challenge receivers will be equivalent to the one used on February 21 1954. This was when club members

made what was, almost without doubt, the first long distance radio contact with a transistor transmitter.

The original, which unfortunately has not survived the passage of time, used a point contact transistor. Experiments were being performed with an audio frequency device to see if it would oscillate at radio frequencies.

The transistor worked successfully at r.f., and the circuit was then matched to an aerial (no antennas in those days!) and calls made. The power input was 30mW, representing an output of some 5mW.

In due course contact was established



A typical busy scene at the Yeovil QRP Convention, which will be celebrating its 10th anniversary with the 1994 event.

with J. A. Shaw G3CAZ in Haslemere. And, what is believed to be the first amateur radio transistor sky wave QSO was made on 3.5MHz.

The achievement was recognized in the book World At Their Fingertips. American amateurs made their own first known similar contact 18 months later in August 1955.

The test transmitter for the Yeovil Challenge has to be described as an 'equivalent' because a point contact transistor is not available today to replicate the original design.

## **Class Success**

Each year since 1976, Rob G3MYM has run an RAE class. It is timed for the December exam and has met with with outstanding success.

This year George G3ICO has become a registered Novice instructor. Morse instruction is not forgotten, and Eric G3GC has directed many a class B licensee onto the road to an A licence with his immaculate sending.

Construction continues with the 'Yeovil' 3.5 and 14MHz transceiver designed by Tim Walford G3PCJ. This project is a stable companion to his 'Tiny Tim' published recently in *PW*.

## **Founders Still Active**

Two founder members Don G3NOF and Dennis G3OMH are still active in the Club. They're keenly looking forward to the 50th anniversary in 1996. Don's name and callsign will already be familiar to readers of *PW*'s 'HF Bands Report' pages.

Those members mentioned are just a very few of the people who deserve credit. The very existence of the Club depends on the efforts of all its members, and we're fortunate in having an enthusiastic and knowledgeable membership.

The Convention in May will be preceded by a radio 'Fun-Run'. For further details of this and the Convention contact Peter G3CQR -QTHR. PW

# Press Any Button For Service.



## BOOKS

The Society publishes a wide range of books on amateur radio at discount prices to members.



## CONTESTS

Many RSGB contests are organised each year as a fun way to test your operating skills.



## EQUIPMENT INSURANCE This essential safeguard has been arranged specially for members at advantageous rates.



## **OPERATING AWARDS**

A wide range of operating awards are available to help you set operating goals and reward your achievements.



## PLANNING PERMISSION

There is a special booklet and expert help available to members seeking help with planning matters. The Society has an outstanding record of gaining permission for members where previously it had been refused.



## **QSL BUREAU**

This invaluable service sends and receives your QSL cards on a world-wide basis, dramatically reducing your postage costs.



## RADIO COMMUNICATION MAGAZINE

A brilliant monthly magazine, packed with the latest news, technical features, members' ads and much more.

For Membership Details and a Copy of our Comprehensive Book List call RSGB HQ on 0707 659015

Radio Society of Great Britain (Dept PW4), Lambda House, Cranborne Road, Potters Bar, Herts. EN6 3JE



AR3030 General Coverage Receiver \* Collins mechanical filter inside



When the AR3030 was first placed onto the drawing board about 15 months ago, the R&D team at AOR had the dream of producing a high quality DDS (Direct Digital Synthesizer) receiver with excellent filtering characteristics offered by the legendary **\*Collins** mechanical filters. This dream has now come true, a feat rarely achieved by any manufacturer whether large or small. As a listener you too can join enjoy the experience of this very special marriage of high technology and classical styling.

Most receivers employ ceramic filters, such filters offer good performance and reasonable cost. However the "best" kind of filter is the mechanical resonator filter, pioneered and still manufactured by the **\*Collins** Division of Rockwell International. In contrast to ceramic filters, **\*Collins** mechanical I.F. filters are more expensive and rarely used in any but the very top of the range and professional equipment.

Our aim here at AOR has been to produce a general coverage receiver using the **\*Collins** 6kHz AM mechanical filter fitted as standard yet at an affordable price for most shortwave listeners around the World. We believe that only the very best receiver design deserves the **\*Collins** mechanical filter, and feel our R&D team have succeeded with this goal. It is very easy to appreciate the true effectiveness of the **\*Collins** AM mechanical filter on todays' crowded medium and shortwave bands especially in Europe after dark. We also believe DDS is the best method available today to produce the cleanest signals, absolutely essential for high performance receive capability especially on crowded bands containing many strong signals. There are two other filters fitted as standard, these being 2.4kHz for SSB/FAX/CW and narrow AM/S.AM & 15kHz for NFM. Additional filter options include a **\*Collins** 7 resonator mechanical 500Hz filter for narrow CW operation and a **\*Collins** 8 resonator mechanical 2.5kHz filter for even better selectivity on SSB.

Our "Collins inside" logo and use of name has been fully approved by Collins Rockwell and we are proud of that fact. Our pride will be lifted even higher should other manufacturers be brave enough to follow our example in the near future.

The AR3030 boasts a wide frequency coverage from 30kHz to 30MHz and all mode reception 'as standard': AM, S.AM (synchronous), NFM, USB, LSB, CW & FAX. Tuning is via a silky smooth rotary tuning knob with a minimum step of 5Hz (selectable for faster / slower tuning), there are two VFOs and dial lock to prevent accidental loss of frequency while listening. We are so confident with the performance of the DDS that the same chip is planned for use in our new generation wide-band receiver which will tune in ultra smooth 1Hz increments.



The AR3030 has a number of unique facilities to offer. In particular the BFO (Beat Frequency Oscillator) is switchable on USB/LSB/CW and FAX modes. During 'normal' operation the AR3030 uses true carrier re-insertion techniques for SSB reception, this ensures case of use and good audio quality. However should adjacent interference be encountered, the BFO may be switched On so that the main rotary tuning control can be used to tune away from interference and the BFO used to recover readable audio thus provide a simple but effective manual form of passband tuning.

Supplied with mains power unit and operating manual. UK Carriage free if ordered directly from AOR UK. £699.00 inc VAT.

For full details and list of options please phone or send a large S.A.E. (36p) - thank you.



AOR (UK) Ltd. Adam Bede High Tech Centre, Derby Road, Wirksworth, Derbys. DE4 4BG. Tel: 0629 - 825926 Fax: 0629 - 825927 E&OE





Keen QRP operator Peter Barville G3XJS tries out a single channel low power v.h.f. transceiver - the 'Poky-toky OVER'.

The Poky-toky OVER is really a pair of transceivers and these single channel (144.550MHz) rigs are just about the ultimate in simplicity. Apart from the p.t.t., there is only a three position slide switch, which selects Off, Low Volume, or High Volume.

No other controls are provided, or needed. As you'll be able to see from the specifications, the transceivers are extremely small and light, and yet the case appears to be quite sturdy, and fits well in the hand.

The range obtainable will obviously depend on terrain, buildings etc., but I found the Pokytoky's 10mW power output to be reliable over a distance of about 250 to 300m. This should be more than adequate for conducting TVI tests, antenna erection parties and communication at rallies etc., where a limited range is called for.


## Small And Light

Two antennas are provided with each unit - a thin helical whip, and a flexible wire antenna. The transceivers are small (and light) enough to be put into a shirt pocket.

The clip at the end of the wire antenna is designed to be attached to a jacket, or coat collar. Unusually, the antenna connector is a 3.5mm jack socket and I wonder whether these will prove reliable over a long period of time.

The earphone connector, mounted adjacent to the antenna socket, is also a two-pole 3.5mm jack. I do not recommend plugging an earpieceinto the antenna socket and didn't experiment to discover what the result would be!

Power is supplied from a single 9V PP3 battery and care must also be taken when inserting the battery. There are no symbols marked on the casing to indicate which way round the battery should go. In fact, the



positive terminal does have a red connecting lead soldered to it, but you must still correctly identify the battery terminals.

I don't know whether reverse polarity protection is incorporated in the rig. The battery compartment

cover is very tight when a battery is installed but I'd rather that, than a cover which could fall off too easily. I measured the current drain to be about 18mA with the receiver squelch closed (no signal present), and 46mA ontransmit.

With the volume set at Low, the audio from the internal speaker seemed about right for normal applications, and very healthy indeed at the High setting. The audio quality was surprisingly good between units and also sounded very acceptable when checked on the main station rig.

## **One Channel**

There's one disadvantage of the Poky-toky having only one available channel. It's that, if you are using a pair at the local rally (or boot sale) to tip off a colleague about the best bargains, anyone else using a Poky-Toky will also hear your good news!

But there is another, potentially more serious, drawback. Recent changes to the 144MHz band-plan mean that packet radio operators may now use 144.550MHz for Mail

## **Specificatons**

Receiving system Receiving/Transmitting frequency Frequency control Operation mode Operating temperature Power source Dimensions Weight

## What the (V) means!

When we have a rig in for review in *PW*, we check the rig on our test equipment to see how well it measures up to the manufacturer's quoted specification. The specification figures we feel are important to you, the reader, we checkout and highlight with our  $PW(\checkmark)$ .

144.550MHz (V)

-20C to +50C

63 x 104 x 21 mm


90g (without battery)

f.m. (V)

crystal controlled (V)

We use a ( $\checkmark$ ) sign after a measurement figure, to mean that the reviewed rig matched (within measurement limits) the quoted specification. We use a ( $\checkmark$ +) sign to means the rig bettered the specification by a good margin. The ultimate accolade is a ( $\checkmark$ ++) sign, meaning the margin was excellent. (G1TEX)

The Poky-toky OVER is in fact supplied as a matched pair of transceivers and is available singly at £39.95.



Box access, etc.

Local activity levels will determine whether this is likely to present a problem when using your Poky-toky. The wire ended crystals are soldered into the circuit board, but it should be possible to obtain, and install, alternative frequencies if you wish. Crystal specifications are available from South Midlands Communications.

## **Excellent Value**

At £59.95 a pair, these transceivers represent excellent value for money and they offer a very good 'no frills' performance.

I suspect they may be a little susceptible to strong out-of-band transmissions, or other nearby 144MHz transmitters, but should otherwise provide excellent short range personal communication and a lot of fun. My thanks go to South Midlands Communications Limited, S.M. House, School Close, Chandlers Ford Industrial Estate, Eastleigh, Hampshire SO5 3BY. Tel: (0703) 255111, FAX: (0703) 263507 for the loan of the Poky-toky OVER.

double super-heterodyne (squelch circuit installed)

one 9V 6F22 or 6LR61 type alkaline battery

Leighton Smart GW0LBI shares his experiences of a communications experiment on 1.8MHz using milliwatt power levels.

There are currently nine h.f. bands allocated to radio amateurs in the UK, with each band having its unique characteristics as far as propagation and DX capabilities, etc. are concerned. However, of all the nine bands, the 1.8MHz band ('Top Band') is accepted generally to be perhaps the most difficult band to work, both in terms of high static levels and the obvious need for rather long antennas. Many amateurs are restricted to postage stamp gardens!

Having a keen interest in 1.8MHz, I have been active on the band for around 18 months, operating exclusively QRP, with powers of 5W and less. I have been rather surprised on occasions as to what is achievable with low power on the band.

Being primarily a 'night-time' band, the signals begin appearing as the 'D' region starts to become depleted around early evening, with a slow increase in signal strengths until around 22-2300 hours local time. This results in some signals of reasonable strength being received.

The cooler months of the year are best suited to operation on the 1.8MHz band. The summer months often see an increase in the noise levels which are usually far in excess of anything experienced during wintertime.

However, having operated on the band during both summer and winter and having first hand experience on 1.8MHz QRP operation, my thoughts turned to the possibility of milliwatt operation on the band. Could reliable communication take place on less than say, 500mW? If so, what distances could be covered?

After some considerable thought, I decided my chances of being heard would be increased if I publicised my plans in the form of an experiment. As a member of the ISWL, I appealed to its members through the League journal to assist me in this experiment by listening on 1.980MHz c.w. between 2130 and 2230UTC for five evenings, beginning on the Monday evening.

I also asked for replies if possible, or, in the case of s.w.l. stations, to send reception reports informing me of the strength of readability of my milliwatt signals, etc., in the hope that at least someone would hear me!

## **Frequency Chosen**

The frequency 1.980MHz was chosen because it seemed relatively free of QRM for the most part and was more suitable than anywhere in the 1.830 - 1.840MHz DX slot, where my signals would be buried beneath all the QRM!

My station comprises a Yaesu FT-747GX, modified to run a maximum of five watts on all bands. The antenna is a modest affair,

## Leighton GWOLBI pictured at his QRP station.

around 53m long, that is just 9m a.g.l end fed and tuned against earth and a tuned counterpoise. So, with my key at the ready, I began calling CQ TEST TX DE GW0PGT QRP K with considerable doubts as to what would be the result!

The first evening saw

just one contact with **John GOPGT** in Weymouth. The power output used was 500mW and the distance in the region of 90 miles. This initial contact gave me cause for encouragement and I was pleased to receive a 449 report from John.

SPECIAL Milliwatts On

The following evening session yielded two contacts; the first with **Sid GI3LFH**, near Belfast, receiving a 549 report with just 100mW output; secondly came **Ray GI3PDN**, near Ballyclare, from whom I received a 569 with 500mW. Following a QSY to s.s.b. he also gave me a 53 report when I was running 300mW p.e.p.! Both stations were approximately 225 miles from my QTH.

The third evening gave no contacts, but s.w.l. reports were received from s.w.l. stations **Dennis Coggins G-17148** in Cheshire, who reported 449 with 200mW and **Bill Hobson G-5748** Scunthorpe, who gave 549, again at 200mW. Both contacts were 110 and 170 miles respectively. It was very nice to hear from s.w.l. operators who could read c.w.!

The fourth session provided a very pleasant surprise indeed. Only one air contact was made, and one s.w.l. report was received. The s.w.l. report was from **Evelyn May G-17197**, Cheshire, around 100 miles at 100mW the report was 549, quite a respectable signal for the power involved.

The on air contact was with **Ken SM6CTQ**, while I was running 500mW output, receiving a 339 report. This contact took place over a 800 mile path, a distance I did not honestly expect to cover with such low power.

The final evening proved less spectacular, but nevertheless, two QSOs resulted. The first QSO was with GI3LFH again, at 225 miles, although this time I was given a respectable 579 for 500mW. The second was Neil G4DBN, near York, at around 175 miles with a 569 report for my 500mW.

With the experiment over, it was a pleasure to be able to run QRO again, although my QRO equals five watts full power!



I.8MHz

## **Conditions Restrictive**

In conclusion the experiment took place under conditions which could only be described as restrictive. The power levels used were no more than 500mW and I utilised a far from ideal antenna system.

However, given the circumstances, reliable communication did take place over considerable signal paths. Good copy was obtained with powers of 500, 300 and 100mW which was very enlightening as far as I was concerned.

The greatest distance covered was around 800 miles, and although these distances are regularly covered on the higher frequency bands, the fact that this was achieved on 'Top Band' was something of an achievement as far as I was personally concerned. Remember, my antenna for this band is not exactly ideal!

I think that I may conclude that milliwatts can be reasonably effective in providing reliable radio communication on 1.8MHz. Of course, there are other factors which come into play, such as seasonal variations, prevailing propagation conditions, QRN, QRM, etc., but the experiment has served a purpose in demonstrating the effectiveness of very low power levels on this band.

I had doubted that I would be heard outside Wales, but I was pleasantly surprised by the results I obtained. The SM6 contact in particular was quite an eye opener, in fact, I have worked Ken since then on a number of occasions with good copy on both five and 500mW, thus proving that the contact was not just a one-off QSO. The possibility of a regular contact with these power levels on T.8MHz is beocming more and more apparent.

Finally, there are perhaps many conclusions which could be drawn from the results. You can, of course, draw your own, but I hope that this article will be of interest to others and in particular the 1.8MHz enthusiasts. PW



The single most important part of almost any amateur radio station must be a good antenna system. No matter how sensitive the receiver, or how powerful the transmitter, if the signals don't get in and out efficiently, the overall performance will degrade.

At your home location, arranging an efficient set of antennas isn't too much of a problem. However, I was going to spend some time in Alicante, Spain and I didn't want to lose out on my amateur radio. My station in Alicante

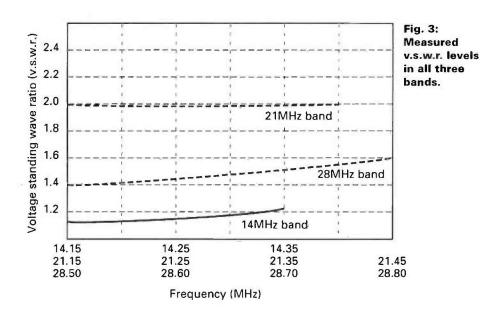
was to consist of a Yaesu FT-7 with about 10W of r.f. output. So, the antenna I used would make or break the set-up. It also had to be cheap to make and easy to erect.

The antenna I settled on, after deciding that I would only use 14, 21 and 28MHz was a series of dipoles. To reduce weight, I didn't want to carry an a.t.u. with me, so the system had to be pre-tuned and matched.

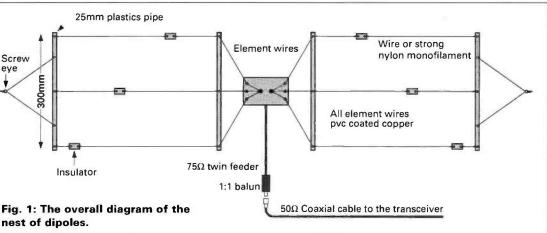
By looking at the drawing, Fig. 1, you'll see just how cheap and simple the end result was. The spreaders were made from 25mm white plastics water pipe. The insulators were the white plastics joiners used with chipboard furniture.

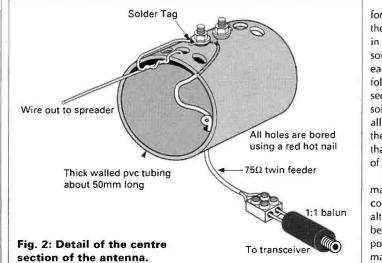
The antenna centre piece was an offcut from a 50mm diameter waste water pipe. You'll find the centre section layout detailed in Fig. 2.

I used pvc covered multi-strand copper wire for the elements, and nylon monofilament for the support strands. The finished system islight, strong and easily rolls up to fit into a suitcase.



Nesting Dipoles John Wood G3EAY shows you how to make your own nest of dipole antennas. And what's more, they're portable.





Cut two lengths for each antenna, to the lengths shown in **Table 1**. Allow some extra wire in each element to fold back and secure, by soldering. I bored all the holes with the aid of a hot nail that I held in a pair of lock jaw pliers.

The 75Ω feeder may be almost any convenient length, although it should be as short as possible for maximum efficiency. The 1:1

balun at the junction of the coaxial cable and the 75 $\Omega$  feeder could be left out if you wanted to. If you do this however, the antenna may not perform as well as expected in some directions.

That's how I built the antenna I used so succesfully in Alicante and I have a log of contacts from all areas of the globe with whom I was able to have good two-way conversations. So it must have worked well! In fact, I worked WA6NHO who was the captain of a C150 Galaxy aircraft one hour into his homeward bound flight from a mission to Panama! Good DX PW

## Table 1: Element lengths

Band	Length
28MHz	1.84m
21MHz	3.25m
14MHz	4.84m

# RADIO DIARY

\*Practical Wireless and Short Wave Magazine in attendance.

\*March 12/13: The London Amateur Radio & Computer Show will be held at the Picketts Lock Centre, Picketts Lock Lane, Edmonton, London N9. Large trade presence, free parking, lectures and disabled facilities. Bring & Buy, special interest groups, talk-in on S22. (0923) 893929.

March 13: Wythall Radio Club will be holding their annual Radio Rally at Wythall Park, Silver Street, Wythall (near Birmingham on the A435, just 2 miles from Junction 3 on the M42). Doors open 10.30am to 4.00pm. There will be the usual traders in three halls and a marquee. Bar and refreshment facilities available and a Bring & Buy stall will be run by the club. Talk-in on S22. Admission only £1.00. Chris GOEYO on 021-430 7267.

\*March 20: Norbreck Amateur Radio, Computing & Electronics Exhibition, Norbreck Castle Hotel, Queens Promenade, Blackpool, Lancashire. Extended free car parking with free shuttle service, Novice licence details and demonstrations, Bring & Buy, competitions, refreshments, talk-in on S22. Doors open 11am (disabled entry with ramp from 10:45am) close 5pm. Admission £1.50, over-65s £1.00, under-14s free. Peter Denton G6CGF on 051-630 5790.

March 20: Tiverton South West Radio Club are holding their 1994 Mid Devon Rally at the Pannier Market, Tiverton. Doors open at 10am. Easy access, only minutes from junction 27 on the M5. Excellent free parking, two halls of trade stands, Bring & Buy stall and mobile snack bar. Further displays and full refreshment facilities in the club room bar which is open throughout the day. Talk-in on S22. G4TSW, Mid Devon Rally, PO Box 3, Tiverton, Devon.

March 27: Bournemouth Radio Society are holding their 7th Annual Sale at Kinson Community Centre, Pelhams Park, Milhams Road, Kinson, Bournemouth. Doors open at 10am. Talk-in from G1BRS on S22. Amateur Radio and Computer Traders, clubs and specialised groups. Admission £1 including free raffle ticket. Ian G2BDV QTHR on (0202) 886887.

March 27: Pontefract & DARS are holding their 14th Annual Components Fair & Spring Rally at the Carleton Community Centre, Carleton, Pontefract. Doors open at 11am, 10.30 for disabled. Bring & Buy, traders, bookstall, licensed bar and refreshments, Morse tests, tombola, traders, car boot spaces available, admission by prize programme, 3 prizes plus special draw for the ladies. GONDE. 0THR on (0977) 677006.

April 3: Launceston Amateur Radio Club will be holding its 8th amateur radio rally at Launceston College. Doors open at 10.30am, well known traders, ample parking, RSGB Morse tests on demand (bring two passport photographs). Roy GOIKC on (0409) 221624 or Rodney & Joy on (0566) 775167.

April 4: Centre of England Easter Radlo, Satellite, Computer & Elactronics Show is being held at the Sports Connexion Centre, Leamington Road, Ryton on Dunsmore, Coventry A45/A423. Doors open at 10.30am, admission £1.50, senior citizens, £1.00. Held in two large halls, over 80 traders, Bring & Buy, talk-in on S22, bar and hot food all day, ample patking. Frank Martin G4UMF on (0952) 558173.

April 16: The Spring All Micro Show: Radio Rally and Electronics Fair is being held at Bingley Hall, Staffordshire Showground, Weston Road, Stafford (A518 Stafford-Uttoxeter Road) AA signposted from Junction 14 on M6: Doors open 10am, adults £2 on day (advance tickets £1.50), children under 14 free. As usual we are supporting local charity stalls, free parking, licensed bar from 11am, refreshments, meals and a cafeterie. (0473) 272002 April 17: Bury Radio Society will be holding a rally at the Castle Leisure Centre, Bolton St. Bury. Doors open at 11am, 10.30am for disabled visitors. Bring & Buy, talk-in on S22, refreshments and bar available. Laurence on 061-762 9308 evenings.

April 17: The Cambridgeshire Repeater Rally Group will be held at the Philips Telecom - Catering Centre, St. Andrews Road, Chesterton, Cambridge. Doors open at 10.30am. There will be a Bring & Buy, trade stands and an auction. Darren Salter on (0223) 359885 extension 3265.

May 1: The BATC Rally, Sports Connextion, Coventry will be among the largest indoor radio events of 1994 - around 320 trading tables, flea market, outside TV displays etc. Mike Wooding G6IQM.

May 2: Dartmoor Radio Rally will be held at Yelverton Memorial Village Hall, Meavy Lane, Yelverton, Devon. Trade stands, Bring & Buy, refreshments etc. Parking, access for disabled, doors open 10.30, talk-in on S22. Ron on (0822) 852586.

May 2: Mid-Cheshire ARS Rally will be held at Civic Hall, Winsford, Cheshire. Doors open at 11am, (10.30am for disabled visitors). £1 entry and ample free car parking, full catering and bar plus Bring & Buy. Dave G4XUV on (0606) 77787.

May 8: Midland Amateur Radio Society/Drayton Mobile Radio Rally is being held at Drayton Manor Park, Tamworth, Staffs (A4091). Doors open at 10.30am, usual traders, flea market, car boot and club stands. Peter G6DRN on 021-443 1189.

May 8: The 10th Yeovil QRP Convention will be held at the Preston Centre, Yeovil, Somerset. Doors open 9am - 5pm, free car parking. Traders, QRP kits and components plus club Bring & Buy and QRP club stand. Natter area and refreshments. Peter G3CQR, QTHR on (0935) 813054.

May 22: The 37th Northern Mobile Rally will take place at the Flower Show Hall on the Great Yorkshire Show Ground, Harrogate, North Yorkshire. Mike GOMKK. (0423) 507653 evenings or GOMKK @ GB7CYM.

May 29: The 18th Annual East Suffolk Wireless Revival will be held at The Maidenhall Sports Centre, Stoke Park Drive, Ipswich, Suffolk. Attractions include vintage radio display, Novice stall, RAIBC, BYLARA, RAYNET, Non-radio stalls and refreshments. Talk-in on S22. Bob Baał on (0394) 271257.

May 29: The Plymouth Radio and Electronics Fair will be held at Plymstock Comprehensive School, Plymstock. Doors open 10.30am. Over 25 stalls selling electronic and computer and radio components, many second-hand bargains for the enthusiast. Free parking, Bring & Buy stand, club station on air, bookstall, hot and cold buffet and a grand raffle. Admission £1 on the door. (0752) 364152.

June 12: The Royal Navy Amateur Radio Society is holding its annual rally on the sports field HMS *Collingwoad*, Fareham, Hants between 10am and 5pm on Sunday. This site, with its easy road access and good car parking, is a splendid successor to the previous venue. Trade stands, Bring & Buy, flea market, local repeater and radio clubs and also a large arts and crafts exhibition. A full range of entertainment for all the family along with refreshments. Talk in on 144 and 432MHz to guide visitors from the nearby M27 (leave at junction 11 and follow the A27 towards Fareham). Clive Kidd G37TD on (0705) 3327621 daytime or (0329) 234143 evenings.

Wireless Magazine.

June 19: Denby Dale & DARS Annual Mobile Rally will be held at Shelley High School. Phil G4FSQ on (0484) 644827.

June 26: The 37th Longleat Amateur Radio Rally is being held at Longleat House, Warminster, Wiltshire. Shaun O'Sullivan G8VPG on (0272) 860422 (office hours) or (0225) 873098.

July 2/3: HAMfest-UK. A new event for Amateur radio, s.w.l. and computer enthusiasts will be held et The County Showground, Weston Road, Stafford off junction 14 M6. Large trade presence, free parking, lectures, Bring & Buy, special interest groups, Morse testing and flea market. (0923) 893929.

July 3: The 5th York Radio Rally will be held in the Tattersall Building, York Racecourse, Knavesmire, York. Doors open 10.30am, admission £1. Ample free parking, amateur radio, electronics and computers, arts and craft, Morse tests, licensed bar and cafe, talk-in on S22. Dave Moreland G7FGA an (0904) 790079.

July 9: The Cornish Radio Amateur Club are holding their annual rally at Penair School, Truro. Ted Kier G1DTS on (0872) 222605.

July 24: Colchester Radio Amateurs will be holding their 26th Radio & Computer Rally (including car boot sale) at St Helena School, Colchester. G3FIJ on (0206) 851189.

July 31: The Rugby Amateur Transmitting Society will be held at the BP Truckstop on the A5, 3 mlles east of Rugby and just 2.5 miles north-west from Junction 18 of the M1 motorway. Doors open at 10am, admission is £1 per car and facilities include a good cafeteria and toilets. Talk-in on S22 by GB6CBS. Peter on (0455) 552449.

August 14: The Derby and District Amateur Radio Society will be holding its annual radio rally at the usual venue, Littleover Community School, Pastures Hill, Littleover, Derby. The venue for the Rally is on the A5250, just north of its junction with the A38, on the southern outskirts of Derby. There will be the usual attractions, including the famous monster junk sale. Martin Shardlow G3S2J, QTHR on (0332), 556875 or packet G3S2J @ GB7LTN

August 21: The West Manchester Radio Clubs 'Red Rose Rally will be held at the usual venue of the Bolton Sports & Exhibition Centre, Silverwell St., Bolton (town centre). All the usual trade tands (over 75), societies, Bring & Buy etc. all at pavement level, with facilities for the disabled. Refreshments available all day plus bar. Doors open 10.30am for disabled, 11.00am for general public. Admission £1.00, children free. Dave G1100 on (0204) 24104 evenings only.

August 24: King's Lynn Amateur Radio Club are holding their 5th Great Eastern Rally at the Cattle Market, Hardwick Narrows, King's Lynn (off A10/A47 roundabout). Doors open at 10am (9.45am for disabled). Attractions include a spacious indoor area with major international exhibitors, outdoor car boot area, Bring & Buy, Talk-in on S22, easy access for disabled, all one level, free parking, refreshments available. Entry £1. GOBMS on (0553) 765614.

August 29: Scarborough Amateur Radio Rally will hold their radio electronics and computer rally at the Spa, South Foreshore, Scarborough. Doors open at 11 am. Many traders, Bring & Buy, refreshments and bar. Ross Neilson on (0723) 514767.

IF YOU'RE TRAVELLING LONG DISTANCES TO RALLIES. IT COULD BE WORTH 'PHONING THE CONTACT NUMBER TO CHECK ALL IS WELL, BEFORE SETTING OFF.

# **PW STOCKISTS**

Alyntronics 129 Chillingham Road Newcastle-Upon-Tyne NE6 5X1

Amdat 4 Northville Road Northville Bristol BS7 ORG

Amateur Electronics Holdings 45 Johnston Street Blackburn BB2 1EF

Amateur Radio Communications 38 Bridge Street Newton Le Willows Merseyside WA12 9BA Arrow Electronics Unit 17 6 Harmony Row Govan Cross Glasgow GH1 3BA

BBC Bush House World Service Shop The Strand London WC2 4PH

Bredhurst Electronics High Street Haywards Heath West Sussex RH17 6BH Cirkit Holdings Park Lane Broxbourne Herts EN10 7NQ

Electronics Equipment Bank 323 Mill Street Vienna VA 22180 USA

Haydon Communications 132 High Street Edgware Middlesex HA8 7El

Martin Lynch 140/42 Northfield Avenue Ealing London W13 95B PMR Industrial Estate Gwaelod-y-Garth Cardiff CF4 8JN

All the radio dealers listed here stock current copies of Practical

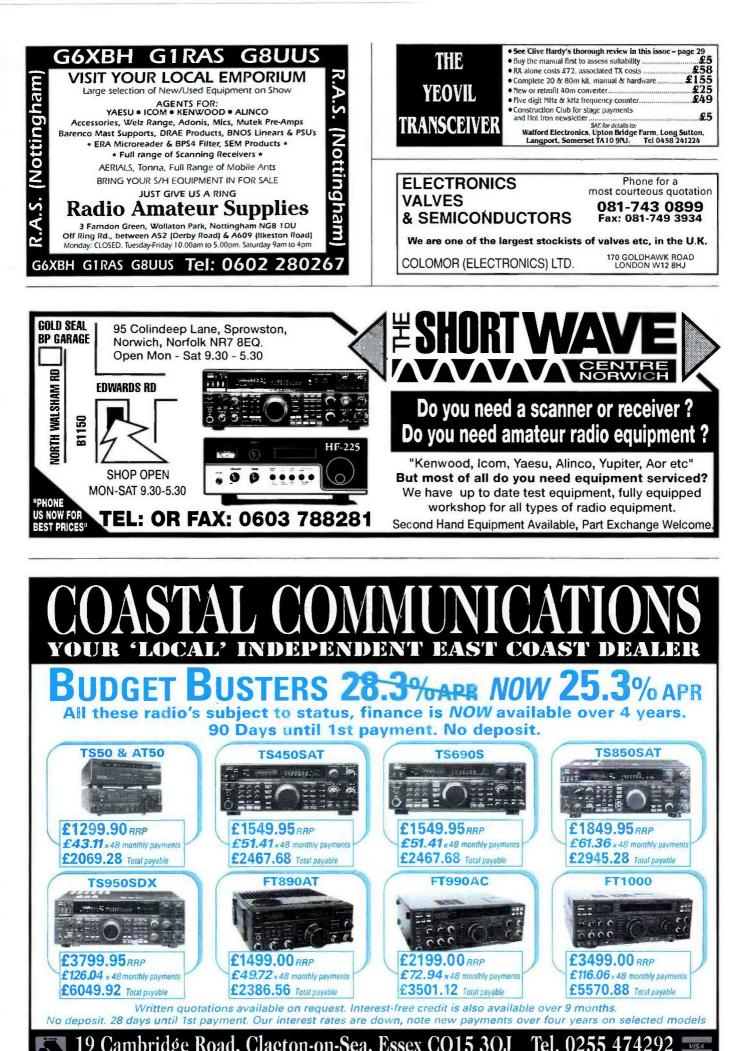
Radio Place 5675a Power Inn Road Sacremento CA95824 USA

Skywave Marine Slades Road St Austell Cornwall PL25 4HG

The Short Wave Centre 95 Colindeep Lane Sprowston Norwich NR7 8EQ J Townsend PO Box 415 Pierceton IN 46562 USA

Ward Electronics 422 Bromford Road Ward End Birmingham B8 2EX

Waters & Stanton 22 Main Road Hockley Essex SS5 4QS



19 Cambridge Road, Clacton-on-Sea, Essex CO15 3QJ Tel. 0255 474292

## SPECIAL The Yeovil 3.5 and 14MHz Clive Hardy G4SLU is a keen home-brewer and QRP enthusiast. Recently, Clive's had Transceiver the opportunity to build an interesting kit transceiver designed by G3PCI, the

've no doubt that regular PW readers will remember the single band Tiny TIM s.s.b. transceiver kit designed by Tim Walford **YEOVIL 20/80** G3PCJ. (It appeared in the July to October 1993 issues of PW). The Yeovil transceiver shares The Yeovil covers the whole of both the 3.5 and 14MHz amateur bands. It has a power output of 10 to 12W p.e.p. from a 13.8V d.c.

The receiver is a single conversion 9MHz i.f. superhet. It uses a six-pole 2.2kHz wide i.f. filter and a single free running v.f.o. covering 5 to 5.5MHz.

designer of the PW Tiny TIM.

several features with the Tiny TIM.

## Two Bands

supply.

Coverage of the two amateur bands is achieved by subtracting the v.f.o. frequency from the signal for 14MHz coverage and by adding it for 3.5MHz. Switching double tuned r.f. filters at the receiver input selects the wanted band and suppresses the unwanted band.

On transmit, s.s.b. generation is done by reversing the signal flow through the receiver filter blocks. In the receiver the signal switching is done by electronic transmission gates.

There's no i.f. amplification in the Yeovil as such. The NE612 mixers provide 15dB gain and an audio pre-amplifier helps lift the overall sensitivity.

The c.w. filtering is achieved by altering the pass-band of the audio pre-amplifier. For transmission, s.s.b. is applied to four stages of r.f. amplification at signal frequency.

There are two low level stages with i.c.s followed by a f.e.t. driver. The final power amplifier stage uses IRF510 m.o.s.f.e.t.s in a push-pull configuration.

The speech amplifier is a conventional low noise op-amp with a high input impedance to cater for most types of microphone. For c.w. transmission the carrier is generated by feeding a 720Hz tone from a free running oscillator into the speech amp.

## Two Boards

The Yeovil is built on two 160 by 100mm boards. The receiver can be built as a stand alone unit if required.

A 50-page construction manual has been produced by the designer. It contains circuit diagrams, building information and notes on



the theory as well as the construction notes for each section of the radio.

Advice, based on experience, is given on how to run the construction as a club project. The manual is essential reading for any wouldbe Yeovil constructor. The text is typewritten with some handwritten amendments and the schematics are hand-drawn.

Basically speaking there are four parts to the kit. These are the receiver, the transmitter, the hardware, and the construction manual.

Each element of the kit is available separately, the manual is free when you buy the complete kit. The hardware kit contains a piece of p.c.b. material for use as a front panel, plus a meter, knobs, and various switches.

You can of course put the transceiver into a box. This is what I have done with the Yeovil 1 built.

The three major parts of the kit are supplied in clear polythene bags with a list of contents. All the components for each part are in the one bag, so you have to be able to identify them from their markings.

The p.c.b.s are double sided and pre-drilled. The variations in the depth of the counter sinking on the p.c.b.s indicated that it had been done by hand. Undrilled boards are available from G3PCJ if requested.

So, I ordered the parts I needed for the external casing (so they would be waiting when I was ready for them) and then set about the construction. I built the receiver first and I'm pretty sure most other builders will do the same.

## **Guide Schematics**

To guide you as to the positioning of parts on the boards, the manual has three schematics of the component layout. One is a simple block

The Yeovil kit transceiver as **built by Clive** Hardy G4SLU.

Kit

diagram, the others show individual components with either their values or part numbers. Another lists all the receiver components by part number and value in the suggested order of construction.

Essential items of test equipment when building the receiver are a multimeter and a 13.8V d.c. supply. A frequency counter to check the operation of the v.f.o. and a crystal oscillator are also useful.

There are 11 sections of the receiver out into three blocks. The first block consists of a voltage regulator, audio output, c.w. filter relay, audio pre-amplifier, and automatic gain control (a.g.c.).

The first block alone took several hours to build. Selecting the location of some components reminded me of a PW 'Spot The Difference' competition. You know they're in the picture somewhere, but can you find them! However, as the board filled up the number of spaces decreased and the problem diminished.

I found that one or two of the holes hadn't been drilled right through the board. I also discovered some of the countersinks were a little too shallow. Both problems were solved with hand twisted drill bits

There are a number of test points on the board with no means of accessing them from the top side. To help, I fitted Veropins in the ready-drilled holes.

Fortunately, at the end of each stage everything worked correctly. Various leads were temporarily connected just for the test procedures as I worked through the assembly.

## **Box And Fittings**

The next task was to prepare the box and fittings. I used a S2:42 box from Maplin which is 200mm wide, 250mm deep, and 75mm



Almost 16000 customers tell me we're getting it right. Not only offering a "super deal", but after-care in the unlikely event of something going wrong. The continuing silly prices offered by various so called competitors may attract your eye - we all like a bargain, but can you really afford to buy that new rig from anyone who just cannot afford to plough profit back into long-term customer care and a highly developed personal service! If you think you can take that risk, then do so, in the mean time we will carry on offering the "BEST PACKAGE DEAL" and our renowned "price promise". Speak to any of my sales team, (including me), and ask our advice on what we would recommend for your individual requirements. You'll be surprised at the response, you won't be sold anything until we're confident youv'e made the right choice and will be happy with your purchase, (if you're not, we will gladly change it). Then ... we'll quote you the best price! 73 Martin G4HKS



## Yaesu Musen a compact. H E station with

## FT1000

Awarded the best of everything, the Yaesu FT1000 is their flagship, why not make it yours too? I know it retails at three & a half grand, but I can do wonders to the price and give you options on paying the balance. If you want to make a serious investment on the very best transceiver in the world, then come and see mel

## FT990

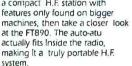
If you don't feel the necessity on having the FT1000, then why not

choose the FT9907 It's built along side it's bia brother

and still offers most of the main features - including "digital" filtering that no other radio has! The price has already been slashed by Yaesu U.K. and I'm offering even better tempters to relleve you of your cashl

## FT890

The worlds smallest 100w H.F. transceiver with auto-atu", is true, [the TS-50S has a tuner the same size as the radioj, but if you want



## **FT840**

HE

Launched at the Leicester show last year. this NEW



receivers available on the market and offers stunning performance. The RadCom team loved it and so do I - you can have one from only £13.50 a week!

## **FRG100**

Now the price is back to what it was twelve months ago, this excellent



moneyll

winner. Yaesu have improved the AM filtering and for the price of a dual-band handle you can have one today!

here and I'm ready to take your

For those of you that like things a

operation but don't want to lose

the bigger radio features, try the TS450 or TS690 for size. You can

specify auto ATU with either, (Yes

the TS690 will give you 100w on H.F. 50w on 6 metres & contain

an auto atul) and the price won't

possess a multimode receiver with

general coverage and Is just about the most amazing piece of

Don't continue being a mushroom

sitting in the dark, ask about one

kit I've ever seen out of Japan.

TS450/690S

bust the bank.

today

little more compact in H.F.

# frio-Kenwood

## TS950SDX

The only H.F. base station to feature



all mode, general coverage, dual receive and lots more. If you listen to 14.295 and hear Eddy, GOBBD, he'll tell you how good it is. You will be able to HEAR how good it is on transmit yourself!

## **TS850S**

obviously

appreciate

machine

the

Recently reviewed in PW, the TS850 set the standard for sub E2K radio's and judging by how many we get through every month, you



as well Rather like a popular car, you either know someone with one, had one and wish you never sold it, or haven't yet got round to investing in the best HF base station since Trio launched their TS530 all those years ago. I'm

## FT736R

The only VHF/UHF base station to offer EVERYTHING in one box, the FT736R has proved to be the DX'ers choice for 2/6/70 or 23cm. Yaesu tell me they have a permanent waiting list for this one, despite it being several years old. For complete flexibility on all the upper bands, including a built in PSU, full satellite operation and much more, if you want one today, give me a calll

## FT260R mk11

Once again, Yaesu have the market to themselves, the FT290/690/790R series are the only multimodes operating on 2, 6 or 70cm offering full portability if required. Clip on the optional linear amplifier and you turn it into a full blown base/mobile installation!

## FT5200

The only DualBand mobile 2/70 FM tran-sceiver with a "quick release" front panel, the new LOWER

price for this model makes it a

duplex optional CTCSS and remote cable kit make this the most versatile of all the "funny mode" talk boxes!

## FT2200/7200

The latest in a long line of FM transceivers, these two are the most compact and easy to use yet. A full 35 watts on seventy, or 50 watts on two, these two new "super models" are the ones to go for

## **FT530R**

Think you've seen a good deal elsewhere? Think again! When Yaesu introduced their new DualBand handie to replace the FT470R, customers couldn't believe the build quality and features contained in such a neat package. No, it's not the smallest, but then unless you're a ballerina with dainty little fingers, who cares? Unlike all the competitors, the FT530R has

10w 23cm module and have a triple band base all in one box! I used one at home for a while. until Chris, G1FMH sold my own machine to a customer.

## TM241E/441E

Simple to use high power 2 or 70 FM mobiles. No more to say. We love 'em. Get your money out and lets haggle.

## **TH78E**

The TH78E still has the most features per pound offered on a dual bander. It's the smallest shape with the most buttons on it. I haven't counted them all, but the first person who does and tells me face to face, gets a free case for it worth £16!

## TH22/42E

The latest in slim-line single band FM handies. If you're fed up with the bits you'll never use, but Just want a good 2 or 70 radio then look no further. They are sensibly priced tool

CTCSS fitted and comes supplied with NiCads & Charger. The price? You won't believe it!

## FT11R/41R

Mr Jan Hasegawa, the Yaesu President, on a

recent visit to my new super store in London.

know you probably think the Japanese have gone bonkers building VHF portables, but you've just got to see what Yaesu have done with these two. No larger than a packet of cigarettes, the NEW FTI1/4 IR handles are fullfeature machines with all the "trick" facilities built in. The volume & squeich are controlled by up & down buttons, leaving the top panels with only one knob - the channel change



knob. See one todayi

## STOP PRESS... Kenwood announce new range of Amateur Radio **Products!**

## TR-255E/455E

The latest all-mode 2m or 70cm transceiver, with femote head! 35W output, separate packet input. At last, you cannow run SSB mobile!

## TR-215E/415E

The new pair of high power 35W/50W mobiles with separate 9600Baud packet inputs. Featuring "listen on opposite band" i.e., the 2m version allows reception on 70cm, plus extended coverage, with air-band.

## **TS-60S**

Identical to the TS-50S HF version, this new baby offers 100W all-mode on 6m. Ideal for the shack or

Call 081 566 1120 NOW for full details or colour brochure.

## **R5000** Still the favourite shortwave

mustl Full

receiver and built to Kenwood's high quality of construction. You can add an internal VHF option to cover 108-

## 174 MHz for a minimal cost and additional filters throughout the modes

## TR751E/851E

Take it from me, these two 25 watt multimodes for 2 & 70 are still unmatched by any other manufacture. No frills no gimmicks, just good RF performance. (they must be, "muTek" hasn't touched them since they were introduced!). These two winners continue to sell despite any recession.

## **TS790E**

For those of you that like TS850 style looks but want it on VHF. then take a look at the new TS790E. Comes fitted with 45 watts on 2 & 70, you can add a

**TS5**0S Apparently there are people out there that still think the ever so small T\$50\$ is an April Fools ploy from last year! To put the record straight, the radio really is the size of a 2m multimode, does produce a clean 100w output, does



## ICOM THE NEW ICOM IC-736 100 watts on HF + 100 watts on SIX!

The IC-736 is a worlds first all mode all band 100w transceiver including the brilliant SIX METRE BAND. No other manufacturer has given you so much in one package. Based on the already best selling IC-737 introduced last year, just look at the additional features:

- \* 100 watts from 160m 6m
- inclusive YES! 100 watts on Six!
- \* Built in Mains PSU \* Dual Antenna port
- Dual Antenna ports Now with R.F Gain control ×
- \* Dual display
- See & check second VFO Instantly

\* Mid-size package

No other radio offers you so much - for so less. Have Icom got it right? I should say so! Call now for the best advice and price!

## **Icom IC737**

If you're not enthused about the NEW IC736, or simply don't want 6M or possibly a power supply, then take a special look at the IC737. It's been a favourite of mine since it's introduction last year. Voted one of Peter Hart's favourite rigs, his comment "amongst the best receivers l've ever tested" is absolutely true. They're in stock at a special price to suit you.

## Icom IC728/9

Sub £1K will bring you a neat 100w HF station called an IC728. If you want 6m then add £300 or so pounds and buy the fabulous IC729 Both have digital synthesisers giving unparalleled "smoothness" and real VFO like tuning.



# Alinco

Alinco DJ580

Now the "classle" amongst the Dual Banders, there are probably more of these sold in the U.K. than any other Handie. Try one for size.

## Alinco DJ180/480

Probably the strongest and most versatile 2 or 70 handle available. One of the few to come with a proper "stand-in" charger at the all in price

# Yupiteru

## **MVT7100**

An all mode all band, (150KHz-1.3GHz) receiver, that you can hold in your hand? If you turned up with one of these 10 years ago, you would have probably been classed an Allen. There's a Joke there somewhere but my brain is running a bit slow. Something to do with my mates in the Midland's perhaps? If you haven't played with an MVT7100. by now, then you're probably still watching a black & white T.V., whilst operating the 80m net on Wednesday

## AOR NEW AR3030 The AR3030, is the very



Instance of the second range (50KHz-30MHz) in uncompromised. We should have stocks by March, so get your order in now!

## **AR1500EX**

We have literally sold hundreds of these little pocket scanners. All mode and general coverage right up to 1300MHz, the little AR1500EX is a delight to use.

## AR3000A

For those of you that take fistening seriously, you cannot overlook the amazing AR3000A. Covering 150KHz to 2GHz, the utilimate in affordable wide band receivers has never been so desirable. For computer buffs, there is an RS232 port fitted as standard and there is "off the shelf" software to get you on your way

AA&A 'CAPCO LOOPS' Whether you're using a FT747 or a top flight FT1000, If the space is limited, try the new range of CAPCO LOOPS for yourself.

Magnetic Loops	
AMA-3 200W 13.9 - 30 Mhz	
AMA-4 100W 1.8 - 4.2Mhz	I U I
AMA-5 150W 3.5 - 11Mhz	
AMA-6 150W 6.9 - 24Mhz	De
[£20 Carriage on these items]	9
Antenna Tuning Units	

ratio's.

## VARGARDA ANTENNAS

Recently appointed the only London retailer for theis excellent range of Sweedish antennas, the full Vargarda range is now aailable from stock. In addition to the antenna range, the range of stacking kits can be obtained. Call for free catalogue.

5	ele	6m Deam	
Э	ele	2m beam	
6	ele	2m beam	£47.00
9	eie	2m beam	
6	ele	70cm beam	£39.00
13	ele	70cm beam	£54.10
19	ele	70cm beam	£76.00

## PACKET & DECODERS

Moving to a larger premises has also enabled us to show off our massive range of new & used datacomms equipment.

Here is just some of the range stocked	1:
AEA PK-900	
AEA PK-232MBX	£385.00
AEA PK-88	£169.95
Tiny 2 TNC	E139.00
KAM	PHONE!!
KPC-3	£139.00
MFJ 1278	£339.95
Universal M400	£399.95
M900	£529.00
M1200	£399.95
M8000	£1279.00
Momentum MCL 1200	£229.00
ERA Microreader	£189.00

And Here's The Proof.

"Advice given was excellent the delivery as promised. All this in Christmas week! -Wonderful!"

"The best advice was pushing me on to the FT990 - it's a cracker - many thanks and it works like a dream come true."

"The standard of service on the repairs was excellent and I will use your company again."

"Helpful, polite and efficient, I am very satisfied with your service."

"Very pleasant and happy atmosphere + helpful. Not found very often nowadays."

"Good attentive service and quick despatch, was received 10.30 next morning."

"I've been SWLing for 39 vears and never have I had better service from Chris Taylor in all those years, I will be back."

"Of my many world wide QSOs - the name "Martin. Lynch" crops up many times, with nothing but highest praise."

"All equipment supplied is of excellent quality and value. I look forward to continued good relationship."

This is just a small selection of authentic comments from my satisfied and loyal customers.

## MARTIN LYNCH G4HKS

THE AMATEUR RADIO EXCHANGE CENTRE

140-142 NORTHFIELD AVENUE, EALING, LONDON W13 95B


## Telephone: 081 566 1120 Fax: 081 566 1207



## **MFJ PRODUCTS** Here are just a few examples of their unbeatable range: 9.00

MFJ-249 Digital SWR Analyser	£229.00
MFJ-1786 Super Mag. Loop	£299.00
MFJ-949E Antenna Tuner with load	£169.00
MFJ-948 Antenna Tuner	£149.00
MFJ-1278BX All mode Packet Controller	£339.95

TSM-1607 2m/70cm/23cms 2.8/6.0/8.4dbi



1.89m long

0.44m long

0.80m long

0.77m long

1.50m long

0.78m long

2.87m long

4.50m long

1.15m long

1.79m long

2.15m long

£39.95

£21.95

£29.95

£29.95

£44.95

£49.95

£44.95

£69.95

£49.95

£69.95

£69.95

IC275H/475H

compare.

Still the trend setters amongst the "BIG BOYS" on VHF, 100w on either

2m or 70cm is the way to go. When I first took the pair home I thought there was something wrong with the receivers - they're that quiet!

Throw out your old FT225RD, even with muTek, believe me, it doesn't



**ANTENNAS** 

**MOBILE RANGE** 

TSM-1005 2m 7/8th

TSM-1320 2m/70cms

TSM-1310 2m/70cms

TSM-1326 2m/70cms

TSM-1332 2m/70cms

**BASE RANGE** TSB-3002 2m (2 section)

TSB-3003 2m (3 section)

TSB-3303 2m/70cms

TSB-3302 2m/70cms

TSB-3304 2m/70cms

The new exclusive range of MyDEL VHF/UHF antennas are now available from stock. Costing some 20% less than other well known brands, compare the quality and prices yourself!

5.2dbi

2.1/3.8dbi

2.1/5.0dbi

2.1/5.0dbi

4.5/7.2dbi

6.5dbi

7.8dbi

3.0/6.0dbi

4 5/7 2dbi

6.0/8.4dbi




Fig. 1: An inside view of the completed Yeovil 3.5 and 14MHz s.s.b./c.w. transceiver built by G4SLU from the kit designed and supplied by Tim Walford G3PCJ.

high, giving a reasonable clearance around the boards.

Both boards and an internal front panel are mounted on two 218mm threaded rails fitted to the base of the box. The boards are attached to the rails on stand-offs with the rails being held in place by screws through the base of the box. Both boards were fitted to the rails at this stage.

The boards are fitted to the rails because several of the transmitter sections need to be linked to parts of the receiver board for proper testing to be done during the building. This is a lot easier with boards fixed in place.

A counter-sunk screw through the front panel and hidden by the main tuning knob, holds the inner front panel in place. The fixing nuts for the potentiometers and switches are soldered to the rear of the inner front panel.

The potentiometers and switches are secured in position with a locking nuts. I used a bracket from a scrap CB radio to hold the meter in place.

When wiring the front panel connections to the receiver board I discovered there were no Smeter connections. For some reason the half dozen components in that circuit are on the transmit board.

## **Receiver Board**

I then started the receiver board and this took me several hours. When finished, with an antenna connected signals could be heard, and it seemed quite easy to tune the front end from off-air signals.

Slight improvements were obtained by using my main transceiver transmitting into a dummy load as a signal generator. The receiver a.g.c. worked, as did the a.g.c. defeat.

In the Yeovil transceiver, there's considerable damping in the S-meter operation. The damping provides very steady meter readings.

Coverage of the v.f.o. was easily adjusted, however when switching the r.i.t. on, all signals were lost. Switching the Yeovil off and back on with the r.i.t. switched on brought back the signals. I decided the problem with the r.i.t. was switching spikes causing erroneous operation of one or more gates of the 4066 i.c.s. A 10nF capacitor across the r.i.t. switch contacts cured that problem.

Other 100nF capacitors were also fitted across the supply rails of the 4066s close to the i.c.s. I also fitted 10nF capacitors across the other front panel switch contacts, except the s.s.b./c.w. switch, as capacitors fitted there would affect its operation.

## Audio Output

I think that the audio output from the Yeovil could be a little greater. I often had the volume set at maximum and weak stations were difficult to hear.

In theory the gain of the audio amplifier can be altered by changing the feedback resistor R116. My efforts to increase the gain of the audio amplifier by changing the feedback resistor caused it to 'take off'.

l eventually altered R116 from  $1k\Omega$  to  $560\Omega$ , so doubling the gain. To keep everything under control I also fitted a  $120k\Omega$  resistor between the wiper of the a.f. gain control and ground.

With hindsight, I would advise leaving the circuit as originally designed and using the best quality loudspeaker available. I fitted a very small 500mW internal speaker. Its performance is adequate when the ambient noise level is low.

By the way, there aren't any protection diodes to guard against reverse polarity connection. When I made my mistake, everything survived except the two audio i.c.s. However with the i.c.s replaced the receiver seemed to be performing as before, so I set about building the transmitter.

## The Transmitter

Before starting to build the transmitter in earnest, I wound the four inductors for the output filters and the two ferrite transformers. The single windings of the inductors are on T50-2 toroids and are quite straightforward.

The two transformers wound on FT50-61 toroids require double windings, and one transformer is wound on two toroids. Winding that transformer is a test of patience and skill.

The windings, 20 turns in total, almost fill the cores. I found it impossible to neatly wind the primary next to the secondary as I couldn't tell which winding was which in the middle of the cores. The solution is to use different coloured wire for each of the two windings.

After winding the coils, I built the rest of the transmitter in the recommended sequence. There are 11 sections of the transmitter divided between two blocks.

The first transmitter block consists of the changeover controls, changeover relays and tone oscillator. There's also the sidetone, speech amplifier and the meter drive fitted earlier.

The second block consists of the matching bridge, low pass filters, preamplifiers, driver, and power amplifier. In total, nearly seven hours were spent building the transmitter board.

As with the receiver, all the stages of the transmitter produced the right results when tested. Apart from winding the transformers, one other difficulty was encountered.

The f.e.t.s in the meter drive and sidetone gate were shown back-to-front on the schematic diagram supplied with my kit. Although in practice it doesn't really matter, as the gate is on the centre pin.

The manual states that bad wiring layout of the transmitter could cause feedback problems. If this occurs, the suggested cure is a liberal sprinkling of 10nF capacitors across the points where wires attach to the boards.

Whether it has something to do with the wiring layout or not I don't know, but on 14MHz with the a.f. gain set at maximum a gremlin appeared. I found that transmitted audio could be heard quite loudly from the loudspeaker and the side tone was much louder. I soon found that backing off the audio gain a little was the answer, and I was ready to start setting up.

## Setting Up

Setting up requires a multimeter able to measure around 3A, a  $50\Omega$  dummy load, and an r.f. power measuring device. A non-metallic trim tool is also required.

I used an OA90 diode to rectify the r.f. across the dummy load and a multimeter set on the 25V d.c. range to measure the voltage.

Because the transmitted signals pass through the receiver front end, it's necessary to tune those circuits for maximum output. This has the effect of tuning the receiver for maximum sensitivity and produced an improvement over my earlier tuning efforts.

The resultant tuning is fairly sharp with power and sensitivity dropping slightly at the band edges. Optimum performance could be centred on a favoured part of each band.

Aligning the transmitter went more or less according to plan. Matching the output levels on both bands involves some careful adjustment of a potentiometer and variable capacitor.

There's provision in the design of the Yeovil for a front panel drive control. This allows the user to set the power output to whatever level is required. Setting the power levels as close as possible on both bands resulted in the Yeovil easily producing the expected 10W p.e.p.

When aligning the transmitter, I found the switching transient problem appeared again and caused some frustration as the tune switch was the main offender. On transmit the fault prevented any r.f. reaching the antenna.

The switching problem was finally eliminated by fitting a 1N1418 diode across the coil of the relay RL401, operated by the **Tune** switch, to reduce the back e.m.f. from the relay coil.

The tune function on the Yeovil switches in a Wheatstone bridge. This allows only around 25% of the r.f. power to reach the antenna.

The actual power level reaching the antenna is dependent on the impedance it presents. But the Wheatstone bridge has the advantage of always presenting a reasonable load to the output devices whatever the match of the antenna.

When the meter reading is at a minimum, the antenna system is matched to the transmitter. When transmitting normally the meter gives an indication of r.f. output. So, after tuning up, I was then ready to go on air.

As always, the first contact was prearranged, with critical reports being requested. Pat G3WLK, provided that first contact on 3.5MHz.

Pat reported the audio quality from the Yeovil to be very good. Similar reports came from John GOSKR, who joined the QSO. A standard low impedance microphone from my Trio TS-120V was used.

As the TS-120V microphone was already fitted with a four pin plug, the equivalent socket was fitted to the Yeovil, rather than the 5 pin DIN socket supplied.

## The Front Plate

To finish off the Yeovil's box, I drew the front plate using a computer and printed it onto coloured paper. The paper was then stuck to card using artwork spray and the front coated with clear sticky-backed plastics.

The holes on the front plate were then cut with a sharp craft knife. Finally, the plate was fixed in place with artwork spray.

The internal loudspeaker was fixed to a board attached to the inner rear panel. The sound is radiated via the ventilation holes.

Lacing cord holds the wiring in place. On the front panel are the three tuning controls and a.f. gain control, plus switches for mode, band, r.i.t., and tune.

Also on the front panel is the main d.c. power switch, the microphone, key, and external loudspeaker sockets, and the meter. The fine tune makes tuning in s.s.b. signals much easier.

On the rear panel is the d.c. power socket, fuse, and antenna socket. I used a BNC socket because I think it's tidier and easier to use than an SO239 type. It's also easier to make a tidy job of fitting the plugs to the coaxial cable.

## Stability Excellent

Using the radio it is apparent that the stability of the v.f.o. is excellent. With an external loudspeaker the audio quality from received signals is good and sensitivity is more than sufficient for a low power radio. Strong signal




Fig. 2: Side view of the completed Yeovil transceiver kit, producing a professional-looking unit.

handling is also good.

As the Yeovil is supplied as an unboxed kit, the final finish of the radio requires some thought from the constructor. With this in mind, there are a couple of suggestions for the front panel layout in the manual.

Being inclined to the construction rather than the operating side of amateur radio, I enjoyed building the Yeovil transceiver. It's ideal as the club project it was designed for, where help is at hand, or for constructors with the ability to work around the occasional lack of information.

I think that screen printed p.c.b.s would be very helpful with the Yeovil kit. And I also think the manual needs clearer instructions in places.

## Summing Up

In summing up, I think that the Yeovil project provides the builder with a good transceiver.

## Tim Walford G3PCJ comments on G4SLU's review:

But I feel the kit needs a little more development.

Other than in the area of the final audio stage, the Yeovil performs well and it's straightforward to operate, but not quite so easy to build. However, despite my criticisms, during the weeks of using the Yeovil I developed a liking for the transceiver.

During the last two months of 1993 I managed a respectable number of entries in my log book on both bands using the Yeovil, all on s.s.b. And I'm sure anyone who builds one, will have plenty of fun with their Yeovil.

My thanks for the opportunity to build the kit go to Tim Walford G3PCJ of Walford Electronics at Upton Bridge Farm, Long Sutton, Langport, Somerset TA10 9NJ. Tel/FAX: (0458) 241224, who can supply the Yeovil kit for £150 including P&P (further details direct from G3PCJ). PW

" I welcome and would like to thank *PW* for the opportunity to comment on the experiences of Clive Hardy in building the Yeovil. Although I have not seen it myself, I understand he has made a very fine rig. I appreciate his comments about the manual and would add that when it was written nearly two years ago, I couldn't justify a computer! He is the first person to pick up the error in the parts layout diagram concerning the orientation of f.e.t.s, despite over 50 of these kits having gone out all over the world. A thorough reviewer! As luck would have it, these f.e.t.s. are symmetrical electrically.

Specifically because the project is rather more advanced, the whole of the instructions are available to prospective builders for £5, so they can see what is involved.

I suspect that most of the electrical difficulties that he experienced, stemmed from his mechanical layout and the use of a small loudspeaker, inevitably they produce less sound for a given input hence his need for increased electrical output. In any rig, particularly a multi-band transceiver, ground loops can be troublesome and the manual does emphasise the importance of good electrical layout.

His suggestion of screen printing to ease finding the holes for parts was thought about carefully and discarded since it does add materially to costs. An important point in all my designs is to get the monetary value into the electronics and not spend customers' hard earned money on things they can do themselves with a little patience. This is why the rig is available in a least cost open style of construction for a price of £155 post paid complete with all the essential hardware required. I don't think that there are any other dual band s.s.b./c.w. rigs with all the features mentioned at anywhere near that price, or which can have 7MHz and a digital readout for a small amount extra. Tim Walford G3PCJ.

## REVIEW

# The W9GR DSP Audio Filter

Keen contest operator Ed Taylor G3SQX takes a look at an audio filter, which could be a most useful accessory on the crowded amateur bands.

B offins have worked out a new way to achieve filtering in radio equipment using digital techniques. Based on sampling principles similar to those used in compact disks, digital filters can achieve results impossible with conventional components.

Recently, *PW* provided me with the chance to try one of the new digital filter units available from the USA. So, as keen as ever, I got busy and put it through its paces.

The theory behind Digital Signal Processing (d.s.p.) has existed for years. But practical uses are quite new.

With d.s.p., a signal is converted into a stream of bits resembling those inside a computer. These are then modified mathematically, creating an 'improved' version of the original speech or Morse signals.

Recently, d.s.p. chips have recently become fast enough to make input and output appear simultaneous. The transformed digital signal is reconverted to analogue form. In brief, this is the principle of the W9GR d.s.p. filter.

## **Compact Case**

The W9GR filter is not very large. It comes in a nice looking compact case, together with a small explanatory booklet.

Setting-up and operation are straightforward, requiring a 12V supply. In operation, the filter is interposed between the extension speaker output and loudspeaker (or headphones).

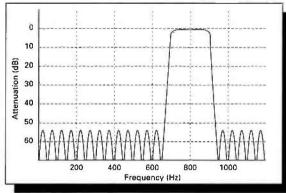
There are eleven filtering options, and these are selected by a front panel knob. They include: four s.s.b., four c.w., plus h.f. packet, RTTY and slow-scan TV. For this review, I assessed the W9GR filter on c.w. and s.s.b.

The s.s.b. selections on the W9GR filter comprises of two main categories. These are 'denoising' and notch.

A 'de-noiser' compares audio from one instant to the next. If there is correlation (repetitiveness) the signal is assumed to be speech. Otherwise, it's considered as noise, and eliminated.

The Optimised De-noiser brings a noisy

## Fig.1: In effect the W9GR unit is a comb filter. Three of the c.w. bandwidths options are centred on 800Hz (see text).



signal into audibility, increasing intelligibility. Although some distortion is introduced, an unreadable station can be raised above the noise level, a worthwhile achievement.

The Automatic Notch Filter eliminates highly correlated signals (such as heterodynes), and allows speech (which changes quite rapidly) to pass through. This option removes several heterodynes simultaneously (quite a boon) and operates instantaneously, with no noticeable effect on wanted signals.

The two options I've just mentioned, work well. Although I think that the advertised claim that the filter "can make an s.s.b. signal with band noise sound just like a local f.m. signal" is an exaggeration!

The Weak Signal Notch Filter, handling low level heterodynes, and the Combination Denoiser and Notch Filter were not as helpful as the booklet suggests.

Overall, the s.s.b. filters were useful, although the rather harsh audio resembled processed speech. There was also background white noise (similar to that heard when tuning f.m. without squelch) reducing when a signal appeared. I operated the filter only when needed, rather than leaving it continuously in circuit.

## **Bandpass Filtering**

The four c.w. options on the W9GR provide bandpass filtering. Three are centred on 800Hz, with bandwidths of 200, 100 and 30Hz. The other is at 400Hz, 100Hz bandwidth.option.

I found it was difficult getting used to the c.w. option filters. The quantisation noise was quite high, although it reduced when stations were tuned. Signal strengths were masked, everything apparently emerging from the noise.

The filter produced a low volume whining, which eventually became annoying. However, that being said, the selectivity is remarkable.

The 30Hz position separates stations which seem to be on the same frequency, with little ringing. In contrast to conventional filters, strong,

out-of-bandwidth signals are eliminated, which can be disconcerting!

Transmit sidetone (when



monitored through the filter) may become inaudible if outside the passband - a difficult problem to solve. Users would perhaps become accustomed to operating the filter only in difficult conditions, as with the s.s.b. options.

## **Controlled From Filter**

Audio volume is controlled from the filter. The radio's output is adjusted to keep the l.e.d. bars (input level) lit to specified levels.

On bands with varying signals, keeping to the specified levels requires frequent adjustment. Maybe the input in a future version could be stabilised with a VOGAD automatic level control?

When switching options, the filter sometimes cycled through programs without locking on. This might happen for several minutes and I could only resolve it by selecting another option, then switching back.

With audio filters, strong signals can 'take over' the a.g.c., reducing the receiver's gain. Although the filter may eliminate these signals, the de-sensitising could make wanted stations inaudible.

## Summing Up

In summing up my opinion, I thought the filter was useful. It has good features, and one or two surprises.

Many amateurs could not justify buying a W9GR filter, which involves parting with a large chunk of cash. It faces competition from other highly-specified d.s.p. filters (plus some excellent conventional filters).

I think that buyers will mainly be dedicated DXers. They'll be wanting to extract the last decibel from a band, using the filter when necessary. Finally, I must thank KN4QS, G3RCQ, G4TKH and G3VBL, whose comments were useful in my evaluation.

My thanks also go to Waters and Stanton Electronics of 22 Main Road, Hockley, Essex SS5 4QS. Tel: (0702) 206835/204965, FAX: (0702) 205843, who can supply the W9GR Filter for £299.95, plus £4.50 P&P. PW

<b>Manufacturer's Specif</b>	fication
SSB Filters:	Optimised denoiser
	Optimised automatic notch
	Weak signal notch
	Combination denoiser and notch
CW Filters:	Centre 800Hz - bandwidths 200Hz
	100Hz 30Hz
	Centre 400Hz - bandwidth 100Hz
Other filters:	HF packet; RTTY; SSTV
Notch and out-of-band rejection:	> 40 dB Passband ripple: < 3 dB
Power requirement:	nominal 12v, at 250 mA
Audio output	2 watts (into 8 ohms)
Size:	40 mm x 140 mm x 165 mm Weight: 580 gm



r <del></del>						_	_		
	DISTR	AND SE			ONIC VAL	VES I.C.S CRO	08 2QP	RST FAX 1 684 3056	
AZ31 CL33 DY86/7 E68CC Muil E180F E810F EABC80 E891	E p EL95 4.00 EL360 8.00 EL309 1.50 EM34 8.50 EM81 4.50 EM84 25.00 EM87 1.95 EN91 Mult 1.50 EY56	2.00 18.50 10.00 12.00 4.00 4.00 4.00 7.50 3.50 1.75	QQV06-40A Mull QV03-12	25.00	68A7 68E6 68H6 68J6 6806 6807 6887 6887 6887 6887 6857 68857 68857 68857	5.00 1.60 2.50 2.25 2.00 3.50 6.00 4.00 6.00 4.50	6SK7 6SL7GT 6SN7GT 6SS7 6U8A 6V6GT 6X4 6X5GT 12AT7 12AU7	3.00 4.50 4.50 3.00 1.50 4.25 3.00 2.50 2.50 2.25 2.25	SOLE U.K. IMPORTER FOR VARGARDA HIGH PERFORMANCE – HIGH QUALITY VHF/UHF ANTENNAE
EBF89 EBL31 1 ECC33 ECC35 ECC81 ECC82 ECC83 ECC85 ECC85 ECC85 ECC85 ECC91 ECC90 ECC90 ECC90 ECC90 ECC90 ECC90	1.50 EY86 11.50 EY86 12.50 EZ80 7.50 EZ81 2.25 GZ32 MuB 2.25 GZ33 3.00 GZ34 GE 3.50 GZ37 6.00 KT61 2.00 KT66 1.50 KT68 3.50 N78 3.50 N42	1.75 1.75 1.50 3.00 8.50 4.50 4.50 10.00 12.50 15.00 9.00 2.70	UBF89 UCH42 UCH81 UCL82 UCL83 UL89 UL41 UH84 UY41 UY41 UY45 VR105/30 VR150/30	1.50 4.00 2.50 3.00 3.00 12.00 2.00 4.00 2.25	6BW7 6BZ6 6C4 6C6 6C86A 6CD6GA 6CL6 6CG7 6CHK 6CW4 5D6 6CW4 5D6 6DQ56B	4.80 1.50 2.50 1.95 5.00 3.00 5.00 6.00 8.00 5.00 17.50 12.50	12AX7 12AX7 GE. 12BX7A GE. 12BE6 12BE7A GE 12BY7A GE 12BY7A GE 12E1 12HG7 12GN 30FL1/2 30FL1/2 30P19 300B(PR) 572B 805	3.00 7.00 2.50 2.50 6.50 7.00 20.00	AVAILABLE NOW AT THESE RADIO OUTLETS:MARTIN LYNCHLOWE ELECTRONICSBREDHURST ELECTRONICSSKYWAVEALAN FOULISJAYCEE ELECTRONICSPHOTO ACOUSTICSICOM RADIO HAMSTORES
ECH81 ECL80 ECL82 ECL82 ECL88 Mull ECL88 Mull ECL800 2 EF37A EF39 EF40 EF41 EF42 EF42 EF42 EF40	3.00         0B2           1.50         0C3           3.00         0D3           3.00         PCF80           3.50         PCF82           25.00         PCF86           3.50         PCF80           2.75         PCF801           2.75         PCF802           3.50         PC182           3.50         PC182           3.50         PC184           4.50         PC185           1.50         PCL85	2.70 2.50 2.50 2.50 2.50 2.50 2.50 3.00 2.00 3.00 2.50 2.50	2D21 3B28 4CX25DB EIMAC	45.00 5.00 5.25 4.00 2.50 4.00	6EA8 6EH5 6F6 6GK6 6H56 6J5 6J5 6J6 6J7 6J6 6J6 6J7 6J86A GE 6J86C 6J86C GE 6K6GT	3.50 1.85 3.50 4.00 3.00 4.95 3.00 4.00 17.50 20.00 15.00 3.00	807 811A 812A 813 833A 866A 872A 931A 2050A GE 5751 5763 5814A 5842	5.00 18.50 52.50 27.50 85.00 25.00 20.00 25.00 10.00 6.00 10.00 4.00 12.00	If your local dealer doesn't have stock – ask why. Toroidal Transformers for 13.8V DC Power Supplies 9T845 16.1 VOLT AT 42 AMPS (PW MARCHWOOD PSU)
EF86 EF91 EF92 EF183 EF184 EL32 EL33 EL33 EL34 Sigmons EL36 EL36 EL30 2	1.50 PCL38 7.50 PCL805 1.95 PD500 2.15 PL38 2.00 PL82 2.00 PL82 2.50 PL83 10.00 PL504 4.00 PL504 4.00 PL509 25.00 PL509 55.00 PL519	2.50 2.50 2.50 1.75 1.60 2.50 2.50 2.50 2.50 8.00 6.00	6AL5 6AM6 6AN5 6AN8A 6AQ5	1.00 1.95 5.00 4.50 3.25 25.00 6.00 9.50 2.00 5.00	6K7 6K8 6K8 6K6G 6L6GCSYL 6L6GC Stemens 6L6GC GE 6L7 6L7 6L06 6Q7 6RHH&/6KN8	4.00 4.00 16.50 8.50 12.50	5042 6080 6146B GE 6550A GE 68838 GE 6973 7025 GE 7027A GE 7199 7360 7581A 7586	12.00 8.50 15.00 15.00 15.00 11.00 7.00 17.50 10.00 25.00 12.00 15.00	8C267 18 VOLT AT 27.8 AMPS (500VA)         Complete standard range of 107 types of ILP Toroidal         Transformers and the full range of ILP Audio Amplifier Products         UK DISTRIBUTORS FOR
EL84 EL84 Mull EL86 EL91	2.25 PL602 6.00 PY81 2.75 PY88 4.00 PY500A	5,00 1.50 2.00 4.00 UOTATION VER 6000 T OBSOL	6AW8A 6B7 6B8 6BA6	4.00 4.00 1.50 - 4PM (PES N BLE FR SPECIA	65A7 65C7 65G7 65J7 L CLOSED S OT LISTED. OM STOCK.	3.00 3.00 2.50 3.00	7587 7868 8417GE Prices correct w to pres	23.00 12.00 17.50 stien going	Unit 171/172, John Wilson Business Park, Whitstable, Kent CT5 3RB. U.K. Telephone: (0227) 265333 Fax: (0227) 265331
P&P 1-3	VALVES £1.					O TOT	AL INC P+	P	

AKD <sup>Unit 5</sup> Parsons Green Estate Boulton Road Stevenage		AKD rama	VISA	MAIL ORDER DEPT. Stock Items Normally Dispatched within 48 hou	urs,
Stevenage Herts SG1 4QG	THE FILT	ER SPECIALISTS		21 days latest. TEL. 0438 3517	710
	RFERENC		??!!		
Are you having trouble receiving a watchable picture on your T.V? If s interference suppression filters that are easily inserted into the aerial syste Each filter is terminated in standard aerial co-ax plug and socket and reg stocked filters in our range, but individual filters can be tuned to reject regarding interference phone our helpline on 0438 351710 and ask for Joi	o, the cause may be in to help reduce the e uires no external powe interference at specific	aerialborne interference. For many ffects of interference from local tax r. Fitting could not be more simple frequencies if required. If you are	years AKD has m i radio, CB, amateur No technical know not sure which fil	r radio, airport radar, etc. wiedge is needed. There are 1	3 standard
THE FILTER RANGE IS AS FOLLOWS: FILTER TYPE RBF1 A range of filters designed to eliminate Radar Blip, especially noticeable on vide on channel 36 and 846MHz (RAF Boulmer Interference) can be funed at our fac	o recorders. Stocked tory from 420MHz to	FILTER TYPE HPF1 Used in weaker reception areas fo Amps.	r general Interferenci	e problems. Use with UHF TV, \	/ideo & Pre- £7.65
890MHz. FILTER TYPE TNF2 (Suitable for UHF TV only) A range of Tuned Notch filters stocked on generally useful frequencies use	£7.65	FILTER TYPE HPFS Used In strong signal area for seve	re interferen <b>ce</b> on UH	IF only.	£8.25
operators, CB users, Private Taxi companies. Can also be factory funed to reject up to 300MHz. Now stocked at 50 & 70 MHz.		FILTER TYPE BB1 A general purpose filter that can b severe interference problems. Idea			our range for £7.65
WA1 WAVEMETER £29.96 + £1 p+p HFC1 C	ONVERTER	£49.95 +75p p+p For the FRG 9600/965 our	WA2 WAVEM	ETER £29.96	+ £1 p+p
	KD HFC1	new HF Converter, connects to the aerial socket, and powered direct from the 8		10 WA 2	
		Volt o/p of the FRG 9600. gives tuning range of 100kHz to		on meter for the 50 & 70MHz B	
range. Requires PP3 type battery (not supplied).	be supplied with BNC ter	, with low pass filter on input. mination for other scanners 🖈		ients. Can also be used as fi ige. Requires PP3 battery (not su	
Unifilter 'CLAMP-ON' RADIO-FF Allows leads to be torroidially protec	ted without the need t	o cut or remove plugs or connect	ors. Ideally suited		ON NOTES
UNIFILITER' works by suppressing signals or power flowing inside. This	the interference curre	ents that flow along the outside	of cables without	affecting the // ng	S
guarantees. Suitable for both reducir on computer, hi-fi & speaker leads, a	g the emission of, or r	ejecting the effect of, 'common me			A C
UF 4 KIT (SUITABLE FOR SMALLER INSTALLATIONS) £12		UF 8 KIT (FOR MULTI INSTA CARRY THE USUAL AKD 2			
MAIL ORDER OR WHY NOT MAKE USE OF OUR ACCESS	YEAR GUARANTEE	PRICES QUOTED ARE F GOING TO PRESS AND		E ENQUIRIES WELCOM IERS CAN NOW BE PLI	
Props: RT & VEL W		DSTAGE & PACKING cal Adviser: John Arms	trong	AX ON 0438 357591	
THIS IS THE		dummy load etc also so	me info for 316 I	Mike, battery connec, Tx Inc Circs etc. £26.50. BLC	WER. Small
COUPON		TEST KITS for Siemen	s Radio C.70 UH	" for 240v quite running i IF T/Rx into pair HR phoi f conneo leads componen	nes misc die
		suitcase style cases nev 100 & 10.1 divide max	v cond. £38. FRE req 600 Mc/s min	DIVIDER Pre Scaler Ra n I/P 10 Mill/V at 500 Mc/s ers to extend range checke	acal 9010 as s O/P 3v into
that brings the 1993-94		£36.50. CABLE TESTE to locate breaks in coap	R. Cossor Mod.C type cables up	ME.110E no info on these to 10K yds as CRT displa	but intended ay for use on
<b>CATALOGU</b>		240v or int batteries good can be preset 0 to 30v	od cond. £45. PC DC with curr lim a	WER MODULE. Gould El & Ovp max 3 amps new w CQP.863 max 8 chan in ra	lec stabilised with info. £22.
140 pages, A4, copiously		Megs most fitted for 5 cl ea 2 for £27. LOW PWF	nan with mike & / R TX ASS. Small	Ae no batteries or info fair of PCB with UHF Tx crystal	cond. £14.50 controlled on
illustrated, bang up to date and with bonus vouchers. Send	7	10Kc to 200Kc in 5 ban	ds man or synth I	one mod new cond. £6.50 large rack mt unit for 240V beacon & Rx 282.8 full R	new crated.
cheque/PO for £1.50		reqs 12v battery new c Rediton GK203N Tx Syr	ond. £34.50 per th Drive. D.11 Tx	pair. Also CT501 Wobb 1 Osc.	6/215 Megs,
that brings the	Fd	Above prices are inclusive, goo 2 x 25p stamps for list 53,		Unit 12 Bankside	
		A. H. SU	PPLIE	Phone: (0742) 444	
with choice of very wide ranges of famous-r	name				
quality electronic components and associat sent promptly on receipt of your order. A se		NEW! 1	<b>'U3</b> An	itenna Tur	ner
that				Ideal for receivers with a Antenna on the H.F. ban	
i Liectrol alue				Versatile! The touch of a	switch gives
have been providing constructors with continuously since 1965. With this Catalogue	le, vou	-	*	anyone of 3 different arr Quality case - black with	printed
will find our service the best ever. Send for copy NOW!			No	aluminium front & back f Measuring only 170-140-	50mm.
	TW18 4UX		Price £44	and hardware including p Plus £4.00 P & P	pre-punched
ELECTROVALUE LTD., 3 CENTRAL TRADING ESTATE, STAINES Telephone 0784 442253 Fax 0784 460320 I enclose Cheque/PO/Credit Card No		Rea	dy made £	54 Plus £4.00 P & P	
Value £1.50 for your 1993-94 Catalogue Name			rochure or call A	Man, G4DVW on 0602 385	2509
AddressPost code	PW4			L, NOTTINGHAM NG16 1BX	VISA

## FEATURE

## Care and Maintenance of Nets

John Worthington GW3COI explains how he tried to keep his local 3.5MHz net alive and kicking and offers some possible solutions for you to do the same.

To the casual listener, it may seem that most nets are cast into the concrete of time and that their regular appearance could not be seriously affected by anything short of World War III. This, however, is not the case (said he ponderously, as befits one who has spent most of his life in one net or another).

Have you ever wondered what the world of committees would do without your average net man? Have you never heard the old saying 'Old netters never die, they only QSB?'

Well, no one lives forever is said with some truth and that even applies to netters, although I admit, it is difficult to believe when you hear the same low droning daily. Yes, even those who natter with the regularity of WWV's pips are mortal and this article is really on how to go about keeping your net alive and if not kicking, at least complaining.

## Virtually In Charge


Many years have passed since I was virtually in charge of an 3.5MHz net of rather unwieldy proportions. In fact, what with the growing number of regulars, plus breakers, I even contemplated seeking a 'shrink' about the pressure.

Fortunately, a few became silent keys (a daft expression in their case as none of them ever liked c.w.) and I was able to say a few words in reasonable comfort. However, numbers continued to fall and although not alarmed, I began to ponder on the probable cause.

Was I being too harsh on those who spoke too long? Had I been raising the subject of my many prejudices too often? Perhaps it was the over liberal use of my speech compressor which resulted in a quality that would remove hardened Araldite from a man's beard?

Anyway, my mind was concentrated to a point when it was borne on me that eventually the net as such had disappeared entirely, in that there were only two of us left. Something had to be done to re-establish the net so that it would throb with its old vigour.

Don't go away with the idea that I'm



going over the top about the vigour, etc. It really did seem to have a life about it and 1 suppose my ancient home-brew power pack with the loose laminations probably helped.

## **Considered Recruiting**

At first I considered wandering up and down the 3.5MHz band recruiting the stray CQers. But I soon discovered that there are very few of these and what there were, were generally undesirable.

I am rather a professional snob and can't abide signals of poor quality and low strength. It seemed to me that virtually all the worthwhile stations were those already belonging to nets and possibly the only way that I could attract new members would be to 'poach' a few by offering incentives. So, I drafted an advert that read:

## NET MEMBERS WANTED

New injection of blood required for decimated group of regular natterers. Applicants who are equipped with reasonably efficient rigs and aerials are invited to apply for the position of full time pundit with one of the oldest established 3.5MHz sideband nets of hypochondriacs. Nagging medical conditions an advantage. Send CV with s.a.e. to GW3COI, QTHR. As a result of the advert I received two replies. One was from a bingo card firm and the other was a final demand from the electricity board.

From this, it is therefore obvious that net members are a shrinking population and that every effort must be made to encourage new breakers possibly by using the following methods:

- a) Courteously welcoming them with good reports.
- b) Enlisting their help to recruit others.
- c) Always saying 'Roger, fine business you're romping in here'.
- Addressing them by name frequently such as 'Yes Sid; FB Sid; all points noted there Sid; Go Ahead Sid; It's Sid's turn - K Sid's, etc.
- e) Discovering their birthday date and sending a card with a nice present.
- f) Never grumbling about QRM.

.....in fact, to a coin a phrase, 'This is GW3COI standing by for any possible reply....'

PW

Once again Ron Ham welcomes readers to the PW 'vintage wireless shop'. This month, amongst other things, Ron chats about the wartime developments which brought us the 'all dry' portable, including firm favourites such as the Sky Oueen and the Lady Margaret receivers.

In order to assist the younger collectors of vintage radio, I will emphasise last month's theme that wireless is wireless' - whoever it was made for!

The above statement will allow me to mix civilian and military sets in the same column, especially this year. This is because so much attention is being focused everywhere on the Allied invasion of Europe in 1944 and the wide spectrum of equipment used in the campaign.

### Look At Wireless

Let's take a look at wireless. Briefly speaking, a 'message' carrying signal is sent by transmitting apparatus and picked up, some distance away, by a receiver without the two stations being connected by wires.

Whereas the telegraph and telephone are fixed systems, communications without being 'tied' together means freedom to transmit and/or receive signals from almost any mobile or fixed location. The facilities offered by 'wireless' communications was good news for the armed forces where mobility is an important part of their work.

However, there's a basic rule (putting it simply): The transmitted signal is alternating current. So, before the 'message' can be understood by the listener, it must be converted to direct current. This happens inside the receiver with some form of semiconducting or thermionic diode.

Signal rectification has progressed from the coherer in use from the early days. We've passed through the eras of the 'catswhisker' and crystal and specific valves, to the variety of tiny diodes in use today.

### **The Westector**

Another, perhaps lesser known, device is the Westector. This was developed in the 1930s by the American Westinghouse company for signal detection.

Among other electrical devices, the Westinghouse Co. were famous for their metal rectifiers and their WX 6 Westector is included in their advert in the September 1939 issue of Television And Short-Wave World

September 1939 was the month that the Second World War began. And I wonder if it was foreseen then, that this little rectifier would soon be used by the fighting forces.

## **Used By Infantry**

One of the portable transmitter receivers, used by the infantry during Second World War, was the WS 38. Many D-Day veterans will remember this set because of its compactness and the fact that both the send and receive frequency, 6-9MHz, could be selected on one dial, centre Fig. 1.

The 38 set is currently sought after, by both wireless and military collectors. Last month, I referred to the army valves type AR8, ARP12. and APT4 used in their dry battery portables.

The 38 set has four ARP12s, one ATP4, right Fig. 2, and a Westector. The latter suited the 38 because, with no filament, it makes no demands on the l.t. battery.

Also, the size of the Westector permitted it to be wired in with other small components close to its working position. Here the Westector is fitted inside the i.f. transformer at the top left of Fig. 2.

For a closer look, I removed the transformer cover, top right Fig. 3. which is held in position by a screw on the side, see top left Fig. 2.

If the original screw is lost, DO NOT replace it with a longer one. As you can see by its thread, centre transformer top right Fig. 3, it may 'puncture' a component or a coil winding.

The Westector is immediately left of the thread. It has a short glass tube with large polarised, black and red, end-caps.

The single 3-gang tuning capacitor and its associated ceramic trimmers are at the top left of Fig.

3. The majority of the coils, with adjustable cores, centre Fig. 4, are below the tuning capacitor.

The r.f. alignment of the 38 set is critical. The failure of any one or more of the fixed capacitors surrounding the 'gang' or the coils would send the tuning haywire. Do not attempt to correct the alignment by adjusting the trimmers or the cores until you are sure that the associated capacitors

value Two of the wirewound resistances in the filament circuit can be seen across the two left-hand valve holders at the top of Fig. 4.

are of the correct

The four valve holders visible, left to right, carry the ARP12s. The base for the ATP4 is almost hidden by a choke at the top right.

Fig. 3: Photograph of one side of the

38 set, clearly showing the upper and lower chassis assembly of the transmitter-receiver.




Fig. 4: Under-chassis view of the 38 set. Note that the valve holders are Mazda octal types (see text).

Valve(




Fig. 1: The 38 set, viewed from above (see text).





Fig. 2: The valve line up in the 38 set. The ATP4 valve is on the right.



# Vintage

The multi-way cable is at the top left Fig. 1. It carries the high and low tension and the microphone and headset feeds, between the signals satchel junction box and the set.

The multi-way cable enters at the top right hand corner of Fig. 4. Examine this area carefully for perished insulation, because, a short circuit in this cable is almost sure to blow all the valve filaments.

You'll see my point about possible short circuits if you take a close look at the junction box end of the cable in Fig. 5. Note the perished rubber and bare conductors near the cord-grip.

## **Portable Sets**

A great deal was learned during the Second World War about portable sets using directly heated valves and dry batteries. As a result, by 1946, the radio industry were redeveloping their domestic market.

A demand existed for portable sets which could be used for leisure. They could also be used as the main set in many rural houses without electricity.

In conjunction with the 90 or 120V high tension batteries, most pre-war portables and household battery receivers, used a 2V 'wet' accumulator for the low-tension. Between 1946 and 1950, the charging of accumulators was still a daily chore even in town wireless shops.

As late as 1954, when I took over an old established village wireless shop, up to 60 accumulators were still being charged each week! We gradually phased this service out by offering our customers one of the 'new' alldry sets.

The all-dry receivers included models like the Ever Ready Models C and K. Later, the Ever Ready Sky Queen, Fig. 6 and the Vidor Lady Margaret arrived.

I was reminded of this by Les Borthwick (Hawick, Scotland) who has a *Sky Queen* in his collection, P. Atterbury (London) who has a Cossor 469, and wireless book publishers, Peter and Valerie




Fig. 5: The multi-way connector plug used with the 38 set. Note the frayed condition of the cable (see text).

Wallage (Ashford) who still have the Sky Queen they received as a wedding gift.

## Valve Filaments

The current required to 'heat' valve filaments always was a problem for the set makers. They wanted to produce a portable radio that was relatively small, worked well and looked good.

To achieve their aims, the set manufacturers co-operated with the battery and valve manufacturers. And between them they came up with an interesting range of sets.

During the Second World War, the Canadian 58 set and the clandestine MCR1 communications receiver used miniature glass valves with 1.4V, 50mA filaments. These were the 1R5, 1T4, 1S5 series.

The 1.4V filament valves appeared again after the war, in several makes, including the Cossor 469. The latter used, 1R5 for the frequency changer, 1T4 for the first i.f. amplifier, 1S5 second i.f. amplifier and detector and a 3S4 for audio output.

From memory, I recall that the Ever Ready models C and K used types DK91, DF91, DAF91. It also used a DL91 (or DL92?) in the same positions.

However, before using a similar valve of a different make, check your valve manual. This is because the base connections and electrode voltages and currents may vary.

For example, the output valves 3S4 and DL91 have three filament

connections. This is so that they can be wired for 1.4V at 100mA or 2.8V at 50mA. The Cossor

The Cossor asso and the two Ever Ready receivers

used a combined power source. This was a 90V h.t. and 1.5V l.t. dry battery known as the B103.

During the mid-1950s the 96 series of valves came on the market. They did the same job as the 91s, but only required half (25m/A) the filament current.

The 96 series of valves were used in many portables like the Sky Queen and the Lady Margaret. The line up was DK96, DF96, DAF96 & DL96.

The DL96 also had a tapped filament. This was provided so that it could be used at 1.4V at 50m/A and 2.8V at 25m/A. A new style battery, the B136, Fig. 6, was made for the Sky Queen.

Both the 91 and the 96 series of valves were also used in a variety of mains/battery portables where the filament wiring is totally different to that of a battery set. With this type of set, you should never mix the 91 or 96 range of valves.

I provide the warning because of the differing filament currents. You should also be aware of the full main voltage on the chassis and around the on/off switch, mains dropping resistance and rectifiers. No doubt we'll be discussing this range of sets in later issues.




Fig. 6: The Ever Ready *Sky Queen* portable valved receiver, which utilised 90V h.t. valves and a 1.5V filament supply, with its associated battery (see text).

## Can You Help?

Now it's time to ask 'Can you help? I'll start off with a request for a complete and unmodified (if possible), BC312 or BC342 communications receiver, for the Rev. Adrian Heath, 'Valley Vlew', 227 Windrush, Highworth, Swindon, Wiltshire SN6 7EB.

Help is also needed in the form of a copy of the official REME circuit diagram and maintenance instructions for the complete (Canadian) WS 19 MKIII station, for K. G. Barnes, C/O Oil Cyprus Calibration Centre, Akrotiri, BFPO 57. He would also like photocopies of a series of modifications, published by PW during the 1960s, on converting the set for amateur use. Mr Barnes will refund all expenses.

That's the lot for now. It's time to close up the PW 'wireless shop', but don't forget I'm open for business via your letters to 'Faraday', Greyfriars, Storrington, West Sussex RH20 2HE.









The Courter Shack response has been overwhelming.

> I have sent copies off to those who originally requested such a program. and replies to those who sent me discs. (If I've forgotten you, I'm sorry, please let me know).

To the rest of the multitude who wrote, phoned or packeted information to me, I give you a wholehearted thank you, I'll be looking closely at the various programs sent in, and reviewing the 'best of the bunch' next month. So, do you need a

program that will decode c.w. direct from your radio, display the dits and dahs directly onto your computer screen as ordinary text and maybe even allow you to reply (if you're licensed to do so of course) using the keyboard? If so, make sure you get a copy of the May 1994 issue of Practical Wireless.

## Good Logbook

For those of you looking for a good logbook program. without spending a lot of money, then EASILOG could be what you're looking for. The EASILOG program has been upgraded recently, to version 3.1 and will do just about everything you'd want from a standard electronic logbook, plus much more.

You can see from Fig. 1 that EASILOG is designed for ease of use. All you have to do is type in the appropriate information as required and the program does the rest.

Searching for previous callsigns is very easy and fast, as is adding calls, updating the QSL sent/received list, and printing QSL labels and/or log files. The EASILOG 3.1 will run on virtually any IBM compatible PC.

The manual states its minimum requirements as: An

### Fig. 1: A screen grab of the EASILOG logbook in action.

IBM PC or clone, with 512K RAM, one 360K floppy drive, any type of monitor and DOS 2.x or higher. Which covers just about anything that may be in use today. In other words it will run comfortably on a Amstrad PC1512 single drive mono.

With just 512K of RAM the logbook will hold a maximum number in the region of 28 000 QSOs. With 640K or above you can run to the programs maximum capacity of 30 000 QSOs.

When you enter a new QSO into EASILOG the entry is automatically saved to the disc, so it can't be lost! (says who? Hi!). And (for hard disk users) if you follow the instructions in the manual for making a batch file to run EASILOG, then the whole log will be backed up onto floopy on exiting the program.

Although EASILOG 3.1 doesn't compare with the 'big boys' for frills, it is without any doubt a very powerful log program with all the facilities you need for log-keeping on your computer. For the price it's got to be the best value for money that I have seen so far.

Don Ward GOMDD, the program's creator is always willing to listen to users comments, and to implement changes if suitable or viable. So I must say, well done Don, I look forward to seeing, and reporting on, future upgrades of EASILOG.

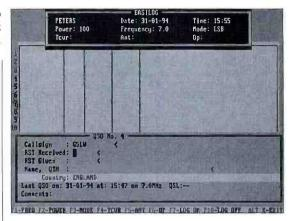
Unfortunately, I didn't get this latest copy in time for a full review in this issue, but there should be enough information here for you to decide whether to buy the program or not.

If you want a copy of EASILOG V3.1, just send £5 (that's quite correct, just £5), inclusive of VAT and postage, to: Don Ward G0MDD, 9 Little Lane, East Morton, Keighley, West Yorkshire BD20 5UQ.

## The Amiga

Another CD-ROM has landed on my desk, this time for the Amiga. It's called the

This month Peter Hunter GOGSZ takes a look at a logbook program designed for use on an IBM PC or clone, as well as CD-ROM for the Amiga.



AMINET CDROM, Whilst this is not a 'Ham radio' disk it does contain many programs that will be of use to radio amateurs using an Amiga computer.

The Aminet CD was produced in June 1993. It contains literally thousands of programs for the Amiga, in its more than 600 megabytes of storage space.

The range of subjects covered are: Business, Communications, Programming, Disk tools, Games, Graphics, Music, Utilities and much more. The Aminet CD is lacking a 'front end' (menuing system), so finding files is a bit of a long job. Imagine having to look through hundreds of directories every time you want to find one file!

However, the disk has listings in the form of text files for each and every directory. This means you could print these out and make your own catalogue.

Cataloging would certainly make finding a program much easier. This is not necessarily a bad point. as most CDs that are produced as a 'download' from a large BBS follow this pattern, which is how they manage to keep the cost so low

If you don't have a CD-ROM drive on your Amiga, have no fear. The Aminet CDROM is formatted to the standard ISO-9660 format. This means that if you have access to, or have a friend that has access to, a PC with a CD drive, then this disk can be accessed from the PC There are programs

around for the Amiga that will read from and write to MS-DOS (PC) formatted disks. One of these programs is called CROSSDOS (supplied with WB3 on A1200 etc.).

Programs can therefore be copied from the CD onto PC formatted floppy disks, the floppy can then be placed in the Amiga drive and all files copied to either a hard disk or an Amiga formatted floppy. All the programs and files are compressed, so file names don't cause any problems. The files/programs can then be uncompressed and used in the normal way on the Amiga. I know this method is a bit long winded, but it does give you cheap access to a lot of programs even if you don't have a CD drive with your Amiga.


The Aminet CDROM costs just £18 plus VAT and postage. It is available from: Public Domain and Shareware Library, Winscombe House, Beacon Road, Crowborough, Sussex TN6 1UL Tel: (0892) 663298. Please note this is not an expensive phone call, the (0892) is the code for Crowborough.

Space has beaten me again, so keen the letters coming. 73 de Peter Hunter GOGSZ, 2 Mayes Close, Bowthorpe, Norwich NR5 9AR. Tel/Fax: (0603) 748338. Packet = GOGSZ @ GB7LDI.#35.GBR.EU.



### U E S S E W Ρ Α L R Y G 3 Κ F 15

This month, Paul Essery GW3KFE takes a look at low power (QRP) operating.





Low-power operating gets an airing this month. And, regular contributor G3BDQ believes that given a good antenna, the receiver is the key to success.

EDER

The G3BDQ approach is logical. If you can't hear 'em, you certainly can't work 'em! The chaps who write in regularly these days, all use the best they can for reception.

Sadly, many low-power operators allow themselves to become obsessed by getting every last ounce of power up to the antenna. To get, say, 1dB worth of extra oomph 'up the spout' is a bit pointless compared with the greater improvement given by a better antenna.

One deciBel (dB) - was originally defined as the smallest change in power which can be detected by a quick change-over test. It's also about a 30% change in power level.

Telephony, whether a.m. or s.s.b., is such a totally inefficient mode that almost all low-power buffs use c.w. Finally, and most

important of all, there's the operator at the other end. If he or she can't winkle your signal out of the mud, you just don't get a contact. All praise to the characters at the other end!

## Lloyd Colvin

Sadly, I've heard that Lloyd Colvin W6KG, died in the American Hospital, Istanbul at 0746 local time on December 14. He was aged 78, and died after a massive stroke.

Lloyd and his wife Iris W6QL were chief operators of the Yasme Foundation. They became a legend in their own lifetimes.

For 30 years or more they've headed to various rare spots. They seldom left anywhere with less than 10,000 contacts in the book and they activated over 100 countries.

My sympathies go out to Iris W6QL, and the family in their sad loss. (Stop Press: I.

hope Iris and family escaped the earthquake damage - misfortunes never come singly).

## **Your Letters**

Time for your letters now. And, I'll make a start with Leighton Smart GWOLBI, in Trelewis.

From Leighton's letter, it sounds as though the 'GW Christmas Party on the Air' was a right rave-up. It started off at 1930 and continuing to 0130. The long wait for next year's party has begun!!

Leighton uses an FT-747 rig at a maximum of 5W. Recently, he has spent much time on the earthing system, adding some 20m of fencing, a quarter-wave counterpoise and other refinements to the existing system.

The improved earthing at GW0LBI has enabled good contacts at the 1W level on sideband with stations which were previously scratchy at 5W. Also GW0LBI changed his microphone to one bought for £3 which provided improved reports.

Leighton's contacts on 1.8MHz s.s.b. included: GM3YXM(58), El2FN(59), GM3OXU(58) all at 1W. On the key with 2W, GDOLQE, G4TLS (both were two-way QRP), LA5HFA, SM3GSK, and a new country by way of ZB2EO. On 3.5MHz, PA3GDT, S57BZ, OL9GB, and DK4AK.

Up on 7MHz using sideband, Leighton worked with GM30XU. He also worked and GB2SM, the Science Museum amateur radio station in London. Leighton's key on 7MHz accounted for PA3CCF, F5NR, UB5JBB, and US7ID.

In Leighton's 10MHz log, I note he again used c.w. and the calls of HA7PL and ES7FU; both were running low power. A try on 14MHz c.w. showed 0E6WTD, UT5UIA, EA2CKH, and IK2W0F, while 0H2YL was raised on 21MHz. In Hastings, John Heys G3BDQ decided to have a 'One Watt Week' just for the hell of it. The week between Boxing Day and New Year's Day yielded some 150 c.w. contacts at this output power level, using the normal 'BDQ wire antennas' only.

In G3BDQ's 10MHz log I found OY2H, UX0IB, while on 14MHz John recorded WB2YQH, W1QJR, VE2KN, W8WNA, WV1C, VP5P, EV0A, 4Z4SZ, A71AN, VK6WT, ZC4ZZ, VU2BK, and TA3D(QRP both ways). On 21MHz I noticed W1FMR, W3TS, VE2KN, NN9K, and, of course, 1.8/3.5/7MHz.

Altogether, during his 'One Watt Week' John had 150 contacts. He worked 45 countries, and five continents all on the single watt of output - nothing was even heard of South America during this particular week.

Perhaps the reports from G3BDQ might do something to silence those who bleat about others 'running excess power'. Especially whenever they hear a decent signal or notice others working DX they can't even hear!

I'm now turning to Ted G2HKU on the Isle of Sheppey. There the prime news is that Ted is heading for The Royal Military Hospital for what's usually described as 'an MOT test and full service'!

On the low-power side Ted uses an IC-721S, which on 3.5MHz raised G5RV, GM3GKJ (he was using a 19 Set!). He also worked GM0PHG, DK2VJ, ON4OA, SM5STF and PA3AFD. But the Omni-V was needed to bring UA3DE down.

On to 7MHz with the Omni and Ted worked G5RV again and UI8AA. Working ZD8ZXR needed all 70W from the Omni on 14MHz, while VE1BJK, KZ1H, and 3B8CF featured on 18MHz from the low-power rig. Again however, Ted needed the full power output to fish out KL7H/W6 and 9X5DX. The analysis of conditions by **Don G3NOF** in Yeovil notes that the h.f. bands were really only useable in daylight. Although he reports that 14MHz occasionally lingered to 1900 for the East Coast Ws.

On 3.5MHz, Don reported that VKs were quite often around 1900UTC, while from around 2300 the Americans were strong, along with 5T5JC, 9K2MU, TI5KD, WB3KBZ/VP9; but the only one actually worked was K1DH.

The 7MHz band drew a blank for G3NOF, but on 14MHz the usual VK and ZL signals were heard by long path around 0800. He found that 1500-1800 was good for Africa and Asia. ET3SID, XF4CI, 4S7DA, 5H3JB and 5X1F were pick of the crop.

On 18MHz Don found that the band was good on the long path, with JA/VK/ZL around 0900. The were also a few short path openings around 1100. An occasional African station was noted in the afternoon.

Up on 21MHz, Don raised BZ4DJW, VR2B (otherwise Martti, OH2BH), and 9X5DX. However, 24MHz was very 'iffy'; with the odd VK6 by short path around 1100 and occasional afternoon African openings.

As for 28MHz, Don didn't work any DX, and only the odd Africans were heard. Don of course uses full power s.s.b. and has beams on a high tower for 14, 18, 21, 24 and 28MHz.

## **Your Reports**

That's it again for this month. Your reports please by the middle of the month, as usual to: 287 Heol-y-Coleg, Vaynor, Newtown, Powys SY16 1RA.



## PAT GOWEN G3IOR



Welcome to the world of amateur radio in orbit. This time I've got some interesting news on student satellites.

I've heard from K80CL and ZS6AKV who write that the Students for the Exploration and Development of Space SATellite 'SEDSAT' of Huntsville, Alabama are designing and building 'SEDSAT-1'.

The student spacecraft will be flown later this year with NASA's 'SEDS' (Small Expendable Deployer System). It will be launched as a secondary payload on a Delta-II 7925 launch vehicle with a Global Positioning main payload. It's scheduled for insertion at 38-42° inclination, dependent on the residual fuel remaining in the Delta-II second stage.

The depletion burn of the second stage will be used to raise the orbital inclination. The altitude at the commencement of the mission will be an elliptical 185 X 740km.

The SEDSAT idea is similar

experiment, when they tried

to wind a tethered satellite

out from ATLANTIS. Due to

minute change of the reel,

With SEDSAT-1, the

satellite will take the place

of what otherwise would

weight deployed by SEDS

DELTA-II will reel out a 42

diameter line at some 20

Towards the end of the

deployment, a braking force

will be applied to the tether.

This will cause the satellite

to swing upward toward the

when the satellite is close

to apogee, the tether will be

cut. This action will impart

After about six months,

soon after perigee. The

have been 22kg dead

kilometre long 0.5mm

metres per second.

vertical.

a problem with the last

that attempt wasn't

successful.

to the Italian Shuttle

Tethered

Satellite



Fig. 1: Richard Dowling's photograph of a solar sail deployment test (see text).

Fig. 2: Tom Hames' impression of how a solar sail would look in orbit (see text).

In this month's look at amateur radio in orbit. Pat Gowen

G3IOR provides details on yet more coming amateur satellites.

by gravity gradient forces a momentum transfer from Delta-II to SEDSAT-1, enough to raise the perigee by over 480 kilometres. It should result in a final slightly elliptical orbital altitude of 680 x 792 kilometres.

## Student Payloads

The satellite Student Experiment Package (SEP) will carry two student payloads. They'll comprise of the tether dynamics, a three axis accelerometer system and an impact system.

The payloads will allow anyone to gain an understanding of the problem of orbital debris, by recording both the impact magnitude and direction of anything that might hit SEDSAT-1 in orbit.

Information about the on-board systems and the performance of the subsystems will be available. The information is planned to be displayed in a graphical presentation system that will help students understand how a satellite operates in orbit.

Also carried will be AMSAT's 5W output omnidirectional antenna Mode 'A' and 'J' linear and digital transponders. The planned life of these is five years.

The SEDSAT-1 will carry advanced and highly efficient thin-film AlGaAs solar cells to complement sealed Nickel-metal hydride (NiMH) rechargeable batteries. These offer greatly improved power performance over conventional solar panels and Nickel-Cadmium (NiCad) cells.

## Spacecraft Transponders

The SESDAT-1 spacecraft will have a Mode 'A' transponder with a 300bps BBS at the I.f. end and a digitalker at the h.f. end of the downlink passband. The 145MHz f.m. uplinks will be downlinked as s.s.b. signals on 29MHz.

The Mode 'J' digital transponder for digital communications and telemetry will use two 9600bps data channels. These will allow free access to the unique SCC-100 space computer.

The unique computer resource will allow students around the world to write programs. It's going to be a computer that's unavailable to most students at any price!

The spacecraft computer is linked to the SEDS Earth Atmosphere and Space Imaging System (SEASIS) experiment. It will allow all users to participate in and contribute to earth observations studies. Digital images, initially of the tether, as well as telemetry will be transmitted on 435MHz.

## Solar Sail

Another exiting project that's been on the books for the past 15 years is the Solar Sail. It's a plan for the World Space Foundation and AMSAT to collaborate in building one each Japanese, American and European spacecraft to race to the Moon.

The individual spacecraft would be taken by ARIANE to geo-transfer orbit. They will then be pushed as a group into a circular 40,000 km altitude orbit. Once there, the spacecraft will separate, then their individual controllers will unfurl their 2.5µm thick aluminised Kapton 4,000 square metre area sails, Fig. 1.

Using Solar radiation and typical sailing boat manoeuvres such as tacking, reaching and turning (in three dimensions) they then set out for our natural satellite. The race winner is the first to send back a TV picture of the far side of the moon.

As the spacecraft will also have interplanetary capability, when the Moon is reached the fleet may continue out to Mars and beyond. An artist's impression of a solar sail in orbit is shown by Fig. 2.

The missions will carry a colour c.c.d. camera like that on on WEBERSAT-OSCAR-18. Beacon transmitters are proposed for 145.825MHz, whilst the communication links with the spacecraft will use Mode 'S', 1.2GHz uplinks and 2.4GHz downlinks.

Like the microsats, Manchester encoding with HDLC formatting will be used for the uplink data stream. While the spacecraft transmitters will use binary phase shift keying AX.25 level 2 packet data protocol.

There's lots more AMSAT spacecraft to go up soon, such as the Finnish 'HUTSAT', the Israeli TECHSAT and the Chilean CE-1 amateur satellites. The information on these will have to come later, as sadly I've run out of space again



### С 0 Κ -G 3 R 0 G E R 0 D I

This month Roger Cooke G3LDI, looks into the world of packet radio, both on the amateur and professional sides of the mode.



forwarding on HFNET that I mentioned in the February issue took place very smoothly indeed. Forwarding was transferred from Manos SV1IW, to Tony SV1GH.

Tony, taking advice from Manos, already has plans for improvements to his h.f. station. I'll publish a picture. of his station shortly. My other forwarding partner, Jim 4X1RU, has been replaced by Corinne 4X1KT, and she's located at Kiryat Yam

Forwarding is running quite smoothly. Although there have been a few minor headaches, one of which caused a problem for a few days

Both new stations allowed more than one BBS connection at a time. They also allowed any user that tried, to have access too. This caused the mail to back up for several days until it was sorted. Since correcting

operations, the forwarding goes on without a problem. The h.f. link to the USA is also being maintained, despite poorer h.f. propagation. Any mail not sent within 24 hours, is rerouted via the Satgate.

## **New Gateway**

All AEA multi-mode data controllers (PK-232MBX, PK-900, DSP-1232, DSP-2232) now include new Gateway firmware as a standard feature. There will be no price increase.

The following features and enhancements are included.

- 1) Gateway functions like <The-Net> or NET/ROM.
- 2) Cross-mode Gateway operation for dual-port controllers (PK- 900, DSP-2232). Gateway

from packet/Amtor, packet/PACTOR, and packet/packet.

- 3) Lower case AMTDR operation, like AMT-3, G4BMK.
- 4) SIAM identifies PACTOR signals.
- 5) Automatic detection, switching between AMTOR, PACTOR.

There is a long list of other features. The use of the Gateway will eliminate the need for digipeating and allow any unit to be used as a packet node. Upgrade E-PROMS for existing users of these products are available from ICS Electronics Ltd., at £39.95 inc. VAT plus £3.50 post and packing (UK only).

There is a list of about 12 changed, or added, parameters for the PK-232, all of which help to add to the versatility of this multimode TNC.

### Packet Commercial

Amateur packet has been around since the early 1980s and the commercial world has been watching development by amateurs (as usual!) with an eve for a commercial outlet. It wasn't until 1991 that the DTI granted the first licences for packet radio modem services in the UK.

To date, four commercial packet licences have been granted. These have gone to Cognito, Hutchinson, Paknet and Ram Mobile Data

All four now have some form of network running. and today Cognito covers around 80% of the UK with over 1000 terminals on-line. Cognito has two products. The Messenger packet

radio-based terminal, is a

two-way radio pager unit with keyboard and screen. This unit has a flip-up antenna, whereas the RTU unit is basically just a modem. The Messenger retails for about £500 and rates for use of the network are negotiable, depending оп изе.

Ram Mobile Data has the other true packet radio modem service. This service also covers about 80% of the UK. The RAM company specialises in the credit card authorisation business so next time you use your credit card (I nearly said dreadit card!) and the sales assistant passes it through the Verfone terminal, you can be almost certain that the data is being passed by packet radio.

Obviously there is a lot of commercial interest and following on from that, lots of money involved. So, support for your local Packet User Group is vital in order for the amateur network to maintain what is an extremely efficient service and is the envy of the commercial world.

## Working ZL

I was interested in working ZL on 1.8MHz last autumn and so I put up a dipole at 30m with the ends drooping in the classic inverted V configuration. The frequency used for the tests every day was 1.843MHz.

After a couple of days, I noticed an S8/9 carrier was always there just off to one side. I mentioned this and found that no-one else could hear it. After trying multiple combinations of kit, I found that the KAM was causing the fault.

On looking at the circuit I found two crystal oscillators, one at 4.4336MHz and another at 7.3728MHz. I found no

correlation between these no matter how I mixed them.

However a letter to Kantronics produced the answer. Pin 64 of the micro, the E clock, requires 1.8432MHz. So, if you have a carrier on 1.843MHz, and you have a KAM, you know what to blame!

## Mistake

In the February issue, I made a mistake and gave the Components Manager of BARTG as Ken GOPCB. In fact, Ken is GOPCA and his XYL is GOPCB. Ken receives his messages at his wife's call. I also gave the wrong BBS address, so the correct addressing for Ken is now: GOPCB @ GB7EZB.

## **Baycom Program**

I received a letter from Paul GOLJB @ GB7IOM, who has just started on packet. He is using the Baycom program and interface, and had quite a few problems in getting it to work.

Paul is using a '286 PC/AT and an IC290 transceiver. He has it working now, but feels that the manual is not too well translated or put together. Perhaps some Baycom users could drop Paul a line and then share experiences.

Every little helps when first starting on packet, and I had a request from John, G1HOK for some tutorial and advice. I shall be tackling this in next months column.

Space has won yet again! News views and pictures please to G3LDI QTHR, @GB7LDI. Tel: (0508) 570278. NOTE the slight change in number. Happy packeting!



## PETER SHORE

Peter Shore takes his monthly look at the broadcast bands and also has some interesting news on Digital Audio Broadcasting in the UK.







I'll start this month with a letter from Mr E. S. Walden-Vincent in Great Yarmouth on the Norfolk coast who wrote to me about picking up North American short wave stations. He reports that he has picked up WWCR during the afternoon on 15.685MHz, with good reception.

Mr Walden-Vincent says that he uses a Grundig Satellit 3400 and as he wrote that letter in late January, was getting WWCR with S10333. He goes on to say that he often picks up American broadcasters and other stations such as New York Volmet on 13.271 u.s.b., Monitor Badio International on 11.707: WYFR on 21.615 and US amateur operators on 18.147 and 24.965MHz. "My radio may not be the most upto-date receiver, but I can receive nearly everything that is going", he concludes.

Thanks for your letter Mr Walden-Vincent and I am glad that you enjoy Broadcast Round-up each month. Let me know if you hear anything else of interest and that goes of course for everyone who tunes into the broadcast bands.

## **Down South**

From down in South America, HCJB in Quito has sent me programme details for the Spring. These details remind me that the 1994 HCJB QSL series features the people of Ecuador in bright colour: It's available simply for a correct reception report.

The program Musica del Ecuador is aired from HCJB each Friday when Jorge Zambrano offers listeners the chance to absorb the music of the Andes and learn about the traditions and fascinating places of Ecuador. It's broadcast to Europe at 0800 and 1930UTC.

The US religious broadcaster World Harvest Radio has opened a new transmitting facility on Hawaii in the Pacific. The transmitter, which has been heard in Europe, is on the air at 0000-0200 on 17.555; 0200-0600 on 17.51; 0600-1600 on 9.93; 1600-1800 on 7.425; 1800-2000 on 13.625; 2000-2200 on 13.72 and 2200-2400 on 17.51MHz. Reception reports should be sent to WHRI, PO Box 12, South Bend, Indiana 46624,

## **In Europe**

USA.

Here in Europe there has been much to-ing and fro-ing at Radios Free Europe and Liberty. The station heard during December, that it relays on f.m. in Slovakia would be stopped at the end of January, although RFE complained that this broke the agreement the station had with the Czech and Slovak authorities signed before the two countries split.

William Marsh, RFE and Liberty's President, then announced his intention to quit the organisation. The internal wrangling over whether the organisation should move from its Munich headquarters to Prague continued. Meanwhile, RFE intended to launch a service to the Balkans on January 17.

The Balkan broadcasts, in Serbo-Croatian, should have been on the air from 1630 to 1800 on 15.37, 11.815, 7.115 and 5.985MHz and at 2200 to 2300 on 5.985, 7.115, 7.145 and 9.695MHz. However, the transmissions had not materialised by the time this column went to press. Keep checking your dial.

Spanish Foreign Radio has English to Africa at 1900 for an hour on 11.775MHz and to Europe at 2100 on 6.125MHz. There is also a transmission for two hours to the Americas at 0000 on 9.54MHz.

Vatican Radio's broadcasts to Europe may be ended on short wave by the end of the year, when the station will be relying entirely on satellite relays to reach the continent. Short wave will continue for broadcasts targeted outside Europe.

In addition, the Vatican's medium wave transmissions on 527 and 1611kHz have been discontinued. However, it is intended that at some point in the future, transmissions on 1611kHz should recommence beamed



towards the Balkans and the Middle East.

Radio Vlaanderen International (formerly the Belgium Radio & TV's International service) is now on Astra. Tune in to the FilmNet transponder at 10.92075GHz and the audio subcarrier at 7.38MHz. The station has asked for reactions from satellite listeners to PO Box 26, B-1000 Brussels, Belgium.

Radio Sweden in English to Europe is on the air at 1715-1745 on 6.065MHz and 1179kHz, at 1830 on 15.145, 9.655 and 6.065MHz and 1179kHz, at 2130 on 9.655 and 6.065MHz and 1179kHz and at 2230 on 6.065MHz and 1179kHz.

All broadcasts are also carried on the Astra satellite, except for the 2130 programme that is on Astra only at weekends. George Wood's *MediaScan* programme is heard every other Tuesday on Radio Sweden's English service.

## More New Schedules

Radio Vilnius adopted a new schedule in late January. English is now transmitted at 2000 and 2230UTC on 9.40, 9.675 and 9.71MHz, as well as the medium wave channels on 666 and 1557kHz. There is also a broadcast at 0000 on 7.15MHz, but at weekends this transmission will be in Lithuanian.

Radio Moldova International, beaming from the former Soviet Republic, has programmes in Spanish and French transmitted from transmitters in Romania. The station is on the air at 1200 in Spanish on 15.25MHz; from 1400-1425 in French on 11.775, between 2000 and 2025 in French on 7.235 and in Spanish at 2100 on 7.245MHz. The station does not transmit on Sundays.

As Deutsche Welle plans to announce a Ukrainian language service later this year, Radio France Internationale has announced the end of its Albanian service during January. The ten minute news broadcasts have apparently been stopped because of financial difficulties, but the station hopes to restart Albanian using an f.m. transmitter in Tirana.

## **Finally The Future**

Finally, news about the future of radio - well, one type of radio, anyway. Britain's Department of Trade and Industry, which through its specialised department the RadioCommunications Agency, governs frequency usage, announced in January that frequencies have been allocated for Digital Audio Broadcasting in the UK.


The old TV frequency range of 216.5 to 225MHz has been chosen. This means that broadcasters could now start transmitting DAB to the UK population. The problem is that receivers are not yet available!

However, it is likely that the first sets will come on to the market in mid-1995, but at prices of around £700. If DAB takes off like the CD, equipment prices will fall to lower levels within a couple of years. Watch this space for details!





PostCode:	Signature	e allow 10 days for delivery)
Address:	Name:	
VISA	M/CARD Expiry date	
l enc	lose a cheque/PO Please charge	to my credit card
	Total: £	incl £5 p&p
Please sup		
	POSTAGE AND PACKING	£5.00 🖸
-	17. 6" STAND OFF BRACKET	£9.95
1	<ol> <li>6' GALVANISED SWAGED POLES DESI TO SLOT TOGETHER.</li> </ol>	
	15. CABLE RG213 MILITARY SPEC (PER N	(ETRE)
	14. CABLE RG213 STANDARD (PER METR	
	12. CABLE RG58 STANDARD (PER METRE 13. CABLE RG 58 MILITARY SPEC (PER M	E)
1	11. 12" T & K BRACKET	12.95
	10. SO239 TO BNC CONNECTOR	
	& FELT BASE FOR MOBILE SCANSTIK 9. PL259/6 CONNECTOR	
	8. LIMPET MAGNETIC MOUNT WITH P	
	& FELT BASE (FOR MOBILE SCANSTI	
1.11	<ol> <li>MOBILE G-SCAN 0-1300MHz</li> <li>PYGMY MAGNETIC MOUNT WITH PI</li> </ol>	
1111	RADIALS 0-1800MHz	
11	5. SUPER BASE SCANSTIK 4 BAND WIDT	
THE	4. BASE SCANSTIK 4 BAND WIDTHS	
->0-	<ol> <li>FIBREGLASS MOBILE SCANSTIK 4 BA WIDTHS</li> </ol>	
	2. MOORAKER DISCONE 700 70-700MHz	
	AND TRANSMITS ON 27MHz	£39.95,
	<ol> <li>MOONRAKER TRÂNSDISC 1327 0-1300</li> </ol>	Add Hz



## Antenna Wo

Previously I've described measurements that are useful for understanding antennas. Measurements have included, finding resonance with a dip meter and measuring impedance using an receiver noise bridge.

Up to now, I 've not discussed the measurement of s.w.r., even so this is the measurement that will be the most familar to you. Every shack I've visited has a suitably marked meter for the measurement of s.w.r.

While the measurements of s.w.r., resonance and impedance are important when designing or checking an antenna, alone they don't indicate how well an antenna is performing. In some cases a measurement can be downright misleading.

For example, if the coaxial cable feeding the antenna becomes very lossy (perhaps due to moisture inside the cable), then the s.w.r. might appear to be very low. But the radiated signal from the antenna would also be low.

Due to cable losses, the r.f. energy from the rig is translated into heat in the coaxial cable. On the other hand the field strength meter (f.s.m.) makes a direct measurement of the energy radiated from the antenna.

## Determining Performance

In this session I'll discuss the measurement of field strength and how this is useful in determining antenna performance. This aspect of s.w.r. and antenna performance is one I'll discuss more fully in a later Antenna Workshop.

A field strength meter may be used to:

- 1) Make comparative measurements of various antennas to assess gain
- Plot a polar diagram to record antenna directivity.
   Enable a transmitter
- antenna to be tuned for maximum efficiency or gain.

Receiver S meter	1	2	3	4	5	6	7	8	9	+100	iB +	-20dB	+30dB	+40 <b>d</b> B	+50dB		
Units							γų					•	•		mV		•
RF Volts .3		1		3		10		30		100	30	0 1	3	10	30	100	300
dB/µV -10		0		10		20		30		40	50	6	0 70	80	90	100	110

Fig. 1: The S-meter units are defined above. Signal levels are spaced 6dB per division from 1-9. Though few receivers are as accurate as the definition.

 Align a v.h.f. radio or TV antenna to obtain the greatest signal strength from a transmitter.

The sensitivity and maximum reading that your f.s.m. needs will depend on circumstances. If you're setting up the station antenna you may be able to adjust the transmitter power to give a convenient field strength level. If you are checking a v.h.f. or u.h.f. antenna directivity using the local repeater then you do not have any control over the signal strength.

Field strength of an r.f. wave in free space, is measured in  $\mu V$ (or mV) per metre (micro or millivolts per metre). In general the larger the antenna, the greater will be the signal captured from free space. It's more practical to define the signal strength by the magnitude of the signal arriving at the f.s.m. terminals.

This value arriving at the terminals, is stated as  $\mu V$  in  $50\Omega$  (the input impedance of the f.s.m. or receiver). However, this definition has now been replaced by dB referred to  $1\mu V$  (dB $\mu$ ). The scale, Fig. 1, shows

the defined relationship between these signal level definitions and S-meter readings.

A communications receiver with a good signal level S-meter, can be used as an f.s.m. Ideally it should have, good sensitivity and overload capability and a true logarithmic S-meter response (see later). In practice a receiver requires the r.f. gain be turned to maximum for the Smeter to function correctly.

Under these circumstances a receiver is very sensitive and would only be useful for measuring relatively weak signal strengths. In addition the receiver would be susceptable to interference from other stations, almost certainly affecting the readings.

The many problems of a practical receiver, may be overcome by using a switched attenuator, connected in the feeder between the pickup antenna and the receiver's antenna socket.

A further advantage of a switched attenuator, is that Smeter calibration is unimportant. The S-meter reading is used only as a reference level indicator, and the relative levels are then indicated by the switch settings on the attenuator.

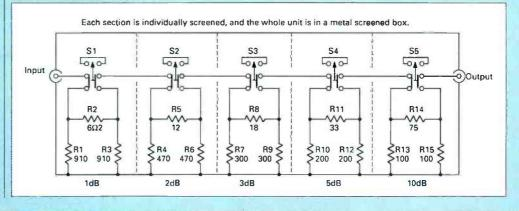
## Low Power Attenuator

The switched attenuator described below is designed specially for performing gain measurements using a receiver or an uncalibrated field strength meter. It comprises five pinetwork attenuators (Fig. 2) to give a maximum of 21dB attenuation in 1dB steps.

The design described uses small DPDT slide switches. When the attenuator is used for gain measurements these switches are in constant use so the you may use DPDT toggle switches with a long-life wiping action.

The attenuator can be built into a die-cast box with screens between the switched sections, or a complete enclosure can be constructed from double-sided p.c.b. material. The layout should be similar to that shown. Interconnecting wires should be kept as short as possible.

Fig. 2: The circuit of a simple attenuator suitable for use in antenna gain tests as described in this article. Screening is of extreme importance if the readings are to be believed.



## This month Peter Dodd G3LDO deals with ways of measuring field strength.



## **Absolute Gain**

This method of finding an antenna's absolute gain, is by measuring its comparative gain. In use we compare our antenna against a reference antenna of known gain.

Because of the effects of ground any change in the position of any of the antennas used in the test will probably affect the recorded gain. This difficulty is overcome by making several gain measurements with the

Loop or dipole

C

antenna

Power or s.w.r. meter if low power transmitter

Signal generator or low-power transmitter

used as source

0

00

antennas in different positions, and taking the average of all these measurements.

The measuring equipment is set up as illustrated in Fig. 3. This test arrangement operates with the receiver connected to the antenna under test (a.u.t.). The test range is flooded with a weak r.f. field provided by an r.f. source.

The r.f. source is connected to an antenna, located a few wavelengths from the a.u.t. It should have a variable output. It can be a low power transmitter or signal generator, whose output should be monitored to ensure the level remains constant during the test.

The receiver section of the test system uses an attenuator combined with a receiver, or transceiver, with an S-meter. A sensitive f.s.m. could also be used. I'll describe various types of f.s.m. in the next Antenna Workshop.

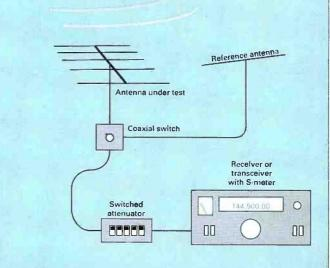
The main advantage of using the receiver's S-meter method is that, accuracy of measurement is not restricted by the inaccuracy of the S-meter. In this application the S-meter is used only as a reference level indicator. The accuracy of the measurements depends mainly on the accuracy and resolution of the attenuator. In practice this method should give accuracies in the order of ±1dBd.

Remember that the gain figure produced by this method is gain relative to a reference dipole at the same height as the a.u.t. Both the a.u.t. and the source antenna should be well matched to their feeder cables.

The S-meter on a receiver will only give the correct indication if the r.f. gain control is at maximum, so it's important that the source has a variable output. This enables the range of test parameters to fall within the capabilities of the receiver test set-up.

That's all I have time and space to deal with now. I look forward to carrying on from here in a future session of Antenna Workshop. PW

Fig. 3: A representation of an antenna test range for finding gains of antennas. The reference antenna is normally a simple dipole arrangement.



## The Tests

00

To carry out the tests, set up the source antenna in the clear between  $8-15\lambda$  (wavelengths) from the a.u.t. The source antenna should be positioned at angle of greatest signal strength of the a.u.t.

In practical terms, at 145MHz this would require a spacing of 15-30m The source antenna height should be 6-10m high, assuming the a.u.t. and reference antennas were one wavelength high (2m at 145MHz).

Both antennas should be placed side-by-side, and at least two wavelengths apart. If they're too close they could have an unpredictable effect on each others gain figures. With both antennas facing the source antenna the coupling between them should be minimal.

Switch to the reference antenna, and adjust the attenuator for an easily identifiable S-meter reading of around 6-9 on the S-meter. Switch to the a.u.t. and adjust its position for maximum signal.

Adjust the attenuator for the same reading as obtained with the reference antenna. Record this attenuator reading. The difference between the two attenuator readings is the gain (or loss!) of the a.u.t. relative to the reference antenna.

Repeat the process several times, with the reference and a.u.t. in slightly different positions. Record all readings. An average of six such readings should give a reasonable comparative gain figure. The feeders to the reference antenna and the a.u.t. will also have losses, so they should be the same length.

## DAVID BUTLER G4ASR

David Butler G4ASR reports that propagation on all frequencies above 50MHz were abysmal during January. Tropo was non-existent and there was only one brief aurora recorded, on January 11. The mid-winter Sp-E failed to materialise on the 50MHz band and even the meteors were slower!



elastal

Fig. 1: The QSL card issued by OZ3SDL. I'll start off with meteor scatter this month. And, as far as I'm concerned the Quadrantids meteor shower was a bit of a wash-out this year. Although reflections were numerous they were very short.

Even using c.w. at a speed of 2500 l.p.m. didn't significantly help. At that speed, (500 w.p.m.), a burst of 0.25 second duration will produce approximately 10 received characters. That's almost two complete sets of call signs. However m.s. operation is never that simple!

I heard very little on the s.s.b. random frequencies on the 144MHz band. A contact was made on c.w. with LA4XGA (JP33) between 1100 to 1200UTC on January 3. During the 1 hour schedule 12 bursts and over 60 pings were received. The longest burst was about 3 seconds long at S4.

Collin Morris GOCUZ (1082) reports that the 1994 Quadrantids won't go down in the meteor scatter history books. In his opinion the shower is on a downward trend. It's not giving reflections like those experienced in the mid-1980s.

Actually, I think Collin's opinion rings true. A meteor shower stream doesn't have an even distribution.

For a number of years many suitably sized meteors may be encountered. However, in the last few years the earth has possibly been passing through less

DANISH AMATEUR RADIO STATION (G3SDL/FOCWN) Dave Court Egebakken 18 DK-3520 Farum DENMARK 73's PSE OSL TNX QSL LOC JO65ET TO RADIO YEAR RST DAY MONTH MODE 70NH G4ASR 92 17.51 າ 6 SSB 59 70 UK6MG 330 SMIRK 5580 DXCC 160 m 6m50CC 6m50cc HA. Py+ 14 42 07 35

chunkier sized rocks. (Actually the meteors are only about the size of grains of sand!)

Collin noticed the first indications of the shower late in the morning of January 3. He monitors the Irish TV carrier on 53.750MHz and reflections were well up on normal. Conditions on the

144MHz band were poor and remained that way for most of the day. But, around 2100UTC reflections improved to small shower standards.

According to GOCUZ the shower peaked at 0100UTC on January 4. (Reports from LA7DFA and S57EA also confirm this.). Even so reflections remained rather short with very few long bursts.

By the evening of January 4 the shower had completely disappeared. Between 2100UTC and 0230UTC on January 3/4 Collin made c.w. contacts with HA7UL, S51AT and YZ7UN.

Contacts on s.s.b. were also made by Collin with I1JTQ, I3LGP, SP9COO and 9A2PT. His best contact was with US5WU (KO20) giving him a new DXCC country and locator.

## **Meteor Showers**

The period between January 4 (Quadrantids) to the latter part of April is devoid of any usable meteor showers. The next good shower will be the April Lyrids and is reported

> by some astronomers to be good this year. Now where have I heard that before? The Lyrids

The Lyrids are calculated to peak at 0945UTC on Friday April 22. Although the predicted peak can be taken with a pinch of salt (highly suspect to our non-UK readers) calculations of path efficiencies are accurate. This is because the characteristics of the shower (Right Ascension and Declination) are easily defined.

From the basic information, it's simply a matter of performing calculations on a home PC. to show the best time versus direction and when the shower rises or sets. In the case of the April Lyrids the shower radiant is below the horizon between 1400 to 1830UTC.

In practice the shower is not at the required elevation for about three hours either side of these times. Therefore, it's not really worthwhile making long distance schedules between 1100 to 2130UTC.

The best times to beam in a particular direction are 2200 to 0200UTC (N/S), 0030 to 0330UTC (NE/SW), 0500 to 0900UTC (NW/SE) and 0600 to 1100UTC (N/S).

The shower is not particularly good in the east/west direction. This data is calculated for my QTH (I081MX) located 52N 3W but will generally be correct for most of the UK.

Calculations of peak times and path efficiencies are okay if you want to get the best results out of any particular shower. Generally speaking though, if you point your antenna towards any centre of activity, southeastern Europe (I, S5, T9, HG, OK) or Scandinavia (OH, SM) you'll normally find enough meteoric and amateur activity to keep you happy!

## Changes At Conference

Changes were made at the IARU Region 1 Conference regarding frequencies for meteor scatter operation. Two new segments for s.s.b. random operation have been introduced.

The new segments are 144.195 to 144.205MHz and 144.395 to 144.405MHz. Previously, the recommended allocation was 144.400 to 144.426MHz.

Although 144.200MHz has been used for many years its useage was actually dropped from the Region 1 Band Plan in 19811 No specific calling frequencies have been indicated.

The aim is to get operators to spread activity throughout the 10kHz wide sub-bands. Obviously the situation will be dynamic.

During non-shower periods I would normally expect s.s.b. stations to make calls on 144.200 or 144.400MHz (on c.w. it's 144.100MHz). During good shower periods stations should spread out ±5kHz of these frequencies.

In August, when the earth encounters the Perseids shower, it is hoped that stations will move even further out! The IARU Region 1 'letter' system although successful for c.w. useage has been discontinued for s.s.b. operation.

### Moonbounce Reports

Onto moonbounce now. I'm still receiving reports about the use by VE30NT of the 42m radio telescope on the 144, 430 and 1296MHz bands in the recent ARRL e.m.e. contest.

Geoff Findon G3TQF hastily set up a pair of 21element F9FT Yagis for the 430MHz band. They were horizontally polarised and spaced about 2m apart. A low noise amplifier using an NE41137 was mounted at the end of the coaxial phasing harness.

Including the changeover relay a noise figure of about 1dB was measured. He managed to hear VE3ONT from 1100 to 1230UTC on October 9, but signals were much weaker than expected.

The VE3ONT signals were only peaking S1 and Geoff suspects he may have had a fault in his receive system. He also heard them on November 7 on the

### 1.3GHz band.

A 2m dish with dual dipole EIA feed was used. This was connected to an I.n.a. with an MGF1402 GaAs f.e.t. giving a claimed noise figure of 0.9dB. An 80W power amplifier consisting of a pair of 8533s was also used.

The dish was manually adjusted in azimuth and elevation using a magnetic compass and plumb line. At 0800UTC weak c.w. signals were heard approximately 3dB above the noise floor.

Geoff called them several times on c.w., but their signals were broken up and too fast for his 12w.p.m. capability. Unfortunately at 0900UTC the moon dipped behind a large and very wet tree and VE30NT promptly disappeared!

One of the Canadian operators VE2ASO reports that the group are considering operation on the 50MHz and 10GHz bands during the ARRL contest later this year.

## The 50MHz Band

Now I'll turn to news of activity to come on the 50MHz band. From January 1 C31HK (JN02) was been allowed to operate from 50,000 to 52.000MHz. Previously he could only transmit above 50.200MHz.

The Ukrainian station of UU8JJ will be active this summer from various locations in the Crimea. He'll be using an FT-690 and a Yagi antenna.

Per-Einar Dahlen LA7DFA will be QRV from Jan Mayen (1050) between June to October. He will use the callsign JX7DFA. On the 50MHz band he will be using a Yaesu FT-767.

Per-Einar will also be active on the 144MHz band with 1kW output into 2 x 15element Yagis. This will make it possible for Per to work e.m.e., m.s., Au and Au-E.

In 1993, using 11dB less power (about 80W), he was heard on the 144MHz band by several stations over 2000km away. My QTH is 2125km away from JX so he should be able to make m.s. contacts with many stations in the UK.

For your information, a station running 1kW and a pair of Yagis should be able to work well equipped m.s. stations up to 2300km away without to much difficulty.

Dave Court G3SDL intends to operate from a number of European locations on the 50MHz band during 1994. On June 4 (to coincide with the UK Six Metre Group contest) he will operate from the island of Mon (JO64).

Between July 31 to August 6 he expects to operate from the island of Bornholm (J075). He's hopeful that some activity will also take place from the southern tip in locator J074.

Dave will use the callsign OZ3SOL from both of these Oanish islands. The card in Fig. 2 gives his QSL information.

Between June 29 to July 12 he will be active from Cyprus as 5B4/G3SDL. He will operate from locator KM65, a square not normally activated. An automatic beacon will run on 50.093MHz.

The 50MHz expedition of the year will no doubt be that organised by the committee of the UK Six Metre Group (UKSMG). The group were very honoured to receive official communication from the office of HM King Hussein of Jordan (JY1).

The official note stated that permission had been granted by the Royal Jordanian Radio Amateurs Society (RJARS) to operate a 50MHz station in Jordan. Thanks for this are due to Robin Bellerby G3ZYE of the Anglo-Jordanian Friendship Society.

The UKSMG plan to operate from Amman "around the clock" during the last week of May and all of June. The group have agreed to provide training sessions for members of the RJARS.

The group will also leave behind an antenna, transverter and beacon. Committed operators include GOJHC, G3KOX, G3WOS, G4CCZ, GJ4ICD and DL7AV. Each will go out for a two week session, so they can also have an opportunity to work Jordan.

A JY equipment fund has been set up in order to purchase equipment and offset some of the operator expenses. The UKSMG are requesting donations of £10 (\$15) from individuals.

In exchange for a donation you will receive a full colour photo QSL sent direct to your home, provided of course you work them! A list of all operators that have contributed will be displayed alongside the donated equipment.

Send your donations, stating clearly your callsign, name and address to: Byron Fletcher G6HCV, 2 Slade Gardens, Codsall, Wolverhampton, Staffs WV8 1BJ. Cheques should be made payable to The UK Six Metre Group. Cash can be



sent in your local currency if you wish.

### The Microwave Bands

In a recent edition I described e.m.e. tests carried out by WA7CJO on the microwave bands. He runs 350W output on the 10GHz band and was heard by GOAPI and G4JNT using only a 1.6m dish. Another station to hear

Notife's station to hear 10GHz e.m.e. signals from WA7CJO was Lyle Patison VK2ALU. His system consists of a 1.8m dish front-fed with a small feedhorn.

The receiver is located in front of the dish to keep losses to a minimum. The first stage consists of a G3WDG h.e.m.t. low noise amplifier. This feeds a second stage WB5LUA l.n.a. and then into a WDG002 down-converter.

The 144MHz i.f. is then connected to an Icom IC-202. On November 21 Lyle heard WA7CJO for 15 minutes.

Signals were marginal, peaking less than 1dB above the noise floor. However, even though signals were weak both callsigns being sent were copied.

It's amazing how much selectivity a pair of ears have! A sighting telescope was used to obtain a coarse fix on the moon.

The dish was then accurately pointed towards the moon using what is now the accepted method for e.m.e. on the 10GHz band. It simply means peaking up the dish for maximum received lunar noise.

The normal practice is to split off some of the receiver i.f. signal and amplify this in a wideband gain-block. The output is then fed to a power meter. Small changes in thermal noise are then noticed fairly easily.

## **Contests Coming**

A number of contests are coming, and I'll deal first with those on the 50MHz band. The UKSMG have organised a series of winter cumulative contests.

Although you may have missed the first contest in February, you might still be able to win. This is because the contest only requires you to enter the best two scores out of three sessions.

The second cumulative will be held on Sunday March 13 between 1000 to 1300UTC. The final event runs on Sunday April 10 at the same time. You don't have to be a member of the UKSMG to enter the contests.

If there's Sp-E about you might work some DK stations in the Czech Republic 50MHz contests. These are held every 3rd Sunday in the month between 0800 to 1200UTC.

Similarly, you might hear some Scandinavian activity on the 4th Tuesday in every month. Their 50MHz contests run between 1800 to 2200UTC. During the summer time they are held 1 hour later.

Moving up in frequency to the 70MHz band, I have details of two contests. The final session in a series of RSGB cumulative contests will be held on Sunday March 13 between 1000-1200UTC.

The RSGB are also holding a 70MHz fixed station contest on Sunday March 27. The duration has been cut by two hours and will be run from 0900 to 1300UTC.

And now, up to the microwave bands. On Sunday April 10 the RSGB are running fixed station contests on the 1.3 and 2.3GHz bands. The events are held between 1700 to 2100UTC.

That's all I have for you this month. Please send your reports to me at Yew Tree Cottage, Lower Maescoed, Herefordshire HR2 OHP or via packet radio @ GB7MAD or the DX Cluster system.



Fig. 2: The antenna array for the 144 and 430MHz bands at the QTH of DG4GAN. Andy Emmerson G8PTH begins his bi-monthly look at the ATV scene with the question what got you into amateur TV.



Can you remember what got you into amateur television? I doubt if one day you woke up and said to yourself, I think it's time I had a new interest - I know, I think I'll try amateur television.

For me, television was a matter of wonderment when I was young. Our family first had television back in 1956 when television was still a miracle.

It was certainly a miracle how my father managed to afford it, since TV receivers were genuinely expensive in those days, probably £1,000 in today's money. Fortunately you could rent them too, which is what millions of people did.

In those days the technology was aweinspiring, what with huge image orthicon cameras, fat cables snaking across the studios and rack upon rack of valves, switches and dials. Every Boy's Book of Engineering Marvels had pictures of this sort of kit. I guess it made a subliminal impression on me in the same way as any youngster who was allowed to look inside a steam engine cab, then wanted to be an engine driver when he grew up.

Years later I was in Foyles bookshop in London, looking around the technical shelves. I then came upon a copy of *CQ-TV*, the magazine of the British Amateur Television Club. The hapless owner is probably still wondering where that issue got to, but his loss was my gain!

Inside that copy of CQ-TV was a report of the CAT-70 convention and there were lots of pictures of private individuals playing with real big stuff, that same old studio equipment that's now pensioned off. Hey, this was obviously the game for mel

So, I joined BATC and the rest is history and I'm still fooling around with big, heavy TV technology. Amateur television has of course changed since those early days and the only people who still use that old gear are nuts like me who Fig. 1: Here's a proper ATV shack! Note the long cables and plenty of technical-looking gear, how a shack ought to look! Picture shows Dick G4RRX in Norwich transmitting to ON5NY on 30 June 1993.



Photograph by Paul Godfrey G8JBD in Lowestoft,

collect and restore it for its own sake.

In the ATV shack you can get away with much smaller (and far more sophisticated) equipment, with the potential to produce pictures of fabulous technical quality. Whether this promise is fulfilled is another matter, but that wasn't the point I was trying to make.

Using modern technology you can have a camera, vision mixer, preview monitor and transmitter all on one desk, which is great. But there are still people who enjoy creating virtually the same facilities and results at lower cost, using a mixture of second-hand and homebrew gear and this I think is the true spirit of amateur television.

I don't know exactly what equipment **Dick G4RRX** has in his shack but the photo (Fig. 1) I have this time certainly looks as if it's a good old mixture. I hope he takes this as a compliment!

## **Down To News**

Enough of ATV philosophy, down to some news. Eamonn Phelan EI9GO writes from Waterford in Eire, saying that he's trying to get the local club to put up an ATV repeater. The Response from the Radio Division of the Department of Communications has been positive, indicating that they will consider applications for experimental TV repeaters in the bands 1240-1300, 5650-5680 and 10000-10500MHz.

It's worth remembering that ATV in Ireland has a different status to Britain, in that amateurs there are considered experimenters rather than amateurs. You may think that's a pretty subtle distinction and it is. However, there is a logic to this and it allows the authorities to grant on occasion, extra facilities that normal amateur status would not warrant. That's how it was described to me.

Talking of microwave television on the amateur bands, I recently had a conversaton with **Bill GBCMK** in St. Leonards-on-Sea.

The conversation started with his news that the existing GB3VI (amplitude modulation) repeater serving Hastings is no longer supported by the official repeater group there and will have to be established elsewhere and relicensed (I have heard nothing about this officially).

Bill continued and told me that **Keith G8HGM** was seeking to start a new East Sussex f.m. TV repeater group. The repeater is likely to be sited possibly in Heathfield (a good location as that's where the BBC/ITV broadcast transmitter is).

Bill then expressed his own view, that with the amateur microwave spectrum becoming more crowded, television operators might have to give up f.m. operation on the grounds that it occupies too much bandwidth. In the space of one f.m. TV channel you could get two 8MHzbroad a.m. TV channels, he says.

The view on f.m. is an interesting point and can be argued all day and all night. I have no doubt that an a.m. TV signal would occupy less bandwidth but the problem of building linear power amplifiers at these frequencies forces most people to take the easy route and use Class C amplification with f.m. We'll have to see if any reliable and more important, easily reproducible, designs for Class A power amplifiers are promulgated.

## **Music Status**

Another interesting thought that has been put to me, regards the status of music on amateur television transmissions. (I have suppressed the callsign in case he has thought better of it since!).

In the olden days (when G3s were mere strips of lads) you were allowed to transmit one gramophone record a day for test purposes. My informant suggests this facility was withdrawn only for reasons of copyright.

But what if we wish to play 'test card music' to accompany beacon transmission on ATV repeaters? We need to use broad-spectrum quasirandom analogue audio tone sequences to test the frequency transmission characteristics of our wideband audio amplifiers? If the so-called copyrightfree music was used, the sort you can buy to accompany home-made camcorder movies, nobody would object on copyright grounds.

At the same time, because most of this music is pretty mediocre, you could reasonably argue that it was not being transmitted for entertainment purposes. What do you think? Is it worth proceeding with or arguing for?

That's your lot for this time. Let's have plenty more letters coming in for next time





## **The PW Shopping Arcade**

Welcome to the *Practical Wireless* 'Arcade'. In this section of the magazine, you'll be able to find all those important services 'under one roof' - just like the shopping arcades you see in the High Street.

Let you eyes 'stroll through' the Arcade every month and you'll find all departments open for business including: The Book Service, PCB Service, Binders and details of other *PW* Services. Make a regular habit of 'visiting' the Arcade, because in future, you'll have the chance of seeing special book offers and other bargains. And don't forget, this Arcade is open wherever you're reading *PW*!

## Services

### Queries:

Practical Wireless, PW Publishing Ltd., Arrowsmith Court, Station Approach, Broadstone, Dorset BH18 8PW.

We will always try to help readers having difficulties with *Practical Wireless* projects, but please note the following simple rules:

1: We cannot deal with technical queries over the telephone.

2: We cannot give advice on modifications either to our designs, to

commercial radio , TV or electronic equipment.

3: All letters asking for advice **must** be accompanied by a stamped self-addressed envelope (or envelope plus IRCs for overseas readers).
4: Make sure you describe the problem adequately, with as much detail as you can possibly supply.

5: Only one problem per letter please.

## **Back Numbers**

Limited stocks of many issues of *PW* for past years are available at £2.00 each including post and packing. If the issue you want is not available, we can photocopy a specific article at a cost of 85p per article or part of article. Over the years, *PW* has reviewed many items of radio related equipment. A list of all the available reviews and their cost can be obtained from the Editorial Offices at Arrowsmith Court, Station Approach, Broadstone, Dorset BH18 8PW for a stamped self-addressed envelope.

## **Binders**

PW can provide a choice of binders for readers' use. Plain blue binders are available, each holding 12 issues of any A4 format magazine. Alternatively, blue binders embossed with the PW logo in silver can be supplied. The price for either type of binder is £5.50 each (£1 P&P for one, £2 for two or more).

Send all orders to PW Publishing Ltd., FREEPOST, Arrowsmith Court, Station Approach, Broadstone, Dorset BH18 8PW.

## **Constructional Projects**

Components for *PW* projects are usually readily available from component suppliers. For unusual or specialised components, a source or sources will be quoted.

Each constructional project is given a rating to guide readers as to the complexity.

**Beginner:** A project that can be tackled by a beginner who is able to identify components and handle a soldering iron.

Intermediate: A fair degree of experience of building radio or electronic projects is assumed, but only basic test equipment will be needed to complete any tests and adjustments.

Advanced: A project likely to appeal to the experienced constructor. Access to workshop facilities and test equipment will often be required. Definitely not for the beginner to attempt without assistance.

## Mail Order

All items from *PW* are available Mail Order, either by post or using the 24hr Mail Order Hotline (0202) 659930. Payment should be by cheque, postal order, money order or credit card (Mastercard and Visa only). All payments **must** be in sterling and overseas orders **must** be drawn on a London Clearing Bank.

Practical Wireless, April 1994



Rob Mannion G3XFD takes a look at a selection of books that would make welcome additions to your shack bookshelf.

Amateur Radio For Beginners. By Victor Brand G3JNB. Published by the RSGB. Well known radio amateur

Victor Brand

G3.INB.



describes in a very practical fashion, just how you can discover the amateur radio hobby. Victor tells you about the hobby, how to build your first radio and introduces you to listening and how to understand what you hear!

£3.50 plus P&P from the *PW* Book Service.

Revision Questions For The Novice RAE. Esde Tyler GOAEC. Published by the RSGB. Esde Taylor

GOAEC writes the Novice pages in the RSGB's *Radio Communications* magazine and has much experience in helping students through the Novice RAE. This book, although primarily aimed at providing revision for the NRAE, also gives the newcomer a thorough look at what's involved in studying for and becoming a Novice Radio Amateur, as it's packed with useful information.

£5 plus P&P from the PW Book Service.





antenna ideas and most operators should find at least one they could use. Theory is kept to the minimum, although the author ensures there's enough information for you to learn about your new antenna. A useful, helpful and very practical guide. £8.50 plus P&P from the *PW* Book Service.

HF Antennas For All Locations. Les Moxon G6XN. Published by the RSGB. This is the second edition of Les Moxon's book, which



can really be considered as a handbook on h.f. antennas. Although it's aimed at providing ideas for h.f. antennas, the accompanying theory of propagation, feeding antennas and the many other topics covered will also provide the reader with a useful reference guide. £13.95 plus P&P from the *PW* Book Service.

To order any of the books reviewed here please use the order form on page 57 of this issue.



The books listed have been selected as being of special interest to our readers. They are supplied direct to your door. Some titles are overseas in origin.

TO ORDER:

PLEASE USE THE ORDER FORM AT THE END OF THIS SECTION.

## LISTENING GUIDES

AIR BAND RADID HANDBOOK

4th Edition

Extensively

revised & updated

David J. Smith

(October 1992)

Air band radio

listening enables you to

listen-in on the

AIR RADIO H. 4th e	JI Smith BAND ANDBOOI dition ised and updated

conversations between aircraft and those on the ground who control them, and is an increasingly popular and fascinating hobby. A new chapter on military air band has been added. The author, an air traffic controller, explains more about this listening hobby. 190 pages. £7.99

## THE COMPLETE SHORT WAVE LISTENER'S HANDBODK 3RD EDITION Hank Bennett, Harry Helms & David Hardy

This book is a comprehensive guide to the basics of short wave listening. Everything you need to get started as an s.w.l. is explained in a clear and easily understood manner. Receivers, antennas, frequencies, propagation, Q-codes, etc. are all covered. 294 pages. £14.95.

## DIAL SEARCH 1992/94

## **George Wilcox**

The listener's check list and guide to European radio broadcasting. Covers m.w. I.w., v.h.f. & s.w., including two special fold-out maps. Also includes a full list of British stations, a select list of European stations, broadcasts in English and 'Making the Most of Your Portable'. *46 pages*: £4.25

## FLIGHT ROUTINGS 1993

Compiled by T.T. & S.J. Williams This guide was produced with the sole aim of assisting airband listeners to quickly find details of a flight, once they have identified an aircraft's callsign. Identifies the flights of airlines, schedule, charter, cargo and mail, to and from the UK and Eire and overflights between Europe and America. 122 pages. O/P

### FERRELL'S CONFIDENTIAL FREQUENCY LIST 8th Edition

Compiled by Geoff Halligey Spirally bound, this easy-to-use reference book covers 1.6 - 28MHz in great depth, all modes and utility services, with new reverse frequency listing showing every known frequency against each callsign, who's using what frequency and mode, what's that callsign? These are some of the answers this book will help you find. 544 pages. £17.95

**GUIDE TO FACSIMILE STATIONS** 13th Edition Joerg Klingenfuss The new edition of this super reference

book covers the world's facsimile stations, their frequencies and methods of working. There is a section covering the equipment needed to receive FAXes over the radio. To give you an idea of what is available there are many pages of off-air received FAX pictures. 392 pages. £18.00

### GUIDE TO UTILITY STATIONS

## 12th Edition

Joerg Klingenfuss This book covers the complete short wave range from 3 to 30MHz together with the adjacent frequency bands from 0 to 150kHz and from 1.6 to 3MHz. It includes details on all types of utility stations including FAX and RTTY. There are 19549 entries in the frequency list and 3590 in the alphabetical callsign list plus press services and meteorological stations. Included are RTTY & FAX press and meteor schedules. There are 11800 changes since the 10th edition 534 pages. £24.00

### **HF OCEANIC AIRBAND COMMUNICATIONS** 4th Edition **Bill Laver**

HF aircraft channels by frequency and band, main ground radio stations European R/T networks and North Atlantic control frequencies. 31 pages. £3.95

### INTERNATIONAL RADIO STATIONS GUIDE BP255

Peter Shore As in 'Broadcast Roundup', his column in PW, Peter Shore has laid this book out in world areas, providing the listener with a reference work designed to guide around the ever-more complex radio bands. There are sections covering English language transmissions, programmes for DXers and s.w.l.s. Along with sections on European medium wave and UK f.m. stations. 266 pages. £5.95

## INTERNATIONAL VHE EM GUIDE

7th Edition. Julian Baldwin G3UHK & Kris Partridge **G8AUU** This book gives concise details of

repeaters & beacons world-wide plus coverage maps & further information on UK repeaters. 70 pages. £2.85

### MONITORING THE YUGOSLAV CONFLICT Langley Pierce

A guide to movitoring the Yugoslav radio transmissions of the UN, aircraft and shipping engaged in the civil war in the former Yugoslavia. 28 pages. £4.85

### NEWNES SHORT WAVE LISTENING HAND BOOK

Joe Pritchard G1UQW A technical guide for all short wave listeners. Covers construction and use of sets for the s.w.l. who wants to explore the bands up to 30MHz. Also covers the technical side of the hobby from simple electrical principles all the way to simple receivers 276 pages. £15.95

### POCKET GUIDE TO RTTY AND FAX STATIONS **Bill Laver**

A handy reference book listing RTTY and FAX stations, together with modes and other essential information. The listing is in ascending frequency order, from 1.6 to 26.8MHz.

## 57 pages. £3.95

## **RADID LISTENERS GUIDE 1994**

Clive Woodyear This is the third edition of this radio listener's guide. Simple-to-use maps and charts show the frequencies for radio stations in the UK. Organised so that the various station types are listed separately, the maps are useful for the travelling listener. Articles included in the guide discuss v.h.f aerials, RDS, the Radio Authority and developments from Blaupunkt. 68 pages. £3.45

## SHORT WAVE INTERNATIONAL

FREQUENCY HANOBOOK Formerly the Confidential Frequency List and re-published in April 93, this book covers 500kHz-30MHz. It contains duplex and channel lists, callsigns, times and modes, broadcast listing and times. 192 pages, £9.95

### **UK SCANNING DIRECTORY 3rd Edition**

This spiral bound book lists over 12000 UK spot frequencies from 25MHz to 1.213GHz. Articles on scanning in the UK. 250 pages. £16.95

## **VHF/UHF SCANNING FREQUENCY GUIDE**

This book gives details of frequencies from 26MHz to 12GHz with no gaps and who uses what. Completely revised and enlarged (February 1993), there are chapters on equipment requirements as well as antennas, the aeronautical bands, as well as the legal aspect of listening using a scanner 156 pages, O/P

### WORLD RADIO TV HANDBOOK 1994

Country-by-country listing of I.w., m.w. & s.w. broadcast and TV stations. Receiver test reports, English language broadcasts. The s.w.l.'s 'bible', £15.95.

## SATELLITES

## NEWNES GUIDE TO SATELLITE TV

NEWNES GUIDE TO SATELLITE TV Derek Stephenson This book, the 2nd edition, is a hard bound volume, printed on high quality paper. The author is a satellite repair and installation engineer and the book covers all information needed by the installation engineer, the hobbyist and the service engineer to understand the theoretical and practical aspects of satellite reception with dish installation and how to trouble-shoot when picture quality is not un to anticipated picture quality is not up to anticipated reception. Mathematics has been kept to a minimum. 284 pages. O/P

SATELLITE BOOK - A Complete Guide to Satellite TV Theory and Practice John Breeds This book deals almost exclusively with television broadcast satellites and is a comprehensive collection of chapters on topics, each written by a expert in that field. It appears to be aimed at the professional satellite system installer, for whom it is invaluable, but it will be appreciated by a much wider audience - anyone interested in satellite technology. satellite technology. 280 pages. £30.00



SATELLITE EXPERIMENTER'S HANDBOOK 2nd Edition Martin Davidoff K2UBC The book is divided into lour main sections -History, Getting Started, Technical Topics and Appendices. It provides information on spacecraft built

spacecraft built by, and for, radio amateurs. In addition, it discusses weather, TV-broadcast and other satellites of interest to amateurs. 313 pages. £14,50

## SATELLITE TELEVISION

SAIELLITE TELEVISION A layman's guide Peter Pearson Pictures from space, that's what satellite television is all about. Orbiting satellites, 35000km high, receive TV signals from stations on the earth and re-transmit them back again. This book explains all you need to know to set up your own satellite TV to know to set up your own satellite TV terminal at home, dish and accessories, cable and tuner 73 pages. £1.00

## SATELLITE TELEVISION INSTALLATION GUIDE 2nd Edition

John Breeds A practical guide to satellite television. Detailed guide-lines on installing and aligning dishes based on practical experience. 56 pages. £13.00

### WEATHER SATELLITE HANDBOOK 4th edition Dr Ralph E. Taggart WB8DQT

This book explains all about weather satellites, how they work and how you can receive and decode their signals to provide the fascinating pictures of the world's weather. Plenty of circuit diagrams and satellito arguing and constant satellite predicting programs. 192 pages. £14.50



customers only.

## AMATEUR RADIO

## ALL ABOUT VHF AMATEUR RADIO

W. 1. Orr W6SA1 Written in non-technical language, this book provides information covering important aspects of v.h.f. radio and tells you where you can find additional data. If you have a scanner, you'll find a lot of interesting signals in the huge span of frequencies covered, 100-300MHz & 50, 420, 902 & 1250MHz bands. 163 pages, £9.50

### AMATEUR RADIO CALL BOOK (RSGB)

Latest Edition Over 60000 callsigns are listed including El stations. Now incorporates a 122-page section of useful information for amateur radio enthusiasts and a new novice callsign section. 444 pages. £9.50

### ARRI HANDBOOK FOR RADIO AMATEURS 1994

This is the 70th edition of this handbook and contains the best information from previous issues. New for this edition is some information on feedback-loop design for power supplies, a new gel-cell charger project, updates on antenna systems and new coverage of baluns, propagation programs are compared and colour SSTV and telephone FAX machines are also covered. Finally there's a new section on 'for the workbench' with new projects for the reader to build. 1214 pages. £18.95

### ARRI OPERATING MANUAL

Another very useful ARRL book. Although written for the American amateur, this book written for the American amateur, this book will also be of use and interest to the UK amateur. Topics covered range from short wave listening through operating awards to repeaters, operating and satellites. 684 pages. £12.95

### **ARRL SATELLITE ANTHOLOGY**

The best from the Amateur Satellite News column and articles out of 31 issues of *QST* have been gathered together in this book. The latest information on OSCARs 9 through 13 as well as the RS satellites is included. Operation on Phase 3 satellites (OSCAR 10 and 13) is covered in detail. 97 pages. £5.95



ARRL UHF MICROWAVE EXPERI-MENTER'S MANUAL Various Authors A truly excellent manual for the keen microwave enthusiast and for the budding 'microwaver'. With

contributions

from over 20 specialist authors. Chapters covering techniques, theory, projects, methods and mathematics. 446 pages. £14.50

## FAULT FINDING

### **GETTING THE MOST FROM YOUR MULTIMETER** BP239 R A Penintd

This book is primarily aimed at beginners. It covers both analogue and digital multi-meters and their respective limitations. All kinds of testing is explained too. No previous knowledge is required or assumed. 102 pages, £2.95



## OW TO USE OSCILLOSCOPES & OTHER TEST EQUIPMENT BP267

R.A. Penfold Hints and ideas on how to use the test equipment you have, to check out, or fault find on electronic circuits. Many diagrams of

typical waveforms and circuits, including descriptions of what waveform to expect

## COMPLETE DX'ER

**Bob Locher** This book covers equipment and operating techniques for the DX chaser, from beginner to advanced. Every significant aspect of DXing is covered, from learning how to really listen, how to snatch the rare ones out of the pile-ups and how to secure that elusive QSL card. 204 pages. £7.95

### HINTS AND KINKS FOR THE BADIO AMATEUR

Edited by Charles L. Hutchinson and David Newkirk

A collection of practical ideas gleaned from the pages of *QST* magazine. Plenty of projects to build, hints and tips on interference, c.w. and operating and snippets of information from amateurs who've tried and tested the idea. 129 pages. £4.95

## HOW TO PASS THE RADIO AMATEURS' EXAMINATION (RSGB) Clive Smith G4FZH and George Benbow G3HR

The background to multiple choice exams and how to study for them with sample RAE paper for practice plus maths revision and how to study for the exam. The majority of this book is given to sample examination papers so that candidates can familiarise themselves with the examination and assess their ability. 88 pages. £6.95.

## INTRODUCTION TO AMATEUR COMMUNICATIONS SATELLITES BP290. A. Pickard This book describes several currently available systems, their connection to an

appropriate computer and how they can be operated with suitable software. The results of decoding signals containing such information as telemetry data and weather pictures are demonstrated. 102 pages. £3.95

## INTRODUCTION TO AMATEUR RADIO BP257

1. D. Poole This book gives the newcomer a comprehensive and easy to understand guide through amateur radio. Topics include operating procedures, jargon, propagation and setting up a station. 150 pages. £3.50

### INTRODUCTION TO RADIO WAVE PROPAGATION BP293 J.G. Lee

J.G. Lee How does the sun and sunspots affect the propagation of the radio waves which are the basis of our hobby? They affect the ionosphere, but differing frequencies are treated differently. Find out how to use charts to predict frequencies that will noise have on the signal? Eind out with this how. 116 on the signal? Find out with this book. 116 pages. £3.95

## INTRODUCTION TO VHE/UHE FOR RADIO AMATEURS BP281 I.D. Poole

An excellent book to go with the new Novice or full callsign. Nine chapters and an appendix deal with all aspects and frequencies from 50 to 1300MHz. Topics

with particular faults, or distortion in audio amplifiers. 104 pages. £3.50

## MORE ADVANCED TEST EQUIPMENT CONSTRUCTION BP249 R.A. Penfold

A follow on from Test Equipment Construction (BP248) this book looks at digital methods of measuring resistance, voltage, current, capacitance and frequency. Also covered is testing semi-conductors, along with test gear for general radio related topics. 102 pages. £3.50

## TROUBLESHOOTING WITH YOUR TRIGGERED-SWEEP OSCILLOSCOPE

Robert L. Goodman This book steers you through the various features - old and new - that scope technology provides and is an invaluable guide to getting the best out of your scope. An overview of available scopes will help you choose the one that best suits your needs. Areas covered include spectrum analysis, test applications, multiple-trace displays, waveform analysis, triggering, magnified sweep displays, analogue and digital scopes, etc. 309 pages. £17.50.

## MORE ADVANCED USES OF THE MULTIMETER BP265

R.A. Penfold This book is primarily intended as a follow-

Practical Wireless, April 1994

include propagation, descriptions of the bands, antennas, receivers, transmitters and a special chapter on scanners. 102 pages. £3.50

## PASSPORT TO AMATEUR RADIO Reprinted from PW 1981-1982

The famous series by GW3JGA, used by thousands of successful RAE candidates in their studies. Plus other useful articles for RAE students including emission codes, explanations of diodes, s.s.b. and decibels. 87 pages, £1.50

## PRACTICAL GUIDE TO PACKET OPERATION IN THE UK Mike Mansfield G6AWD

Introduces the concept of packet radio to the beginner. Problem areas are discussed and suggestions made for solutions to minimise them. Deals with the technical aspects of packet taking the reader through setting up and provides a comprehensive guide to essential reference material. 220 pages. £9.95



Edited by Bob Schetgen Operating QRP is fun. The equipment is generally simple and easy to build, but often performs like more sophisticated commercial equipment. Some

ORP CLASSICS

**QRP Field Day stations operate a full 27** hours on a car battery - it's the perfect equipment for emergency communication when the power fails. Extracts from QST and the ARRL Handbook. 274 pages. £9.95

## RADIO AMATEUR CALLBOOK INTERNATIONAL LISTINGS 1994 72nd Edition

The only publication listing licensed radio amateurs throughout the world. Also includes DXCC Countries list, standard time chart, beacon lists and much more. Over 1400 pages. £19.50

## RADIO AMATEUR CALLBOOK NORTH AMERICAN LISTINGS 1994 72nd Edition Listings of US amateurs (including Hawaii).

Also contains standard time chart, census of amateur licences of the world, world-wide QSL bureau, etc. Over 1400 pages, £19.50

### RADIO AMATEUR'S QUESTIONS & ANSWER REFERENCE MANUAL 4th Edition

## R. E. G. Petri G8CCJ

This book has been compiled especially for students of the City and Guilds of London Institute RAE. It is structured with carefully selected multiple choice questions, to progress with any recognised course of instruction, although is is not intended as a text book. 280 pages. £7.95

up to BP239, Getting the most from your Multi-meter. By using the techniques described in this book you can test and analyse the performance of a range of components with just a multi-meter (plus a very few inexpensive components in some cases). The simple add-ons described extend the capabilities of a multi-meter to make it even more useful. 96 pages. £2.95

OSCILLOSCOPES, HOW TO USE THEM, HOW THEY WORK **3rd Edition** 

## lan Hickman

This book describes oscilloscopes ranging from basic to advanced models and the accessories to go with them. Oscilloscopes are essential tools for checking circuit operation and diagnosing faults, and an enormous range of models is available. 248 pages. £15.95

## MORSE INTRODUCING MORSE. Collected Articles fram PW 1982-1985

## Ways of learning the Morse Code, followed by constructional details of a variety of keys including lambic, Triambic and an Electronic Bug with a 528-bit memory as well as a practice oscillator and Morse tutor. 48 pages. £1.25

### SECRET OF LEARNING MORSE CODE. Mark Francis

Updates for the Novice Licence. Designed to make you proficient in Morse code in the shortest possible time, this book points out many of the pitfalls that beset the student. 84 pages. £4.95

### **BAE MANUAL RSGB** G.L.Benbow G3HB

The latest edition of the standard aid to studying for the Radio Amateurs' Examination. Update Altinateurs Examination. Update Altinateurs revisions to the syllabus. Takes the candidate step-by-step through the course. 127 pages. £6.95.

## **BAE REVISION NOTES**

KAE KEVISION NOTES George Benhow G3HB If you're studying for the Radio Amateur's Examination, this book could be useful. It's a summary of the salient points of the Radio Amateurs' Examination Manual, the standard textbook for the exam. It's A5 size and therefore can be carried with you wherever you go. Easy-to-read, it's divided into 13 chapters with topics like receivers, power supplies, measurements, operating procedures, licence conditions and a summary of the formulae all dealt with. 92 pages. £4.00

### VHF/UHF DX BOOK

Edited lan White G3SEK An all round source of inspiration for the v.h.f/u.h.f. enthusiast. Written by acknowledged experts this book covers just about everything you need to know about the technicalities of v.h.f./u.h.f. operating. 270 pages. £18.00

## W1FB's DESIGN NOTEBOOK Doug DeMAW W1FB

Doug DeMAW WIFB This book is aimed at the non-technical amateur who wants to build simple projects and obtain a basic understanding of amateur electronics. Your workshop does not need to be equipped like an engineering lab to be successful as an experimenter. Don't let a lack of test equipment keep you from enjoying the thrills of experimentation. 195 pages. £8.50

## W1FB'S HELP FOR NEW HAMS

Doug DeMaw W1FB This book covers everything from getting acquainted with new equipment to constructing antennas, station layout, interference and operating problems to onthe-air conduct and procedures. 155 pages. £6.95

W1FB's QRP NOTEBOOK 2nd Edition. Doug De Maw W1FB The new improved and updated 2nd edition of this book, covers the introduction to QRP, construction methods, receivers and transmitters for QRP. This workshop-notebook style publication, which is packed with new designs for the keen QRP operator, also covers techniques, accessories and has a small technical reference section. 175 pages. £7.95

## YOUR GATEWAY TO PACKET RADIO

Stan Horzepa WA1LOU What is packet radio good for and what uses does it have for the 'average' amateur? What are protocols? where, why, when? Lots of the most asked questions are answered in this useful book. It included details of networking and space communications using packet. 278 pages. £8.95

## TELEVISION

## ATV COMPENDIUM

Mike Wooding G6IQM This book is for those interested in amateur television, particularly the home construction aspect. There isn't a 70cm section as the author felt this was covered in other books. Other fields such as 3cm TV, are covered in depth. A must for the practical ATV enthusiast. 104 pages. £3.00

## GUIDE TO WORLD-WIDE TELEVISION TEST CARDS. Edition 3

Keith Hamer & Garry Smith Completely revised and expanded, this is a very handy and useful reference book for the DXTV enthusiast. Over 200 photographs of Test Cards, logos, etc., world wide 60 pages. £4.95





ARRL ELECTRONICS OATA BOOK Ooyg OeMaw WIFB Back by popular demand, completely revised and expanded, this is a handy reference book for the r.f. designet, technician, amateur and experimenter. Topics include components and materials, inductors and transformers, networks & filters, digital backgene income technical income basics and antennas and transmission lines. 260 pages, £8.95

### AUDIO

## Elements of Electronics - Book 6 BP111 F.A. Wilson This book studies sound and hearing, and

examines the operation of microphones, loudspeakers, amplifiers, oscillators, and both disk and magnetic recording. Intended to give the reader a good understanding of the subject me reader a good understanding of the subject without getting involved in the more complicated theory and mathematics. 308 pages. £3.95

## BEGINNERS GUIDE TO MODERN ELECTRONIC COMPONENTS BP285. R.A.

This book covers a wide range of modern components. The basic functions of the components are described, but this is not a book on electronic theory and does not assume the reader has an in-depth knowledge of electronics. It is concerned with practicalities such as colour codes, deciphering code numbers and suitability. 166 pages. £3.95

## EVERYDAY ELECTRONICS DATA BOOK

Mike Tooley BA This book is an invaluable source of information of everyday relevance in the world of electronics. It contains not only sections which deal with the essential theory of electronic circuits, but it also deals with a wide range of practical electronic applications. 250 pages. £8.95

## FILTER HANOBOOK

FILTER HANDBOOK A Practical Design Guide Stefan Niewiadomski A practical book, describing the design process as applied to filters of all types. Includes practical examples and BASIC programs. Topics include passive and active filters, worked examples of filter design, switched capacitor and switched resistor filters and includes a comprehensive catalogue of pre-calculated tables. 135 pages. E30.00

## AN INTRODUCTION TO THE ELECTROMAGNETIC WAVE BP315 F. A. Wilson This little book deals effectively with a

This interbook bears energievely with a difficult abstract subject - the invisible electromagnetic wave. Aimed at the beginner, the book with its basic approach to electromagnetics, antennas, waves, propagation and constraints is a good

starting point, complete very simple but clear diagrams and the minimum of mathematics. 122 pages. £4.95.

## FROM ATOMS TO AMPERES BP254


FRUM ATUMS TO AMPERES *BP234* EAWilson Explains in simple terms the absolute fundamentals behind electricity and electronics. Topics include the use of S1 units, gravity, magnetism, light, the electron, conduction in solids and electrical generators. 244 pages. £3.50

## NEWNES PRACTICAL RF HANOBOOK

lan Hickman This book provides an easy-to-read Inis book provides an easy-to-read introduction to modern r.f. circuit design. It's aimed at those learning to design r.f. circuitry and users of r.f. equipment such as signal generators and sweepers, spectrum and network analysers. 320 pages. £16.95

### PRACTICAL ELECTRONICS CALCULATIONS AND FORMILLAP

AND FURMULAE BP53. F. A. Wilson Written as a workshop manual for the electronics enthusiast, there is a strong practical bias and higher mathematics have been avoided where possible. 249 pages. £3.95



lines standing waves, antenna matching, reflected powe and antenna tuners. 323 pages. £14.50

## SOLIO STATE DESIGN FOR THE RADIO

SOLIO STATE OESIGN FOR THE RADIO AMATEUR Les Hayward W7ZOI & Doug OeMaw W1FB Back in print by popular demand! A revised and corrected adition of this useful reference book covering all aspects of solid-state design. Topics include transmitter design, power amplifiers and matching networks, receiver design, test equipment and portable gear. 256 pages £10.95

## TRANSMISSION LINE TRANSFORMERS

TRANSMISSION LINE TRANSPORMERS Jerry Sevice W2FMI This is the second edition of this book, which covers a most intriguing and confusing area of the hobby. It should enable anyone with a modicum of skill to make a balun, etc. Topics include analysis, characterisation, transformer parameters, baluns, multimatch transformers and simple test equipment. 270 pages. £13.50

keeping, QSL cards, satellite predictions and

James L Turley James Murley A friendly, comprehensive introduction to every personal computer - including Macsl This book is packed with valuable tips on every aspect of computer technology available today and will help you to get comfortable with your computer fast. 438 pages. £14.95

UPGRADE YOUR IBM COMPATIBLE AND SAVE A

BUNDLE Second Edition Aubrey Pilgrim Aimed at the owners of the IBM compatible computer, this book provides a very straightforward and easy to read guide on upgrading. The author has adopted a friendly and informative style and the there are many excellent illustrations. Typically American in approach and style, the book provides much information and an excellent read.

information and an excellent read.

245 pages. £16.95

antenna design as well as showing how to control a radio with a computer.

PCs MADE EASY. Second Edition

363 pages. £15.95

BUNDIE

## COMPUTING

Hash Paries Kallo ----

BASIC PACKET BADIO BASIC PACKET HADID Joe Kasser W3/G3ZCZ Joe, who has worked on packet radio for some time, is the author of the excellent Lan-Link excellent Lan-Link computer program. So it comes as no surprise that it features in this book. Well suited to beginners

and experts alike this book is a mine of information

## 364 pages. £19.95 INTRODUCTION TO COMPUTER COMMUNICATIONS (AN) BP177

## R. A. Penfold

Details of various types of modem and their applications, plus how to interconnect computers, modems and the telephone system. Also networking systems and RTTY. 72 pages. £2,95

### NEWNES AMATEUR RADIO COMPUTING HAND ROOK

BOOK Joe Pritchard G1UQW Shows how radio amateurs and listeners can "listen' to signals by reading text on a computer screen. This book also covers the application of computers to radio 'housekeeping' such as log-

## INTERFERENCE

## INTERFERENCE HANDBOOK (USA)

William R. Nelson WASFOG How to locate & cure r.f.i. for radio amateurs, CBers, TV & stereo owners. Types of interference covered are spark discharge, electrostatic, power line many 'cures' are suggested. 230 pages 19:50

RADIO

AIR & METEO CODE MANUAL 3th Edition

13th Edition. Joerg Klingenfuss Detailed descriptions of the World Meteorological Organisation Global Telecommunication System operating FAX and RTTY meteo stations, and its message format with decoding examples. Also detailed description of the Aeronautical Fixed Telecommunication Network amongst others. 358 pages. £18.00

## HIGH POWER WIRELESS FOUIPMENT

HIGH POWER WIRELESS EQUIPMENT Articles from Practical Electricity 1910-11 Edited by Henry Walter Young A reprint of interesting practical articles from the very early days of radio, when materials and methods described are from another era. Subjects covered ranges from aerials through detectors to things like Tesla and his wireless age. *39 pages*, E7.70

## MARINE SSB OPERATION

Manine SSB UPERATION J. Michael Gale How do you stay in touch when you sail off over the horizon and into the blue? What you need is a single sideband radio, a murine s.sb. This book explains how the system works, how to choose and install your set and how to get the best out of it. There is also a chapter on amateur radio with the emphasis on the increasingly important maritime mobile nets. *96 pages*. **E9.95** 

## MARINE VHF OPERATION

J. Michael Gale A v.h.f. radiotelephone is essential equipment for any sae-going boat, but what can you do with it? Who can you call, and how do you make contact? Which channel do you use, and why? What is the procedure for calling another boat, calling the family through the telephone system, or making a distress call? This book will tell you. 47 pages. £6.95.

## PASSPORT TO WORLO BANO RADIO 1994

PASSPORT TO WORLD BAND RADIO 1994 This bock gives you the information to explore and enjoy the world of broadcast band ilstening, It includes features on different international radio stations, receiver reviews and advice as well as the hours and language of broadcast stations by frequency. The 'blue pages' provide a channel-to-channel guide to world band schedules. 416 pages. £14.50.

## **RADIOTELETYPE CODE MANUAL 12th Edition**

Joerg Klingenfuss This book gives detailed descriptions of the characteristics of telegraph transmission on short waves, with all commercial modulation types including voice frequency telegraphy and comprehensive information on all RTTY systems and c.w. alphabets. 96 pages. £11.00

SCANNERS 2 Peter Rouse GUIDKO The companion to Scanners, this provides even more information on the use of the v.h.f. and u.h.f. communications band and gives constructional details for accessories to improve the performance of scanning equipment. 261 pages. £10.95



## SHORT WAVE COMMUNIC-Peter Rouse GU10KD

GUTOKD Covers a very wide area and so provides an ideal introduction to the hobby of radio communications. International frequency listings for aviation, marine, military, space launches. search and rescue, etc. Chapters on basic radio propagation, how to work your radio and what the controls do, antennas and band plans. 187 pages. £8.95

### SHORT WAVE RADIO LISTENERS' HANOBOOK . Arthur Miller

Arthur Miller In easy-to-read, non-technical language, the author guidas the reader through the mysteries of amateur, broadcast and CB transmissions. Topics cover equipment needed, identification of stations heard & the peculiarities of the various bands. 207 pages. £7.99

## WORLDWIDE HF RADIO HANDBOOK

Martyn R. Cooke This book lists high frequencies used by aircraft and aeronautical ground stations. Divided into sections, Military, Civil, etc. The book should be easy to use. 124 pages. £6.95

### WRTH EQUIPMENT BUYERS GUIDE 1993 Edition Willem Bos & Jonathan Marks

A complete and objective buyer's guide to the current short wave receiver market. For the novice and the experienced listener, this guide explains how to make sense of the specifications and select the right radio for your listening needs. 270 pages. £15.95

1934 OFFICIAL SHORT WAVE RADIO MANUAL Edited by Hugo Gernsback A fascinating reprint from a bygone age with a directory of all the 1934 s.w. receivers, servicing information, constructional projects, circuits and ideas on building vintage radio sets with modern parts. 260 pages. £11.60

## CONSTRUCTION

CIRCUIT SOURCE BOOK 2 BP322 R. A. Penfold This book, as its name implies, is a source book of circuits. The circuits provided are mostly of interest to the electronics enthusiast are are almost all based on integrated circuits. Topics covered include various oscillators, monostables, timers, digital and power supply circuits. 214 pages. £4.95.

## **COIL DESIGN AND CONTRUCTION MANUAL**

B.B. Babani Covering audio to r.f. frequencies, this book has designs for almost everything. Sections cover such topics as mains and audio output transformers, chokes and r.f. coils. What is the required turns ratio? This book will show you how to find out. Text and tables. *106* pages. **£2.50** 

## HOW TO DESIGN AND MAKE YOUR OWN

HOW TO DESIGN AND MAKE YOUR OWN PCBs BP121 R. A. Penfold The purpose of this book is to familiarise the reader with both simple and more sophisticated methods of producing p.c.b.s. The emphasis of the book is very much on the practical aspects of p.c.b. design and construction. 66 pages. £2.50

### MORE ADVANCED POWER SUPPLY PROJECTS BP192 R. A. Penfold

The practical and theoretical aspects of the circuits are covered in some detail. Topics include switched mode power supplies, precision regulators, dual tracking regulators and computer controlled power supplies, etc. 92 pages. 62.95

## PROJECTS FOR RADIO AMATEURS AND

SWLS BP304 R. A. Penfold

This small book covers the construction and use of radio frequency and intermediate

frequency projects, and audio frequency projects. Under the first heading ideas include a crystal calibrator, an antenna tuning unit, a wave trap, a b.t.o. and other useful projects. On the audio side projects include a bandpass filter, a by-pass switch, a cw/RTTV decoder and many other practical ideas and suggestions for the home constructor. 92 pages. £3.95.

## POWER SUPPLY PROJECTS BP76

R. A. Penfold This book gives a number of power supply designs including simple unstabilised types, fixed voltage regulated types and variable voltage stabilised designs. 89 pages. £2.50

## SHORT WAVE SUPERHET RECEIVER CONSTRUCTION BP276 R.A. Penfold

A general purpose receiver to build, from antenna to audio, described in understandable English. 80 pages. £2.95

TEST EQUIPMENT CONSTRUCTION BP248. R.A. Penfold Describes, in detail, how to construct some simple and inexpensive, but extremely useful, pieces of test equipment. Stripboard layouts are provided for all designs, together with wiring diagrams where appropriate, plus notes on their construction and use. 104 name 52 95 pages. £2.95

## 50 (FET) FIELD EFFECT TRANSISTOR PROJECTS BP39

PROJECTS BP39 FG.Rayer 50 circuits for the s.w.l., radio amateur, experimenter or audio enthusiast using f.e.t.s. Projects include rf. amplifiers and converters, test equipment and receiver aids, tuners, receivers, mixers and tone controls. 104 pages. £2.95

## ANTENNAS (AERIALS)

### AERIAL PROJECTS BP105

Practical designs including active, loop and ferrite antennas plus accessory units. 96 pages. £2.50

ALL ABOUT VERTCAL ANTENNAS W. I. Orr W6SAI & S. D. Cowan W2LX Covers the theory, design and construction operation of vertical antennas. How to use your tower as a vertical antenna and compact vertical designs for restricted locations. All about loading coils and a.t.u.s. 192 pages. £7.50

### ANTENNA EXPERIMENTER'S GUIDE Peter Dodd G3LD0

Although written for radio amateurs, this book will be of interest to anyone who enjoys experimenting with antennas. You only need a very basic knowledge of radio & electronics to get the most from this book. Chapters include details on measuring resonance, impedance, field strength and performance, mats and materials and experimental antennas. 200 pages. £8.90

## ANTENNA IMPEDANCE MATCHING Wilfred N. Caron

Proper impedance matching of an antenna to a transmission line is of concern to antenna engineers and to every radio amateur. A properly matched antenna as the termination for a line minimises feed-line losses. Power can be fed to such a line without the need for a matching network at the line input. There is no mystique involved in designing even the most complex multi-element networks for broadband coverage. 195 pages. £11.95

### **ARRL ANTENNA BOOK** 16th Edition

A station is only as effective as its antenna system. This book covers propagation, practical constructional details of almost every type of antenna, test equipment and formulas and programs for beam heading calculations. 789 pages. £14.50

### **ARRL ANTENNA COMPENDIUM** Volume One

Fascinating and hitherto unpublished material. Among the topics discussed are quads and loops, log periodic arrays, beam and multi-band antennas, verticals and reduced size antennas. 175 pages. £9.50

### **ARRL ANTENNA COMPENDIUM** Volume Two

Because antennas are a topic of great interest among radio amateurs, ARRL HQ continues to receive many more papers on the subject than can possibly be published in *QST*. Those papers are collected in this volume. 208 pages. £9.50

## ARRL ANTENNA COMPENDIUM Volume Three Edited by Jerry Hall K1TD


As the title suggests, this book is the third in the continuing series on practical antennas, theory and accessories produced by the ARRL. The book reflects the tremendous interest and activity in antenna work, and provides a further selection of antennas and related projects you can build. 236 pages, £9.50

### **BEAM ANTENNA HANDBOOK**

W. I . Orr W6SAI & S. D. Cowan W2LX Design, construction, adjustment and installation of h.f. beam antennas. The information this book contains has been complied from the data obtained in experiments conducted by the authors, and from information provided by scientists and engineers working on commercial and military antenna ranges. 268 pages. £7.50

## G-ORP CLUB ANTENNA HANDBOOK Compiled and edited by P. Linsley G3PDL & T. Nicholson KA9WRI/GW0LNQ

This book is a collection of antenna and related circuits taken from Sprat, the G-QRP Club's journal. Although most of the circuits are aimed at the low-power fraternity, many of the interesting projects are also useful for general use. Not intended as a text book, but offers practical and proven circuits. 155 pages. £5.00



## published in the RSGB's Radio Communication magazine, between 1968 and 1989, along with other useful

information on ancillary topics such as feeders, tuners, baluns, testing and mechanics for the antenna builder. 233 pages. £9.50.

### INTRODUCTION TO ANTENNA THEORY **BP198**

## H. C. Wright

This book deals with the basic concepts relevant to receiving and transmitting antennas, with emphasis on the mechanics and minimal use of mathematics. Lots of diagrams help with the understanding of the subjects dealt with. Chapters include information on efficiency, impedance, parasitic elements and a variety of different antennas. 86 pages. £2.95

## PRACTICAL ANTENNA HANDBOOK

Joseph J. Carr As the name suggests, this book offers a practical guide at everything to do with antennas, from h.f. to microwaves. It also has sections on propagation, transmission lines, antenna fundamentals and a helpful introduction to radio broadcasting and communication. The book neatly balances a practical approach with the minimum of mathematics, good diagrams and a lively text. 437 pages. £21.95

## RADIO AMATEUR ANTENNA HANDBOOK

W. I. Orr W6SAI & S. D. Cowan W2LX Yagi, Quad, Quagi and LPY beam antennas as well as vertical, horizontal and sloper antennas are covered in this useful book How to judge the best location, DX antenna height, ground loss and radials. 188 pages. £7.50

### SIMPLE, LOW-COST WIRE ANTENNAS FOR **RADIO AMATEURS**

W. I. Orr W6SAI & S. D. Cowan W2LX Efficient antennas for Top Band to 2m including 'invisible' antennas for difficult station locations. Clear explanations of resonance, radiation resistance, impedance, s.w.r., balanced and unbalanced antennas are also included. 188 pages. £7.50

### W1FB'S ANTENNA NOTEBOOK Doug DeMaw W1FB

This book provides lots of designs, in simple and easy to read terms, for simple wire and tubing antennas. All drawings are large and clear making construction much easier. There is no high-level mathematics in this book, just simple equations only when necessary to calculate the length of an antenna element or its matching section. 123 pages. £6.95

### WIRES & WAVES Collected Antenna Articles from PW 1980-1984

Antenna and propagation theory including NBS Yagi design data. Practical designs for antennas from medium waves to microwaves, plus accessories such as

a.t.u.s. s.w.r. and power meters and a noise bridge. Dealing with TVI is also covered. 160 pages. £3.00

expanded



author, who was well-known as the expert on Yaqi design. Chapters include simple Yagi antennas, loop antennas, effect of ground, stacking and practical antenna design

## 210 pages. £10.95

### **25 SIMPLE AMATEUR BAND AERIALS** RP125 E. M. Noll

How to build 25 simple and inexpensive amateur band aerials, from a simple dipole through beam and triangle designs to a mini-rhombic. Dimensions for specific spot frequencies including the WARC bands are also given. 63 pages. £1.95

## 25 SIMPLE INDOOR AND WINDOW AERIALS BP136 E. M. Noll

Designs for people who live in flats or have no gardens, etc., giving surprisingly good results considering their limited dimensions. Information is also given on short wave bands, aerial directivity, time zones and dimensions. 50 pages, £1.75

## 25 SIMPLE SHORT WAVE BROADCAST BAND AERIALS BP132 E. M. Noll

Designs for 25 different short wave broadcast band aerials, from a simple dipole through helical designs to a multi-band umbrella. Information is also given on short wave bands, aerial directivity, time zones and dimension tables that will help spot an aerial on a particular frequency. 63 pages. £1.95

## 25 SIMPLE TROPICAL AND MW BAND AERIALS BP145 E. M. Noll

Simple and inexpensive aerials for the broadcast bands from medium wave to 49m. Information is also given on band details, directivity, time zones and dimensions, 54 pages £1,75

## MAPS

### RADIO AMATEUR'S MAP OF NORTH AMERICA (USA) Shows radio amateur prefix boundaries,

continental boundaries and zone boundaries 760 x 636mm. £3.50

## OTH LOCATOR MAP OF EUROPE

## Traxel DK5PZ Radio Map Service

This comprehensive map of the European callsign area has now been updated and enhanced. This well thought out, coloured map covers from N. Africa to Iceland and

## BEGINNERS

## ELECTRONICS SIMPLIFIED - CRYSTAL SET CONSTRUCTION BP92 F.A. Wilson

Especially written for those who wish to take part in basic radio building. All the sets in the book are old designs updated with modern components, It is designed for all ages upwards from the day when one can read intelligently and handle simple tools. 72 pages, £1.75

## DATA REFERENCE

### **NEWNES AUDIO & HI-FI ENGINEER'S** POCKET BOOK Vivian Capel

This is a concise collection of practical and relevant data for anyone working on sound systems. The topics covered include microphones, gramophones, CDs to name a few

190 pages. Hardback £10.95



This is an invaluable compendium of facts, figures, circuits and indispensable to the designer, student, service engineer and all those interested in microprocessor

255 pages. Hardback £12.95

## **POWER SELECTOR GUIDE BP235**

J, C. J. Van de Ven This guide has the information on all kinds of power devices in useful categories (other than the usual alpha numeric sort) such as voltage and power properties making selection of replacements easier. 160 pages. £4.95

### **NEWNES ELECTRONICS ENGINEER'S** POCKET BOOK **1st Edition**

Keith Brindley

This fact-filled pocket book will prove useful for any electronics engineer. Its comprehensive coverage includes literally everything from electronic physics to abbreviations, information on integrated circuits, applications, component data, circuits and systems. In effect this book provides a very useful portable electronics reference source 305 pages. £12.95

### from Portugal in the west to Iran in the east. Folds to fit into the 145 x 240mm clear envelope. 1080 x 680mm 0/S


## **RADIO AMATEUR'S PREFIX MAP OF THE** WORLD (USA) Showing prefixes and countries, plus listings by order of country and of prefix. 1014 x 711mm. £3.50

NORTH ATLANTIC ROUTE CHART

This is a five-colour chart designed for the use of ATC in monitoring transatlantic flights. Supplied folded. *740x520mm*. £6.50

## **NEW SERVICE**

Next day delivery service for orders received a.m., providing the required books are in stock. To take advantage of this be sure to enclose £3.75 P&P per order (no limit to number of books ordered). Service applies to UK mainland customers only.



Write your advertisement clearly in BLOCK CAPITALS - up to a maximum of 30 words plus 12 words. for your address - and send it together with your payment of £3.00 (cheques payable to PW Publishing Ltd.), or subscriber despatch label and corner flash to: Zoë Shortland, PW Bargain Basement, Arrowsmith Court, Station Approach, Brosdstone, Dorset BH18 8PW. Subscribers must include the despatch label bearing their address and subscription number to qualify for their free advert.

BARGAH

Adverts published on a first-come, first-served basis, all queries to Zoð Shortland on (0202) 659910.

Advertisements from traders, or for equipment that is illegal to possess, use or which cannot be licensed in the UK, will not be accepted. No responsibility will be taken for errors.

## For Sale

2 Pye 70MHz sets on 70.262 a.m. inc, 1 set for spares. Also 2 3-channel a.m. Pye Bantams, very clean with batteries, suitable for 70MHz, £50 the lot, post paid by me. Mr. J. Parry, No 2 Thornley, Bagatelle Road, St. Saviour, Jersey C.I. JE2 7TB

934MHz entenna, similar to Nevada 'PA7E', stacked 5/8 collinear, new and unused, except for indoor RX, CW mounting, pre-tuned with 'N' connector, £35. Buyer collects, add P&P if postad. Mr Adlington, 12 inacre Road, Thornhill, Southempton, Hants. Tel: (0703) 399587 evenings.

Amtor AMT3 (new), 35ft telescopic mast, wall brackets, winch (new). Fritzel 3-ele 10-15-20m beam and rotator (as new). Yaesu YO101 monitor scopes, Yaesu FT-990. Kenwood TL922 amplifier. Revex 5kW s.w.r. power meter, all six months old, lots of transformer capacitors, coils, meters, books and bits. G0GGI, Cumbria. Tel: (0229) 889635 anytime.

Battory unit 24V 10Ah wet NiCad cells 20off, can be configured for 12V, mains charger in cabinet, £15. Pye base station 2xRX, 2xTX, 460 units. filters, talk-through, rack, 225. Neil G7ELE, Cambs. Tel: (0480) 891482.

Burndepi Dymar 2080 144MHz f.m. transceiver, 100 channels, synthesised repeater shift, 15W output, mobile mounting bracket Mic, internal speaker, £85 inc. carriage. John G3DWO, Lancs. Tel: (07/2) 717919.

Complete Packet, RTTY, station except transceiver CBM64 d/drive, modern, datasette, Tifi interface, lots of s/ware, RTTY, c.w., ASG1, SSTV etc., possibly monitor to good buyer, only £140 o.v.n.o. Richard GOIAX, Glos. Tel: (0285) 650656.

Datong D70 Morse tutor with key and practice oscillator, as new, E60 the lot. Mr. Darvill, 36 Second Avenuo, Walthamstow, London E17 90H. Tel: 081-521 8619.

Dranetz 305C phase meter, fully working, massures phase to 0.01° 2Hz to 700kHz 1MtΩ 16pF inputs, £320 o.n.o. Mike, Surrey, Tel: (0483) 487189 after 7pm.

Eddystone receivers, EC10, 730/4, S670A, all In nice order, wanted for cash - 960, EB35, 820, plus, £10 each offered for scrap sets, collection possible. Peter Lepino, Surrey. Tel: (0374) 128170, or FAX: (0372) 454381 anytime.

Four Quad I valvo amplifiers reconditioned and rebuild with EF86s, like Quad II, £75 each. A. H. Baker, 34 Wenny Estate, Chatteris, Cambs PE16 6UX.

FT-290RII 144MHz multi-mode portable transceiver, complete with charger, NiCads etc., E300. Kenwood PS52 p.s.u. (TS850) etc., £155, all above in good condition, plus postage. Terry G40XD, Herts. Tel: (0462) 435248 after 6pm.

FT-747GX, £550, FT-290R11 multi-mode, £350. PX232MBX, still under guarantee with software, £520, AR3000A scanner, £550, All boxed, as new. G4MH mini beam, 28, 21, 14MHz, never erected, £110, 15-20 amp p.s.u, £65. Tom, Kettering, Tel: (0556) 522007 any reasonable time.

HRO MX with power supply and one coil pack, 665 or P/X R1155, your price, also AR880 and bits in good order needed. Tel: Staffs (0538) 385735.

Icom IC-R1 150kHz to 1300MHz, as new, boxed, £290. Paccomm handi packet battery t.n.c., as new and boxed, £140. David GORKY, QTHR. Tel: (0628) 26437 evenings.

Icom IC71E receiver with manual and boxed, £495. Grundig Satellit 650 with manual (International), £230. Wanted VC20 v.h.f. converter for Kenwood 5000 receiver. Tel: Coventry (0203) 679411 anytime.

Icom IC735 general covarage TX-RX SP7, HM12, SM8 desk mic, v.g.c., £600, Swap NRD535, 525 or best receiver offered plus possible cheaper receiver plus çash w.h.y.? Tel: Derby (0332) 372696.

International Call Books, 1992-3, £4, postage £4,50. USA plus North America 1991-2, £3, postage £3.25. Both books, £7, postage £5. All as new and boxed. Tel: Kent (0795) 873100.

JRC h.f. receiver NRD 535D, £950. Bullt- in CLF-243 BWC, CMF78 ECSS and CFL 232 Lf. filter, JRC 513 headphones, £30. JRC speaker NVA 319, £100. AEA decoder PK 232 MBX and PC program, £225. All items mint boxed with manuals etc. Dorean, Kent Tel: 071-987 1240.

Kenwood communications R2000, as new, £499 Realistic PRD2004, professional modification to 400 channels, super scan and vox. Vintage junk please, send s.a.e. for list. Tel: Kent (0634) 379140.

Kenwood R2000 receiver 150kHz to 30MHz in 30 bands, u.s.b., I.s.b., c.w., a.m., f.m. modes, 10 memory channels, mint condition, £410. Tel: West Sussex (0403) 262882.

Kenwood SP31 extension speaker with filters (mint), £50. IF232C computer interface plus PC control s/ware, £70. New 'Up/Down' hand mic, £15. MET 3-ele 70MHz beam, new, £20. Carriage extra. Paul GaXHF, West Sussex. Tel: (0293) 515201 evenings.

Kenwood SP940, absolutely mint, boxed with instructions, £50. Pair Reyco (USA) 14MHz traps, £10. Pair KW 7MHz traps, £10. All vg.c. with Instructions, no offers please, Daiwa NS660P s.w.r/pwr. meter, mint, £60. 62FZU, QTHR. Tel: (0636) 813847.

Kenwood TH28E 144MHz hand-held, purchased Nov 93 with speaker mic, £250 o.n.o., includes charger. Charles, London. Tel: 071-987 2296 anvtime.

Kenwood TH78-E dual-band hand-held, ctcss fitted, 3 function speaker mic, head set with vox, all original receipts and boxes, £395. Steve, New Milton. Tel: (0425) 617592.

Kenwood TM241E 144MHz mobile c.w. neck mic control, mag mount 144-430MHz ant base 5/8 x 5/8 ant with low loss cable, £300. G4VMP, QTHR. Tel: (0548) 531645.

Kenwood TS 450S h.f. TX/RX, fitted narrow s.s.b. filter, matching Kenwood PS53 p.s.u., Kenwood SP23 speaker and VCI 300DLP a.t.u., all items mint condition, boxed and hardly used, can deliver, £1,250 o.n.o. Steve GW4WBT, Llandudno, Tei: (0452) 878107.

Lowe UR1000 ultra loop amplified antenna tuner for medium and short waves to 30MHz, as new, cost, £58, accept, £25, plus postage (£2). Derek, Warks. Tel: (0783) 297158.

Must clear! Kenwood IF-232C computer interface plus control PC s/ware, suits Kenwood rigs with CAT facility, £50. SSB 50 to 3000MHz (yes]! m/head pre-amp, as new, £75. 1.2/2.4GHz d/load 10W, £18. Paul GAVHF, Sussex. Tel: (023) 515201 eveings or (0622) 696437 day.

MuTek transverter, 28MHz in, 144MHz out, £175. Lee G4RKV. Tel: (0227) 742109.

Panasonic stereo, twin C/Rec band I/m/s/f.m., new and boxed, £40. Alwa stereo CD C/Rec band I/m/s/f.m., new and boxed, £75. Wanted Global a.t.u., also 3-way 4-way antenna switch. Tel: Coventry (0203) 679411 anytime.

Practical Wireless 1991/2 Radio Communication 1991/2/3 plus easy binders, DIV Radio 1991/2 Practical Caravan 1992/3, all in mint condition, shack clear out, will separate is required, offers please. Vic G7PHJ, Cornwall. Tot: (0579) 348127.

Racal 120MHz portable frequency counter, £30 o.n.o. 28MHz transceiver, 80 channels a.m./s.s.b. 10W p.e.p., £50 o.n.o. VHF rotator, good condition, £20 o.n.o. Wantod Datong up-converter UC-1, must be working. Bob G4VSE, Solihull. Tel: 021-705 1089.

Rama frequency counter and s.w.r. meter, £40. Pye W15 f.m., 12 channels on 70.426, 450, 425, 475, £80. 2 Pye Europa on 70.425, 450 475, £45 each, I pay post. Wanted Tandy PRO22 scanner, this is 1982 model, 6 channels. Mr J. Parry, No 2 Thornley, Bagatelle Road, St. Saviour, Jersey Cl JE2 7TB

Sony ICF-SW55 receiver, 150kHz to 30MHz and 87.5 to 108MHz, a.m., f.m. and s.s.b., hardly used, as new, complete, boxed, £220. Tel: Birmingham 021-308 4464 after 6pm.

Technical Software RX8 multi-mode receive system for BBC computer, two months old, new and unused, genuine reason for sale, cost, £159, accept, £125, postage included. Tel: London 081-675 1708 after 6pm.

Three valved radios, 1923 R.A.P., £45. Pilot, £25. 88s, £20 the pair. Mega in wooden box, £20. Will sell as one lot for £100. Tel: Surrey (0483) 429419 evenings.

TS-120S h.f. transceiver, 100W s.s.b./c.w. vox., mint and boxed with manual, £365. Antenna MBM48 and Tonna 19ele, £25 (for 430MHz). G4YAZ, Kent. Tel: (0679) 64393.

Two-way hand-held radios, 16 channels u.h.f. and chargers, £300. Mr M. Ling, 175 Burrow Road, Chigwell, Essex. Tel; 081-500 6640.

Yaesu 8800 fitted v.h.f. converter with professionally built-in Yaesu FRT-7700 (a.t. u.) and FRA 7700 (active antenna), all manuals, parfect condition, FS50. Datong filters FL2 a.n.f. for above, £160. Tel: Coventry (0203) 679411 anytime.

Yaesu FT-101Z, WARC bands, fan, mic and manual, £325 o.n.o. Also Seikosha SP2400 9pin dot matrix printer, suit any computer, as new, £75. Nigel GOLWG, Grimsby, Tel: (0472) 352842 after 6pm or weekends.

Yaesu FT-221R 144MHz multi-mode base station, no MuTek, £300. RN 144 to 70MHz transceiver, 10W, £120. Realistic PR09200 66 to 512MHz, £60, all excellent condition, prices negotiable. Tel: Berks (0734) 332820 or (0836) 757075.

Yaesu FT-747GX fitted a.m., £550. Yaesu FT290R11 multi-mode, £350. PK232MBX multi-mode with software, £250. ADR3000A scanner, free discone, £650. Antennas, pre-amps, p.s.u.s, linears, all boxed as new with manuals. Tom, Kettering. Tel: (0536) 522007 any reasonable time.

Yaesu FT-757GX h.f. transceiver, very good condition, £550 o.n.o., f.m. and general coverage receiver also. GW0PRMA, Clwyd. Tol: (0492) 540251 or (0492) 516812 evenings.

Yaesu FT-767GX all mode transceiver, C.A.T. system, h.f. 0-30MHz, 50-60MHz, 144-146MHz, internal auto antenna tuner, internal p.s.u., £1350 o.n.o. or what have you. Tel: Scotland (0501) 820707.

BARGAIN BASEMENT ORDER FORM PLEASE WRITE IN BLOCK CAPITALS		1
Please insert this advertisement in the next available issue of Practical Wireless.		
I enclose Cheque/P.O. for £(£3.00) made payable to PW Publishing Ltd. EXCHANGE		_
Name		
Address		
Access, Visa and Mastercard accepted		
Card number Expiry date of card	(30)	
Signature		
Subscription Number (free ad for subscribers)		(12)
A photocopy of this form is acceptable, but you must still send in this flash as proof of purchase. Basement		

56

Yeesu FT-790R MkI 430MHz multi-mode with matching FL-7010 10W linear amplifier in excellent condition, boxed with new Ničads, charger, case, manual and d.c. leads, £300 or exchange for good Trio TR9130. Tol: Edinburgh 031-657 3942 before 10pm.

Yaesu FT-890 as new and boxed, £900. Keypad for FT-890, £50. Tiny 2 MkII TNC, boxed with leads atc., £95. Daiwa R540Xn p.s.u., 32 amps continous 40 amps max, boxed, £110. Nick G7IYG, DTHR. Tei. (0855) 235397.

Yaesu FT-ONE general coverage all mode transceiver, fitted f.m. board, memory board, XF-8,NC c.w. fitter. C/W Yaesu YM-38 desk mic, oporating and technical manuals. PCB extender boards, excellent condition, £775. G3RDG, 40 The Vale, London NW11 85G. Tel: 081-455 8831.

Yaesu NC-29 quick charger, £40. Diawa CS-201 2way coaxial switch, £12. Comet CHL23J mini 144/430MHz mobile antenna, unused, £13. Superods hand-held telescopic antenna 5/8W 144 and 430MH2, £7 each, G2FQG, 0THR. Tel: Maindenhead (0628) 27302.

## Wanted

1920s period, PW blueprints and instructions for 1, 2 & 3 valve receivers, crystal sets etc., original or good copies, please send details and price. Pat Hill, 24 Gordon Road, Chandlers Ford, Eastleigh, Hants SO5 IAN.

Bearcat scanner and manual for model 20-20. Mr E. Rowe, 11 Thornstone Drive, Irby, Wirral, Mersoyside L61 4XR

British army radio, h.f., TX/RX Pre-1955, especially WS22. Anything rescueable considered, even Incomplete, modified. Also required Icom transceiver 720/740/745 and valve tester in g.w.o. with data. John Teague, Perrotts, Lydford on Fosse, Somerton TA12 7HA. Tel: (0963) 23319.

Circuit/manual equipment S54 (not S54A) circuit KW2000B. Chip SN76489 for BBCB. G3XAG, QTHR. Tel; {0287} 650462. Grundig satellit with band-spread, such as 6000, Also Hacker Helmsman, Nordmende or other portables considered w.h.y? Full details please. Tony Tomkins, 364 Great Clowes Street, Salford, M7 2ET.

Heathkit v.f.o. type HG-10 as used with DX100 and DX60, any condition considered. G4JQT, QTHR. Tel: (0734) 596806.

Philips mains radio model 561AT or 560AT and Philips portable model RL7981.m/a.m. or model 638 or Pye model 6000 and GEC portable model 2541 or 80 Bell 1541. Mr Hugh McCallion, No.8 Strathard Close, Coleraine, Co. Derry, N. Ireland BT51 3ES. Tel: (0265) 43793.

Sage Supermos 1/2 audio modules in excellent working order, extremely good prices paid for the right items, send details to Mr J. Living, 3 Woodstock Close, Wordsley, Near Stourbridge, West Midlands DY8 SHZ.

TCS12 receiver, reasonable working condition, reasonable price or exchange for other ex. WD equipment, can collect for petrol costs. G4IZM, Rugby. Tel: (0788) 811295 after 5pm.

WWII RH55 or parts, any condition, search attics! Must be reasonable as retired, could collect, Michael Lawdham, London. Tel: 071-352 4174.

## Exchange

Black Star 600MHz frequency counter, as new and boxed for 144/430MHz rig or w.h.y? Tel: Mid Glam (0443) 772387.

Vintage Eddystone receiver 680X and CB set for 'Top Band' or 28MHz transceiver with c.w. (novice use). Tom Best, 3 Gordon Road, Topsham, Exeter, Devon EX3 0LJ, Tel: (0392) 875880.



Be sure of your copy of *Practical Wireless* every month and qualify for the Subscribers' Club as well. Special offers and discounts are normally available to members, including those abroad.

## In keeping with our QRP theme this month, we've managed to get a most appropriate Subscribers' Club Offer in the form of a pair of single channel ultra-QRP 144MHz transceivers.

The Poky-toky OVER transceivers (reviewed in this issue) are ideal 'fun rigs' which can be used for short distance communication at

rallies or other events. The Poky-toky, especially as it's very reasonably priced, could also be an ideal 'first' rig and provide a great deal of fun into the bargain.

So, don't miss out on the joys of QRP working on 144MHz, you can join in and make sure you get your *PW* on time and direct to your door!



The Poky-toky OVER transceiver normally sells at £59.95 plus £3 P&P per matched pair. However, *PW* Subscribers' Club members can buy theirs for the special price of £54.95 plus £3 P&P. (Overseas readers please apply for postage & packing charges).

Offer open until 14 April 1994 (UK), 12 May 1994 (overseas).

## ORDER FORM FOR ALL MAIL ORDER PURCHASES IN PRACTICAL WIRELESS

## CREDIT CARD ORDERS TAKEN ON (0202) 659930 FAX ORDERS TAKEN ON (0202) 659950

Or please fill in the details ticking the relevent boxes, a photo copy will be acceptable to save you cutting your beloved copy!

## To: PW Publishing Ltd., FREEPOST, Arrowsmith Court, Station Approach, Broadstone, Dorset BH18 8PW.

### SUBSCRIPTIONS PRACTICAL WIRELES 1 YEAR

Please start my subscription with the ssue

□ £22.00 (UK) □ \$45\* (USA) □ £25.00 (Europe) □ £27.00 (Best of World)

£

SPECIAL JOINT SUBSCRIPTION WITH SHORT WAVE MAGAZINE 1 YEAR. □ £39.00 (UK) □ £42.00 (Europe) □ £45.00 (Rest of World) □ \$75\* (USA) \* S cheques only please.

### SUBS CLUB OFFER

□ Please send me ...... pair(s) of Poky-toky OVER transceivers @ £57.95 inc. P&P (UK).

My Subscriber Number is.....£

### BINDERS

D Please send mePW Binder(s) @ £5.50 each.	£
Postal charges.	
£1 for one, £2 for two or more (UK).	£

### BOOKS

Please send me the following book/s,

f Postal charges. UK: £1 for one, £2 for two or more. Overseas: £1.75 for one, £3.50 for two or more. E NEW FASTER NEXT DAY SERVICE (UK) (For orders received a.m.) £3.75 f

GRAND	TOTAL

## PAYMENT DETAILS

Address	
Post	
Telephone No.	
	ing I tal 4
I enclose cheque/PO (Payable to PW Publish	ing Ltd) £
Or	ing Ltd) £ \$
	\$ of £
Or	\$
Or Charge to my Access/Visa Card the amount	\$ of £
Or	\$ of £
Or Charge to my Access/Visa Card the amount	\$ of £ \$
Or Charge to my Access/Visa Card the amount Card No.	\$ of £ \$

Books are normally despatched by return of post but please allow 28 days for delivery. Prices correct at time of going to press. Please note: all payments must be made in Sterling.

CREDIT CARD ORDERS TAKEN ON (0202) 659930 FAX ORDERS TAKEN ON (0202) 659950



To advertise on this page see booking form below.

## Educational

COURSE FOR CITY AND GUILDS Radio Amateurs Examination. Pass this important examination and obtain your licence, with an RRC Home Study Course. For details of this and other courses (GCSE, career and professional examinations, etc) write or phone – THE RAPID RESULTS COLLEGE, DEPT JX110, Tuition House, London SW19 4DS. Tel: 081-947 7272 (9an-5pm) or use our 24hr Recordacall service 081-946 1102 quoting JX110.

HEATHKIT EDUCATIONAL PRODUCTS/UK DIS-TRIBUTOR Spares and Service Centre. Cedar Electronics. 12 Isbourne Way, Broadway Road, Winchcombe, Cheltenham. Glos. GL54 5NS. Tel: (0242) 602402.

## Wanted

WANTED FOR CASH Valve communication receivers and domestic valve radios (working or not). Government surplus wireless equipment and obsolete test equipment. Pre-1965 wireless and audio components and accessories. Pre-1975 wireless and TV books and magazines. Also, most valves wanted for cash. Must be unused and boxed. CBS, 157 Dickson Road, Blackpool, FY1 2EU. Tel: (0253) 751858 or (0253) 302979.

C.R.T. 95474 Price etc. Hamblett, 1 Eastwood, Burtonwood, Cheshire. WA5 4MZ. Tel: (0925) 226605. After 6pm.

ANY INFO Circuits on the Heathkit 20 metre SSB single bander. Will pay for any copying and postage. Tel. 031 440 4306 after 6pm.

WANTED, VALVES GZ34, KT66, K688, PX4, PX25 and all West European/USA manufactured audio valves. Please post list of what you have available for prompt reply. We also wholesale audio tubes, valves and CRTs. Minimum order £100. Billington Export, 1E Gillmans Ind Est, Billingshurst RH14 9EZ. Phone: 0403 784961 Fax : 0403 783519. Callers strictly by appointment only please. WANTED Tube tester new plus manual. Please state price to: CT1ADK P.O. Box 76, 2711 Sintra, Portugal

## Transceivers

BUDGET 2M FM RIGS WITH CONVERSION DATA: PYE CAMBRIDGE FM108 boot unit only: £7. PYE WESTMINSTER LW15FM boot unit only: £15. UK mainland carriage £8 any quantity. VAT inclusive GAREX ELECTRONICS Callers welcome (phone first). STATION YARD, SOUTH BRENT TO10 9AL 0364 72770

## Computer Software & Hardware

ULTIMATE MORSE TUTOR for PC's and ATARI £30.00. interface cable supplied. Free demo, PLEASE state computer type and disk size.

BOSCAD Ltd, 16 Aytoun Grove, Baldridgeburn Dunfermline, FIFE KY12 9TA. Tel: 0383 729584, evenings. Baldridgeburn,

PC/IBM Radio Shareware, definitely the best value package available, 12 compressed discs crammed with

package available, 12 compressed alsos crammed with quality programmed Nily £19.95. Telephone (0489) 782110 24 (hrs) for brochure. **PC-RFI** Shareware/P.D. – RTTY, Oscilo, Spec/Analyser, C.W. – Tx/Rx, SSTV, Paket, Logs, RF – toolbox + more £2.50 per disk. Mail order only. Doug Hambly, 147 Petherton Rd, London N5 2RS. Send for free catalogue.

ULTIMATE MORSE TUTOR for PC's and ATARI £30 from BOSCAD Ltd, 16 Aytoun Grove, Baldridgeburn, Dunfermline, Fife KY12 9TA or Tel: 0383 729584, evenings for detailed information.

## Service Sheets

TECHNICAL MANUALS, AR88, CR100, R210, HRO, £5 each. Cirkits only. 150 pence, plus S.A.E., lists thousands. Bentley, 27 De Vere Gardens, Ilford Essex IG1 3EB. Phone: 081 554 6631

## For Sale

VALVES GALORE Most valves available from stock Otherwise obtained quickly. Please send SAE stating requirements or telephone. VALVE & ELECTRÓNIC SUPPLIES Chevet Books, 157 Dickson Road, Blackpool FY1 2EU. Tel: (0253) 751858 or (0253) 302979.

VINTAGE SERVICE DATA For all you requirements on valve and early transistor – contact "Savoy Hill Publications", Warrens View, Wrington Hill, Wrington, Bristol BS18 7PR. Tel. 0934 863491.

**TEKTRONIX 575 TRANSISTOR CURVE TRACER 549** storage scope with manual, neither working. Job lot £165. Dymar 1785 Modulation meter £185. Tel. 0983 754546.

ELECTRONIC COMPONENTS Ex-mil. Sell as one lot. Trade only. Crostrading 0487 740063.

NEWNES RADIO AND TELEVISION SERVICING 26 volumes, Pre 1955 to 1979, Offers 0252 878125

Whilst prices of goods shown in advertisements are correct at the time of going to press, readers are advised to check both prices and availability of goods with the advertiser before ordering from non-current issues of the magazine.

## DISCLAIMER

Some of the products offered for sale in advertisements in this magazine may have been obtained from abroad or from unauthorised sources. Practical Wireless advises readers contemplating mail order to enquire whether the products are suitable for use in the UK and have full after-sales back-up available.

The publishers of Practical Wireless wish to point out that it is the responsibility of readers to ascertain the legality or otherwise of items offered for sale by advertisers in this magazine.

## Receivers

B.F.O. KITS Resolves single side-band on almost any radio, £16.49. H. CORRIGAN, 7 York Street, Ayr KAB BAR. NPR934 CB TX/RX with Antennas around £100. Tel. 0283 512797 6pm-8pm Burton on Trent.

TRANSCEIVER PRC 316 HF, AM, CW 4 watts output with Speaker/Mic and Manual £110. Megger Crank Handle type 500V £45. AVO Minor £22. Laser Tubes 2mw output £25. All prices include P&P. Send large S.A.E. for list. C.P. Surplus 56A Worcester Street, Wolverhampton WV2 4LL

## Miscellaneous

DIY Inexpensive radio projects. Easy to make, SAE, RYLANDS, 39 Parkside Avenue, Southampton SO1 9AF.

SELF-SEAL POLYTHENE BAGS with write-on panel. 3%" x 4%" £1.60. 4" x 5%" £1.90. 5" x 7%" £2.30. 6" x 9" £2.95.8" x 11" £4.15. Price per 100. Post paid. S.A.E. for list. C Hill 872 Oldham Road, Thornham, Rochdale OL11 2BN.

PC TECHNICAL SHAREWARE						
Would you like to see the best range of low cost te public domain and shareware for IBM PC	choical and scientific in the UK?					
HUGE RANGE includes: PACKET, FAX, R3 design. Circuit and ANTENNA analysis, QS ELECTRONIC AND MECH engineering. SCI AND STATS, MEDICAL, PROGRAMMING, DATA, EDUCATION, WINDOWS, BUSINK	O logging, CAD ENTIFIC, MATHS SOURCE CODE,					
Write phone or fax today for your free 124 page	printed catalogue.					
VILA The Public Domain Software Library Winscombe House, Beacon Road Crowborough, Sussex TN6 1101. Tel 0892 661298, Fax 0892 667473	P P Tes Assertation					

## **ORDER FORM FOR CLASSIFIED ADS** PLEASE WRITE IN BLOCK CAPITALS

The prepaid rate for classified advertisements is 42 pence per word (minimum 12 words), box number 70p extra. Semi-display setting £13.90 per single column centimetre (minimum 2.5cm). Please add 17.5% VAT to the total. All cheques, postal orders, etc., to be made payable to the PW Publishing. Treasury notes should always be sent by registered post. Advertisements, together with remittance should be sent to the Classified Advertisement Dept., Practical Wireless, Arrowsmith Court, Station Approach, Broadstone, Dorset BH18 8PW. Tel: (0202) 659920, Fax: (0202) 659950

Please insert this advertisement in the	issue of Practical Wireless (if you do not specify an issue we
will insert it in the next available issue of PW) for ir	sertion/s. I enclose Cheque/P.O. for £
12 minimum, please add 17.5% VAT to total).	
N <u>ame:</u>	
Address:	
Telephone No.:	
Box Number @ 70p: Tick if appropriate	
Category heading:	






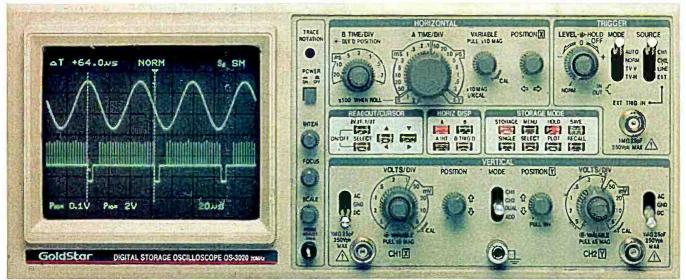
If you think that this job is for you and can start yesterday, send your CV to Dick Ganderton, PW Publishing Ltd., Arrowsmith Court, Station Approach, Broadstone, Dorset BH18 8PW. Tel: (0202) 659910. FAX: (0202) 659950 PW Publishing Ltd. is an equal opportunities employer.

## YOUR LOCAL DEALERS



				the second se	
AH Supplies	36	lcom	Cover ii	Rapid Results	60
AKD	36	J Birkett	59	RAS Nottingham	28
AOR UK Ltd	23	Jandeck	60	Reg Ward	.45
AS Products	59	Jaytee	35	RSGB	23
British Wireless for the Blind	45	Kenwood	Cover ii	Short Wave Centre	28
Castle Electronics	35	Key Solar Systems	59	SMC Ltd	8
Chevet Books	59	Lake Electronics	36	Suredata	59
Cirkit Distribution	4	Langrex Supplies	35	Tennamast	59
Coastal Comms	28	Lee Electronics	7	Trac Satelite Systems	59
Colomor Electronics	28	Maplin	Cover iv	Walford Electronics	28
Electrovalue	36	Martin Lynch	30,31	Warners Music Ltd	5
Haydon Comms	4	Mauritron Technology	6	Waters & Stanton	2,3
Holdings Amateur Electronics	59	Moonraker Ltd	45		17日4日第一
Howes, CM	15	Nevada Comms	17		S D H L S





Model OS-3020 illustrated above

## Star Quality, Reliabilit and World Class Performance -260

NEW Maplin Electronics are pleased to announce their superb new range of precision, laboratory grade Oscilloscopes from Goldstar. NEW The range starts with the super

- value-for-money, 20MHz Dual-trace Oscilloscope, OS-9020A. Features include a large 6in., high luminance CRT with internal 8 x 10cm graticule, TV field or line triggering and X-Y mode producing Lissajous patterns for phase shift measurements.
- NEW For higher frequency applications, the 40MHz Dual-trace Oscilloscope, OS-9040D, is ideal for TV and video signals and a trigger delay facility allows observation of fast leading edges.
- NEW For RF signals and high-speed logic applications, the highly specified 100MHz triple-trace Oscilloscope, OS-9100D, has 3 independent input channels and is ideal for simultaneous display of 3 logic pulse trains for timing comparison.
- NEW The dual-trace, 40MHz Oscilloscope, OS-904RD; is similar in specification to OS-9040D, but with the additional facility of a digital readout on the CRT. The readout displays information such as timebase and attenuator settings, and on-screen measurements can be performed using movable cursors, the value appearing on the CRT screen. NEW Top-of-the-range is the excellent
  - 20MHz Digital Storage Oscilloscope, OS-3020, with on-screen digital readout and measurement facilities. The digital storage function enables one-off events to be captured and stored for detailed analysis. Stored waveforms can be printed out on a suitable X-Y plotter via the built-in RS232 interface. Repetitive high-speed waveforms up to 20MHz can be digitised using equivalent sampling techniques and pre-trigger mode allows events occurring before the triggering point to be captured.

All models are supplied complete with probes, mains lead, spare fuses and detailed operating manual. Full details and specifications can be found in the 1994 Maplin Full Colour Catalogue, available from WHSMITH and selected branches of RSMcColl in Scotland for £2.95 (£3.45 by post direct from Maplin). To order, Phone the Credit Card Hotline, 0702 554161, or send your Mail Order to P.O Box 3, Ravleigh. SS6 2BR, or visit your local Maplin store. Please note latest models all now cream in colour as Model OS-3020.

ELECTRONICS. UK AGENTS FOR GOIDSTOR

Visit our stores in: Birmingham, Brighton, Bristol, Cardiff, Chatham, Coventry, Edinburgh, Glasgow, Ilford, Leeds, Leicester, London (Edgware, Forest Hill and Hammersmith), Manchester (Oxford Road and Cheetham Hill), Middlesbrough, Newcastle-upon-Tyne (The Metro Centre, Gateshead), Nottingham, Portsmouth, Reading, Sheffield, Slough, Southampton, Southend-on-Sea, Stockport, plus a NEW store opening soon in Milton Keynes. Phone 0702 552911 for further details.

All items subject to availability, prices include VAT and may change after Feb. 28 1994. Carriage charge per order £5.70. Handling charge £1.40 per order. Overseas customers please phone 0702 552911.



OS-9020A GW03D £269.95



OS-9040D GW04E £399.95



OS-904RD GW06G £499.95



OS-9100D GW05F £699.95



OS-3020 GW07H £749.95

