practical

JANUARY 1992 £1.60

Ramsey 144MHz Kit Transceiver

Kit Building - From The Novice Point Of View



ISSN 0141-0857



Special Offer Introducing The PW Elmer Award Join Us On A Morse Weekend Plus: Competition, Regular Features And Lots More!

ers Ford Industrial Estate, South Midlands Commu

Sensational 6m!

Noisy, crowded frequencies are about as productive as motorways at rush hour. Now you can skip the jams and head for the wide open spaces with the FT-650 from Yaesu.

The three frequency operation lets you win the battle of the bands and communicate clearly on 6m, 10m and 12m frequencies. These less crowded bands put your transmission high in the sky and above the noise.

The FT-650 packs substantial communications power in a streamlined, compact case. A flipout handle makes it the perfect portable, while an optional power supply lets it function as a base station. Broadcast from anywhere - mountain tops, remote islands, boats, vehicles or just the suburbs - and hear the difference with the FT-650.



With 6, 10 and 12m frequencies you can avoid the crowds

- ✓ 100 Watts On All Modes: 25 Watts carrier on AM.
- ✓ DDS: Direct Digital Synthesis.
- Low-Noise:
 (NF 1.2dB) RF preamp with switched 5MHz bandwidth BPF, veractor tuned.
- Extended Receiver Coverage: 24.5 to 56MHz.
- Automatic Seeking IF Notch Filter.
- ✓ 100% Continuous Operation Duty Cycle.

- ✓ 105 Memory Channels: 99 channel memories, 4 programmable scan memories and 2 priority channels.
- All-Mode Operation: SSB, CW, FM and AM.
- Selectable Scan Skip: For busy channels.
- ✓ Optional Accessories: DVS-2 Digital Voice Recording System, MD-1C8 Desktop Microphone, SP-5 External Speaker with AF Filter, FP22 240V AC Power Supply.

The choice radio for the serious field operations enthusiast All-mode 6 meter (690RII)/2.5 watt mobile Convenient FM performance Three selectable FM scanning steps Analogue S/PO meter One-touch reverse split button. Selectable SSB and CW Tuning Steps: 25/100/2500Hz Full Featured Microprocessor Operation 10 Memorkes Simplex or Duplex 2 Independant VFOs All-Mode Noise Blanker Optional CTCSS Tone Squelch (FTS-7) Semi Break-In CW Keying and Side Tone.

FT-690RII

Call today for complete information about this and other Yaesu products.

Performance without compromise

Practical SS

JANUARY 1992 CONTENTS

Radio Personality
Doug De Maw W1FB
by Rev. George Dobbs G3RJV

CB High & Low 'Quaynotes'

Long Wire Antennas by Fred Judd G2BCX

Practical Guide To Kit
Building
by Rev. George Dobbs G3RJV

The Ramsey Electronics FTR-146 Kit Review by Rob Mannion G3XFD

Kit Building From The Novice Point Of View by Ken Smith & friends

Reflections by Ron Ham


Getting Started-The Practical Way by Rev. George Dobbs G3RJV


Satellite Scene by Pat Gowen G3IOR

Packet Panorama by Roger Cooke G3LDI

Mathematics For The RAE by Ray Fautley G3ASG







January 1992 (ON SALE DECEMBER 12) VOL.68 NO.1 ISSUE 1018

NEXT ISSUE (FEB) ON SALE JAN 9

Practical Wireless

EDITORIAL & ADVERTISEMENT OFFICES

Enefco House
The Quay
Poole
Dorset BH15 1PP
Poole (0202) 678558
(Out-of-hours service by answering machine)

CREDIT CARD ORDERS

(0202) 665524 (Out-of-hours service by answering machine) FAX Poole (0202) 666244

Editor
Rob Mannion G3XFD
Art Editor

Steve Hunt

Technical Projects Sub-Editor NG ("Tex") Swann G1TEX Technical Artist/Photography

Rob Mackie
Production/News
Sharon George
Editorial Assistant
Donna Vincent

Administration Manager
Kathy Moore
Accounts Manager

Alan Burgess
Accounts Assistant
Darren Howe
Clerical Assistant
Rachel Parkes

Advertisement Manager

Roger Hall G4TNT PO Box 948 London SW6 2DS 071-731 6222 Cellphone (0860) 511382 FAX 071-384 1031

Advert Copy and Make-up (Poole Office)

Marcia Brogan Poole (0202) 676033 FAX Poole (0202) 666244

Regular Articles

66 Advert Index 55 Backscatter

47 Bargain Basement

64 Book Service 18 Club News

15 Competition Corner

24 Errors & Updates

13 Keylines

16 Newsdesk '92

19 Radio Diary

14 Receiving You

13 Services

19 Special Offers

62 Subscribers' Club

Introducing the Practical Wireless 'Elmer Award'

Morse Weekend. Give your Morse that final 'polish' on a tutorial weekend.

Read Keylines for more details

Copyright © PW PUBLISHING LTD. 1992. Copyright in all drawings, photographs and articles published in Practical Wireless is fully protected and reproduction in whole or part is expressly forbidden. All reasonable precautions are taken by Practical Wireless to ensure that the advice and data given to our readers are reliable. We cannot however guarantee it and we cannot accept legal responsibility for it. Prices are those current as we go to press.

current as we go to press.

Published on the second Thursday of each month by PW Publishing Ltd., Enefco House, The Quay, Poole, Dorset BH15 1PP. Printed in England by Southemprint (Web Offset) Ltd., Poole, Oorset, Tel: 0202 622226.

Distributed by Seymour, Winsor House, 1270 London Road, Norbury, London SW16 4DH, Tel: 081-679 1899, Fax: 081-679 8907, Telex: 8812945. Sole Agents for Australia and New Zealand - Gordon and Gotch (Asia) Ltd.; South Africa - Central News Agency. Subscriptions INLAND £19.00, EUROPE £21, OVERSEAS (by ASP) £22, payable to PRACTICAL WIRELESS, Subscription Department. PW Publishing Ltd., Enefco House, The Quay, Poole, Dorset BH15 1PP. PRACTICAL WIRELESS is sold subject to the following conditions, namely that it shall not, without written consent of the publishers first having been given, be lent, re-sold, hired out or otherwise disposed of by way of trade at more than the recommended selling price shown on the cover, and that it shall not be lent, re-sold, hired out or otherwise disposed of in a mutilated condition or in any unauthorised cover by way of Trade, or affixed to or as part of any publication or advertising, literary or pictorial matter whatsoever. Practical Wireless is Published monthly for \$40 per year by P.W. Publishing Ltd.Enefco House, The Quay, Poole, Dorset, BH15 1PP U.K. Second Class postage paid at Middlesex, N.J. 08846.



Just in case you had forgotten where we are, we thought this map might help. Icom's Retail Shop is easily accessible by road or rail and has been serving Amateurs in the south-east for many years.

Apart from the excellent range of ICOM equipment you will be able to compare it with Kenwood, Yaesu and other top brands. A full range of antennae and accessories are also stocked.

Chris Ridley G8GKC will make you welcome and help you choose from new and second-hand gear. Part exchange is also available.

To make your purchase as pleasant as possible we offer free carriage using the Post Office or Interlink and a one year warranty on new equipment, backed by ICOM's excellent servicing facilities. Credit card orders will be dispatched the same day if possible.

Opening Hours: 09:00 - 17:00 Tuesdays through to Saturdays inclusive

icom Retail

Unit 8 Herne Bay West Industrial Estate Sea Street Herne Bay Kent CT6 8LD Tel: 0227 741741 Fax: 0227 360155

WINTER 1991/1992 CATALOGUE

OUT NOV

■ 100's of price reductions throughout the catalogue

200 pages

Latest new products

■ £££'s worth of discount vouchers


On sale from 14th November at most large newsagents or directly from Cirkit



CIRKIT DISTRIBUTION LTD

Park Lane · Broxbourne · Hertfordshire · EN10 7NQ Telephone (0992) 444111 · Fax (0992) 464457

KENWOOD



GEAR UP Kenwood's New FM Dual Bander is a Mobile Marvel

TM-732E

In the fast-moving world of mobile communications, Kenwood's new TM-732E FM dual-band transceiver is a winner. Despite its compact design, the TM-732E packs a host of advanced features such as dual receive (including VHF+VHF and UHF+UHF), built-in DTSS and pager functions. The detachable front panel has a high-visibility LCD display to provide instant intelligence on operational status. And on-the-move operation is

facilitated by a multi-function microphone. TM-732E offers true pole-position performance.

Enjoy all advantages of these superior features: Detachable front panel for maximum freedom of choice during installation (requires optional PG-4K/PG-4L kit) Dual receive on same band (VHF+VHF or UHF+UHF) with one antenna Audible frequency identification Multi-function microphone Built-in DTSS with pager function Tone alert system Separate speaker terminals for each band (switchable) Automatic band change (ABC) Multi-scan functions 50 split memory channels or 64 simplex memory channels plus 1 call channel (switchable)

LOWE ELECTRONICS LIMITED

Chesterfield Road, Matlock, Derbyshire DE4 5LE Tel: 0629 580800 Fax: 0629 580020

*Bournemouth: 0202 577760 Bristol: 0272 771770 Cambridge: 0223 311230

Cumbernauld: 0236 721004 London (Heathrow): 0753 545255 London (Middlesex):081-429 3256

Newcastle Airport: Phone Matlock for details *Closed on Monday

Sole appointed UK Distributor for KENWOOD Amateur Radio



WATERS & STANTON

0702 206835 or 204965

UK's LARGEST SELECTION OF HAM RADIO PRODUCTS

ALINCO



NEW DJ-F1E 2 Metre Handheld + Airband RX!

£239

The DJ-F1E is a new generation of handheld from ALINCO. Its ergonomic design wins instant appeal whist its compact size (110 x 53 x 37mm) and tailored shape allows it to sit comfortably in the palm. 'Solid yet diminutive', 'comprehensive yet simple to use', are phrases that best describe It. And in specification the DJ-F1E is up at the front leaving its competition assoried. whilst its compact size (110 x

competition gasping!
Features include: 40
memories, digit message display, triple power outputs, 5 watts capability, vox facility, remote control facility, 6 way scan modes, auto power off, battery save, illuminated keypad, 5-25kHz. steps, tone encoder option,

ALINCO







Full Duplex **Dual Display** 6.5W max, (12vDC) VHS Rx 130 - 174MHz UHF Rx 400 - 520MHz DTME Tone Squelch Multi Scan modes 40 Memory channels **Rotary Dial Priority Channel** Single Band Switch **Battery Saver** 5 channel steps Ni-cad & Charger

DX-World Map

DJ-560

Full colour world map, highly detailed with prefixes etc.

Measures 38" x 26" and folds away in a convenient plastic wallet. Also includes country listings. £5.95.P&P 50p.

QRA Locator Map - Europe

Brand new full colour QRA locator map of Europe, Highly detailed, it provides unsurpassed accuracy and shows all major beacons. Gives full details for calculating your own QRA. Measures 38" x 26" and folds down into plastic wallet. £5.95. P&P 50p.

ALINCO



DJ-162 NEW

BUDGET RIG! 2M 5W Output! (12v DC) Airband Receive

£199

Rotary Frequency Dial LCD Display Keypad Entry 21 Memory Channels High/Low Power DTMF 5 Channel Steps 1750Hz Tone Reverse Repeater AM Airband Receive Dry Battery Box (6 x AA) Comprehensive Scanning Rubber Antenna

MFJ - 300w HF ATU

£129



Belt Clip & Strap

The MFJ-948 is a complete 300W aerial matcher in one box. It will match coaxial, balanced feed and single wires.

A dual power twin meter VSWR PEP/RMS meter is included, plus 3 way aerial switching and 12v illumination. Fantastic value.

Model 949 is exactly the same but with 300 Watt internal dummy load. £149

Model 901B is the bare bones atu without antenna switch and VSWR metering. Measuring only 5.5" x 6" x 2.5" it is ideal for portable work. £69

ELECTRONIC KEYER

£69.95



Model MFJ-407B is a budget price electronic keyer that is remarkable value. Operating from internal or external source it provides conventional or iambic keying at speeds from approx. 5-50 WPM. Controls include tone, speed, weight and volume. (Needs paddle key)

TONNA BEAMS



VHF/UHF All with "N" connectors "THE BEST

DX-Logging programme
Directly from USA, this DX logging programme works on IBM compatible computers. Provides detailed log sheets, programmable countries check list by band and mode, beam headings, sunsel/sunrise times, QSL information, etc. all integrated with the log sheet. 2 of 51/4" discs and full instructions. £41.95

| | 6m | Price |
|---|-------------|-------|
| | 20505 5 el | 59.00 |
| | 2M | |
| | 20804 4 el | 32.00 |
| | 20808 4 el | 41.00 |
| | 20809 9 el | 39.00 |
| 1 | 20089 9 el | 39.00 |
| н | 20922 11 of | 05.00 |

20813 13 el 20817 17 el 20909 9 el 33.00 20919 19 el

23cm 20623 23 el 20655 55 el

AMERITRON HF LINEARS

Model 811 600 Watts £699



AL-811 Here's a way to add punch to your signal using the famous Ameritron linear from the USA. With the 811 model, 6dB gain is easily achieved (400 watts output) when driven with 100 watts from 160 - 10 metres. (Maximum output is 600 watts). 3 hunky 811A tubes loaf along. They're cheap to replace and stand a lot of abuse. The unit is complete with heavy duty PSU in a case measuring only 8" x 13.75" x 16". Weight is 31lbs. At last QRO for the UK amateur at a reasonable price from a superbly built product.

AL80A For those who want a bit more power, this single tube linear (3-500Z) will deliver 1000 Watts output SSB and 850 watts CW. Size 8" x 14.5" x 15.5" and weight is 47 lbs.

£1095

NEW - MF.J **ANTENNA ANALYSER** £99.95

Model MFJ-207 This self powered analyser will let you measure hf aerial resonance, 1.8 - 30MHz, and VSWR without the need for any transmitter power. Simply connect to coaxial cable to measure VSWR and resonance. Ideal for rapid aerial design and installation investment! £99 (£4.50)



Ferrite Rings
The perfect answer to TVII As used by DTI etc. £2.50 per pair post free

Ten Tec Omni-V

transceivers available. Extensively used in the USA it has superb front end design together with low noise mixers to make it one of the "quietest" receivers around. Its CW break-in performance is unsurpassed. A true DX machine for the purist! Ruggedly built using modular construction on a solid aluminium frame, it is designed to professional standards, It's a true, no compromise, amateur band only transceiver covering 160 - 10 metres. Fast switching and rugged thermally cooled PA makes it ideal for data communications. SAE for colour brochure.

£1995.

Ten Tec Argonaut **5W QRP** £1295



The Ten-Tec Argonaut is the QRP oberators dream machine. Ultra linear power control from 5 watts down to milliwatts and a continuously variable IF filter down to 500Hz makes this an outstanding rig. Add to this full CW break-in, SSB, speech processing, general coverage receiver, memories, etc. and you have an amazing

Retail and Mail Order: 22 Main Road, HOCKLEY, Essex SS5 4QS. Tel. (0702) 206835 / 204965 Retail Only: 12 North Street, HORNCHURCH, Essex. Tel. (04024) 44765 VISA & ACCESS MAIL ORDER: 24 Hour Answerphone. Open 6 days a week 9 am - 5.30 pm

Rail: Liverpool Street/Hockley or District Line/Hornchurch

DJ-X1

Scanning Receiver 500kHz - 1.3GHz

Specification:

AM/FM/WBFM

5/9/10/12.5/20/25/30/50/

100kHz steps

100 Memories (3 banks)

Auto Memory Load Bank

3 Scanning Speeds

3 Scanning Modes

Rotary Frequency Control

Call & Priority Channels

Dual Ratio Battery Save

Memory Lockout

Frequency Lock

Illumination Mode

.

Triple Conversion

treatment analysis of ear

Infernal Pack takes 6 AA Cells

Sensitivity: -8dBu 12dB SINAD

Size: $110 \times 53 \times 37$ mm

Weight: 320g.

"Probably the best performer"



The DJ-X1 scanning receiver marks a major step forward in both design and performance. ALINCO engineers have applied the very latest technology to produce one of the world's most sensitive and compact handhelds. No other handheld has a similar performance or specification.

When you handle the DJ-X1 you will immediately appreciate its superiority to any other model. But then that's hardly surprising. Most of its competitors have either been around for several years or have simply undergone cosmetic surgery!

The DJ-X1 is a brand new design from start to finish. Micro electronic circuit boards mean greater reliability whilst leaving plenty of room for 6 long lasting internal AA cells. A revolutionary CPU design provides simple one touch functions that are both logical and easy to remember. And there's a wide range of optional accessories available too that will appeal to the professional user.

To obtain more details contact one of our dealers listed below or telephone us direct for the complete information on the most exciting scanner to be released from Japan for years.



UK "Gold Seal"
Warranty
Now with every unit
Look for the sign on the box!

£269

"Certainly the best value!"

ALINCO STOCKISTS:

AVON: G4TJB (0934) 512757: Uppington Tele-Radio Ltd (0272) 557732: Amdat (0272) 699352 BUCKINGHAMSHIRE: Photo Acoustics Ltd (0908) 610625 CAMBRIDGESHIRE: Link Electronics (0733) 346770 CHESHIRE: CB37 Communications (0270) 588440: Flightdeck Ltd 061-499 9350 CORNWALL: RV Heming Ltd (0637) 872191: Marine Instruments (0326) 312414 COUNTRY DURHAM: Border Communications (91-4109 6969 DORSET: Poole Logic (0202) 683093 EIRE: Intronics 010-35321 1631007 ESSEX: Waters & Stanton (0702) 206835: Selectronics (0268) 691481 HAMPSHIRE: Famborough Communications (0252) 518009: Siskin Electronics (0703) 207155: Nevada Communications (0705) 662145 ISLE OF MAN: Audio & Domestic Spares (0624) 815889 LANCASHIRE: Holdings Amateur Electronics (0254) 59595: Stewarts Radio (0253) 21163 LONDON (CENTRAL): Pali-Fones 071-436 0022: Lee Electronics 071-723 5521: Ask Electronics 071-637 0590: Ramsons 071-724 2373 LONDON (EAST): Dressler Communications 081-558 0854: Waters & Stanton (04024) 44765 LONDON (NORTH): Radio Shack 071-624 7174 LONDON (WEST): Martin Lynch 081-5561 120: ARE Communications Ltd 081-997 4476 MERSEYSIDE: Amateur Radio Comms (09252) 29881 NORTHEN Electronics (0602) 650077: DP Hobbs Ltd (0603) 615786 NORTH HUMBERSIDE: Heatherlite Communications (0964) 550921 NORTHERN IRELAND: Tyrone Electronics (0662) 242043 NOTTINGHAMSHIRE: RAS Nottingham (0602) 280267 SCOTLAND: Jaycee Electronics Ltd (0592) 756962 YORKSHIRE: PA Electronic Supplies (0709) 527109 SURREY: Syon Trading (0372) 272587 SUSSEX: BREDHURST ELECTRONICS (0444) 400786 TYNE & WEAR: Alyntronics 091-2761002 WALES: TMP Electronics (0244) 549563: Electromart (0792) 842135 WEST MIDLANDS: Aviation Hobby Centre 021-782 6560: Hewards Home Stores Ltd 021 354 2083: Raycom Communications Ltd 021 544 6767: Dewsbury Electronics (0384) 390063 WEST YORKSHIRE: Fish Communications (0484) 420774 WORCESTERSHIRE: Johnson Sound Services (0905) 25740: SRP Trading (0562) 730672 YORKSHIRE: Air Supply (0532) 50981.

UK Distributors

WATERS & STANTON ELECTRONICS

22 Main Road, Hockley, Essex. Tel: (0702) 206835

ANNOUNCING THE IC-P2ET NEW HANDHELDS WITH ARTII

Icom announces the debut of the VHF IC-P2ET and the UHF IC-P4ET, these multifunctional handhelds both feature artificial intelligence that allows you much easier operation and can even evaluate ability.

Design concept

The IC-P2ET and IC-P4ET were designed with the following points in mind:

- Contains all the features in the "ST" series.
- New body design and colour.
- Artificial intelligence function that allows easier operation.
- Trial mode to evaluate user ability.
- Star selection mode that allows you to select a number of functions manually.
- Seldom-used functions can be hidden.
- Cartridge-type battery packs that can be easily inserted into the transceiver.
- A keyboard that activates functions quickly.
- Compact, but not too small to hinder use.

Easier operation with AI

This is an exciting new feature not previously available on handhelds. By adopting the sophisticated AI (Artificial Intelligence) function, these handhelds 'learn' the order of used functions.

The last-used function is automatically allocated to the AI key. The allocated function is shown in the AI indicator, you can then activate it with one touch.

Also, your favourite function can be allocated to the Al key manually by utilising Al mode.





AND IC-P4ET, TWO CLEVER FICIAL INTELLIGENCE ABILITY

Automatically evaluates user's ability: Trial mode Using the newly developed trial mode, simple operations for beginners or multi-function operations for more advanced users are selected automatically. Depending on the users ability this mode hides or allows access to various functions.

By assessing the users answers to 15 questions this mode automatically evaluates ability and awards a number of star marks.

When desired the operating level can be manually selected via the star selection mode.

Compact, rounded body design

At just 49(W) X 105(H) X 38.5(D) mm including supplied BP-111 battery pack, the new IC-P2ET and IC-PE4T handhelds are small, smart and fit everyones hand comfortably.

Easy-to-see function display

Day or night, the larger function display indicates all the required information clearly.

Illuminated keyboard

A variety of function settings are possible via the keyboard. For night time operation, the keyboard is illuminated.

Numerous channels

Many channels are included for operating convenience. 100 memory channels and 1 call channel store the operating frequency, offset direction, offset frequency and sub-audible tone

frequency independently (an optional UT-50 Tone squelch unit is required for subaudible tone frequency)

For programming scan, 2 edge channels are provided independently.

Full 5 Watt output power

By connecting an external 13.8V DC power source, a full 5W of output power is available. 3.5W, 1.5W or 500mW low output power are also selectable for longer operating times.

Miscellaneous convenient functions:

- Dual tuning system: the keyboard or the main dial on the top panel.
- High sensitivity receiver.
- Full, programmed, memory scans and priority watch with skip function
- Auto power off timer.
- Auto power saver.
- 10 DTMF code channel for auto dialling
- 1750 Hz tone call.
- 5, 10,12.5, 15, 20, 25, 30 or 50 kHz tuning steps.
- Dial select function for 100 kHz or 1 MHz tuning steps and quick memory channel selection.
- Memory masking function.
- Memory transfer function.
- Keyboard lock function.
- One-touch squelch monitor function.
- Optional pocket beep and tone squelch.
- Optional pager and code squelch functions.





For more information and the location of your nearest ICOM dealer contact us at the address below.

Mail orders taken by phone. Instant credit & interest free H.P. Interlink despatch on same day if possible

Post to: Icom (UK) Ltd.

Dept PW FREEPOST Herne Bay Kent CT6 8BR Telephone: 0227 741741 Facsimile: 0227 360155

| i require intormat | on on | *************************************** |
|---|---------|---|
| Name/address/p | ostcode | ••••• |
| | | |
| | | |
| *************************************** | | |
| Call sign: | Tel: | Dent: P |

South Midlands Co

Southampton (0703) 255111 Leeds (0532) 350606 Chesterfield (

BRANCHES

SMC WOULD LIKE TO WISH ALL OUR CUSTOMERS, PAST AND PRESENT, A MERRY CHRISTMAS.

CHRISTMAS OPENING HOURS

HQ SHOWROOM

9.00am - 1.00pm DEC 25/26 CLOSED

DEC 27 9.00am - 5.00pm DEC 28 9.00am - 1.00pm

DEC 30/31 9.00am - 5.00pm JAN 1

Open as usual.

CLOSED

day) on Jan 3.

Please contact the relevant branch for their opening times. Last deliveries - Latest deliveries will be by Interlink (next day) on Christmas Eve. After this next deliveries will be Jan 3

Closed lunchtime during holiday period 1.00 - 2.00pm

SERVICE DEPARTMENT - CLOSED - FROM 1.00pm DEC 24 to 9.00am JAN 2.

CHRISTMAS AND NEW YEAR SPECIAL

SAVE £110 ON R.R.P.

FT470 Handie Dualbander ONLY £329

supplied with FNB20 7.2V 600mAh NiCad & SMC28 charger. This offer is on a first come first served basis and is only available whilst stocks last.



The Best of The Best - the FT-1000



Designed with no spared effort or expense for optimum performance and operability, the FT-1000 is the fruit of over 25,000 man-hours of intensive research and development by Yaesu's top design engineers. Instead of merely offering incremental improvements on existing designs or adding bells and whistles to an old model, the FT-1000 project involves a wholly new approach to the application of the latest digital and RF technologies to today's most demanding needs on the HF bands. Extensive surface-mount component technology allowed six microprocessors and five Direct Digital Synthesizers to be harmoniously integrated with a simple operator interface into a highly reliable full-features transceiver optimized for serious HF applications.

BRIEF SPECIFICATIONS

- ★ General Coverage Receiver 100kHz-30MHz
- ★ Ham bands TX 160-10m
- ★ Modes CW, USB, LSB, AM, FM, RTTY and Packet
- ★ VFO steps 10Hz CW, SSB, RTTY, 100Hz AM, FM, PKT
- ★ Auto antenna impedance range 16.7 to 150 ohms
- ★ Selectable receiver bandwidths 2.4kHz, 2kHz, 500Hz, 250Hz
- ★ Dual band receiver tuning and monitoring with balance control
- ★ Power output up to 200W P.E.P. 50W AM
- Sensitivity pre-amp on SSB/CW 0.25 microvolts 10dB S/N
- ★ D.D.S. Direct Digital Synthesiser
- ★ Dual Selectable noise blankers with adjustable threshold
- ★ 99 Memories

Southampton (0703) 255111 SMC HQ, School Close. Chandlers Ford Ind. Est. Eastliegh, Hants 505 3BY. 9am.-5pm. Mon-Fri 9am.-1pm Sat Leeds (0532) 350606 SMC Northern. Nowell Larne Ind. Est. Nowell Larne, Leeds LS9 6 JE. 9am. -5 30pm. Mon-Fri 9am. -1pm Sat Chesterfield (0246) 453340 SMC Midlands, 102 High Street, New Whittington Chesterfield, 9.30am.-5.30pm. Tues-Sat Birmingham 021-327 1497 SMC Birmingham. 504 Alum Rock Road. Alum Rock, Birmingham BB 3HX. 9am.-500pm. Tues-Fri 9am.-4pm Sat. Axminster (0297) 34918 Reg Ward & Co. Ltd. 1 Western Parade. West Street, Axminster, Devon EX13 5NY. 9.00am.-5.20pm. Tues-Sat

mmunications Ltd.

0246) 453340 Birmingham 021-327 1497 Axminster (0297) 34918

TELEREADER TNC TERMINALS

INTRODUCING THE NEW TNC24MKII AND TNC MICRO

Two new TNC units, the TNC24MkII and TNC Micro, are both compact full featured designs, built to exacting standards for the discerning packet operator. The TNC Micro is the ideal companion for use with portable transcievers being only the size of a cigarette packet.



TNC 24MkII £325



TNC Micro £209

- ★ PACKET, CW, RTTY & FAX modes.
- ★ PSK & JAS-1B modes for satellite packet.
- ★ Auto Doppler shift tuning.
- ★ Message storage facility.
- ★ Neat compact design.

- ★ Ultra compact size.
- ★ AX25 Level 2 Protocol.
- ★ Message Board.
- ★ Supplied NiCad & Charger.

WHY NOT DROP US A LINE FOR MORE INFO!

SMC FOR ALL YOUR ACCESSORIES

COMET ANTENNAS

SMC are proud to be associated with COMET Co LIMITED

COMET produce arguably the best quality base and mobile antennas available today on the amateur radio market. Discerning radio amateurs will appreciate the stunning combination of amazing performance and aesthetically pleasing styling of some of the latest range of antennas available from **COMET** via SMC, the authorised UK distributor.

| B10 | 2m/70cms Mini Dualbander (Black | £16.95 B | CA-520 | 2m/6m Duplexer | £24.99 B |
|--------|---------------------------------|----------|---------|------------------|----------|
| B22 | 2m/70cms Dualbader (Black) | £26.85 B | CA-14HR | 20m Monobander | £33.95 B |
| RS-9 | Mini Trunk Mount (Black) | £6.25 A | CA-21HR | 15m Monobander | £33.95 B |
| CX-702 | 6m/2m/70cms Tribander | £46.95 B | CA-50HR | 6m Monobander | £33.95 B |
| CA-7HR | 40m Monobander | £33.95 B | CA-285 | 6m/2m Dualbander | £20.75 B |





| BALUNES | | | | | | | |
|------------------------|--|--------|----------------------|---|-----|-----------|--|
| CBL-30 | NA ARROWS INTERPRED | CON SI | FILTERS | | | TRANSCEIV | |
| | 1:1 1.7-30MGHz, 1kW P.E.P | | CF-30MR | HF Cut of 32MHz 1kW P.E.P. Anterior \$18.75 | В | HT106 | 6m Tromsceiver 10W P.E.P. SSB/cs, £306.50 C |
| CBL-2000 | 1:1 0.5-60MHz, 2kW P.E.P \$25.50 | nA o | CF-50MR | 6m Cut off 54MHz 1kW P.E.P | | .HT120 | 20m Transceiver 10W P.E.P SSB/cw £306.50 C |
| HANDHELD | ANTENNAS | 10-16 | CF-30H | HF Cut of 32MHs 2kW P.E.P | A | HT180 | 80m Transceiver 10W P.E.P. SSB/cw £305.50 C |
| CH726 | 2m/70cm BNC 0dB/3.2dB 2m/70cm . £12.25 | A | CF-30S | HF Out of 32MHz 150W CW | A | HP1005 | Power Supply for HT series |
| | | A DU | CF-508 | 6M Cut all 57MHz 150W cw | A | HC100 | A.T.U. 80-10M 5 band 200W P.E.P £109.00 E |
| MORELE AN | TIDINAS | | CP-EPF2 | 2m Bond Poss 150W.cw | A | HCF100 | CW Notrow filter HT series \$39,85 A |
| CA2x4MB | 2m/70cm 4.5dB/7.5dB 2m/70cm £38.50 | C | | | | HNB100 | Noise Blanker HT series |
| CA2x4KG | 2m/70cm 6.0dB/8.4dB 2m70cm 540.75 | C | METERS SV | VR/PWR | | HBK100 | Mobile Bracket HT series |
| | | | CM-420 | 2m/70cm 15-60W Mini \$36.75 | В | LINEARS | |
| DUPLICED | | | CD-120 | 1.8-200MHz 15/60/200W £76.60 | В | HL2K | 160-10m HF Linear 2kW £1450.00 I |
| CF-305 | 50/144 Duplemer UHF conn | В | CD-160H | 1.6-60MHz 20/200/2000W | В | HLIK | 160-10m HF Linear 1EW |
| CF416MN | 144/430 Duplemer UHF/N conn \$26.00 | В | CD-270D | 140-525MDtz 15/60/200W\$79.65 | B | SAGDA-600 | |
| CFX-514 | 50/144/430 Triplexer UHF conn \$36.76 | B | | | 100 | | 2m 25Wdrive 600W output £815.00 I |
| CPX4310 | 144/430/1200 Triplexer UHF/N conn. £36.75 | В | COAX SWI | | | HL100B/10 | 10m 10W in 100W output P.E.P. £182.00 C |
| | STATE OF THE PROPERTY OF THE PARTY OF THE PA | | CSW-20 | 2 way DC-1000MHz 9C239 | A | HL1000/20 | 20m 10W in 100W cuput P.E.P. £182.00 @ |
| MOUNTS | | | C5W-20N | 2 way DC-1500MHz N | B | HL100B/80 | 80m 10W in 100W output P.E.P. £182.00 6 |
| TER | Adjustable trunk mount | B | ACCESSOS | | | HL66V | óm 10 m 50-60W output \$131,75 C |
| R617 | Mini trunk mount | A | CEP-M2 | Eurphone 3.5mm tack£1.28 | A | HL166V | om 3/10W in 80/160W output \$255.00 C |
| PS16 | Mini Gutter mount | В | CES-M2 | Mini Clap on Specifier 3.5mm tack £5.62 | Â | HL37V | 2m 3W tn 32W output |
| CK-3LX | Mint Cobbs Assy for RS16/RS17 £16.25 | В | CHM-M4 | Mini mic + PTT 2.5mm tock | Â | HL62V | 2ml 10W in 60W output £137.95 C |
| | | | Crum-par | Marginac + Fit 2. Stati jack | ^ | HL1 10V | 2/10W in 100W output £220.00 C |
| NUMBER AND DESCRIPTION | LE ANTENNAS | | TUNKES | | | HL180V | 2m 3/10/25W in 170W output £299.00 C |
| CHI21J | 2m/70cm 0dB/2.15dB 2m/70cm £14.75 | B | HC400L | 160-10m 350W P.E.P. 100-100-100-100-100-100-100-100-100-100 | - | HL36U | 70cm 6/10W tn 25/30W output , \$138.00 E |
| CHL23J | 2m/70cm 2.15dB/3.8dB 2m/70cm \$17.35 | B | HC2000 | | C | HL63U | 70cm 10/25W in 50W output £220.00 0 |
| | | 0.01 | Heado | 160-10m 2kW P.E.P | D | HL130U | 70cm 3/10/25W in 120W output £397.00 C |
| BASE ANTE | DOMAS | | PRICES PO | R POSTAGE ON ALL THE ABOVE ITEMS ARE COD | | TRANSVERT | |
| CA350DB | 6m/10m 2.15dB/6.5dB | D | AS POLLO | WE WIND THE PARTY OF THE PARTY | | HX240 | 2m to HF 80, 40, 20, 15 & 10m |
| CA2x4WX | 2m/70cm 6.5dB/9.0dB | C | A-\$1.95 | D = \$11.00 | | ILLE40 | 2.5W/10W in 30-40W P.E.P. output . £254.50 E |
| CA2x4MA | K 2m/70cm 8.5dB/11.9dB | C | | | | LIVAM | |
| CITATION IN | MAN HAR COMMON PROPERTY. | | | | | - LAD- | Can to be as above |
| | | | B-\$4.75 C-\$6.60 | E = \$16.50 | | HX640 | om to HF as above |



- ■Free Finance on selected items, subject to status. Details available on request.
- Up to £1000 instant credit, a quotation in writing is available on request, subject to status.
- Yaesu Distributor Warranty, 12 months parts and labour
- Carriage charged on all items as indicated or by quotation.
- Prices and availability subject to change without prior notice
- Same day despatch wherever possible.



Communications Centre (Photo Acoustics Ltd.)

TWO-WAY RADIO ● AMATEUR RADIO ● AUDIO VISUAL ● SALES & SERVICE 58 High Street, Newport Pagnell, Bucks MK16 8AQ. Tel: (0908) 610625 FAX: (0908) 216373

THE COMMUNICATIONS CENTRE'S CHRISTMAS SPECIAL OFFERS

(WHILST STOCKS LAST)

Wishing all

CHRISTMAS

-from the

Directors

and Staff

AR-3000 scanning receiver covering 100khz-2036Whz with RS232 interface. £765 including a FREE DISCONE ANTENNA. (Carriage £12).

AR-2000 handheld scanner covering 500khz-1300Mhz, AW/FM/WBFM, £269 including a FREE MOBILE SCANNING AERIAL. (Carriage £7).

ICOM 8C-IR72E communications receiver covering 100khz-30Mhz. AW/USB/LSB/CW with optional FM unit. Normally £659 NOW ONLY £589 (limited supply). (Carriage £12).

KENWOOD TS-690S HF all mode transceiver with general coverage receiver and 6 metres. £1325 including a FREE 5 ELEMENT 6M BEAM. (Carriage £19).

KENWOOD TS-850S HF all mode transceiver with general coverge receive. Using advanced DDS synthesiser. £1399 including FREE INTERNAL AUTO ATU. (Carriage £19).

KENWOOD TS-950SD HF all mode transceiver with general coverage receive, complete with all filters, auto ATU and DSP unit. £2995 including a FREE REMOTE CONTROL VIDEO RECORDER.

KENWOOD TS-790E all mode base station for 9. metres and 70cms. £1595 including a FREE MC-60A BASE MICROPHONE. (Carriage £15).

ICOM IC-781 HF all mode transceiver with general coverage receive. Complete with built in ATU, PSU and Spectrum scope. £4595 including EITHER A FREE 3 ELEMENT HE TRIBANDER OR A 21" REMOTE CONTROL COLOUR TV.

YAESU FT-1000 HF all mode transceiver with general coverage receive. £2995 including a FREE REMOTE CONTROL VIDEO RECORDER. (Carriage £20).

YAESU FT-990 HF all mode transceiver with general coverage receive. £1849 including FREE THE DIGITAL VOICE STORAGE SYSTEM. (Carriage £15).

YAESU FT-767GX HF all mode transceiver with general coverage receive. £1599 including EITHER A

FREE 2M MODULE OR A 6M MODULE. (Carriage £15).

YAESU FT-747GX HF all mode transceiver with general coverage receive. £659 including a FREE FM BOARD. (Carriage £19).

ICOM IC-R7100 25-2000Whz all mode receiver. £1120 including a FREE DISCONE ANTENNA. (Carriage £19).

1COM IC-W2E 2m/70cms dual band handheld transceiver. £395 Including a FREE DUAL BAND MOBILE ANTENNA. (Carriage £7).

ICOM IC-9SRE 9m handheld transceiver with built in broad band scanner covering 25-950Mhz. £425 including a FREE DISCONE ANTENNA. (Carriage £12).

ICOM IC-2SET 2m mini handheld transceiver. £299 Including a FREE 2M 5/8 WAVE ANTENNA.

ICOM IC-R100 wideband receiver, covers 100khz-1800Mhz, AWFM/WBFM. £510 including a FREE DISCONE ANTENNA, (Carriage £12).

MANY OTHER CHRISTMAS SPECIAL OFFERS AVAILABLE, RING FOR DETAILS.

NEW MODELS

ALINCO DJ-X1 handheld scanner, covering 500khz-1300Whz. Small size and ultra sensitive. AMFMWBFM. PRICE ONLY £269. (Carriage free).

HF-150 communications receiver, covers 30khz-30Mhz, USB/LSB/AW/CW, PRICE TO BE ANNOUNCED, ABOUT £299. (Carriage free)...

SECOND HAND ITEMS

REALISTIC PRO-2005 scanning receiver, covers 25-1300Mhz. AW/FM/W/BFM. Good condition. £199. (Carriage £5).

REGENCY MX-4200 VHF/UHF portable scanning receiver. Good condition. £169. (Carriage free).

YAESU FT-790RI 70cms multimode transceiver. Good condition. £945. (Carrage ES).

REALISTIC PRO-2004 scanning receiver. Covers 25-1300Mhz. Good condition. £169.95. (Carriage free).

HF-125 communications receiver, covers 30khz-30Mhz. USB/LSB/AW/CW. Very good condition. £295. (Carriage free).

ICOM IC-04E 70cms handheld, comes with charger and nicad pack. Very good condition. £199.

KENWOOD TM411E 25w 70cms transceiver. comes with mobile mount, microphone etc. Excellent condition. £245, (Carriage £7).

YAESU FRG8800 communications receiver, covering 100khz-30Mhz, all modes, complete with FRT-7700 ATU. £499. (Carriage £12).

PK-232 terminal unit, decodes RTTY, AMTOR, CW, PACKET and FAX, £189, (Carriage £7).

ERA microreader RTTY/CW decoder with built in display. £90. (Carnage £5).

NRD-525 HF communications receiver. (This is in mint condition with box and manuals and accessories). £875. (Carriage free).

KENWOOD TH-205E 2m handheld transceiver. Good condition. £169.

YAESU FT-203R 2m handheld transceiver comes with charger and nicad packs. Very good condition. £169. (Carriage £5).

R.N. 6m 25w transverter, suitable for use with FT-290R. Good condition. £169, (Carriage £5).

ICOM IC-PAT 9m handheld transceiver with DTMF keypad, comes with desk charger and nicad pack. Good condition. £149. (Carriage

YAESU FT-9020M HF transceiver covering all amateur bands. USB/LSB/CW/FM. Good condition. £525. (Carriage £19).

REALISTIC PRO-34 handheld scanning receiver. Excellent condition. £149. (Carriage £5)

REALISTIC PRO-2005 scanning receiver, covering 25-1300Mhz. Good condition, £199, (Carriage £5).

KENWOOD TR-751E 9m 95w multimode transceiver. (this radio is in

excellent condition). £410. (Carriage £12).

ALL OUR SECOND HAND EQUIPMENT COMES WITH A THREE MONTH'S WARRANTY

AUTHORISED AGENTS FOR KENWOOD. ICOM. YAESU & STANDARD, FULL SERVICE FACILITIES AVAILABLE SPEND UP TO £1,200 INSTANTLY WITH A PHOTO ACOUSTICS LTD. CREDIT CHARGE CARD -PART EXCHANGE WELCOME, ASK FOR KERRY G6IZF OR ANDY G4YOW

RETAIL SHOWROOM OPEN MONDAY - FRIDAY 9.30 - 5.30, Saturday 9.30 - 4.30

Goods normally despatched within 24 hours. Please allow 7 banking days for cheque clearance. Prices correct at time of going to press - E&OE











YAESU O ICOM

STANDARD.

MARTIN LYNCH

ALINCO

KENWOOD

AMSTRAD

THE AMATEUR RADIO EXCHANGE CENTRE

286 Northfield Avenue, Ealing, London W5 4UB. Tel: 081 566 1120 Fax: 081 566 1207

THE SALE OF THE CENTURY

(Everything you'd expect except Nicolas Parsons)

Enter the New Year with a little help from the Lynch Mob. Special prices throughout January and be treated like an individual - not a nuisance wanting service!! Novice and School enquiries welcome. Any item not listed, phone today, if it's worth having I'll have it in stock. Remember I am an authorised dealer for all that I sell - no dodgey imports here.

| YAESU | | |
|----------|--|-------|
| FT-1000 | Cald was the annual and the TIV satisfactor with a find and and | DUONE |
| | Sold more than any other UK retailer- unbeatable trade-ins!£ | |
| FT-890 | The latest HF Mobile/Base the successor to the FT-757£ | PHONE |
| FT-990 | I've got another delivery of ten in stock. Competitors not invited£ | PHONE |
| FT-736R | Quad band base with 2/70+6m fitted, just how many are left??£ | PHONE |
| FT-767GX | A complete Ham Shack in one box, HF/2/6/70, ATU/PSU£ | PHONE |
| FT-5200 | Remote head dual-band mobile - FREE CTCSS!! | PHONE |
| FT-26R | Successor to the FT-23 series, FREE case and Wide band! | PHONE |
| FT-76R | As above, but on 70cm FM, with FREE case and wide band!£ | PHONE |
| FT-470R | Dual band handie, FNB10 NiCad/charger special offer | £319 |
| | | |
| KENWOOD | | |
| TS-950SD | Henry still has his - and he's delighted - so were several other purchasers during December£ | PHONE |
| TS-850S | Free matching SP31 speaker and more! | PHONE |



FT-735







TS-850



FT-1000

TS-450S Still using an FT-707? Forget it! I'll give you £350 TRADE-IN! The same modern design HF all mode Gen. Cov. But with 6m TS-690S Five pages of super mods for this one - only from Martin Lynch. £PHONE 50W on 2m with modified wide band receive £279 TM-741E TM-241E TH-77E Dual band handie very compact .. **ICOM** IC-970E/H The best 2m/70cm/23cm Base station. Several immaculate trade-ins available, save over £250! ONLY..... IC-735 The tough alternative to "BUDGET" HF operating£PHONE IC-725 IC-726 As with the IC-725 but with 6m fitted ... IC-R7100E Latest wide band receiver - too good to be called a scanner!..... IC-W2E New dual-band Handie, December prices were good, but January?.....£UNBEATABLE IC-2SRE 2m + scanner, expensive, but usual ICOM technology and build quality£PHONE IC-4SRE As the IC-2SRE but this time on 70cm transceiver and W/B scanner IC-P2E The latest sub-miniature 2m handie from Icom in stock..... IC-P4E As per the IC-P2E but on 70cm... IC-R1 Sub miniature pocket scanner. Ex-demo's from only ALINCO DJ-560E Dual band handie with NiCads/charger/CTCSS/DTMF W/B RX DJ-F1E 2m Pocket TCVR with AM Airband RX! FREE case DJ-S1E As above without K/B or NiCads and charger ... DJ-X1E Latest miniature wide band scanner - in stock! New dual band mobile remote head high power DR-599E

Like what you see above, but have equipment to dispose of? Don't worry - I'll buy it as long as it's a clean genuine working example. I pay higher prices for used equipment - I sincerely want you gear for trade-in or out right purchase, phone right now - 081 566 1120.

Latest 1992 computer generated second hand list available FREE!! Updated twice a day - not every other week like most - PHONE FOR YOUR COPY!



FT-736R

73 MARTIN G4HKS

Martin Lynch is a Licensed Credit Broker. Full written details upon request. Typical APR 36.8%

PHONE 081-566 1120

For fast mail order Tel: 081-566 1120. Please add £10.50 for 48 hour delivery

SHOP OPENING HOURS: Tuesday - Saturday 10 - 6pm. 24 hour Sales HOT LINE 0860 339 339 (after hours only.) FAX order line open 24 hours

BUYING OR SELLING... DIAL 081-566 1120 NOW!

In addition to new transceivers and accessories, don't forget I still have the largest selection of used equipment available in the UK. I am very willing to take your equipment in part exchange - Phone with your requirements NOW!



£39₉₅ COMPACT |

Autoranging/Manual. Easy to read LCD display. diode and continuity checker. Measures to 1000V DC, 750 VAC, 10A AC/DC. Resistance to 2 megohms. Requires 2 "AA" batteries.

22-184£39.95

£59₉₅ 30-RANGE

With Capacitance And Transistor Gain Functions. Continuity sounder. Measures to 1000 VDC, 750 VAC, 10 amps AC/DC current, 20 megohms resistance, 20uF capacitance, NPN/ PNP hFE. Requires 9v battery. 22-194£59.95



ALL THE ACTION AS IT HAPPENS!

InterTAN U.K. Ltd., Tandy Centre, Leamore Lane, Walsall, West Midlands WS2 7PS Tel: 0922 710000

£7995 WETER

Talking Meter. Press a button on the probe and meter calls out reading in clear English while displaying it. Full autoranging. Measures 1000 VDC, 750 VAC, 300 mA AC/DC, 30 megohms resistance. Requires four "AA" batteries. 22-164£79.95

Readers' response to the 'Elmer' editorial was amazing. It seems that for too long this unsung band of heroes, have gone unnoticed. It's time to change this for the good, and to this end we are introducing the 'Practical Wireless Annual Elmer Award'.

It's an appropriate time to launch this new award, as *Practical Wireless* enters its Diamond Jubilee year. Very many people involved in the radio hobby have been introduced to a lifetime's interest with the help of an 'Elmer', and we want to mark the magazine's 60th anniversary and the many hitherto neglected radio 'helpers' in the best way possible.

The PW Elmer Award

The 'Elmer' award is very special. The award is open to all, in recognition of the very varied type of helper who is, or has been an 'Elmer'.

We are also very conscious that many 'Elmers' aren't radio amateurs. Some will have amateur radio licenses, and some will be very experienced short wave listeners.

I've no doubt that there will also be hundreds of possible candidates who, although they've helped someone on the way to enjoy the radio hobby, are not directly interested in the activity as such. However, it doesn't matter whether your 'Elmer' was a railway electrician (like mine!) or the licensed amateur down the road.

What does matter, is that they helped you and possibly others, to get started. What really does matter is that they cared, and shared their knowledge and humanity.

Who Can Be Nominated?

So, who can be nominated for the Practical Wireless Elmer Award? The answer to that question is simple! As the list of

who can qualify to be nominated is literally endless, it's far easier to specify those who can't!

Full-time employees of the magazine, our regular authors, advertisers and anyone else who is involved professionally in the production or promotion of *Practical Wireless* can't be nominated.

Nominations will be accepted after the publication of the January issue of the magazine. They will accepted up to and including Tuesday 1 September 1992.

Full details will be available on the nomination form available from the editorial offices, by sending a stamped self-addressed envelope marked 'Elmer Award'. Readers from abroad who wish to nominate someone (who can be in the UK or abroad) are asked to include one IRC.

As you will realise, we want to make this award open for nominations from ALL of our readers. The nominated person does NOT have to be a PW reader.

He or she, can be a dedicated 'Elmer' in Scotland, East Anglia, New Zealand, South America, Australia, Newcastle or Newark-on-Trent for example. In other words, if they've helped you or others, we want to know about it!

What You Do

What you have to do, is to write (it's not difficult - honestly!) in no more than 100 words, why you are nominating your possible 'Elmer'. Full details of the rules, and what you have to do will be enclosed with the nomination form.

The next stage, is for you to send in the nomination (as quickly as possible from abroad please) with a photograph of your nominee if you can manage

The award itself will be unusual but very appropriate.

John Worthington GW3COI, our Welsh-exiled cartoonist, will produce a specially commissioned cartoon of an appropriate 'Elmer', hand-painted in water-colours and mounted in an attractive wooden frame with an engraved brass nameplate.

The Worthington cartoon, complete in the frame, will be presented in a ceremony at the 1992 Leicester Show (the 21st anniversary event). Nominations will close on Tuesday 1st September and the name of the winner will be announced in the November issue of *Practical Wireless*.

The PW team are really looking forward to reading the nomination forms. We are also pleased to be able to reward and acknowledge the debt the radio hobby owes to the previously unsung 'Elmers' of years gone by. So, get writing for those forms and get busy with the nominations!

Morse Weekend

Are you interested in a possible Morse tutorial weekend? We are planning a residential weekend during the late spring/summer of 1992. It's for anyone interested in getting to grips with the key and putting that final little 'polish' on their style before taking the Morse test. You'll even be able to take the test itself!

You may be one of those people who, although keen, has never quite progressed enough to face up to the test and perhaps doubts their ability to pass. Why not come and join us, and prove yourself wrong by passing with flying colours?

The weekend, Friday evening to possibly around lunchtime on Sunday, will be fully residential with meals, accommodation, instruction and lectures included for around £160, will be held in the Dorset/Hampshire area. We have excellent communications with the rest of the country down here, and the train service is

excellent, with direct services to the North and Scotland.

Don't forget, that although your partner may not be interested in the Morse activities, there are the seaside resorts of Bournemouth and Poole nearby, plus the attractions of the New Forest to mention only a few. If enough non-participating people attend, we can arrange a coach trip or other attractions. It could be an interesting weekend for all the family.

So, if you're interested in this planned weekend, please write to me, clearly marking your envelope with 'Morse Weekend' enclosing a fully refundable deposit of £25 to book your place. We'll send you full details as soon as we have an idea of the number attending.

New Look Same Price

We hope that you like the new look of *P W*, the high quality glossy paper and the way that we can now use colours to advantage in the magazine. I am especially pleased with the improvement obtained with technical drawings and photographs.

It's a wonderful way to enter PWs Diamond Jubilee year, and I'm also pleased that, for the moment at least, we can hold the price of the magazine to the level we've managed for the last two years. Enjoy your reading, we've got a lot of surprises and excellent projects coming your way in this, the 60th year of Practical Wireless.

Finally, everyone on the team wishes you all a happy Christmas and peaceful new year, wherever you are in this wonderful world. May God bless you all.



Queries

ervices

We will always try to help readers having difficulties with a *Practical Wireless* project, but please note the following simple rules:

- 1: We cannot give advice on modifications to our designs, nor on commercial radio, TV or electronic equipment.
- 2: We cannot deal with technical queries over the telephone.
- All letters asking for advice must be accompanied by a stamped, self-addressed envelope (or envelope plus IRCs for overseas readers).
- 4: Make sure you describe the query adequately.
- 5: Only one query per letter please.

Back Numbers & Binders

Limited stocks of many issues of PW for past years are available at £1.65 each including post and packing.

Binders, each holding one volume of PW are available price £5.50 each $\{£1\ P\&P\ for\ one, £2\ for\ two\ or\ more\}.$

Send all orders to the Post Sales Department.

Subscriptions

Subscriptions are available both for the UK and overseas. Please see current issues for the latest prices.

Constructional Projects

Each constructional project is given a rating to guide readers as to its

Beginner: A project that can be tackled by a beginner who is able to identify components and handle a soldering iron fairly competently. Intermediate: A fair degree of experience in building electronic or radio projects is assumed, but only basic test equipment is needed to complete any tests and adjustments.

Advanced: A project likely to appeal to an experienced constructor and often requiring access to workshop facilities and test equipment for construction, testing and alignment. Definitely not recommended for a beginner to tackle on their own.

Components for our projects are usually available from advertisers. For more difficult items a source will be suggested in the article. The printed circuit boards are available, mail order, from the Post Sales Department.

Meil Order

All PW services are available Mail Order, either by post or using the 24hr Mail Order Hotline (0202) 665524. Payment should be by cheque (overseas orders must be drawn on a London Clearing Bank). Access, Mastercard or Visa please.



Send your letters to the editorial offices in Poole. They must be original, and not duplicated in any other magazine. We reserve the right to edit or shorten any letter. The views expressed in letters are not necessarily those of Practical Wireless. The Star Letter will receive a voucher worth £10 to spend on items from our Book, PCB or other services offered by Practical Wireless. All other letters will receive a £5 voucher.

Dear Sir

I feel compelled to write this letter. Your magazine, has published letters from many amateurs complaining about the shortage of 'new blood' coming into our hobby. Although we shall see more now the novice licence is here, have they considered what may be contributing to this shortage?

In 1989, the average course fee was just under £40. Unfortunately I was too late to enrol then, so in 1990 when I did join my local RAE course, it had increased to £48. I now hear that course fees can exceed £60, with an exam fee of (currently I think) £37.50.

Unless RAE course fees are kept at reasonable levels to fit everyone's pockets, I believe that many people are going to become discouraged from entering a very enjoyable hobby.

Lee Greaves G7JZA Dallington Northampton

Editor's comment: Unfortunately Lee, you have

hit on only part of the problem in my opinion. Yes, I agree that local authority further education course costs are rising rapidly (there's been a lot of publicity about this very subject in the national news recently), but the cost is not the worst effect. The worst effect is surely the number of courses that are being cancelled! I have much sympathy for the unfortunate students who suddenly find their courses cancelled due to the fact they are below the official viability number. To try and combat this growing problem, everyone on the PW team (especially Sharon George our news editor), are doing their best to help people find a suitable course. So, to help potential students, we always need course information. It's especially heartwarming to hear from the many clubs who are stepping up their traditional activities in this area. Keep the information coming!

I would like to thank you and your staff for the chance to display our societies, activities in your 'Club News' section. Can I also thank you for the very prompt way you printed our change of venue for our meetings.

I know that it's not always possible to meet a deadline, but I was very surprised at the quick response from your team. If they always work as quickly and efficiently as this, you will always have a very good magazine!

The 'Club News' section, I feel is an important part of PW. It's very useful for visitors to a new area to look up a local club. For example, at the beginning of September I had a 'phone call from Gary Wagner K30MI, Gary was visiting Stratford-upon-Avon on business.

He had been to the newsagents, and found PW in the hope of finding a local club. This he did of course, and was able to come along and spend an evening with us.

I think this success proves what an important page 'Club News' is, and if you have to run to two pages let it be. It may not be a bad idea anyway, if the print on that page gets any smaller I shall have to find a magnifying glass!

It was also a great pleasure to meet you and your staff at the Leicester Show. As in previous years I had a very warm welcome, even though you were all very busy. Many thanks.

Alan Beasley GOCXJ Shipston on Stour Warwickshire

Editor's comment: Thank you for your kind comments on the 'Club News' section Alan. We reintroduced the club page because readers and clubs wanted it back. They could not understand why it had been dropped in the first place! Although it proves to be a headache (because we have to pack a lot of information into it) I've had many comments at rallies, shows and during my visits to clubs, supporting the 'Club News' section. Hard pressed club sec's, chairmen and chairladies (I don't like the term 'chairperson'!) apparently find it useful for getting ideas for talks, events, outings, competitions and a host of other ideas. I believe (very strongly) that the local club is at the very foundation of the hobby, and my thoughts are backed up by what I see and hear when I visit clubs up and down the country. Chin up all you club sec's, you're doing a grand job! Everyone on the PW team is delighted to meet you all at the many shows. Keep the news coming in, but do keep it brief, or the next free gift might have to be a magnifying glass!

********* This Months Star Letter ******

Please can I thank you for producing an informative and interesting magazine for all to read. I think you lay it out well, and I save been a keen reader in the days before and since detting my licence. ave peen a keen reader in the days perore and since getting my licence. I am however, writing to suggest something that could make your magazine even better (if that is possible!). I am the only censed member of our school club. The High School of Glasgow Amateur Radio Club. Last year, there were two other licens have been a keen reader in the days before and since getting my licence.

I am nowever, writing to suggest something that could make your magazine even better (if that is possible!). I am the only licensed member of our school club, The High School of Glasgow Amateur Radio Club. Last year, there were two other licensed members of our school club, The High School of Glasgow Amateur Radio Club. Last year, there were two other licensed licensed members who I found to be invaluable sources of information. both practical and theoretical All this was before I gained my licensed member of our school club, The High School of Glasgow Amateur Radio Club. Last year, there were two other license members who I found to be invaluable sources of information, both practical and theoretical. All this was before I gained my license

cence.

Nowadays I am occasionally put in their shoes by the rest of the club, when I am asked about various procedures and phrases,

Nowadays I am occasionally put in their shoes by the rest of the club, when I am asked about various procedures and phrases,

to So, my suggestion is that you publish articles for beginners and the newly licensed operator more often. I am sure that I can Nowadays I am occasionally put in their shoes by the rest of the club, when I am asked about various procedures and phrases, etc. So, my suggestion is that you publish articles for beginners and the newly licensed operator more often. I am sure that I can be suggested in the club members to buy PW magazine. Finally, I must mention that I find your 'Mathematics for the boost your sales by getting the club members to buy PW magazine. etc. So, my suggestion is that you publish articles for beginners and the newly licensed operator more often. I am sure that I can boost your sales by getting the club members to buy PW magazine. Finally, I must mention that I find your 'Mathematics for the RAE' very helpful. Keep it upl Craig C. Ritchie GM7KSC

Craig C. Ritchie GM7KSC

Paisley

Editor's reply: Thanks for your letter Craig. We hope you like the improved magazine. Steve Hunt, our art editor Editor's reply: Thanks for your letter Craig. We hope you like the improved magazine. Steve Hunt, our art editor can now make the magazine look even better than before. The PW team hope your school club will find the copies of our popular reprint, Passport To Amateur Radio that we've sent you, to be helpful. We are trying to cater for all of our popular reprint, Passport To Amateur Radio that we've sent you, to be helpful. We are trying to cater for all or popular reprint, Passport To Amateur Radio that we've sent you, to be helpful. We are trying to cater for all young results, and George Dobbs G3RJV's series 'Getting Started - The Practical Way' is proving very popular, as is Ray readers, and George Dobbs G3RJV's series 'Getting Started - The Practical Way' is proving very popular, as is Ray readers, and George Dobbs G3RJV's series 'Getting Started - The Practical Way' is proving very popular, as is Ray readers, and George Dobbs G3RJV's series 'Getting Started - The Practical Way' is proving very popular, as is Ray readers, and George Dobbs G3RJV's series 'Getting Started - The Practical Way' is proving very popular, as is Ray readers, and George Dobbs G3RJV's series 'Getting Started - The Practical Way' is proving very popular, as is Ray readers, and George Dobbs G3RJV's series 'Getting Started - The Practical Way' is proving very popular, as is Ray readers, and George Dobbs G3RJV's series 'Getting Started - The Practical Way' is proving very popular, as is Ray readers. Strathclyde hope to introduce something very soon. Watch this spacel

Jear SIF
I felt compelled to write to you to congratulate PW, and especially Richard Marks 2E1AAQ, for his excellent article on Michael
Figure 1 found it easy to read informative and totally absorbing araday. I found it easy to read, informative and totally absorbing.

I do hope Richard continues with his articles and I would be delighted should he become a regular contributor to PW.

Rest wishes to him in his radio work, and thanks to PW for probably being the hest British radio magazine. I do nope Hichard continues with his articles and I would be delighted should he become a regular contribution of the best British and thanks to PW for probably being the best British and thanks to PW for probably being the best British and thanks to PW for probably being the best British and thanks to PW for probably being the best British and thanks to PW for probably being the best British and thanks to PW for probably being the best British and thanks to PW for probably being the best British and thanks to PW for probably being the best British and thanks to PW for probably being the best British and thanks to PW for probably being the best British and thanks to PW for probably being the best British and thanks to PW for probably being the best British and thanks to PW for probably being the best British and thanks to PW for probably being the best British and thanks to PW for probably being the best British and thanks to PW for probably being the best British and the BW for probably being the best British and the BW for probably being the best British and the BW for probably being the best BW for probably by the BW fo Faraday. I found it easy to read, informative and totally absorbing.

Tim Rowe G4ARI Stanton-under-Burden

Editors reply: Richard will be pleased to read your remarks Tim, and I'm pleased to say that 2E1AAQ was one of the povice radio amateurs who took part in the project led by Ken Smith G3.IIX in this month's issue. I'm sure w Editors reply: Richard will be pleased to read your remarks Tim, and I'm pleased to say that ZETAAQ was one of the novice radio amateurs who took part in the project led by Ken Smith G3JIX in this month's issue. I'm sure we will hear more from him, and we hope that more young authors will volunteer their work in the future! the novice radio amateurs who took part in the project led by Ken Smith G3JIA in this month's issue. I'll will hear more from him, and we hope that more young authors will volunteer their work in the future!

Dear Sir

Thank you for your recent letter answering my technical queries, and the copies of the April and May issues of the magazine. It was most kind of you.

Lenjoy Practical Wireless, especially your constructional articles and the lively debates that echo around 'Receiving You'. The adverts for modern Japanese equipment and the servicing of them, leave me completely cold, but I do realise that they subsidise the guts of the magazine, and as such, I welcome them.

My particular interest lies in

good valved equipment, with well engineered mechanics. It really is a golden era for old 'fuddy duddies' like me, now that beautiful old equipment can often be had for a song.

I would like to see the occasional article, a series if possible, devoted to improving the performance of old sets. A little bit of 'solid state' in judicious places could work wonders in older equipment.

Thank you again, and good luck to yourself and all the PW team.

D. G. Gibbons Westport Co. Mayo Eire

Many thanks for two superb, fact-filled articles in the latest-tohand issue of Practical Wireless. I'm referring to 'Five Bells Go to Iceland' (October 1991 issue) and 'Getting Started the Practical Way' (same issue). Unfortunately, there never seem to be sufficient copies of Practical Wireless here 'Down Under', to go round and satisfy your New Zealand readers in Auckland.

I am currently in hospital suffering a reccurrence of trouble, which in 1980, plagued and finally hospitalised me in two of Auckland's best hospitals. I am 77 years 'young' and a more than keen radio amateur!

Most of my time in hospital is devoted to studying anything in radio and allied subjects. I'm interested in electronics, TV and pianolas (self-playing pianos).

I wonder if any readers, particularly in New Zealand, would be kind enough to let me have back issues of Practical Wireless, and other radio and technical magazines. Nothing will be regarded as being too old! I'd also like to be contacted by any local Auckland readers at any time. A letter to me is all that's necessary to start the friendship going. Best of luck to you all at Practical Wireless.

James Ramsay Auckland 3

| | | | - | | 2 2 2 2 | | | | | | | | | |
|---|----|---|---|---|---------|---|---|---|---|---|---|---|---|---|
| K | S | U | G | E | N | S | w | E | N | В | U | L | С | Н |
| s | R | A | М | S | E | Y | R | Α | Ε | N | 1 | L | 1 | K |
| S | 0 | L | D | E | R | 1 | N | G | 1 | R | 0 | N | Α | 0 |
| М | J | С | A | E | N | R | Ε | M | F | W | S | N | В | L |
| D | Н | A | Т | 0 | S | U | E | R | 0 | N | В | Α | ٧ | N |
| A | L. | T | 1 | 0 | N | A | E | М | 1 | R | W | Н | J | S |
| С | U | D | G | L | Y | E | Н | A | Ĺ | W | S | A | Ε | S |
| D | D | U | J | D | E | R | F | Р | L | E | G | Ε | K | L |
| R | Ε | F | F | 0 | L | A | 1 | С | Ε | P | S | N | Q | Y |
| L | S | В | В | 0 | D | E | G | R | 0 | Ε | G | U | 0 | X |
| Т | 1 | U | С | R | | С | D | E | T | N | 1 | R | P | L |
| T | 1 | ٧ | 1 | 1 | W | D | 0 | U | G | D | E | M | A | W |
| R | Н | 0 | W | E | S | R | 0 | R | С | R | В | Y | В | A |
| Z | S | A | T | E | L | L | 1 | T | E | S | C | Ε | N | E |
| M | 0 | R | S | E | W | E | E | K | E | N | D | N | E | V |

Fifteen different 'radio' words have been hidden in the letter grid. They have been printed across (forwards or backwards), up and down or diagonally, but they are always in a straight line without odd letters in between. You can use the letters in the grid more than once for different words, and they're not all used. Once you have found all fifteen words, mark them on the grid and send it, along with your name and address (photocopies accepted with the flash below please) to our editorial address, marked Competition Corner, Wordsearch Jan '92. First prize is a year's subscription to Practical Wireless, two runners-up receive six month subscriptions. Closing date is Friday 31 January 1991.

| ģ | Name | |
|---|---------|---------------------------|
| | Address | |
| | | Competition Corner |
| | | Jan 92 |

Editor's reply: Nice to hear from you James. I hope, by the time you see your letter in print that you will be on the road to recovery. By then, hopefully you will also have received the 'surprise' air-mail package with some good reading for you from the team here in Poole, As regards finding PW for sale 'Down Under', I can only suggest that you try a subscription, which is advice I have no doubt you will have read before. Get well soon! Anyone wishing to write to James should write to him c/o the PW Editorial Offices, and we will gladly pass any correspondence onto him.

DOUG DEMAW RAMSEY **LONG WIRE ELMER** FRED JUDD **GEORGE DOBBS CLUB NEWS** HOWES **SPECIAL OFFER** SOLDERING IRON PRINTED CIRCUIT LINEAR **PHASE** SATELLITE SCENE MORSE WEEKEND



Sony RAE Course

A course of study, leading to the City & Guilds Radio Amateurs' Examination, will be run by the Sony Broadcast Amateur Radio Training Group. Unlike the previous course, the 1992 course will be run on modular lines. Students can opt to study all the modules, or select those for which they need tuition.

Cost for the 11 module course will be £50, which includes a copy of the RAE Manual; individual modules will cost £5. Tuition will be by members of the Sony Broadcast Amateur Radio Club, all experienced amateurs and experts in their field, who will make full use of Sony's training facilities, backed up by the club

The course will run on Mondays, from 7.30pm until 8pm, starting 6 January 1992, at Sony's HQ building, in Jays Close, Basingstoke.

For further details, please contact:

Stephen Harding Sony Broadcast Amateur Radio Training Group Sony Broadcast & Communications Ltd. Jays Close Basingstoke Hants RG22 4SB.

From Sketch Pad to Launch Pad

Thirty years ago, Ron Hickman accidentally cut a chair in half when using it as a sawhorse. This misfortune lead to the development of the world-famous 'Workmate' - and Ron Hickman's fame and fortune.

A nationwide search has been launched, to find the next brilliant idea that will revolutionise our lives

Sponsored by British Fuels Limited, the country's leading distributor of coal and oil, the scheme is asking for innovative ideas for new or improved products that can be commercially developed for use in the home or garden.

A first prize of £1000 is being offered, and British Fuels will supply practical advice for the development and marketing of the new product, this will range from legal protection and suggestions on where to seek funding, to manufacturing and support with market planning and promotional activity.

There is a second prize of £500 and a third prize of £250. Closing date for all entries is 1 February 1992.

A panel of experts including Sir Cyril Smith MBE MP, will examine all entries in strict confidence.

For further information, including entry packs, please contact Christine Mortimer or Linda Ward at:

BFL Innovations Award, FREEPOST, The BRAHM Building Alma Road, Leeds LS6 2AH., Tel: (0532) 304000.

Reduced Power On 430MHz In December

Just as Practical Wireless was going to press, we discovered that the Radiocommunications Agency had requested the RSGB to broadcast a message on behalf of the 'Primary User' of the 432-433.5MHz sub-band. This request was broadcast via the GB2RS news service on Sunday 24th November and we are repeating it for the benefit of readers who may not have heard the original RA

The request asks that all radio amateurs using the subband in the area bounded by the lines 53°N 02°E, 55°N 02°E, 53°N 03°W and 55°N 03°W reduce power to 10dBW p.e.p. e.r.p. during the whole calendar month of December

To help find out if you are in the effected area, you can draw lines on the map of England between Cromer in Norfolk and Wrexham in North Wales. The area covered then extends to Carlisle in Cumbria, and then runs east through Newcastle-upon-Tyne and out into the North Sea for 200km, before turning south again to meet the original line passing through the Cromer area. This means that if you live in England, to the north of Nottingham, you are in

As we go to press, the DTI have not confirmed whether the effected area. or not this request has been published in the London, Edinburgh or Belfast Gazettes. Although we were not informed of the request officially, we are publishing the information in the spirit of co-operation, to enable radio amateurs in the effected area to assist the authorities by reducing power.

Rob Mannion G3XFD, Editor.

Please send in all of your news items to Sharon George at the editorial office in Poole.

P.S. We hope you like the new look in PW this month

IRTS Celebrates **Diamond Jubilee**

In 1992, the Irish Radio Transmitter Society celebrates its Diamond Jubilee marking 60 years of service to radio amateurs in Ireland. The year also marks 30 vears of amateur activity on 70MHz in El. To mark these two occasions, the IRTS announces the El 70MHz Activity Award for 1992.

The purpose of the award is to promote activities of the 70MHz band, not just in those countries licenced for it, but also European and Intercontinental crossband contacts.

The award certificate is unique, being handpainted and inscribed. each costing in excess of £20. Such a certificate will be presented free-of-charge, to every station qualifying for the award. In addition, a Galway cut-glass crystal trophy will be presented to the station earning the first award in each category.

Award details from: Paul Martin El2CA c/o IRTS PO Box 462 Dublin 9.



New Radio Club At Alcester Grammar School

A new radio club, open to all students, has been formed at Alcester Grammar School, in the attractive Warwickshire market-gardening countryside, south of Birmingham.

Leading light in setting up the club, was 16year old Paul Robertson G7JCG. Paul wrote directly to Rob Mannion G3XFD, the editor of Practical Wireless, to ask for help and guidance in setting up the club.

Although most of the donkey work had already done by Paul, Rob Mannion travelled north to present some essential radio 'bits and pieces,' and give a talk on amateur radio, Rob also demonstrated some simple radio constructional projects, and told club members about PW during a lunchtime meeting on November 8th.

The club is well under way now, and Paul G7JCG (pictured on G3XFD's immediate right, along with some of the club members) has organised the school club callsign G7LBX. Paul is now arranging various activities for the keen young-

The Headmaster, Mr Shearn, and Head of Physics, Mrs Hughes, are supporting the club as much as they can, but the club is in need of an 'Elmer' to help out. So, if you live in or nearby Alcester, can you offer voluntary assistance during school hours to help this fledgling club? If you can, please contact the Headmaster directly at their Birmingham Road address.

Paul Robertson G7JCG is shown standing to G3XFD's right, during the PW editors visit to help launch the Alcester Grammar School's new radio club on November 8th.

Practical Wireless, January 1992

Mansfield Group Win PW 144MHz QRP Contest....Again!

Once again, the winners of the *Practical Wireless* 144MHz 1991 QRP Contest were The Mansfield Contest Group, G0MCG/P, from Nottinghamshire.

The silver trophy was presented to Paul Kelsall GOCYB - holder of GOMCG - and Tony Gibbins G4GNC. They are pictured receiving the trophy at the 1991 Leicester show from Rob Mannion G3XFD, the editor of PW.

We're not sure what the joke was, but it seems that the editor was highly amused to hear where the group intends to operate from for next year's contest. Rumours of a space-vehicle launching site in rural Nottinghamshire have yet to be confirmed or denied!



Paul Kelsall GOCYB and Tony Gibbins G4GNC from the Mansfield Contest Group (GOMCG/P), accept the PW 144MHz QRP Contest Winner's silver cup from Rob Mannion G3XFD the Editor, at the 1991 Leicester Show.



Royal operation from the Royal coach. The Queen of Sodor (Kay Pemberton) enjoys her first taste of amateur radio, watched by Lee GOMTN and the King of Sodor (John Pemberton).

'Royal' Visit to Special Event Station

The King and Queen of Sodor visited the special event station being operated by the Solihull ARS during the Birmingham Railway Museum's 'Friends of Thomas the Tank Engine' weekend.

Appropriately, the radio station was located in a former GWR Royal Saloon Coach. Completed in 1940, the coach was first used by Sir (then Mr) Winston Churchill and General Eisenhower, as a mobile office. After the war, the coach was put into service as originally intended and carried members of the Royal family on many occasions.

As well as two radio stations, on 7 and 144MHz, the coach also contained a display of second world war memorabilia, to commemorate Battle of Britain Day, which occurred during the weekend of the operation. Part of the display was a Battle of Britain video, which alternated with the RSGB recruitment video.

Battle Of Britain Special Event Station

On 21 September 1991, Royal Air Force Leuchars held its annual Battle of Britain Open Day. To mark this event, a special event station was operated using the callsions GB1BOB and GB2BOB. The station consisted of a v.h.f. operating position, an h.f. operating position, plus a static display of home-made equipment, maps, books and posters.

Despite flat conditions on 144MHz, all operators were kept busy, either talking 'on the air' or chatting to members of the public. Although conditions were poor, contacts were made into greater Manchester on 144MHz, though the most frustrating moment of the day was being unable to establish contact with GB6BOB at Royal Air Force Finningley, who were heard calling CQ.

Business was brisk on 7MHz, the operator at GB2BOB very quickly had a pile-up on his hands.

A photo QSL card will be sent to all stations worked by GB1BOB/GB2BOB, and also to any s.w.l. sending reports. Thanks go to all the amateurs who supported the event on the day, it was a great success. Look out for them again next year.

Novice Licence Presentation In Devon

The Radio Society of Great Britain's President, John Case GW4HWR, presented the City & Guilds Examination Certificates, and the first Novice radio amateur licenses, to be issued in the county of Devon, during a ceremony on November 6th.

The ceremony, held at the South Dartmoor School, Ashburton near Plymouth, was held in the presence of invited guests. The Headmaster, Ray Tarleton, opened the proceedings and welcomed the RSGB party, parents, school governors and Rob Mannion G3XFD and Sharon George (News and Production editor) from *Practical Wireless*.

Certificates and licenses were presented to Novice radio amateurs whose ages ranged from the early teens to a mature 76 years! A special prize was presented from the RSGB to Jonathan Histead 2E1AFX, in the form of an electronic constructional kit, in recognition of the progress he had made in the hobby.

The man behind South Dartmoor School's amateur radio success, is Peter Thornhill G6ZKQ, whose activities with the school club led him to be appointed Chief Novice Instructor for Devon.

Peter is shown standing between Clive Trotman GW4YKL, Chairman of the RSGB Training and Education Committee, John Case, RSGB President and Jonathan Histead. John Case remarked that he was most impressed at the enthusiasm of the school and the level of support from the Headmaster, which has led to a club with only one 'token' adult on the committee.



Certificates and licences were presented to Novice radio amateurs, whose ages ranged from the early teens to a mature 76! Proud Peter Thornhill G6ZKQ, joins his group and can be seen, back row fourth from the left.



From left to right, Clive Trotman GW4YKL Peter Thornhill G6ZKQ, RSGB President John Case GW4HWR and Jonathan Histead 2E1AFX.

Vewsdesk '92

Aylesbury Vale RS meet 1st & 3rd Wednesdays, 8pm at the old Village Hall, Hardwick. December 18 is an informal social in the pub. Further details about the club from Geoff on (0280) 817496 or Martyn on (0908)

Barnsley & District ARC meet Mondays in the radio club room and shack, at the rear of the Darton Hotel, Station Road, Darton, Barnsley. On December 23 they have a Construction Competition and Christmas Raffle. For further in G4LUE on (0226) 716339 information, ring Ernie

G4LUE on (0226) 716339.

Basingstoke ARC meet 1st Mondays, 7.30pm at the Forest Ring Community Centre, Sycamore Way, Winklebury, Basingstoke. For further details, please contact John Randall G30AZ, 243 Paddock Road, Basingstoke, Name BG25 60P. Hants RG22 6QP.

Badford & District ARC meet Thursdays 8pm in the Allen Club, Hurst Road, Bedford. More details from Gavin Carmichael, 15 Evesham Court, Avon Drive, Bedford MK41 7AJ, Tel: (0234) 365660. Bradford ARS meet 2nd & 4th Thursdays,

8pm at the Polish Ex-Service Club Shearbridge Road, Bradford, West Yorkshire On January 9 they have a natter night. Cherles Bolt GOACX on (0247) 494694. Braintree & District ARS meet 1st & 3rd

Mondays, 8pm at the Community Centre, Victoria Street, Braintree, January 6 is a mem-ber's evening. D. Andrews, 22 Arnhem Grove, Braintree, Essex CM7 5UQ. Tel: (0376) 27431.

Braintree, Essex CM7 5UQ. Tel: (0376) 27431.

Bromsgrove & District ARC meet Fridays at Avoncroft Arts Centre, South Bromsgrove, Worcester. On December 13 they have their Christmas social. More details from Joe Poole G3MRC on (0562) 710010.

Bromsgrove ARS meet at Lickey End Social Club, Alcester Road, Burcot, Bromsgrove. Mr D. Edwards G4ZWR, 2 Mason

Close, Headless Cross, Redditch, Worcs B97
5DF. Tel: (0527) 546075.
Conwy Valley RC meet 1st Thursdays,
7.15pm at The Studio, Penrhos Road, Colwyn
Bay, Clwyd. January 9 is a talk by Frank
Muraca GW7IPE on 'Printed Circuits'. For further details, contact Merfyn Jones GW4NNL, 72b Princes Drive, Colwyn Bey, Clwyd LL29 8PW.Tel: (0492) 530725.

Coulsdon ATS meet 2nd Mondays, 7.45pm at St. Swithun's Church Hall, Grovelands Road, Purley, Surrey. Andy Briers GOKZT on 081-668

Coventry ARS meet Fridays, 8pm at Baden Powell House, 121 St. Nicholas Street, Radford, Coventry. For further details phone Jon on (0203) 610408.

Derby & District ARS meet Wednesdays, 7.30pm at 119 Green Lane, Derby. December 18 is their Christmas Party and January 8 is 'The Work Of The RSGB' by John Allen G3DOT. More details from Richard Buckby G3VGW, 20 Eden Bank, Ambergate, Derby DE5 2GG. Tel: (0773) 852475

Derwentside ARC meet Wednesdays, 7.30pm in the Steel Club, 36 Medomsley Road, Consett, County Ourham. Regular talks by emateurs and non-amateurs. Construction work overseen by Don G4LGA. Further details from Geoff Darby G7GJU, 60 Pine Street, Grange Villa, Chester-le-Street, County

nam DH2 3LX. Tel: 091-370 2032. Dragon ARC meet 1st & 3rd Mondays, 7.30pm at the Four Crosses Hotel, Menai Bridge. December 16 is their Christmas Party Tony Rees GW0FMQ on (0248) 600963.

Dunstable Downs RC meet Fridays, 8pm at Chews House, 77 High Street South, Dunstable, Beds. On December 13 they have a TV Show. Further details from Wendy Jefferson on (052) 451057. Echelford ARS meet in the Community

Hall, St. Martin's Court, Kinston Crescent, Ashford, Middlesex, 7.30pm. Further details from P. Townshend G6PMT on (0344) 843472.

from P. Townshend G6PMT on (0344) 84372.
Fareham & District ARC meet
Wednesdays, 7.30pm in Portchester
Community Centre, Westlands Grove,
Portchester, Fareham, Hants. On December 18
they have a Christmes Quiz. Details from Rod
Smith G0ERS on (0705) 373572.
Fylde ARS meet 2nd & 4th Thursdays,
7.45pm et South Shore Lawn Tennis Club,
Midneland Road Blackmool Frie Fieldign

Midgeland Road, Blackpool. Eric Fielding GAIHE on (0253) 726685

GB3HZ Repeater Group meet at Chittern Communications, Lincoln Road, Cressex Industrial Estate, High Wycombe, Bucks, 8pm. Details from Francis Rose G2DRT on (0494)

814240.
Gloucester ARS meet at St. Johns Ambulance HQ, Heathville Road, Gloucester at 7.30pm. January 8th is a Silde Show - review of the year. More info from J. Beckingham on (0452) 528533 Ext. 2741.
Great Lumley AR8ES meet Wednesdays, 8pm at Great Lumley Community Centre, Great Lumley, Nr. Chester-le-Street, Co. Durham. For more details, contact Barry G1JDP on 091-388 5936.

Halifax & District ARS meet 1st & 3rd Tuesdays, 7.30pm at the Running Man Public House, Pellon Lane, Halifax. On December 15 they have their Christmas Social. For further details, contact David Moss GODLM, Beechwood Lodge, Leeds Road, Lightcliffe, Halifax, West Yorkshire HX3 8NU. Tel: (0422)

Hambleton ARS meet in Room A5 of Northallerton Grammar School at 7.30pm. For more details, contact Nigel Robertshaw GONHM on (0609) 776608.

Horndean & District ARC meet 1st Thursdays, 7.30pm at Horndean Community School, Barton Cross (off Catherington Lane), Horndean, Hants, January 2 is 'British North Greenland Expedition 1952-1954' by Richard Brett-Knowles G3AAT. For more information, contact Stuart Swain, 35 Mavis Crescent, evant, Hampshire PO9 2AE. Tel: (0705)

Horsham ARC meet at the Guide Hall. Denne Road, Horsham, West Sussex, 8pm. On January 2, they have a talk on 'Digital Signal Processing' by Alister G3ZBU. Further details from Peter Stevens G8SUI, 11 Nutwood venue, Brockham, Betchworth, Surrey RH3 7LT. Tel: (0737) 842150. Ipswich RC. Contact Mrs S. Elden GBHYE,

124 Larchcroft Road, Ipswich IP1 6P0. Keighley ARS meet at The Cricket Club, Ingrow, Keighley, 8pm. On January 2 and 9th

they have Natter nights. Further details from Kethy Conlon G11GH on (0274) 496222. Kettering ARS meet Tuesdays, 7.30pm at the Electricity Sports & Social Club, Eksdale Street, Kettering, All enquiries to Len G7EHM on (0536) 514544.

Kidderminster & District ARS meet alternate Tuesdays, 8pm at The Queens Head, Wolverley, Worcestershire. For more details contact Geoff Philpotts G7JIR, 62 Erneley Close, Stourport-on-Severn, Worcs DY13 0AH. Tel: (0299) 379229.

Lothians RS meet on the 2nd & 4th Wednesdays, 7.30pm in the Orwell Lodge Hotel, Polwarth Terrace, Edinburgh, Further details from Mel Evans at 56 Southhouse 1, Edinburgh EH17 BEU or telephone 031-664 5403.

Loughton & District ARS meet in Room 14 of Loughton Hall, 7.45pm. December 13 is their Christmas Meal and the 27th is Christmas

Christmas Meal and the 27th is Christmas Drinks at the Victoria Tavern. For more details contact Mike Pilsbury G4KCK on 081-504 4581. Meidenhead & District ARC meet at The Red Cross Hall, The Crescent, Meidenhead, 7,30pm. December 17 is a Christmas Quiz and January 2 is 'Direct Conversion Transceivers' by John G3TWG. Details from Neil G8XYN on (0628) 25952

Manafield ARS meet at the Polish Catholic Club, off Windmill Lane, Woodhouse Road, Mansfield. Further information from Mary G0NZA on (0623) 755288.

Morecambe Bay ARS meet every other Tuesday, 7.30pm at the Trimpell Sports & Social Club, with Morse instruction each Tuesday during club meetings. For more details, please contact J. Burrow GONYD, 36 Longfield Drive, Cragbank, Bernforth, Lanceshire LA5 9EJ. Tel: (0524) 733212.

Nelson & District ARS meet Wednesdays, 7pm at Llancaiach School Nelson. They also run a c.w. class at their meetings. Anyone wishing to find out further information is welcome to call in, or otherwise contect Leighton Smart GWOLBI at 33 Nant Gwyn, Trelewis, Mid-Glamorgan, Wales CF46 6DB. Tel: (0443) 411736.

Norfolk ARC meet Wednesdays 7.30nm at 'The Norfolk Dumpling', The Livestock Market, Harford, Norwich. December 18 is a Night on the Air and January 8 is 'Getting Signals Out Of Noise' by Stuart Dodson G3PPD. Jack Simpson G3NJQ on (0603)

North Bristol ARC hold their meeting at S.H.E., 7 Braemar Crescent, Northville, Bristol. Chris Budd GOLOJ on (0454) 616267.

Nottingham ARC meet Thursdays, 7.30pm at the Sherwood Community Centre, Mansfield Road, Nottingham. On December 12 they have an amateur radio quiz and the 19th is their Christmas social, to be held at the Greenwood Tree public house, Greenwood Road. Further details from Rex Beestall G1LRI on (0602)

Poole RAS meet 2nd & last Fridays, 7nm at Lady Russell-Coates House, Lower Constitution Hill Site, Bournemouth & Poole College of FE. On December 13 they have a Quiz and their pre-Christmas buffet. More details from Vernon Cotton G3BC1, 45 Branksome Hill Road, Bournemouth, Dorset BH14 9LF, Tel: (0202) 760231.

Prudential ARS is open to all employees and ex-employees of the Prudential companies. Those interested oversees should contact Alan McCullock ZS6KU, PD Box 2291, tact Alan McCullock ZSSKU, PD Box 2291, Halderkuin, 1733, South Africa. Those in the UK can contact Dennis Egan GW4XKE, 4 Hazel Grove, Longmeadow, Dinas Powis, South Glamorgan CFs 4TE. Tel: (0222) 512559. Reading & District ARC meet 2nd & 4th Thursdays, 8pm at The Woodley Pavilion, Woodford Park, Haddon Drive, Woodley, Reading, Vin Roblinson G4JTR, 4 Hilltop Road, Canarabon Reading REG 1918.

Caversham, Reading RG4 7HR.
Rhyl & District ARC meet 1st & 3rd Mondays. They have a Junk Sale on December 16 and a 'Satellite TV' talk and demonstration by Roy GW8XLL on January 6. For more details, contect Ken Padley GW7IAR, 67 Rosehill Road, Rhyt, Clwyd LL18 4TS. Tel:

Salishury Radio & Electronics Society meet Tuesdays, 7.30pm at Grosvenor Hous Centre, Churchfields Road, Salisbury. For fu ther details, contact Bert Newman G2FIX on

Sevenoaks & District ARS. Details from The Secretary, c/o Sevenoaks District Council, Council Offices, Argyle Road, Sevenoaks, Kent TN13 1HG.

Shefford & District ARS meet Thursdays, 8pm at the Church Hall, Ampthill Road, Shefford, Bedfordshire. December 13 is a return Quiz Vs Cambridge Club (to be held at Cambridge), the 19th is Chairman's Mince Pie night and January 9 is Welcome Back, For further information, contact Nigel G1JKF on

Silverthorn RC meet Fridays, 7.30pm at The Chingford Community & Adult Education
Centre, Friday Hill House, Simmons Lane,
Chingford, London E4 6JH. More details from
Andrew Mowbray GOLWS on 081-529 4489
between 5.30 and 6.30pm weekdays only.
Solihull ARS meet 3rd Thursdays in The

Solthull ARS meet 3rd I hursdays in The Shirley Centre, 274 Stratford Road, Shirley, Solihull, West Midlands. For more details, con-tact Colin Taylor G3USA, 231 Robin Hood Lane, Hall Green, Birmingham B28 ODH. Tel: 021-777 9955 evenings or (0827) 53344 daytime. South Dartmoor ARC meet Mondays, 8pm

at South Dartmoor School, Balland Lane, Ashburton, Devon, This radio club has a com-Ashibition, Devon. This faulo club has a com-mittee of only one adult - the rest being school-age youngsters! Although anyone wishing to join in is welcome. For more details on this Novice-run radio club, contact Pater Thornhill G6ZKQ, 21 Elmbank, Buckfastleigh, Devon TQ11 DDX. Tel: (0364) 43433.

South Dorset RS meet 1st Tuesdays, 7.30pm in the Wessex Lounge of Weymouth Football Club. December 14 is their Christmas Football Club. December 14 is their Christmes dinner, the 22nd is a Fox Hunt and January 7 is a club meeting. Geoff Gwillian G4FJO, 13 Dverlands Road, Wyke Regis, Weymouth DT4 9MS. Tel: (2005) 781164. South Notts ARC meet at Highbank

Community Centre, Farnbrough Road, Clifton Estate, Nottingham. For further details call Trevor G4IRH on (0509) 672734.

Southgate ARC meet at Winchmore Hilt Cricket Club Pavilion, Firs Lane, Winchmore Hilt, London N21. Brian Shelton GOMEE, 22 Berkeley Gardens, Winchmore Hill, London N21 2BA. Tel: 081-360 2453.

NZI ZBA. Tel: DET-360 Z453.
Spalding & District ARS meet Frideys,
8pm at The Riverside Centre, The Old Fire
Station, Double Streat, Spalding, Lincolnshire.
Further details from David Johnson, 65 West reet, Bourne, Lincolashire PE10 9PA. Tel:

O(778) 42367 (6-7pm).

Spen Valley ARS meet Thursdays, 8pm in Old Bank Working Men's Club, Mirfield. Alternate Thursdays are 'Noggin & Natter nights'. They have a Christmas Event on December 19. Further details from lan Barraclough G70WY on (9484) 716453, early

Stevenage & District ARS meet in Ground Floor Lecture Room, 'O' Block, Ridgemond Training Enterprise, Ridgemond Park, 7.30pm. On December 17 they have a Dutch Party and Quiz, the 31st is Practical Computer Assembly and Modification and January 8 is a talk '2m D/F Aerial' by Alf G7KPV. More details from

Pete Dely GOGTE, 48 Lincoln Road, Stevenage, Herts SG1 4PJ, Tel: (0438) 724991. Stirling ARS meet Thursdays, 7.30pm at premises near Throsk, Stirling, Details from Brian Mulleady GMOKWIL, QTHR or on (0324)

Stourbridge & District ARS meet 1st & Stourbridge & District ANS meet 1st & 3rd Mondays, 8pm at Robin Woods Community Centre, Scotts Road, Stourbridge. January 6 is an On Air/Discussion evening. Details from Dennis Body GOHT's at 53 Grove Road, Wollescote, Stourbridge, West Midlands DY9

Stratford-Upon-Avon & District RS meet 2nd & 4th Mondays, 7.30pm at the Home Guard Club, Main Road, Tiddington, Stratford-Upon-Avon, Warwickshire. On December 25 they have Christmas morning greetings at 11am on 145.275. Further details from Alan Beasley GOCXJ, 2 Ilmington Road, Blackwell, Shipston-on-Stour, Warwickshire CV36 4PE. Tel: (0608) 82495.

Stroud & District ARS meet fortnightly in the Minchinhampton Youth Centre. For more tails, please contact Dave Stallon on (0453)

Sutton & Cheam RS meet 3rd Thursdays. 7.30pm at Downs Lawn Tennis Club, Holland Avenue, Cheam, Surrey with natter nights on 1st Mondays, in the Downs Bar. On December they have their Christmas Get-together, January 2 is a committee meeting and the 6th is a natter night. More details from John Puttock GOBWV, 53 Alexandra Avenue, Sutton

The Three Courties ARC meet every other Wednesday, 8pm at the Railway Hotel, Liphook Hampshire. December 13 is their Christmas Dinner. Kevin Roche G860S on (0420) 83091.

Torbay ARS meet Fridays, 7.30pm at the ECC Social Club, Highweek, Newton Abbot. On December 13 they have their Christmas Party and the 20th, 27th, January 3 and 10th are Club hights. Macre details from And Steffend

nights. More details from Andy Stafford G4VPM on (0803) 329055. Trowbridge & District ARC meet at 8pm, in the Territorial Army Centre, Bythesea Road, Trowbridge, Wiltshire, 8pm. More details from lan Carter on (0380) 830383.

Verulam ARC meet 2nd & 4th Tuesdays, 7.30pm at the RAF Association Headquarters, New Kent Road (off Malborough Road), St. Albans, Hertfordshire. 2nd Tuesdays are their activity evenings and 4th Tuesdays are their main monthly meetings. December 17 is their AGM. More details from Walter Craine G3PMF, 5 The Crescent, Abbots Langley, Watford, Hertfordshire WD50DR.

Wakefield & District RS meet Tuesdays, 8pm in First Floor Rooms, Ossett Community Centre, Prospect Road, Ossett Committing Centre, Prospect Road, Ossett On December 17 they have their Christmas Social evening, on the 21st the 0001GMT Christmas Cumulative Contest starts and on January 5 the 2359GMT Christmas Cumulative Contest ends. John Beiles GOMYA on (1924) 260048.

West of Scotland ARS meet Fridays, 7.30pm at the Scout HQ, 21 Elmbank Street, Glasgow. For further details, please contact John Power GM0KTO, PO Box 599, Glasgow

Whitton ARG meet Fridays, 8pm at the Whitton Community Centre, Percy Road, Whitton, Twickenham. On December 31 they have their New Year's Eve Dance. More details from Rosalind Catley, 15 Park Close, Hounslow, Middlesex. Tel: 081-894 2950. Wiesbaden ARC - DA1WA - is a club

mainly for US military personal stationed anywhere near Wiesbaden, Germany. For more details, contact Robert Kipp DJ0PU, Hugelstr. 25, 0-6070 Langen, Germany.
Wigtownshire ARC meet Thursdays,

7.30pm at the Community Education Office, Strançaer Academy. More details from Ellis Gaston GMOHPK, 3 Victoria Buildings, Cairnryan, Stransaer, Dumfries & Galloway DG9 8RA. Tel: (0581) 2202.

Wimbledon & District ARS meet 2nd & last Fridays in St. Andrews Church Hall, Herbert Road, Wimbledon SW19. December 13 is their Christmas Social, Chris Frost GOKER, 61 Selbourne Avenue, Tolworth, Surrey KT6 7NR. Tel: 081-397 0427

Wirral ARS meet 1st & 3rd Wednesdays. 7.45pm at Ivy Farm, Arrowe Park Road, Birkenhead, Wirral. On December 18 they have their Christmas Party and the 25th is Christmas Day Net. More details from Alec Seed G3F00 on 051-644 6094.

Club News has become so popular, we have had to squeeze it in even more this Club Secretaries please keep your details as brief as possible.

Radio Diary

*December 15: The Centre of England Christmas radio rally will be held at the British Motorcycle Museum, Bickenhill, near the NEC Birmingham (junction 6 M42). Doors open 10.30am, admission £1, OAPs 50p, children free. Over 60 trade stands in three large exhibition halls, Bring & Buy, talk-in on S22, bar and restaurant available, ample free parking, concessionary rates to visit museum. Frank Martin G4UMF. Tel: (0952) 598173.

1992

January 19: The Oldham raffy will be held at the Queen Elizabeth Hall, Civic Centre, Oldham. Doors open 11am, 10.30am for disabled and for those taking the Morse test. Bar & catering facilities available and parking is free. Details from Kathy G4ZEP on 061-624 7354 day or 061-652 8617 evening.

January 26: The 2nd Lancastrian rally will be held at the University of Lancaster, Opening times are 10,30am for the disabled and 11am for everyone else, Further details from Sue G10HH on (0524) 64239 or OTHR.

February 2: South Essex ARS have their 7th mobile radio rally at the Paddocks Community Centre, Long Road (A130), Canvey Island, Essex. All the usual traders, Bring & Buy, refreshments, free car parking, including parking for the disabled outside the main door. Doors open 10am. Talk-in on S22. For further information contact Dave Speechley G4UVJ on (0268) 697978.

February 16: The Kidderminster & DARS rally will be held at the Harry Cheshire School, Habberley Road, Kidderminster, Worcs. Doors open 10am. GBJTL Tel: (0384) 894019.

February 23: The Northern Cross rally will be held at the Rodillian School on A61 between Leeds and Wakefield (junction M1/M62). Doors open 11am, disabled 10.30am. On-site parking, dealers, groups and craft stands, Bring & Buy, Morsetest. Car crime prevention demo. Bar & refreshments. Talk-in S22. Entry 50p (programme draw prizes). Dave Gray G0FLX on (0532) 827883.

February 29: Tyneside ARS have arranged a new venue for their annual rally, the Temple Park Leisure Centre in South Shields, Tyne and Wear. The centre offers up to 18 000 squarefeet of floor space, all on one level, with easy access for traders where needed. Catering facilities, including a bar on site, as well as family rooms. For those other members of the family not wishing to partake in the Rally, all the amenities of the Leisure Centre are available too, including heated Leisure pool and gymnasium. Planty of free parking. Further details about the Rally from Jack GODZG on 091-265 1718.

March 7 & 8: The London amateur radio show will be held at Picketts Lock Centre, Picketts Lock Lane, Edmonton, London N9.

March 15: Wythall RC will be holding their annual rally at Wythall Park, Silver Street, Wythall (nr. Birmingham). Doors open 11am to 5pm. Usual traders, bar and refreshment facilities, Bring & Buy. Talk-in S22. Admission 50p. Full details from Chris G0EYO on 021-430 7267.

April 5: The Launceston 6th amateur radio rally will be held at Launceston College, Doors open 10.30am. Maggie. Tel: (0409) 21219.

April 19: Centre of England Easter Sunday radio & electronics rally, held at the National Motorcycle Museum, Bickenhill, nr. the NEC (Jct. 6 M42). Doorsopen 10.30am, 10amfor disabled. Admission£1. Over 60 traders, ample parking, Bring & Buy. Talk-in S22. Bar & refreshment facilities. Details from Frank Martin G4UMF on (0952) 598173.

"June 14: Royal Naval ARS have their annual mobile rally at HMS Mercury, Nr. Petersfield, Hants. There will be dozens of trade stands; a Bring & Buy, flea market, radio-controlled power boats and trains; local radio clubs and repeater groups; childrens' rides and amusements; vintage fire engine; TV detector van; ices and refreshments; arts and crafts' exhibition; two Grand raffles; spectacular arena displays and other attractions, making this a great day out for all the family. Talk-in on 144 and 430MHz, free parking and picnicking, free admission for children, adults £1.50, no dogs except guide dogs. For full details, contact Cliff Harper GAUJR, 34 Neva Road, Bitterne Park, Southampton SO2 4FJ. Tel: (0703) 557469.

June 28: The 35th Longleat amateur radio rally. Details from Shaun G8VPG on (0225) 873098.

July 25/26: Norfolk ARS are planning a 2-day event. Sheila GOKWP. Tel: (0603) 618810.


September 20: The East of England radio rally (Peterborough R&ES) will be held at the ICI Building, The East of England Showground, in Peterborough. For further details, please contact Mike Bowthorpe G0CVZ on (0733) 222588.

November 28: The Greater London amateur radio & computer show will be held at Harrow Leisure Centre, Christchurch Avenue, Harrow, Middlesex. Doors open from 10.30am to 4.30pm. CLPK, 18 Litchfield Close, Clacton-on-Sea, Essex CO15 35Z.

 Practical Wireless and Short Wave Magazine in attendance

PW Special Offer

How about these useful gifts as a special late Christmas present for you, or the radio enthusiast in your life?



Gift Idea No. 1. An attractive matt-black finish pocket-mounting telescopic antenna. Ideal for 'pedestrian portable' transmitting and receiving on 144MHz, with receive only reception between 100-1300MHz. It's complete with a breast-pocket fountain pen type clip, and a BNC plug in the base. Antenna length 623mm fully extended, 144mm closed. Price £9.95 inclusive of VAT, postage and packing.

Gift Idea No. 2. As No. 1 with same 100 to 1300MHz reception-only capability, but with base-loading and transmitting coverage on the 430MHz band. Overall length 468mm (extended) 184mm (closed). Price £12.95 inclusive of VAT, postage and packing.





Gift Idea No. 3. An attractive matt black finish mobile extension speaker unit, supplied with a 3.5mm jack plug. **Price £9.95 including VAT, postage and packing.**

Gift Idea No. 4. The Diamond SX-200 SWR and Power Meter covering 1.8 to 200MHz, with power ranges of 5, 20 and 200W. Comes with FREE Diamond propelling pencil! Price £65 including VAT, postage and packing.

HOW TO ORDER

2

Complete both coupons in ink, giving your name and address clearly in block capitals. Coupon (2) will be used as the address label to despatch your gift to you. Send the coupons with your cheque to: Practical Wireless, Special Offer (January), RREEPOST, Enetco House, The Quay, Poole, Dorset BH15 1PP. If you wish to pay by credit card (Access, Mastercard, Eurocard or Visa only), please fill in your card details and sign the coupon where indicated. Available to readers of PW in England, Scotland, Wales, N. Ireland, the Channel Islands, the Isle of Man and BFPO addresses. Orders are normally despatched within 28 days, but please allow time for carriage.

The closing date for this offer is 8 January 1992.

| | | _ |
|---|---|------|
| FREEPOST, I Please send J GIFT IDEA | AL WIRELESS SPECIAL OFFER (January). Enefco House, The Quay, Poole, Dorset BH15 1PP. I me | (1) |
| Name | | |
| Address | | |
| | | •• |
| | Postcode | |
| ⊒ I enclos | e cheque/PO (Payable to PW Publishing Ltd) £ | |
| ⊒ Charge t | o my Access/Visa Card the amount of £ | |
| Card No. [| | |
| Valid from | to | |
| Signature | Tel: | •••• |
| | | (2) |
| Name | | •• |
| Address. | | |
| | | |
| | | ••• |
| | Postcode | |

If you do not wish to cut your copy of PW you must still send this flash with full details and remittance. PW Publishing Ltd., Poole, Dorset (Reg. No. 1980539, England)



AR2002 LAST PRODUCTION SPECIAL OFFER £399

An end of production stock clearance provides the opportunity for you to acquire the high performance AR2002 wide coverage receiver at an attractive price. The AR2002 is a superb choice for the first time purchaser, combining performance with ease of operation. The business user or enthusiastic listener will appreciate the excellent strong signal handling characteristics (very important in urban areas or hill-top locations), high sensitivity and good selectivity. The AR2002 is a versatile unit covering a range of applications including airband, marine, amateur band, professional monitoring etc. If you already have a receiver, perhaps now is the time to consider buying your standby or second set.

Two frequency bands are employed 25 - 550 MHz and 800 - 1300 MHz. Reception modes are AM, FM (narrow) and FM (wide). Typical measured sensitivity (FM narrow), is better than 0.35 uV and is largely maintained across the tuning range. Increments for tuning and searching are available in 5, 12.5 and 25 kHz.

Control of the AR2002 is via a positive (non membrane) keypad. UP-DOWN frequency change is also available through a conventional rotary tuning control. External computer control is possible through the rear connector, the levels are not RS232 so a small interface is required (available from Garex Electronics).

Twenty memory channels are provided, with easy keyboard entry and recall. Each memory channel stores frequency and mode information without restrictions. The memories can be recalled manually or scanned in sequence for easy and enjoyable listening. A programmable search facility is provided. The complete frequency coverage of the receiver can be scanned in 5 kHz, 12.5 kHz or 25 kHz steps. If desired two limits, one high and one low can be programmed by the user and searching is possible upward or downward. The speed of scan and search is selectable in two speeds. A delay facility may be switched to cope with the slight delay encountered when listening to simplex communications. Memory one may be used as a priority channel being monitored every two seconds. Front panel readout of information is by liquid crystal display (LCD) which provides frequency, increment, delay, channel lockout and even a real time clock. A bar graph signal indicator allows comparative measurements to be made, this also helps with direction finding.

The AR2002 is powered from 12 - 14V DC. The set is supplied with a suitable mains adaptor, DC lead, telescopic aerial and

operating manual.

AR2002 Special price £399.00 including VAT. Carriage by post £5.00 extra.

Please phone for a list of participating dealers. For a complete set of leaflets and price list please send a S.S.A.E. (34p).



Room 2. Adam Bede High Tech Centre. Derby Road, Wirksworth, Derbys. DE4 4BG. Tel: 0629 - 825926 Fax: 0629 - 825927 Eac E&OE





Amateur Radio Personality

It is with the greatest of pleasure we announce that as from the February issue, Doug DeMaw WIFB, the world-famous amateur radio designer, writer, and personality will be writing for Practical Wireless. The Rev. George Dobbs G3RJV, visited Doug at home in the USA and tells us more about the man behind the famous name.



"Il n'y a point de heros pour son valet de chambre" (No man is a hero to his valet) Mme Cornuel (1728)

Heroes are notorious in their ability to disappoint. So, it was with some trepidation I drove with Dick Pascoe G0BPS, from the Dayton HamVention to Northern Michigan to visit Doug DeMaw W1FB.

I've been an admirer of the work of Doug DeMaw since the early 1970s, when I first began to read his technical articles in the pages of QST, the journal of the ARRL. His buildable technical projects, together with his lucid, and entertaining style of writing, have been popular for many years with radio constructors world-wide.

First Licensed

Doug DeMaw was first licensed in 1950, as W8HSS. This was while he was working in the research and development department of the University of Michigan.

After working in aeronautical research and in radio and television station engineering, he formed his own company, 'Avtronics' in 1960. Among the products from this company were v.h.f. and u.h.f. amateur radio items. It was during this time he began *The VHFer Magazine*.

In March 1965, Doug joined the ARRL headquarters staff as an assistant technical editor under George Grammer W1DF. In 1968, he was promoted to ARRL laboratory supervisor and editor of the ARRL Handbook.

Technical Director

Doug DeMaw's career moved on in 1970, when he succeeded W1DF as ARRL Technical Director, and Senior Technical Editor. During this period he wrote regular practical articles and series for the constructor in the QST.

Other, now well-known books appeared. One example, that was written in partnership with coauthor Wes Wayward W7ZOI, became the now famous Solid State Design For The Radio Amateur. This is a book that has become a classic amongst radio constructors.

Working at the American society's headquarters became a family affair for W1FB. Doug's wife Jean, also worked at ARRL headquarters, in the awards department!

Early Retirement

In 1983, Doug took early retirement from the ARRL after an 18-year stint. He returned to the family farm among the lakes of North Michigan, where he now lives with his wife Jean who has the callsign W1CKK.

After retirement, Doug formed 'Oak Hills Research' in partnership with his son, Dave KA1BUQ. He remained under contract to the ARRL, and has produced a series of books which are still gaining excellent reputations in the world of amateur radio literature.

Examples of his prolific work are titles including: QRP Notebook, WIFB's Antenna Notebook, First Steps In Radio, and WIFB's Design Notebook. All are available from the PW Book Service, as is QRP Classics, which contains many of the Doug DeMaw articles from QST.

Attractive Place

North Michigan is an attractive place. After driving through the flat industrial landscape of Ohio, skirting Toledo, and into Michigan, passing through Kalamazoo and Grand Rapids, we began to drive into miles of forest and past many lakes.

The WIFB QTH is certainly in the wilds! The village of Luther, the nearest community is set off the main interstate road. Broadly speaking it's a collection of small wooden buildings, mobile homes and makeshift shacks based upon a former logging community.

The 'Oak Hills Farm' is set on a dirt track road just north of the village. Once it was a working farm, but all that remains is the picturesque wooden farmstead set in several acres of land, which is now returning to the wild.

It's no longer economical to work the small farms in the north of Michigan, although some of them are given over to Christmas tree cultivation. The original farmhouse is lovingly restored, and there is a large barn, (filled with electronic junk!) and a workshop attached to a garage.

No Disappointment

Doug DeMaw was no disappointment. He turned out to be a tall, bearded man with a growl of a voice and an impressive range of interests and insights.

Since his retirement, Doug has taken a keen interest in the local community. He's now the Chairman of the Lake County Board of Commissioners, and also a member of the Michigan Association of Counties. These appointments leave him with official and legal duties that take up a lot of his time, and he's always on the go.

Attractive Radio Shack

Doug has an attractive panelled radio shack and combined writing room, which runs along one side of the house. One of the first things I noticed in this room,

was the impressive array of armaments lining the back wall!

Was the display of guns an example of the American love of firearms and other weapons? On closer inspection however, and following explanations from Doug himself, this collection proved to be somewhat different.

The collection consists mainly of muzzle-loading rifles and hunting bows. In recent years Doug has become a follower of the sport of muzzle-loading rifle shooting.

The rifles are modern copies of old weapons, which are hand-loaded and charged with black powder. Doug's also a member of a group which meet in forest camps, dressed in authentic early costumes while they compete at target shooting with early weapons.

Challenging Sport

Dick Pascoe and I were fascinated with the antiquestyle weapons. We were invited to have a go, and we found out just how much a challenging sport it is. Out on Doug's own rifle range, just outside his house and under his 1.8MHz loop antenna, we attempted to fire muzzle-loaded rifles at targets.

It's a long process! First you charge the rifle from a powder horn. Then you put in the wadding, before placing the ball in the muzzle. Next you have to ram it home, place the cap on the striker arm, cock the rifle, aim and fire.

These modern copies of traditional weapons are long beasts! They weigh a lot, and wave about and give out a lot of smoke. But the gun-toting Vicar of Sudden didn't do so badly. I have a target at home, which shows where two of my shots actually made holes in the paper target (and Dick Pascoe lived to tell the tale too!).

Workshop Delight

The W1FB workshop is a delight. It's almost as untidy as mine and containing a similar array of old, but good, test equipment.

I felt at home by the workbench with its collection of well-used tools, part and wholly completed boards and projects. The later projects which feature in his more recent books, were built under true amateur conditions, in a confined space using basic tools and inexpensive equipment.



Where it all begins, W1FB at home in the shack.

New Notebook

I was shown some of the boards for his new edition of the *QRP Notebook*. This will be a complete re-write of the earlier work, with new projects making a much larger book to appear quite soon. I'm pleased to say, that after seeing it in preparation, I think it will be worth waiting for.

Doug DeMaw's contract with the ARRL is now completed. The royalties from previous books are such that he doesn't wish to continue writing as much as he did in the past, as this would affect his pension and taxation rights.

The 'Oak Hills Research' business has been sold, and its kit production business has also gone. However, Doug is going to continue to produce articles for selected magazines, including *Practical Wireless*.

He's recently had work published in *CQ Magazine*, but the high-volume output is now at an end. Despite this, I am pleased to report that Doug says he will be placing some technical material in the G-QRP Club journal *Sprat* in the future.

Interest In QRP

Doug DeMaw's interest in QRP goes back a long way. He was building little QRP transmitters, usually with valves like the 6AQ5, many years before his time at the ARRL.

His interest, like many of us, was re-kindled when 'Ten-Tec' was formed and sold their first products. These were a series of little transmitter and receiver modules, which became their PM Series of QRP transceivers.

The first published QRP transceiver design by W1FB, appeared in the early 1970s. It was this project that led to the meeting with Wes Hayward W7ZOI, and to their extremely successful joint work on Solid State Design For The Radio Amateur.

His Working Life

After giving most of his working life to amateur radio, Doug DeMaw is relaxing. He's now beginning to settle back into enjoying the hobby for its own sake.

To say I enjoyed my time with Doug is an understatement. Over the years he has given a lot of pleasure and knowledge to many radio amateurs, who like myself, like to build equipment.

I only hope we will be able to continue to read more of his work in years to come. Doug has of course been invited to join me in England. It's an invitation which he tells me he intends to take up. He will be among friends.



Doug's house really is in the wilds!

To start off the new year, 'Quaynotes' takes a look back at the history of CB radio in the UK, and talks about the problems involved with the original licence conditions, and antenna specifications.

It's nice to be back, and I'm going to delve into history for a little while. But I promise it won't be boring!

Before 1981, as we all know, 27MHz operation in the UK was illegal. Despite this, many thousands of people defied the law and used their rigs from the homebase and the car. They were always on the look-out for Post Office Radio Branch detector vans, and of course the police.

The CB radio service had become a legal public facility in the USA, some 30 years before this. In the meantime, other countries had made it available to the public under licence.

However, after a great deal of persuasion by the would-be CB fraternity, including threats to remain 'illegal' come what may, the Home Office changed their minds. At long last, the CB radio service became legal in the UK from November 1981.

The CB Licence

The original CB radio licence, and the terms relating to operation, proved to be something of a nonsense. For example, the specified legal antenna for 27MHz was a 1.27m long conductor and a series loading coil. Nothing more!

Without some means of maintaining the flow of r.f. current over 180°, such as a 'ground-plane', this 'specified' antenna would not function at all. Inductive 'centre loading' for mobile or base station antennas was not permitted either!

Although the Home Office invited manufacturers to submit antenna designs for approval, as far as I know, none were accepted. One of these antennas, designed for a manufacturer by the well-known amateur radio writer Fred Judd G2BCX, is shown in Fig. 1. This particular design was the origin for Fred's popular 'Ring-base' antennas featured in PW for the amateur bands.

The radiating section fully complied with the Home Office requirements, and the 'resonant ring' provided the essential r.f. current continuity. Despite this, the design was rejected! Yet today, it



would be quite 'legal' according to the terms of the present DTI CB radio licence!

Antenna Height Factor

There was also the nonsensical requirement of: "inserting a 10dB attenuator at the transmitter output if a 'base station' antenna was

mounted higher than 7m above ground".

That rule meant a reduction of the allowed 4W of transmitting power by a factor of 10. In other words, the power dropped to 400mW (milliwatts)! It was your hard luck if you lived at the top of a block of high-rise flats, (10 is the power ratio of 10dB by the way).




Fig. 1: Prototype of the 'Ringbase' antenna for 27MHz. The radiating element complied with original Home Office CB radio licence requirements. Approval for manufacture was rejected (see text).

Groundwave Propagation

Groundwave propagation is applicable for most of the time at 27MHz. Some idea of signal level versus distance is shown by the curves in Fig. 2. These curves are for propagation over flat ground of average conductivity, and they are calculated for 27, 20 and 10MHz respectively, using the 'Sommerfeld Equation'.

You can clearly see how the working distance increases, as operational frequency is decreased. It can also be seen that 27MHz has the shortest groundwave range.

The actual field strength measurements for 27MHz, used an r.f. power of 4W, with a base station antenna seven metres high. They were constructed to the original Home Office specification, with the addition of a small groundplane, and they're shown in Fig. 3.

The transmitted signals were received, measured and recorded using mobile receiving equipment. The caption explains the plotted curves. It's quite obvious to me that a small antenna of this nature, was specified in order to limit working distances.

Present Specification

The present DTI specification for a 27MHz antenna is a single conductor with a maximum length of 1.65m. You can improve performance a little, as slightly less inductance is required for resonance.

The antenna may also be 'legally' operated with a groundplane or other method of maintaining a 180° r.f. current flow. Also, nowadays there's no height-aboveground restriction, except by local planning authorities, or if you live near an airport.

For 27MHz, the higher the antenna, the greater the working 'ground-wave' distance. There are of course times when ionospheric conditions, propagate signals on 27MHz over very great distances, but conditions like this don't appear every day.

The 934MHz Service

The original Home Office CB radio schedule, section 3, quoted, "The antenna for 934MHz equipment with provision for connection of an external antenna (wouldn't have been much good without such a connection!) shall consist of a maximum of four elements, none of which may exceed 170mm in length". This made it possible to construct antennas with some gain over a dipole.

The DTI are a little more generous nowadays. They now permit 12 elements (same length). They also allow the construction of a parasitic and other type of beam antenna. These relaxations allow arrays with a more acceptable amount of gain over a dipole, along with phased vertical collinear antennas for a mobile operation.

Again, there are no heightabove-ground restrictions made, except those mentioned earlier. On the 934MHz allocation, there is of course, the added bonus of greater than line-of-sight working distances, when certain 'tropospheric' conditions develop.

UK And CEPT Frequencies

Details of the frequency coverage for both UK and CEPT allocations have been published before, but for the benefit of new readers, I'm going to repeat them. They allow 40 operating channels between 26.965 and 27.405MHz (CEPT) and 40 channels between

27.60125 and 27.99125MHz (UK), a total of 80 channels.

The use of either set of frequencies are now permitted by the DTI CB radio licence but must be an approved set for each band.

I hope you found that interesting. I'm looking forward to covering some more really interesting topics in 1992, but until then, I wish you all a happy Christmas and peaceful new year.

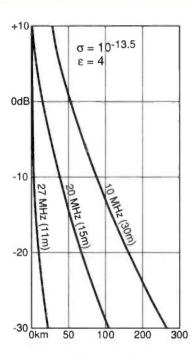


Fig. 2: This diagram shows signal strength versus distance in km at 27, 20 and 10MHz. They were calculated from the Sommerfeld equation, for propagation over ground of average conductivity.

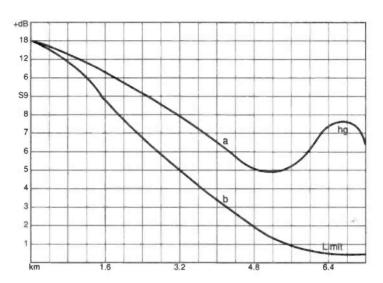


Fig. 3: This diagram shows the results of field strength trials at 27MHz. We had a base station power of 4W, and the antenna was at 7m and transmitted to a mobile with a gutter-mounted antenna. Curve (b) Measurements over flat ground to limit reception. (a) This diagram shows an increase in signal strength (hg), when the mobile was travelling over rising ground.

Errors And Updates

PW Challenger A Simple 3.5MHz CW Transmitter Pages 32-34 PW December 1991

Steve Ortmayer G4RAW, has sent us a small table of power and r.f. voltages that should have accompanied his article.

When using a dummy load and a diode probe to measure the r.f. voltage, as detailed in Fig. 1 on page 32, the power output may be estimated from the following chart. It is a little 'rough and ready' but it works.

| Voltage Reading | 7.1 | 8.7 | 10.0 | 12.2 | 14.1 | 15.8 | 17.3 | 18.7 |
|--------------------|-----|------|------|------|------|------|------|------|
| Power (r.f.) watts | 0.5 | 0.75 | 1.0 | 1.5 | 2.0 | 2.5 | 3.0 | 3.5 |

PW Beaver A Simple Transmitter Receiver For 50MHz PW October & November 1991

On page 40 of PW November 1991, the description of winding the modulation transformer, T4 is misquoted. Please ignore the transformer type number quoted in the text, the transformer type number (RS 228-258) detailed in the 'Shopping List' is the correct one,

In the 'Shopping list' for the receiver section, on page 29 of the October issue of *PW*, there is a mistake about the varicap diodes D1 and D2. As the device quoted in the shopping list, a KV1236, is a dual diode, there is no need to buy two, as one is sufficient.

Our thanks go to those of you who have pointed out these errors. Please accept my apologies for the mistakes. Editor



At last, a simple introduction to the hobby, written specifically for the absolute beginner of any age. This copiously illustrated book shows how to tune into the fascinating world of short-wave radio, how to make a crystal set, and just how to go about becoming a radio amateur.

65 pages; 210 by 145mm; £4.56 incl p&p

RSGB Amateur Radio Call Book

The latest 1991/92 edition of this indispensable reference contains an up-to-date listing of the names and addresses of UK and Republic of Ireland radio amateurs plus a directory containing all sorts of useful information, from country checklists and operating data to RAE centres. Don't be without it!

414 pages; 297 by 210mm; £9.27 incl p&p

Space Radio Handbook

by John Branegan, GM4IHJ

Space exploration by radio is exciting and it's open to anyone! This book shows how it's done and the equipment you'll need. It covers the whole field, including auroras, meteor scatter, moonbounce, satellites and other space craft, even simple radio astronomy. If you're ready to use radio to explore beyond the atmosphere, let this book be your guide.

242 pages; 244 by 183mm; £13.34 incl p&p

• HOW TO ORDER: Phone your credit card (Access/Visa) order in on 0707 49855 or send a cheque/PO. Allow up to 28 days for delivery.

The Radio Society of Great Britain welcomes all radio amateurs and short-wave listeners as members. The benefits of membership include a monthly magazine, *Radio Communication*, use of the RSGB QSL Bureau, discounts on books and much, much more.

• For a FREE sample copy of *Radio Communication* and a membership information pack, just call us or write to the address below.

Radio Society of Great Britain (PW) Lambda House, Cranborne Road, Potters Bar, Herts, EN6 3JE Tel: 0707 59015





Tel: 0942 713405 LEICESTER: Dave Fosier (Ageni) Tel: 0533 608189 Laiest calls 8.30pm please!

DEWSBURY ELECTRONICS

SUPA-TUTA

To teach you morse quickly £69.95



SUPA-TUTA PLUS

To teach you morse with keyer £75.00



SUPA-KEYA

The most friendly keyer around





PRICE LIST

| Bencher BY-1 Black Base | £59.95 |
|-------------------------------|---------|
| Bencher BY-2 Chrome Base. | £69.95 |
| Beligher, Disk Chilotte Base. | £96.88 |
| Vibroplex Original Deluxe | £90.89 |
| Vibroplex Iambic Deluxe | |
| Star Masterkey MkII | |
| CMOS Memory Kever | |
| Easy Reader DM-1000 | £199.95 |
| Easy Reader Barrier | TOOTTO |
| TINDE THAT IS THE | |

SUPA-TUNA

Makes selecting frequencies easier



£67.50

Devisit Se Problem 63 50

Post & Packing &3.50 VAT included on all items at 17.5%

Stockists of DIAWA - VIBROPLEX - ICOM - YAESU - KENWOOD - JRC - WAVECOM

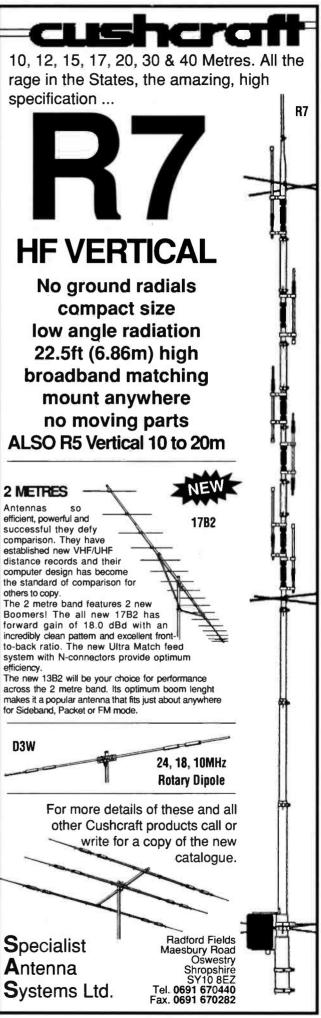
DI DEWSBURY ELECTRONICS,

176 LOWER HIGH STREET, STOURBRIDGE, WEST MIDLANDS DY8 1TG Tel: (0384) 390063/371228

Fax: (0384) 371228



DEWSBURY ELECTRONIC



DE

DE

DE

The Long Wire - A Simple Antenna For All Occasions Part 2

For almost all my 'amateur radio years', I've preferred end-fed and tuned antennas for general operation on the h.f. bands. At my present QTH in Norfolk, the (permanent) h.f. antenna has a physical length of approximately 40m. Most of the antenna is at a height of around 10m.

I say 'most' because at first, the wire goes up from the shack to a mast. Then it passes over our bungalow roof to another mast and continues at right angles for about 8m to another (short) mast on a car port alongside the house. It's a bit bent you might say!

However, with a home constructed tuner the antenna functions on all the traditional h.f. bands with a more or less 1:1 v.s.w.r. Using a transmitter power of not more than 100W on any band, I've achieved 'DX Century' three times over. This includes good contacts with ZL, VE and other more distant locations on the 3.5MHz band.

A Simple Tuner

The basis of a tuner to cover all the h.f. bands from 1.8 to 28MHz is shown in Fig. 2.1. It's a very simple design, and amounts to little more than a tuned circuit, consisting of a multi-tapped inductance and an air-spaced variable capacitor.

For low power operation, C1 may be a receiver type of variable. For higher power operation it MUST be a transmitting type, with wider spacing between the vanes and capable of withstanding high r.f. voltages.

Virtually all transmitters and/or transceivers have the now almost universal 50Ω r.f. output. As I've shown in Fig. 2.2, a short length of 50Ω coaxial cable is first taken to a v.s.w.r. meter. It's then taken to the antenna tuning unit (a.t.u.) via another short length of coaxial cable which is tapped into the tuner inductance near the earthed end

Loading And Matching

The antenna tuner works by allowing the antenna wire to be connected to a suitable tap on the inductance, allowing loading and the correct impedance match to be obtained.

Resonating the whole system at the required frequency of operation, is achieved with the aid of the tuning capacitor, which is also connected to a suitable tapping point.

This simple arrangement will also work with a length of antenna wire unrelated to the portion of 'Top Band' allocated to the Novice (A) licensee. This allocation is between 1.95 and 2MHz, a 50kHz bandwidth.

If harmonic operation of the antenna is required, the minimum length for a self-resonant quarter-wave for the Novice licence allocation in the 1.8MHz band can be derived easily.

This can be obtained from the centre frequency of the allocated bandwidth of 1.95 to 2MHz, or 1.974. A quarterwave will be 300/1.975/4 = 38 metres 'rounded off'. For

the full bandwidths on all the h.f. bands, you should use 300/1.9/4 which gives a length of 40 metres in 'rounded off ' terms.

Building The Tuner

The general details to help in building the tuner, are given in Fig. 2.3. My original tuner is housed in an allmetal case 300 x 200 x 150mm.

The insulating strip on which the tap sockets (or terminals) are mounted, is bolted to the front panel near the top, on short stand-off spacers. Well insulated leads from the tuning coil, L1, and the variable capacitor, C1, are taken through a hole of about 30mm diameter made in the panel, just below the tapping strip.

The Tuning Coil

The tuning coil former, preferably a ceramic type, can otherwise be made of quality Paxolin or white plastic tube. It needs to be between 130 to 140mm long and 35 to 45mm in diameter.

The winding on the coil uses 1.5mm enamelled wire. It's close wound, starting about 10mm from the top and ending the same distance from the bottom. The coil length is not critical as we're actually winding an inductance which can almost be regarded as a 'roller-coaster' because of its many tappings.

All you have to do, is to carefully wind the coil, and fill the former as I have shown in the photograph. Care taken at this stage, will be repaid with a neat and efficient coil

Taps are made every two turns, in the way indicated in Fig. 2.3 and the photograph shown in Fig. 2.4. The taps are arranged so that they're in line along the coil, as can be seen in the photograph.

Construction

As promised last month in Part 1, Fred Judd G2BCX now describes a practical and simple antenna tuner, to help you get the very best results from your 'long wire' on the traditional amateur bands.

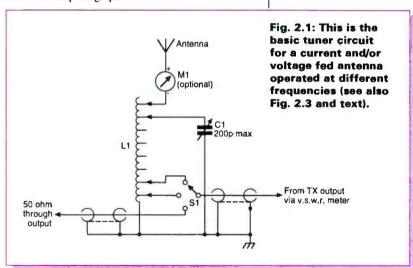


Fig. 2.2: How the antenna tuning, unit described in the text, is Antenna tuner connected and used in conjunction with a s.w.r. meter. The plug sockets (with the plugs to select tappings un-connected for clarity) are shown at the top of the cabinet. 50 ohm through 50 ohm 50 ohm output coaxial cable coaxial cable M₁ Earth Antenna output Tune Current meter (optional)

Fig. 2.3: The constructional guide for the ñ simple antenna tuning unit. Note: The coil tappings Chassis Coll former approx 140 long are only shown on 40 dia ceramic or paxolir text for winding details) either side of the coil diagram for the sake of clarity, and they are in fact, all in-line on the same side of the coil (see photograph in Fig. 2.4). The dotted line between the antenna input and the output side of the r.f. C1 (see text) thermocouple (optional) ammeter. Coil taps shown on both sides of coil represents the for clarity only route of the wire if .8,3.5,7MHz ee text) the optional meter 14,21,28MHz is not used. putput ≟ Earth

The top of each tap is cleaned and tinned with solder. In the diagram, Fig. 2.3, these taps are shown one either side of the coil only to clarify the drawing. They are, in fact, all in-line as shown in Fig. 2.4.

Optional Refinement

The r.f. thermocouple meter is an optional refinement. If you decide to use a meter, it should have a maximum range of at least 1A. This is to allow for a current feed when the transmitter power is in the region of 150W.

If you are not familiar with r.f. thermocouple ammeter, you should be wary! Meters of this type are clearly marked as thermocouple types. Don't be fobbed off with the wrong type of meter. Fortunately they are freely available at rallies and radio surplus stores.


You should also note the well insulated antenna terminal. Don't forget that the r.f. voltage on the terminal will be very high, when the antenna itself is voltage fed.

The switch S1, a single pole three-way type, may be a conventional type. But it's best to use a ceramic framed switch, with fairly large contacts.

The current, via the switch, could be high with a transmitter output in the region 100/150W. For the legal novice licence ratings, S1 need not be quite so robust.

Fig. 2.4:
Photograph
showing how
the coil
windings are
tapped, to
make the
inductance
variable.

4



Using The Tuner

The tapping points for both the tuning capacitor and the antenna have to be found experimentally. Find them for one band at a time. This should be done at the band centre frequency, starting with the lowest end with reduced power from the transmitter.

Absolute resonance is indicated by the lowest possible v.s.w.r. reading. The reading for each band, should be in the region of 1:1 at band centre.

Once the correct tapping points have been found for each band, no other adjustment is necessary except to retune when changing bands. Don't forget to mark the tap sockets (or terminals) accordingly.

The v.s.w.r. will increase a little, with a change of frequency within a band. If the reading increases, and reaches about 1.5, it's time to retune the antenna.

The taps for the 1.8 and 3.5MHz bands, will be much closer to the lower end of the coil if, at either frequency, the length of the antenna is physically a quarter-wavelength long. It must therefore, be current fed from a low impedance source, i.e. a tapping near the earth end of the tuning coil.

Note: The switch, S1, as well as allowing you to select tappings, also provides for a 'through' 50Ω connection for any other antenna, fed directly from a transmission line of the same impedance.

Radiation And Polarisation

If the antenna, irrespective of physical length, is tuned to a quarter-wavelength for the frequency of operation, radiation will tend to be omni-directional. The polarisation will then be predominantly horizontal, particularly if most of the antenna is itself horizontal.

If the antenna becomes half-wave resonant at the band frequency and again, if most of it is horizontal, the radiation pattern will be approximately cosine. In other words the plotted radiation profile will form a figure-of-eight pattern, as it would do for any half-wave antenna and with horizontal polarisation.

You may recall that I provided a computer calculated radiation pattern for an antenna operating in the region of 10MHz, in part 1 (Fig. 3). The electrical length of this antenna was 1.4 wavelengths, running (quite straight) from east to west.

The pattern for one wavelength would be similar, but without the side lobes. As the band operating frequency is increased, so the antenna becomes electrically longer still.

Computer Produced

The computer produced diagram shown in part 1, Fig. 3, and the other radiation patterns, Figs. 2.5 and 6, are superimposed on a great circle map. They are orientated in accordance with the direction in which the antenna is laying, as indicated by (A).

Remember however, that these patterns are perfect, as if the antenna was located in free-space. The environment at ground level, limitation of garden space, and the suspension at a practical height, tends to distort the perfect, free-space radiation patterns of any h.f. band antenna.

Despite this, provided that as much of the antenna as possible is horizontal, the coverage for the higher frequency bands may not be too far removed from the ideal, 'perfect', antenna.

Overall Height

Much depends on the overall height of the antenna. This factor also determines the 'electrical' height above ground, in terms of wavelength at operational frequency.

For the lower frequency bands, vertical radiation will be at fairly high angles. This is unavoidable anyway, but it's not such a disadvantage.

For the higher frequency bands, 21MHz and higher, the angle of maximum radiation will be lower, in the region 20 to 30°. This figure is quite suitable for working DX when Ionospheric conditions are good, i.e. when the critical frequency is fairly high.

Electrically Long

When an antenna becomes electrically long in terms of wavelength, which it does as the frequency of operation is increased, then there are always four main lobes of radiation at one wavelength or longer.

Above one wavelength, as Fig. 3 in Part 1 for example, small side-lobes are generated. These side-lobes increase in number as the length of the antenna in wavelengths is increased.

The computer produced rectilinear patterns of horizontal radiation, shown in Fig. 2.7, indicate this quite clearly. The pattern, (a) shows that for an antenna four wavelengths long, the two main lobes and six side-lobes for half the antenna, amounts to four main and 12 side-lobes for the whole antenna.

The same applies to Fig. 2.7 (b), in which the full antenna would still have four main lobes but a total 28 side-lobes! The reason is that the current in every other half-wave along the antenna is in-phase.

There's a bonus for antennas operated in the way I've just mentioned. The bonus is that they can exhibit worthwhile gain from each main lobe, as in Fig. 2.7. The diagrams (a) and (b) indicate this and even a small amount from the larger magnitude side-lobes.

You should note however, that the main lobes become narrower as the length of the antenna (in wavelengths) is increased. Also, the angle of each main lobe relative to axis of the antenna becomes smaller. The angle for (a) and (b) is about 25 and 15° respectively.

The Practical Aspect

We have to remember the practical aspect. Not everyone has a long garden with a fairly tall house at one end! They may not even have a high tree, or space for a mast at the other end, from which to suspend even a 30m length of wire.


For these reasons, I have included Fig. 2.8, which shows a few ways of overcoming the space problem. The accompanying captions provide the details, but(c) is more or less the same arrangement I use for my own h,f. band antenna, mentioned earlier.

So, don't neglect the long wire, it's a practical antenna and it has proved itself to me and many other operators over many decades.

LINEAR ANTENNA
(A) Antenna

10deg:
Markers

Horizontal Radiation Pattern, (GLOXc)



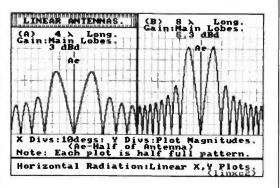


Fig. 2.5: Horizontal radiation. The antenna is three wavelengths long (at operational frequency) laying north-east/south-west.

Fig. 2.6: Horizontal radiation. The antenna is four wavelengths long (at operational frequency) laying north-south.

Fig. 2.7: Rectilinear plots of horizontal radiation illustrate main and side-lobes (note: shown for half the antenna only) and gain factor of main lobes from antennas four and eight wavelengths long. Other details in text.

Reference

Ref. The Radio Amateur Antenna Handbook. W. Orr. W6DSAI (available from the PW Book Service). This book contains chapters on antennas for h.f. bands operation, both horizontal and 'sloping'.

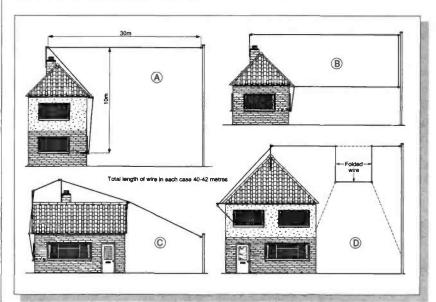


Fig. 2.8: Practical suggestions for fitting a long antenna into a limited space. (a) The optimum. A tall house, long garden and a good height. (b) A small house, short garden. The antenna is folded. (c) A bungalow, (long dimension) and small garden space (as at G2BCX's QTH). (d) A tall house, short garden and antenna folded.

A Practical Guide To Kit-Building



"Amateur Radio is more than a hobby. It is an ART that you can enjoy if you are willing to experiment with circuits" Doug DeMaw W1FB writing in his W1FB's Design Notebook (ARRL)

I have been an amateur radio constructor for around 35 years. I cannot agree more with Doug DeMaw's view that it's an art form.

It's no surprise that the book, which is probably the best and most enjayable work on electronics theory, is called *The Art Of Electronics* by Horowitz and Hill. There is something about building electronics projects that's far more than the mere execution of the practice of scientific theory.

For many years, I was against the use of kits in electronic construction. My opinion then was that kits were to real radio construction, what painting by numbers is to creative pointing!

More recently, my views have changed and I now consider that good kits can be a real asset to our hobby.

Advantages Of Kits

The advantages of kits may be summed up simply: A well-

produced kit should produce a project which works first time. This is especially useful to the less experienced constructor. It's an unfortunate fact that people often leave electronic construction behind, having failed to make early projects work.

The building of a kit enables the builder to gain much experience. They learn techniques and practices which pave the way to more adventurous projects. The kit also provides a safe environment for learning the 'trade'.

A kit provides a short-cut to the finished project. The parts are supplied, usually with a printed circuit board, to enable a speedy building of the project.

For many beginners, or for that matter people who live away from sources of radio parts, finding the correct components for a project can be troublesome and expensive.

Which Kit?

Which kit should you try? Well, my advice is the same as I would suggest for all radio construction projects. A kit should be chosen that's within your capabilities as a constructor.

Many constructors fail at the

first hurdle in electronic building, because they attempt something too complex for their understanding or skill. You should enter into all your early projects with the confidence. In other words, you should expect a successful result.

The kit should produce something that will be useful. I say this, because many simple and small kits, produce something which is of novelty value rather than something of practical use.

Although the building process alone can be satisfying, it's so much more rewarding to make a project that will be used. To this end there are plenty of simple, but useful, kits around.

Value For Money

The chosen kit should also represent value for money. A manufacturer who bags up a selection of cheap parts with an over-simple instruction sheet, to build a project, is not a good kit producer.

But do bear in mind, that it's more expensive to build a project from a kit. The kit manufacturer may have been able to buy the components at favourable prices, but producing kits for sale is very labour intensive.

All of the individual parts have to be sorted out and placed in bags. The documentation then has to be prepared and produced, which itself can be very time consuming.

The development work which is also needed to produce a reliable circuit, takes a lot of time. It's not a cheap business, and so far I've said nothing of overhead costs and advertising!

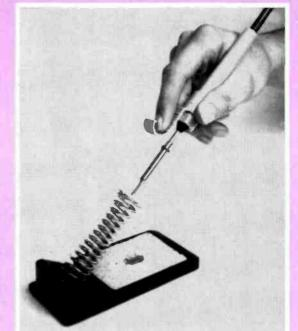
Batteries Not Included

How often do we read that 'batteries are not included'? But in this respect, just what should a constructor expect from a kit?

The minimum the buyer should expect in a kit, is a good set of quality components and probably a good quality printed circuit board. The detail of what's supplied varies according to the manufacturer, and the type of project.

Many manufacturers supply the printed circuit board and all the components to go on the board, but exclude the hardware. This may seem dubious, but it's actually quite a good idea.

When it comes to building practical projects, it's often a design by the Rev. George Dobbs G3RJV that we're tackling. So, we asked George to take an in-depth look at kits and kit building. He passes on many hints and tips on the way, after starting off with the obligatory G3RJV quotation!



Good soldering is absolutely essential for successful kit building. Photo courtesy of Antex (Electronics) Ltd.

One of the surprising truths about modern electronics, soon evident to those who build their own equipment, is that the hardware (the case, knobs and front panel control hardware) can cost more than the actual electronic circuitry!

Many kit manufacturers concentrate on the the electronic circuit alone, and leave the builder to find the hardware. This approach can drastically reduce the cost of a kit.

The builder has to find, and pay for the case and hardware, although this can be an advantage. Some people enjoy making their own cases or re-using a case from a piece of scrap equipment.

Others, like me, chase bargains in hardware at radio rallies and conventions. It also moves away from the painting by numbers concept, in that the builder can introduce his own efforts and skill into the project. The other main advantage is that the completed project, need not look like everyone else's final product.

Supplied Board

The best kits are supplied with a tinned or plated printed circuit board. Some manufacturers provide a p.c.b. where all the copper tracks on the underside, have been covered by a protective layer.

The protective layer may be a sprayed varnish which can be soldered through, or a thin layer of solder, 'tinning' the tracks. Copper soon oxidises, and the bare metal tracks should be cleaned with fine emery paper or a p.c.b. cleaning block, until the copper shines.

The leads and connecting tags on individual components should also be clean, to ensure good solder joints. Some p.c.b.s may also have a silk-screened layout marked on the top of the board.

The layout printed on the top of the board can be very helpful in sorting out where each component is mounted. Because this extra process adds to the price of the board, not many kit manufacturers add these markings.

Documentation Vital

The documentation which comes with the kit is vital to its successful completion. Getting the

documentation right is very difficult, and this can be the weakest link in some kits.

The minimum requirement is a complete circuit diagram or diagrams of the project, and a clear layout drawing showing where all the parts fit on the board. There should also be a full inclusive list of all the component parts used in the project.

There may also be a general guide as to how to proceed with the building. Some manufacturers also provide a full step-by-step account of the assembly of the project.

The best documentation for kit building, was produced by HeathKit when they were in the amateur radio field. Their handbooks were works of art and logic.

As the building of a HeathKit project proceeded step-by-step, this manufacturer arranged the manual so that everything the builder was required to do was in sight. It's possible to do this for yourself, even if the provided instructions are inconveniently placed.

Before I begin a kit, I always photocopy every page from the instructions so that I have two copies. This enables me to have the circuit, the layout drawing and the parts list side-by-side on the workbench. This really does save a lot of turning backwards and forwards in the instructions.

Tick-Off Procedure

There may be step-by-step instructions that you tick-off as the work proceeds. It's best to do this

because the telephone always rings when you're deep into the project!

My advice, is that if a recommended order of building is included, that you follow it. As an experienced constructor, I have sometimes tried to short-cut these procedures. It's only after you do this, that you find that some parts are difficult to mount out of the suggested order.

The kit producers have probably built the project lots of times, and had other people build it to seek out patential problems. So, it's good practice to follow their advice.

The Kit Arrives

When the kit arrives and is unpacked, it will probably consist of a series of plastic bags containing the parts, the p.c.b., perhaps a hardware kit and the documentation. Go for the documentation first!

I begin by photocopying the documentation as described above. It really is important to read the paperwork before unpacking the rest of the kit.

The instructions may contain an introduction to the project and some general advice on how to proceed. Reading this is an important first stage and there is a lot of advantage in quickly reading through the whole set of instructions.

This preparation sets the scene for what is to follow and gives a reasonable idea of the task in hand. There will probably be a check list of all the parts provided with the kit. Do use this!

There's nothing worse than

finding that one little piece is missing, three quarters of the way through the project. But don't despair if you do lose something, a good manufacturer will very quickly supply any missing parts.

Preparing The Parts

I use the check list stage when preparing the parts ready to begin the work. Every kit contains a lot of individual small parts and they need careful handling.

Do not simply lay the components aut on the table or workbench. It's so easy to lose small parts. Components with leads attach themselves to the sleeves of woollen sweaters, and tiny items hide under other parts.

The only sensible approach, is to sort out the various components, and restrain or contain them in some way. What you use is up to you, and some constructors use egg baxes, while others use plastics trays to contain collections of parts.

My preferred method is to use a polystyrene tile. The components with leads can be held firmly, by pushing one of the leads into the

I push them into the tile in order. This order can follow the numbering of the components on the circuit and layout (for example, resistors in order of R1, R2, R3

Sometimes I place them in order of component value, lowest on the left, highest on the right. I also group the components into types on the tile.

My method enables quick access to components during construction. It has the added advantage that all the individual components are identified before the work begins.

Identification Important

Identification of all the parts at the beginning is important. Many beginners, and even seasoned constructors, can be confused by the markings identifying individual components.

Ideally these markings should be indicated in the text, but sometimes substitute parts may be supplied. Kit manufacturers, like electronic equipment manufacturers, may have trouble with component supplies.



The supply problem can mean that a particular component may have an alternative marking, or even an alternative value. Where this happens, that part will have been chosen to be suitable for the circuit. Be prepared and you won't be confused!

Simple And Commonplace

The tools required to build a kit are simple and commonplace. Naturally, a suitable soldering iron is the starting point. A fine tipped soldering iron, with an element around 15 to 30W, is a good general choice.

The other main requirements are tools to cut, clean and bend wire leads. The minimum requirements here will be a good pair of small side cutters, a good pair of small long-nosed pliers and a pocket knife.

This group of tools enable wires to be cut, bent to fit the mounting holes and scraped clean, if the leads are dull. I also have a wet cleaning sponge for the soldering iron bit. Other tools will be required to make or convert a case to suit the project.

Good Soldering Essential

Good soldering is absolutely essential to successful kit building. Even the simplest projects may contain 100 solder joints. A 99% success rate on soldering joints means that one will be wrong, and that could make can the whole project fail.

If you don't have experience of soldering electronic boards, you should practice before building a kit. Most of the problems I've seen in projects built by beginners are due to badly soldered joints. The soldering will make or ruin the kit.

Use a good soldering iron. It's worth paying a little more for a well known make in the 15 to 30W range with a bit (or 'tip') of about 3mm in diameter. The Antex C or CS range are popular, widely available types.

Another popular type of soldering tools are the Weller TCP range of soldering irons. These are 24V powered models, and they come complete with transformer and stand.

Whatever iron is used a proper stand is essential for safety. The coil-spring type stands also help keep the bit cooler during the resting periods between soldering.

Another, very helpful idea is the use of a cleaning sponge. I always use a wet sponge to wipe the tip of the bit clean between soldering operations, and nawadays many stands include the sponges as standard.

Good Solder

Only use good resin-cored solder. The resin runs through the centre of the solder wire as a series of cores, and acts as a flux.

The most commonly used solder

is 60% tin, 40% lead alloy with a melting temperature of around 180°C. Buy a good sized reel, it's not cheap, but the larger reels are the least expensive way to buy it.

Here are few tips (sorry about the deliberate pun!) on soldering:

1: Soldering is not glueing, the joint should be firmly secured before the heat is applied. Bend leads around the fixing point or bend them at an angle in the hole in the board, so that the join cannot move **BEFORE** it's soldered.

2: Solder only onto clean surfaces. Solder will only run into a clean joint to make a good connection. If in doubt, scrape leads with a knife blade until the metal shines. It can be an advantage to 'tin' the leads first. Tinning is done by heating the leads up, and then smearing a thin layer of solder along the area to be joined.

3: Make the 'job' melt the solder. Don't use the tip of the iron to melt the solder. Good joints require the ports to be joined, being hot enough for the solder to flow. A good way to check that it's ready, is to melt the solder by touching it on the joint. If it's hot enough, the solder will melt.

4: The solder should flow.

When the joint melts the solder, allow some to flow over the area to be joined. It should be enough to give a good cover, but not too much.

The solder should flow freely before solidifying with a clean and bright surface. A dull, or grey surface probably indicates a 'dry' or bad joint which should be remade. Soldering is really very simple, but do try to get it right before building any circuit boards.

When adding components with leads to a p.c.b., bend the leads to fit neatly into the board. Push them down to make a snug fit. Then bend the wires on the underside to hold them into place. Apply the iron tip and melt the solder on the lead/board junction. Finally, you should inspect the joint and trim off the excess wire from under the board.

Wrong Holes

It's possible to get last on a p.c.b. layout, and put components into the wrong holes. Some boards have the previously mentioned silk-screened layout plan on the top, but this useful aid is not found in all kits.

I usually look for 'locator' components on the boards. These are parts which are probably larger, and have an odd 'footprint'. Because of the distinctive shape underneath the p.c.b., they cannot be mistaken for the pairs of holes for resistors and capacitors.

Board mounted preset controls are good for location, as are integrated circuit pins. The other essential locations are for those for parts which could be mounted the wrong way round on a board.

Integrated circuits (i.c.s) must be placed and correctly orientated on

Practical Wireless, January 1992

the board. This applies to transistors, diodes and polarised capacitors. Although a kit worth its salt will draw attention to these parts and their correct placement, a double check is worthwhile.

Order For Construction

If the instructions give an order for construction, then you should follow them. It will be the best way, as you can be sure that whoever wrote them, will have built that project before.

If there aren't any instructions, a good rule is to leave the active devices until last. These will include the transistors, other semiconductors and integrated circuits.

I like to begin with locator components like preset controls or coils. Then I usually add the resistors and capacitors next. Some people like to add all the resistors and then all the capacitors, but I prefer to work in clusters of both types of components on the board. This is so I can check out their location on the layout and the circuit diagram.

Complete Check

When the board is fully populated, carry out a complete check. Verify the locations of all the components. If there is a problem, it often emerges as the work proceeds, and missing or extra holes appear.

Check that the right values of component are in the right holes. Closely inspect the underside of the board, looking for bad solder joints.

Look for the little bridges of solder which can form between adjacent tracks. If you're in any doubt at all, remake the joint.

What Next?

What happens next depends upon the nature of the kit. In some cases, it's possible to bench-test the

board without mounting it in a case or box.

In most cases, the board will have to be mounted and interwired with the controls and offboard parts. This always takes much longer than expected. The stage between making the board and getting it working in the completed unit, often takes longer than the making of the board.

I will assume that you have a box, or have made a box with the appropriate controls mounted on the front panel. The instructions should include a section called 'module wiring' or 'interconnections'.

The section on interconnections will show you how to wire up the board to the controls, and other parts not on the board. Follow this very carefully, especially controls such as volume, a.f. and r.f. gain controls, as potentiometers are notorious for being wired the wrong way around. Finally, don't forget to observe all the good soldering rules.

Getting It Going

There may well be a 'getting it going' section in your kit instructions. Again, my advice is: read this carefully before applying any power to the project. This section may contain adjustments which must be carried out to ensure correct performance.

Don't get carried away with the burning desire to see or hear the project work, until you have read and done everything that is required. At this stage, the help of an experienced constructor (an "Elmer" as our learned Editor would say!) can be helpful.

If the project does not work, then retrace your steps. You'll probably find something very simple that you have foiled to spot or do. Remember, the most likely explanation is a mistake by you. Faulty parts are unlikely and a faulty circuit less likely.

I wish you the best of luck. Take care and remember - good kits usually do work well. So, it's up to you to be careful, take your time, stop and think, and most of all - enjoy your kit building!

Some UK Kit Manufacturers

C.M. Howes Communications
Eydon, Daventry, Northants NN1 6PT.

Tel: (0327) 60178.

A well established kit company with a wide range of amateur radio kits including complete transmitters, receivers, etc.

Jandek

6 Fellows Avenue, Kingswinford, West Midlands. DY6 9ET. Tel: (0384) 288900.

Good range of transmitters, receivers and some test equipment.

Kanga Products

3 Limes Road, Folkestone, Kent CT19 4AU. Tel: (0303) 276171 or (0860) 363915.

Interesting range of amateur radio equipment from the very simple to the complex.

Lake Electronics

7 Middleton Close, Nuthall, Nottingham NG16 1BX. Tel: (0602) 382509.

The only "down to the last nut" range of kits in the UK, everything's included.

Maplin Electronics (catalogue from W.H. Smith)

Includes a range of kits and an interesting 'Watch And Learn' system with video-tape programme and simple kit training system, ideal for the beginner.

Badger Boards

1180 Aldridge Road, Great Bar, Birmingham B44 8PE Tel: 021- 366-6047.

Kits available from the bosic to the advanced, using designs from various magazines.

Blue Rose Electronics

538 Liverpool Road, Great Sankey, Warrington WA5 3LU. Tel: (0925) 727848.

A specialist company dealing in surface mount technology (s.m.t.) with an interesting range of kits, including a starter kit for surface mount device (s.m.d.) working, (see January 1991 PW special feature on surface mount technology for the radio amateur).

Cases & Boxes For Kit Projects

Minffordd Engineering, Sun Street, Ffestiniog, Gwynedd, Wales LL41 4NE.

Tel: (0766) 762572.

A good inexpensive range of project boxes and cases (catalogue).

Maplin Electronics

There's a selection of boxes and cases in the Maplin Electronics Catalogue (from Smith's).

Cirkit Distribution Ltd.

Park Lane, Broxbourne Herts EN10 7NQ.

Tel: (0992) 444111.

Cirkit have a good range of kit projects in the 1991/92 catalogue (from their Broxbourne headquarters), including a f.e.t. 'dip' meter.


Soldering Irons

Antex (Electronics) Ltd. Information on the full range of Antex soldering irons, including a very useful 12V 25W portable instrument, can be obtained from their head office at:

2 Westbridge Industrial Estate, Tavistock, Devon PL29 8DE. Tel. (0822) 613565.

Weller Soldering Irons. (Cooper Tools Ltd.). Information on the full range of Weller irons can be obtained from Cooper Tools Ltd., at Sedling Road, Wear, Washington, Tyne & Wear NE38 9BZ.

PW Review The Ramsey Electronics FTR-146 Kit 144MHz FM Transceiver



I first came across the Ramsey FTR-146 kit at the 1991 Dayton HamVention. It had only been on the market for a month or so, and it was selling like the proverbial 'hot cakes'.

As regular readers will know, I brought a selection of Ramsey kits home with me. Thanks to the trip, I've now got a lively little 50MHz f.m. receiver (reviewed in PW August issue) and the school club has the 144MHz version.

Ramsey Electronics have a big reputation in the USA, and I'm sure that their v.h.f. kits will become popular here in Europe. With this in mind, perhaps some of the UK-based kit manufacturers will come up with 50, 70 and 144MHz home-brew projects!

The Project

The project under review is a small (it measures 43 x 153 x 230mm) f.m. only transceiver. In fact, the Ramsey FTR-146 should be considered as a training exercise for intermediate-to-advanced constructors. This is because the kit provides training in the art of v.h.f. construction, phase-locked-loop synthesisers and programming.

As supplied, the rig is designed to work with six programmed channels, with the option of further modifications. In fact, the handbook suggests that the basic transceiver is just begging for user-modifications.

Ramsey Electronics have made much emphasis on the possibilities for using the rig on packet radio. The packet socket is supplied to fit on the board and I've no doubt that this rig will be popular with packet enthusiasts. They're always looking for 'economy' stations for packet working!

The Kit

I've said it before, and I'll say it again: Ramsey Electronics produce an excellent manual to go with all their amateur radio kits. They are a delight to read, and cross-checking is made easy between the main circuit, the many block diagrams throughout the book and the main (large-scale) component placement diagram.

When the kit arrived from Raycom Communications (the UK agent), it arrived with the optional casing and as can be seen in Fig. 1., the major components were all in separate bags. With the kit were the excellent overlay component placing diagram, and the main circuit diagram.

Construction

I had to phase in the construction side with many other jobs. Much of my work had to be done in the evening and under artificial light. Fortunately the p.c.b. is an excellent design and has a good component guide on the top, so that facility really did help, especially as I wear bifocal spectacles nowadays!

This board has 'plated through' holes, and as such I would be wary in letting anyone attempt construction unless they had a fair bit of experience. I consider myself an experienced constructor, albeit slower because of my artificial hand, but I managed to place several components wrongly!


De-soldering a component in a 'plated through' board (where copper tracking is linked through the board via a continuation of the copper itself) can be difficult. It's an awkward job, because to remove a component, you have to melt the solder on the board, and the 'plated through' section at the same time.

The process usually seems to require three hands: one to hold the job, one to hold the soldering iron and one to pull! The manual warms you to be careful....and that's VERY wise advice.

Component identification can also be difficult, especially as many components are very small. A magnifying glass and special techniques are called for even if you don't wear glasses.

I strongly recommend that you read the Ramsey manual thoroughly, and George Dobbs G3RJV's 'A Practical Guide To Kit Building' in this issue. I also especially recommend George's palystyrene tile method of keeping companents together!

Using the tile method will enable you to correctly group components. Some of the parts don't have markings, have reference numbers that are faded or smudged, or have figures so small they'll have to be prepared very carefully when you've decided what they are.



As we have a kit theme in this issue, we thought it was a good idea to give the editor an extra job to do! So, rising to the challenge, Rob Mannion G3XFD has been busy building the neat little Ramsey Electronics kit transceiver from the USA.

This process applies especially to the many diodes used. You'll find the majority easy to identify, but some (pin diodes in particular) can be difficult to identify and place.

Good lighting and good eyesight are very necessary to do this, and any kit project. So, be prepared, and if you are careful the transceiver will work first time.

Final Note

To round off on a final construction note, I suggest that anyone attempting this kit should do so with a soldering iron of at least 25W. The iron should have a fine tip, to avoid solder-bridging.

I'm also going to mention the stage-by-stage checking which is available in the early sections of the project. I found it reassuring to know what I'd just finished, worked correctly! I also found the supplied (I'd never come across this feature before) 'checking for soldering bridges' template an excellent aid when checking the p.c.b.

Summary

I enjoyed making this kit, and it took me hours to complete the project*. It will provide the more experienced constructor with a great deal of fun.

The Ramsey FTR-146 project also provides a good introduction to diode-matrix programming and synthesiser work. To this end, the manufacturers have thoughtfully left plenty of programming sheets for the constructor to use.

On the air it proved to be a good little rig. The receiver is sensitive, and selectivity is more than adequate for equipment in this price bracket.

The builder has a choice of microphones to use on the air, although it's designed to use the speaker-mike found on many hand-held transceivers (the type using one 3.5 and one 2.5mm plug). But, the biggest satisfaction I can report is that I built it myself, and enjoyed using it because it was my own work.

Our thanks go to Raycom
Communications of International
House, 963 Wolverhampton
Road, Oldbury, West Midlands
B69 4RJ. Tel: 021-552 0073, for
supplying the transceiver kit for
review. The kit is available from
them at £99.95, plus post and
packing and the optional casing
kit costs £19.95 plus post and

* How long did it take for Rob Mannion G3XFD to complete the kit? Look out for our special competition next month. You could win the completed Ramsey FTR-146 for yourself, your club or group by answering a tie-breaker and this question: Just how long did it take?



Fig. 2: A close-up view of the project, showing the neat layout.

Specifications

Frequency range
Tuning
Synthesiser programming
Transmit off-set
Modulation
Power requirements
Power consumption
Antenna impedance
Microphone

Transmitter

Semiconductors

Power output Power amplifier stage Modulation

Receiver

Type Intermediate frequencies Sensitivity Selectivity

Squelch sensitivity
Audio output

143,000 to 148,110MHz

Diode-programmable p.l.l. synthesiser, six panel selected frequency pairs. Choice of 5 or 10kHz steps (10kHz steps with ±5kHz shift)
Programmable on matrix (simplex) or ±600kHz
f.m.
13.8V d.c. (negative ground) nominal
1A transmit (for 5W r.f. output) 200mA receive (no signal)

50Ω See text

4 i.c.s, 26 transistors, 25 diodes (plus programming diodes).

4 to 6W MRF237 or equivalent Voltage controlled oscillator (v.c.o.)

Double conversion superhet 1st i.f. 10.7MHz, 2nd. 455kHz 12dB SINAD < 0.35μV -6dB at ±7kHz -60dB at ±15kHz 4-pole filter at 10.7MHz < 0.25μV >2W




Fig. 3: All finished and ready for use on 144MHz f.m.

Kit Building From The Novice Point Of View

The kit market appears large and varied these days and it seems to be growing by the minute. In the three years since I got involved, first with short wave listening and then amateur radio, kits were the only way to afford a station of any sort.

The money problem applies especially to young people, and in the muddle of kit suppliers, the Howes products seem to remain popular, reliable and value for money.

So, it was with great interest when the young members of our group, the Thanet Electronics Club, were asked to pile in and review one of the Howes' kits. We started building the kits and as Junior leader of the other members, I have written this on behalf of the club.

The Transmitter

The AT160 a.m./d.s.b./c.w. transmitter forms the centre piece for a set-up to compete with a black box at ten times the price. The basic unit is the transmitter, and the additional kit is for a v.f.o., as the basic transmitter is

Under the guidance of Ken Smith G3JIX, Keith G7JRZ, Ross G7JUT, and other keen young enthusiasts from the Thanet Electronics Club, present this review of the Howes AT160 1.8 and 3.5MHz transmitter kit, from the novice point of view. Keith G7JRZ leads off with his comments.

crystal controlled.

A direct conversion receiver is also available. If you wish, you can go as far as fitting a digital frequency read-out, microphone amplifier and various filters. We also built the microphone amplifier, but did not review the other kits mentioned.

The Kits

The kits arrived in a little cardboard box that slips through the letter box, so you won't have to sit and wait far the postman to knock. They come in the form of three plastic bags of components, a p.c.b, and instructions.

After fiddling with all the components, I read the instructions twice before starting. I was at once impressed with them. The instructions were not full of colour photo's and reams of technical infarmation, but they were very well thought out.

I found the logical order of the instructions very refreshing. It seems that the information was written by someone who actually builds the kits.

After the brief specifications, giving all the important technical information, the instructions clearly list the tools required for the project. Despite the clear, concise instructions, a number of times I got

halfway through something, only to find a simple yet vital tool was missing. Don't make the mistakes I did!

Logical Sequence

The assembly of the kit falls into a logical sequence, starting with the simplest components. The resistors are first in, and anyone unused to soldering can gain experience on the least expensive ports first.

The instructions are clear with good tips on soldering, and all the resistors are listed in a table with colour codes. The more complex components, the semiconductors, are described in detail, complete down to diagrams for mounting on the p.c.b.

The most difficult port, in our opinion, was the winding of the inductors. Care must be taken in winding and connection to the board, as wires tend to mix themselves up.


The instructions provided with the kit devote over a page to the inductors. So, with a little care anyone should be able to succeed.

Young Members

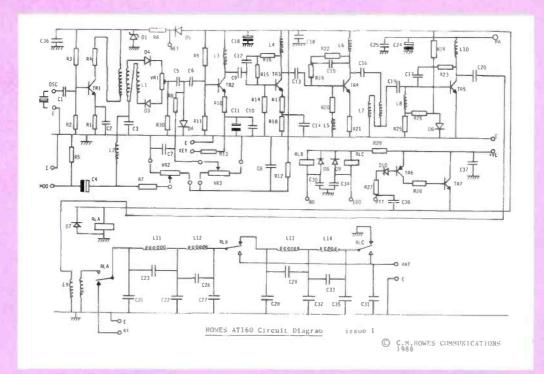
The club has members who are quite young, and the group that worked on this project was no exception. If the kit instructions are followed and care is taken, we do not think problems should occur for anyone.

A tip which we feel would be useful, is to have one of the miniature vices or a helping hand, or something to hold the inductor cores. This is helpful while winding.

Spend a few evenings building the transmitter, and if all goes well, then you are ready to begin on the v.f.o.



The finally completed Howes AT160 kit and v.f.o. as built by the Thanet Electronics Club.



The circuit diagram supplied with the AT160 kit.

Separate Kit

The v.f.o. comes as a separate kit, boxed and with its own set of instructions, just as good and as extensive as those for the AT160. The v.f.o. covers 1.8 to 2 and 3.5 to 3.8MHz and is designed to work with the AT160 transmitter. It has an additional 10.7MHz output above the transmitter frequency, to give a local oscillator for a superheterodyne receiver.

The v.f.o. is, once again, simple to build, but I felt that the board was slightly more crowded than for the transmitter. But it has all been designed with the constructor in mind, and the instructions if followed, will see you through.

When built, the job of connecting the unit in with other modules is the next thing to do. Fortunately, the instructions provide all the information for connecting the v.f.o. with the other sections.

On The Air

The first problem when we got on the air, was that we didn't have a receiver we had made ourselves, so we used the receiver on the club's h.f. rig.

Being on the air, on h.f. with our club callsign GX3SRE was a thrill for all members. It especially provided experience for all our Novice students, and having helped to build it they actually knew a bit of what was going on.

I must admit that being a B licensee on h.f. was a bit of a shock, but I am going to work hard towards my Morse test now!

Notes From Members

Richard 2E1AAQ: I have not put together a board with resistors and other parts stuck through little holes before. I was worried that I might put the wires through the wrong holes, but it turned out to be easy.

It was easy because the people who made kit up for the 1.8MHz transmitter rig, printed the components as signs on the top of the board.

This was a great help, and I put in all the parts quickly. The next worry was the soldering. The places for the soldering seemed close together and I thought the solder would run all over them.

But it was great fun getting it right with a soldering iron having a sharp point. I only got two wrong joints, our club leader called them 'solder bridges', but we got rid of them.

I didn't test the board as it needed the other part, the one called the 'v.f.o.'. But we all waited eagerly for Ken G3JIX to put on the power to see if any r.f. came out and it did!

Richard 2E1AAQ

Daniel's report: My bit helping with the kits was the base. The kits are boards with companents. Mr Howes gives pictures of how the boards can go in a box, but you make the box yourself.

I was asked to drill holes and bend the metal base. I have not done these things before with a machine, but it was great.

I wonder why in our school, we

don't do any more metal work like that. I learnt a lot.

You must make sure the hole positions get marked out right. Then you have to hold the metal on the drill. If you don't hold it by fixing, it might suddenly turn and slice your fingers, so fix it down to a wood block first!

Then file off all the sharp edges on the holes. Bend up the edges in the proper places, help everyone bolt on the parts and dials and the boards. When it all works, you have a radio!

This one is a transmitter and I really think it is a great kit for Novices (I hope to do the course soon with the club leader G3JIX), and you people out there should build one. If you do, write to us and let us know.

Daniel (Novice student)

Club Conciusions

Keith G7JRZ and Ross G7JUT sum up the club conclusions: Although Ross and myself are class B licensees, and Richard is a B class Novice with the others being Novice students, we can still say



The completed Howes MA4 microphone amplifier kit.

the AT160 with v.f.o. is a very acceptable starter rig.

The rig covers two bands, in which to gain experience on h.f. with the relatively local stations. On the other hand, it would be great to hear of the first transatlantic QSO with an AT160, perhaps by a Novice!

The transmitter puts out a generous 10W p.e.p., or if you prefer QRP, it can be varied down to 500mW. The only drawback is that an antenna for these bands is very long. That might limit the appeal of this kit if you live in a house with a small garden. But a centre loaded whip can give a good account of itself on 1.8MHz, when used in small spaces.

Specifications Very Good

The specifications seem very good, at least to my relatively inexperienced eye. Carrier suppression is 0 to 40dB, therefore you can use a.m. part suppressed carrier, or wholly suppressed carrier, double-sideband transmission

Harmonic suppression of 40dB or better at full-rated power. The power required is 12 to 14V d.c. at 2A, so no expensive power supply is needed.

Operation is simple, as there is only a carrier level control and transmitter power control, apart from the frequency control, on/off, mode and TX/RX switches.

The AT160 provides the basis for a very good station, but I felt that as it produces c.w., a.m., and

"The Howes 1.8 and 3.5MHz transmitter and v.f.o. kits proved to be quite within Novice licence holders' construction ability"

d.s.b., it will be ideal for local nets. With this in mind, I would like to now ask if any similar clubs to ours, would be interested in starting a 1.8MHz a.m. 'Club Net, or maybe a c.w. net? What about a '160 Metre' group in the Novice gang?
73s from The Thanet Electronics

club.

Keith Stallan G7JRZ and Ross Collins G7JUT, on behalf of the Thanet Electronics Club members.

Note: The Thanet Electronics club is based in Margate, Kent. It has been established for over ten years, and is led by Ken Smith G3JIX. At present the club is promoting amateur radio and the Novice licence in Thanet.

Summary

The Howes 1.8 and 3.5MHz v.f.o. and transmitter kits proved to be quite within Novice licence holders' construction ability.

I believe the practical port of the Novice Course has made a very large step forward in reviving amateur radio home equipment building. The young people taking part in the team effort to build the kits enjoyed themselves and learned a great deal.

The testing stage needed some simple equipment, a little help from me and a receiver. But once we started to see indications of the r.f. output, and a dummy load lamp lighting up brightly, that was really all that was required.

The nulling out of the carrier for the d.s.b.s.c. (double-sideband suppressed carrier) mode caused no trouble. On c.w. the note is clear and completely chirpless,

providing a T9 note. Everyone at the Thanet Youth Electronics Club were very impressed with the value of the kits, for both experience and educational purposes.

Top Band CW Net

As Keith has already said, if any other members from similar club reading this article, is interested in a 1.8MHz c.w. net, we would be pleased to hear from them. We would be especially interested especially if they have or intend building the kits reviewed in this article.

Manufacturers Specifications (Typical test results for a correctly constructed unit)

Transmitter output power Carrier suppression (adjustable) Harmonic suppression CW carrier leakage (key up) Frequency control Frequency coverage with external v.f.o. Modulation input for full modulation Power requirements Current consumption

10W p.e.p. (2.5W carrier on a.m.) variable down to less than 500mW. from 0 to 40dB 40dB or better at full rated power -50dB or better Crystal or ext. v.f.o, of -10dBm 1.8-2MHz and 3.5-3.8MHz approx. 500mV p.p. 12-14V (13.8V recommended) 2A (approximate)

We must thank C. M. Howes Communications for the opportunity to build, test and try the kits to make up the AT160. The AT160 costs £39.90 and the VF160 costs £22.80 plus post and packing at £1.20 and they are available direct from the company at Eydon, Daventry Northamptonshire NN11 6PT, tel: (0327) 60178.

C.M.HOWES COMMUNICATIONS



Mail order to:



EYDON, DAVENTRY **NORTHANTS NN11 6PT** Tel: (0327) 60178



NEW HARDWARE PACKAGES

Now your home brew gear can look as good as factory equipment! With our interlinking range of kits it has always been possible to expand one of our simple receivers into a transceiver by adding the relevant transmitting kits. Now we can also offer custom made metal work to give the project a really high standard of finish

Receiver kits start at £15.90 for single band SSB/CW, Transmitters start at £14.80 for single band CW. A transceiver "hardware pack" costs £29.90.

If you are just starting shortwave listening, studying for a Novice Licence, or an experienced operator needing a QRP rig for home or holiday use, we have a good selection of high quality, easy to build kits for you to choose from. The beauty of HOWES KITS is that you can start with a beginner's receiver and upgrade to a transceiver in easy stages. A full range of matching accessories is also available Please send an SAE for further information. We have too many kits to even just list

ANTENNAS AND PRE-AMPS

AA2 ACTIVE ANTENNA for 150kHz to 30MHz

The HOWES AAZ is the active antenna to use for general coverage HF reception. Broad-band performance that does not tail off at the higher frequencies. The neat, compact answer for those with limited space, holiday use, mobile operation etc. Two selectable gain settings, local or coax powering (12 to 14V) IP3 +38dBm. Easy to build and much liked by

customers!

Assembled PCB module:

AA4 ACTIVE ANTENNA FOR SCANNERS

The HOWES AAA gives full coverage from 25 to 1300MHz in a neat compact package. The antenna is only just over 16 inches long, and is designed to be the answer to space/visability problems for home or portable operation. A low noise microwave IC is used as the active element. This "high tech" approach gives good performance with a low parts count, making construction straightforward. Reviewed in the November '90 Short Wave Magazine. Excellent performance in a small space!

AA4 Kit: £19.80 A

Assembled PCB modules:

SPA4 BROADBAND PRE-AMP

The HOWES SPA4 is a low noise IC pre-amp covering 4 to 1300MHz for use with wideband passive antennas (discones etc). If signals tend to be rather week in your area, then the SPA4 could be just what you need!

£14.90

Assembled PCB modules:



The new HOWES DFD4 Digital Frequency Display adds 'Digital Readout' to analogue type receivers and transcievers. If you own an FRG7, FT101, TSS20, etc., then we had you in mind when we designed this kit. You can even add digital readout to a surplus WW2 receiver, or domestic broadcast set.

The OFO4 can accomodate any IF frequency offset, VFOs that tune normally or "backwards" - all with a resolution of 100Hz. Versatile indeed! A small buffer module for easy connection to the radio is included in the kit. Why not give me a ring to discuss its use with your rlg, or send an SAE for more details? DFD4 Kit:

£39.90

Assembled PCB modules:

PLEASE ADD £1.20 P&P to your total kit order (£3.00 for hardware)

HOWES KITS are produced by a professional RF design and manufacturing company. They contain a good quality printed circuit board with screen printed parts locations, full clear instructions and all board mounted components. Sales and technical advice are available by phone during office hours. Please send an SAE for our free catalogue or specific product data sheets. Normally all kits are in stock and delivery is within 7 days

72 & 73 from Dave G4KQH, Technical Manager

ACCEPTOR UNITS (Tunable Pre-Selectors) made by Marconi for Army, tunes 2/29 MHz in 4 bands with direct calibrated scale with 10.1 slow motion drive as two tuned circs per band with high Q coils for 75Ω. Ae circs mounted on 19° panel 7° high 14° deep no power required, these were made for use with the R234 fix to improve Image rejection. Can be used with most Rx with 50/75Ω. Ae circs to improve Image rejection is improve Ae matching. With Circ etc. £32 SCOPES Telequip D.1011 general purpose dual trace 10 Meg lightweight scope, Crt 4x334°. S MmI/V Cm, X5 Mag etc. tested with circs. £165 Advance Dual trace 92200. A 25Meg with storage Modes 10 Mill/V Cm, Delay T.B. CRT 10x6 Cm, tested with book. £195 ALARM UNITS Racal Gaurdall type IR747 L Intra Red intruder detectors for use on 12V DC. Range 15Mts at 90′ to sensor with inst leaflet £16.50 RF AMP part of Army D.11 Tx nom 2/22 Megs as 2x CV2130 valves nom 400 watts CW uses Swt &Var Capacitor plus-roll on-roll of Inductor for tuning mounted on 19° panel as int Fiiament supply rege set HTs with circ. £95 Also available Tx Synth unit with crystals £85 AERIAL SWT with small 24V DC motor at 60 RPM for switching dipoles in freq range 25550 Megs in near case with BNC connec. £11.75 SIG GENS American services type URM-26B small general purpose AM sig gen 4/405 Megs in 6 bands int mod at 400/1000c/s Carr/Mod meter, Var O/P to 100 mV into 50Ω for use on 115V 50Hz 40W tested with book & accs £95 COAX SW manual rotary coax sw1 tope 6 way 50Ω with N type connec 1/4* shaft with Tx interlock micro sw1 x5 £28 AERIAL SW type J part of R1154/5 AC radio inst £18.50 ARMY HX R234 2/27 Megs in 25 bands larger unit in 4ft rack AM/SSB/DSB/ISB/CWFSK further details on request £195.

A. H. SUPPLIES

Unit 12 Bankside Works, Darnall Road, Sheffield S9 5HA Phone: (0742) 444278

25 The Strait

Tel: 520767

Lincoln, LN2 1JF

J. BIRKETT

RADIO COMPONENT SUPPLIERS

AIR SPACED VARIABLE CAPACITORS 10+10+20PF @ £1.50.

100+200PF @ £2.50, 208+176 PF @ £2.50, 200+350 PF @ £2.50.

250+250PF @ £2.50, 250+250+20+20PF @ £2.50, 180+350PF with double geared slow motion drive @ £2.50.

MINIATURE FILM TRIIMMERS 10p1, 20p1, 60p1, 125pf all at 20p each.

CERAMIC TRIMMERS 10p1, 20p1, 60p1 all at 20p each.

HIGH VOLTAGE CERAMIC CAPACITORS Wire ended 1000p1 10Kv.w. @ 60p, 4 for £2.00.

FETS 2N3819 @ 25p, J304 @ 20p, J230 @ 20pm 2N3823 @ 30om 2N3824 @ 30p, 3SK88 @ 60p, 3N201 @ 80p.

POWER TRANSISTORS 2N3055 @ 5 for £2 BDY90 @ 5 for £2.

WIRE ENDED R.F. CHOKES 100mA 800µ @ 45p, 7.5mH @ 75p, 10mH @ 80p.

DUAL TRANSIMITTER RECEIVER 860MHz in Special Alloy Project Box, Size 253x191x65mm with 2NN type sockets, 2x8DNC sockets, 3 pin XLR fixed plug, 8x ceramic 10.7MHz filters, 1-27C256+6, LM340TS, 32 assorted I.C.'s, 2x 6 volt low profile relays, R.F. Section all SMD deves, very interesting unit @ £3.65 (P&P £1.95)

TEST SET For checking relays AT4557 in polished wooden case with hinged lid meter lever switches etc. @ £25 (P&P £6).

SPECIAL TRANSMITTING TYPE POSTAGE STAMP TRIMMERS 250 TO 1000PF @ 65P EACH.

THYRISTOR (S.C.R.) 400 PW 25 AMP@95PEACH, TOS 1 AMP S.C.PS UNTESTED 10 FOR \$1.00.

M LEAD Approx. with 2 hype plugs @ £1.50.

ACCESS AND BARLCAY CARDS ACCEPTED P&P 60punder £5, over FPEE unless otherwise stated.



SOLID BRITISH ENGINEERING British Workmanship

We have recently acquired the licence for the production and marketing of all aluminium products previously manufactured by Western Electronics Ltd.

The principal products are the <u>ALUMAST</u> high strength lightweight aluminium tower, the DX-PENETRATOR series of Tribander beams and vertical antennas e.g.

<u>DX-6V 6 Band Vertical Antenna</u>

<u>E175.00 inc V</u>

Built to the traditional high quality of the existing CAP.CO products, the addition of these items will expand considerably the range of antennas available from a British manufacturer.

BUILO YOUR OWN LOOP - Complete Kits

AMA3 Kit covers 10-20m.. AMA5 Kit covers 30-80m.. .£308,15 + £10,00 p&p .£398.85 + £15.00 p&p Individual parts available.) AMA-3 10-20m

AMA-5 30-80m £463.30 + £20.00 p&p (Only two serials needed for continuous coverage from 3.5 to 30MHz)

COST OF TWO AERIALS COST OF TWO KITS ONLY£716.85 +£30.00 p&p This offer includes control box, clamps and cables

NOW AVAILABLE

Max power: 300 watts PEP SPC-300D 1kW A.T.U..... SPC-3000D 3kWA A.T.U....

Why settle for less - by the best, recognised as the A.T.U.s that really works!

Build your own ATU for CAP-25S CAP-25T £75.55 .£20.60 £25.18 Roller Coaster

NEW PRODUCT
CAP.CO All Band HF Variable Frequency Antenna Modern interpretation of Joystick Antenna redesigned using up to date materials. When used in conjunction with a good A.T.U. e.g. SPC-30000, power output of 1Kw can be achieved. Covers all bands 1.8 to 20MHz. Ideal Christman.

For more information on any of our products including high powe ATUs, Loop Antennas for commercial use, send an SAE to:

CAP.CO ELECTRONICS LTD, Unit 28, Penley Ind. Est., Penley, Wrexham, Clwyd LL13 OLQ.

Tel: (0948) 74717 Fax: (0948) 74728

NEW! 40M QRP TX/RX KIT

COMPLETE TO THE LAST NUT!



- * 2W CW OUTPUT
- * 7.0-7.1 MHz
- * STABLE VFO
- * SIDETONE
- * RIT
- * AUDIO FILTER
- * CASE AND ALL HARDWARE INCLUDED *

DTR7 - KIT £87.50 READY BUILT £140.00

Send SAE for Brochure or call Alan, G4DVW on 0602 382509



AKE ELECTRONICS

7 MIDDLETON CLOSE, NUTHALL, NOTTINGHAM NG16 1BX (Callers by appointment only)



SPECIAL NOTICE TO READERS

Although the proprietors and staff of Practical Wireless take reasonable precautions to protect the interests of readers by ensuring as far as practicable that advertisements in Practical Wireless are bona fide, the magazine and its Publishers cannot give any undertakings in respect of claims made by advertisers, whether these advertisements are printed as part of the magazine, or are in the form of inserts. While the Publishers will give whatever assistance they can to readers having complaints, under no circumstances will the magazine accept liability for non-receipt of goods ordered, or for the late delivery, or for faults in manufacture. Legal remedies are available in respect of some of these circumstances, and readers who have complaints should address

them to the advertiser or should consult a local Tradings Standards Office, or a Citizen's Advice Bureau, or their own solicitor.



DATONG West Park Leeds LS16 6QE ELECTRONICS LIMITED Tel: 0532 744822

Clayton Wood Close West Park Fax: 0532 742872

For products you can rely upon to give amazing results

For information on Active Antennas, RF Amplifiers, Converters. Audio Filters. the Morse Tutor and Speech **Processors** send or telephone for a free catalogue and selective data sheets as required.

All our products are designed and made in Britain. Orders can be despatched

within 48 hours subject to availability.





COMMUNICATION CENTRE OF THE NORTH

The largest range of communications equipment available in the North. Full range of receivers, transceivers, antennas, power supplies, meters. Ali tubing - wall brackets - rotators - insulators.

FULL KENWOOD RANGE IN STOCK.

| I OLL KLINE | .000 | MAILUE III OI OOI | |
|------------------------------|---------|------------------------------|-----------------|
| BUTTERNUT | | SCANNING RECEIVER RANGE | |
| HF2V 40-80M vertical | £143.77 | AR300 Base Station | £781.63 |
| 20MRK 20M add on kit | £34.25 | AR2002 Base Station | |
| HF6VX 6 band vertical | £182.97 | AR950 Base Station | £254.31 |
| TBR160S 160M add on kit | £55.16 | AOR 2000 Hand Held | £259.00 |
| HF5B Triband Mini Beam | £240.11 | AOR 2500 Base Receiver | |
| NEW R5 5 Band Vertical | £268.72 | AOR 2800 Base Receiver | |
| CUSHCRAFT | | VT125 Airband Receiver | |
| A3 3 element Triband | £731 96 | RS37S Airband Hand Held | |
| A4 4 element Triband | | ICOM R7000 Base Station | |
| 10-3CD 3 element 10m | | R535 Airband Base Station | |
| 15-3CD 3 element 15m | | WIN 108 Hand-Held Airband | £178.81 |
| 20-3C2 3 element 20m | | SWR/POWER METERS | |
| AP8 8 band 25ft vertical | | SX200 1.8-200MHz | |
| AV5 5 band 25ft vertical | | SX400 140-525MHz | |
| R5 5 Band vertical Antenna | | W510 1.6-30MHz | |
| 15 element 2 Boomer | | DIAWA CN410M 35-150MHz | |
| ANTENNA TUNERS | | DIAWA CN460M 140-450MHz | |
| Kenwood AT230 | 6213.20 | NS660P 1.8-150MHz + PEP | £1 17.50 |
| MFJ0 Random Wire Tuner | | DUMMY LOADS | |
| MFJ945C 300 watt Versatuner | | MFT300 Watt D. load | |
| | | TenTec 300 Watt Dummy Load | £33.72 |
| MFJ948 Mkil 300 watt Tuner | | L20 20 Watt Dummy Load | £22.48 |
| MFJ986 Roller Inductor Tuner | | MFJ1701 6 Way Antenna Switch | |
| MFJ989B 3kW ATU | | MFT202B Antenna Noise Bridge | £69.37 |
| MFJ 949C 30V watt tuner | £172.00 | | |
| | | | |

A FULL RANGE OF RECEIVERS FOR AIR-BAND - MARINE - SHORT WAVE - AVAILABLE

G5RV full size £18.91 half size £16.35. Full range of Antenna - NEW HIGH POWER G5RV ANTENNA £28.61 G5RV 160-10M Antenna £28.50 Accessories plus full range or VHF - UHF - HF mobile antennas.

Full range of RSGB and ARBI pulications in stock Part Exchanges welcome. Sencond hand lists daily Send S.A.E. for details of any equipment. HP terms Access/Barclaycard facilities Open 6 days a week, 24 Hour Mail Order Service ods normally despatched by return of post. POSTAGE-CARRIAGE EXTRA AT COST.

| ARD PRODUCTS NOW II | N STOCK |
|----------------------------|---------|
| D13ON Wideband Discone Ant | tenna |
| 25-1300MHz | £81.72 |
| 6 Metre 3 El Beam | £26.56 |
| 50M Copper Antenna Wire | £7.10 |
| HS50B 1-1 1kW Balun | £25.12 |
| BENCHER KEYING PADDLES. | |

Phone 0942-676790.

STEPHENS JAMES LTD.

47 WARRINGTON ROAD, LEIGH, LANCS. WN7 3EA

TX-3 RTTY CW ASCII TRANSCEIVE

High performance, low cost. Unbeatable features. BBC, CBM64 tape £25, disc £27. SPECTRUM tape £40, +3 disc £42 inc adapter board. VIC20 RTTY CW program tape £20. All need our TIF1 interface or a terminal unit.

GX-2 FAX SSTV TRANSCFIVE

All modes of FAX and colour/mono SSTV, Review in July 91 Rad Com. BBC only. Complete system only £99 or £119 with FAX direct printing option.

RX-8 MULTIMODE RECEIVE SYSTEM

Fax to screen and printer, colour SSTV, HF and VHF PACKET, RTTY, AMTOR, CW, ASCII, UoSAT. Every feature. Full disc, printer support. Review in July 91 Rad Com. BBC only. Complete system only £259. DISCOUNT for RX-4 users.

RX-4 RTTY CW SSTV AMTOR RECEIVE

Still a best-seller. BBC, CBM64 tape £25, disc £27. VIC20 tape £25. SPECTRUM tape £40, +3 disc £42 inc adapter board. All need our TIFI interface. SPECTRUM software-only version £25.

TIF1 INTERFACE for best HF & VHF performance with our software. Kit £30, ready-made & boxed £40. Only with TX-3 or RX-4 software.

APT-1 WEATHER SATELLITE MODULE

Converts satellite signal for display on any FAX system, £59, For use with RX-8, all connections included and price only £39 if ordered at same time as RX-8.

FAX AND WEATHER SATELLITES

Full resolution charts and greyscale pictures from any SPECTRUM computer to a dot matrix printer. FAX £80 or WX SATS £99, both £139.

Also MORSE TUTOR 68 LOGBOOK 68 BAE MATHS 68 for BBC, CBM64, VIC20. SPECTRUM, BBC LOCATOR with UK, Europe, World maps £10. All available on disc £2 extra. Full info available on everything. Please ask. PRICES INCLUDE VAT AND P&P BY RETURN



technical software (P.W.)



Fron, Upper Llandwrog, Caernarfon LL54 7RF Tel: (0286) 881886.

SUREDATA

AMSTRAD REPAIR AND SECOND USER SALES

Christmas is almost here and this year we've tried our best to give you value for your hard earned pennies

To start with we have new PC1640 DD with ECD monitors at £449, PC2086/30 systems mono vga £515, colour vga £615, PC2286/40 systems mono vga £615, colour vga £715, all with 12 month warranty, VAT and carriage included. The Second User dept has PCWs and PCs starting from £200 plus new and second user drives and hard cards, so phone to see what's on offer. The repair dept. is always glad to diagnose faults over the phone and give you an estimate of cost (but not on Christmas day).

A Merry Christmas to you all.

73 John G3TLU

SUREDATA

DEPT PW, UNIT 5, STANLEY HOUSE, STANLEY ÁVENUE, WEMBLEY, TELEPHONE & FAX: 081-902 5218 MDDX HAD 4JB (opposite Dorothy Avenue)

Second User HOTLINE: 0831 616519 (After hours)

Having difficulties with THE RAE?

PWT Electronics have produced a 3 hour video on "RAE Maths ONLY" to help with the RAE Exam. ALSO: RAE COURSE on video. Contains nearly all you need to know for the Radio Amateurs Examination.

Both videos £25.00 each incl. p&p. VHS only.

PWT Electronics, 21 Elmbank, Buckfastleigh, Devon TQ110DN Telephone: (0364) 43433

READERS

Please mention Practical Wireless when replying to advertisements.

Phone for a most courteous quotation **VALVES** 081-743 0899 & TRANSISTORS

We are one of the largest stockists of

COLOMOR (ELECTRONICS) LTD

valves etc. in the UK.

170 Goldhawk Road, London W12 8HJ Tel: 081-743 0899 Fax: 081-749 3934

COMMODORE 64 PACKET

PACKET ON THE COMMODORE, WITHOUT A TNC!

Yes, it's true, you can run packet on a Commodore 64 without the need for a costly TNC. We offer a dedicated packet modem, together with a free copy of an excellent public domain programon disc or tape, please state. This really is the inexpensive way to get on the air with Packet Radio.

MODEM with FREE SOFTWARE ONLY £50.00

Send large SAE (33p stamp) for details of all our products.

VISA

Unit 45, Meadowmill Estate, Dixon Street, Kidderminster DY10 1HH Tel: (0562)753893



Reflections

Ron Ham chats about typewriters this month, and then leads on to discuss the descendants - the word processor and computer!

Joan and I have worked as free-lance journalists for many years. Throughout that time, we have tried to make life easy for all concerned by having good quality 'print bashers'. They area vital tool that commits our work to paper, in whatever way that our respective editors and paymasters require.

Sturdy Typewriter

Nearly 40 years ago we jointly used a sturdy, mid-1930s Underwood typewriter. This sufficed for some time until the 1960s, when a Smiths portable joined the team. The 'expert' advice that such a machine would not last, turned out to be utter rot because this relatively light-weight machine proved very reliable. As a result the Underwood was pensioned off, and

another light-weight, a Brother portable, began work in our office at home. This, like the Smiths, did a super job and really worked beyond the call of duty.

As time went by the portables were replaced by a couple of Olympia business machines. These machines were followed by a pair of Smiths Corona electrics which took us into the 'computer' era. We kept to the same tools so that we could ease each others workload, and there was always a spare machine in the event of a breakdown. It is unwise for a journalist to rely on a single typewriter because editors have deadline dates for copy which must be met, and if the 'gremlins' do get in to the works it will of course be at that important time. Having said that, after the 1987 hurricane we had no electricity for 12

days. I had to move my Amstrad PCW to a friends house, where the supply had been restored, to complete my work for the PW deadline.

Computers

The first computer I purchased, some 15 years ago, was a beautifully made Sharp MZ80. This was an all-in-one package with its mono-monitor and tape deck fixed to the top of the keyboard. I learnt the fundamentals of computing on that Sharp and a bit more on an Oric.

However, following a request to include slow-scan television in my writings for PW, Ichanged to a Sinclair 48k Spectrum which proved ideal for the job. The 'twittering' tones of the SSTV signal were taken from the audio output of a Kenwood communica-

tions receiver and fed, via a screened lead, to a jack socket on the rear of the Spectrum. The software was loaded from a tape recorder, and the pictures were seen on the computer's monitor, a JVC TV receiver and an Alphacom 32 printer was used for hard copy, an example of which is shown in Fig. 1. This was received by John Scott (Glasgow) at around 14.230MHz, who had a similar system.

I also reduced the computer radio interference to a tolerable level by keeping it well away from the receiver, and screening the long wire antenna between its point of entry at the window and the socket on the set. No doubt I could have done more but this was enough for my particular needs. The electric typewriters finally gave way in the 1980s to word processing on Tatung Einstein computers, and although I used mine mainly for *PW* work, Joan wrote the whole of her third book, on Storrington, on hers.

Compatibility between our computers is just as essential as it was with the typewriters, but now we could have the best of both worlds. Joan had an Amstrad DMP2000 (dot matrix) printer connected to her Einstein and Ihad a Silver Reed (daisy wheel) with mine. By now 'PW Publishing' were taking work on disk and in order to be compatible with them, we changed to the Amstrad 8000 series computers and installed a couple of PCWs.

Using word processors meant no more running eraser ribbons or dipping into the Tipp-Ex, to correct typing or spelling errors (not that we made any. hi) or bashing out an extra sheet of A4 when a late, but important letter, arrived from a reader. This could all be done on screen with LocoScript software, saved to 3in disk and posted to PW on that media. To satisfy our requirements for larger storage, I fitted additional memory chips and an external 3.5in drive, centre right in Fig. 2, to each machine thus giving us an extra 720kb of disc storage space and the ability to use much cheaper discs. In June 1989, I added an Amstrad PC2086 with double 3.5in drives, high resolution colour monitor and mouse to my office. This enabled me to make sketches and illustrations for my articles with 'Windows'



Fig. 1: SSTV print-out by John Scott (Glasgow).




Fig. 2: PCW showing external 3.5 disc drive.




Fig. 3: Sunspots on September 25th.




Fig. 4: Sunspots on October 7th.

software and the ability to run more astronomical programs.

Recently we finally ended the PCW era by moving the 2086 to Joan's department and installing an Amstrad PC2286, with a 40MB hard disc, in mine. Then came a problem (just one, hi), most of Joan's research work and some of mine was stored on about 50 PCW formatted discs, most of which would have to be transferred to MS-DOS to run on the PCs. Fortunately the extra drives on the PCWs were 3.5in, the same as the new PCs, which meant we could use the 'pcw-2in1, Version 2' program, supplied by Moonstone Computing, Unit 14, Strathclyde Business Centre, Clyde Street, Clydebank G81 1PF, at £29.95 inc. VAT & postage in the UK.

Disk Conversion

I found that the '2in1' program is very user friendly, especially as all the instructions are on screen and you can watch the work taking place. The procedure is to load CP/M into the PCW, and at the 'A' prompt, insert the program disk into drive 'A' and type '2in1'.

When loaded the screen is divided into four squares. The top left is highlighted with the instructions, lower left, Drive M, is a RAM disk and the upper and lower right represents the PCW's 'A' and 'B' drives respectively. These panels are selected by the TAB key and the files by the cursor keys. Briefly, the 3in disk with my work was placed in drive 'A' and by pressing 'L' the disk was logged in and my four LocoScript files were shown in the square. These were then tagged by the '+' key and transferred to drive 'M' by typing 'C' (Copy Tagged Files). I then instructed the program to 'Format' drive 'B' and it replied with a menu from which I selected MS/PC-DOS 720K. After this I tagged the files in drive 'M' and asked the program to 'C'opy them to the new format on drive 'B'.

All of our files that I converted by this method worked inside LocoScript version 1.5 on our PCs. I have also used '2in1' for sorting files on our 3in discs. It is worth a phone call to 041-941 3120, or letter, to Moonstone to see if this program will meet your particular needs.

Astronomy Yearbook

The 1992 Yearbook of Astronomy, edited by Patrick Moore (Selsey), is currently available in hardback (ISBN 0-283-06094-8) at £12.99 and in paperback (ISBN 0-283-06095-6) at £9.99. The book contains star charts 1992, as seen from both hemispheres, in addition to details about eclipses, comets, meteor-showers, phases of the moon and position of the planets. Those of you who are active in the fields of both radio and astronomy should find this work a super refer-



Fig. 5: Storm clouds over Sussex.



Fig. 6: Storm clouds over Kent.

ence book throughout the coming year.

At least a dozen various types of

At least a dozen various types of astronomical programs for the PCs are listed by 'The Public Domain And Shareware Library' (PDSL), Winscombe House, Beacon Rd, Crowborough, Sussex TN6 IUL. A call to Rod Smith on (0892) 663298 will give you the latest gen. I have their excellent program 'The Night Sky' which I hope to review fully in the future. What I have seen so far is fascinating, especially the way it produces star maps for almost anywhere on earth. It also prints the names of some stars on screen, plots the constellations and gives information about the sun, moon and the planets.

Solar Reports

Patrick Moore starts off the solar reports and kindly provided the drawings of the large sunspot group that he observed, by the projection method, at 1900 on September 25, Fig. 3 and the 'spotty' state of the sun's disc at 1510 on October 7, Fig. 4. Cmdr Henry Hatfield (Sevenoaks), using spectrohelioscope, located two sunspot groups, 17 filaments, four quiescent prominences (qp), a large 'hedgerow' qp on the SE-limb and a medium pillar prominence on the Eastlimb of the sun at 1145 on September 17 and 14 filaments and eight small gps at 1317 on the 22nd. He also recorded individual bursts of solar radio noise, at 136MHz, on the 16th and 25th. Ted Waring (Bristol) counted 15 sunspots on the 19th and in Glasgow, Ron Livesey using a 2in refractor and a 38mm projection screen, located five active areas on the sun's disc on the 12th and four on the 25th and 26th. Clive Brook (Plymouth) using a 60mm refractor and projection screen, observed three sunspot groups on days 17, 18, 20 and 22 and four on the 21st and 25th.

Lightning Response

Your response to my raising the issue of thunder and lightning in this column, prompted me to include the 'stormy' photographs that I took from home, Fig. 5, on June 13 and from Sissinghurst Castle in Kent, Fig. 6, on the 14th. Anything is possible with clouds like that. However, your letters have also mentioned 'ball-lightning' and 'Saint Elmo's Fire', so I looked these up, especially after reading the following note from John Woodcock (Basingstoke);

"A few years ago a friend told me of a daylight thunder-storm he had been watching in the village where he lived. He saw a yellow/orange ball of light drifting along the tops of an avenue of trees about 100 yards away, when it exploded with a bang 'like an airburst shell in WWI' to quote his words."

John wonders if that was balllightning and he also told me that his aunts, like mine, would shut the windows and cover the mirror during a thunder-storm. One of my weather books says of ball-lightning, "A number have been observed to drift through the air and vanish harmlessly, but at other times they will enter buildings, even penetrating window panes and then explode."

A science book refers to St. Elmo's Fire as, "A discharge of electricity which takes place particularly from objects which project into the atmosphere, such as the propellers and wings of aircraft, or the masts of ships." An engineer once told me that he was sure he had seen it, during a storm after heavy rain, looking like a blue glow around a tall radio mast. No doubt I will have more on this subject in future issues.

Tropospheric Openings

During the tropospheric openings effecting Band II on September 18 and October 6, Simon Hamer (New Radnor) received programmes from Germany and Scandinavia and Michael Larsson (Cheadle) received French and German stations respectively.

The HF Bands

I received a report, via my editor, from Alan Clayton (Nottingham) who uses an Icom 735 and a long-wire antenna. In addition to logging the 28MHz beacons LA5TEN and Z21ANB on September 9, he also noted "plenty" of QSOs to Canada and the USA and, at 2200, on 14.200MHz he heard a contact between 'G4' and 'VP'. I could not reply to your card Alan because you did not give your address.

Reflections



Castle Electronics

Tel: 0384 298616 Fax: 0384 270224

PROBLEMS WITH YOUR RIG?

We are the major servicing/repair centre for all amateur, PMR and commercial radio equipment ...

KENWOOD YAESU





and all other major manufacturers

★ Suppliers of all these makes and offering a full service and spares back-up

★ Supply and installation of all PMR and commercial radio systems

★ Guaranteed 7 day turnaround (subject to spares availability)

★ Collection and delivery service available if required

★ Trade service enquiries welcome (special rates)

Castle Electronics are part of West Midlands Electronic & Communication Services Limited who are licensed credit brokers

UNIT 3, "BAIRD HOUSE", DUDLEY INNOVATION CENTRE PENSNETT TRADING ESTATE, KINGSWINFORD **WEST MIDLANDS D76 8XZ**



TENNAMAST for TILTOVERS



Our wind up, tiltover Tennamasts are now better than ever. We continue to expand the range, and now galvanise all our masts to BS729. They are safe and easy to use, slim, elegant and economically priced.

BEAM KITS. Homebrew your own GM4UTP 5 Band Quad or VK2ABQ Beam with our low cost kits. We can supply Head Units separately to suit 2-3".

THE HUSTLER. The ultimate mobile now available.

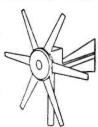
> Call 05055 3824 (24 hours) for Brochure and Info plus friendly technical advice

TENNAMAST SCOTLAND

81 Mains Road, Beith, Ayrshire KA15 2HT

RUTLAND WINDCHARGERS

- * Free power from the wind
- ★ Independent battery charging systems
- ★ Charging commences at 4mph (2m/s)
- ★ Charges 6 Amps at 22mph (10m/s)
- Ideal for remote telecoms, automatic feeders and lighting barns, sheds, etc. For free brochure contact:



Marlec Eng Co Ltd, Unit K, Cavendish Ctyd Sallow Road, Corby, Northants NN17 1DZ Tel: 0536 201588 Fax: 0536 400211

QSL. **QUARZ CRYSTALS**

QuartSLab MARKETING LTD

P.O. Box 19 Erith Kent DA8 1LM Telephone: 0322 330830 Fax: 0322 334904 Telex: 8813271 GECOMS-G (Attention QUARTSLAB) An SAE with all enquiries please

STOCK CRYSTALS

CRYSTALS FOR 2 METRES
HC25 £3.00 FOR ONE CRYSTALOR £2.75 EACH FOR TWO

HLZS 33.00 FOR ONE CRYSTALS 2.75 EACH FOR TWO TX CRYSTALS 8 X CRYSTALS 112MHz 30 & 40pF 44MHz Series Res 147MHz 30pF 80-15 Scanner Crystals SR0 Crystals 6.00 HCS 23.30 FOR ONE CRYSTAL or 13.00 FOR 2 OR MORE

HIGH SEAST PLAN UNDER CHYSTALL OF ISJUD FOR 2 OH MONE
TX CRYSTALS BX CRYSTALS
AMHT2 30pF 44MHt Series res A 00-R7, \$20-23
4MHT2 80pF 228 IN H 062/U at \$2.50 each or £7.00 per pair
TX 8 78250 RX 29 7800
70CM CRYSTALS 7.00 pair or £3.60 each
For Pye PPZ 8 PF70 series and FDX MULT1 U11 SU20 RB0 RB1
RB2 RB3 RB4 RB5 RB6 RB7 RB8 RB9 RB10 RB11 RB13 RB14 RB15
Also for MULT1 U11 ONLY SU16 SU18

CONVERTER CRYSTALS IN HC18/U AT £3.70 each 22.000, 38.666, 42.000, 96.000, 116.000 22.000, 36.000, 42.000, 96.000, 116.000
FREQUENCY STANDAROS £3.70 each
HC6/U 1000kHz 10.00MHz
HC18/U 7.00MHz 10.00MHz 10.70MHz 48.00MHz 100.00MHz

HCTSU / JOURNEY 10.00MHZ 10.70MHZ 40.00MHZ 10.00MHZ TOU.00MHZ TOU.00MHZ TOU.00MHZ TOU.00MHZ TOU.00MHZ TOU.00MHZ 17.168MHz (for 1750 HZ Tone), 10.245 (for 10.7 LF.) 3.2768 4.000 5.0688 10.245MHz 15.00000 YAESU CRYSTALS FOR FT101's etc 55.00 each Many available ex stock (A list is available on request-please send S.A.E.) Full list available on request, please send S.A.E. PRICES INCLUDE P&P and VAT

MADE TO ORDER CRYSTALS

OVERTONES
67.00
67.00
67.00
67.00
67.00
67.00
67.00
67.00
67.00
67.00
67.00
67.00
67.00
67.00
67.00
67.00
67.00
67.00
67.00
67.00
67.00
67.00
67.00
67.00
67.00
67.00
67.00
67.00
67.00
67.00
67.00
67.00
67.00
67.00
67.00
67.00
67.00
67.00
67.00
67.00
67.00
67.00
67.00
67.00
67.00
67.00
67.00
67.00
67.00
67.00
67.00
67.00
67.00
67.00
67.00
67.00
67.00
67.00
67.00
67.00
67.00
67.00
67.00
67.00
67.00
67.00
67.00
67.00
67.00
67.00
67.00
67.00
67.00
67.00
67.00
67.00
67.00
67.00
67.00
67.00
67.00
67.00
67.00
67.00
67.00
67.00
67.00
67.00
67.00
67.00
67.00
67.00
67.00
67.00
67.00
67.00
67.00
67.00
67.00
67.00
67.00
67.00
67.00
67.00
67.00
67.00
67.00
67.00
67.00
67.00
67.00
67.00
67.00
67.00
67.00
67.00
67.00
67.00
67.00
67.00
67.00
67.00
67.00
67.00
67.00
67.00
67.00
67.00
67.00
67.00
67.00
67.00
67.00
67.00
67.00
67.00
67.00
67.00
67.00
67.00
67.00
67.00
67.00
67.00
67.00
67.00
67.00
67.00
67.00
67.00
67.00
67.00
67.00
67.00
67.00
67.00
67.00
67.00
67.00
67.00
67.00
67.00
67.00
67.00
67.00
67.00
67.00
67.00
67.00
67.00
67.00
67.00
67.00
67.00
67.00
67.00
67.00
67.00
67.00
67.00
67.00
67.00
67.00
67.00
67.00
67.00
67.00
67.00
67.00
67.00
67.00
67.00
67.00
67.00
67.00
67.00
67.00
67.00
67.00
67.00
67.00
67.00
67.00
67.00
67.00
67.00
67.00
67.00
67.00
67.00
67.00
67.00
67.00
67.00
67.00
67.00
67.00
67.00
67.00
67.00
67.00
67.00
67.00
67.00
67.00
67.00
67.00
67.00
67.00
67.00
67.00
67.00
67.00
67.00
67.00
67.00
67.00
67.00
67.00
67.00
67.00
67.00
67.00
67.00
67.00
67.00
67.00
67.00
67.00
67.00
67.00
67.00
67.00
67.00
67.00
67.00
67.00
67.00
67.00
67.00
67.00
67.00
67.00
67.00
67.00
67.00
67.00
67.00
67.00
67.00
67.00
67.00
67.00
67.00
67.00
67.00
67.00
67.00
67.00
67.00
67.00
67.00
67.00
67.00
67.00
67.00
67.00
67.00
67.00
67.00
67.00
67.00
67.00
67.00
67.00
67.00
67.00
67.00
67.00
67.00
67.00
67.00
67.00
67.00
67.00
67.00
67.00
67.00
67.00
67.00
67.00
67.00
67.00
67.00
67.00
67.00
67.00
67.00
67.00
67.00
67.00
67.00
67.00
67.00
67.00
67.00
67.00
67.00
67.00
67.00
67.00
67.00
67.00
67.00
67.00
67.00
67.00
67.00
67.00
67 **OELIVERY: Approx. 2 weeks**

Unless otherwise requested fundamentals will be supplied for 30 pf load capacities and overtones for series resonate operation. HOLDERS - supplied for crystals above 2MHz

> HC6/U & HC33/U 1.5-175MHz HC18/U & HC25/U 2-175MHz HC45 Add £3.75

DISCOUNTS: Price on application for 10+ units to same frequency spec, or bulk purchases of mixed frequencies

COMMERCIAL CRYSTALS: Available on fast delivery and at competitive prices. Add 50% to the cost of made-to-order crystals for 5-day service CRYSTALS SOCKETS HC25 £0.35 each MINIMUM DRDER CHARGE FOR SOCKETS £1.50 unless ordered with crystals.

TERMS: Cash with order post inc. to UK & Northern Ireland. Cheques & PO's to QSL LTD.

SANGEAN ATS 803A

(Direct Key-in World Receiver with **Quartz Alarm Clock Timer)**

SPECIFICATIONS & FEATURES

★ 150-29.999 continuous tuning with no gaps. Phase locked loop-double conversion Superheterodyne ★ Full Shormwave/AM/SSB 150-29999kHz No Gaps! + FN 87.5 - 108 Mono/Stereo ★ Five Tuning Functions: Direct Press Button Frequency Input Auto Scanning, Manual Scanning Memory Recall and Manual Tuing Knob ★ Built-in Clock and Alarm. Radio turns on automatically at preset time and frequency. ★ Large digital frequency display. ★ Fourneen Memories - Nine memory channels for your favourite station frequencies. Last setting of mode and waveband stored in 5 memories. ★ Direct Press-button Access to fall to press-button Access to fall to press-button Access to fall to



press-button Access to all 12 Shortwave broadcast bands, * Two-power sources-battery or AC mains adaptor. * General coverage of all a.m. bands in LW/MW/SW (Dedicated Broadcast Band Coverage on all versions) Plus of course the f.m. band for onality sound broadcasts. all versions private the interest of the state of the band for quality sound broadcasts in headphone stereo. * SLEEP Function turns the radio on or off after an adjustable time of 10-90 minutes. * Separate BASS and TREBLE controls for maximum listening pleasure. * External annually in prevent overloading when

Istening pleasure. * External antenna jack for better reception. * Adjustable r.f. GAIN control to prevent overloading when listening close to other strong stations or if there is interferenc. * New improved wide/narrow filter (6/2.7kHz) * b.f.o. control (Beat Frequency Oscillator) enables reception of \$SB/USB/LSB (single side band) and c.w. (Morse Code) transmissions. * Illuminated display to facilitate flaght-time use. * Designed for both portable and Desk Top use. * Five dot LED Signal Strength Indicator

DIMENSIONS: 29.2cm x 16.0cm (11.5in x 6.3in x 2.36in)
OUTPUT: 1200mW (10% THD) WEIGHT: 1.7kg (3.75ibs) Without batteries. Wide/Narrow

£109.95 + £5 check, test and P&P.

S.R.P. TRADING



Manufacturers and distributors of communications equipment Unit 20, Nash Works, Forge Lane, Belbroughton,

Nr Stourbridge, Worcestershire.

Telephone: (0562) 730672 Fax: (0562) 731002

SHOW ROOM OPENING TIMES:

Mon - Fri: 9.00 - 5.30pm Sat: 9.00 - 1.00pm Callers welcome.

NTERPRISE APPLICATIONS WA2 8QP

5 Clarendon Court Winwick Quay Warrington Tel: (0925) 573118

MK.II MICROREADER



The easiest way to receive CW & RTTY without all the fuss of computers. July july into your speaker socket and switch on The inicroreader automatically decode, both amateur and commercial statums displaying the received text on

its own LCD screen. The Microreader also incorporates a MORSE TUTOR facility that allows you to check both your receiving and sending performance.

BP34 AUDIO FILTER

Someone once said that this filter is too good for amateur radio use. We, along with hundreds of BP34 users would disagree. The BP34 combines ease of use with a degree of performance not found in any other filter. Exceptionally sharp cut off and guaranteed 80dB stopband attenuation make this filter a must for the more serious user.

RS232 DISPLAY

Don't tie up your computer while monitoring. This new unit will display, store and print messages sent via the RS232 output from the MICROREADER or PACKET TNC. Text is stored in memory and at the same time displayed on the large 160 character backlit screen. A unique scrolling facility allows you at any time to scroll back and forth through over fifty screens of text messages while still receiving data. The display incorporates a PARALLEL PORT that allows printing of all or selected sections of text at the touch of a button. £185.00



BP12 DATA FILTER

A compact low power filter specifical designed for data applications such as CW, RTT & H. FACKET. Both audio and TTL tone data outputs are provided. Ideal for use with computers. £44.00

All products are guaranteed for two years and all prices include VAT and postage and packing.



0692-650077 EASTERN COMMUNICATIONS





AOR AR2800 Base/mobile scanning receiver featuring coverage from shortwave to microwaves 500kHz-600MHz & 800MHz-1300MHz. All mode AM, FM-N, FM-W, and builf-in BFO for USB, LSB, CW. 1000 memories and 10 search banks. Operates from 13.8V DC. Supplied with AC adaptor, DC lead, mobile mount and telescopic aerial.



AOR AR3000, Unique top of the range wide band scanning receiver. All mode AM, FM-N, FM-W, USB, LSB, CW. Frequency coverage is 100kHz-2036MHz with no gaps. Supplied with telescopic aerial, 13.8V DC lead, and AC power supply.



AOR AR2000. Hand-held wide band scanning receiver. Improved specification. Continuous coverage 500kHz-1300MHz. AM, FM-N, & FM-W modes: 1000 memories and 10 search banks. Supplied with Internal nicads, or can be powered by dry cells. Power and charge from a cigar lighter socket with lead supplied. AC charger and case in-cluded. £259

For the largest selection of aerials, receivers and accessories, visit the UK's largest amateur radio showroom. We also ofter a 'next day' mail order service.

WE PAY TOP PRICES FOR G000 QUALITY USED EQUIPMENT.



YAESU ICOM

EVERYTHING FOR THE RADIO AMATEUR, + FAX, PHONES, COMPUTERS, ANSWERING MACHINES & CAR PHONES RETAIL SHOWROOMS OPEN TUESDAY - FRIDAY 9.00 - 5.30 - SATURDAY 9.00 - 4.00

ham

KENWOOD **ALINCO**



G6XBH G1RAS **G8UUS**

VISIT YOUR LOCAL EMPORIUM

Large selection of New/Used Equipment on Show

AGENTS FOR:
YAESU • AZDEN • ICOM • KENWOOD • ALINCO ACCESSORIES

Welz Range, Adonis, Mics, Mutek Pre-Amps Barenco Mast Supports, DRAE Products, BNOS Linears & PSU's * ERA Microreader & BPS4 Filter, SEM Products *

* Full range of Scanning Receivers * AERIALS, Tonna, Full Range of Mobile Ants, Jaybeam BRING YOUR S/H EQUIPMENT IN FOR SALE

JUST GIVE US A RING

Radio Amateur Supplies

3 Farndon Green, Wollaton Park, Nottingham NG8 1DU Ring Rd., between A52 (Derby Road) & A609 (likeston Road) Monday: CLOSED Tuesday-Saturday 10.00 am to 5.00 pm

Tel: 0602 280267

THE VINTAGE WIRELESS BOOK LISTING

Published regularly containing 100s of out of print, old and collectable wireless and TV books magazines etc. Send fout first class stamps for next copy of £2.50 for next four issues.

SCOOP PURCHASES

EARLY WIRELESS By Anthony Constable. This excellent book retraces the paths of history which culminated in the final appearance of the wireless set. Many early sets are illustrated. Much information for the the wireless historian. 167 illustration and laminiated boards. Brand new. £8.50 +

CLANDESTINE WARFARE By James Ladd and Keith Melton This informative book studies, weapons and equipment employed by SOE and OSS in WW2. Including a chapter on radio communications equipment with photos of tranceivers etc., and a chapter on collecting military and industrial intelligence, selection, training and sabotage. Large format. Brand new. Published £14.95. OUR PRICE £9.95 + £1.50 p&p.

OUR PRICE 1935 + \$1.50 pap.

SECRET WARFARE THE BATTLE OF CODES AND CIPHERS By Bruce Norman. A detailed outstanding work with emphasis on the development of modern intelligence and the use of codes and ciphers. Throws light on top secret strategies of code breaking including WW2 stratagies includes a history of codes Clear and concise analysis. Extensive use of diagrams one of the few books on cryptography previously unpublished material. Brand new, £4.95 including post.

VINTAGE VALVES A listing of new and unused valves of all types 1925 to 1975. SAE for list with your requirements. WANTED: PRE 1975 wireless books, magazines, catalogues any printed material relating to wireless.



CHEVET BOOKS,



Dept PW, 157 Dickson Road, Blackpool FY1 2EU Tel: (0253) 751858.

Getting Started - The Practical Way

"...... their trackless way, I shall arrive! What time? What circuit first? I ask not." Robert Browning. Paracelsus Part 1.

My enthusiasm for quotations has earned me a welldeserved reputation, but my offering this time is rather stretching a quote out of context, but it seemed too good not to use! Browning goes on to say "He guides me and the bird, in His good way."

Whenever we look at a built-up electronic circuit these days, we expect to see a printed circuit board (p.c.b). This type of construction is virtually standard nowadays.

You must already know the p.c.b. technique. They are made on insulated boards, the best being made of a glass fibre composition, with the components mounted on the top, with their leads going through holes.

On the underside of the board is an arrangement of copper tracks. The tracks provide the interconnections between the components.

Construction using a printed circuit board appears to be simple. All the constructor has to do, is to pass the component leads through the appropriate holes on the board, before soldering them in place to the track on the underside.

Appropriate Construction?

There is something of a debate, questioning whether or not p.c.b. techniques are always appropriate to amateur radio construction. Amateur projects are usually built as 'one-off' projects, whereas printed circuit boards come into their own when many replicas of a circuit are to be produced.

Some radio amateurs build very complex equipment using 'ugly' techniques. One of the most attractive miniature amateur band transceivers I've seen, is the 'Optimised Transceiver'. This project was designed and built by Roy Lewellen W7EL.

Its compact size and stability, depends upon it being built by direct wiring of components. On the other hand however, many amateur constructors make their own p.c.b.s for every single project they build.

Not Difficult

Designing and making p.c.b.s is not difficult, and I will show how this can be done later in the series. It's also possible to duplicate printed circuit board layouts without using an actual printed board.

There are several non-chemical techniques to place

copper tracks on the underside of a board. It is also possible to use boards and directly wire the interconnections between the components.

We will begin our use of circuit boards with a simple, but useful circuit built on a medium sometimes called a 'perfboard'. This technique also has the less romantic name of 'SRBP matrix board' (Synthetic Resin Bonded Paper).

This method uses an insulated board, which is punched with holes on a 0.1 inch matrix. There is also a version with copper strips which run across the underside of the boards. This is known as strip-board, and it's available commercially as 'Veroboard'.

For this month's project, we will be using the type without the copper strips (with the option of a p.c.b. design). Although many constructors are avid users of Veroboard, I consider it an unsuitable method for a beginner. This is because this type of board requires very careful soldering to avoid bad joints and intertrack bridges.

The Project

The project we're going to build this month is shown in circuit form in Fig. 1. It's a type of oscillator, often called a multivibrator, and it produces a continuous stream of pulses.

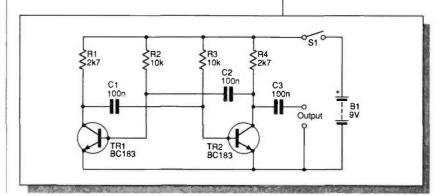
As you'll remember, we've discussed and built oscillators earlier in this series. Oscillator circuits are those in which some of the output is fed back into the input. If the 'feedback' is correctly phased (or timed) and the signal adds to, and does not detract from the process, the resulting continuous feedback process is called oscillation.

A quick inspection of the circuit in Fig. 1, shows it to be two identical transistor circuits connected back-to-back. The circuit oscillates because of the cross-coupling between TR1 and TR2.

Theory

This month, the Rev. George Dobbs G3RJV deals with circuit boards and layouts for beginners, before delving into the world of flipflops and ending up with a practical and extremely useful project.

Fig. 1: The multivibrator circuit diagram. See text for explanation of how it works, and the necessity of only using BC183s for this particular p.c.b. and matrix board project.



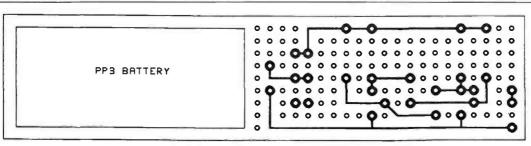
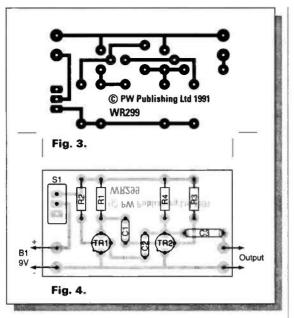


Fig. 2: The multivibrator project can be built using matrix board. This method is an ideal 'stepping stone' on the way to full p.c.b. project. Readers using this method can follow the same component placing and wiring layout as used in the p.c.b. version, employing connecting wire instead of copper tracking.

Fig. 3: The p.c.b. copper track layout for the multivibrator. This layout can be used in conjunction with the component overlay in Fig. 4, if the matrix board method is employed. Although the p.c.b. design accepts a subminiature doublepole change-over type slide switch, a single-pole on-off switch on flying leads is perfectly acceptable. If an off-board switch is required, it should be connected to the connections labelled as \$1 on Fig. 4.

Fig. 4: The p.c.b. overlay diagram. The view is from the top, looking down at the board, with the copper tracks (underneath) shown in shadowy detail. Component connections are made through the holes to the underside, which are then soldered in the usual way.



The collector (output) of TR1 is coupled to the base (input) of TR2 using C1. The collector of TR2 is coupled to the base of TR1 using C2. These pathways provide a feedback route between TR1 and TR2.

Another capacitor, C3, provides an output. This particular circuit is called an 'astable' multivibrator because of its continuous free running action.

Two State Circuit

Two states exist in this circuit. Either TR1 is conducting and TR2 non-conducting, or TR2 is conducting and TR1 non-conducting. The circuit 'flips' between these two states, which is why it's often called a 'flip-flop'.

The frequency at which each stage is turned on and off, depends upon the rate at which C1 charges up through R3, and C2 charges up through R2. The frequency (speed) of the transistors switching on and off, which produces the pulse 'oscillations', can be varied by changing the values of these components (*see the explanation at the end of the text).

The component values are normally equal in both halves of the circuit, to give a time cycle the same length for both transistors. The particular values here, are chosen to produce a high-pitched audio sound.

Square Wave

The on-off action of this multivibrator-type oscillator produces a signal which is called a square wave. The shape simply reflects the on-off states of the circuit. At audio frequencies, the square wave produces a very harsh sound and the signal is very rich in harmonics.

You may already know the term harmonic from music. When oscillation occurs, it does so at a 'fundamental frequency' expressed in Hertz (Hz) which is the internationally used term for the number (or frequency) of cycles of oscillation in a second.

This oscillator produces harmonics which are detectable as weaker signals at higher frequencies. This effect can be very useful, as you will find out when you complete the project.

The Board

The diagram, Fig. 2, shows how the circuit can be laid out as a perforated matrix-board project. The matrix board version is longer than necessary, to allow the PP3 battery to be mounted on the assembly. This layout has been designed to follow closely the drawing

of the circuit. It's easy to see how the circuit relates directly to the board.

The pattern of tracks required to interconnect the components is also shown in Fig. 2. This is like an X-Ray view of a printed circuit board.

Underside View

The illustration, Fig. 3, shows the underside view of the board as a p.c.b project. This is the view of the copper tracks as they would appear on the board.

The illustration underneath, Fig. 4, is known as a p.c.b. 'overlay'. It has this name because it shows the components on the upper side of the board, apparently laid over the copper tracks (these are shown as a fainter tint). Overlays are a very useful guide to placing components and checking circuits.

Notice that the p.c.b. design is somewhat shorter than the matrix board version. This is done to save p.c.b. material. However, if you want a PP3 battery to be attached to provide power, you can either make your board longer, or bond an extension piece of plain board onto the p.c.b. you can buy from the PCB Service.

You may decide to put the project into a case, and an old plastics torch is ideal for this job. If a casing of this type is used, the PP3 battery can be placed at the far end of the torch. It can then be supported by a small piece of foam plastics removing the need for the p.c.b. extension.

It's a good exercise to compare Fig. 1 with Fig. 2 and then with Fig. 3. This gives a complete overall view of a simple printed circuit.

Layout Sequence

The layout sequence is completed by Fig. 4, which is really a repeat of Fig. 2, but with the components marked and the copper tracks (underneath in this view) in shadowy outline.

If you decide to use the matrix board method, you can use the overlay diagram to lay out your project. All you do is lay out the components on the matrix of holes found on the perforated board. This is done in the same way you would if it was a p.c.b., using Fig. 4 as a guide and connecting wire instead of the copper tracks.

If you decide to adopt the matrix board method of construction, you won't find it difficult. This method is a natural way to practice before designing your own p.c.b. and then etching it yourself.

Matrix Board Connections

The matrix board connections are very simple. Thin wire, say 5A fuse material, can be used for this purpose. However, in most cases there's enough surplus wire on the component leads to make the under-board connections.

The best technique is to bend the surplus wire towards the next component wire, where a connection is required. You should then bend it around that wire, using a pair of pointed nose pliers. A good solder joint should then be made and any surplus wire cut off.

Mounting The Switch

Both methods of making the board includes an onoff switch, S1. The easiest way to deal with the mounting of S1, is to drill holes in the board to suit the switch connection tags. These can then be pushed into the board and wired from the underside.

The toggle switch I used is a miniature double-pole switch but only used as an on-off switch. I wired the two sections of the switch in parallel. There is space on the board to mount the PP3 battery using an elastic band or double-sided adhesive tape.

Finally, you should solder a short length (an off-cut from a capacitor lead will do) to the output side (unconnected end) of C3. This length of wire will form the output probe for the multivibrator.

You may also find it helpful to have a flying lead connection, complete with a crocodile-clip, soldered to the -9V 'earth' line at the output. This extra connection (the lower arrow on Fig. 4), will help in getting the best signal from the multivibrator to the unit to be tested.

Testing The Board

The board may be tested by connecting the output to a pair of headphones, or even a small loudspeaker. You should hear quite a high pitched sound via the headphones or the speaker.


The frequency by this simple project is such that it can be used to test audio circuits. The high harmonic content meant that I could hear the signal well into the radio frequencies range. Try it out on your own radio! (Note: I advise that you only carry out tests on battery-powered receivers. Avoid mains-powered equipment for your own safety!).

A future use for the board could be a signal injector, to introduce a signal into audio and radio circuits to see if they are working.

Have A Go!

I suggest that you have a go at this little project. You'll find it very useful for testing some of the more complex projects later on in the series.

It's also a good example to try your hand out preparing matrix board and p.c.b. layouts. Have fun, and keep that soldering iron hot and busy!



The 'perf-board' prototype. In this view the negative line is at the top of the board and the positive line is at the bottom. From left to right the resistors are: R3, R4, R1 and R2.

Shopping List

Resistors

Carbon film 5% 0.25W

2.7kΩ 2 R1, 4 10kΩ 2 R2. 3

Capacitors

Polyester or miniature disc ceramic 100nF

3 C1, 2, 3

Semiconductors

TR1, 2* See note below

Miscellaneous

Transistors available from Marco Trading or Electrovalue. *Note: DO NOT USE the BC183L version which has different connections. Sub-miniature slide switch (RS Components ref. 664-200 (S1) or single-pole on-off switch (for off-board use), PP3 bettery and snap-on connector. 'Perfboard' 0.1 inch matrix 100mm x 22mm Marco s.r.b.p. plain board, order code 02-0134D, or Maplin s.r.b.p. matrix board JP35H. Note: both of these boards are much larger than required, but they can be used for further projects. Connecting wire, short length of stiff wire for oscillator output probe, p.c.b. (if required) from PW PCB Service.

* Note: The rate at which the pair of transistors change state,(or 'toggle' or 'flip-flop') is dependent on the charging times of C1 with R3 and R2 with C2. This rate, or frequency, may be altered by changing one or both of those combinations. More capacitance or more resistance will cause the frequency to fall, and less resistance or capacitance will cause the frequency to rise.

Editorial note: We tested and demonstrated George's multivibrator on one of the office radio receivers. The signal coming from this handy little project, when it was connected directly to the radio itself, could be heard up as high as 100MHz on Band ll. As this unit will prove to be very useful (to test a.f. and r.f. stages), we shall be providing a prepared board from the PW PCB Service for those who don't wish to make their own p.c.b.

BARGAIN BASEMENT

Write out your advertisement in BLOCK CAPITALS - up to a maximum of 30 words plus 12 words for your address - and send it together with your payment of £2.35, and corner flash or subscriber dispatch label to: Donna Vincent, PW Bergein Besement, Enefco House, The Quay, Poole, Dorset RM15.1PD

Subscribers must include the dispatch label bearing their address and subscription number to qualify for their free advert.

Advertisements from traders, apparent traders or for equipment which it is illegal to possess, use or which cannot be licensed in the UK, will not be accepted.

No responsibility will be taken for arrors.

For Sale Trio 144MHz TX/RX, TS9000 mobile multimade, very good, £285 o.n.o. Standard C5800 144MHz mobile multi-mode TX/RX, very good, £285 FT101B TX/RX excellent performer, £285 o.n.o. Ham base pwr mic, £12. Tect base mic, as new, £12 Tel: Stratford-on-Ayon (0788) 297158.

For Sale Trio R2000 communications receiver, £350. Pioneer CT5151 cassette stered tape recorder, £55. Both little used. Tel: Melrose (0896) 822598 after 6 mm.

Wanted Repanco coil type R03 1.3MHz-4.3MHz. Mr D. Barnes, 47 High Street, Hawick, Roxburghshire. Tel: (0450) 74196 evenings.

For Sele Boxed new tested unused Datong Morse tutor, £25. Hi-mound HK 702 morse key, £25. Sony 2001D receiver, £150. Tel: (0438) 354857. Buyer inspects, collects.

Wanted R308, R206 and handbooks. Case for WS18. Dial for Eddystone 680X. WS19 p.s.u. Eddystone 830. 680 or EA12. WSC12 a.t.u. WS22 complete valves 6973 8CV7, 6AN8 6EU7. Jim G4XWD, Kidderminster. Tel: (0562) 823674.

For Sale Scanner Jupiter II, boxed with rechargeables, charging lead, telescopic antenna, case and strap 10 months old, like new, little used, £180 o.n.o. Mr Wells, 53 Stock Road, Billericary, Essex. Tel: (0277) 623530.

For Sala Urgent sale due to h.f. requirements. Yaesu FT-290 Mk11 v.g.c., heavy dury NiCads, 6235. FT-77 3.5MHz-28MHz inc WARC bands, f.m. fitted, 6235. Cash, no time wasters, close offers considered. Keith 6002K (CTHR 68YBF) or leave message. Tel: Stockport 60-1477 5303.

For Sale R100 scenner with s.s.b., £350 o.n.o. Icom 72E fitted f.m., £500 a.n.a., and global AT 1000, £40. All good condition. Tel: Alfreton (0773) 520656.

Wented Ten-Tec Argosy, Argonaut-515 or Century-22 transceiver. Must be working perfectly. For Sale s.e.m. audio multifilter, mint condition. N. Cemeron EI4D2, 16 St. Mary's Crescent, Westport, Co. Mayo.

For Sale Commodore PC-512K RAM computer with CGA mono monitor, possible radio applications, only, £190 a.n.a. (£375 new). ERA Microreader MkII boxed as new 12 months ald, £95 ö.n.a. Tel: Exeter Devon (0392) 73714 after 6

For Sale Racel RA17L receiver c.w. Racel case manual circuit, £200. Grundig Satellita general coverage receiver. Two clocks 42 memories c.w. manual rechargeable cells and Grundig NR90 cherger, £235, G3RDG QTHR. Tel: 081-455 8831.

For Sale Yaesu FT4700 RH dual-band, 50W 144MHz/ 40W 430MHz c.t.c.s.s. and boot mounting kit, £350. Sony 2011D plus AN1 active antenna, £180. Comex CD660 decoder c.w. RTTY ASCIITOR, £80. All boxed v.g.c. Tal: Luton (0582) 668648.

For Sele Air Ministry v.h.f. receiver R1132A, £30. A&R high quality f.m. tuner, £40. Sony record deck, £30. Multimeters £0ffers. 38 41256 RAMS, £20. Kevin Wheeler GTLCX, 241 Neweastle Roed, Trent Vele, Stoke, Staffs. Tel: (0782) 410132.

For Sale Marconi TF-2008 signal generator 10kHz-510MHz with matching Racal 9839 frequency counter, excellent condino. Buyer collects, £330. Tel: Cumbria (0539) 726909.

For Sale Regency R4020 100 channel hand-held scanner, complete with a.c. adaptor rechargeable NiCads only four months old still boxed end under warranty. New scanner forces sale, £120. Tel: Chesterield Darbyshire (0246) 232619.

For Sele New (still boxed) R535 v.h.f./u.h.f receiver plus p.s.u. and whip antenna,£220 o.v.n.o.Tel: (0425)

For Sale Yaesu FRG8800 with FRV8800, £500. FRA7700, £35. FR17700, £35. All boxed, house move forces sale. Write to John Davidson, 23 Oakham Close, Swindon SNS 8DZ.

Wanted Zenith Trans-Oceanic a.m./f.m.multi-band receiver. Also wanted Ekco A065 or AD76. Good price for good condition. James Duckworth, Barnat Herts. Tel: 081-449 3921.

Exchange rechargeable seeled lead acid maintenance-free batteries (see page 59 Maplin catalogue) 10x12v24AH, 10x12v15AH, 5x12v6AH. All in g.w.o. used in stand-by mode for 18 months, will split. Starting s.w.l. needs receiver etc., or w.h.y. Can deliver E. Anglia: Tel: Andy (0760) 22337.

For Sale Kenwood R5000 with manuals, also ERA Microreader all very good condition, £650 the lot no offers. Tel: (0274) 818044 evenings only.

For Sale Small mahogany cased test meter built to plans in *Practical Wireless* December 30th 1933, plans also included. Anyone interested ring John on (0742) 331297.

For Sale Bearcet UBC 100 XLT 11 months old v.g.c. complete with charger and case, boxed as new £130. Tel: 021-430 3846.

For Sale Sony ICF-2001D complete with mains adaptor, antenne and instructions, still under guarantee, £200. Tel: Woodbridge Suffolk (0473) 622935.

For Sale Radio Mast approx 60ft 'Tubewright Tripole' freestanding 3 sections dismantled (no base) best offer 28 days. Buyer collects. Tel: Ron on Amersham (0494) 726813 day-time.

Fer Sale No VAT to pay. Special low prices. Delivered to your door. All items new...unused...latest styles. Oscilloscopes, frequency counters, I.c.r bridges, dipmeters. Small speakers, power supplies. r.f.-preamps...h.f. ranges, £22 less. SWR field strength meters. Frequency counters. Coaxiel switch units. Signal generators digital and analogue. Silly prices. Ken Hetton G4IZW, Hamilton House, Boat Road, Bellingham, Hexham Northumberland N£48/2AP.

3-

Readers' Ads January 1992 Coupon

Practical Wireless, January 1992

RM-1 Transponder

The strange new signals on 145.800MHz, that so many of you enquired about, were emanating from OSCAR-21's (RS-14) RM-1 transponder. They formed part of a series of checkout tests to ascertain the cause of the command failure.

Resets and powering off the main GEOS satellite supply eventually resulted in success. So, the RUDAK and transponders were placed on once more, hopefully to stay on this time.

SARA-OSCAR-23

The 'buzz'-like signals now on 145.955MHz are coming from SARA-OSCAR-23, and is the telemetry resulting from the metering of Jupiter's radio emissions. Whilst less strong than OSCAR-11 and DO-17, it is fully quieting, seeming stronger during daytime passes.

One explanation for this anomaly is that SARA is not voltage stabilised, so when in sunlight and charging, the higher voltage may enhance the transmitter output.

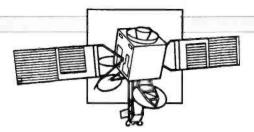
Some considerable discussion is underway on the status of SARA, as to whether it is an amateur-radio satellite, an amateur-satellite, or an intruder into the space band.

Although it was both built and run by radio amateurs, it is licensed as FXOSAT by the French authorities and is registered by the IFRB. In some minds doubt exists if the telemetry decoding will be made freely available, and thus if it can be used by all amateurs.

AREMIR

The Austrian Amateur Radio Experiment on MIR went to the space station via SOYUZ-TM-13 on October 2 as planned. The experiment accompanied visiting cosmonauts Tokar Aibalorpv from Kazakhstan SSR, and Franz Viehboeck from Austria.

The AREMIR came on two days later, not on 145.995MHz as expected, but on 145.975MHz, a UoSAT-3 uplink! The signal was alternating between 1200 bauds AX.25 packet radio and Morse code signals carrying greetings messages. The PACKET message read: 'AREMIR> CQ:
ARTSAT:AUSTRO SOVIET-RADIO-TIME-SPACE-ART-TELECREATION. WELTRAUM KULTURRAUM. RCCW TU GRAZ 1991 AREMIR'.



SATELLITE SCENE by Pat Gowen G3IOR

This month, Pat Gowen provides an explanation for the new signals heard in the 145MHz space band, deals with the interesting propagational phenomena and DX possibilities with RS-12 on Mode K, and suggests how you might try it for yourselves.

The c.w. beacon, first spotted by GM4IHJ, was repeating 'DE SPACE STATION MIR AREMIR OE VSV AND RSF 73'. Later uploading will produce digitised speech bulletins, carrying updated useful information to all earth radio amateurs.

The SOYUZ-TM-12 came back on October 10 with the two visitors, plus cosmonaut Anatoli Artsebarski who had completed 145 days in space. Left aboard MIR were Sergei Krikalev U5MIR and Alexander Volkov U9MIR, who had a 64-day MIR mission in September 1985 and the TM-13 was also left attached for this crews' later use.

RS-12 Mode 'K' DX

The RS-12, the 21MHz uplink to 29MHz downlink satellite, is offering excellent DX. This is because as under the present high m.u.f. propagation conditions, the satellite may be both accessed and heard, when it is well below the user's horizon.

I have made good QSOs with W1, 2, 3, 5, 8, 9 and 0, VE1 and 3, PY2, and UA0. I have also worked many European users, including F9EA, DJ5XO, and fellow 'G' stations such as G2UK and G3DDG at such times.

John Branegan GM4IHJ, found in late September that RS-12 was providing excellent DX when it was sub-horizon. The 29MHz downlink was coming in full swing to him around 1234 and 1718UTC on both September 18 and 19. This was when the satellite was over the Pacific at 1450W 460N, plus when on the path up from Antarctica to Perth in Western Australia around

1700-1800UTC.

John says that "This ties in with the signal getting down through the thin pre-dawn Pacific ionosphere, then chordal hop to the underside of the ionosphere over Newfoundland/ Labrador, thence ionospheric propagation to the UK".

RS-12 Effects Not New

The propagation effects demonstrated by RS-12 are not new, as DJ2RE pointed them out on OSCAR-6. In fact I published a paper on this phenomena in the ARRL Technical Symposium on Space Communications in 1973.

My own conclusion was that it correlated with high E-layer ion densities, as it was most pronounced when short-skip was in evidence on the h.f. bands. Prior to this, it was generally thought that signals coming from above the ionosphere would be reflected out again. It was then thought that they would only pass through the layers when the m.u.f. was below that of the source signal.

Far higher frequencies are also re-angulated in high solar flux times. My 145MHz uplink has been transponded from RS-10 on 29MHz, when the satellite has been post or pre-LOS by up to seven minutes. John Branegan even got excellent copy of a block of packets from the UoSAT-3 9600 bauds on 435MHz at 1230UTC on 3 November 1990. This occured when the satellite was six minutes before AOS!

Even 144MHz e.m.e. stations were finding that when they accurately targeted the moon, they had no echoes, but, on elevating

their arrays by some 5-10°, returns came. Obviously, even at u.h.f., the high solar flux propagates the path, which at times is obviously not the pure line-of-sight that we originally assumed it to be.

Using his inverted-V and Kenwood 930, Les G0FFD has been monitoring the RS-10 h.f. beacon for some time. He can pick up the beacon signal some five to 15 minutes before the calculated AOS. He wrote "During the shorter tail-ins, the signal disappears into noise after two or three minutes or more to resurge steadily as RS-10 evidently comes above horizon. During the longer, there may be a temporary re-appearance above noise during the 'lost' period before resurge". He concludes that these effects may well be compatible with F-region anomalies, e.g. ducting, but if this is so, he has "..greater cause to think because at the end of the pass the signal falls rapidly, not to re-appear as RS-10 seems to plunge below horizon".

Les found that the maximum signal from the beacon on a pass of maximum elevation 60-90°, would be 25-30dB above noise, while the 'tail-in' signal varied from equal to +3dB above noise. A 6dB signal climb was a good indication of AOS. He found that at the end of the pass the signal fell some 10-20dB within one to two minutes.

Doppler Differential

Following the evidence of Doppler differential, GM4IHJ and myself, who had noticed the 'split' of the 29MHz downlink signal at high m.u.f. pre-auroral times, Les had a look for it and found it! He measured the split frequencies as being 700Hz apart, and wrote "This equates to a time delay in the weaker signal which might be due to ionosphere scatter from some point, or to magneto-ionic splitting in the Earth's field in a region of high electron density, giving two polarised waves, left-hand and right-hand, similar to the ordinary and extra-ordinary waves near the critical frequency at vertical incidence". "But" he continued, "700Hz is roughly half the total Doppler in a high elevation pass! It is thus difficult to explain a delay of this magnitude".

Telephone Call

During a fairly quiet solar period last year, a telephone call came from Richard Newstead G3CWI, nee VP8ANT. Richard was calling from his parent company RACAL, to ask for frequencies plus a few passes of some of the h.f. transmitting satellites. He needed them to test out a new piece of portable d.f. equipment that enables highly accurate azimuth and elevation pinpointing of the signal source to be made, as well as precise frequency measurement and spectrum content.

My ageing, but still faithful 'Spectrum' computer, armed with GM4IHJ's tracking programs and the current Keplerian elements, duly calculated some coming passes of audibility for the beacons of RS-10 on 29.367 and 29.402MHz. Armed with this data, Richard duly prepared for the tests.

Then came the day of reckoning, and the new piece of apparatus was put to the test in tracking the satellites, to give a comparison of the found and known positions.


Equipment Dream

The d.f. equipment under test is the dream of any amateur interested in propagational studies. The system is a sheer delight to anyone who is especially interested in following the fascinating routes, taken by signals emanating from satellites in or above the F2 layer.

The equipment consists of an h.f. (1-30MHz) interferometer d.f. system, known as the RDF-3210. For an antenna it uses a portable 5-element crossed loop circular array with a central reference element. The individual antennas of the array are combined through 90° hybrid networks to give omni-directional coverage, vertically polarised low angle and circularly polarised high angle reception.

The system operates by the rapid electronic switching of the antenna selection, measuring the phase of the signal found at each of the five individual antennas against the central reference element. It provides a bearing of high accuracy of 0.3° standard deviation, with a sampling rate of 30 bearings per second!

While such an advanced direction finding system may be bad news for any hitherto, existing, or potential pirate, and makes some of the amateur location methods of 'fox-hunting' appear rather primitive by comparison, it is certainly a wonderful method of seeing the multi-path capabilities of signals coming to us from way above earth's atmosphere.





Third from left is Leo Labutin UA3CR, originator of the RS-12 Mode K idea. Standing with Marty Davidoff K2UBC, author of *The Satellite Experimenters' Handbook* (left), Doug Loughmiller K05I, AMSAT President (2nd left) and Joe Kasser G3ZCZ, on the far right.

Test Results

The test results showed that one of the satellite passes had an AOS of 1233UTC at 350° azimuth, a TCA of 1242:30 at 078° azimuth and elevation 58°, and a LOS of 1251:16 at 160° azimuth. The result of the track of this RS-10 pass was seen on the RDF-3210 v.d.u. display as two separate curves, one showing azimuth, the other the elevation angle.

The horizontal screen display showed the azimuth from that part of the pass going from NNE to SE, while the full curve of the elevation slope captured could be seen in the right-hand vertical rectangle section of the display. The spectrum display, that of Morse code c.w. only, was shown along the baseline.

The results were quite fascinating, as it could be seen that the azimuth track was slightly broken whilst the satellite was to the north. As it approached the highest angle of elevation, multi-pathing was evidenced by the additional presence on the screen of the signal intermittently emanating from other azimuths and elevations. This was mainly to the southern equatorial zone, but sometimes back to the auroral zone. Sadly, the screen print-out wasn't of good enough quality to print in *PW*.

Richard, judging by his comments, seems to have expected more ionospheric effects, particularly as the pass was at around midday, i.e. maximum ionisation time. But h.f. terrestrial DX and European contact conditions on 28MHz that day, had dropped considerably from the previous excellent conditions. The research possibilities into satellite path propagation with such a device are enormous, and they are to be recommended as a basis for enthusiasts who could build a similar apparatus.

RS-12 Starter Satellite

The RS-12 is a particularly good 'starter' satellite, as virtually every amateur world-wide will already have everything which is needed to use the h.f 'K' mode transponder. All you need is a 21MHz transmitter, a 29MHz receiver, and a simple antenna for each band, that need not be high nor have high gain.

All you then need to do is to listen. This is done, preferably on c.w., to distinguish the satellite users from the unintentional terrestrial users heard between 29.410 and 29.450MHz, resulting in the signals you hear transponded from 21.210 to 21.250MHz.

Times To Try

Here are some times to try, when the satellite will be above the UK horizon on Saturday 14 December 1991. The satellite will appear above the UK SE horizon on orbit 4292 at 1604, travelling north to set in the NNE at 1621UTC. The following pass is from SSW to N from 1750 to 1806UTC, and the next from W to NNW from 1939 to 1952UTC.

At this time there are likely to be terrestrial users mixed in with the uplinked satellite signals. There is also a possibility of f.m. simplex intrusion into the space allocated downlink. So, you may prefer to be a night owl when you will have it all to yourself in the early hours of Sunday 15 December!

The descending pass orbit 4298 will commence in the NNW at 0254, finishing in the SE at 0312. The next is from 0440 to 0457, travelling from NW to SSW. Later that same day, ascending passes will commence with orbit 4306 going from S to NNE between 1632 and 1650, with the next pass from SW to N between 1819 and 1837UTC.

Getting Aboard

Getting aboard is achieved by listening first for the 29.407MHz c.w. beacon sending its 'RS12' callsign interspersed with telemetry, and then tuning up from 29.411 to 29.451MHz for transponded signals.

If you place your transmitter on, say 21.215MHz, you should hear yourself on 29.416MHz. If you move your 21MHz uplink to 21.220MHz you will come down on 29.421MHz, and so on.

Try a 'CQ RS 12' and see who comes back to you, or alternatively, listen for another station calling CQ on, let's say 29.420MHz. You then adjust your transmit frequency to that coming out, e.g. 21.219MHz, and call them. You should then make what may be your first satellite QSO.

During the daytime passes, do not be surprised to produce signals long before or after the pass times given, as the re-angulation at h.f. can be substantial to the north especially. When the signal source emanates from, or passes through a highly ionised zone such as the auroral ova or the trans-equatorial belt, multi-Doppler effects can degrade the c.w. tone to a rough hissing note, and make s.s.b. signals virtually unreadable. Do not be surprised if your returned tone resembles that of a broken band-saw, there is no need to replace your smoothing capacitors!

PACKET PANORAMA

The UK's national group for data communications via amateur radio, BARTG - British Amateur Radio Teledata Group, have announced the name of their new membership secretary. Peter Adams G6LZB took over the post prior to the group's AGM in mid November. Old news by the time you read this perhaps, but such is the effect of deadlines! To join BARTG send your name, address, callsign and fee (£10 subs per year) to: Peter Adams G6LZB, 464 Whippendell Road, Watford, Herts WD1 7PT.

Formed in the late fifties (I was one of the original members!) BARTG was concerned mainly with RTTY. Since then AMTOR and packet radio have come along, with the inevitable h.f. band cramping.

On this subject, I've received comments from Tom OD5NG, who operates several modes. He sent one message with suggested new bandplans for the lower portion of 14MHz. One of his suggestions was, that Morse occupy 14-14.050, AMTOR 14.050-14.070, RTTY 14.070-14.090 and packet 14,090-14.110MHz. I've long been advocating separate slots for each mode, so let's hope that at the IARU conference next year, this problem can be resolved.

I am in the process of preparing a paper for the IARU, addressing the band-planning situation in the hope that we can find a band-plan acceptable to all interested parties. It would also help the UK network, if more data channels were available on v.h.f./u.h.f.

You could help support the cause by sending your thoughts to Neil Lasher G6HIU at 61A Stile Lane Gardens, London W4 3BT.

At long last, Roger Cooke G3LDI brings you the stories and pictures of his trip to America. But before that, he's got some news.

'NOSview' Package


*NOSview' for DOS' is an on-line documentation package for the KA9Q Network Operating System (NOS). You'll find 'NOSview' is probably the only complete reference work describing all the major commands found in most versions of NOS. lan Wade G3NRW (@ GB7BIL) recently sent me a copy of his very useful package, Barry DC0HK, tells me that this product has just about flooded Germany where NOS is widely used and popular.

As lan wrote, "Over the years, many documents have appeared on the networks describing the features of NOS. Much of that material was incomplete, inconsistent and worse, it was sometimes inaccurate. In 'NOSview' | have attempted to pull together all the available documentation and massage it into a consistent whole.

"All of the NOS commands

are described in detail, with actual examples showing the way to enter them into the system. There are many examples of displayed results of the command execution. This is only half the story. The real power of 'NOSview' comes into its own when it is used with a 'pop-up' (t.s.r.) file-viewing program such as 'Clockwork View' from Clockwork Software, Using this shareware program you can 'hot-key' to a menu listing the files in a particular directory. Pick the file of interest, and it's displayed onscreen. As a 'freebie', you can use 'Clockwork View' to examine any file in the system, text or binary.

"Scrolling up and down the file allows you to read it at leisure. To make best use of 'Clockwork View', 'NOSview' files are provided as over 80 separate descriptive files, one for each command. Imagine you're are using NOS and can't remember the command



layout. You 'hot-key' into 'Clockwork View' and read the command description file. All without breaking out of NOS. It is this on-line feature of 'NOSview' which makes it an exceptionally useful tool.

"Because 'NOSview' consists of many small files it'll be much easier to maintain and maybe less wasteful of trees. Indeed this program makes the NOS 'more' and 'tail' commands redundant. Yet another feature of 'NOSview', is that it contains a separate set of NOS template files, such as AUTOEXEC.NET, FTPUSERS, etc. These you can use on your system, as each of the files is accompanied by a full description. There are warnings about 'gotchas', or pitfalls that cause a lot of frustration if you are unaware of them. You can edit these template files to match your system. In most cases, by simply modifying callsigns and directory paths, you can create a ready-made environment to try out NOS.

"To make life easier,
'NOSview' files are provided
in plain ASCII text format, with
no hidden codes. Every line is
terminated with CR/LF. Words
are separated with spaces, and
there are no headers, footers
or page numbers. Each line is
no more than 65 characters
long, giving plenty of margin
space when printed using the
DOS 'print' command. You
can also import 'NOSview'
files into any word processor
and edit them.

"By now 'NOSview' should be available on the major telephone bulletin boards throughout the world. Look for a file with a name of the form NOSVWnnn.ZIP, where 'nnn'




Fig. 1: Dick Daniels W4PUJ, pictured in his shack.



Fig. 2: Jack Colsen W3TMZ, pictured in his shack.

PACKET PANORAMA



is the release number; e.g. 'NOSVW137.ZIP."

You can obtain a copy of the program on disk direct from lan by sending a formatted 5¹/₄" 1.2MB MSDOS format disk in a wellprotected mailer. Also enclose a self-addressed return label plus enough return postage stamps or equivalent in IRC's to: Mr lan Wade G3NRW, 7 Daubeney Close, Harlington, Dunstable, Bedfordshire LU5 6NF."

lan is also writing a book, and he's said that when its done, he'll let me have a copy, to review in the column.

Packet Over The Pond

I recently spent a month in Canada and the USA, and obviously, had to find out about their packet scene 'over the pond'. What an eyeopening experience that turned out to be! I'd received several invitations to visit amateurs, but as I'd taken my family, I tried to leave packet alone for at least one week! The first week of the holiday we spent in Florida doing the 'tourist' things at places like Disneyland, Epcot and Seaworld, etc. However, the rest of the holiday was spent with amateurs, staying with them and trying their local packet networks. We did an enormous amount of sightseeing as well though! It was interesting to find out what their interests were, as far as packet was concerned.

The first amateur we stayed with was Dick Daniels W4PUJ, pictured in Fig. 1. Dick lives in Arlington, Virginia and works for NASA administration in Washington.

Fig. 3: Tom Abernethy WASTAI along with Jack WSTMZ.

He's active only on v.h.f./u.h.f. mostly satellite operation, as he's heavily involved with AMSAT in the USA. Dick's a very modest man, and I only found out just how dedicated he is to AMSAT, by the awards seen on the wall of the room in which I slept. He uses packet almost exclusively for downloading Keplarian elements to help with his satellite operation. Like many amateurs 'across the pond', Dick has his shack installation in the basement.

Our next port of call was to Mount Airy in Maryland, staying with Jack Colson W3TMZ. Jack was the person who helped me get an h.f. BBS working, using an old Xerox 820 computer with 8inch diskdrives. He'd originally brought the Xerox over to England, when he stayed at my place in 1985. Jack was my USA forwarding partner, until work claimed too much of his time so he had to stop running a full-time BBS. However, he is still active on packet, mostly on v.h.f. as a user now.

Jack, pictured in his shack in **Fig. 2**, works for the John Hopkins Institute, travelling world-wide with his job. So he can't run a BBS, which would be too time consuming. His interest in satellites is being rekindled with the advent of UOSAT-14. I'd heard of this and took him a G3RUH board to build up. The last I heard, it was finished and the antennas were up!

Novel Experience

Several evenings during my visit, I managed to talk back home from Mount Airy on h.f. I spoke with quite a few of the Norwich amateurs. I even managed to put a few messages directly into my h.f. BBS, quite a novel experience.

Whilst staying in the Washington area, we visited Alfred K3ZO at his annual barbecue. I met several amateurs I'd spoken to on-air before, including one who I used to talk to using s.s.b. in the 3.5MHz band. That was using a delta loop antenna at my previous QTH in Wymondham.

Pictured in Fig. 3 with Jack, is Tom WA3TAI. Tom is my present forwarding partner and lives in Accokeek Maryland. I was planning to visit Tom, but he couldn't get off work until halfway through the afternoon, leaving time for only a short stay. He's a policeman in Washington, and he told me several hairy tales about his profession. It's not the sort of job to encourage your son to take up!

Tom's in the process of putting up five 60m towers, and planning a five-station contest station in his basement. Shown in **Fig. 4** is Tom with one of the designers of the antenna system at K3ZO. This gentleman, whose name and even callsign eludes me, is over 80 years old and STILL climbs the tower (only 60m!) at K3ZO.

Still active on packet, but only from the DX point of view, K3ZO runs major contests from his place. He has four towers in the garden, and his complete basement is devoted to amateur radio. He runs the K1EA contest program at each operating position and remains connected to the DX-Cluster permanently throughout the contest. This up-dates each band with multipliers, etc.

What A Whopper

Another interesting visitor to the barbecue, the holder of a KP4 callsign, was the driver of the Honda 'Gold Wing' motorcycle, pictured in **Fig. 5**. He had a rig built into the fairing at the front of the bike. There are antennas (four of them!) mounted on a specially made bracket at the back of the bike. Guess what's stowed in the trailer? No, not a tent, but a 2kW linear. What a way to go!

That's all I can pack in this month, so I'll carry on with my trip next month with more pictures. 73 and happy packeting de Roger, G3LDI @ GB7LDI. Tel: (0508) 70278.



Fig. 4: Tom WA3TAI pictured with a man whose name eludes me, but who at 80 still climbs the towers of the antennas he designs!

Fig. 5: Fancy going mobile on h.f.? What about this setup? The 2kW, yes two thousand watts, linear amplifier is in the trailer.



Mathematics For The RAE

Before I actually start describing the maths, I'll put you out of your misery by giving you the answers to last month's questions!

(i) b (ii) d (iii) a (iv) b (v) d (vi) b (vii) c (viii) a (ix) b (x) c

They really weren't that difficult, now were they?

But let's return to the subject for this month. Resistors come in a step-series of values known as the E6, E12 or E24 ranges. This is effectivley the number of discrete steps in a 'decade' range. The E12 series is 1, 1.2, 1.5, 1.8, 2.2, 2.7, 3.3, 3.9, 4.7, 5.6, 6.8, 8.2, and 10, or multiples (submultiples) of these steps. Sometimes though, it is necessary to have a value which is not available in any of the the series. If, for instance we need a 31.5 Ω , or a 77.2 Ω resistor, we have to create this new value. The question is, HOW?

Resistors may be combined in series (one behind another in line), in parallel (side by side) or a combination of both methods.

Resistors In Series

Let's consider resistors in series, as this combination is the simplest of all to calculate the new value. All you have to do is simply add together the values of all the resistors. See the example in Fig. 1.

R(A-B) = R1 + R2. For example if $R1 = 56\Omega$, $R2 = 39\Omega$, the value of resistance measured between A and B, $R(A-B) = 56\Omega + 39\Omega = 95\Omega$

What is the value of resistance between A and B, if R1 is $15k\Omega$ and R2 is $56k\Omega$? Then, $R_{(A-B)}=(15*10^3+56*10^3)\Omega$, or $71k\Omega$.

This method may be extended to any number of resistors in series. If we have seven resistors in series with values 1Ω , 9Ω , 47Ω , 75Ω , $1k\Omega$, $22k\Omega$, $100k\Omega$, the total resistance will be the sum of all the values, or $123\ 132\Omega\ (1.23132*10^4\Omega)$.

Resistors in Parallel

Although it's not as simple to calculate the value of resistors in parallel, as it is for the series connection, it's still fairly easy. Let's start with two resistors connected in parallel. Look at the example in Fig. 2, and let's work out the value of resistance between points C and D.

I won't go into 'why this formula' at present, but just ask you to use the formula as presented

$$\frac{1}{R(C-D)} = \frac{1}{R3} + \frac{1}{R4}$$

Let's put a few values into that formula then. Let's also assume $R3=100\Omega$, $R4=270\Omega$, and calculate the new resistance value.

$$\frac{1}{R(C-D)} = \frac{1}{100} + \frac{1}{270}$$

You can (laboriously) add the fractions together in the way we did earlier in this series, or simply, convert each fraction with a calculator and add them together. The last step is to find the reciprocal of the total. 'Reciprocal?' I hear you say, 'what's a reciprocal?'?

The reciprocal of a number is 1 (one) divided by that number. For example the reciprocal of 2 is 1/2 or 0.5, and the reciprocal of 8 is 1/8 or 0.125. In general (here's where the algebra comes in!) the reciprocal of x is 1/x. By the same token the reciprocal of 1/x is 1/x.

Use a calculator to convert the fractions into decimals:

$$\frac{1}{\text{Rtotal}} = 0.001 + 0.0037 = 0.0137$$

Lastly, invert BOTH sides of the equation:

Rtotal =
$$\frac{1}{0.0137}\Omega$$
 = 72.99 Ω

Possibly the best way to solve problems involving several resistors connected in parallel, is to tackle them two at a time. Then add these reciprocal (already created) values together to produce a third new value. This new (lower) value may be used again in calculating subsequent 'new' (even lower) values.

Theory

In this session

G3ASG, looks

of calculating

resistance of

combinations.

the overall

resistor

into the methods

Ray Fautley

As usual, an example is always a good idea. For example, find the effective value of 680Ω , $1k\Omega$, 560Ω , $2.7k\Omega$ and 390Ω when connected in parallel. In working it out you don't have to use the same the resistor pairs as I have.

As it looks a bit complicated, we'll work through it together. If you remember: dividing a problem into smaller sections leads to conquering that problem. There are no large problems, only the inability to see the small steps!

Working Together

(i) Find the effective value of 680Ω and $1k\Omega$ in parallel (call it Rx)

$$\frac{1}{Rx} = \frac{1}{680} + \frac{1}{1000} = 0.00147 + 0.001 = 0.00247$$

(ii) Find the effective value of 560Ω and $2.7k\Omega$ in parallel (call it Ry)

$$\frac{1}{Ry} = \frac{1}{560} + \frac{1}{2700} = 0.00179 + 0.00037 = 0.00216$$

(iii) Find the effective value of the result in (i) and the result in (ii) in parallel (call it Rz)

$$\frac{1}{Rz} = \frac{1}{Rx} + \frac{1}{Ry} = 0.00247 + 0.00216 = 0.00463$$

(iv) Find the effective value of the result in (iii) and the remaining resistor, (390Ω) in parallel.

$$\frac{1}{\text{Rtotal}} = \frac{1}{\text{Rz}} + \frac{1}{390} = 0.00463 + 0.00256$$

$$\text{Rtotal} = \frac{1}{0.00719} = 139.1\Omega$$

Homework Time

Now it's time for a little homework. Don't worry, we're only going to tackle just a few problems, similar to the ones we've been dealing with this month. All you have to do is calculate the following resistor combination values. I've not used multi-choice this time, so you'll have to work them out.

Series Combinations.

Here I will use the '&' character to mean 'in series with'.

(i) 100Ω & 220Ω (ii) $27k\Omega$ & $56k\Omega$ (iii) 330Ω & $1.5k\Omega$ (iv) $120k\Omega$ & 560Ω

(v) $390\Omega \& 680\Omega \& 1.8K\Omega \& 33\Omega$

Parallel Combinations.

For these problems I will use the '//' characters to mean, in parallel

(i) $10\Omega // 10\Omega$ (ii) $10\Omega // 33\Omega$ (iii) $150\Omega // 2.7k\Omega$ (iv) $10 // 15\Omega // 27\Omega$ (v) $470\Omega // 1.2k\Omega // 330\Omega // 680\Omega // 1.2k\Omega$

The problems shouldn't be too difficult, if you follow what we have done this month. Read the page again if you're unsure. See you next time.

Fig. 1: These resistors are connected in series.


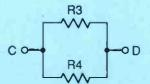


Fig. 2: These resistors are connected in parallel.



RST MAIL ORDER CO. LANGREX SUPPLIES LTD. GREX SUPPLIES 1 MAYO ROAD, CROYDON, SURREY CRO 20P SPECIAL EXPRESS

| - N | | | | | MAIL | ORDE | R SEI | RVICE | |
|------------|----------|-------------|--------|-------------|--------------|---------|-------|-------------|--------------|
| | 10 | EM34 | 10.00 | PY33 | 2.80 | 6AS6 | 6.00 | 69C7 | 3.00 |
| AZ31 | 4.00 | EM81 | 2.50 | PY81 | 1.80 | 6AS7G | 9.90 | 69G7M | 2.80 |
| CL33 | 6.00 | EM87 | 2.50 | PY82 | 1.80 | 6ATB | 2.80 | 85J7 | 1.00 |
| DY86/7 | 1.80 | EN91 Mul | 7.50 | PY83 | 1.80 | SAUSGT | 6.00 | 69K7 | 2.00 |
| DY802 | 1.50 | EY51 | 3.50 | PYBB | 2.00 | BAUB | 2.80 | 69L7GT | 4.80 |
| EBBCC | 6.05 | EY86 | 1.75 | PY500A | 4.00 | SANSA | 4.00 | 6SN7GT | 4.80 |
| E180F | 4.80 | EY86 | 1,75 | PY800 | 1.80 | 8B7 | 4.00 | 6SS7 | 1.00 |
| E810F | 25.00 | EY500A | 3.00 | PY801 | 1.50 | 686 | 4.00 | GUBA | 1.50 |
| EABC80 | 1.96 | E280 | 1.50 | OOM02-6 | 19.50 | 6BA6 | 1.80 | 6V6GT | 4.25 |
| EB91 | 1.50 | E281 | 1.60 | QQV03-10 | 6.00 | 6BA7 | 6.00 | 604 | 2.00 |
| EBF80 | 1.60 | GY501 | 3.00 | QQV03-10 Mu | | SBE6 · | 1.50 | 6XSGT | 2.80 |
| EBF89 | 1.50 | G232 | 6.60 | QQVQ3-20A | 25.00 | 6946 | 2.80 | 12AT7 | 2.25 |
| EBL31 | 12.60 | GZ33 | 4.80 | OOVD8-40A M | | 6BJ6 | 2.25 | 12AU7 | 2.26 |
| EC91 | 6.80 | GZ34 GE | 7.80 | OV03-12 | 10.90 | SBNS | 2.00 | 12AX7 | 2.25 |
| ECC33 | 7.50 | G237 | 4.50 | R18 | 4.00 | 6BQ7A | 3.80 | 12AX7A GE | 7.00 |
| ECC35 | 7.80 | KT61 | 7.80 | R19 | 1.00 | 6BR7 | 6.00 | 12BA6 | 2.60 |
| ECC81 | 2.25 | KT66 | 15.00 | SP41 | 6.00 | 6BR6A | 4.00 | 128E6 | 2.80 |
| ECC82 | 2.25 | KT65 GEC | 36.00 | SP61 | 4.00 | 6BS7 | 6.00 | 128H7A GE | 6.80 |
| ECC83 Sinn | mrs 2.25 | KT77 Gold L | ion | U19 | 10.00 | 6BW6 | 4.50 | 128Y7A GE | 7.00 |
| ECC85 | 3.50 | | P.O.A. | U25 | 2.50 | 69W7 | 1.80 | 12E1 | 20.00 |
| ECC88 | 4.75 | KTBB | 15.00 | U28 | 2.50 | 6926 | 2.80 | 12HG7 12GN7 | |
| ECC91 | 2.00 | N78 | 9.80 | U37 | 7.50 | 8C4 | 1.95 | 30FL1/2 | 1.80 |
| ECF80 | 1.80 | OA2 | 2.70 | UABCBO | 1.80 | 808 | 3.80 | 30P4 | 2.50 |
| ECH35 | 3.80 | 082 | 2.70 | UBF89 | | 6C86A | 3.00 | 30P19 | |
| ECH42 | 3.80 | l oca | 2.00 | UCH42 | 1.59 4.00 | 6CD8GA | 5.00 | 30PL13 | 2.50 1.50 |
| ECH81 | 3.00 | 003 | 2.00 | UCH61 | | 6CL6 | 3.76 | 30PL14 | |
| ECL80 | 1.60 | PCBS | 2.00 | UCL82 | 2.50 2.00 | 6007 GE | 5.25 | 300B(PR) | 1.80 |
| ECL82 | 1.60 | PC88 | 2.00 | UCLES | 1.00 | 6046 | 6.00 | 572B | |
| COL OO | | 2000 | | لمنت | 2.00 | | | 21.00 | 70.00 |

ECLES E ESTA E ELLA PC92 PC97 PC900 PCF80 PCF806 PCF806 PCF806 PCH200 PCL82 PCL83 PCL83 PCL84 PCL85 PCL85 PCL85 PCL85 PCL85 PCL86 PCL85 PCL86 PCR66 PCR6

62.00 6.00 5.25 4.00 2.80 4.00 3.80 4.00 4.80 1.00 1.95 8.80 4.80 2.25 25.00

Open daily to calliers, Mon-Fri 9am-4pm — Closed Saturday, Valves, Tubes and Transistors Over 6000 types available from stock.

Terms C.W.O. and Visa Cards accepted Orders despatched

Ouotations for any types not listed S.A.E.

Poet and packing £1.00 per order + VAT

Fax: 081 684 3056

5.00 16.80 52.80 27.80 25.90 16.00 16.00 12.00 18.00 18.00 18.00 18.00 10.00 12.00 12.00 12.00 12.00 12.00 12.00 12.00 12.00 13.00 10.00 10.00 10.00 10.00 10.00 10.00 10.00 10.00 10.00 10.00 1



EXCITING

SPECIAL

6 - resistance ranges to 20M of Diode and transistor test. AC/DC volts ranges, 5 ranges AC/DC current to 10 amps. Also continuous transitation of the continuous and transitation of the contin

£23.95 UK post etc £2.00. Poet free when you Buy Two!

Instrument stockists for # Harneg Scopes

Black Star # Thurtby # Thandar # Test Lab
Always special offers for callers. SPEAKERS

SPEAKERS
FOR PA.
DISCO
AND HIGH
POWER
CAR
SYSTEMS
BOSS/mid venied coll \$2,95
15 250 went (a00w may) HD Bass
16 250 went (a00w may) HD Bass
17 250 went (a00w may) HD Bass
18 250 went (a00

OPEN 6 DAYS A WEEK FOR CALLERS OR TELEPHONE **ORDERS**

ALL PRICES INCLUDE UK VAT

DISCOUNTS FOR QUANTITY AND EDUCATIONAL

Ferther Special Instruments Offers - white stocks lest 51300 AC Comp mater with case 0/600x, 0/3004, 0 - IX ohm \$29.95 M265 Add on Comp mater for Dmm's 0/10004 \$12.95 0/W6600, True power digital with meter, 0/6kw, 1000 VDC, 750 VAC \$35.95 Brand new ASTEC SW mode THINK power supply

ONLY £12.95 (LM CONT ON E 2.05) HEARY

404 EDGWARE ROAD, LONDON W2 1ED Tel: 071-724 3564/071-258 1831 Fax: 071-724 0322

NITH SUPPLEME SEND \$4 PO/CH Callers \$2.00 FREE to Trade/Educatio

· II ma

19 range 3 1/2 digit mm

FEATURES: Pocket Drmm with 12mm display. AC/OC voits, 6 ranges DC current to 10 amps. resistance ranges: Diode test, With leads, battery and instructions

ONLY £10.95

355 Cressing Road, Braintree, Essex CM7 6PE

R. W. GRAPHICS



DIARIES

Tel. 061-684 1166

VISA

Amateur radio diaries with navy or maroon covers A5 Desk - £4.20 + 80p p&p - Pocket - £2.70 + 50p p&p

LOG BOOKS

Containing amateur radio information 50 page £1.65 + 60p p&p - 100 page £2.65 + 68p p&p

D.I.Y QSL CARDS

£2.55 + 70p p&p per 100 Please send for samples




- WIND DIRECTION
 OUTSIDE TEMPERATURE
- WIND SPEED MIN-MAX TEMPERATURE
- GUST ALARM
 - RELATIVE HUMIDITY
- GUST SPEED
- BARDMETRIC PRESSURE
- RAINFALL
- WDODEN CABINET • MAINS & 12-24V DC
- SUNSHINE ★ ★ All main readings at a glance ★ ★ SEND FOR

COLOUR BROCHURE

Prices from only £199

inc. VAT





R&D ELECTRONICS, UNIT 19, THE ST JOHN WORKSHOPS, MARGATE, KENT CT9 1TE. TEL: (0843) 221622

MAKE YOUR INTERESTS PAY!

Over the past 100 years more than 9 million students throughout the world have found it worth their while! An iCS home-study course can help you get a better job, make more money and have more fun out of life! iCS has over 90 years experience in home-study courses and is the largest correspondence school in the world. You learn at your pace, when and where you want under the guidance of expert 'personal' tutors. Find out how we can help YOU, Post or phone today for your FREE INFORMATION PACK on the course of your choice. (Tick one box only!)

| ranai | | AUGIESS | |
|---|------------|-------------------------------------|--|
| GCSE/GCE/SCE over 40 examina | tion subje | Address | |
| Electrical Contracting/ Installation | | Computer Programming | |
| Electrial Engineering | | Car Mechanics | |
| Basic Electronic Engineering (City & Guilds) | | Refrigeration & Air Conditioning | |
| Electronics | | TV, Video & Hi-Fi Servicing | |



radio amateurs

Books for



OSY OLD MAN TO

APPOINTED DISTRIBUTOR

AERIAL ACCESSORIES AND MASTS

JAYBEAM AMATEUR ANTENNAS

The white

RIGS, ANTENNAS, SWR BRIDGES, POWER SUPPLIES, TEST GEAR, COMPONENTS, MORSE KEYS, COAXIAL CABLES, ROTATORS, MICS, PLUGS AND SOCKETS, SWITCHES Call us on (0533) 553293

OR COME AND LOOK AROUND AT 60 Hinckley Road, Leicester LE3 0RB

BREDHURST ELECTRONICS LIMITED.

High Street, Handcross, West Sussex, RH17 6BW Tel: (0444) 400786 Fax: (0444) 400604

SITUATED AT THE SOUTHERN END OF M23 - EASY ACCESS TO M25 AND SOUTH LONDON

AERIAL ACCESSORIES

| | P&P |
|--------------------------------------|----------------|
| 16SWG Hard drawn copper wire£12.9 | 5 £3.00 |
| Large Ceramanic Egg Insulators£0.8 | 5 £0.30 |
| Small Ceramic Egg Insulators£0.6 | 5 £0.25 |
| "T" Piece Polyprop Dipole Centre£2.0 | 5 £0.25 |
| Deluxe Dipole Centre, 259 Socket£9.3 | 5 £2.00 |
| Self-Amaigamating Tape£4.3 | 5 £1.00 |
| 300 R Slotted Feeder, per metre£0.5 | 8 £0.10 |
| 450 R Slotted Feeder, per metre | 0 £0.10 |

SPIRO ANTENNA PRODUCTS

| PB1 | 1:1 Balun 2kW P.E.P | £17.95 | £2.00 |
|-------|----------------------------------|--------|-------|
| LC160 | 160Mtr Antenna Shortener (Pairs) | £24.95 | £2.50 |
| LC80 | 80 Mtr Antenna Shortener (Pairs) | £23.95 | £2.50 |
| T15 | 21MHz Traps 1kW (Pairs) | 239.90 | £2.50 |
| T20 | 14MHz Traps 1kW (Pairs) | 239.90 | £2.50 |
| T40 | 7MHz Traps 1kW (Pairs) | £41.90 | £2.50 |
| T80 | 3.5MHz Traps 1kW (Pairs | £41.90 | £2.50 |
| | PALOMAR | | |

| | | PALOMAR |
|-------|--------------|---------|
| (-100 | Noise Bridge | |

| | FALOWAIT | |
|--------------------|--|-------|
| RX-100 | Noise Bridge£69.95 | £2.50 |
| P-405 | Receiver Pre-Amplifier£129.95 | £2.50 |
| PF-300 PB 350-W | Scaf Audio Filter | £2.50 |
| | 3:1, 4:1, 5:1, 6:1, 7.5:1, 9:1, 12:1, 16:1 £26.95 | £1.00 |

CHALLENGER

- Launches RF from an elevated GAP
- Eliminates earth loss
- Comes pre-tuned
- Uses only 3 radials @ 25 feet
- Total bandwidth on 40, 20, 15, 12, 10. 6. 2 metres, 130 kHz on 80 metres

£229.95

VOYAGER IV

- From GAP, dedicated LF antenna now available
- 80 kHz on 160, entire band on 80. 40 and 20 metres.

£389.95



Phone for prices on Kenwood Icom Yaesu, and our wide range of accessories

BREDHURST ELECTRONICS LIMITED. HIGH STREET, HANDCROSS, WEST SUSSEX, RH17 6BW Open Monday - Friday 8.30 am - 5.30 pm Saturday - 9.30 am - 4.30 pm

NEVADA – THE RECEIVER SPECIALISTS

THE NEW DRAKE R8E COMMUNICATIONS RECEIVER

Drake, famous for their high quality receivers, introduce the new R8E - the only receiver you will ever need to own!

Frequency coverage 100kHz to 30MHz. With converter (optional extra) 35MHz to 55MHz 108MHz to 174MHz

- Multi mode reception AM, FM, RTTY, CW, USB, LSB Five built-in filter bandwidths • Built-in pre-amp and attenuator • Multiple scan functions
- 100 memory capacity RS232C remote control Two VFO's Built-in noise blanker • Passband offset tuning • Selectable AGC
- Synchronous AM detector

£965



KENPRO KT22

2 metre hand-held An economical hand-held that has become very popular, Ideal for packet radio or for use through your local repeater.

11/2 watt output • Repeater shift . Tone burst . Supplied with mains charger £139



FAIRMATE HP2000 h/held YUPITERU MVT 6000 base YUPITERU MVT 8000 base YUPITERU VT125 airband ALINCO DK-X1 lyheld ICOM R1 lyheld BEARCAT 200XLT h/held BEARCAT 760XLT base

AOR AR2800 base/mobile

SHORTWAVE RECEIVERS SCANNING RECEIVERS LOWE HF150 LOWE HF225 ICOM R72 £659 YUPITERU MVT 7000 h/held £289 ICOM R100 £299 ICOM R7000 FORG £1120 6769 SONY SWIE SONY SW77 (new) £149 £299 £229 **SONY 5W7600** £235 **SONY 2001D** AOR AR3000 base/mobile AOR AR2500 base/mobile €695 SONY AIR 7 SONY PRO 80 £229

MBR7 (shortwave

KENPRO KT44

70 cms hand-held NEW low cost hand-held covering the full 70 cm amateur band.

- 11/2 watt output
- Repeater shift Tone burst
- · Supplied with mains charger



WE HAVE A LARGE SELECTION OF USED RECEIVERS CALL PAUL or JOHN FOR THE LATEST INFORMATION

Send in £2 for our full catalogue of Shortwave, Scanning, Amateur Radio and CB Radio Equipment.

FAST MAIL ORDER SERVICE

NEVADA COMMUNICATIONS

189 London Road, North End, Portsmouth PO2 9AE Telephone: (0705) 662145 • Fax: (0705) 690626



NEVADA MS1000

1000 memories • 500 -1300MHz (excl. 650-850MHz) • AM/FM/WFM Automatic tape recorder switching

£279

After the build-up, the ZA Albanian operations started with a roar as mentioned last time, but by the end one could find ZAs calling CO, so well was the demand satisfied. They have been reported everywhere from 1.8MHz to 50MHz in this country. But, alas, the operating manners were probably the

worst ever, on c.w. as well as phone.

Propagation

Propagation has been variable. There seems to have been something of a reconstruction process going on in the Sun at the time of writing, and I wonder what is to come once it all settles down again.

Gripes!

Now it's time to air gripes about contests! In a big contest, such as the ARRL DX or the CQ WW, some 4000 stations take part, world-wide. Such a 'biggie' will occupy the whole of the c.w. or s.s.b. sections of the bands for a weekend. The organisers argue that they can't restrict entrants. Smaller contests, on the other hand, often call for a restriction to segments of a given band. Considering that there are (to an order of magnitude) some million or so radio amateurs, of whom around half hold h.f. licences, then it seems that 4000 are holding a half-million to ransom. The question must therefore be posed: how can contest organisers NOT restrict entrants to a segment only of the bands?

It has become all too common for serious s.s.b. contest and DX operators to over-modulate quite deliberately in order to 'clear some of the QRM awayl' Contest organisers can legislate against this practice in their rules, and disqualify a few offenders for the benefit of the many.

As for DXpeditions, some degree of control over split-frequency operation is needed. Perhaps there is room for the DXCC Desk to refuse to credit operations involving excessive splits. Contest and DX operators at the moment are anathema to the majority.

The 1.8MHz Band

On 1.8MHz this time, let's make a start with QRP enthusiast Leighton Smart GW0LBI of Trelewis, who has an FT-747 modified down to 5W; he says the 100W stuff is boring. His antenna farm has a 60m wire, end-fed for 1.8MHz (it's a super job on 7MHz too), a trap dipole for 3.5/7MHz, and monoband dipoles for 14/21/28MHz. The 1.8MHz c.w. made with F1MFI and DJ8WL, and G100TC on sideband.

Turning to writing sums up the position at John G3BD Q. John is busy with another book, but he did find time to snaffle ZA1HA who was CQing, for a new one on the band at 1817z. Others included RA1WB and RW9USA.

As for me, the past month has seen

HF Bands

Reports to Paul Essery GW3KFE

287 Heol-y-Coleg, Vaynor, Newtown, Powys SY16 1RA

a couple of attempts to get on the local Tuesday evening net, but not much that could honestly be described as activity!

The 3.5MHz Band

The 3.5MHz band is a little bit of the unknown, or as the old charts put it, 'Here be Dragons'. However, there is DX to be had, as some of our contributors can show. Eric G3LPS (Blackpool) spent about 10 minutes on the band, long enough to key with R50DPK and UD6DFA.

Mostly Europeans were worked on the key by Angie GOHGA (Stevenage), although G4EVS and G0NXA were hooked on s.s.b. As for the DX, there was a Gotaway in VE1AYY who was RST219 at a time when W1AW was 579.

Eric GOKRT (Welling) says this may be his last report for a while, as a house move is in prospect. However, the QRP from the Lake DTR3 plus Howes receiver got out to GOMPA, GOOXT, G4KIK, GD3FXN, DK1JD and ON5AG, all two-way QRP, plus the higher-power from GW0MYY and DA1JZ.

Up north now to **Don GM3JDR** (Auckengill), and c.w. with Z21HS.

Another keybasher is **Pat ON7PQ** (Kortrijk); Pat raised AA6TT, US8R, UA0Y/UZ0AM (Zone 23), ZA1A, RJ5R, ZA1ZSW, ED50PQ and 4X4DK.

Turning to Leighton GW0LBI, who managed to get his QRP over to G3IVF/QRP, G4WMI/QRP, DL3KTD/QRP, G4EMA, GM3RKO all on c.w., while a whiff of sideband sufficed for Y21CW and FISA.

The 7MHz Band

On 7MHz it's like the song says, 'It ain't what you do it's the way that you do it!'

Working on 7MHz, Don GM3JDR stuck to his key, and found HJ8RMC, LU9FC, 9H8F, UI7T/UA4HVV, JE1IHC, SV0MW/8, Z21HS, 9L1US, UJ1K, UL8BWO, UY8U, UA9LEG, XY0RR, YC2HAX, C9RAA, 4X4KK, ZA1A, ZA1QA and JW0B.

"Laid low by a 'flu' bug" says **Ted G2HKU** (Sheppey) of his list. Still, he
did raise 6W1QB, N4HF, ZA1A and
ZA10A

A quick listen on 7MHz and Don G3NDF (Yeovil) entered a sideband contact with ZA1A into his log before moving on.

Pat ON7PQ likes this band, and he booked in 6W6JX, 9K2LX, 9H3JR, ZA1QA, UI8QU, ZA1ZXV, JA6HW, OX3FV, ZA1A, 4K1AFM, K6NA/KL7, CO2MA, 3C1EA, VK2DXI/9M2, JT1/SP5DRH, OK3CLA/5N3, YV1AD,

PJ2AM, XE3AAF and 6W1QB, all c.w.

A change of antenna helped Angie GOHGA to key with ZA1HA, 4X4NJ, 9H3PF, 9L1US, NA4K, W4BQF, N3AM, K5KG/2, W1GUE, K1WQM, KW1C, W3WKX, EA6/G3VW, EN3A, R3DIR, UL7MG, UA9CK and UA9CM.

The key of Eric G3LPS helped him to VK6NV, ZA1A, 7Z1AB, GU3MBS, UA0LH, UA0FZ, OK3CLA/5N31, R3DSR, VP2M/AA5AU, R50DPK, LX/PA3CQR, ZS6ANL, VK5FE, a weak DU4GX, 9H3GK, JT1/SP5DRH for a new one, ZA1QA, UL8LWO, UI9ACQ, 5B4ADA, UA0WW, ZA1HA, PY8RR, 9K2KM, UA0AF, 4J3GM, UW0AF, UW0WW, IU3GRM, UW0WB, DM0T, UF7FWW, FFOXX, 40VA(QSL via YU4IBH), 9H3JR, DL4MCF/5B4, CX4SB and VK2DX/9M2.

Mary GONZA says she worked a few USA stations on the band, but regards them as nothing exceptional.

The WARC Bands

On the WARC bands this month, let's start with Don GM3JDR, who used 10MHz c.w. to make QSOs with VS6BI, C9RAA and FW/AA7AF; 18MHz for V63WW, UA0ZC, SV/W7SW, VP2M/AA5AU, ZS9/DJ7XG/P,4K1A,ZA1A and ZA1ZXV. Lastly, 24MHz to raise 4S7/G3REP, VK1FT, 4K1AFM, 9M2AX, ZS6AJS, VP8GAV, C06CG, YS1JBL, YN/SM001G, UIBDX, RJ4X and ZC4DG. On sideband, ZA1ZXV and 4J3GM were also worked.

Another one for the key was Ted G2HKU, and on 10MHz his crop included VK3BXN, W4DHZ, W0LR and ZA1HA. While 18MHz came up with EA6EJ and ZA1QA.

The s.s.b. offering from Vince 9H1IP (M'Scala, Malta) notes 9K2ZZ, 3X0HNU, RJ4X, PY0FF, UI8DX, HC8GR, VP5VEQ, YL2EG, VP9MN, VP2MR, V63AO, UF6FL, 7Z1IS, 5H3RA and 4J3GM. As for 18MHz, OD5ZZ, UL7ACI, 9M2HB, 9K2ZZ, 4S7EA, LY1BY, YV5DEH, HK4EB, UF6FL, VP8GAV, 3C1EA and VP8CFM (S. Orkneys).

On to Don G3NOF, who tried 18MHz and found HV3SJ, VK4CRR, and 4J3GM; plus 24MHz contacts with C06CG, ES1QD, HB0/DL1MFQ, HC2AQ, HC8GR, HF0POL, J39CM, JT/SP5DRH, K6YRA, KK60B, VE6XD, VE7PER, VP2M/G0AZT, VP9MN, XX9AW, ZA1ZSW, ZB2AZ, 4J6LQ, 5N31CEP and 5V7G.

Pat DN7PQ seems to have given the WARC bands a bit of a bashing this time! Dn 24MHz c.w., he noted V85KX, J73A, 4K1A, S79CW, VP9/WB2YQH, OX3FV, 4J3GM, 3X0HNU, HZ1HZ, TA2A, DK6WL/5B4, UD850DC, KP2J, JT1CD, HC5AI, FR5GL, JD1ALM, J28FO, RJ4X, ZA1QA, ZP6CW, JT1KAA, J40HS, U18DX, FY5FA, CE3ZW, JT0CO, 4U1ITU, YN/SM00IG, FY5FP, ZA1A, 5B40G, ED50PQ, VP2M/AA5AU, JT1/SP5DRH,

3B8CF/3B7, 3D2VJ, Z24JS, 8J9SPO, S79MX, ZA1ZSW, A25GH, KL7XD, XUOJA and FK8FS. Turning to 18MHz, he noted V24TV, KP2J, 4J3GM, ZP6CW, WH6LW/KL7, ZA1QA, VK6HD, 4K1AFM, KL7CYL, T20VJ, J40HS, JT1/SP5DRH, ZB2CN, ZA1A, KP4DJ, VP2M/AA5AU, VS6UW, 4U1ITU, 5B4ADA, ZS9/DJ7XG/ P, HI8A, 6W6JX, FK8FS, HC5AI, LU3HAN, FW/AA7AF, S79MX, 3B8CF/ 3B7, 5H3RA, 5H3RA, ZA1ZSW, V51/ DJ7XG, N4JQQ/C6A, KH8/W6YA, ZA1ZXV, XU0JA, W1NU/VP9, 3D2VJ, 8J9SPO, V85KX, VQ9QM, SU1HV, CE8IVH and KP4DJ. The 10MHz activity also produced the goods by way of FW/AA7AF, YV5DIA, E05DPQ, JT1/ SP5DRH, ZA1A, 3D2RW/R, ZA1ZXV, 9J2HN, EA8BVP, KH8/W6YA, EA9KD, ZA1HA, YS1AG, JJ1VKL/4S7, 5H3RA, S79MX, 4X4MU, CT3M, J40HS, PZ1DV, ZK2XD, KP2A, ZA1ZXV, RJ5XV, UA0ZC. LU7EE, N4JQQ/C6A, HI8A and KC4DWT.

Problems!

Possible problems for DXers, as VK9WI has been heard around, calling for QSLs via VK9NS. Jim advises DXNS that there is currently no amateur on Willis Island.

The ZL8GBS call issued for Kermadecs operation came unstuck. I heard that the Conservation Department refused permission for operation.

With luck, Jim Smith's S2 operation will have come and gone by the time you read this; VK9NS hopes to send the documentation from Dhaka to ARRL.

It seems 905EE went QRT, due to the political problems there, and he will not be returning.

The 28MHz Band

A short burst from the GW3KFE antenna on the 28MHz band one morning, netted sideband contacts with RA9WF and BY5RA, plus a c.w. contact with JA9TSI.

The key of Angie GOHGA accounted for ZA1HA, N5CG, KG40, N6BV/1, N1GKE, KT2I, UV3AKI, UI8GDN and RB5BM.

Mary GONZA came from Kirkby-in-Ashfield to the Leicester Show for a chat and met everyone on the *PW* stand. She had a play on 28MHz s.s.b. forJY5BJ,8R1RBF,YC1FCC and ZA10A. Incidentally, GONZA is now the RSGB's RLO for Notts.

Down West now, to Yeovil, where Don G3N0F notes CP6RP, J73VE, JA1SGX, JA9LJI, JH4DIT, NP2Q, UH8EA, VE4NC, XN50A, XX9AW, ZF2NT, ZA1DX, ZA1HA, ZA1QA, ZA1ZXV, 5V7JG, 7Q7BX, 9K2LX and 9L1US. Don also mentions that XX9AW, who is a Yeovil club member, has moved his sked times to 28580kHz at 0900GMT on Sundays; if nothing is heard then try again an hour later. The QSLs are to KU9C.

Pat ON7PQ stuck as always to his

keyer, and entered 7Z1AB, ZA1A, ZA1QA, XUQJA, 9K2LX, BV2DA, BZ4RA, J37A, 4K1B, TA2DA, RA0FA, HR3/ K5MK, HI8A, 4K1A, ZA1DX, VP2M/ AA5A, OA4BCZ, ZA1HA, HZ1HZ, FR5GL, YJ0ARW and V31RA.

A return to the fold by Chris G4LDS, who seems to have got around a little since he last reported about a decade ago. Chris worked ZS6AIS/P/7P8, EA6/DL6RDE, 9L1US, CX4GL, 5B4SA, SV3AQR, 5B4ES, FR5DX, all W call areas, CN8EC, VP8CDL (QSL lan, Box 260/MPA, Stanley, Falkland Islands), LU1CF and ZA1QA.

Just a few between the 'flu' bugs and the house-painting for Ted G2HKU, by way of 4K1A, UA9AON, W5RLT, KC60DW and ZA1HA.

A change of mode now and again suits Don GM3JDR. On the keyhe found BV2DJ, BY5RA, BZ4RA, BZ4SBF, 3B8FO, HL1KXS, YC3OSE, LU1AO, YN1CC, EX8V, LU2ABR, ZD8WD, LU6HDC, LU2EPN, NP21, PZ1DY, CE8FGC, RA0FB, NJ1W/DL9, ZL2AKS, VK3YU, VK2DOJ, J28FO, J40HS, UI8DX, ZAAI, ZA1HA and Z21HS. As for phone, how about P29DX, UL7LL, 5B4MF, VP8CFM, FR5ZN, CU2BS, A45YT, A22AA, ZA1QA, ZA1ZXV and 9K2LX.

Arch-QRPer **GWOLBI** worked WB2QAP/QRP, K2LGJ/QRP both on the key, TK0MG, V29W, 4U1ITU, CU3AK, Y06KEA, WB7RFA/VP9, 5B4ES, EA9IB, SM0MG, I0BAM all with low-power sideband, and ZA1HA with just 1W of s.s.b.

The 14/21MHz Bands

Space closes in, so we've had to cut. Ted G2HKU mentions 9H3PF, HK3RQ, KC9T, ZA1HA, ZA1QA, ZL4IJ, W4DHZ on 14MHz, while 21MHz was used for K1RM.

Now Don GM3JDR; 14MHz c.w. for UA70XWW, HC1MD/HC0, XY0RR, UA0QHU, UW0FP, 3C1EA, 4K3/UA9XLZ, 3W/4K20T, OK3CLA/5N0, 4K1ADQ, ZL1AMN, ZA1A, ZA1HA and 4K1AFM, while s.s.b. accounted for ZA1HA. On 21MHz, s.s.b. was the mode for ZA1ZVX, and c.w. for BZ4RA, UA0CKA, RM8MD, VK3VD, ZL1MH, LU2BRG, HL2KAJ, PY7SA, PY6BG, 4K1ADQ, HL5JAC, A25GH and ZA1HA.

Finally, GW0LBI who made it to CR6A and ZA0RS with QRP sideband on 14MHz and 8P9Z, NN3Q, W3AP, HB0/HB90AN and N3RM, all on 14MHz sideband QRP.

Deadlines

Deadlines are a bit tight this time. Please send your news to reach me at the address at the head of the column, to reach me by December 14, January 1 and February 1. Meanwhile, hope you all enjoy your Christmas and New Year!

Solar Data for October 1991

During the last week of September and the first week of October, one of the sun's more active regions was facing the earth and a number of small flares were recorded. On October 1, a proton event, measuring 12 particle flux units, started a magnetic storm which continued for a number of days. This event gave rise to a number of small scale auroral openings reaching up to the 144MHz band. The solar flux level, at a high of 221 units on October 2, declined to 182 units by the end of the week.

During the period between October 7-20, there was a fall in the sun spot, solar flux and geomagnetic levels. On October 8 the geomagnetic A index reached 30 units, but dropped to four units by October 12, and then remained at a very quiet level between October 14-20 producing excellent propagation on the 50MHz band.

From October 21, continuing through to the end of the month, there was an major surge in solar activity as solar region 6891 rotated into view. There were 17 M type flares on October 24 and four X type flares on October 27. It is interesting to note that apart from these two days, the UK-Far East path on 50MHz remained open between October 14-26.

On October 27, the geomagnetic A index rose to a sub-storm level of 37 units, averaging 21 units for the period. Numerous auroras were recorded, events on October 28 and November 1 being particularly good and reaching up to the 430MHz band.

Auroral activity has been excellent during 1991, lending credence to the experts view that July 1989 was the sunspot maximum for solar cycle 22. Maximum auroral activity does not take place at the peak of the sunspot cycle but lags it by approximately 36-48 months.

Back-Scatter

VHF Up

Reports to
David Butler G4ASR
Yew Tree Cottage
Lower Maescoed, Herefordshire HR2 0HP

Forecasting Conditions

Conditions on the 50MHz band were tremendous during the Autumn and this state is likely to continue throughout the winter period. The openings to the far east have now ceased, being replaced by paths to the Caribbean and North America. Look west between 1130-1430UTC if you want to work into these areas.

If conditions are enhanced it may be possible to contact areas of central and western USA, around 1530-1730UTC. Keep a look out also for the winter peak in Sporadic-E. It might even reach 144MHz! Auroral activity will probably continue, so don't forget to beam north and check the bands from mid-afternoon.

Aurora!

During the first and last week of Octobertherewere a number of auroral openings which allowed many operators to make contacts up to 2000km from the UK.

At my QTH (1081), I managed to catch auroras on the 144MHz band on October 1-2 and October 26-30. Most of these openings were fairly weak, only allowing contacts up to 500-600km but events on the 21st, 28th and 29th were much better. Unfortunately, the change from BST to UTC meant that many UK operators lost an hour's operating at a time when the aurora usually produces the best DX. On Oc-

tober 21, I just managed to catch the end of the event, working LA9BM (JP40) and SM4KYN (J079) around 1725UTC.

It was a similar case with the large scale aurora on October 28. This event must have been very good, as I only operated for the last 40 minutes, but still managed to work nine countries, including HB9DFG (JN37), HG1WD (JN87), HG8CE (KN06), HG0H0 (KN07), OK2BFH/P (JN99), OK3EA (JN88), SP7LIH (J091), SP9AGV (J090) and RB5PA (K021) at 1890km. On the following day, from 1700UTC, LA3NGA (J049), LA6VBA (J048), SM5BSZ (J089) and a page full of German stations found their way into the log.

There was an even better opening on November 1, but the gale force winds and high static levels made me think it might be better to go QRT on this occasion. I did manage to sneak in one contact with UZ2FWA (K004) Kaliningrad, before I tilted the tower over!

lan McCabe G0FYD (ID83) worked LA3NGA and SM4KYN, on the 144MHz band, in the aurora on October 21 and heard ES2XM at 1641UTC, but couldn't work him. Ian was fortunate to be around at 1330UTC for the start of the event on October 28. His first contact, at 1338UTC, with OK2KZR (JN89) was followed by c.w. contacts with OK1HAG (JN79), DK1MDK/P (JN79), SP5EFO (K002), SP9EWU (J090) and strings of Germans. At 1715UTC, he heard LY2WR (K024) but despite calling him for 20

Fig. 1: GI4SJB/P operating on 70MHz from Co. Down.



minutes he couldn't attract his attention. Ian mentions that he only heard LY2WR work one UK station, G4SWX.

On October 29, he discovered an early morning aurora, between 0800-0845UTC, but could only find G6YJD on s.s.b. although the Lerwick beacon, GB3LER (144.965MHz) was 57A at the time. In the evening event, Ian contacted a number of LA stations in JO48, JO49 and JP40.

Steve Damon G8PYP (1090) discovered the aurora on October 28 at 1600UTC and went on to work many 144MHz s.s.b. stations. They included DG1KBY (JO30), DG5DBK (JO31), DG6YGG (JO41), DB8KJ (JO30) and DL8SCQ (JN48).

A number of operators concentrated on the 50MHz band to pick up new squares and countries via the auroral openings. **Terry Chaplin G1UGH** (J002) found a weak event on October 2 at 1800UTC hearing GM3WOJ (1077). The aurora faded out with him at 1840UTC.

Ela Martyr G6HKM (J001) had a great time during the opening on October 28. During the afternoon she worked into G, GD, GM, GW, DL, EI, ON,

OZ, PA and SM, gaining two new squares, EI8EF (1054) and SM7NNJ (J086). Ela also found time to QSY to the 144MHz band, to make 13 s.s.b. contacts including DG8DAE (J041), EI2ONB (1063) and EI4AQB (1053).

Meteor Scatter

Gordon Smith GW6TEO (1071) is keen on meteor-scatter and is now active on s.s.b. with an Icom IC-271E, a pair of 4CX-250B's and a 17-element Yagi. He reports that his first ever 144MHz m.s. contact was with IK0BZY (JN61), completing the QSO in 25 minutes.

Dave Hilton-Jones G4YTL (1091) made good use of the Perseids shower, picking up four new squares, ES0SM (K008), LA8KV (JP52), OY/G4DHF (IP61) and UV1AS (K059), at a distance of 2143km.

Graham Peyman GOKON (1080) is another operator who has cracked the 2000km barrier. On August 12, he completed with OH2BYJ (KP20) to give him his best meteor scatter DX of 2001km.

Jonathan Eastment GW4LXO has been active on m.s. for a number of years and has noticed a great deterioration in the s.s.b. random operating procedures used by many stations. He comments that operators never seem to give the callsign of the station they are working and frequently they receive 'roger' reports from their QSO partner.

There are two obvious errors here. Firstly, you MUST always transmit the callsign of the station you are working as well as your own and secondly, a roger report cannot be sent unless BOTH callsigns and reports have been received.

Very simply, if you do not transmit your own callsign, then the contact does not fulfil the basic requirements for a contact and the QSO is not valid. Unfortunately, this bad operating practice is not just restricted to meteor scatter working, but has spread onto many of the amateur bands. How many stations have you heard on the 50MHz band, 'working' a DX station, but not sending his callsign? For a valid QSO you MUST send both callsigns. It is not optional!

During the Perseids meter shower, GW4LX0 (1081) worked EA3KU, HB9FAP, I1KTC, I2FAK, IN3TWX, IK6MMJ, OY/G4PIQ, SM7FWZ, YU2CCY and ZB0W, bringing his total of DXCC countries up to 49.

John Hoban GOEVT (1093) didn't think much of the Perseids shower. He reports that there was plenty of activity on the 144MHz random frequency but the bursts were generally of quite short duration, although strong. When a long burst occurred, it caused pandemonium on the frequency. John wonders how many stations were worked properly, when most operators were not giving both callsigns. He was sure



Fig. 2: PA3FOC and PA3BZL. Photo by G4VXE.

many operators thought they were working a DX station who, in reality, was working someone else.

Coincidentally, John suggests that I make a comment in the column, on the correct procedures. I'm only too happy to oblige! If you want to make valid m.s. QSOs and are unsure of the up-to-date way of doing it, send me an A4.s.a.e. and I'll gladly send you my 10-page m.s. information pack.

To participate in the Perseids, GOEVT bayed a pair of 14-element Yagis, 4.13m apart, but was disappointed with the results. Each Yagi was setup individually for a low v.s.w.r. and then combined together with a MET power divider and Westflex-103 feeder to give a resultant v.s.w.r. of 1.25:1 at 144.250MHz.

The horizontal beamwidth was narrower, but the antenna system didn't seem to be any better than a single Yagi. John wondered if I had any thoughts on this matter? My first reaction was to blame it on the propagation mode, perhaps suggesting that by cutting down on the antenna beamwidth, it was effectively letting the antenna system 'see' less volume of sky and therefore less meteor trails. In fact, this theory can be verytrue but I suggest that in this case, John was actually looking for something that is very difficult to quantify.

Measuring the performance of an antenna system is very subjective, especially if you don't own a professional antenna range. In practical terms, combining two Yagis together will give you no more than 2.5dB additional gain, maybe less than 2dB if you can't solder properly! I guess it would be very difficult to differentiate between two systems, even if you had both up at the same time. It's even worse if youtry to compare them weeks apart! Doubling up on your antenna

Annual c.w. ladder

| | | Bane | (MHz) | | |
|---------|----|------|-------|-----|--------|
| Station | 50 | 70 | 144 | 430 | Points |
| G4ASR | 48 | 49 | 335 | _ | 432 |
| G4OUT | | 40 | 142 | | 182 |
| GOFYD | 10 | | 37 | | 47 |
| G0EVT | 17 | | 11 | | 28 |
| GW4VVX | | | 11 | | 11 |
| GM4CXP | | 1 | 6 | | 7 |

Number of different stations worked since 1 January 1991 system can be worthwhile, but don't expect to see a tremendous change in performance.

The following data, concerning meteor showers occurring in the next few weeks, will help you determine in which direction to beam at specific times and when the shower is below the horizon.

The Ursids meteor shower occurs between December 16-23, with maximum activity occurring on Sunday 22nd. The best direction is on the eastwest path, although other beam headings during the 24 hours can be quite successful.

The Quadrantids meteor shower will be encountered between January 2-6, peaking sharply on Saturday 4th. Between 0100-0400UTC beam southeast or north-west, 0400 to 0600UTC beam north or south, 0700 to 1000UTC beam east or west, 1200 to 1700UTC beam north-east or south-west. The shower radiant is low between the hours of 1500-0000UTC and is therefore not very usable for meteor scatter. I have always found this shower to be particularly good to Scandinavia in midafternoon.

Moonbounce

The first leg of the ARRL e.m.e. moonbounce contest, held on October 26-27, was marred by a 500° Kelvin sky noise temperature, an aurora and drizzle which caused power line hash. Not very conducive for weak signal operation! Single Yagi stations suffered considerably, although a number of stations reported contacts. Faraday rotation, that is the twisting of a signal's polarisation, was very noticeable and stations would become audible for about five minutes or so, and then disappear for up to 20 minutes before reappearing again. Stations with four Yagis or more fared a little better of course, but many reported that signals were very weak, especially at moon

Using a single 4218 Cushcraft Boomer, I heard a number of 144MHz stations, at moon rise and moon set, including DL8DAT, F6EYM, SM5FRH, N5BLZ, W5UN and KB8RQ. I only managed to work one station, W5UN, at 0834UTC on October 26, when the moon

was at 18° above the horizon.

John Regnault G4SWX (J 002), with the advantage of four Yagis and elevation control, worked 45 stations on the 144MHz band including HA2RG, LZ2US, N1BUG, K2GAL, K13W, N5BLZ, W5UN, WA1JXN/7, K7CA, W7FN, KB8RQ, W0HP and VK3AMZ.

The 50MHz Band

As predicted, the 50MHz band was in tremendous shape during October with openings to Africa occurring on virtually a daily basis. Most of the regulars appeared in many UK log books, producing an almost definitive list of active African 50MHz countries; A2,CN,TR,TU,Z2,ZS,ZS9,V51,5V,7Q, 9J and 9L.

The month also saw some of the best propagation to the far east to occurthis solar cycle, with continuous daily openings between October 14-26. Ouring this period many UK operators worked or heard BV2DP, KG6UH/DU, JAS, KG6DX, VK2, VK3, VK4, VK6, VK8, VS6WV, VS6XMQ, XX9JN and YC2ASB, with October 19 being regarded by many as the best day since records began!


This good propagation continued into November, with an excellent opening to South America occurring on November 2. Stations worked from the UK inthis opening included CO2KK, CX8BE, CX8BHI, HC1BI, HC5K, KP2A, KP4EIT, KP4EOR, many LUs, PJ2KI, PJ4/ WA3LRO, many PYs, T12HL, YV4AB, YV4DDK and 9Y4VU. Some stations also reported hearing K1TOL, WA4LAF and VE1YX via back-scatter. It really is going to be a very good F2 winter season!

Geoff Brown GJ4ICD (IN89) doesn't miss anything and October was no exception. In addition to working everything that was contacted in the UK (!) Geoff also found LU4EJ (GF11) on the 7th, LU2DEK, PYOFF and PZ1EL on the 9th and KG6DX on the 13th. On October 14, he worked VK2FLR (QF560D), a new UK distance record of 17239km. And so it continued, KG6UH/DU and KG6DX on the 16th, XX9JN and YC2ASB, for square 482, on the 19th.

Ela G6HKM, made her first QSOs with VK this season by working VK6PA (QG89) on October 14 and VK8ZLX on the 17th. On the 19th she worked VK4ALM (QG56), VK4FP, VK4FNQ and VK4GUN, all in QH30, and followed that up by working VS6XMQ (QL72) for a new country and square. She also heard VS6WV but didn't join in the pile

It's a great pleasure to receive a report, via packet radio, from **Steve VS6XMQ**, the Honorary Secretary of HARTS, the Hong Kong National Society. Not only is Steve a well-known 50MHz DXer, but he is also a devoted *P W* reader and claims to be one of the last of the breed of home-brewers in Hong Kong. He mentions that he is presently building the PW 'Otter'

Fig. 3: OS Locator Award.



The 70MHz Band

John Bruce GI4SJB was very active on the 70MHz band during 1991, participating in all RSGB 70MHz cumulatives, the Trophy contest, v.h.f. field day and WAB contests. The photograph Fig. 1 shows GI4SJB/P operating from his usual location, Carrowreagh Hill, Co. Down (1074CO).

50MHz receiver, and the G4WIM 50MHz multi-mode transceiver. Steve

sent in a long list of DX that he worked

in the summer of 1991. It is interesting

to note that the UK are now, or will

soon be getting, propagation to the

same areas. Countries or stations that

have not yet been worked from the UK include $\,$ BV2DQ, $\,$ VU2AID, $\,$ XU1U $\,$ and

XX9TDM. Keep a look out for them during February and March 1992.

During June, he made a trip to Pigeon Top, Co. Tyrone but the expedition was literally a washout. Torrential rain and gale force winds coupled with very poor propagation meant that only G1SWH and GI8AYZ went down in the log book. John intends going back to Co. Tyrone, and also to Co. Fermanagh during 1992. On the home front, all the antennas have recently been taken down, in preparation of a move to a better v.h.f. QTH.

lan Booth G7HRP (1083), located in Manchester, is now QRV on the band and reports that local stations, G1HBE, G1ITS and G8HDS are also operational. They all monitor 70.450MHz, mainly during the evenings and regularly hold a net on 70.400MHz.

On October 20, I participated in the 70MHz c.w. contest but found very little activity. Despite trying very hard, I only managed to work 17 stations, my best DX being with G3FIJ (J001) at 262km.

The 144MHz Band

Except for the auroral activity which occurred at the beginning and end of October, there was very little else to report, apart from a late night tropo opening to Spain on October 2. In this event, both G6HKM and G8PYP worked EA1CJT (IN63) and EA1TA (IN53).

The 430MHz And Microwave Bands

Tropospheric conditions were not very good during October, although G6HKMdidmanagetowork HB9/F1FHI/P (JN36) on the 430MHz band during the contest on the 6th. Ela reports that activity during the first 1296MHz cumulative on October 8 was poorly supported with only nine contacts being made, but the second session on the 24th was much better with 20 QSOs going in the log. However, it was situation normal for the 1296MHz fixed station contest on October 27 when only 13 stations were worked.

John G0EVT has found very little in

the way of DX on the 430MHz band recently. He did, however, manage to make a few s.s.b. QSOs into Holland, on October 5-6, during the IARU u.h.f. contest.

DXpedition Update

Reg Woolley GW8VHI (DA1RG) has provided a DXpedition update. He will be active from 1071 and 1072 between January 2-4. He will be using an FT225RD, a pair of 4CX-250Bs and a 14-element Yagi and will primarily be active via s.s.b. meteor scatter. Skeds can be made via his DA1RG address, 431 MU, Flugplatz Elmpt, D-4055 Neiderkruchten 1, Germany.

During August 1991, the joint Swedish-Estonian expedition group ESOSM operated from Saaremaa Island (K008XL), in the Baltic Sea. The results were extremely good with 525 QSOs in 111 locators and 26 DXCC countries being made on the 50MHz band. On 144MHz, 508 contacts, 182 via aurora and 144 via c.w. meteor scatter, were made in 161 locators and 26 countries. The best DX during the aurora was Gl40TC at a distance of 1767km. On the 430MHz band, a total of 50 QSOs were made in 23 locators and eight countries.

The 144MHz expedition by PA3BZL and PA3FOC to Ischia Island (IC8), as reported in the October issue of PW, unfortunately had to go QRT after only one day's operation because of serious TVI problems at the hotel where they were staying. As Tom SM6AFH comments in the Two Meter News Sheet, "Whatwe can learn from this is that it is better to do it the hard way with a tent, generator, mosquitoes, at a remote spot." Fig. 2 shows Rene PA3FOC and Evert PA3BZL, at the Weinheim v.h.f. meeting, catching up on the latest v.h.f. news!

OZ Locator Award

The OZ locator award, shown in Fig. 3, is available to all licensed amateurs for v.h.f, u.h.f. or s.h.f. contacts made with OZ stations after 1 January 1985. The requirement is to work at least 10 of the 13 locator squares in Denmark, a sticker being awarded for the last three squares.

The award is available for the following categories - phone, c.w., e.m.e., m.s., satellite + band. For example, 144MHz c.w. operation. Contacts made via active repeaters, cross-band or cross-mode do not count.

Applications for this award must include QSL cards, together with a list of the different contacts. Operators who have obtained the basic award, should, if they apply for the last three squares sticker, only forward QSLs and lists for these. The cost of the award is US\$3 or 10 IRCs and it can be obtained from EDR VHF Contest Manager, Georg Landbo OZ1FMB, Fasanvej 7, DK-7190 Billund, Denmark.

VHF Contest!

The RSGB Fixed station v.h.f. contests on the 70, 144 and 430MHz bands are being held between 1400-1600UTC on December 28, 29, 30 and 31. The contest exchange consists of RST, serial number, locator and county. The serial number starts at 001 for each band and continues sequentially every day. So, if you work 60 stations on day 1, you continue on day two with serial number 061.

To stimulate DX activity on the 144MHz band, the German VHF-DX Group, has organised an activity contest lasting one calendar year, commencing January 1 1992. For every contact over 500km, one point may be claimed. Repeat contacts with DX sta-

tions are not allowed.

The total score is the number of different DX contacts multiplied by the number of locator squares worked. You may count any locator squares worked in the year irrespective of distance. A full set of rules including a locator map can be obtained by sending me an s.a.e.

The Nordic activity contest is held every month and it is open to all amateurs outside of Denmark, Finland, Norway and Sweden. All operation must be in accordance with IARU Region 1 band plans and logs must contain contacts with OZ, OH, LA and SM, from at least two different locator squares. No contacts via active repeaters are allowed. Contest exchange is RST and locator, e.g. 591081MX. The band sections are held on the following days, 144MHz on the first Tuesday of each month, 430MHz on the second Tuesday, Microwaves on the third Tuesday and 50MHz on the fourth Tuesday of the month. All sections will run from 1800-2200UTC during the winter and 1700-2100UTC during the summer. Monthly and yearly results are available, the yearly winner from each European country being awarded a contest Diploma. A full set of rules can be obtained from myself on receipt of an s.a.e.

Dates for the first of the Scandinavian activity contests in 1992 are as follows: 144MHz activity on January 7, 430MHz on January 14, Microwaves on January 21 and 50MHz activity on January 28.

Deadlines

I must say thank you to everyone who has written to me during 1991, I've thoroughly enjoyed reading your letters. If you haven't written in before, why don't you give it a try? It really is quite painless!

May you all have a Happy Christmas and a DX filled New Year!

Please send your letters to reach me by the end of the month. I always write up the column in the first week of the following month. Don't forget that I can also receive messages via packet radio at my mailbox GB7TCM and I can also be contacted at my DX cluster GB7DXC.

Photographs of your shack, antennas or any v.h.f. activity are especially welcome. Other pictorial items such as QSL cards, awards, certificates, etc., are also required. They will all be returned to you.

Annual v.h.f./u.h.f. table January to December 1991

| | 50N | AHz | 70A | ИHz | 144M | Hz | 430MI | 1z | 12961 | MHz | |
|---------------|----------|-----------|-------|---------------|----------|-----------|----------|-----------|----------|-----------|--------|
| Station | Counties | Countries | Count | ies Countries | Counties | Countries | Counties | Countries | Counties | Countries | Points |
| G6HKM | 61 | 51 | | | 74 | 23 | 40 | 11 | 33 | 7 | 300 |
| G4FCD | 25 | 21 | | | 82 | 13 | 55 | 13 | 33 | 5 | 257 |
| GONFH | 44 | 25 | 30 | 7 | 61 | 17 | 43 | 11 | 13 | 2 | 253 |
| G8ESB | 7 | 6 | 20 | 5 | 85 | 14 | 45 | 8 | 14 | 5 | 209 |
| G8ASR | 1 | 52 | 50 | 9 | 55 | 28 | | | | | 195 |
| G4LDR | 24 | 19 | 10 | 2 | 51 | 12 | 35 | 5 | _ | _ | 158 |
| GOFYD | 12 | 38 | | | 72 | 29 | | | | | 151 |
| G8PYP | 16 | 38 | 1 | 1 | 44 | 20 | 19 | 5 | | | 144 |
| G0EVT | 13 | 29 | | | 37 | 18 | 14 | 6 | | | 117 |
| GW7EVG | | | | | 47 | 8 | | | | | 55 |
| G1THG | 8 | 11 | | | 23 | 9 | | | | | 51 |
| G7CLY | | | | | 38 | 10 | | | | | 48 |
| GM4CXP | 2 | 1 | 2 | 2 | 22 | 3 | | | | | 32 |

144MHz QRB Table

| Тор | distan | ces (km) |
|--------|--------|---------------|
| Tropo | 3160 | GM4YXI |
| Aurora | 2143 | G4YTL |
| Sp-E | 3080 | GOEVT |
| Meteor | 3100 | GW4CQT |

MODEL SG-2000 HF SSB RADIOTELEPHONE GLOBAL COMMUNICATIONS FOR DATA AND VOICE

You're in contact anywhere, anytime with the power packed SG-2000 HF SSB transceiver. Engineered for simple operation, the SG-2000 features an alarm generator, 644 factory programmed ITU voice and data channels, 100 user programmable channels and 100 memory channel scanning. Receive and transmit strong clear voice signals. Manage data communications easily on RTTY, ARQ, PACKET and telegraphy. Utilize up to 8 front panels as full function remote stations. A userfriendly American product, sophisticated housing and the SGC technical superiority and quality workmanship make the SG-2000 your radio of choice.


SGC Building, 13737 S.E. 26th Street, P.O. Box 3526 Bellevue, WA 98005 USA

Telex: 328834. Fax: 206-746-6384.

Tel: (206) 746-6310



EDDITCH Centre



The WA8800 Incorporates a built-in cassette deck to allow recording of short wave broadcasts.
£229.99 inc VAT

The Travellers' Shortwave Multiband Receiver with Built-in Cassette Deck and 8 Bank Shortwave Reception • FM/MW/8 Band SW Reception • FM Stereo • Auto Reverse Stereo Cassette Deck with Auto Shut-Off • Stereo Recording Facility • Manual Dial Tuning • Programmable Timer Sleep Function (60 minutes) • Digital Clock and Alarm • Dual Conversion System • Tape Counter • Tone

Control • Tape Selector • Supplied with stereo microphone, shortwave guide, case and handstrap • Power: 2 x AA size battery 3V DC 240V AC with adaptor

SPECIALIST AIR

For specialist users, Sony provides a choice of ruggedly-constructed receivers that deliver a truly impressive array of professional features.

These two high-specification air-band models incorporate multi-way tuning, squeich control, PLL synthesized circuitry, and reception of PSB (Public Service Band) broadcasts, extending their versatility to allow monitoring of fire service, forestry, marine, highway and weather

AIR 7 - £249.99 inc VAT HANDHELD MULTIBAND RECEIVER WITH

6-WAY TUNING AND CONTINUOUS WAVEBAND COVERAGE INCLUDING AIR BAND

FM/AM/AIR/PSB Reception = PLL Synthesized Circuitry = Continuous AM Frequency Coverage • 6-Way Tuning: 40 Memory Presets, Auto Scan, Memory Scan, Priority Tuning, Manual tuning, 10 Key Direct Tuning = Wideband Coverage = Squelch Control (Auto and Manual) • Key Protection • LCD Display with Light Function = Dual Conversion System = Record Out Socket • 4-Way Power Supply = Supplied with Helical Aerial, Shortwave Guide, Battery Holder, Earphone and Shortwave Guide, Battery Holder, Earphone and Shortwave Cuide, Battery + 4 × Ah size battery = 6vDC = 240vAC with Adaptor (Optional).

Please add £5 P&P order.



ICF PRO80 - £299.99 inc

VA

HIGH-SPECIFICATION HANDHELD MULTIBAND RECEIVER WITH FREQUENCY CONVERTOR, 8-WAY TUNING AND CONTINUOUS WAVEBAND COVERAGE INCLUDING AIR BAND

FM/FM Narrow/AM Wide/AM Narrow/VHF/AIR/PSB/UHF Reception • PLL Synthesized Circuitry • Continuous AM Frequency Coverage • 8-Way Tuning: 40 Memory Presets, Memory Scan, Define Scan, Auto Scan, Programme Memory Scan, Priority Tuning, Manual tuning, 10 Key Direct Tuning • Wideband Coverage • Squelch Control (Auto and Manual) • Key Protection • 3 Mode Scan • 2-Step Tone Control • 40 Station Random Memory Presets over 4 Memory Pages • AM/SSB Fine Tuning • LCD Display with Light Function • Dual Conversion System • Record Out Socket • Supplied with Shornwave Guide, PRO80 Frequency Convertor, Telescopic Aerial, Earphone, Shoulder Strao, Carning



OBA Electronics Ltd

58 Evesham Walk, Kingfisher Centre, Redditch, Worcestershire B97 4AH

Telephone: 0527 65005

Fax: 0527 595096

1 Western Parade, West Street, Axminster, Devon, EX13 5NY. Reg Ward & Co Ltd. Telephone: Axminster (0297) 34918 KENWOOD **ICOM** 1 (23/73) 1 (23/73) 13A Plug 1 (23/73) 13A Plug 1 (23/73) 1 (23/73) 1 Mice (23/73) 1 Mice (23/73) SWR/PWR Meters C W Keyers Miscellaneous Antennas Rotators **DELIVERY/INSURANCE PRICES** Instant credit available **OPEN TUES-SAT 9.00-5.30** STOCK ITEMS USUALLY Mail/Telephone order by cheque or credit card (CLOSED MONDAYS) **DESPATCHED WITHIN 48HRS** IN BRACKETS

LUNCH 1-2pm

Talent Computers

Cheques cleared before goods despatched

 DISK

 380Mb ESDI disk drive
 £400

 52Mb 3.5" IDE disk drive
 £170

 32Mb 3.5" RLL disk drive
 £85

 20Mb 3.5" MFM disk drive
 £70

 MOTHER BOARDS

 386sx 20MHz 0Kb RAM
 £160

 VIDEO CARDS

 256Kb VGA card XT/AT
 £30

 512KbKb VGA card AT
 £100

 DISK CONTROLLERS

 IDE with FD, 2S, 1P, 1G
 £30

 ESDI WD1007 A-WHA
 £50

 8 bit RLL and MFM
 £30

Tel: (0533) 376909 Fax: (0533) 376770

For all your computer requirements call Paul on (0533) 376909 Prices exclude VAT and Postage.

Computer Systems

Quality Computers at affordable prices.

All computers custom built to your specification.

Prices start from:

| AT-16MHz | £430 |
|-----------|------|
| SX-20MHz | £520 |
| 386-25MHz | £660 |
| 386-33MHz | |

Talent Gmputers 32 Mountsorrel Lane, Rothley, Leicestershire LE7 7PR Tel: (0533) 376909

Broadcast Round-up

Reports to Peter Shore via the PW Editorial Office

This time I have a reaction to an item I included in Broadcast Round-up concerning the few Esperanto transmissions which remain on the short wave bands. David Harding GODQI wrote from Deal in Kent: "Mi respondas al via demando. Ne existas auskultataj statistikoj disponeble, sed dum tre nemultaj Anglujanoj auskultas Esperanton (plue, tre nemultoj auskultas mallongain ondoin tute ne), existas ankorau bona nombro trans la mondo kiu auskultas Esperanton kiel speco de 'duona-voja domo' al aliaj Europaj lingvoj.'

Luckily David offers a translation (for those of you who need one): "So to answer your question. There are no listening figures available, but whilst very few English tune into Esperanto (indeed, very few tune into short wave at all!), there are still a fair number across the world who listen to Esperanto as a sort of 'half-way house' to other Western European languages. They can get a fairly good idea of what is being said as the broadcasts are spoken slowly and clearly. Once the ear is tuned into Esperanto, they can try Spanish or Italian which are similar, though broadcast about three times faster.

"As a personal point of interest, whilst I can hardly claim to speak Esperanto with any skill, I have used it in h.f. contacts with Hungarians and Poles. I also exchange messages in Esperanto on Packet Radio with a small group of enthusiasts in France, Belgium, Holland, Germany and Denmark. I've even used it with a local Lithuanian lady on CB!

So it seems that at least a small number of English speakers are familiar with Esperanto and listen to those transmissions from Beijing and the Vatican. I might be tempted to give it a try myself.

World Developments

There are a number of developments to report in the world of international radio listening. The BBC World Service continues to increase its rebroadcasting in Eastern Europe, with Hungarian Radio carrying BBC Hungarian on its main national network daily. In Finland, the national broadcaster YLE is now carrying BBC World Service in English as well as the Voice of America, also in English and Deutsche Welle in German on f.m. to the Helsinki area. The BBC World Service will be launching a Ukrainian service early in 1992, and has already started to recruit staff for the new section at Bush House.

Radio Moscow's English World Service has started carrying Vasily's Weekend once again. A recent interview with Vasily Strelnikov on Radio Netherland's Media Network programme declassified some of the mysteries of Radio Moscow, and it provided an insight into the background of one of the station's most enigmatic presenters. Vasily lived most of his childhood in the United States where his fatherwas posted. He was attracted to the wide variety of radio available on the Eastern Seaboard and decided it would be good to have similar sounding programmes in the Soviet Union. Today he's brought something like American radio to Radio Moscow and Vasily is also involved with one of the new commercial stations which operates in Moscow. Vasily's programme can be heard at a number of times during the weekend programming of Radio Moscow.

European Stations All times GMT (=UTC)

Albania's external service, Radio Tirana, has changed its schedule and cut back on some of its language services. Currently English is heard at:

0230 on 9.76 and 11.825MHz 0330 on 9.76 and 11.825MHz 1630 on 9.73 and 11.825MHz 1830 on 1.395, 7.12 and 9.48MHz 2230 on 1.395, 7.115 and 9.725MHz

Much news has arrived from Roy Merrall this month, including his logging of Estonian Radio Tallin at 2030 on 5.925MHz but the parallel outlet of 9.56MHz occupied by a strong carrier with Asian and Far Eastern music. Latvian Radio in Riga was also heard at 2030 on 5.935MHz with extremely good signals rating \$10555.

The BRT Brussels service has the English Radio World programme on Saturdays at 1000-1030 on 21.815, 13.675 and 9.855MHz. The evening programmes at 1900 and 2200 are heard on 15.515, 9.905 and 5.91MHz.

Radio Sofia, Bulgaria transmits in English:

0300-0515 on 17.825, 15.16 and 11.72MHz

1730-1900 on 17.825, 17.78, 15.33, 11.765, 11.72 and 9.70MHz

1945-2030 on 17.825, 17.78 and 11 765MHz

2145-2400 on 17.825, 15.37, 15.31, 15.11, 11.66 and 9.70MHz

Radio Finland's European schedule is now:

0730 on 11.755, 9.56, 6.12MHz and 963kHz

1505 on 11.755 and 6.12MHz 1930 on 11.755, 9.73, 6.12MHz and 963kHz

2230 on 9.73, 6.12MHz and 963kHz

Radio Norway's weekend English broadcasts are now broadcast:

0100, 0200 and 0300 on 9.605MHz 0300 and 0400 on 9.645MHz 1200 on 25.73 and 21.695MHz 1500 on 11 87MHz 1600 on 21.73 and 15.23MHz 1700 on 9.655MHz 1900 on 17.73 and 15.72MHz 2100 on 9.59MHz 2300 on 11 925MHz 2400 on 9.645MHz

The RDP Lisbon service now has English:

to Europe at 2000-2030 on 11.74MHz to Middle East at 1600 on 21.515MHz to Africa at 2100 on 17.74MHz

English from Radio Sweden is now down to three broadcasts in the evening for Europeans. These are at:

1930-2030 on 15.27, 9.655, 6.065 and 1.179MHz

2130-2200 on 6.065 and 1.179MHz 2330-2400 on 1.179MHz

Radio Kiev has English to Europe at 2200 on 5.96 in parallel with 9.82 and 11.79. The station has English once again at 0130 on 9.785 (somewhat late for its European beam) and to North America at 0000 on 17.69, 17.665, 15.18, 12.005, 11.79 and 11.675MHz.

Radio Yugoslavia is heard at 1930 on 15.14 and new 6.10MHz which rates up to SI0543. The station ids with "...you are listening to the Federal short wave radio station...". English is heard again at 2200 with 9.505 and 6.10MHz.

Meanwhile Croatian Radio has been heard from before 1000 on an initially noisy 9.83MHz with a weaker parallel 7.24 MHz. This peaks at around SIO533 in the early afternoon, but 7.24 is eventually blocked by Moscow. The identification is "Shvratski Radio Studio Zagreb" and English is apparently heard at 1200 and 2100 on 1.134MHz.

Francis Rose G2DRT has sent the latest schedule from Vatican Radio. English is heard in Europe:

0600 on 7.25, 6.245 and 1.53MHz

1700 on 7.25, 6.245 and 1.53MHz (with French)

2050 on 7.25, 5.935 and 1.53MHz

Radio Vatican now transmits the recitation of Vespers at 5pm (1600GMT) daily which can be heard on 7.35, 6.245 and 1.53MHz.

African And Middle Eastern Stations

The current schedule from the Voice of Israel lists English:

0500-0515 on 11.588MHz 1100-1130 on 17.545MHz

1430-1458 on 17.59, 15.64, 11.605 and 11.587MHz (not Fri, Sat or Holy Days)

1800-1815 on 17.575, 15.64, 11.675 and 11.587MHz

2000-2030 on 17.575, 11.675, 11.605. 11.587, 9.435 and 7.465MHz

2230-2300 on 17.575, 11.675, 11.605, 11.585, 9.435 and 7.465MHz

The Voice of Ethiopia on 9.56 at 1500 is unheard at present, probably due to propagation conditions. The parallel of 7.165 has RFE/RL on channel. However, the Amharic service can be heard at 0329 sign-on on 7.11MHz, starting with SI0233 but fading very quickly

Radio Nigeria, Ibadan, signs-on at 0430 on 6.05MHz with co-channel QRM from HCJB in Spanish. Identification of "Radio Nigeria, the Voice of the Nation" with news at 0500 and signals up to SI0534. Slow deterioration to fade-out around 0615.

Radio Moundou in Chad is heard signing on at 0457 on 5.2864MHz. A three note interval signal precedes a short brass band interlude with identification in French at 0501.

Asia And The Pacific

Radio Australia has moved from 13.745 to 13.755MHz in the evening period, but is affected by Kol Israel's Hebrew service on 13.753 which creates an annoying heterodyne overshadowing Australia after 1900.

Radio New Zealand International has dropped 13.785MHz and returned to 15.12MHz for its morning transmissions. Roy Merrall has heard the station at 1755 sign-on in heavy clutter with FEBA Radio still co-channel until 1830. The SLBC transmission from Colombo, Srill ankablocks the channel between 2000 and 2130. The evening New Zealand transmission on 17.77MHz is variable to SIO434 but usually rates a watery \$10333 at best, up to close at 0730 from fade-in around 0500. The 9.70 MHz transmission is also variable, sometimes reaching \$10333 by 1100 when strong adjacent channel signals on 9.695 and 9.705 tend to block the channel until at least 1130



THE UP-TO-DATE NEWS & INFORMATION SERVICE FOR THE LISTENING ENTHUSIAST

Calls charged at 34p per minute off-peak, 45p per all other times, Information prepared by the staff of PW Publishing, Enefco House, The Quay, Poole, Dorset BH15 1PP.

0898 654676


UPDATED EVERY SATURDAY

HOT OFF THE PRESS

Short Wave Communications
Peter Rouse GU1DKD
PW Publishing Ltd.
ISBN: 1-874110-00X
187 pages, price £8.95

Available from PW Book Service, £1 post and packing.

Newly published, this book, as its name suggests covers a very wide area and as such provides an ideal introduction to the hobby of radio communication. Logically laid out chapters take the reader through basic radio propagation, how to work your radio and what the controls do. One chapter deals specifically with antennas, and another with band plans. There are many pages of useful information of where and when to listen on the bands, so you can successfully receive the service or transmissions that interest you. Using simple, understandable language throughout, the author has managed to make this book a good basic, very readable introduction to a complex subject. Newcomers to the hobby will be delighted to find a copy in their stocking.



Peter Rouse's New Book

PW SUBSCRIBERS' CLUB

Be sure of your copy every month and qualify for the Subscribers' Club as well. Special offers and discounts normally available to all members, including those abroad.

If you have a subscription then you will know all about the *Practical Wireless* Subscribers' Club. If you do not have a subscription then doubtless you will be wondering just what this page is all about. Membership of the *PW* Subscriber's Club is free and automatic for all Subscribers, and is our way of saying thank you to all those who have enough faith in their favourite magazine to pay for it 'up front'. Each month there will be Special Offers and occasional competitions with some really useful prizes to be won.

This month we have some special offer books for *Practical Wireless*Subscribers' Club Members, who can save £s with this month's offer.

We have some limited stocks of good reading - at bargain prices - for you in the shape of *Practical Ideas For Radio Amateurs* at £3 including postage. The normal price for this book is £5.95 plus £1 post and packing.

The second book on offer this month is the Radio Amateur Callbook (North American listings) 1991. Special offer price is £10.95 including post and packing. The normal price for this book is £19.50 plus £1 post and packing.

As a member of the PW Subscribers' Club, you can buy either or both of these books for the prices stated, have a good read over Christmas and have Practical Wireless delivered to your door!

| >- | | | |
|---|--|--|--|
| Please indicate the type of subscription required: PRACTICAL WIRELESS 1YEAR ☐ £19.00 (UK) ☐ £21.00 (Europe) ☐ £22.00 (Rest of World) | | | |
| SHORT WAVE MAGAZINE 1 YEAR □ £21.00 (UK) □ £23.00 (Europe) □ £25.00 (Rest of World) | | | |
| SPECIAL JOINT SUBSCRIPTION 1 YEAR ONLY £34.00 (UK) £37.00 (Europe) £39.00 (Rest of World) | | | |
| Prices current at December 1991 Subscription to commence with issue dated | | | |
| ☐ Please send me a copy of <i>Practical Ideas For Radio Amateurs</i> at the special <i>PW</i> Subscribers' Club price of £3 including postage . | | | |
| □ Please send me a copy of <i>The Radio Amateur Callbook (North American Listings) 1991</i> , at the special <i>PW</i> Subscribers' Club price of £10.95.including postage. | | | |
| Subscribers' Club Members requiring both books, should tick both boxes. | | | |
| To: PW Publishing Ltd., FREEPOST, Subscriptions Dept., Enefco House, The Quay, Poole, Dorset BH15 1PP | | | |
| Name | | | |
| Address | | | |
| | | | |
| | | | |
| ☐ I enclose cheque/PO (Payable to PW Publishing Ltd) £ | | | |
| ☐ Charge to my Access/Visa Card the amount of £ | | | |
| Card No. | | | |
| Valid from to to can be taken on | | | |
| Signature(0202) 665524. | | | |
| | | | |

If you do not want to deface your PW a photocopy of this coupon will be accepted.

CICOM KENWOOD YAESU STANDARD

COMMUNICATIONS LIMITE

SPECIALISTS IN DRESSLER ACTIVE RECEIVE ANTENNAS

ARA 1500

50-1500MHz 'N' Type Connection Gain 11.5dB Noise 3.0dB Intercept point 3rd order + 21dbm

£163.00

Now with fully tuneable interface.

EXCITING NEW SHORTWAVE ACTIVE ANTENNA

ARA60

30kHz to 60MHz up to 100MHz. Size: 940 mm high 64 mm diameter Gain: 11dB Intercept point 3rd order + 44dbm £163.00

YUPITERU

| MVT 7000 | £269 |
|----------|------|
| AOR 3000 | £649 |
| AOR 2000 | £249 |

SHINWA SR001 PRICE BREAKTHROUGH

191 FRANCIS ROAD LEYTON · E10 6NQ · LONDON

TELEX 8953609 LEXTON G PHONE 081-558 0854 081-556 1415 FAX 081-558 1298

24hr Hotline ansaphone No: 081-558 0854

OPEN MON - FRI 9AM - 5.30PM OPEN SAT - 9.30AM - 4.30PM

INTEREST FREE HP FACILITIES AVAILABLE ON PROMPT MAIL ORDER











Prices correct at time of going to press. Please phone for latest quote.

Or contact your local agent anytime on the following numbers: Terry (Biggleswade, Beds) 0767 316431 Stuart (Bromley, Kent) 081-313 9186

ICR1 £325

a m.A

ICR72 £550



ICR71

+ ARA60 £875

ICR7000

+ ARA1500 £1015





Largest UK ICOM dealer Authorised KENWOOD dealer

ICOM

IC781 IC970 E/H **NOW IN STOCK** IC725 IC-P4ET IC726 **NEW 70CMS** IC2SE PORTABLE **IC2SET** IC765ONLY **£2175**

ICR100 ICW2 NOW IN STOCK **IC2SRE**

IC7100 Now super scanner + ARA60 & 1500 IC2410 Mobile

IC4SRE ICR9000 ING

ARA60 + AR1500£4000

TH77.....£375 TH27.....£249 TM741 (New Model).....£695 Lowe HF225 £399 TS450 including free PSU.....£1150

KENWOOD

R5000 with ARA60£925

R5000 on its own.....£875

TS790E.....£1499

TS850 Including PSU.....£1399

TS450

SONY

SW77 ONLY £339



NRD

| NRD535 only | £949 |
|------------------------|-------|
| NRD535 with ARA60 | £1050 |
| NRD5350 MODEL IN STOCK | |

NRD535



STANDARD

C5608£599 C528AX700 C112 FEW ONLY C500£299

YAESU

| FT5200 | FT736 | FT26 |
|--------|---------|----------|
| FT1000 | FT76 | .FT757GX |
| FT990 | FT747GX | FT767 |

DIAWA POWER METERS 2 MTR AMPS + POWER SUPPLIES NOW IN STOCK

| FRG8800 or | |
|----------------|------|
| Kenwood RW2000 | £585 |
| or ICB72 | £550 |



BOOK SERVICE



0202 665524

The books listed have been selected as being of special interest to our readers. They are supplied from our editorial address direct to your door. Some titles are overseas in origin.

HOW TO ORDER

POST AND PACKING; add £1.00 for one book, £2.00 for two or more books, orders over £40 post and packing free, (overseas readers add £1.75 for one book, £3.50 for two or more for surface mail postage) and send a postal order, cheque or international money with your order (quoting book titles and quantities) to PW Publishing Limited, FREEPOST, Enefco House, The Quay, Poole, Dorset BH15 1PP. Please make your cheques payable to Practical Wireless, payment by Access, Mastercard, Eurocard or Visa also accepted on telephone orders to Poole (0202) 665524. Books are normally despatched by return of post but please allow 28 days for delivery. Prices correct at time of going to press. Please note: all payments must be made in Sterling.

O/P = Out of print, O/S = Out of stock.

NEW BOOKS

AMATEUR RADIO

AN INTRODUCTION TO RADIO WAVE PROPAGATION (BP293) J.G. LEE

J.G. LEE
How does the sun and sunsports affect the propagation of the radio waves which
are the basis of our hobby? They affect the ionosphere, but differing frequencies
are treated differently. Find out how to use chards to predict frequencies that will
be the most profitable. Wat effect will noise have on the signal? Find out with this book. 116 pages. £3.95

AN INTRODUCTION TO VHF/UHF FOR RADIO AMATEURS (BP281)

1.D. Poole An excellent book to go with the new Novice or full callsign. Nine chapters and an appendix deal with all aspects and frequencies from 50 to 1300MHz. 36 pages £3.50

W1FB's DESIGN NOTEBOOK
Doug DeMAW W1FB his book is aimed at the non-technical amateur who
wants to build simple projects and obtain a basic understanding of amateur
electronics. 195 pages £8.50

QRP CLASSICS
Edited by Bob Schettgen KU7G
Operating QRP is fun. This book increases the enjoyment by showing you how to
build items that you can be proud of. The can hoold their own against the
'Kenyaecom' rig, and come much cheaper too. Extracts from QST and the ARPL
handbook, superbly packed in. 274 pages . £9.95

THE SATELLITE EXPERIMENTER'S HANDBOOK 2nd Edition

THE SATELLITE EXPREMENTEN'S HANDBOUR AND ENGON MARTIN DAVIDOR (ADDITION TO THE BOOK IS divided into four main sections - History, Getting Started, Techincal Topics and Appendices. It provides information on spacecraft built by, and for, radio amateurs. In addition, it discusses weather, TV-broadcast and other satellites of interest to amateurs. 313 pages £14.59

W1FB'S HELP FOR NEW HAMS Doug DaMaw W1FB

Deeg DaMaw W1FB
This book covers everything from getting acquainted with new equipment to constructing antennas, station layout, interference and operating problems to on-the-air conduct and procedures. 155 pages . EB.95

CONSTRUCTION

COIL DESIGN AND CONTRUCTION MANUAL (BP160) B.B. Babani

B.B. Babani
Covering audio to r.f. frequencies, this book has designs for almost everything.
Sections cover such topics as mains and audio output transformers, chokes and
r.f. coils. What is the required turns ratio? This book will show you how to find out.
Text and tables. 180 pages. 22.50

SIMPLE ELECTRONIC CIRCUIT AND COMPONENTS (BP62) F.A. WILSON

A. WILSUN omponents, circuits, formulae and radio matters are dealt with in this book. A ook to fill in the gaps that appear when taking the RAE or the Novice course. Also minently suitable for anyone wishing to study at home. 209 pages. £3.50

SHORT WAVE SUPERHET RECEIVER CONSTRUCTION (BP276)
R.A. Penfold A general purpose receiver to build, from antenna to audio, described in understandable English. 74 pages. £2.95

<u>ANTENNAS</u>

ALL ABDUT CUBICAL QUAD ANTENNAS
DWilfliam 1. Drr W6SAI and Stuart D. Cowen W2LX
The quad antenna came into being, and popularity, over 50 years ago. This book shows you how to design build and 'feed' this versatile antenna. If you just want to build one then, there are ready to go designs for bands between 7 and 50MHz.
127, pages 6515

THE ANTENNA EXPERIMENTER'S GUIDE
Peter Dodd G3LDD Although written for Radio Amateurs this book will be of
interest to anyone who enjoys experimenting with antennas. You only need a
very basic knowledge of radio & electronics to get the most from this book,
207 pages. £8.90

FAULT FINDING

MORE ADVANCED TEST EQUIPMENT CONSTRUCTION (BP249)

A follow on from Test Equipment Construction (BP248) this book looks at digital methods of measuring resistance, voltage, current, capacitance and frequency. Also covered is testing semi-conductors, along with test gear for general radio related topics. 102 pages. 23.50

HOW TO USE DSCILLDSCOPES AND DTHER TEST EQUIPMENT (BP267) R.A. Panfold Hints and ideas on how to use the test equipment you have, to check out, or fault

find on electronic circuits. Many diagrams of typical waveforms and circuits, including descriptions of whet waveform to expect with particular faults, or distortion in audio amplifiers. 104 pages. £3.50

LISTENING GUIDE

FERRELL'S CONFIDENTIAL FREQUENCY LIST

Compiled by Geoff Halligay
Theband 4-28MHz covered in great depth. Who's using what frequency and mode, what's that callsign? These are some of the answers this book will help you find. A very comprehensive book. 390 pages. £17.95

SDUNDS EASY (1991 EDITIDN)
Compiled by Ken Davies
A complete guide to the numerous local radio stations throughout the UK. If you do a lot of travelling this book is invaluable. Itemised by areas, it makes finding you kind of sounds easy. 52 pages. £2.95

AIR TRAFFIC RADID
1991 Edition Ken Davies
Frequencies and abover, ground and radar control in crivilian and other airports.
It also includes a small section on off-shore oil related use. 64 pages. £3.95

INTERNATIONAL RADID STATIONS GUIDE (BP255)

[NTERNATIONAL RAUTU \$1A1 IUPS GUDGE (DEFAULT)
New revision by Pater Shore
As in, Broadcast Roundup', his column in PW, Peter Shore has laid this book out
in world areas. There are sections covering English language transmissions,
programs for DXers and s.w.l.s. Along with sections on European medium wave
and UK f.m. stations. 266 pages. E5.95

THEORY

FITHER PRACTICAL ELECTRONICS CALCULATIONS AND FORMULAE (BP144) F.A. Wilson Contains sections about electrical basics, electrostatics, electromagnetism, mathematics, signal processing and generation, amplifilers, noise distortion and reliability. On the radio front there are sections about e., waves, spectrum matters, receivers, antennas and transmission line calculations. Finally general formulae and conversion factors are given with a short history of electronics squeezed in at the end. 450 pages. £4.95

REFLECTIONS Transmission Lines & Actenees
M. Welter Maxwell W2DU
This will help dispel the half-truths and outright myths that many people believe
are true about transmission lines, standing waves, antenna matching, reflected
power and antenna tuners. 323 pages £14.50

RADIO

AIR & METED CDDE MANUAL
19th Edition. Joerg Klingenfuss
Detailed descriptions of the World Meteorological Organisation Global
Telecommunication System operating FAX and RTITy meteo stations, and its
message format with decoding examples. Also detailed description of the
Aeronautical Fixed Telecommunication Network amongst others. 28th pages 215.00

HIGH POWER WIRELESS EQUIPMENT
Articles from Practicel Electricity 1910-11
Edited by Henry Walter Young
A reprint of interesting practical articles from the very early days of radio,
99 pages. £5.85

PASSPORT TO WORLD BAND RADID 1992

This book gives you the information to explore and enjoy the word of broadcast band listening. It includes features on different international radio stations, receiver reviews and advice as well as the hours and languages of broadcast stations by frequency. 398 pages £14.50

RADIDTELETYPE CDDE MANUAL
19th Edition. Joerg Klingenfuss
This book gives detailed descriptions of the characteristics of telegraph
transmission on short waves, with all commercial modulation types including
voice frequency telegraphy and comprehensive information on all RTTY systems
and c.w. alphabets. 36 pages. 28.00

RESCUE Paul Beaver & Paul Berriff

raus beaver a raul Berrin
This book follows the life and conditions of rescue helicopter crews. This is not
drama, this is real life and it makes a true impression of the rescuervices for the
reader. There are transcriptions of air/ground and between crew dialogues, a
summaray of the main distress and resuce radio frequencies and helicopter base
locations. 192pages. £3.99

SCANNERS (Third Edition) Peter Rouse GUIDKD

Peter House GUIDKU Aguideforusers of scanning receivers, covering hardware, antennas, accessories, frequency allocations and operating prodedures. 245 pages. 20.95

SCANNERS 2
Peter Rouse GUIDKD
The companion to Scanners, this provides even more information on the use 01the v.h.f. and u.h.f. communications band and gives contructional details for accessories to improve the performance of scanning equipment.
216 pages: £10.95

SHORT WAVE RADIO LISTENERS' HANDBOOK

In easy-to-read and non-technical language, the author guides the reader through the mysteries of amateur, broadcast and CB transmissions. 207 pages. £7.99

WDRLDWIDE HF RADID HANDBODK
Mertyn R. Cooke
This book lists high frequencies used by aircreft and aeronautical ground stations.
Divided into sections, Military, Civil etc. The book should be easy to use. £6.95

1934 DFFICIAL SHORT WAVE RADIO MANUAL

Editad by Hugo Gernsback
A fascinating reprint from a bygone age with e directory of all the 1934 s.w.
receivers, servicing information, constructional projects, circuits and ideas on
building vintage radio sets with modem parts. 260 pages. £10.15

TELEVISION

A TV-DXERS HANDBOOK (BP176) R. Bunney Information on transmission standards, propagation, receivers including multistandard, colour, satellites, antennas, photography, station identification, interference etc. Revised and updated 1986. 87 pages. £5.95

GUIDE TO WORLD-WIDE TELEVISION TEST CARDS
Edition 3. Keith Hemer & Gerry Smith
Completely revised and expanded, this is a very handy and useful reference book
for the DXTV enthusiast. Over 200 photographs of Test Cards, logos, etc., world
wide. 60pages. £4.95

THE ATV CDMPENDIUM
Mike Wooding GGIOM
This book is for those interested in amateur television, particularly the home construction aspect. There is not a 70cm section as the author felt this is covered in other books. Other fields, such as 3cm TV, are covered in depth. A must for the practical ATV enthusiast. 104 pages. £3.00

SATELLITES

AN INTRODUCTION TO SATELLITE TELEVISION (BP195) F. A. Wilson

P. A. WHIGH Answers all kinds of questions about satellite television. For the beginner thinking about hiring or purchasing a satellite TV system there are details to help you along. for the engineer there are technical details including calculations, formulae and tables. 104 pages. £5.95

SATELLITE TELEVISION A layman's guide

Pater Pearson
Pittures from space, that's what satellite television is ell about. Orbiting satellites
35 000km high receiver TV signals from stations on the earth and retransmit them
back again. This book explains all you need to know to set up your own satellite
TV terminal at home, dish and accessories, cable and tuner. "33agas. E1.00

SATELLITE TELEVISION INSTALLATION GUIDE 2nd Edition. John Breads A practical guide to satellite television. Detailed guidlines on installing and aligning dishes based on practical experience. 56pages. £11.95

THE SATELLITE BDDK (A complete guide to satellite TV theory and

John Broads
This book deals almost exclusively with television broadcast satellites and is a
This book deals almost exclusively with television broadcast satellites and is a nins both deals a limited activities with television intoductars activities and is a comprehensive collection of chapters on topics, each written by a expert in that field. It appears to be aimed at the professional satellite system installer, for whom it is invaluable, but it will be appreciated by a much wider audience - anyone interested in satellite technology. 280pages £27.00

WEATHER SATELLITE HANDBODK 4th edition
Dr Ralph E. Taggart WB8D0T
This book explains all about weather satellities, how they work and how you can receive and decode their signals to provide the fascinating pictures of the world's weather. There are plenty of circuit diagrams and satellite predicting programs. 192pages. E14.50

THEORY

A BEGINNERS GUIDE TO MDDERN ELECTRONIC COMPONENTS (BP285)
R.A. Penfold
This book covers a wide range of modern components. The basic functions of the components are described, but this is not a book on electronic theory and does not assume the reader has an in-depth knowledge of electronics. It is concerned with practical aspects such as colour codes, deciphering code numbers and the suitability. 164 pages. £3.95

AUDID (Elements of electronics - book 6)

AUDID (Flements or recently and examines the operation of microphones, This book studies sound and hearing, and examines the operation of microphones, oudspeakers, amplifiers, oscillators, and both disk and magnetic recording. Intended to give the reader a good understanding of the subject without getting involved in the more complicated theory and mathematics. 320 pages, £3.95

EVERYDAY ELECTRONICS DATA BOOK

Milka I ooley BA
This book is an invaluable source of information of everydey relevance in the world
of electronics. It contains not only sections which deel with the essential theory of
electronic circuits, but it also deal with a wide range of practical electronic
applications. 250 pages. 28.95

FILTER HANDBOOK A practical dealign guide
Stafes Niewiedomski
A practical book, describing the design process as applied to filters of all types, includes practical examples and BASIC programs. 195 pages. £25.00

FROM ATOMS TO AMPERES

F.A.Wilson
Explains in simple terms the absolute fundamentals behind electricity and electronics. 244pages. £3.50

PRACTICAL ELECTRONICS CALCULATIONS AND FORMULAE (BPS3)
F. A. Wilson
This has been written as a workshop manual for the electronics enthusiast. There is a strong practical bias and higher mathematics have been avoided where possible. 249 pages 23.95

SOLID STATE DESIGN FOR THE RADIO AMATEUR
Las Hayward W7201 and Doug DaMaw W1FB
Back in print by popular demand! A revised and corrected edition of this useful
reference book covering all aspects of solid-state design. 256 pages. £10.95

THE ARRL ELECTRONICS DATA BOOK

Doug DeMaw W1FB
Back by popular demand, completely revised and expanded, this is a handy reference book for the r.f. designer, technician, amateur and experimenter. 260 pages. 16.95

TRANSMISSION LINE TRANSFORMERS
Jerry Sevick WZFMI
This is the second edition of this book, which covers a most inriguing and
confusing area of the hobby, it should enable anyone with a modicum of skill to
make a balun, etc. 270 pages. £13.50

LISTENING GUIDES

AIR BAND RADIO HANDBOOK (3rd Edition)

David J. Smith
Listen to conversations between aircraft and ground control. The author, an ai
traffic controller, explains more about this listening hobby. 174 pages. £7.50

1991 Edition. George Wilcox
The listener's check list and guide to European broadcasting. Covers m.w., l.w., v.h.f. and s.w., including two special maps. 54 pages. £3.95

FLIGHT ROUTINGS 1981

T.T. Writteams Identifies the Hights of airlines, schedule, charter, cargo and mail, to and from the UK and Eira and overflights between Europe and America. 104 pages. £5.25

GUIDE TO BROADCASTING STATIONS
20th Edition 1983/90. Philip Darrlegton
Frequency and station data, receivers, antennas, Latin American DXing, reporting, computers in radio, etc. 240 pages. £10.95

GUIDE TO FACSIMILE STATIONS 11th Edition

Joen Klingerfuss

This manual is the basic reference book for everyone interested in FAX. Frequency, callsign, name of the station, ITU country/geographical symbol, technical parameters of the emission are all listed. All frequencies have been measured to the nearest 100Hz. 408 pages £16.00

GUIDE TO FORMER UTILITY TRANSMISSIONS
3rd Edition. Joary K lingurities
Built on continuous monitoring of the radio spectrum from the sixties until the
recent past. Auseful summary of the former activities of utility stations providing
information for the classification and identification of radio signals. 126 pages.

GUIDE TO UTILITY STATIONS

Sht Edition. Joerg Klingenluss
This book covers the complete short wave range from 3 to 30MHz together with
the adjacent frequency bands from 0 to 150kHz and from 1.6 to 3MHz. It includes
details on all types of utility stations including FAX and RTTY. There are 1560
entries in the frequency list and 3123 in the alphabetical callsign list plus press
services and meteorological stations. 502 pages. £19.00

HF OCEANIC AIRBAND COMMUNICATIONS
3rd Edition. Bill Layer
HF aircraft channels by frequency and band, mainground radio stations, European
R/T networks and North Atlantic control frequencies. 31 pages. £3.95

MARINE UK RADIO FREQUENCY GUIDE

A complete guide to the UK s.w. and v.h.f. marine radio networks. Useful information, frequency listings and the World Marine Coastal Phone Stations. 62 pages. 84.95

NEWNES SHORT WAVE LISTENING HAND BOOK

chard G1UOW

Joe Pritchers GIULW
A technical guide for all short wave listeners. Covers construction and use of sets for the s.w.f. who wants to explore the bands up to 30MHz. 288pages. £1495

RADIO LISTENER'S GUIDE 1991

Clive Woodyser

This is the third edition of the essential guide of all radio listeners. Simple-to-use maps and charts show the frequencies for all the radio stations in the UK. When travelling or at hone, the guie gives you all the frequencies you'll ever need. 35 pages. 22.8

THE COMPLETE WHE/JHE FREQUENCY GUIDE

1991 Edition.

This book gives details of frequencies from 28-2750MHz with no gaps and who uses what. Recently updated, there are chapters on aquipment requirements as well as antennas, etc. 88 pages. £5.95

THE INTERNATIONAL VHF FM GUIDE
7th Edition. Julian Baldwin G3UHK and Kris Partridge G8AUU
The latest edition of this useful book gives concise details of repeaters and beacons worklowide plus coverage maps and further information on UK repeaters 79 pages. £2.85

THE POCKET GUIDE TO RTTY AND FAX STATIONS

Bill Lawer

A handy reference book listing RTTY and FAX stations, together with modes and other assential information. The listing is in ascending frequency lorder, from 1.6 to 27.1MHz. 60 pages. £1.95

SHORT WAVE LISTENERS CONFIDENTIAL FREQUENCY LIST (Eighth

Bill Laver
Covering the services and transmission modes that can be heard on the bands between 1,635 and 29,7MHz
28,95

WORLD RADIO TV HANDBOOK 1991

Country-by-country listings of Lw., m.w. & s.w. broadcast and TV stations. Receiver test reports. English language broadcasts. The s.w.l.'s "bible". 576 pages. £17.95

INTERFERENCE

INTERFERENCE HANDBOOK (USA)
William R. Nelson WASFQG
How to locate and cure r.f.i. for radio amateurs, CBers and TV and stereo owners. 253 pages. £9.50

AMATEUR RADIO

ALL ABOUT WHE AMATEUR RADIO (USA)

ALL ABBUT VIT ARREST.

W.I. Orr WSSAI

VHF/UHF propagation, including moonbounce and satellites, equipment and antennas. 172 pages. £9.50.

AMATEUR RADIO CALL BOOK (RSGB)
1991 Edition
Normation incorporates a 122-page section of useful information for amateur radio enthusiasts 429 pages \$12.00

AMATEUR RADIO SATELLITES the first 25 years

Arthur C. Gee G2UK

This sowenic publication is mainly a pictorial account of the pattern of developments which have occurred over the last 25 years in amateur radio satellite operations. 34 pages. 22.25

AN INTRODUCTION TO AMATEUR COMMUNICATIONS SATELLITES BP290

A Pickard

This book describes several currently available systems, their connection to an appropriate computer and how they can be operated with suitable software. 102 pages £3.95

AN INTRODUCTION TO AMATEUR RADIO (BP257)

I. D. Poole This book gives the newcomer a comprehensive and easy to understand guide through amateur radio. Topics include operating procedures, jargon, propagation and setting up a station. 150 pages. £3.50

HINTS AND KINKS FOR THE RADIO AMATEUR Edited by Charles L. Hutchinson and David Newkirk A collection of practical ideas gleaned from the pages of *QST* magazine. 152 pages. £4.95

Practical Wireless, January 1992

HOW TO PASS THE RADIO AMATEURS' EXAMINATION (RSGB)
Clive Smith G472H and George Benbow G3HB
The background to multiple choice exams and how to study for them with sample
RAE papers for practice plus maths revision. 86 pages.

PASSPORT TO AMATEUR RADID
Reprinted from PW 1981-1982
The famous series by GW3JGA, used by thousands of successful RAE candidates in their studies. Plus other useful articles for RAE students.
96 pages. £1.50

PRACTICAL GUIDE TO PACKET OPERATION IN THE UK
Mike Mansfield G6AWD
Introduces the concept of packet radio to the beginner. Problem areas are discussed
and suggestions made for solutions to minimise the problems. Deals with the
technical aspects of packet taking the reader through setting up and provides a
comprehensive guide to essential reference material. 91pages. 65.95

RADIO AMATEUR'S GUIDE TO RADIO WAVE PROPAGATION (NF Bands), F. C. Judd G2BCX

INFT DRINGS, F. C. JAMON 6280CK.
The how and why of the mechanism and variations of propagation in the h.f. bands.
144 pages. £10.95

THE 1991 ARRL HANDBOOK FOR THE RADIO AMATEUR
This is the 66th edition of this very useful hardback reference book. Updated
throughout it has several new sections covering oscilloscopes, spectrum analysers,
digital frequency synthesis, phase-noise measurement and new constructional
projects. 1200 pages. O/P

THE ARRL OPERATING MANUAL Another very useful book from the ARRL. Although writen for the American radio amateur, this book will also be of use and interest to the UK amateur. 684 pages 212.95

THE ARRL SATELLITE ANTHOLOGY
The best from the Amateur Satellite News column and articles out of 31 issues of OST have been gathered together in this book. The latest information on DSCARs 9 through 13 as well asd the RS satellites is included. Operation on Phase 3 satellites (OSCAR 10 and 13) is covered in detail. 97 pages. £5.95

THE ARRL UHF/MICROWAVE EXPERIMENTER'S MANUAL

Various Author manual for the keen microwave enthusiast and for the budding microwave. With contributions from over 20 specialist authors. Chapters covering techniques, theory, projects, methods and mathematics. 446 pages £14.50

THE COMPLETE DX'ER

Now back in print, this book covers aquipment and operating techniques for the DX chaser, from beginner to advanced. 187 pages \$7.95

THE RADIO AMATEUR'S DX GUIDE (USA)

13th Edition
The guide contains information not easily obtained elsewhere and is intended as an aid and quick reference for all radio amateurs interested in DX. 38 pages. £2.95

THE RADIO AMATEUR'S QUESTIONS & ANSWER REFERENCE MANUAL th Edition. R. E. G. Potri GBCCJ.
This book has been compiled especially for students of the City and Guilds of London Institute RAE. It is structured with carefully selected multiple choice questions, to progress with any recognised course of instruction, although is is not intended as a text book. 280 pages. £7.95

THE RAF MANUAL (RSGB)

THE RAR MARKURI, INDUST, GLIBOROW GSHB
The latest edition of the standard aid to studying for the Radio Amateurs' Examination. Updated to cover the latest revisions to the syllabus.

YOUR GATEWAY TO PACKET RADIO
Sten Horzepa WAILOU
What is packet radio good for and what uses does it have for the 'average' amateur?
What are protocols' where, why, when? Lots of the most asked questions are answered in this useful book. It included details of networking and space comunications using packet. 278 pages. E8.95

MAPS

IARU LOCATOR MAP OF EUROPE

DARC
This multi-coloured, plastics laminated, map of Europe shows the AIRU
('Maidenhead') Locator System, Indispensible for the v.h.f. and u.h.f. DXer.
622 x 672mm 45.25

NORTH ATLANTIC ROUTE CHART

This is a five-colour chart designed for the use of ATC in monitoring transatlantic flights. Supplied folded. 740 x 520mm. £4.50

RADIO AMATEUR'S MAP OF NORTH AMERICA (USA)

Shows radio amateur prefix boundaries, contii boundaries. 760 x 636mm. £3.50

RADIO AMATEUR'S PREFIX MAP OF THE WORLD (USA)
Showing prefixes and countries, plus listings by order of country and of prefix
1014 x 711mm £3.50

RADIO AMATEUR'S WORLD ATLAS (USA)

Seventeen pages of maps, including the world-polar projection. Also includes the table of allocation of international callsign series. £4.50

DATA REFERENCE

DIGITAL IC EQUIVALENTS AND PIN CONNECTIONS (BP140)

A Michael Equivalents and pin connections of a popular selection of European, American and Japanese digital i.c.s. 256 pages. £5.95.

INTERNATIONAL TRANSISTOR EQUIVALENTS GUIDE (BP85)

A. Michaelle
Possible substitutes for a popular selection of European, American and Japanese transistors. 320 pages. £3.95

NEWWES AUDIO & HI-FI ENGINEER'S POCKET BOOK

NEWNEE AUGUS WITH THE PROPERTY OF THE PROPERTY

NEWNES COMPUTER ENGINEER'S POCKET BOOK

This is an invaluable compendium of facts, figures, circuits and data and is indispensable to the designer, student, service engineer and all those interested in computer and microprocessor systems. 203 pages. Hardback £18.95

NEWNES ELECTRONICS POCKET BOOK

sun Retition
Presenting all aspects of electronics in a readable and largely non-mathematical form for both the enthusiast and the professional engineer.

315 pages. Hardback £10.95

NEWNES RADIO AMATEUR AND LISTENER'S POCKET BOOK

NEWNES RADIO AMATEUR AND LIGHTERS IN CONTROL TO STAND MORE TO STAND MORE GARD.

This book is a collection of useful and intriguing data for the traditional and modem amateur is well as the s.w.l. Topics such as AMTOR, packet radio, SSTV, computer communications and maritime communications are all covered. 160 pages: \$9.55

Turn to page 66 for more books.

NEWNES RADIO AND ELECTRONICS ENGINEER'S POCKET BOOK

18th Edition. Keith Brindley
Usaful data covering math, abbreviations, codes, symbols, frequency bands/
allocations, Uk broadcasting stations, semi-conductors, components, etc.
325 pages. Hardback £9.95

POWER SELECTOR GUIDE (BP235)

J. C. J. Van de Ven
This guide has the information on all kinds of power devices in useful categories
(other than the usual alpha numeric sort) such as voltage and power properties
making selection of replacements easier. 160 pages. £4.95

CONSTRUCTION

HOW TO DESIGN AND MAKE YOUR OWN PCBs (BP121)

R. A. Perrollo Designing or copying printed circuit board designs from magazines, including photographic methods. 80 pages. £2.50

INTRODUCING ORP
Collected articles from PW 1983-1985
An introduction to low-power transmission (QRP). This book includes full constructional details of a variety of designs by flev. George Dobbs G3RUV for transmitters and transcrivers covering Top Band to 14MHz, together with test equipment by Tony Smith G4FAL. 64 pages. £1.50

MORE ADVANCED POWER SUPPLY PROJECTS (BP192) R. A. Pearfold The practical and theoretical aspects of the circuits are covered in some detail. Topics include switched mode power supplies, precision regulators, dual tracking regulators and computer controlled power supplies, etc. 97 pages. £2.95

POWER SUPPLY PROJECTS (RP26) R. A. Pardeld

This book gives a number of power supply designs including simple unstabilised types. fixed voltage regulated types and variable voltage stabilised designs.

91 pages. E2.50

PRACTICAL POWER SUPPLIES
Collected articles from PW1978-1985
Characteristics of batteries, transformers, rectifiers, fuses and heatsinks, plus designs for avariety of mainstriven power supplies, including the PW*Marchwood* giving a fully stabilised and protected 12V 30A d.c. 48 pages. £1.25

ORP NOTEBOOK
Doug DeMaw WIFB
This book deals with the building and operating of a successful QRP station. Lots of advice is given by the author who has spent years as an ardent QRPer. All the text is easy-to-read and the drawings large and clear. 77 pages. £4.95

TEST EQUIPMENT CONSTRUCTION (BP248)

LA Penfold Research Struct some simple and inexpensive, but extremely seeful, pieces of test equipment. 104 pages. \$2.55

50 (FET) FIELD EFFECT TRANSISTOR PROJECTS (BP39) F.G.Rayer
50 circuits for the s.w.l., radio amateur, experimenter or audio enthusiast using f.e.t.s. 104 pages. E2.95

ANTENNAS (AERIALS)

meory, design, construct 191 pages. £8.50 D/S

AN INTRODUCTION TO ANTENNA THEORY (BP198)

H. C. Wright
This book deals with the basic concepts relevant to receiving and transmitting antennas. Lots of diagrams reduce the amount of mathematics Involved. 86 pages. £2.95

ANTENNA IMPEDANCE MATCHING Wiffred N. Caron Proper impedance matching of an antenna to a transmission line is of concern to antenna enjoneers and to every radio amateur, a properly matched antenna as the termination for a line minimises feed-line losses. Power can be fed to such a line without the need for a matching network at the line input. There is no mystique involved in designing even the most complex multi-element metworks for knoadband coverage. Logical step-by-step procedure is followed in this book to help the radio amateur with this task. 192 pages. £11.95

BEAM ANTENNA HANDBOOK (USA) W. I. On WSSAI & S. O. Cowan WZLX Design, construction, adjustment and installation of h.f. beam antennas. 198 pages. £7.50

NOVICE ANTENNA NOTEBOOK
Doug OoMew W1FB
Another book from the pen of W1FB, this time offering "new ideas for
beginning hams". All the drawings are large and clear and each chapter ends
with a glossary of terms. 130 pages. E6.95

OUT OF THIN AIR
Collected Antenne Articles from PW 1977-1980
Including such favourites as the ZL Special and ZBCX 16-element beams for 2m, and the famous "Slim Jim", designed by Fred Judd 128CX. Also leatures systems for Top Band, medium wave/long wave loop designs and a v.h.f. direction finding loop. Plus tiers on propagation, accessories and antenna design.

80 pages. £1.80

SIMPLE, LOW-COST WIRE ANTENNAS FOR RADIO AMATEURS (USA) W. 1. DIT WESA I & S. D. Cowan WZLX Efficient antennas for Top Band to Zm, including "invisible" antennas for difficult station locations. 191 pages. £7.50

THE ARRL ANTENNA BOOK (USA) 16th Edition
A station is only as effective as its antenna system. This book covers propagation, practical constructional details of almost every type of antenna, test equipment and formulas and programs for beam headring calculations. £14.59

BOOK SERVICE continued from P. 65



THE ARRL ANTENNA COMPENDIUM (USA)

Volume One Fascinating and hitherto unpublished material. Among the topics discussed are quads and loops, log periodic arrays, beam and multi-band antennas, verticals and reduced size antennas. 175 pages. £3.50

THE ARRL ANTENNA COMPENDIUM (USA)

Volume Two
Because antennas are a topic of great interest among radio amateurs, ARRL HQ
continues to receive many more papers on the subject than can possibly be
published in QST. Those papers are collected in this volume. 208 pages £9.50

THE RADIO AMATEUR ANTENNA HANDBOOK William I. Orr WSSAI & Stuert. D. Cowee W2LX Yagi, quad, quagi, I-p, vertical, horizontal and "sloper" antennas are all covered. Also towers, grounds and rotators. 190 pages. £6.75

W1FB'S ANTENNA NOTEBOOK
Oogg DeMaw W1FB
This book provides lots of designs, in simple and easy to read terms, for simple wire
and tubing antennas. All drawings are large and clear making construction much
easier. 124 pages: 05.95

WINE'S & WAVES
Collected Antenne Articles from PW 1960-1984
Antenne and propagation theory, including NBS Yagi design data. Practical designs for antennas from medium waves to microwaves, plus accessories such as a.t.u.s. s.w.r. and power meters and a noise bridge. Dealing with TVI. 160 pages. £3.00

25 SIMPLE AMATEUR BAND AERIALS (BP125) E. M. Noll How to build 25 simple and inexpensive aerials, from a simple dipole

through beam and triangle designs to a mini-rhombic. Dimensions for specific spot frequencies including the WARC bands. 80 pages. £1.95

25 SIMPLE INDOOR AND WINDOW AFRIALS (RP136)

E. M. Noll. Designs for people who live in flats or have no gardens, etc., giving surprisingly good results considering their limited dimensions. 64 pages. £1.75

25 SIMPLE SHORT WAVE BROADCAST BAND AERIALS (BP132) E.M. Noti Designs for 25 different aerials, from a si designs to a multi-band umbrella. 80 pages. £1.95

25 SIMPLE TROPICAL AND MW BAND AERIALS (BP145) E. M. Noll Simple and inexpensive aerials for the broadcast by

E. M. Noll Simple and inexpensive aerials for the broadcast bands from medium wave to 49m. 64 pages. £1.75

FAULT FINDING

ARE THE VDLTAGES CORRECT?
Reprinted from PW 1982-1983
How to use a multimeter to fault-find on electronic and radio equipment, from simple resistive dividers through circuits using diodes, transistors, i.c.s and valves. 44 pages. £1.50

GETTING THE MOST FROM YOUR MULTIMETER (BP239)

R. A. Penfold
This book is primarily aimed at beginners. It covers both analogue and digital multimeters and their respective limitations. All kinds of testing is explained too. No previous knowledge is required or assumed. 102 pages. £2.95

MORE ADVANCED USES OF THE MULTIMETER (BP265)

R.A. Penfold

This book is primarily intended as a follow-up to BP239. Getting the most from your Multimeter. By using the techniques described in this book you can test and analyse the performance of a range of components with just a multimeter (plus a very few inexpensive components in some cases). The simple add-ons described

extend the capabilities of a multimeter to make it even more useful. 85 pages . £2.95.

OSCILLOSCOPES, HOW TO USE THEM, HOW THEY WORK 3rd Edition

len Mickman
This book describes oscilloscopes ranging from basic to advanced models and the accessories to go with them. £14.95

TRANSISTOR RADIO FAULT FINDING CHART (BP76)

C. E. Miller Used properly, should enable most common faults to be traced reasonably quickly. Selecting the appropriate fault description at the head of the chart, the reader is led through a sequence of suggested checks until the fault is cleared. 635 x 455mm (approx). £0.95

COMPUTING

AN INTRODUCTION TO COMPUTER COMMUNICATIONS (8P17?)
R. A. Penfold
Details of various types of modem and their applications, plus how to interconnect
computers, modems and the telephone system. Also networking systems and
RTTY. 96 pages. £2.95

MORSE

INTRODUCING MORSE
Collected Articles from PW 1982-1985
Weys of learning the Morse Code, followed by constructional details of a variety
of keys including lambic, Triambic, and an Electronic Bug with a 528-bit memory.
48 pages. 21.25

THE SECRET OF LEARNING MORSE CODE

Mark Francis
Designed to make you proficient in Morse code in the shortest possible time, this book points out many of the pirtalls that beset the student.

87 pages: 64.95

| AH Supplies AOR UK ARE Communications Arrow Radio | 20 20 |
|--|---------------|
| Birkett, J Bredhurst Electronics | 39 54 |
| Cap.Co | 43 44 2 |
| Datong Dewsbury Dressler Communications | 26 |
| ERA Eastern Communications Elliott Electronics | 44 |
| Henry's Audio Howes C.M Communications | 53 38 |
| ICS Intertext | 53 |

INDEX TO **ADVERTISERS**

| Icom (UK)6, 7, 2, Cover iii |
|--|
| J & P Electronics40 |
| Lake Electronics |
| Nevada54 |
| Maplin ElectronicsCover iv Marlec Engineering43 Martin Lynch11 |
| OBA (Redditch Sony Centre)59 |
| PWT Electronics40 |
| Quartslab Marketing43 |

| R & D Electronics 53 RAS Nottingham 44 RSGB 25 RST Valve 53 RW Graphics 53 Radio Shack 68 Raycom 9 | |
|--|--|
| SGC59 | |
| SRP Trading44 | |
| Specialist Antenna Systems 26 | |
| South Midlands | |
| CommunicationsCover ii, 8, 9 | |
| Stephens James40 | |
| Suredata40 | |
| 501 edata | |
| Talent Computers60 | |
| Tandy12 | |
| Technical Software 40 | |
| Tennamast43 | |
| | |
| Ward Reg & Co60 | |
| Waters & Stanton 4, 5 | |
| , | |

| ORDER FORM FOR CLASSIFIED A | ADS | PLEASE WRITE IN BI | OCK CAPITALS |
|-----------------------------|-----|--------------------|--------------|
|-----------------------------|-----|--------------------|--------------|

The prepaid rate for classified advertisements is 42 pence per word (minimum 12 words), box number 70p extra. Semi-display setting £13.90 per single column centimetre (minimum 2.5cm). Please add 17.5% VAT to the total. All cheques, postal orders, etc., to be made payable to Practical Wireless. Treasury notes should always be sent by registered post. Advertisements, together with remittance should be sent to the Classified

| Please insert this advertisement in the | se Cheque/P.Q. for £(42p per word, 12 minim | num, pleas |
|---|---|------------|
| add 17.5% VAT to total). | | |
| Name | | |
| Address | | |
| | | |
| | | |
| | | |
| Telephone No.: | | |
| Box Number @ 70p: Tick if appropriate | | |
| Cetagory Haseling: | | |

To advertise on this page see booking form on page opposite. current issues of the magazine

Whilst prices of goods shown in advertisements are correct at the time of going to press, readers are advised to check both prices and availability of goods with the advertiser before ordering from non-

Educational

COURSE FOR CITY & GUILDS, Radio Amateurs Examination. Pass this important examination and obtain your licence, with an RRC Home Study Course. For details of this and other courses (GCSE, career and professional examinations, etc) write or phone - THE RAPID RESULTS COLLEGE, DEPT JX106, Tuition House, London SW19
4DS. Tel: 081-947 7272 (9am-5am) or use our 24hr Recordacall service 081-946 1102 Quoting JX108.

LEARN MORSE. Beginner and advanced tapes £5 each, oscillator £10 including instructions. Sterling notes only. E15EM, 159 Ceide Ardmor, Dublin 5.

HEATHKIT EDUCATIONAL PRODUCTS/UK DISTRIBUTOR Spares and Service Centre. Ceder Electronics. 12 Isbourne Way, Broadway Road, Winchcombe, Cheltenham. Glos. GL54 5NS. Tel: 0242 602402

Miscellaneous

DIY INEXPENSIVE RADIO PROJECTS. Easy to make. SAE. RYLANDS, 39 Parkside Avenue, Southampton

Books

CRYSTAL SETS, RADIO CIRCUITS AM DEMODULATORS, FM demodulators, rectifiers, Zeners, bridge rectifiers, voltage stabilisers, battery rechargers, power supplies. See "50 Circuits using Germanium, Silicon and Zener diodes" BABANI book BP36 price

CIRCUITS BUILT USING DIGITAL ICs: voltage controlled oscillator, phase sensitive detector, quartz crystal oscillator, signal injector, phase lock loop. See "50 Circuits Using 7400 series ICs* BABANI book number BP58 price £2.50.

Wanted

WANTED, MOST PRE-1965 WIRELESS & AUDIO Components and accessories. In large or small quantities. Must be new or unused. WANTED PRE-1975 wireless, TV, books and magazines. Also MOSTVALVES WANTED for CASH. Must be unused and boxed. CBS, 157 Dickson Road, Blackpool FY1 2EU (0253) 751858.

DRAKE TR4310 R4245 RR3 DSR2 MSR2 RR1 Receiver any condition, Collins 851S1 65S1 Solid State eceivers by Siemens Telefunken Dansk Sait or SRA (0743) 884858

WANTED VALVES ESP. KT66, KT88, PX4, PX25, Klystrons, Magnetrons, Transistors, I.C.s, Plugs, Sockets. If possible send written list - we reply same day. Cash waiting. BILLINGTON VALVES, Oakendene Industrial Estate, Near Horsham RH13 8AZ. Callers please phone for appointment. Tel: (0403) 865105. FAX: (0403) 865106. Telex: 87271.

TEST GEAR, Computers, Computer Surplus, Amateur. Bought for cash. (0425) 274274

Components

J. A. B. Electronic and RF Components. (Toko now available). Callers:- 1180 Aldridge Road, Rear of Queslett Motors, Great Barr, Birmingham. Tel: 021-366-8928 For opening times. MAIL ORDER Catalogue & Discount Vouchers send 75p.

Service Sheets and Servicing

TECHNICAL INFORMATION SERVICES (PW)

76 ,CHURCH STREET , LARKHALL , LANARKSHIRE ML9 IHE
Phone: (0698) 884585, Mon-Fri, 9am-5pm. OR. Phone: (0698) 883334 any other time.

IMMEDIATE dispatch on all ACCESS & VISA orders
PHONE OR WRITE NOW FOR FREE QUOTE & FREE CATALOGUE with every S.A.E.

SERVICE MANUALS & SERVICE SHEETS

Rémember, not only do we have EVERY Service Sheet ever made, but we also have ONE OF THE WORLDS LARGEST SELECTION OF SERVICE MANUALS NOTE:- Over 200 separate Titles of Technical books are always in stock, over 1/2 are exclusive to TISI CTV SERVICING by KING - £14.95, VCR SERVICING by BEECHINGS - £25.00, Ku-BAND SATELLITE TV - £25.00

SERVICE MANUALS

Available for most equipment. TV. Video, Audio, Test, Amateur Radio, Military Surplus, Kitchen, etc Any Video Recorder, Video Carmera or Oscilloscope Manual £15.00 (subject to stock). State Make + Model required with order. Over 100,000 manuals available for equipment from 1930's to the present. Circuit sections supplied on full size sheets up to A1 size (33' x 24') if applicable. Originals or photostats supplied as available. FREE repair and Data Guide Catalogue with all orders or send SAE for your copy today.

Circuit sections supplied on full issue sheets up to A1 size (33 × 247) if applicable. Originals or photostats supplied as available. FREE repair and Data Guide Catalogue with all orders or send SAE for your copy today.

MAURITRON TECHNICAL SERVICES (PW),
B CHERRY TREE ROAD, CHINNOR, DXDN, DXS 40Y
Tel: (0844) 51694 FAX: (0844) 52554

TECHNICAL MANUALS, AR88, CR100, R210, HRO, £4 each. Circuits only 150 pence, plus SAE, lists thousands. BENTLEY, 27 De Vere Gardens, liford, Essex IG1 3EB. Phone: 081-554 6631.

TEST EQUIPMENT MAINTENANCE

Spare Parts, Service Manuals and a comprehensive repair service now available for all makes of Test Equipment (Scopes, Generators, PSU's, AVO's, Counters, DMM's etc. etc.).
We support equipment manufactured by over 100 different companies. New secondhand Test Equipment also supplied. Valves & Misc Components also supplied. Trade Equiries welcome. No minimum order charge.

HESING TECHNOLOGY,

41 Bushmead Road, Eaton Socon, St Neots, Cambs, PE19 3BT. Tel: (0480) 216870

FOR THE

CONSTRUCTOR

UNITS ARE
CONSTRUCTED OF ALL
ALUMINUM PARTS
FRONT & REAR PANELS
ARE CLEAR BRUSHED
ANODIZED. THE BALANCE
OF PARTS ARE BLACK
BRUSHED ANODIZED

UNITS SHIPPED FLAT

RACK CHASSIS

RU=1.25*

MOOEL SIZE(H.W,D*) £ PRICE
1RU5 1.75 X 19 X 5 380
1RU10 1.75 X 19 X 7 40.50
1RU10 1.75 X 19 X 10 43.00
2RU5 3.50 X 19 X 5 40.50
2RU7 3.50 X 19 X 7 43.00
2RU10 3.50 X 19 X 10 45.00
3RU10 5.25 X 19 X 5 51.00
3RU10 5.25 X 19 X 7 54.00
3RU10 5.25 X 19 X 7 54.00

SEND FOR FREE CATALOG OF SHEET METAL BOXES, RACK CHASSIS, RACK PANELS. SHEET METAL PUNCHES, PRESS-ON LETTERING, HAND PUNCH TOOL AND PUNCH KITS, AND OUR LIME OF OVER 300 PROFESSIONAL AND SEM PROFESSIONAL AUDIO PRODUCTS. ACCESS, VIBA ACCEPTED.
SHIPPED AIR PARCEL POST
AT NO CHARGE. SESCOM, INC.

Receivers

B.F.O. KITS, resolves single side-band on almost any radio, £14.95. CORRIGAN RADIOWATCH, 7 York Street, Ayr KAB BAR

G3LLL for ICOM & YAESU - BUT Holidays? Phone first Also CW Filters FT101ZD, 902, 707 & 102 £40 P.P. - Valves & Mod kits 101E, etc. - P.X. Commission sales. HOLDINGS AMATEUR ELECTRONICS, 45 Johnson Street, Blackburn 882 1EF. Tel: (0254) 59595.

AMSTRAD SATELLITE OWNERS Convert to tuneable audio more stations £18 leaflets F.M.O. (0706) 823036.

Valves

HIGH POWER TRANSMITTER VALVES, Klystrons, Magnetrons, 4CX350A, 4CX1000A, 4CX250B, etc. One million valves in stock. Phone or fax for quote, discounts for large value inquiries. Orders from manufacturers, Govt. Depts., overseas etc. welcome. BILLINGTON VALVES, Oakendene Industrial Estate, Near Horsham RH13 8AZ. Callers by appointment only. FAX: (0403) 86510. Telex: 87271. Phone: (0403) 865105. Minimum order £20 + VAT.

Computer Soft/w & Hard/w

ATARI 520/1040/STE MORSET MASTER. All resolutions. Highly commended, this feature packed TRAINER/SIMULATOR is ideal for use by novices and professionals. Send/receive under REALISTIC on-air conditions (QRM, QRN, QRG, QSB). Cable included. £29.99 from BOSCAD LTD.16 Aytoun Grove, Baldridgeburn, Dunfermline, Fife KY12 9TA, Write for info pack, or Tel: (0383) 729584 evenings.

COMMODORE COMPUTERS (+4, C16, 64, 128). "MICROCOM" CW/RTTY TX/RX with superb Morse tutor. "TURBO LOG" ultimate high speed station log. "MICROCOM INTERFACE" ready built. S.A.E. to:- Moray Micro Computing, Enzie Slackhead, Buckie, Moray AB5 2BR. (Telephone: 0542 7384).

IBM/COMPATIBLE SHAREWARE 10,000+ FILES. Send £1.50 for comprehensive catalogue on disk. Cheapest prices! AK SHAREWARE, 54 Sheldrake Road, Mudeford, Dorset BH23 4BP.

For Sale

EX P.M.R. STORNO CQP612 10W 12 channel FM Tx/ Rx suitable for 2m conversion with speaker/mike and NiCad pack and manual, £50.00 inc P&P. STORNO CQF6620 wall repeater ideal for 70cm conversion £80.00 inc. P&P. Send SAE for component and surplus lists. COLLECTORS PARADISE, 56a Worcester Street, Wolverhampton WV2 4LL. Tel: 20315.

YAESU FRG-7 General Coverage receiver. Mint condition with manual £95, ONO, Tel: (0242) 680415.

OLD RADIO'S, VALVES, MAGAZINES. Philips 727a, 274a. Sparton American. For full details ring Ben Potter (0993) 705138 (weekends).

RCS VARIABLE VOLTAGE D.C. BENCH POWER SUPPLY

1 to 24 volts up to 0.5 amp. 1 to 20 volts up to 1 amp. 1 to 16 volts up to 1.5 amps D.C. Fully stabilised. Twin panel meters for instant voltage and current readings Overload protection. Fully variable. Operates from 240V.A.C. Compact Unit: size 9 x 5.5 x 3ins.

NEW MODEL Up to 38 volts DC at 6amp. 10 amp peak, Fully variable. Twin Par Meters. Size 14.5 x 11 x 4.5in. £96 inc VAT. Carr £6

RADIO COMPONENT SPECIALISTS

337 Whitehorse Road, Croydon SURREY, U.K. Tel: 081-684 1665 List Large S.A.E. Delivery 7 days. Callers Welcoma. Closed Wednesday

YOUR LOCAL DEALERS

SOUTH WALES

ELECTRO MART

Receivers, Scanners, Howes, ERA CB, Marine radio etc. part exchange welcome

Full Service & Repair Facilities 96 High St. Clydach, Swansea Tel: 0792 842135

SOUTHAMPTON

South Midlands Communications

Official Yaesu Importer

S.M. House, School Close, Chandlers Ford Industrial Estate, Eastleigh, Hants SO5 3BY. Tel: 0703 255111

PORTSMOUTH

Nevada Communications

Visit our showrooms for Icom, Kenwood, amateur radio products and a large range of scanning receivers. New and part exchange welcome.

> 189 London Road. North End, Portsmouth, Hants, PO2 9AE Tel: 0705 662145

DERRYSHIRE RILEY'S T.V. SERVICES LTD.

SUPPLIERS OF: SCANNERS - C.B. 27-934 MHz -AERIALS - TEST METERS - TOOLS -TELEPHONES KITS AND CABLES

125 LANGWITH ROAD HILLSTOWN **CHESTERFIELD S44 6LX** PHONE 0246 826578

CLOSED WEDNESDAY

HERNE BAY

ICOM ICOM (UK) LIMITED

The Official Icom Importer

Unit 8, Sea Street Herne Bay, Kent CT6 8LD Tel: 0227 741741 Fax: 0227 360 155

Open Mon-Fri 9am-5.30pm (Lunch 1-2)

SCOTLAND

JAYCEE ELECTRONICS LTD

20 Woodside Way, Glenrothes, Fife KY7 5DF Tel: 0592 756962 (Day or Night)

Open: Tues-Fri 9-5: Sat 9-4: Sun by appointment KENWOOD, YAESU & ICOM APPROVED DEALERS

A good stock of new and secondhand equipment always in stock

PLEASE MENTION PRACTICAL

ADVERTISEMENTS

DEVON

Reg. Ward & Co. Ltd.

The South-West's largest amateur radio stockist. Approved dealer for Kenwood, Yaesu and Icom

> 1 Western Parade. West Street, Axminster, Devon, EX13 5NY Tel: 0297 34918

(Closed 1.00-2.00 and all day Monday)

BUCKINGHAMSHIRE

Photo-Acoustics Ltd.

Approved Kenwood, Yaesu and Icom dealer (part exchange always welcome)

58 High Street, Newport Pagnell, **Buckinghamshire MK16 8AQ** Tel: 0908 610625

(Mon-Fri 9.30-5.30, Sat 9.30-4.30)

CORNWALL

74hr. 7 days a week

SKYWAVE

RADIO AMATEUR AND MARINE COMMUNICATIONS SERVICES

ICOM. YAESU, NAVICO. JAYBEAM, etc.

Slades Road, St. Austell, Cornwall PL25 4HG Tel: 0726 70220 Voice Bank: 0426 961909

Contact Marcia on the **Advertising Hotline** (0202) 676033

for our rate card for display advertising throughout Practical Wireless, also for the special rate to advertise in this section.

YORKSHIRE

VAESU

СОМ Kenwood

Alan Hooker

Radio Communications

42, Netherhall Road, Doncaster Tel: 0302 325690

> Open Mon-Sat 10-5 pm Closed Thursdays

WEST SUSSEX MAIL ORDER RETAIL

BREDHURST **ELECTRONICS** LTD.

High St., Handcross, West Sussex Tel: (0444) 400786

Situated at the Southern end of M23. Easy access to M25 and South London Open Mon-Fri 9am-5pm except Wed 9am-12.30pm. СОМ Sat 10am-4pm.



RADIO SHACK



ALL OF THE EQUIPMENT WE SELL HAS BEEN IMPORTED BY THE FACTORY AUTHORISED DISTRIBUTORS WITH FULL WARRANTY BACK-UP AND PARTS SERVICE.

Lowe HF-225 Kenwood R-2000 Kenwood VC-10 Kenwood R-5000 Kenwood VC-20 Yaesu FRG8800 Yaesu FRV-8800 Icom IC-R71F Icom IC-R72E Icom IC-R9000 JRC-535 Drake RR-3

High performance compact receiver. £425.00 £595.00 VHF converter for R-2000 £161.00 Top of their range receiver VHF converter for R-5000 .£875.00 .£167.00 Fine performing all mode set. £640.00 VHF converter for above. £100.00 The old favourite £855.00 Icom's latest, small & excellent... £645.00 £3995.00 £1095.00 Second-hand high specification set... £1595.00

KENWOOD TS-850S

The latest transceiver from this famous stable

TS-850S SUPERB SPECIFICATIONS

Creating a new era in Amateur Radio! Call us for the latest details and stock position, also for any other model from

KENWOOD ICOM YAESU

Scanners by AOR, Fairmate, Jupiter, Icom, Realistic, Bearcat to name but a few. Competitive service and prices.

We will be pleased to quote you for anything you require in the communications or computer field. In order to avoid a great deal of time wasting on both our parts, we now deal with callers by appointment. We are pleased to hear from you and see you, and we aim to give you the attention you deserve, so please call us first.
73s Terry Edwards

VISA

188 BROADHURST GARDENS, **LONDON NW6 3AY**

(Just around the corner from West Hampstead Station on the Jubilee Line) Giro Account No. 588 7151 Fax: 071-328 5066 Telephone: 071-624 7174



COMPACT COMMS

IC-735 FULL FEATURED TRANSCEIVER



As predicted the Icom IC-735 has rapidly gained the reputation it deserves. This compact transceiver is ideal for mobile, portable or base station operation. It has a general coverage receiver from 0.1Mhz to 30Mhz with superb sensitivity in all modes; SSB, CW, AM and FM.

Clear Reception

Spectacular specifications are also achieved on RF Intercept, Dynamic Range, Reciprocal mixing and I.F. Blocking. The IC-735 that will provide clear reception no matter what the HF conditions, even under the worst pile-ups.

PBT and Notch control

The IC-735 has a built-in receiver attenuator, pre-amp, noise blanker and a built-in passband tuning system that allows continuous width adjustment of the IF passband. In addition, a sharp IF notch filter provides clear reception even in the presence of a strong interfering signal.

Scanning Functions

Scanning functions include programme scan, memory scan and frequency scan. The HM12 scanning microphone is supplied. RF output is approximately 100 watts and can be continuously adjusted down to 10 watts. The twin VFO's and 12 memories can store both mode and frequency.

LCD Readout

The IC-735 is one of the first HF transceivers to use a liquid crystal display with green illuminating back-light, which is highly visible even in sunlight. Controls that require rare adjustment are situated behind the front cover but are immediately accessible.

Convenient Miscellaneous Functions

- Compact size: 241(W) x 94(H) x 239(D)mm
- 105dB Dynamic range
- Programmed Scan, memory scan and frequency scan.
- PBT and NOtch control
- 10dB preamp and 20Db attenuator
- Full QSK
- Noise blanker

Options include

- AH2A Automatic antenna tuner.
- AT150 Automatic antenna tuner.
- CT17 Computer interface.
- EX243 Electronic keyer unit.
- FL32A 9MHz CW/RTTY Filter 500Hz.
- FL63A 9MHz CW/RTTY Filter 250Hz.
- PS55 A.C. Power supply 13.8V, 20A.
- SM6 Base microphone.
- SP7 Base Speaker.
- UT30 Subaudible Tone Encoder.

Mail orders taken by phone. Instant credit & interest free H.P. Interlink despatch on same day whenever possible

Post to: Icom (UK) Ltd. Dept PW Sea Street Herne Bay Kent CT6 8BR Telephone: 0227 741741 (24hr). Facsimile: 0227 360155





