

#### **Reviews**

Yaesu FT-990 HF Transceiver & The Jesan 27MHz Hand-Held CB Rig

#### Constructional

PW Challenger Super-Simple 3.5MHz Transmitter





### Plus

Fred Judd G2BCX Looks At Long Wire Antennas

**Full PW QRP Contest Results** 

Getting Started The Practical Way, Competition, Focal Point, Maths For The RAE, Packet Panorama, Satellite Scene, Reflections, Christmas Gift Offers And Lots More!

DECEMBER 1991 £1.60

ISSN 0141-0857

### SPECIAL OFFER

Buy A Nelson Electronics VHF Cubical-quad Antenna AND SAVE £35!

#### THE NEW

## \_1000 FOR DYNAMIC DX

The FT-1000 is a new top of the range all mode h.f. transceiver that is the result of more than 25,000 hours of intensive research by Yaesu's top design engineers. They have adopted a completely new approach to the application of digital and RF technology. The extensive use of surface mounted components has allowed six microprocessors and five Direct Digital Synthesisers to be integrated with a simple to use operator interface to give a highly reliable full featured transceiver that has been optimised for serious h.f. applications. Please write or call SMC or your local authorised Yaesu dealer for the full specifications of this dynamic new transceiver and discover how you can open up the bands.



**UK Sole Distributor** 

South Midlands Communications Ltd S.M. House, School Close, Chandlers Ford Industrial Estate, Eastleigh, Hants SO5 3BY Tel: (0703) 255111

DECEMBER 1991 (ON SALE NOVEMBER 14) **VOL. 67** NO. 12 **ISSUE 1017** 

NEXTISSUE (JAN) ON SALE DEC 12

#### EDITORIAL & ADVERTISEMENT OFFICES

**Practical Wireless** Enefco House The Quay Poole Dorset BH15 1PP ≠ Poole (0202) 678558 (Out-of-hours service by answering machine)

#### **CREDIT CARD ORDERS**

(0202) 665524 (Out-of-hours service by answering machine) FAX Poole (0202) 666244

**Rob Mannion G3XFD Art Editor** Steve Hunt Technical Projects **Sub-Editor** NG ("Tex") Swann GITEX Technical Artist **Photography** Rob Mackie Production Sharon George **Editorial Assistant** Donna Vincent **Administration Manager** Kathy Moore **Accounts Manager** 

Darren Howe Clerical Assistant Rachel Parkes

**Accounts Assistant** 

Alan Burgess

**Advertisement Manager** Roger Hall G4TNT PO Box 948 London SW6 2DS ₩ 071-731 6222 Céllphone 0860 511382 FAX 071-384 1031

**Advert Copy and** Make-up (Pools Office) Marcia Brogan = Poole (0202) 676033 FAX Roole (0202) 666244



**Look Out** For Our New Logo Full Details On Page 13

20 **PW Review** The Yaesu FT-990 HF **Transceiver** Rob Mannion G3XFD

The Long Wire - A Simple Antenna For All Occasions Fred Judd G2BCX

**Getting Started -**The Practical Way Rev. George Dobbs G3RJV

**CB High & Low** Quaynotes

The PW Challenger - A Simple 32 3.5MHz CW Transmitter Steve Ortmayer G4RAW

36 **PW 144MHz QRP Competition** Full Results Dr. Neill Taylor G4HLX

The PW Beaver A Simple 39 Transmitter-Receiver For 50MHz -Part 3. Mike Rowe G8JVE

42 **Mathematics For The RAE** Ray Fautley G3ASG

43 Special Offer - Buy A Nelson VHF **Cubical-quad Antenna** 

44 Reflections Ron Ham

Satellite Scene Pat Gowen G3IOR

**Packet Panorama** 50 Roger Cooke G3LDI

52 **Focal Point - The World Of ATV** Andy Emmerson G8PTH

64 **Practical Wireless 1991 Index** 

66 **Christmas Book Reviews** 

## Contents December 1991



36

#### **Regular Features**

Advert Index 55 Backscatter

Bargain Basement 62

68 **Book Service** 

18 Club News

Competition Corner 15

13 Keylines

Newsdesk '91 16

26 Radio Diary Receiving You 14

Services 15

67 Subs Club

COPYRIGHTO PWP UBLISHING LTD. 1991: Copyright in all drawings, photographs and articles published in Practical Wireless Is fully protected and reproduction in whole or part is expressly forbidden. All reasonable precautions are taken by Practical Wireless Is on sure that the advice and gate given to our readers errorliable. We cannot however guistantee it and we cannot accept legal responsibility for it. Prices are those current as we go to press.

PUBLISHED on the second Thirsday of each month by PW Publishing Ltd. Enerce House, The Quey, Poole, Dorset BHIS 1P. Printed in England by Blackmore Press, Shaftsabury, Dorset Tet 0747,58034. Olistributed by Seymour, Winsor House, 1270 London Road, Nothing, London SWIG 40H, Ft. 1981-879 18899, Tea 1981-889997, Teales 819-98997, Teal

## DUAL-BAND

#### IC-W2E Dual-Band FM Handheld

ICOM have produced the hand-held with the perfect combination of size and features. This exciting new transceiver is one of the smallest in it's class yet contains so many functions you'd think it would burst!

ACALI

#### IC-W2E features include:

POLEEP

DUAL BAND

DUP CLR / BEEP CLOCK

MONI TYP.BYTSOL SKIPYMASK

Y ON

- Optional pocket beep and tone squelch for quiet standby.
- High speed scan and priority watch.
- Full 5W output power with external 13.5-16V power supply unit.
  - 24 hour clock with ON/OFF timer.
  - 1750Hz tone call to access repeaters.
  - Programmable offset frequency.
  - Monitor function that allows you to check repeater input frequency.
  - Built-in pager and code squelch functions for selective calling.
  - Memory mask to hide seldom-used channels.
  - Memory transfer function.
  - PTT lock function.
  - Keypad and tuning control lock.
  - External DC power jack & auto power save.

ICOM

## SUPERIORITY

#### 1C-2410E Dual-Band FM Mobile

ICOM introduces simultaneous reception of two frequencies in the same bandl, combine this with simultaneous dual-band receive and you have a breakthrough in features not found anywhere with any other radio. Compact design fully utilises the latest technology while using a minimum of knobs and switches. One-touch controls activate both primary and secondary functions, this ease of operation makes the IC-2410E especially safe when in mobile use.

#### Outstanding IC-2410E features include:

- Independent volume controls and squelch setting.
- 20db RF attenuator effective against strong signals.
- Built-in duplexer for easy dual-band antenna connection.
- Scan and priority watch functions.
- Illuminated switches and dials for night ops.
- Optional pager and pocket beep for selective calling.
- Optional remote control capability.
- Optional speech unit.



VISA



Mail orders taken by phone. Instant credit & interest free H.P. Interlink despatch on same day if possible

Post to: Icom (UK) Ltd.

Dept PW Sea Street Herne Bay Kent CT6 8BR

Telephone: 0227 741741 (24hr), Facsimile: 0227 360155

Name/address/p	ostcode	
		***************************************
i 		. \$2.2.4
1		
Call sign:	Tel:	Dept: PV

## outh Midlands

Southampton (0703) 255111 Leeds (0532) 350606

Chesterfield (

### CHRISTMAS AND NEW YEAR SPECIAL

## FT470 Dualbander £329

supplied with FNB20 7.2V 600mAh NiCad & SMC28 charger. A SAVING of over £110 on the RRP.

This offer is on a first come first served basis and is only available whilst stocks last.

### SO WHY NOT PHONE US NOW!

### HF EXCELLENCE

Have you always wanted to stand out from the crowd? Well now's the time to stand head and shoulders above the crowd, with the FT1000 and FT990 HF transceivers from Yaesu, arguably the king and crown prince of all HF transceivers. Designed with no expense spared these transceivers offer exceptional performance combined with the ease of operation, a truly marvellous step forward in HF communications. The FT1000 and FT990 feature the very latest in electronics and microprocessor technology to ensure a highly reliable and exciting-to-use transciever for all modes of operation on the HF bands.



#### FT-1000

- Amateur Bands Tx 160-10m
- General Coverage Rx.
- Dual Independent Rx capability.
- Power ouput up to 200W PEP.
- Auto ATU and internal P.S.U.

#### FT-990

- Amateur Bands Tx 160-10m.
- General Coverage Rx. \*
- Power output up to 100W PEP. \*
- Auto ATU and internal P.S.U.
- 50 Memories.



Southampton (0703) 255111 SMC HQ, School Close, Chandlers Ford Ind. Est. Eastliegh, Hants 505 3BY.

Leeds (0532) 350606 SMC Northern. Nowell Lane Ind. Est. Nowell Lane, Leeds LSQ 6.IE 9am.-5.30pm.Mon-Fri 9am.-1pm Sat Chesterfield (0246) 453340 SMC Miclands, 102 High Street, New Whittington Chesterfield, 9.30am.-5.30pm. Tues-Sat

Birmingham 021-327 1497 SMC Birmingham. 504 Alum Rock Road, Alum Rock Birmingham B8 3HX, 9am.-5.00pm. Tues-Fri 9am.-4pm Sat.

Axminster (0297) 34918 Reg Ward & Co. Ltd. 1 Western Parade. West Street Axminste Devon EX 13 5NY. 9.00am.-5.20pm. Tues-Sat

## mmunications Ltd.

Birmingham 021-327 1497 Axminster (0297) 34918 0246) 453340

#### TELEREADER TNC TERMINALS

#### INTRODUCING THE NEW TNC24MKII AND TNC MICRO

Two new TNC units, the TNC24MkII and TNC Micro, are both compact full featured designs, built to exacting standards for the discerning packet operator. The TNC Micro is the ideal companion for use with portable transceivers being only the size of a cigarette packet.



TNC 24MkII £325

- - Ultra compact size. AX25 Level 2 Protocol.
  - Message Board.
  - Supplied NiCad & Charger.



- PACKET, CW. RTTY & FAX modes.
- PSK & JAS-1B modes for satellite packet.
- \* Auto Doppler shift tuning.
- Message storage facility.
- Neat compact design.

### WHY NOT DROP US A LINE FOR MORE INFO!

## SMC FOR ALL YOUR ACCESSORIES

#### COMET ANTENNAS

SMC are proud to be associated with COMET Co LIMITED

COMET produce arguably the best quality base and mobile antennas available today on the amateur radio market. Discerning radio amateurs will appreciate the stunning combination of amazing performance and aesthetically pleasing styling of some of the latest range of antennas available from COMET via SMC, the authorised UK distributor.

B10	2m/70cms Mini Dualbander (Black)	£16.95 B	
B22	2m/70cms Dualbader (Black)	£26.85 B	
RS-9	Mini Trunk Mount (Black)	£6.25 A	
CX-702	6m/2m/70cms Tribander	£46.95 B	
CA-7HD	40m Monobornder	£33 05 R	

CA-520	2m/6m Duplexer	£24.99 B
CA-14HR	20m Monobander	£33.95 B
CA-21HR	15m Monobander	£33.95 B
CA-50HR	óm Monobander	£33.95 B
CA-285	6m/2m Dualbander	£20.75 B

#### TOKYO HY-POWER

TNC

Micro

£209



BALUNS			- 411	FILTERS	State of the state	4:
CBL-30	10	1.7-30MHz, 1kW P.E.P £18,95	A	CF-30MR	HF Cut of 32MHz 12W PEP	В
CBL-2000	1:1	0.6-60MHz, 2kW P.E.P	A	CF-50MR	om Cut of 54MHz 1kW P.EP £38.75	B
3/2	UI NAME	AUS 15 15以 15以 15以 15以 15以 15以 15以 15以 15以	1-	CF-30H	HF Cut off 32MHz 2kW P.E.P. \$80.75	A
HANDHELD	CONTRACTOR OF THE PARTY OF			CF-30S-	HF Out of 32MHz 150W cw	A
CH72S	2m/700	m BNC 0dB/3.2dB 2m/70cm, £12.25	A	CP-50S	6M Cut of 57MHz 150W cw £20.35	A
MOBILE AN	TENNAS	MATION TO SERVICE STATE OF THE	. 3	CF-BPF2	2m Band Pass 150W cw	A
CA2x4MB	2m/700	m 4.5dB/7.5dB 2m/70cm \$38.50	G		。	50
CA2x4KG		m 6.0dB/8;4dB 2m70cm £40.75	Ĉ.	METERS SV	VR/PWR	3:
				CM-420	2m/70cm 15-50W Mini	В
DUPLEKERS				CD-120	1,8-200MHz 15/60/200W	В
CF-305	50/144	Duplexer UHF connr £25.00	В .	CD-160H	1,6-60MHz 20/200/2000W	В
CF416MN	144/43	Duplexer UHF/N conn £26.00	В	CD-270D	140-525MHz 15/60/200W \$79.65	B
CFX-514	50/144	/430 Triplexer UHF conn £36.75	В	The Reservoir		903
CFX4310	144/43	0/1200 Triplexer UHF/N conn £36.75	B	COAX SWI		SEE.
	7			CSW-20	2 Way DC-1000MHz SO239	A
MOUNTS			100 C	CSW-20N	2 way DC-1500MHz N	В
TBR	Adjusto	ble trunk mount£11.50	B.	ACCESSOR	TES (	
RS17	Mini tru	nk-mount £12.75	A	CEP-M2	Eurphone 3.5mm kick	A
RS16	Mini Gu	itter mount £12,75	В	CES-M2	Mini Clip on Speaker 3.5mm jack \$5.62	A
CK-3LX	Mini Co	ble Assy for RS16/RS17 £16.25	В	CHM-M4	Mini mic + PTT 2.5mm jack	A
				1000		32
MINT MOBI			100	TUNERS		HC?
CHL21J		m 0dB/2.15dB 2m/70cm £14.75	В	HC400L	160-10m 350W P.E.P. £203.00	C
CHL23J	2m/700	in 2.15dB/3.8dB 2m/70cm \$17.35	В	HC2000	160-10m 2kW P.E.P. \$365,00	D
BASE ANTE	NNAS			PRICES FO	R POSTAGE ON ALL THE ABOVE ITEMS ARE COD	ED
		n 2.15dB/6.5dB £139.00	D	AS FOLLO		319
CA2x4WX		m 6.5dB/9.0dB£80.72	C	-A = £1:95	D = £11.00	
		m 8.5dB/11.9dB£102.12	C	B = \$4.75	E=£16.50	
HELDER.				C = \$6.60		

В	HT106	om Tra	nscetver TOW PEP SSB/cs £306.50 C.		
В	HT120	20m Tro	20m Transceiver 10W.P.E.P.SSB/cw £305.50 C		
A	HT180	80m Tro	80m Transceiver 10W.P.E.P. SSB/cw 5305.50 C		
A	HP100S	Power S	Supply for HT series		
A	HC100	ATU.	0-10M 6 bond 200W REP \$109.00 B		
Α	HCF100	CW No	rrow filter HT series £39,85 A		
	HINB100	Noise B	criker HT series 519.95 A		
1	HBK100	Mobile	Brocket HT series		
B		OF SE			
В	LINEARS	Salah Salah			
В	HL2K		n HF Linear 2kW £1450,00 E		
В	HUIK		n HF Linear 1kW£899.00 D		
	SAGRA-600	2m	25Wdnive 600W output £815.00 E		
<b>1</b> 00	HL100B/10	10m	10W in 100W output P.E.P. £182.00 C		
A	HL1000/20	20m	10W in 100W ouput P.E.P. £182.00 C		
B .	HL100B/80	80m	40W in 100W output P.E.P. £182.00 C		
	HI26V	6m	10 in 50-60W output £131.75 C		
	HL166V	óm	3/10W-in 80/160W output £255,00 C		
A	HL37V	2m	3W In 32W output £90.95 B		
A	HL62V	12m	10W in 60W output £137,95 C		
A	HL110V	2m	2/10W in 100W output £220.00 C		
	HL180V	2m.	3/10/25W in 170W output £299.00 C		
Chin	HL36U	70cm	6/10W tn 25/30W output 12/38.00 B-		
C	HL63U	70cm	10/25W to 50W output £220.00 C		
D	HL130U	70cm	3/10/25W in 120W output £397.00 C		
D	TRANSVERT	ERS			
	HX240	2m to H	IF 80, 40, 20, 15 & 10m		
		2.5W/1	OW in 30-40W P.E.P. output . £254,60 B		
	HX640	6m to H	IF as above £254.50 B		

- ■Free Finance on selected items, subject to status. Details available on request.
- Up to £1000 instant credit, a quotation in writing is available on request, subject to status.
- Yaesu Distributor Warranty, 12 months parts and labour.
- Carriage charged on all items as indicated or by quotation. ■ Prices and availability subject to change without prior notice.
- Same day despatch wherever possible.





## Castle Electronics

Tel: 0384 298616

Fax: 0384 270224

MAJOR SERVICING/REPAIR
CENTRE FOR ALL AMATEUR,
PMR AND COMMERCIAL
RADIO EQUIPMENT...
KENWOOD YAESU
ICOM ALINCO





plus MOTOROLA and MAXON and all other major manufacturers



- ★ Suppliers of all above makes and offering a full service and spares back-up
- ★ Supply and installation of all PMR and commercial radio systems
- ★ Guaranteed 7 day turnround (subject to spares availability)
- ★ Collection and delivery service available if required

★ Trade service enquiries welcome (special rates)

Castle Electronics are a fully equipped DTI approved radio engineering company based in the West Midlands, who specialise not only in PMR equipment, but in land and marine based HF communications equipment of all types.

Our engineers are widely experienced in not only early but also digital/ synthesised radio equipment covering a wide range of makes and models.

A 24 hour emergency call out service is available covering the whole of the UK.






KENWOOD

UNIT 3, "BAIRD HOUSE", DUDLEY INNOVATION CENTRE PENSNETT TRADING ESTATE, KINGSWINFORD WEST MIDLANDS D76 8XZ







## £39<sub>95</sub> COMPACT |

Autoranging/Manual. Easy to read LCD display, diode and continuity checker. Measures to 1000V DC, 750 VAC, 10A AC/DC. Resistance to 2 megohms. Requires 2 "AA" batteries.

22-184 ..... £39.95

## £59<sub>95</sub> 30-RANGE DMM

With Capacitance And Transistor Gain Functions. Continuity sounder. Measures to 1000 VDC, 750 VAC, 10 amps AC/DC current, 20 megohms resistance, 20uF capacitance, NPN/ PNP hFE. Requires 9v battery. 22-194 ......£59.95



#### **ALL THE ACTION AS IT HAPPENS!**

InterTAN U.K. Ltd., Tandy Centre, Leamore Lane, Walsall, West Midlands WS2 7PS Tel: 0922 710000

## £79<sub>95</sub> VOICE METER

Talking Meter. Press a button on the probe and meter calls out reading in clear English while displaying it. Full autoranging. Measures 1000 VDC, 750 VAC, 300 mA AC/DC, 30 megohms resistance. Requires four "AA" batteries. 22-164 .....£79.95

## **UK's Busiest Ham Radio Store**

#### THE ULTIMATE **SCANNER RECEIVER**

has at last arrived!!

### ALINCO D.J-X1 500kHz - 1300MHz

In a recent Japanese magazine the DJ-X1 was shown to have superior sensitivity to all its rivals throughout its range. This receiver has taken the European market by storm. Get your order in now!



- AM/NBFM/WBFM
- 5.9.10.12.5.20.25.50.100kHz steps
- Telescopic and Flexi whips
- 50 Ohm BNC socket
- 6 AA cells (internal)
- 6-15V external supply
- 24mA battery drain!
- 100×53×37mm
- Triple conversion
- 100 memories in banks



### **ALINCO NEW D.J-F1E** 2 Metre Handheld + Airband RX!

The DJ-F1E is a new generation of handheld from ALINCO. Its ergonomic design wins instant appeal whilst its compact size (110×53×37mm) and tailored shape allows it to sit comfortably in the palm. yet diminutive", "Solid "comprehensive yet simple to use", are phrases that best describe it. And in specification the DJ-F1E is up at the front leaving its competitors gasping!

Features include: 40 memories, digit message display, triple power outputs, 5 watts capability, vox facility, remote control facility, 6 way scan modes, auto power off, battery save, illuminated keypad, 5-25kHz steps, tone encoder option, etc.

## HIRISTIMAS WAREHOUSE CLEAROUT (Ends 31/12/91)

All goods brand new with 12 months warranty but subject to availability



YAESU FT-736R

£1199

2m and 70cms all modes. (50MHz and 1296MHz options). Complete station with 230V AC supply. Full warranty.

YAESU FT-990

£1649

The latest fully specification rig from Yaesu. (See review this issue). AC230V. Factory fresh. 12 months warranty.

TenTec OMNI-V

£1995

A DXers dream rig. Super front and. Incredible CW break-in. Super SSB audio. Engineered by enthusiasts!



YAESU FT-747

£589.95 

included plus a FREE PSU! A super deal!



£2645 The ultimate high power transceiver. HF 200 watts out. Who needs a linear! Dual vio displays and lots more.

ICOM IC-24FT

A lovely dual band handheld with full duplex. Complete with S n-cads and charger. Just 6 pcs. left, so hurry! As with all gear, full 12 month's warranty.



YAESU FT-767

£1399

High specification. HF transceiver with options for 6m, 2m, 70cms. 100 watts with internal AC PSU. Complete station.

YAESU FT-290

Still the most versatile 2m all mode transceiver. Ideal for portable or base. Buy from us and save £50.

Other Bargains!

\$298

"Mad Mike" is still demanding more space in our warehouse for new shipments which are on their way. Apparently he has some excellent bargains on various accessories and rigs. Give him a call before 31st December. He might save you a fortune. (And cost us a packet!)

## Waters & Stanton BEST PRICES

Retail and Mail Order: 22 Main Road, Hockley, Essex SS5 4QS. Tel: (0702) 206835/204965 Fax: (0702) 205843 12 North Street, Hornchurch, Essex. Tel: (04024) 44765

VISA and ACCESS MAIL ORDER. 24 hour answerphone. Open 6 days a week 9 am - 5.30 pm Rail: Liverpool St./Hockley or District Line/Hornchurch



NAVICO (UK DISTRIBUTORS)

**ALINCO** 

AOR

S

RAMSEY KIT

MF.J

- BUTTERNUT

ELECTRONICS

OPTO

## £ INSTRUCTIONS £ WEALTH WARNING

Before purchasing a radio please read FULL INSTRUCTIONS to prevent financial damage.

- (1) Decide which product/transceiver/kit/receiver/scanner or accessory you want.
- (2) Telephone or write to all the other advertisers in this magazine and check stock availability, PRICE, delivery and service backup.
- (3) When you have called all the other dealers, telephone RAYCOM for a price to suit your budget, or the best Part exchange deal.

Alternatively, call RAYCOM first, and save even more money!!

RAYCOM has been around since 1979 and we are one of the few companies who supply ALL MAJOR MAKES of equipment. We have more agencies than anyone in the business.

We are a large professional Radio communications company, the largest in the West Midlands. We operate nationally and internationally, so why not place a local call and find out why?

We accept all major credit cards (inc. American Express) and offer hire purchase terms, lease and interest free credit on certain items. RAYCOM is a licensed credit broker. We can find the right purchase scheme for you. We also take cash!!

Please call: Ray, Kim, Chris, John 1, 2 or 3, Keith, Belinda, Sue, Ian, Paul, Tony, Trevor, Chrisie, Ken, Ollie, or Jackie. We all want to help. What can we do for you?

Please call 021 552 0073 Amateur Sales. 0930-1730 hrs

After hours advice/sales/service 0836 771500 (until 2100 hrs daily)

WE WORK EIGHT DAYS A WEEK.
G1KZH G6KZH G4KZH G0KXT G8VIQ G8AEO
WE ALSO PURCHASE USED EQUIPMENT DEAD OR ALIVE!

A large SAE brings you our largest used list and information pack PROFESSIONAL SALES ON 021 544 6767

OR 0836 282228 OR 0836 340888

International House, 963 Wolverhampton Road, Oldbury, West Midlands B69 4RJ















MARCONI - JRC - RADIO-TEC - LOWE - AZDEN - JAYBEAM - BEARCAT

## Sony® REDDITCH Centre

## MULTIBAND RADIO

Nowhere is the Sony mastery of radio technology more apparent than in the multiband radio range. Whether you're a seasoned world traveller or a dedicated shortwave enthusiast, you can select a Sony multiband radio to meet your own precise specifications. Building on the experience of over thirty years of research and development, Sony multiband innovation opens up a whole spectrum of information, commentary and music from thousands of shortwave stations all over the world. With equal dedication to the committed waveband enthusiast and the practically-minded traveller, Sony has managed to combine a breathtaking diversity of facilities with absolute dependability and unequalied ease of use. For 1991, Sony gives you even more multiband choice.

Band Coverage: Sony Multiband Receivers offer reception across all or a combination of the following bands: FM, LW (Long Wave), MM (Medium Wave), SW (Short Wave), PSB (Public Services Band), SSB (Single: Side Band) and SAT (Satellite Broadcasting), Some models offer continuous waveband coverage of SW. Others require the SW band to be 'broken down' into a number of broadcasting bands for easy reception. This is why there is a choice of Sony radios offering 12-band, 9-band, 8-band, and 7-band shortwave reception.

PPL Synthesized Circultry: Advanced microprocessor circuitry which ensures accuracy and ease of reception. Dual-loop circuitry employs twin synthesizers and allows precise turning in 100Hz steps from 150 KHz to 29999-9 KHz. Triple-loop circuitry employs three synthesizers for exceptionally precise turning in 10Hz increments on the CRF-V21, allowing reception of FAX, RTTY and SSB signals.

Memory Preset Turning: Pre-programmed frequencies can be automatically selected by presets.

Memory List: Allows recall and display of all stations stored in the memory. The CRF-V21 will give a hard copy print out of this information.

Memory Scan/Programme Memory Scan: Memory scan searches all stations stored in the memory, while programme memory scan searches the memorised stations in programmed order.

Auto Scan: Allows effortiess scanning of stations within a specified band with a 1.5 second hold at each broadcasting frequency.

**Define Scan:** Scanning of stations within a specified frequency range.

Spectrum Analysed Turning: This system, on the CRF-V21 allows monitoring of reception conditions while turning. The analyser depicts radio signals for each frequency in graphical form on the large display screen. Strong broadcasts are displayed as high bars. Simply use the jog dial to move the cursor to the desired high point on a graph and the corresponding frequency will be tuned in. The CRF-V21 also allows you to print out displays so that you can keep a record of reception conditions.

Direct Tuning: Frequencies can be input directly via the 10 key tuning keypad. Simply key in the frequency and press EXECUTE.

Manual Tuning: Using either dial or keys, stations can be tuned by increasing or decreasing the frequency at your own pace. This method is also useful for fine tuning after using the auto scan function.

Priority Recaption: Allows station frequency to be given priority status in the memory, so that the receiver will automatically tune it when transmission occurs. This is particularly useful when a station is difficult to receive or when broadcasting is at odd times.

Active Search: This function will automatically scan stations stored in the memory to determine whether broadcasts have occurred and or monitor the strength of signals. This is useful for determining when partime stations (like shortwave broadcasts and amateur

stations) are broadcasting, and for monitoring changes in reception conditions of broadcasts which are difficult to receive.

Synchronised Detection Systems SDS produces reception that is virtually free from phasing interference and distortion, thus overcoming one of the principal problems of SW reception

Dual Conversion Systems: A receiver system of this type contains both a fixed oscillator and a variable oscillator to convert incoming radio signals to the intermediate frequency. This guarantees interference-free, highly sensitive reception.

RF Gain Control: Prevents sound distortion when a very strong signal is received.

AM Astenuaron: Alters the input sensitivity of the AM antenna. The DX mode is used normally but if a strong signal from a local station is causing interference, the LOCAL mode should be used.

Startion Name Turning: With the frequencies and names of various stations memorised by the receiver, it is possible to tune by selecting the station name.

Multiple Memory: The ICFSW77 can memorise 162 frequency memories.

Key Protection: This feature, when in operation, will prevent functioning of all buttons.

Squeech Control: Adjusts the level of the signal (and noise) so that the signal (and noise) below the adjusted level is suppressed. This ensures better reception for stations with a higher level signal.

Cand Tuning System: A new feature found on the KESW800, the Sony Card Tuning System helps ensure fool-proof multiband tuning. Three tuning cards are supplied with the unit, each one permitting 20 station settings to be memorized. Card One is pre-programmed to receive a variety of UK stations. Card Two contains international shortwave settings, while Card Three is left blank for programming the user's favourite stations.

#### ICF SW77 - £349.99 inc VAT

TOP SPECIFICATION MULTI-BAND RECEIVER WITH PLL SYNTHESIZER CIRCUITRY, STATION NAME TUNING AND CONTINUOUS AM FREQUENCY COVERAGE

FM Stereo/LW/MW/SW/SSB Reception • PLL Synthesized Circuitry • Continuous AM Frequency Coverage with 50Hz Step Tuning • 4 Way Tuning:: 162 Memory Presets, Manual Tuning, Auto Scara, 10 Key Direct Tuning • Station Name Display of 100 Stations • Station Call for Rapid Access to 162 Frequency Memories • Fully Rewritable Memories • Broadcast Time Display • World Time Display • Synchronised Detection System • Dual Clock with Times • Antenna Input



Socket • Sleep Function • Sleep Function • LED Display • Dual Conversion System • Headphone Socket • Tape Line Out Socket • Tape Line Out Socket • Supplied with Compact Antenna, Surero Earphones, AC Power Adaptor, Carnying Belt and Shortwave Guide • Power: 4x C size battery, 240vAC with Adaptor (supplied).

#### ICF SW1E - £149.99 inc VAT

#### ULTRA-COMPACT SHORTWAVE ROADIO WITH PLL SYNTHESIZER CIRCUITRY

FM/LW/MW/SW Reception \* PLL Synthesized Circuitry
\* FM Stereo \* Continuous AM Frequency Coverage \*
4/Way Tuning: 10 Memory Presets, Auto Scan, Manual
Tuning; 10 Key Direct Tuning \* Programmable Timer \*
Sleep Function \* Digital clock and Alarm \* LCD Display
with Light Function \* Dual Corversion System \* 2-Step
Tone Control \* Key Protection \* Record Out Soute
Supplied with Stereo Earphones, Shortwave Guide and
Compact Aerial \* Power: 2 × AM Size battery, 3-VC. 24-



 ICFSW20
 £69.99
 ICF7600
 £149.99

 ICF760L
 £89.99
 ICF200ID
 £299.99

 ICFSW800
 £99.99
 WA8800
 £229.99

 CRFV21
 £2999.99
 Add p&p £5 per order

## SPECIALIST AIR BAND

For specialist users, Sony provides a choice of ruggedly-constructed receivers that deliver a truly impressive array of professional features. These two high-specification air-band models incorporate multi-way tuming, squeich control, PLL synthesized drcuitry, and reception of PSB (Public Service Band) broadcasts, extending their versatility to allow monitoring of fire service, forestry, marine, highway and weather reports.

AIR 7 - £249.99 inc VAT HANDHELD MULTIBAND RECEIVER WITH 6-WAY TUNING AND CONTINUOUS

WAVEBAND COVERAGE INCLUDING AIR

FM/AM/AIR/PSB Reception • PLL Synthesized Circuitry • Continuous AM Frequency Coverage • 6-Way Tunling: 40 Memory Presets, Auto Scan, Memory Scan, Priority Tunling, Manual tuning, 10 Key Direct Tuning • Wideband Coverage • Squelch Control (Auto and Manual) • Key Protection • LCD Display with Light Function • Dual Corriversion System • Record Out Socket • 4-Way Power Supply • Supplied with Helical Aerial, Shortwave Guide, Battery Holder Carphone and Shoulder Strap • Power: 4xAM size battery • 6vDC • 240vAC with Adaptor (Optional).



#### ICF PRO80 - £299.99 inc VAT

HIGH-SPECIFICATION HANDHELD MULTIBAND RECEIVER WITH FREQUENCY CONVERTOR, B-WAY TUNING AND CONTINUOUS WAVEBAND COVERAGE INCLUDING AIR BAND

FM/FM Narrow/AM Wide/AM Narrow/VHF/AIR/PSB/UHF
Reception ® PLL Synthesized Circuitry © Continuous AM Frequency
Coverage ® 8-Way Tuning: 40 Memory Presets, Memory Scan,
Define Scan, Auto Scan, Programme Memory Scan, Priority
Tuning, Manual tuning, 10 Key Direct Tuning ® Wideband
Coverage ® Squelch Control | Auto and Manual) ® Key Protection ®
3 Mode Scan ® 2-Step Tone Control ® 40 Station Random Memory
Presets over 4 Memory Pages ® AM/SSB Fine Tuning ® LCD Display
with Light Function ® Dual Conversion System ® Record Out
Socket ® Supplied with Shortware Guide, FRG80 Frequency
Convertor, Telescopic Aerial, Earphone, Shoulder Stap, Carryling
Gase, Aerial Holder and Aerial Plug Adaptor ® Power, 4 xAA size
battery ® 6vDC ® 240vAC with Adaptor (Optional).



### **OBA Electronics Limited,**

58 Evesham Walk, Kingfisher Centre, Redditch, Worcestershire B97 4AH Telephone: 0527 65005 Fax: 0527 595096

#### Yaesu

COM

" STANDARD.

## MARTIN LYNCH G4HKS

ALINCO

KENWOOD

**AMSTRAD** 

THE AMATEUR RADIO EXCHANGE CENTRE

286 Northfield Avenue, Ealing, London W5 4UB. Tel: 081 566 1120 Fax: 081 566 1207

#### BUY THAT NEW RIG FOR CHRISTMAS - AND PAY NOTHING FOR THREE MONTHS!!

Martin Lynch, together with Tricity Finance, have set up a special deal for customers buying new equipment for Christmas. Choose that new or used rig accessory, (over £150, balance to pay after 10% deposit), and pay nothing until March 1992! \*But hurry\* this offer must close 31st December 1991! Offer subject to status, please phone for details.

For example:

Icom ICW2E; List Less 10% deposit Balance to pay

£395 £45 £350

Kenwood TS-850S: List £1399 Less 10% deposit £149 Balance to pay £1250

Y	IESU
-	

INEGO		
FT-1000	STILL THE VERY BEST 200W HF BASE STATION	<b>EPHONE</b>
FT-990	QUICKLY BECOMING THE LEADER IN SUB £2K BASE HF	£PHDNE
FT890	NEW: LATEST HF ALL MODE FROM YAESU INCLUDING ALSO ATU	<b>EPHDNE</b>
FT-736R	QUAO BAND BASE WITH 2/70+6m FITTED, SPECIAL OFFERS??	<b>£PHDNE</b>
FT-767GX	A COMPLETE HAM SHACK IN ONE BOX, HF/2/6/70, ATU/PSU	<b>EPHDNE</b>
FT-5200	REMOTE HEAD OUAL BAND MOBILE - BRILLIANT!	£PHONE
FT26R	SUCCESSOR TO THE FT23 SERIES, EXCELLENT VALUE	£PHDNE
FT76R	AS ABOVE, BUT ON 70cm FM, AGAIN SUPERB VALUE	<b>£PHONE</b>
FT-470R	DUAL BAND HANDIE, NICADS/CHARGER SPECIAL OFFER	£32911

#### **KENWOOD**

TS950SD	IF IT'S GOOD ENOUGH FOR THE FAMOUS Mr HENRY LEWIS, G3GIQ, (HOLDER OF MANY INTERNATIONAL HF DX AWARDS) IT'S GOT TO BE GOOD ENOUGH	
	FOR THE MOST DISCERNING OF OPERATORS	<b>EPHONE</b>
TS850S	REMEMBER THE TS830S? THIS IS THE MODERN 1990'S VERSION	<b>EPHONE</b>
TS450S	BYE BYE TS440 - WELCOME THIS WINNER FROM KENWOOD	<b>EPHONE</b>
TS690S	THE SAME MODERN DESIGN HF ALL MOD GEN. COV. BUT WITH 6M	<b>EPHONE</b>
TM741E	THE ONLY TRIPLE BAND FM MOBILE AVAILABLE 2/70 +23/10/6m	<b>EPHONE</b>
TM241E	50W ON 2m WITH MODIFIED WIDE BAND RECEIVE	<b>EPHÔNE</b>
TH77E	DUAL BAND HANDIE VERY COMPACT	EPHONE
TM531E	23cm 10W FM MOBILE, AT A VERY SPECIAL PRICE, LIMITED	£PHONE
ICOM		

#### IC-781

	PLANE TAKEN AS TRADE IN	<b>EPHONE</b>
IC-970E/H	SERIOUS 2m/70cm/23cm BASE STATION SERIOUS MONEY	<b>EPHDNE</b>
IC-735	AWARD WINNING HF TRANSCEIVER "THE BENCH MARK"	<b>EPHONE</b>
IC-725	THE TOUGH ALTERNATIVE TO "BUDGET" HF DPERATING	EPHDNE
IC-726	AS WITH THE IC-725 BUT WITH 6M FITTED	<b>EPHONE</b>
IC-R7100E	LATEST WIDE BAND RECEIVER - TOO GOOD TO BE CALLED A SCANNER!	<b>EPHONE</b>
IC-W2E	THIS HAS KILLED THE COMPETITION DEAD - NEW DUAL BAND HANDIE LUNE	EATABLE
IC-2SRE	2m + SCANNER, EXPENISVE, BUT USUAL ICOM TECHNOLOGY AND BUILD QUALITY	<b>£PHONE</b>
IC-4SRE	AS THE IC-2SRE BUT THIS TIME ON 70cm TRANSCEIVER AND W/B SCANNER	<b>£PHONE</b>
IC-P2E	THE LATEST SUB-MINI 2m HANDIE FROM ICOM IN STOCK	<b>EPHONE</b>
IC-P4E	AS PER THE IC-P2E BUT ON 70cm	<b>EPHONE</b>
IC-R1	SUB MINIATURE POCKET SCANNER. EX-DEMO'S FROM DNLY	<b>EPHONE</b>

USED BY MANY BRITISH AND FOREIGN EMBASSIES, YOUR CAR/BOAT OR

#### ALINCO

J-560E	OUAL BAND HANDIE WITH NICADS/CHARGER/CTCSS/OTMF W/B RX	EPHONE
J-F1E	2m POCKET TOVR WITH AM AIRBAND RXI C/W NICADS STAND IN CHARGER ETC	<b>£PHONE</b>
J-S1E	AS ABOVE WITHOUT K/B OR NICADS AND CHARGER	<b>EPHONE</b>
J-X1E	LATEST POCKET SCANNER UNBELIEVABLE COVERAGE COMES COMPLETE	<b>EPHONE</b>
J-F5E	LATEST MINIATURE DUAL BAND HANOIE - IN STOCK!	<b>EPHONE</b>

Martin Lynch is a Licensed Credit Broker. Full written details upon request.

Typical APR 36.8%

#### PHONE 081-566 1120

For fast mail order Tel: 081-566 1120, Please add £10.50 for 48 hour delivery.

SHOP OPENING HOURS:

Tuesday - Saturday 10 - 6pm.

24 hour Sales HOT LINE 0860 339 339 (after hours only.) FAX order line open 24 hours.

BUYING OR SELLING... DIAL 081-566 1120 NOW!

#### SPECIAL ANNOUNCEMENT!

IN ADDITION TO THE EXCELLENT TONNA RANGE OF ANTENNAS, MARTIN LYNCH IS PROUD TO ANNOUNCE THE APPOINTMENT AS LONDON'S ONLY AUTHORISED CUSHCRAFT AND KLM DEALER THE FULL RANGE OF THESE SUPERBLY ENGINEERED ANTENNA PRODUCTS ARE AVAILABLE FROM STOCK - PHONE FOR LEAFLETS.

MARTIN LYNCH IS THE FIRST INDEPENDENT U.K DEALER TO OFFER EXTENDED BREAKDOWN INSURANCE TOGETHER WITH LOSS & DAMAGE COVER! MARTIN LYNCH TOGETHER WITH OSL COMPONENT SECURITY LTD, CAN OFFER HAM RADIO EQUIPMENT A MEANINGFUL INSURANCE BOTH NEW AND USED **EQUIPMENT. IMAGINE BUYING YOUR NEW** TRANSCEIVER AND HAVING UP TO 2 YEARS EXTRA BREAKDOWN COVER! IT'S AVAILABLE NOW, ON ALL LISTED ITEMS PHONE FOR DETAILS

THE FULL RANGE OF YAESU, KENWOOD, ICOM, ALINCO. STANDARD, TONNA, TEN-TEC, CUSHCRAFT, KLM, ADR. YUPITERU AND DIAMOND PRODUCTS ARE AVAILABLE FROM MARTIN LYNCH - THE UK NO. 1 DEALER, PHONE 081-566 1120 FOR YOUR SPECIAL CHRISTMAS DEAL!

A MERRY CHRISTMAS AND A HEALTHY AND PROSPEROUS NEW YEAR TO YOU ALL!

MARTIN, GRAEME, VALERIE, GEORGE AND JOHN.

#### **GUARANTEED SECOND HAND ITEMS**

(A SMALL SELECTION FROM OVER 500 STOCK ITEMS)
ALWAYS LOTS OF USED ACCESSORIES AVAILABLE - PHONE FOR OUR FREE SECOND HAND LIST.

#### HAND-HELDS:

YAESU:FT-23/73R K	ENWOOD:TH-25E	ICOM:	IC-2/4E
FT-209/709R	TH-75E		IC-02/04E
FT-470R	TH-21/41E		IC-32E
			IC-24ET
			IC-4SET

#### MULTIMODES:

oziiobro.			
YAESU: FT-290/790R KENW	OOD:TR-9130	IČOM:	IC-260E
FT-480/780R	TR-751E		IC-211E
FT-225RD	TS-711E		IC-290E
FT-726R	TS-790E		1C251/451/551E
FT-736R			IC-271/471E
			IC-275E

#### HF MOBILE:

YAESU:FT-7B	KENWOOD:TS-120V/S I	COM:	IC-720A
FT-707	TS-130S		IC-730
FT-77	TS-430S		IC-725
FT-747GX			IC-735
ET.7E7GVA	4K1/2		

#### HF BASE

YAESU:FT-101E	KENWOOD:TS-530S	ICOM: IC-761
FT-101Z/ZD	TS-830S	IC-781
FT-901/902E	M TS-440S	IC-740
FT-767GX	TS-930S	IC-745
	TS-940S	
	TS-140/690	9



# Keylines

I enjoy writing 'Keylines' every month. This particular job provides me with the opportunity of having a 'chat' with readers, although it's rather a one-sided 'conversation' until you respond either by a direct letter or via 'Receiving You'.

You'll all realise of course, that when I do write an editorial, I base it on personal experience wherever possible. Last month, for example I wrote about my experience with Ding Coombes, who was my personal 'Elmer'. I particularly enjoyed writing this 'Keylines', but was totally unprepared for the response from readers!

It appears that 'Elmers' have operated just as widely through the British Isles as I'd thought they had. I know this because I've received letters, FAXes, and 'phone calls and comments from many of you who have also had the benefit of a personal 'Elmer'.

#### **Many Purposes**

Editorials serve many purposes. 'Keylines' is my monthly chance to have direct contact with you, and it often generates feedback on topics I've covered. However, despite the fact that I'm used to some sort of comment from readers (complimentary and critical), the response arising from the October's 'Keylines' was overwhelming.

Unusually, some of the comments arrived on the FAX machine, and I only hope that those of you who FAXed from school didn't get into trouble for doing so! One or two of you even managed to catch up with me at rallies, to volunteer support for the 'Elmer' register.

I intend to write directly to those of you who've volunteered to be an 'Elmer', and I hope that everyone who has expressed an interested will be linked with someone who wants some help. Incidentally, I'm pleased (but not really surprised) to find that quite a few of the volunteers are already registered Novice Instructors. Perhaps the ranks of Novice Instructors will swell even more, now that they know that there's a real need for them.

#### **Largest Number**

By far the largest number of replies and reactions to October's 'Keylines', came from school radio clubs and their organisers and helpers. Although I'm involved in running a school radio club myself, I was very pleased to see just how many clubs there are in British schools. There's even a school radio club in Devon where the pupils run everything themselves, with only 'token' adult present!

I hope to visit this school in the next month or so, and I fully intend to take some photographs so that we can all benefit from the well-planned activities of these youngsters. It will be interesting to see how well they manage to run the club committee. I've no doubt that they do better (remembering my own efforts as an 'adult') than so-called 'grown-ups'!

Another, very interesting letter came from Paul Robertson G7JCG who attends a school in Alcester, Warwickshire. Paul, who got his licence this year, has done everything correctly and an embryonic school radio club is under way, but now the club needs some local help.

#### **School Clubs**

There are often specific problems associated with school radio clubs. The main difficulty usually, (believe it or not) in my experience, is finding somewhere for the club to operate from. The second, is often the most to

difficult to solve, and that's the finding of experienced helpers.

The usual reply from headmasters, when asked about a school club is 'Yes, you can run a club at school, but we can't spare anyone to help'. I think that we can get an inkling of the difficulties involved, from the comments of a headmaster friend of mine who recently described himself as being a 'head-manager'. Nowadays, he regards himself as driving a desk rather than a school!

If amateur radio is to encourage younger people, we've got to show them what they're missing. The vast majority of schools just aren't science or radio-orientated. This is despite the fact that there could be many keen un-discovered enthusiasts whose talents, and possible careers, could be still-born.

So, with that in mind, I suggest that everyone who has volunteered to be an 'Elmer', please contact a nearby school. By all means show them amateur radio, but you'd be surprised at the fascination they show when you make a simple telephone from dynamic earpieces.

This simple technique really starts the sparkle of interest in their eyes! I've found that the simple 'phone leads on to a crystal set (using the earphone) and then they usually build a ZN414 i.c. radio, all by using a baseboard and drawing-pin system. After that, the enthusiasm leaves you, the instructor well behind!

I'd be pleased to hear from anyone in the vicinity of Alcester who could help and guide a fledgling radio club. Although I'm too far away to help regularly, I hope to visit the club, provide some practical advice and moral support. However, the real work is done by the club members and the helpers. So, let's be hearing from you please.

## Practical CSS

## LOOK OUT FOR OUR NEW FRONT COVER LOGO STARTING NEXT ISSUE

It's appropriate that as *Practical Wireless* enters its 60th anniversary year, that we're making sure that we do so in style. We're all very proud of the magazine's heritage, and there's a new logo starting with the next issue.

Along with the new logo, one of the biggest improvements will be a change to a higher quality glossy paper. There will be full colour and two colours available throughout the magazine. There will also be much higher quality photographic reproduction, with advantages to be had for everyone.

The new printing system will enable our art editor Steve Hunt to use his artistic expertise and the second colour to full effect. As a result technical articles with circuit diagrams, p.c.b. designs and appropriate overlays will be more attractively designed, providing a much easier read.

Rob Mackie, our photographer and technical artist, in conjunction with Steve, will be able to use many more of the production and presentation aids to produce an even better magazine for our readers.

So, we'll be entering the new year in style. There are some interesting projects under way, and I hope to be letting you have news of one or two of them very soon. In the meantime, everyone on the *Practical Wireless* team is looking forward to sharing the enjoyment of a wonderful hobby with the support of our new technology and most importantly, you the reader.

#### 73 DE Rob Mannion G3XFD

- Practical Wireless 60th Anniversary Year
- Look out for our new logo starting from the next issue
- Higher quality glossy paper
- New two colour editorial style
- Higher quality photographic reproduction
- Attractively designed and more clearly defined p.c.b. overlays in two colours



# Receiving You...

#### Dear Sir

With reference to your 'Keylines' of the October 1991 issue of PW. I think setting up an 'Elmering' list is a terrific idea. I had an Elmer of my own when I was about ten. Thanks to that kindly person's good and patient teaching, I have been involved in radio and electronics eversince, both professionally and as a keen s.w.l. and amateur. So, please include my details on any such list or register you're preparing. It should be top priority of any radio amateur to help newcomers to our hobby in any way possible.

By now you will have also discovered the book included with this letter, I noted in your editorial that your copy of Practical Wireless Circuits had been mislaid some years ago. So, I hope you don't mind my taking the liberty of sending you my spare copy for your owncollection.

Keep up the good
work at PW Rob, and I
hope to see you very
soon at one of the many
shows you attend every
year. Oh, by the way,
yes it's me again!
Perhaps you remember
the operator you spoke
to at the the Science
Museum station GB2SM
on 144MHz, when you
were mobile on the way
home from London to
Dorset?

Anyway, take good care of yourself and pass my best regards to all the team at the PW office.

Wayne S. Dillon GOJJQ Greenford Middlesex

Editor's reply: My immediate thanks go GODXB, G1WGQ and GOJJQ and to everyone else who wrote, FAXed and has voiced their support for the 'Elmer' scheme. The response was overwhelming, and I'm sorry I can't print all your letters. Special thanks go to Wayne

Send your letters to the Editorial Offices in Poole, the address is on our contents page. Writer of the Star Letter each month will receive a voucher worth £10 to spend on items from our PCB or Book Services, or on PW back numbers, binders, reprints or computer program cassettes. And there's a £5 voucher for every other letter published.

Letters must be original, and not duplicated to any other magazines. We reserve the right to edit or shorten any letter.

The views expressed in letters are not necessarily those of Practical Wireless.

GOJJQ for his kind gift of the book. which was a far more modern edition than the one I had lost. It's already out on loan to a school club member. Incidentally, Wayne and his fellow operators at GB2SM are 'doing their bit' very well. My own school radio club members were fascinated to see the station in action at the Science Museum, during a school trip to London. Just like the production of PW, helping newcomers to the hobby only needs teamwork. Keep it up lads!

#### Dear Sir

In answer to your request in the October PW 'Keylines' for volunteers to help beginners, I would like to submit my name.

I don't profess to know a great deal about the hobby, so it will probably be of great help to me also. I have been licenced since 1983, and during that time I have managed to acquire quite a varied junk box, much to my wife's annoyance!

So with the junk box and advice, I am sure that I could be of some help to beginners. Please put my name on your list if you think I can help.

Bill McGill GODXB Rotherham, South Yorkshire

#### Dear Sir

With reference to your 'Keylines' article in the October 1991 edition of Practical Wireless . I should be pleased to help a beginner, although my operating experience in this particular location is very limited at present. K. R. Bolton G1WGQ Folkestone Kent

#### Dear Sir

I have been buying PW for decades. I certainly like the more experimental approach to amateur radio in today's PW. Unfortunately, here in New Zealand the magazine bought from the shops is nearly four months behind!

I have been licenced as ZL3PN since 1950, when I was 16 years old. All my gear is home made and valved, and I am still building both solid state and valved equipment.

Many of us in New Zealand are now very active on longwaves (I.f.). Radio amateurs here are allowed on 165kHz to 190kHz with 5W radiated output.

It's nearly 80 years since radio amateurs were allowed on longwaves. In New Zealand we must obtain a special permit first, use amateur callsigns and narrow bandwidth modes only. It's a tremendous challenge to radiate a signal from a small town garden!

I made the first long distant contact with Bruce ZL1WB, up in Whangarge in the North Island. It's a great band during solar disturbances, and for providing tremendous groundwave signals into the Southern Alps areas.

The main propagation mode is via very long groundwaves, skywaves from the ionosphere, and daytime long distance waveguides or ducting. The NZHRT is proposing that 165-190kHz be made an amateur band worldwide at the next WARC.

My transmitter on 181kHz is an all-valved job. All active amateurs on l.f. at the moment are using valves. The younger lads are trying to make solid state transmitters work on l.f., but they act like 'fast blow' fuses with all the unknowns on longwaves. Best regards.

George Boorer ZL3PN

George Boorer ZL3PN
Timaru
New Zealand
Editor's reply: What
an interesting letter
George, thanks for
writing to us from
ZL. I think that the

### \*\*\*\*\*\*STAR LETTER\*\*\*

#### Dear Sir

I am writing about Mike Rowe G8JVE's article, the PW Robin Frequency Counter published in the July and August issue of the magazine. The project is really great, simple and cost effective. It will be a really useful tool in my shack.

I have a major problem in the construction of this project as the dual display l.e.d.s used in this project are not available here in my country, India. Could you please request Mike Rowe to re-configure the display board using the more commonly available display l.e.d.s and publish an article as a supplement to the frequency counter?

We also have problems with coils and inductors when building projects featured in your magazine, since the formers are not available either. As very few circuits contain instructions on winding the inductors, we have great difficulty in this respect.

I would appreciate a project from PW featuring an inductance meter (using discrete components). Also, some more details on the inductors used in projects, such as the former outside diameter measurements, number of turns and gauge of wire. This could be very useful during our construction.

My special thanks must also go to George Dobbs G3RJV for the PW Marland • s.s.b. transmitter project, as it was really great!

Charudatt Uplap Bombay, India

Editor's reply: Thank you for the most interesting letter Charudatt. You have hit on an old problem for many of our overseas readers, and the information will be passed to Mike G8JVE. In future, we will always try to include the information you need for winding your own coils. George Dobbs (he'll be pleased to hear about your success with the Marland TX), will be discussing 'dip meters' in 'Getting Started The Practical Way' soon, which should help readers who want to make their own coils. We're also planning to publish several items on inductance measurement in the near future. I am also aware of the problems associated with projects using i.c.s, hence the approach adopted with the Marland s.s.b. transmitter.

best answer for PW readers in New Zealand has got to be a subscription! As regards news of an I.f. allocation here in Europe, it's gone very quiet since the proposal was briefly mentioned by the RSGB. However, as I.f. is used here extensively for broadcasting, I don't think we'll get the same part of the spectrum you have, for a while yet. Mind you, when we do, there's a certain QTH near Droitwich with two very good masts, buildings, and BBC transmitters set up on 198kHz I'd like to use! It's a fascinating area of the spectrum, perhaps we really ought to go 'd.c.', what do readers think of the idea?

#### Dear Sir

Receiving the November '91 issue of PW completes my 30 year collection of this great magazine. I have every issue from November 1961 (when I was still at school) and all the blueprints and booklets given away with the magazines.

Hooked on wireless after first reading PW, I started listening to short waves on a 1940s domestic set.

I remember the great feeling of achievement when I made my first repair. This I did with a 35Z4 rectifier valve purchased from an advertiser in PW.

Over the years I have built quite a few of the projects. These include the 'Luxembourg' tuner in the 60s and the 'Treasure Tracer' in the 70s.

I obtained a B licence in 1978, followed by an A licence in 1983. My first QSO on 144MHz was via a 'Slim Jim' antenna. This was built from the original article in PW by Fred Judd G2BCX.


My main interest nowadays is in vintage equipment and I would like to see some 1930-40 articles reprinted in PW. Thanks for a great magazine, and I'm looking forward to the next 30 years. Is my 30 year collection a 'record'?

Finally, I must congratulate young Richard Marks 2E1AAQ on his excellent article last month. Well done Richard!


Alex Blyth GM4TAL East Lothian, Scotland

Editor's reply: Congratulations Alex on your 30th anniversary as a PW reader, and long may you remain so! It would be interesting to know how far other readers' unbroken collections go. Finally, many other readers have also sent their congratulations to Richard Marks 2E1AAQ, and we're going to pass them on to him.

## SPOT THE DIFFERENCE



Please send your entry, with name and address attached on a separate sheet.



Circle the ten differences and send the cartoon, along with your name and address to: PW Publishing Ltd., Enefco House, The Quay, Poole, Dorset BH15 1PP.

We do accept photocopies, but you must return the flash below as proof of purchase. Closing date is Friday 3

January 1992. The Editor's decision on the winner is final and no correspondence will

#### **PRIZES**

be entered into.

First prize winner can choose either a one year subscription to PW or £20 in vouchers for the book service.

The two runners-up can choose from either a six month PW subscription or £10 in book vouchers.

Subscription □ Voucher (please specify)

> **SPOT THE DIFFERENCE DEC 91**

### Services

Queries We will always try to help readers having difficulties with a Practical Wireless project, but please note the following simple rules:

: We cannot give advice on modifications to our designs, nor on commercial radio, TV or electronic equipment,

2. We cannot deal with technical queries over the telephone
3: All letters asking for advice

must be accompanied by a stamped self-addressed envelope (or envelope plus IRCs for overseas readers).

4: Make sure you describe the query adequately

5: Only one query per letter please.

Back Numbers & Binders Limited stocks of many issues of RW for the past years are available at £1.65 each including post and packing

Binders, each holding one volume of P W, are available price £5:50 each (£1 P&P for one, £2 for two or more)

Send all orders to the Post Sales Department.

#### Subscriptions

Subscriptions are available both for the UK and overseas Please see current issues for the latest

#### Constructional Projects

Each constructional project is given a rating to guide readers as to its complexity.

Beginner: A project that can be tackled by a beginner who is able to identify components and handle a soldering fron fairly competently.

Intermediate: A fair degree of experience in building electronic or radio projects is assumed, but only basic test equipment is needed to complete any tests and

Advanced: A project likely to appeal to an experienced constructor and often requiring access to tot an differential access to workshop facilities, and test equipment for construction, test-ing and alignment, Definitely not recommended for a beginner to tackle on their own.

Components for our projects are usually available from advertisers. For more difficult items a source will be suggested in the article, Kits for many of our recent projects are available from CPL Electronics who advertise in the magazine.

The printed circuit boards are available, mail order, from the Post Sales Department.

#### Mail Order

All PW services are available Mail Order either by post or using the 24hr Mail Order Hotline (0202) 665524. Payment should be by cheque (overseas orders must be drawn on a London Clearing Bank), Access Mastercard or Visa please.

## Newsdesk 191

#### Cases Added To Howes' Kit Range

Well-known kit makers, C.M. Howes Communications, are introducing a new range of custom-made matching cases and 'hardware' to compliment their very popular range of kits. The cases, in a 'Hardware package', have a ready-punched and anodised aluminium front panel, which enables the home constructor to achieve a professional look to their project. In addition, the hardware package contains the knobs, switches, sockets, nuts and bolts, etc., to suit the particular project.

For further information, contact Dave Howes G4KQH on (0327) 60178.



#### **BARTG**

The British Amateur Radio Teledata Group (BARTG) has announced its new membership secretary. He is Peter Adams G6LZB, 464 Whippendell Road, Watford, Herts WD1 7PT. Tel: (0923) 220774.

If you'd like to join BARTG, the UK's national group for all aspects of data comms via amateur radio, then send your name, address, callsign (if held) and £10 subs for 1991 (all members receive all the 1991 issues of their quarterly magazine Datacom), to Peter at the above address.

#### **BBC World Service**

BBC World Service is to start broadcasting in Ukrainian early next year. It will be the first time the BBC has transmitted any Soviet language, other than Russian, and will bring the total number of languages broadcast by the World Service to 38.

The BBC Ukrainian Service will add up to seven hours a week to BBC World Service's output, which has now exceeded 800 hours, the highest weekly level since the end of the Second World War.

Britain has overtaken Germany as western Europe's biggest international broadcaster in terms of hours on the air, and already the BBC World Service has more listeners than any other worldwide - at least 120 million tune in regularly every week to its broadcasts.

The Ukrainian Service will be run alongside the BBC's existing Russian Service, which first went on the air in 1946 and was jammed on and off for 24 years of its history.

The BBC's Ukrainian programmes will be broadcast on short wave from London and will also be offered to domestic radio stations in the Ukraine for rebroadcast as part of their own schedule.

#### The Jet Cat

Having the reputation of providing the lowestpriced, highest quality range of radio-controlled vehicles, Maplin have added to their range with the recent introduction of the 'Jet Cat'.

This is a well-built, high performance and expandable 1/10 racer, intended as an introduction to the world of modular model racing. This modular concept allows the user to build up a radio-controlled model with components that meet the current specifications and budgets.

In common with much more expensive models, the 'Jet Cat' features independently adjustable hydraulic oil-damped suspension for each of the four wheels, and 'oilite' bearings throughout which offer durability and low friction. The wheels are fitted with semi-pneumatic tyres, those of the two rear drive wheels being wide and heavily treaded for excellent traction, even in the roughest terrain. The speed control is electromechanical and offers three-step forward and reverse motion. The chassis is moulded from a tough, lightweight, engineering plastic.

A wide selection of spare parts are available and a complete list is supplied with the model. In addition to the model, the user will need a radio-control receiver and transmitter, the servos that operate the steering and speed control, a high-powered NiCad battery pack and of course a motor. Typical Maplin prices for these items are: racing motor £7.95. Radio-control system £39.95. NiCad racing pack £14.95. Body paints.

Ordering details: GL41U Jet Cat Car, £59.95. For further information, tel: (0702) 552911 Enquiries.



#### RAIBC

The Radio Amateur Invalid and Blind Club (NI area) is a charity with a difference, They realise that there are so many other charitable organisations asking for cash and donations from the public - that is why they adopt another approach.

The group asks the public for air miles, trading stamps and petrol coupons of all kinds. They have found that because in a lot of cases these are items that generally clutter up the dash-board of most cars, until they are sucked up in a vacuum cleaner or go out-of-date, their efforts have often been rewarded in the past. These tokens are converted into cash/which is then used to provide home study courses and radio equipment for blind and disabled people, who in some cases, are house-bound.

So, RAIBC (NI) would like to renew their appeal to the public, that you have another look in your cars for any tokens, vouchers and stamps, (especially the BP Lifestyle Youchers which go out-of-date on December 31 this year). These can all be sent free-of-charge to RAIBC (NI), Freepost BET 69, Belfast BT 12 5BR.

# e to also oshire,

#### Thanks!

The Oscar Victor Activity Group would like to thank all the people who donated prizes, and also turned up from as far afield as GM and Hampshire, for their activity weekend back in August.

They had a very successful weekend and with all the activities, e.g., raffle, tombola and auction, etc., they raised £100 which is to be donated to the RNLI.

They will be doing the same again next year, but hopefully bigger and better. They hope to see the regulars again next year and hopefully a few new faces.

If anyone who activated OV00 this or last year would like an activated certificate, they are now available on receipt of a large s.a.e. GB1OV and GB4OV QSL cards are also available on receipt of an s.a.e. (via G7BXA).

Peter Austin G7BXA 24 Fairfield Terrace Leeds Yorkshire LS13 3DH.



#### **Leicester Show Prizewinners**

Rob Mannion G3XFD, Editor of *PW*, is shown receiving two £100 prize vouchers donated for the magazine's Leicester Show free prize draw by Alinco, the Japanese amateur radio equipment manufacturers. Presenting the vouchers on behalf of Alinco was Meiko Iwasaki, accompanied by her colleague Toyo Komatsu, German Vice-President of Alinco Gmbh. Germany.

The Alinco vouchers, which can be used towards any Alinco amateur radio product, were eventually won by Mr D. Edmunds G3MJW of Wellingborough, Northamptonshire and Mr Ian Waller G4TQT of Chapeltown, Sheffield.

Winners of the Kenpro KT-44 u.h.f. hand-held transceivers, donated by Mike Devereux of Nevada Communications, Portsmouth, were Clem Phillips G4IMI of Quinton, Birmingham and Mr D. Biltcliffe G6NB of Bicester, Oxfordshire.

Winners of the hourly 'bottle of champagne' draw were: GSELD, GWOIXK, GGELD, GOCXJ, G3FQH/G3VQH (husband and wife team!), EI2DJ/EI2DW (another husband and wife team!), G1LRI, G3SBW, G3CWC. All winners will be notified. Congratulations to you all!

#### Wireless-Line

The recorded amateur radio news service provided on (0898) 654632, with news and information supplied by the staff of *Practical Wireless*, is to cease.

Wireless-Line will be recorded for the last time on Friday November 22, ceasing on November 29.

#### The 1992 Valve Catalogue

The 1992 Valve catalogue will be available soon from The Vintage Wireless Company Ltd., and will cost £2 post paid UK or £3 post paid overseas. The cost is refundable with your first purchase.

There will be valve lists and prices, equivalents (including rare European), military code explanations (USA, RAF, Army and Navy), used valves available, valve cartons, valve holders, accessories, miscellaneous, valve holder guide and valve manuals, etc. A refund coupon will be enclosed with each catalogue and you deduct the cost from your first valve purchase made from the catalogue.

All customers who have already sent an s.a.e. for what was to be a normal valve list, which has now turned out as a much grander affair, are asked not send additional funds. Your s.a.e. will be accepted as payment, but no refund slip will be enclosed.

VALVE CATALOGUE - 1992

Mullard
THE MASTER VALVE

OSTATA
MADE IN ENGLAND

PRITISH MADE
VALVES

The Vintage Wireless Company Ltd. Tudor House Cossham Street Mangotsfield Bristol BS17 3EN. Tel: (0272) 565472.

#### **BARTG 1991 Rally**

The British Amateur Radio Teledata Group's rally, BARTG '91, proved to be a success earlier this year, with attendance up on 1990, they had over 2200 visitors. The rally had over 55 traders selling just about everything from home-brew kits, expensive black boxes, antennas, computers and software - in fact, just about everything to do with amateur radio and data comms in particular. In addition to the traders, they also had a flea market which had a very varied range of items on sale.

All-in-all, it was a very good rally considering it was run by only seven BARTG committee members, plus five other volunteer helpers. The rain stopped midmorning, leaving them with a lovely sunny afternoon!

Plans are already underway for BARTG '92 and if they can get more volunteers

to help next year, it could be even bigger and better than BARTG '91.

Ian Brothwell G4EAN 56 Arnot Hill Road, Arnold, Nottingham NG5 6LQ. Tel: (0602) 262360.





## Club News...Club News...Club News...

Aylesbury Vale RS meet 1st & 3rd Wednesdays, 8pmatthe old Village Hall, Hardwick. November 20 is a telk by Ray Willis G6NPP on RAYNET and December 4 is the 'G6NB Construction Contest', start building! Further details about the club from Geoff on (0280) 817496 or Martyn on (0308) 550026.

Barnsley & District ARC meet Mondays in the radio club room and shack, at the rear of the Darton Hotel, Station Road, Darton, Barnsley. November 18 is a talk by the Rev. George Dobbs G3RJV on 'Amateur Radio Dn A Shoestring', the 25th is a Junk Sale, December 2 is a Shack night and the 9th is a talk by G3ZDM on Jandak Kits and other technical topics. For further information, ring Ernie G4LUE on (0226) 716339

Bredford ARS meet 2nd & 4th Thursdays, 8pm at the Polish £x-Service club, Shearbridge Road, Bradford, West Yorkshire. November 28 is their AGM and December 12 is a Social evening. Charles Rolf GNGY on (0747) 946694

Breintree & District ARS meet 1st & 3rd Mondays, 8pm at the Community Centre, Victoria Street, Breintree. D. Andrews, 22 Arnhem Grove, Braintree, Essex CM7 5UD. Tel: (0376) 27431.

Bromsgrove ARS meat at Lickey End Social Club, Alcester Road, Burcot, Bromsgrove. November 26 is a night on the air and December 10 is a Social evening. Mr D. Edwards G4ZWR, 2 Mason Close, Headless Cross, Redditch, Worcs B97 50F. Tel: (0527) 546075.

Conwy Valley RC meet 1st Thursdays, 7.15pm at The Studio, Penrhos Road, Colwyn Bay, Clwyd. December 5 is 'Satellite Communications', a talk given by Roger Millward GW1VCN. For further details, contact Merfyn Jones GW4NNL, 72b Princes Drive, Colwyn Bay, Clwyd LL298PW. Tel: (0492) 530725.

Coulsdon ATS meet 2nd Mondays, 7.45pm at St. Swithun's Church Hall, Grovelands Road, Purley, Surrey. Andy Briers GOKZT on 081-668 7004.

Coventry ARS meet Fridays, 8 pm at Baden Powell House, 121 St. Nicholas Street, Radford, Coventry. On November 15 they have some mini lectures and the 22nd is a night on the eir & Morse tuition. For further details phone Jon on (0203) 610408.

Derby & District ARS meet Wordensdays, 7.30pm at 119 Green Lane, Derby. November 27 is 'Scanners - their uses and abuses', an illustrated talk by Richard Hillier GANAD of ADR (UK) Ltd., December 4 is a Junk Sale and the 11th is a Constructor's Contest. More details from Richard Buckby G3VGW, 20 Eden Bank, Ambergate, Derby DE5 2GG. Tel: (0773) 852475.

Dragon ARC meet 1st & 3rd Mondays, 7.30pm at the Four Crosses Hotel, Menai Bridge. November 18 is a talk on Pre-radio Communications in Anglesey by Thomas Roberts and December 2 is Ron Watson-Jones with some more amazing films. Tony Rees GWOFMQ on (0248) 600963.

Dunstable Downs RC meet Fridays, 8pm at Chews House, 77 High Street South, Dunstable, Beds. November 29 is 'Your Other Hobbies'. Further details from Wendy Jefferson on (0582) 451067

Echelford ARS meet in the Community Hall, St. Martin's Court, Kinston Crescent, Ashford, Middlesex, 7.30pm. Further details from P. Townshend GSPMT on (0344) 843472.

Fareham & District ARC meet Wednesdays, 7.30pm in Portchester Community Centre, Westlands Grove, Portchester, Fareham, Hants. November 20 is a talk by Chris G8JFJ and December 4 is a talk on 'Reliability' by Ron G3XPH. Details from Rod Smith G0ERS on (0705) 373572.

Fylde ARS meet 2nd & 4th Thursdays, 7.45pm at South Shore Lawn Tennis Club, Midgeland Road, Black-pool. November 28 is an Informal meeting with programme review and December 12 is a Supper & Social evening. Eric Fielding G4IHF on (0253) 726885.

GB3HZ Repeater Group meet at Chiltern Communications, Linc oln Road, Cressex Industrial Estate, High Wycombe, Bucks, 8pm. Details from Frencis Rose GZDRT on (0494) 814240.

Gloucester ARS meet at St. Johns Ambulance HQ, Heathville Road, Gloucester at 7.30pm. More info from J. Beckingham on (0452) 528533 Ext. 2741.

Great Lumley AR&ES meet Wednesdays, 8pm at Great Lumley Community Centre, Great Lumley, Nr. Chester-le-Street, Co. Durham. Formore details, contact Barry G1JDP on 091-388 5936.

Halifax & District ARS meet 1st & 3rd Tuesdays, 7.30pm at the Running Man Public House, Pellon Lane, Halifax. November 19 is Brian Gray GOGRR on 'ESP'. For further details, contact David Moss GODLM, Beechwood Lodge, Leeds Road, Lightcliffe, Halifax, West Yorkshire HX3 8NU. Tel: (0422) 202306.

Hambleton ARS meet in Room A5 of Northallerton Grammar School at 7. Appl. November 18 is RAE, the 25th is 'Radio Astronamy' (cont.) by Ken Shearman G1XLZ, December 2 is RAE and the 9th is 'Fault-Finding Techniques' by Tony Nicholson G8FLV. For more details, contact Nigel Robertshaw G0NHM on (0609) 776608.

Horndean & District ARC meet 1st Thursdays, 7.30pm at Horndean Community School, Barton Cross (off Cetherington Lene), Horndean, Hants. December 5 is Liquid Crystals (Merck Limited). For more information, contact Stuart Swain, 35 Mavis Crescent, Havant, Hampshire P09 ZAE. Tel: (0705)

Horsham ARC meet at the Guide Hall, Denne Road, Horsham, West Sussex, 8pm. They have their AGM on December 5. Further details from Peter Stevens G8SUI, 11 Nutwood Avenue, Brockham, Betchworth, Surrey RH37LT. Tel: (0737) 842150.

Ipswich RC. Contact Mrs S. Elden G8HYE, 124 Larchcroft Road, Ipswich IP1 6P0

Keighley ARS meet at The Cricket Club, Ingrow, Keighiey, 8pm. Further details from Kethy Conlon G11GH on (0274) 496222.

Kettering ARS meet Tuesdays, 7.30pm at the Electricity Sports & Social Club, Eksdale Street, Kettering, November 19 is 'A Dealers View of Radio' and December 10 is their Christmas Supper. All enquiries to Len G7EHM on (0536)

Kidderminster & District ARS meet alternate Tuesdays, 8pm at The Queens Head, Wolverley, Worcestershire. For more details contact Geoff Philipotts G7JIR, 62 Erneley Close, Stourport-on-Severn, Worcs DY13 OAH. Tel: (0299)

Lothians RS meet on the 2nd & 4th Wednesdays, 7.30pminthe Drweil Lodge Hotel, Polwarth Terrace, Edinburgh. Further details from Mel Evans at 56 Southhouse Road, Edinburgh EH17 8EU or telephone 031-664 5403.

Loughton & District ARS meet in Room 14 of Loughton Hell, 7.45pm. November 29 is an Inter-Club Trivia Quiz. For more details contact Mike Pilsbury G4KCK on 081-504 4561.

Maidenhead & District ARC meet at The Red Cross Hall, The Crescent,

Maidenhead, 7.30pm. Details from Neil G8XYN on (0628) 25952.

Mansfield ARS meet at the Polish Catholic Club, off Windmill Lane, Woodhouse Road, Mansfield. On December 5 they have their Christmas Social evening. Further information from Mary GONZA on (0623) 755288.

Morecambe Bay ARS meet every other Tuesday, 7,30pm at the Trimpell Sports & Social Club, with Morse instruction each Tuesday during club meetings. For more details, please contact J. Burrow GONYD, 36 Longfield Drive, Cregbank, Barnforth, Lancashire LAS 9EJ. Tel: (9524) 733212.

Nelson & District ABS meet Wednesdays,7pmatLlancaiach School Nelson. They also run a c.w. class at their meetings. Anyone wishing to find out further information is welcome to call in, or otherwise contact Leighton Smart GWOLBI at 33 Nant Gwyn, Trelewis, Mid-Glamorgan, Wales CF46 6DB. Tel: (0443) 411736.

Norfolk ARC meet Wednesdays, 7.30pm at The Norfolk Dumpling', The Livestock Market, Harford, Norwich. November 17 is a Surplus Equipment Auction/Bring & Buy, the 20th is RAYNET, Pat Bates G0IYD, the 27th is an Informal & Committee meeting, December 4 is Licence conditions, Q. & A and the 11th is their Christmas Party. Jack Simpson G3NJQ on (0603) 747992.

North Bristol ARC hold their meeting at S.H.E., 7 Braemar Crescent, Northville, Bristol. November 15 is a brief talk on some home-brew ideas and projects by Chris GOLOJ. Chris Budd GOLOJ on (0454) 616267.

Nottinghem ARC meet Thursdays, 7.30pm at the Sherwood Community Centre, Manslield Road, Nottingham. Further details from Rex Beastall on (0602) 733740.

Poole RAS meet 2nd Fridays, 7pm at Lady Russell-Coates House, Lower Constitution Hill Site, Bournemouth & Poole College of FE. More details from Phil GOKKL on (0202) 742453.

Prudential ARS is open to all employees and ex-employees of the Prudential companies. Those interested overseas should contact Alan McCullock Z56KU, PD Box 2291, Helderkuin, 1733, South Africa. Those in the UK can contact Dennis Egan GW4XKE, 4 Hazel Grove, Longmeadow, Dinas Powis, South Glamorgan CF6 4TE. Tel: (0222) 512959.

Reading & District ARC meet 2nd & 4th Thursdays, 8pm at The Woodley Pavilion, Woodford Park, Haddon Drive, Woodley, Reading, Vin Robinson G4JTR, 4 Hilltop Road, Caversham, Reading RG4

Rhyl & District ARC meet 1st & 3rd Mondays. November 18 is a talk by Nigel GW7HUY and December 2 is a Homebrew night (GDD Project), Introduction & explanation by Dave GW4DMR. For more details, contact Ken Padley GW71AR, 67 Rosehill Roed, Rhyl, Clwyd L118 4TS. Tel: (0745) 338276.

Salisbury Radio & Electronics Society meet Tuesdays, 7,30pm at Grosvenor House Centre, Churchfields Road, Salisbury, Forfurthe (details, contact Bert Newman G2FIX on (0722) 743837.

Shefford & District ARS meet Thursdays, 8pm at the Church Hall, Ampthill Road, Shefford, Bedfordshire. On November 14, they have John Armstrong from AKD on 'The AKD Product Range', the 21st is a Junk Sale, the 28th is 'A Guide To All Things IBM Compatible' by Nigel GIJKF, December 5 is 'VHF Contests Through The Ages!' by Don G4LOD and the 12th is The Constructors' Contest. For further informa-

tion, contact Nigel G1JKF on (0908) 274473.

7.30pm at The Chingford Community & Adult Education Centre, Friday Hill House, Simmons Lane, Chingford, London E4 6JH. More details from Andrew Mowbray GOLWS on 081-529 4489 between 5.30 and 6.30pm weekdays only.

tween 5.30 and 6.30pm weekdays only.

South Dartmoor ARC meet Mondays, 8pm at South Dartmoor School,
Balland Lane, Ashburton, Devon. This
radio club has a committee of only one
adult-the rest being school-age youngsters! Although anyone wishing to join
in is welcome. For more details on this
Novice-run radio club, contact Peter
Thornhill G6ZKQ, 21 Elmbank,
Buckfastleigh, Devon TQ11 ODX. Tel:
(0364) 43433.

South Dorset RS meet 1st Tuesdays, 7.30pm in the Wessex Lounge of Weymouth Football Club. December 3 is WX Sat. Reception by Chris GRARK. Geoff Gwillian GAFJD, 13 Overlands Road, Wyke Regis, Weymouth DT49HS. Tel: (0309) 781164.

South Notts ARC meet at Highbank Community Centre, Farnbrough Road, Clifton Estate, Nottingham. For further details call Trevor G4IRH on (0509) 672734.

Southgate ARC meet at Winchmore Hill Cricket Club Pavilion, Firs Lane, Winchmore Hill, London N21. Dn November 28 they have a Construction Demonstration and December 12 is their AGM. Brian Shelton GOMEE, 22 Berkeley Gardens, Winchmore Hill, London N21 2BA. Tel: 081-360 2453.

Spelding & District ARS meet Frideys, 8pm at The Riverside Centre, The DId Fire Station, Double Street, Spalding, Lincolnshire. November 15 is a talk on 'Amateur Fast Scan Television' given by Frank Dimmock GOCFD and December 12 is their Christmas Social. Further details from David Johnson, 65 West Street, Boume, Lincolnshire PE10 9PA. Tel: (0778) 425367 (6-7pm).

(0778) 42587 (6-7pm).

Spen Valley ARS meet Thursdays, Spm in Dld Bank Working Men's Club, Mirfield. Alternate Thursdays are 'Noggin & Natter nights'. November 21 is Home Construction by Rev. George Dobbs G3RJV and December 5 is 'Band 3 Radio Systems' by John Abbot. Further details from len Barraclough G7DWY on (0484) 716453, early evening.

Stevenage & District ARS meet in

Stevenage & District ARS meet in Ground Floor Lecture Room, "O' Block, Ridgemond Training Enterprise, Ridgemond Park, 7.30pm. November 19 is Practical Antenna Testing, the 26th is a Computer evening, December 3 is Practical Feedline Testing and the 10th is a Construction Projects evening. More details from Pete Daly GOGTE, 48 Lincoln Road, Stevenage, Herts SG1 4PJ. Tel: (0438) 724991.

Stirling ARS meet Thursdays, 7.30pmatpremises near Throsk, Stirling, Details from Brian Mulleady GM0KWL, QTHR or on (0324) 36235.

Stourbridge & District ARS meet 1st & 3rd Monday, 8pm at Robin Woods Community Centre, Scotts Road, Stourbridge. Novembar 18 is an Annual Surplus Sale and December 2 is an On Air/ Discussion evening. Details from Dennis Body GOHTJ at 53 Grove Road, Wollescote, Stourbridge, West Midlands DY9 9AE.

Stratford-Upon-Avon & District RS meet 2nd & 4th Mondays, 7.30pm at the Home Guard Club, Main Road, Tiddington, Stratford-Upon-Avon, Warwickshire. November 25 is an AMTDR Demonstration by Peter Harris G3WHO and December 9 is a Chaired Discussion evening. Further details from Alan Beasley GOCXJ, 2 Ilmington Roed,

Blackwell, Shipston-on-Stour, Warwickshire CV36 4PE. Tel: (0608) 82495.

Sutton & Cheam RS meet 3rd Thursdays, 7.30pm at Downs Lawn Tennis Club, Holland Avenue, Cheam, Surrey with natter nights on 1st Mondays, in the Downs Bar. November 21 is 'Packet Radio' by Peter Burton G3ZPB, the 26th Is a Committee meeting, December 1 is a 144MHz Fixed & AFS Contest and the 2nd is a Natter night. More details from John Puttock G0BWV, 53 Alexandra Avenue, Sutton SM1 ZPA.

The Three Counties ARC meet every other Wednesday, 8pm at the Railway Hotel, Liphoak Hampshire. November 20 is a Club night on the Air HF & VHF and December 4 is a Quiz night. Kevin Roche G8GOS on (0420) 83091.

Torbey ARS meet Fridays, 7.30pm at the ECC Social Club, Highweek, New-ton Abbot. November 15/29 & December 6 are Club nights and November 22 is a talk on "Communications in British Gas". More details from Andy Stafford G4VPM on (0803) 329055.

Trowbridge & District ARC meet at 8pm, in the Territorial Army Centre, Bythesea Road, Trowbridge, Wiltshire, 8pm. Dn November 20 they have an Dpen & Social evening. More details from Ian Carter on (0380) 830383.

Verulam ARC meet 2nd & 4th Tuesdays, 7.30pm at the RAF Association Headquarters, New Kent Road (off Maiborough Road), St. Albans, Hertfordshire. 2nd Tuesdays are their activity evenings and 4th Tuesdays are their main monthly meetings. Dn November 26, D. Pearson will give a talk on 'Jandek Kits' and on December 8 the club will hold their annual rally at Hatfield Polytechnic (more details in PW Radio Diary). More details from Walter Craine G3PMF, 5 The Crescent, Abbots Langley, Watford, Hertfordshire WD5 DDR.

Wakefield & District RS meet Tuesdays, 8pm in First Floor Rooms, Dssett Community Centre, Prospect Road, Ossett. November 19 is 'Simple Test Equipment' GODJA, the 26th is a members' HF Contest night, December 3 is 'Earth's Magnetic Field' G2FKZ and the 10th is a members' VHF Contest night, John Bailes GOMVA on (0924) 260048.

West of Scotland ARS meet Fridays,7.30pm at the Scout HD, 21 Elmbank Street, Glasgow. For further details, please contact John Power GMOKTD,

PO Box 599, Glasgow G3 6QH.

Whitton ARG meet Fridays, 8pm at the Whitton Community Centre, Percy Road, Whitton, Twickenham. Dn November 23 they have a Barn Dance. The club produces a monthly newsheet, Whitton Post, which details other activities throughout the centre, of which there are loads! More details from Rosalind Catley, 15 Park Close, Hounslow, Middlesex. Tel: D81-894 2590.

Wiesbaden ARC - DA1WA - is a club mainly for US military personal stationed anywhere near Wiesbaden, Germany. For more details, contact Robert Kipp DJOPU, Hugelstr. 25, D-6070 Langen, Germany.

Wimbledon & District ARS meet 2nd & last Fridays in St. Andrews Church Hall, Herbert Road, Wimbledon SW19. November 29 is a Meet the Committee evening. Chris Frost GOKEB, 61 Selbaurne Avenue, Tolworth, Surrey KT6 7NR. Tel: D81-397 0427.

Wirral ARS meet 1st & 3rd Wednesdays,7.45pmatlvyFarm, Arrowe Park Road, Birkenhead, Wirral. November 20 is "Packet Radio Cluster" by John Bell GOCMM and December 4 is "SSB QRP Radio" by George Dobbs G3RJV. More details from Alec Seed G3F00 on 051-544 6004

## Club News...Club News...Club News...

## Oresser ICOM YAESU

KENWOOD

STANDARD

IC24ET £299 £499
Few Only IC-2400 £499

2585

#### **ARA 1500**

50-1500MHz 'N' Type Connection Gain 11.5dB Noise 3.0dB Intercept point 3rd Ord + 21dbm £163.00

Now with fully tuneable interface.

#### **EXCITING NEW SHORTWAVE ACTIVE ANTENNA**

ARA60

30kHz to 60MHz up to 100MHz. Size: 940mm high 64mm diameter

Gain: 11dB

IC2SRE

Intercept point 3rd order + 44dbm

£163.00

#### ICOM

IC781 IC970 E/H IC725 IC726 IC2SE IC2SET IC765 .....ONLY £2175 **ICR100** ICW2 NOW IN STOCK

IC7100 Now super scanner

IC2410 Mobile

IC4SRE ICR9000 ING ARA60 + AR1500 .....£4000

#### STANDARD

C5608	£599
C528	AX700
C112	
	FEW ONLY
C500	£299

#### YAESU

FT5200	FT736
FT26	FT1000
FT76	FT757GX
FT990	FT747GX
	FT767

NRD535 only	£975
NRD535 with ARA60	
AOR3000	£675
AOR2000	£259

FRG 8800 or ICOM R72 or KENWOOD R2000

#### **KENWOOD**

R5000 with ARA60	£925
R5000 on its own	£895
R2000 on its onw	£585
TS790E	
TS850 inc PSU	£1325
TH77	
TH27	
TM741 (New Model)	
Lowe HR225	
TS450 inc auto ATU	

#### **191 FRANCIS ROAD** LEYTON · E10 6NQ · LONDON

**TELEX 8953609 LEXTON G** PHONE 081-558 0854 081-556 1415 FAX 081-558 1298

24hr Hotline ansaphone No: 081-558 0854

OPEN MON - FRI 9AM - 5.30PM OPEN SAT - 9.30AM - 4.30PM

INTEREST FREE HP FACILITIES AVAILABLE ON PROMPT MAIL ORDER MANY ITEMS





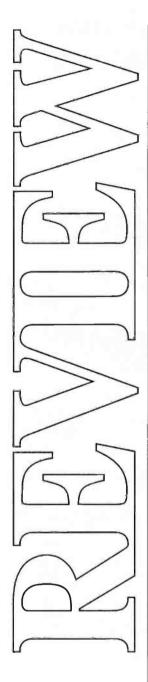




Prices correct at time of going to press. Please phone for latest

Or contact your local agent anytime on the following number: Terry (Biggleswade, Beds) 0767 316431

COME AND VISIT OUR TOTALLY REFITTED LONDON SHOWROOM WE **NOW HAVE AN EXTENSIVE RANGE OF PRE-OWNED UNITS** 



Rob Mannion G3XFD doesn't always get on so well with 'all singing and dancing' modern rigs, but the state-ofthe-art FT-990 seems to have impressed him.

here's always a danger in amateur radio magazines, that journalists and others may seem to be overdoing the superlatives when they're writing equipment reviews. It may get so bad as to leave the reader thinking 'here we go again, all praise and no criticism, closely followed by the hard sell'.

Well, there's no fear of that. This is *Practical Wireless*, and we believe in saying what we mean in our reviews. We're independent and we don't 'work in the trade' so to speak.

In fact, all our advertisers welcome our independent views and want us to be objective. There's only one other major problem, and that's brought about by the impressive technology. Very often, the only genuine complaint that reviewers can mention regarding imported equipment, is that the rigs are often too complicated!

There's a lot to be said for absolute honesty. I'm especially proud to stand in front of you all (albeit in print) and say that when I say I like something, or am impressed...that's what I really mean!

#### **Excellent Equipment**

I've used Yaesu gear for many years, and they have always produced some excellent equipment. My only complaint is that nowadays they aren't cheap. Mind you, the marvellous little FT-75 hybrid h.f. mobile rig, of which I have had quite a few samples, wasn't cheap in its day but it was an excellent rig. You pay your money and you make your choice!

Yaesu have excelled themselves with the FT-990. I was fortunate to have it on loan for a few weeks and used it on the h.f. bands, working some interesting DX. After I'd finished, I could only say one thing: it's a superb transceiver.

Before I started the review period, I had a problem. What could I compare this beautiful - if expensive - machine with? In the end, I could only compare the rig with its own big brother, the even more expensive FT-1000.

Yet, after I had used the FT-990 for a while, I realised that Yaesu had come up with a really superb piece of gear. As I've based my comparison on the Yaesu FT-1000, (which costs £2995), I must say that in my opinion the FT-990 at £1849, offers a far more realistic-value-for-money option than its 'big brother'. If I had £3000 to spend, I'd certainly buy the FT-990, and perhaps replace my car or the mobile rig!

#### **Operator's Rig**

The major comment I have to make on the FT-990 is that it's an operator's rig. It's amazingly operator friendly and in my opinion it will make the ideal



contest operating transceiver.

Although it might seem to be a conflict in terms, the FT-990 is so sophisticated - it's simple to operate! That surely makes modern technology a success, rather than a hindrance?

The receiver performance, especially on the very crowded 7MHz band, outclassed any rig I've ever used. I confidently joined the melee trying to work a DXpedition to one of the rare Irish islands. Despite the tremendous QRM, the Great Blaskett Island team heard me, and gave me a very good report.

Encouraged by the way the rig performed, I launched myself off on one of the busiest log entering sessions I've had for a very long time. Despite the fact that I was not using beam antennas, the FT-990's 100W (even when I drove it to that level) proved more than adequate.

I used the transceiver on s.s.b. and c.w., but it comes ready-to-go on f.m. and is also fitted with separate interface jack sockets for RTTY and packet radio. The only problem for me was that I knew that the rig would have to go back eventually. But, before it did go back, I was determined that I have the benefits of this excellent Yaesu design for as long as possible.

#### Why So Good?

I wondered why the FT-990 was so good, when it was billed by Yaesu, as the smaller brother of the FT-1000. Although I have had several sessions with an FT-1000 (reviewed in the January 1990 PW), I had found it difficult to drive. Not so the FT-990. The manufacturers have cracked the biggest problem, sophistication without complication.

So, to find out just how they achieved this miracle, I turned to the comprehensive manual. The manuals produced by this company are definitely part of the success story. Yaesu have had a particular style with their manuals, and their style has hardly changed since I first used their products over 20 years ago.

Yaesu have always produced easy-to-read manuals, and even the early editions provided easy, informative reading relatively free of 'Japanese English'. The manual supplied with the FT-990 seems to have broken



with Yaesu's long held presentation style, and the technical authors involved have produced an even brighter, modern, informative and 'chatty' approach.

The more I read, the more I realised why the rig is so easy to use. The FT-990 has no less than six microprocessors which are programmed to make the simplest possible interface between the operator and the rig. They're not making false claims either, and I felt humble when I realised that the FT-990 might be more intelligent than this particular operator!

#### Interference Rejection

The techniques of interference rejection on today's crowded bands is of vital importance. The failure or partial success in a designer's search for the ultimate 'perfect' receiver, can utterly destroy their efforts. In my opinion, they've achieved excellent results with the FT-990.

Yaesu's designers have incorporated rejection facilities by both i.f. shifting and i.f. notch filtering. These are initiated by operation of push-buttons, bringing a selection of bandwidths into play.

The FT-990 also has another aid up its sleeve, which I found to be very effective. This 'secret weapon', used against interference, is known as the dual digital s.c.f. (switched capacitance filter) audio filter.

This amazingly efficient filter has independently adjustable selectivity skirts, facilities which Yaesu claim are unique to the FT-990.

Tex Swann G1TEX, put the FT-990 through its paces on receive and transmit, although he was moaning because it was only on a dummy load when he was transmitting! The sensitivity and selectivity results can be seen in Tables 1 and 2. We found that our results either consistently matched the manufacturer's claim or were slightly better.

There are plenty of operator-friendly controls available, they all help to make intensive operation on the crowded bands much easier. Among these, I found the automatic mode independent a.g.c. action to be very useful. When band conditions required it to be used, I found the excellent a.g.c. to be of great help. This facility can be switched in and out manually.

#### **Good Foundation**

Even with all the state-of-the-art electronics, a good basic receiver design is an essential foundation. To this end the FT-990 has been built on a firm rock. However, a quick look inside the transceiver's innards will immediately tell you that this is one rig that you don't touch when it needs servicing!

The designers have used modular construction wherever possible. It's a beautifully made, very complex rig. They've used plug-in p.c.b.s wherever possible to provide excellent r.f. circuit isolation and reliability.

Perhaps I am old-fashioned, but to me the most important control on a receiver is the main tuning knob. Compared to the importance of the other controls, it might not seem to be that important nowadays, but I feel that it's the essential control. I think that if you're not happy with the tuning knob, you might as well get another rig!

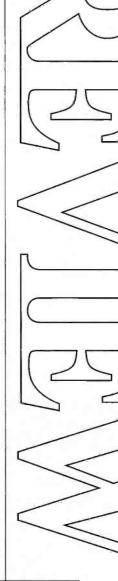
In this respect I'm pleased to report that the Yaesu designers obviously agree with me regarding the tuning control. It's silky-smooth and just begs you to spin it up and down the bands.

The large flywheel-type knob drives a magneticencoder. By the feel of the knob, I'd imagine that the designers have used the magnets providing the encoding, to load the knob to provide the flywheel effect.

It's a delight to use and I feel that it will considerably reduce operator fatigue, especially during contest working. It was just another factor that made the receiver very pleasant to use.

#### Frequency Stability

Frequency stability and accuracy is assisted in the FT-990 by the use of only one master oscillator. This oscillator is used to drive all the direct digital synthesisers.

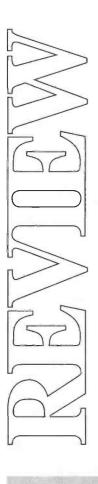


Frequency ⇒ Mode (BW) ↓	100 <b>– 2</b> 50 kHz	250 – 500 kHz	0.5 – 1.8 MHz	1.8 – 30 MHz
SSB, CW (2.4 kHz)	< 2 µV	< 1 µV	< 2 µV	< 0.25 μV
AM (6 kHz)	< 10 µW	< 2 µV	٧4 4>	< 1 µV
29-MHz FM (for 12 dB SINAD)	_	-		< 0.5 µW

Table 1.

Table 2

Button	Modes	Minimum -6 dB BW	Maximum -60 dB BW
2.4 kHz	all except FM	2.2 kHz	4.0 kHz
2.0 kHz	all exc. AM, FM	1.8 kHz	3.6 kHz
500 Hz	CW, RTTY, Packet	500 Hz	1.8 kHz
250 Hz	CW, RTTY	240 Hz	700 Hz
_	AM (wide)	6 kHz	15 kHz



Just in case fortunate owners of the FT-990 think they need extra frequency stability, Yaesu offer the optional TCXO-2, a temperature-compensated oscillator. The TCXO-2 provides exceptional 0.5 p.p.m. frequency stability from -10 to +50°C.

I must be quite frank here, as I don't think many owners will find the accessory is required. Drift, even at switch-on, is so minute that it's only detectable using laboratory equipment.

The receiver coverage is continuous from 100kHz to 30MHz in 10Hz steps. The general coverage performance also proved to be as good as the amateur bands results. I found myself chasing the DX on the broadcast bands, listening to some old favourites on medium waves and the 6MHz (49m) band.

#### **Integral Power**

I'm pleased that Yaesu decided to incorporate an integral power supply. It's of the switched-mode type and even during extensive periods of running at full power, the unit stayed relatively cool.

During the review period, I found that it was very convenient not to have to remember the power supply every time I moved the rig. Hands up all those operators who have arrived with a rig, only to find they've forgotten the power supply!

I consider that the integral supply is an excellent idea, but Yaesu may be considering the introduction of a 12V powered version of the FT-990. If they do, I feel sure this rig will be in demand for many DXpeditions.

#### **Many Features**

Operation on air, using the many transmitter features is exceptionally easy. Everything is made so simple, from the front panel keypad controlling one-touch band selection to the two independent v.f.o.s for each band. The associated memories hold frequencies, modes and i.f. bandwidth settings for receiving. They even hold clarifier off-sets and repeater shifts for transmitting if they're needed.

One particular feature proved to be of special interest. This was the adjustable pass-band shifting r.f. speech processor. Using this handy feature you can tailor the transmit audio to suit your own voice!

#### **Built-In Keyer**

The built-in-keyer, with memory and iambic action should please any c.w. enthusiast. I used it and found the sidetone pitch could be altered fairly easily via the little panel on the top of the FT-990.

Incidentally, many of the operator-adjustable controls were to be found under this panel. Unfortunately, Yaesu have chosen a magnetic latch to secure the lid. Every time the rig was moved, it tended to flap open. Mind you, I suppose we were moving the rig around much more than is normal. But, I must say that this was positively the only criticism I could find on the physical side of the transceiver!

As a keen Morse man, I was exceptionally pleased with the performance on c.w., and I found the selectivity with the supplied s.c.f. audio filter and 2nd i.f. 500Hz bandwidth filter, to be very good. However, I wondered

#### **Specifications**

#### General details

Frequency range (general receiving coverage) Transmitting frequency coverage 21.5MHz, 24.5 to 25MHz and 28 to 29.7MHz.

Basic frequency steps

**Emission modes** 

Antenna impedance

Supply voltage Power consumption (approx.)

Dimensions

Weight (approx.)

#### Receiver

Circuit type Intermediate frequencies

Squelch sensitivity

Intermediate frequency rejection Image rejection Intermediate frequency shift range Audio output

**Transmitter** 

Power output Duty cycle

Modulation types

Maximum f.m. deviation
Shift frequencies (a.f.s.k.)
Packet radio shift frequencies
Harmonics
Carrier suppression (s.s.b.)
Unwanted sideband suppression (s.s.b.)

100kHz to 30MHz

1.8 to 2MHz, 3.5 to 4MHz, 7 to 7.5MHz, 10 to 10.5MHz, 14 to 14.5MHz, 18 to 18.5MHz, 21 to

10Hz for J3E, A1A and J1D and 100Hz for A3E, F3E and J2D.

J3E (I.s.b./u.s.b.), A1A (c.w.), J1D, J2D (f.s.k.), A3E (a.m.), F3E (f.m.).

16.5 to 150 $\Omega$ , 50 $\Omega$  nominal.

100 to 117V or 200 to 234V a.c. ±10% 50 to 60Hz. 60VA (receive) 470VA for 100W transmit power

368 x 129 x 370mm

13kg.

triple-conversion superhet 47.21 and 10.94MHz and 455kHz

1.8 to 30MHz (c.w., s.s.b., a.m.) <2 $\mu$ V 28-30MHz (f.m.) <0.32 $\mu$ V.

(1.8 to 30MHz) 80dB or better. (1.8 to 30MHz) 80dB or better ±1.2kHz 2W into 4Ω with <10% t.h.d.

Adjustable up to 100W (25W a.m. carrier)

100% at 100W (s.s.b.) 50% at 100W on f.m. and RTTY, three minute transmission period)

Balanced, filtered carrier (s.s.b.) Low-level, early-stage (a.m.), variable reactance (f.m.) audio frequency shift keying (a.f.s.k.)

±2.5kHz 170, 425, and 850Hz 200 and 1kHz At least 50dB below peak output At least 40dB below peak output


At least 50dB below peak output

why (with a rig at this price) does the 250Hz 3rd i.f. filter come as an extra?, although I've noticed that this is also common practice with other manufacturers.

I'm not going to list everything on this superb transceiver, but I must mention the very efficient automatic antenna tuning unit. It's the same as fitted on the FT-1000.

I found that the automatic a.t.u. coped extremely well with my trapped dipole, counterpoised half-wave for 7MHz and a half-wavelength of wire on 7MHz.

The auto-tuning of the antenna is very quick, and it's even quicker once the information is stored in the rig's memory. Once I had operated on all the h.f. bands, the rig 'remembered' where it was antennawise, and band changing was extremely easy. It's the first truly automatic antenna tuning unit that I can say I've trusted! It will particularly benefit disabled amateurs, and especially blind operators.



#### Conclusions

No review is going to give this superb transceiver full justice. The specifications (all of which the transceiver matched or exceeded on test) make for an ideal rig. But to appreciate how good it is, you must try the FT-990 out for yourself.

Apart from mentioning the excellent reports on speech transmission I received, and the comments on the clear c.w., I can only suggest once again that if you can afford this rig, go and try one, you'll not be disappointed.

Yaesu are going to have problems trying to better this receiver's performance and ease of operation. Perhaps

if they tried hard, they could reduce the price and many more of us could afford one!

My thanks go to South Midlands Communications Ltd., of S. M. House, School Close, Chandlers Ford Industrial Estate, Eastleigh, Hampshire SO5 3BY, tel: (0703) 255111, for the loan of the review model which is available from them at £1849 including VAT, carriage extra.

## omputers

DISK	
380Mb ESDI disk drive	£400
52Mb 3.5" IDE disk drive	£170
32Mb 3.5" RLL disk drive	£85
20MB 3.5" MFM disk drive	£70
MOTHER BOARDS 386sx 20MHz 0Kb RAM	£160
VIDEO CARDS	
256Kb VGA card XT/AT	£30
512KbKb VGA card XT/AT	£65
1024Kb VGA card AT	£100
DISK CONTROLLERS	
IDE with FD, 2S, 1P, 1G	£30
ESDI WD1007 A-WHA	£50
8 bit RLL and MFM	£30

Tel: (0533) 376909 Fax: (0533) 376770

For all your computer requirements call Paul on (0533) 376909 Prices exclude VAT and Postage.

### **Computer Systems**

Quality Computers at affordable prices. All computers custom built to your specification. Prices start from:

AT-16MHz	£430
SX-20MHz	£520
386-25MHz	£660
386-33MHz	£760

omputers

32 Mountsorrel Lane. Rothley, Leicestershire LE7 7PR Tel: (0533) 376909

Theory

## The Long Wire - A Simpl

Fred Judd G2BCX takes an in-depth look at that old favourite, the 'long wire'. This month Fred starts off by delving into the theory of this very practical antenna

The 'long wire' is a simple antenna. It's not too expensive, and it is capable of operating with reasonable efficiency on any band of frequencies between 1.8 and

This most practical of antennas may also be of interest to holders of the new 'A' Novice Licence, as well as Class 'A', full licence holders about to embark on the h.f. bands for the first time. In other words, it's a most useful system and an ideal 'starter antenna'.

#### Simplest Antenna

The simplest of all antennas for h.f. bands operation is a length of wire, the longer the better. They are normally used in conjunction with some form of tuner to achieve resonance.

This form of radiator, was the basic 'multi-band' antenna of the early days of amateur radio and they worked well. With reasonably good DX conditions, QSOs with Australia, New Zealand and places of similar distances were commonplace!

These DX OSOs took place on 14 or 28MHz with a tuned end-fed antenna approximately 30m long. Operation with an input power of 10W, or less, with such good results was common practice!

Antennas of this type, used with a simple 'tuner' unit (dealt with later in Part 2) can still be an attractive proposition for many amateur radio operators.

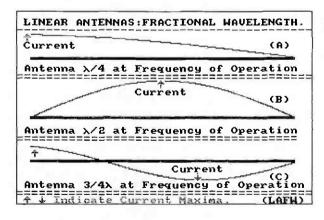


Fig. 1: Antenna (A). Current fed and operated at f,. (B) same antenna, voltage fed and operated at f, x 2. (C) Current fed and operated at f, x

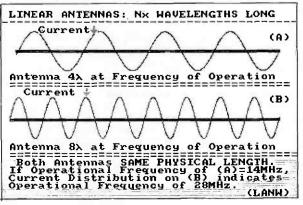


Fig. 2: Illustrates the 'harmonic' relationship between two antennas of same physical, but each a different number of 'wavelengths' long, by virtue of the different frequencies of operation.

#### **Naturally Resonant**

A single wire with a finite length of a quarter, a half, or three-quarters of a wavelength, or more, will be naturally resonant at a frequency applicable to the wavelength (see Fig. 1).

The single wire under consideration, may also consist of any odd or even number of whole wavelengths. This will again be directly related to a particular frequency, as in Fig. 2.

If a wire, several complete wavelengths long, also includes an 'extra' quarter or half-wavelength, it will still retain the frequency/wavelength relationship. In this case, we could say that a wire is an odd, or even number of quarter-waves, or half-waves in total length.

Here's an example: 5 quarter-waves = 1.25 wavelengths, 7 half-waves = 3.5 wavelengths and so on. Confused? How about another example?

Example 2: A wire antenna is a quarter-wavelength long at 1.8MHz. At this frequency one wavelength = 300/1.8 = 166m.

The electrical length and also the physical length of the antenna is 166/4 = 41.6m.

Let us now regard that we now wish to operate this antenna at 10MHz, which corresponds to a wavelength of 30 metres. The electrical length now becomes 41.6/ 30 or nearly 1.4 wavelengths with a horizontal radiation pattern as in Fig. 3.

For the 28 to 30MHz band, this antenna would be nearly four wavelengths long. You can put the calculator away now!

#### **Quoted Degrees**

Antenna length is often quoted in degrees (still regarded as electrical length). This is useful when determining the current and voltage distribution along an antenna.

The example, Fig. 4, is for one wavelength, or 360° in length. Note however, the 90° phase difference between the current and the voltage. This also applies to the antenna formats in Figs. 1 and 2, although these illustrations show only the sinusoidal current along

Note that the voltage and current, always with a 90° phase difference, constitute a 'standing-wave' without which there would be no radiation. Antennas that are self-resonant are known more formerly as linear radiators (or antennas).

If the antenna is a half-wavelength, or more, in electrical length, it can be directly 'voltage fed' at one end. But if the antenna is a quarter or one eighth of a wavelength (physical length) long at frequency of operation, it will be 'current fed'. I'll talk more about this later on.

#### **Velocity End Effect**

You'll often read about 'velocity and end effects'. These 'effects' might as well be mentioned, although they apply mainly to antennas some fraction of a wavelength, to a whole wavelength long, normally fed via a transmission line.

The velocity of a radio wave travelling along a

## e Antenna For All Occasions

conductor is reduced slightly. Because of this, it's usually necessary to shorten the physical length of the antenna by 2 to 5% in order to maintain exact resonance.

Insulators at each end of a wire antenna, together with nearby structures and trees, etc., can cause capacitive loading (capacitance added to self-capacitance of the antenna). This effect is generally more pronounced at the higher frequency bands, e.g., 14, 21 and 28MHz.

However, for a single half-wave wire antenna, an 'end effect' correction factor of about 5% will take 'velocity effect' into account as well. With this taken into account, the physical half-wavelength in 'metres' can be derived from the simple mathematics: 150 x 0.95/f(MHz).

With end, or voltage-fed antennas normally tuned to precise resonance with a tuner, the maths I've just mentioned can be ignored. Instead, the antenna length can be determined from the formula 300/f(MHz) = wavelength, in metres.

You should divide by two or four to obtain a half, or quarter wavelength. To convert metres to feet, you need to multiply by 3.281.

#### **Shortest Wire**

The shortest 'resonant' wire antenna with a reasonable degree of radiation efficiency, is one-eighth of a wavelength. Although it's self-resonant, a 'current feed' is necessary as the impedance at the feed point is very low.

The same applies to a quarter-wavelength. For the 1.8MHz band the physical lengths would be about 20 and 40m respectively. Either antenna can be fed from an a.t.u.

This antenna can also be used on the higher frequency bands. It will then become one or more half-waves long (electrically) at the operational frequency.

Although no transmission line is required, as the 'input impedance' of the antenna will now be 'high' it must be 'voltage fed'. The tuner output terminal must therefore present a high and equivalent impedance, as well as a low impedance for a current feed.

The antenna system as described, is often referred to as 'harmonic operation'. This term is used because of the frequency relationship that exists between most of the amateur h.f. bands.

Bands that are almost harmonically related to 1.8MHz the lowest allocated frequency, together with their respective electrical lengths, are shown in Fig. 5. In practice the system is reasonably efficient.

#### **Flexible Tuner**

While harmonic operation is desirable, it's not essential if space is limited. As I mentioned earlier, a flexible antenna tuner can really make h.f. operation much easier.

With a suitable antenna tuner, a wire antenna of approximately 30m or other convenient length (a little shorter or longer) can be tuned to resonance. This would enable operation on any band of frequencies within the h.f. spectrum.

For low power operation, as required by the Novice

licence, the necessary tuner need not be expensive, especially if it's home constructed. A home-brewed tuner would be ideal in fact because it can be designed for whatever the antenna is required to do. More about this later!

The antenna, tuneable for multi-band h.f. working as I described earlier, may seem to be a crude arrangement. Despite this, it could turn out to be a better proposition than an expensive commercially-made, inductively loaded, so-called multi-band h.f. antenna. The commercial product may not be so 'multi-band' or as efficient, as some manufacturers would have you believe!

Next time I'm going to describe a practical tuner and provide full constructional details, so you can get the best out of your 'long wire'.

Fig. 3:
Annotations
give details.
Antenna (A)
laying east to
west or vice
versa. (see text).

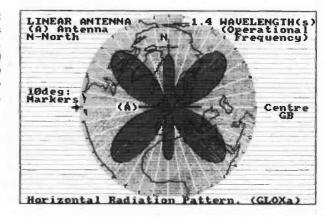


Fig. 4: Current and voltage distribution on a LINEAR antenna one wavelength (360°) long. If the currents in each half-wave were IN-PHASE then the antenna would be a two half-wave collinear antenna.

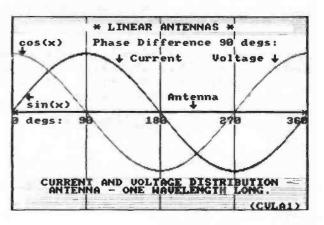


Fig. 5: Harmonic relationship of frequency bands to which a 'primary' antenna is 0.25 wavelength at 1.8MHz.

1st fo:	Harmo	nicall	y Rel	ated	Bands
1.8MHz.	3.5	7.0		21	28MHz
ANTENNA Primary Length	Nu th for	mber dat Ant Relate	f Way enna ed HF	becombands	th(s) es above
0.25x	0.5	12468	2	36	4
0.5x	1		4	28	8
1.0x	2		8	24	16
1.5x	3		12	38	48
2.0x	4		16	38	64
Shortest Feasible Primary Length Ø.125\	Ø.25 (*** = 66	0.5 0.12 Feet	1 25) at	2 1.8P	4 Hz.

# Radio Diary

\* Practical Wireless & Short Wave Magazine in attendance

\*November 17: Bridgend Rally. Further details from Charles Sedgebeer, 50 Minffrwd Road, Pencoed, Mid Glamorgan, South Wales CF35 6SD.

**November 24**: The West Manchester Radio Club's 'Winter Rally' takes. All details as August Rally. Admission £1. **Dave G1100 on (0204) 24104 evenings only**.

**December 1**: The Bishop Auckland Radio & Electronics Rally will be held at the Sunnydale Leisure Centre in Shildon, County Durham. Doors open at 11am, disabled 10.30am at ramped entrance. The usual traders will be present and talk-in will be via S22 on 145.550MHz. All enquiries to **G4TYF or G0FBK, QTHR or telephone (0388) 606819**.

**December 8**: The Leeds & District ARS have their 'Christmas Rally' at The Pudsey Civic Centre, Dawsons Corner, Pudsey (at junction of the Leeds Ring Road with Bradford Road, do not follow signs for Pudsey). Doors open at 10.45am, all the usual facilities. More details from **Geff Stubbs on (0532) 585801**.

December 8: Now in its 7th year, the Verulam Christmas Rally will again be held at Hatfield Polytechnic, adjacent to the A1 (M). Traders' stands are located on two floors with the main hall being located on the first floor (together with the Bring & Buy stand). A smaller number of stands are available in the ground floor refectory (together with the catering and bar area). Access to the rally will be from 8am with the rally opening to the public at 11am, although they will try to open at 10.30 if all traders are set up. Table space is allocated on a first-come-first-serve basis, so early booking is recommended. Further details from Steve Dunning on (0923) 211643.

\*December 15: The Centre of England Christmas radio rally will be held at the British Motorcycle Museum, Bickenhill, near the NEC Birmingham (junction 6 M42). Doors open 10.30am, admission £1, 0APs 50p, children free. Over 60 trade stands in three large exhibition halls, Bring & Buy, talk-in on S22, bar and restaurant available, ample free parking, concessionary rates to visit museum. Frank Martin G4UMF. Tel: (0952) 598173.

#### 1992 dates

January 19: The Oldham rally will be held at the Queen Elizabeth Hall, Civic Centre, Oldham. Doors open 11am, 10.30am for disabled and for those taking the Morse test. Bar & catering facilities available and parking is free. Details from Kathy G4ZEP on 061-6247354 day or 061-652 8617 evening.

January 26: The 2nd Lancastrian rally will be held at the University of Lancaster. Opening times are 10.30am for the disabled and 11am for everyone else. Further details from Sue G10HH on (0524) 64239 or QTHR.

February 2: South Essex ARS have their 7th mobile radio rally at the Paddocks Community Centre, Long Road (A130), Canvey Island, Essex. All the usual traders, Bring & Buy, refreshments, free car parking, including parking for the disabled outside the main door. Doors open 10am. Talk-in on S22. For further information contact Dave Speechley G4UVJ on (0268) 697978.

**February 16**: The Kidderminster & DARS rally will be held at the Harry Cheshire School, Habberley Road, Kidderminster, Worcs. Doors open 10am. **G8JTL**. **Tel: (0384) 894019**.

February 23: The Northern Cross rally will be held at the Rodillian School on A61 between Leeds and Wakefield (junction M1/M62)...Doors open 11am, disabled 10.30am. On-site parking. Dealers, groups and craft stands, Bring & Buy. Morse test. Car crime prevention demo. Bar & refreshments. Talk-in S22. Entry 50p (programme draw prizes). Dave Gray G0FLX on (0532) 827883.

February 29: Tyneside ARS have arranged a new venue for their annual rally, the Temple Park Leisure Centre in South Shields, Tyne and Wear. The centre offers up to 18 000 square feet of floor space, all on one level, with easy access for traders where needed. Catering facilities, including a bar on site, as well as family rooms. For those other members of the family not wishing to partake in the Rally, all the amenities of the Leisure Centre are there too, including heated Leisure pool and gymnasium. Plenty of free parking. Further details about the Rally from Jack GODZG on 091-265 1718.

March 15: Wythall RC will be holding their annual rally at Wythall Park, Silver Street, Wythall (nr. Birmingham). Doors open 11am to 5pm. Usual traders, bar and refreshment facilities, Bring & Buy. Talk-in S22. Admission 50p. Full details from Chris G0EYO on 021-430 7267.

April 5: The 6th Launceston Amateur radio rally will be held at Launceston College. Doors open 10.30am. Maggie. Tel: (0409) 21219.

April 19: Centre of England Easter Sunday radio & electronics rally, held at the National Motorcycle Museum, Bickenhill, nr. the NEC (Jct. 6 M42). Doors open 10.30am, 10am for disabled. Admission £1. Over 60 traders, ample parking, Bring & Buy. Talk-in S22. Bar & refreshment facilities. Details from Frank Martin G4UMF on (0952) 598173.

\*June 14: Royal Naval ARS have their annual mobile rally at HMS Mercury, Nr. Petersfield, Hants. There will be dozens of trade stands; a Bring & Buy; flea market; radio-controlled power boats and trains; local radio clubs and repeater groups; childrens' rides and amusements; vintage fire engine; TV detector van; ices and refreshments; arts and crafts' exhibition; two Grand raffles; spectacular arena displays and other attractions, making this a great day out for all the family. 144 and 430MHz talk-in, free parking and picnicking, free admission for children, adults £1.50, no dogs except guide dogs. For full details, contact Cliff Harper G4UJR, 34 Neva Road, Bitterne Park, Southampton SO2 4FJ. Tel: (0703) 557469.

June 28: The 35th Longleat amateur radio rally. Details from Shaun G8VPG on (0225) 873098.

July 25/26: Norfolk ARS are planning a 2-day event. **G40NF. Tel: (0603)** 747782.

November 28: The Greater London amateur radio & computer show will be held at Harrow Leisure Centre, Christchurch Avenue, Harrow, Middlesex, Doors open from 10.30 am to 4.30 pm. CLPK, 18 Litchfield Close, Clacton-on-Sea, Essex C015 3SZ.

## DEWSBURY ELECTRONICS


### SUPA-TUTA

To teach you morse quickly £69.95



### SUPA-TUTA PLUS

To teach you morse with keyer **£84.95** 



### SUPA-KEYA

The most friendly keyer around \$99.95



#### VIBROPLEX





Original Deluxe

Iambic Deluxe

£96.88

dd &8.80 £90.89

### SUPA-TUNA

Makes selecting frequencies easier





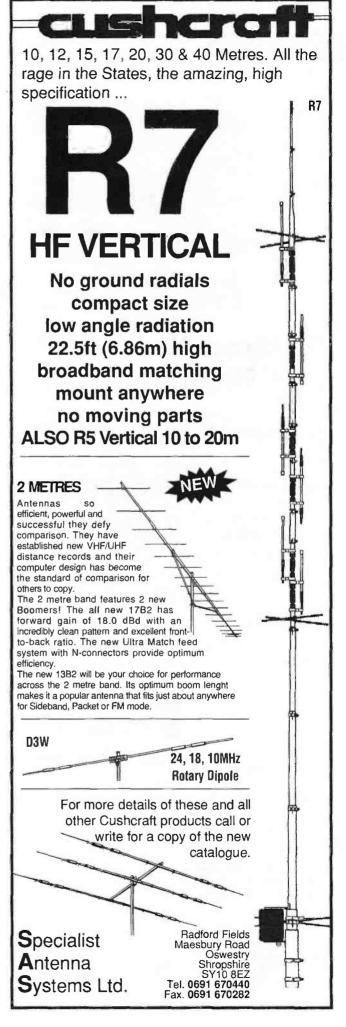
Post & Packing £3.50 VAT included on all items at 17.5%

Stockists of DIAWA - VIBROPLEX - ICOM - YAESU - KENWOOD - JRC - WAVECOM


#### DEWSBURY ELECTRONICS.

176 LOWER HIGH STREET, STOURBRIDGE, WEST MIDLANDS DY8 1TG Tel: (0384) 390063/371228 Fax: (0384) 371228





#### Theory



## **Getting Started - The Practical Way**

This month the Rev. George Dobbs G3RJV tackles the subject of transistors, and shows you how to make a simple but effective transistor tester. The transistor was invented by Shockley, Bardeen and Brittain at the Bell Laboratories in the USA during 1947. The word 'transistor' describes its operation as it's a three terminal device which can amplify a signal (current). It is said to 'transfer current across a resistor'.

Nowadays integrated circuits (i.c.s) have replaced transistors in many applications. Despite this, i.c.s are themselves arrays of transistors, with other components, gathered in one package to perform a particular function. Whatever you do in electronics, you'll be meeting plenty of transistors!

#### Standard Stock

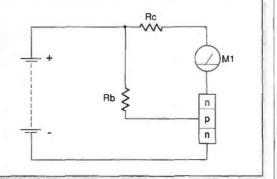
The more experienced constructor will keep a stock of the standard types of transistor available for instant use. Very often these will have been bought at bargain prices from amateur radio rallies.

Sometimes the bargain types are sold as unmarked, but good, transistors. Other transistors sold as surplus, may be slightly out of specification but are perfectly acceptable for normal use. A simple transistor tester is a great asset to any radio constructor, and will prove very useful in proving how much of a bargain you've got!

#### **Tester Described**

The transistor tester described here, is a version of a circuit that's been part of my workbench equipment for about 20 years. Although I now have more

Fig. 1: A bipolar *npn* transistor as a d.c. amplifier (see text).



sophisticated equipment to do the job, I still use this little tester when I wish to make a quick check of a transistor.

It will measure the small signal gain (called the  $H_{fe}$ ), the leakage and match up pairs of transistors for almost any npn or pnp type. It can also be used to 'sex' transistors, or in other words sort out whether they are npn or pnp devices.

In this series we've already looked at the the basic structure of the transistor. We have also used the transistor as a switch in the diode tester circuit (*PW* October '91).

The simple circuit, Fig. 1, shows a bipolar *npn* transistor as a d.c. amplifier. The resistor, Rb, 'forward biases' the transistor, that is, it provides a small positive voltage on the base. This controls the base-emitter (input) current.

The collector current (output) is indicated by the meter (M1).  $R_{\rm C}$  is a series resistor controlling the amount of current flowing through the meter. A small input current produces a larger output current, and this provides an indication of the amplifying properties of the transistor.

#### **Practical Circuit**

The circuit of the simple transistor tester is shown in Fig. 2. It looks complex, but it's only a development of the simple circuit in Fig. 1.

The transistor plugs into the socket, marked E, B and C for emitter, base and collector. The resistors R1, 2 and 3 act in the same way as Rb in Fig. 1, but are switched, with S1, to provide two reading ranges which roughly equal a gain of 100 and 500 times.

The meter, M1, indicates the collector current and displays the approximate gain. The resistor R4, which is operated by a push-button switch S4, increases the range of M1. This permits the gain of transistors with a large leakage current to be estimated.

The switch, S3 may also look very complicated but don't let it worry you! This switch only serves to reverse the polarity of the battery supply, so measurements can be made with pnp or npn transistors.

#### **Basic Functions**

As the tester is very basic, the functions provided are limited. This is because it relies on a simple circuit, using cheap standard components.

The resistor values are a compromise and the meter, chosen for cheapness, is not a high precision instrument. Despite this, it does show if the transistor is *npn* or *pnp*, and if it works or not. It also gives an indication of the transistor's gain, but this is only an approximate figure. However, these basic facilities are enough for most of us lesser electronics mortals!

The transistor to be investigated, is tested in what's called the 'common emitter mode'. Funnily enough, this is probably the most common configuration.

The most important parameter to be measured is the small signal gain, H<sub>fe</sub>. With S1 in the position shown, a full scale reading is equal to a gain of about 100. Switching over gives a full scale reading of about 500. Pressing the push-button switch, S2, allows the reading to be taken.

When the transistor is plugged into the socket, before the push-button, S2, is pressed, there should be no readable indication on the meter. If a current is shown, this is the leakage current (I<sub>CO</sub>) of the transistor.

Older types of germanium transistor often had a large leakage current. This is the current passed by the device before it has any input current.

#### **Germanium Transistors**

Some older germanium transistors can have a leakage current large enough to completely swamp the gain reading on the meter. The push-button, S4, has been added so that it may be depressed to increase the range of the meter in such cases.

Having said all that, nowadays it's probably unusual to find or to use such transistors. The tester could probably do without the extra push-button switch S4, but it is useful to add belt and braces for the sake of two components.

If the transistor to be tested, when it's plugged into the socket, causes the meter pointer to move heavily over to full scale deflection, you should reverse the *npn/pnp* switch, S3. The rule should be: if you're not sure whether the transistor is *npn* or *pnp*, you should begin the test with the switch in the *npn* position. In practice, *npn* types are more common than *pnp* types.

#### Simple To Build

The transistor tester is simple to build. All the components are directly wired on the underside of the box lid. This is shown in Fig. 3.

I used two types of transistor socket to cater for large and small types of transistor with wire leads. This type of transistor socket doesn't have mounting points, so they are glued. I used the rapid setting epoxy resin adhesive Araldite, to fix the sockets into holes carefully drilled and shaped with needle files.

The switches S1 and S3 in my tester are miniature sliding types, but any appropriate switches will do the job. The novice constructor, may find it more helpful to use standard-sized slide switches which have a larger spacing between the contacts.

Slide switches usually come in the d.p.d.t. (doublepole, double throw) change-over format. The switch, S1, only needs to be a simple single-pole change-over type, while S2 and S4 are single-pole 'push on' types, with S3 being a double-pole change-over switch.

The values of the resistors, R I, 2 and 3 are high. They're all  $M\Omega$  (mega-Ohm) values. I used two 10 mega-Ohm resistors connected in series to form R2. This makes a total three resistors wired in a line. This technique is useful, and you can make up a  $20M\Omega$  resistor from five  $4M\Omega$  resistors in series.

#### Simple To Use

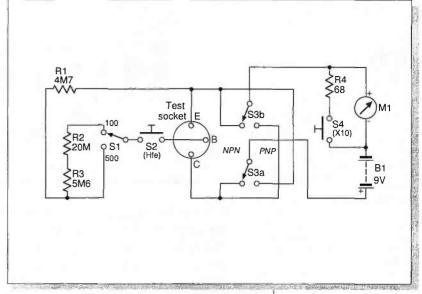
The transistor tester is very simple to use and it follows the description of the circuit operation. To start the testing, you should insert the transistor into the socket.

If there is an immediate reading this will be the leakage current. If this is high, the push-button, S4, may need to be used to increase the meter range in order to proceed. If the meter needle moves hard against the end stop on the high side, you should reverse the *npnlpnp* selector switch.

Next, you should set S1 to the 100 range and press the push-button S2. The meter reading will then show the approximate gain, with full scale deflection being around 100.

If the meter reaches the end of the scale, switch S1 to 500, in which case full scale deflection is around 500. The meter scale is actually marked with a 0-5 scale, so that a simple conversion has to be done to get the actual values required.

That's it! You've now got a transistor tester of your own. It's a very simple instrument to use, so you can try it out with a few transistors. Then it's ready to use on your work bench. I think you'll be using it very often in the future. See you next time.



## Shopping List Resistors Carbon film 5% 0.25W $68\Omega$ 1 R4

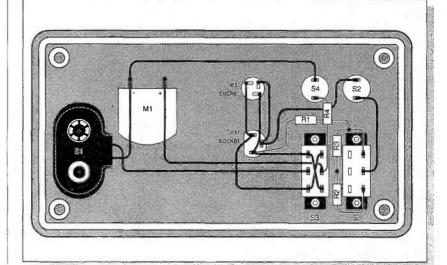
68Ω 1 R4 4ΜΩ 1 R1 5.6ΜΩ 1 R3 20ΜΩ 1 R2 (see text)

Meter, Maplin Electronics type LB80B, or similar 'signal' meter. Transistor sockets Maplin type WR29G and WR31J (or similar). Switches S1 and S2 double pole sub-miniature types, Maplin catalogue reference FH35Q (or similar) Only one pole on S1 is used. Push-button switches S2 and S4 are push-to-make, Maplin reference FH59P (or similar). PP3 battery, battery connector, plastics box (the Maplin LH60Q, an ABS housing of 120 x 65 x 40mm is suitable).

Do you find switching confusing? Don't worry, just look back at 'Getting Started The Practical Way' on page 55 April PW, and you'll soon be sorted out!

Fig. 2: The circuit of G3RJV's simple transistor tester, which is developed from the basic amplifier configuration in Fig. 1.

Fig. 3: Diagram showing the interconnecting wiring of the simple transistor tester. Note that there are two transistor test sockets shown on this diagram, although for clarity only one of is shown on the circuit diagram in Fig. 2.



ell, I've been very busy recently. Firstly, I have been gathering together all my notes so I can share some of the years of experience with you all. Secondly, I have been in contact with one or two people to arrange some interesting equipment reviews and antenna comparisons on your behalf.

"What we want to know is what equipment we need, and where to buy it and to have reliable, objective opinions" wrote one correspondent in answer to my suggestions in the summer.

Well, I promised that I'd listen. And to keep that promise, I have had some very interesting new 27MHz antennas from Nevada Communications in Portsmouth to look at, but more about that soon.

#### Popular Hand-Held

I heard about the popular Jesan CB-950 hand-held rig while I was in contact with Mike Devereux from Nevada Communications in Portsmouth. Knowing that many younger people and other beginners have their first introduction to CB via a hand-held rig, I thought it a good idea to review it in High & Low.

Mike Devereux duly sent one for review, but not to me! I had reasoned this idea out carefully. Surely, if the review is to be aimed at looking at a rig for a beginner, it must of course be sent to a real beginner.

So, enter Donna 'Toad' Vincent from the *PW* office, to try her hand out on CB. I knew she was very keen from our many chats on the 'phone.

#### **Toad Trials**

Donna 'Toad' Vincent is a patient young lady and has to be, judging by the trials and tribulations of anyone working in amateur radio publishing. Donna ('Toad' is a friendly nickname') duly passes all the mail on to me, and on my infrequent visits to the *PW* office in Poole she is always very helpful and friendly.

As she's also fast developing a keen interest in radio communications, I asked her if she would like to try the Jesan handheld. It seemed to be the perfect opportunity for Donna to try her hand on 27MHz, and find out about the Jesan

Donna was very keen to have a go. She has been surrounded by keen radio enthusiasts for nearly two years now, and she hopes to study for the RAE next year. In the meantime she was very keen to have a go and try her hand out on CB. So, it's over to you Donna!



By 'Quaynotes'

This month 'Quaynotes' starts off with some news on future antenna and equipment reviews. With the help of Donna 'Toad' Vincent from the PW office, he also looks at a hand-held transceiver that could be a good starter rig for newcomers.



#### Take One Rig

When I was asked if I would like to take one of the Jesan CB hand-helds to 'play around with', I was a little apprehensive. I had never used CB radio before! However, after a quick lesson on how to use the hand-held, I was left to discover the exciting world of CB.

I soon found my way around the rig, which is quite large for hand-held use. All the switches were clearly marked and easy to use. I spent my first evening listening and generally familiarising myself with the method of operating.

Listening was a fascinating experience, and I was surprised at the number of people using CB. At times all 40 channels seemed to be busy and the varied conversations were interesting.

Bad language only seemed to appear late in the evening and I was able to avoid this problem. Several operators were using 'echo' effects, and this seemed a strange thing to do as it made them very difficult to copy. They sounded as if they were in their bathrooms!

Once I'd got over my nerves, I moved on to calling other 'breakers'. This resulted in some very interesting conversations, as well as me picking up some useful hints and tips from my new friends.

As a complete beginner I found the rig very enjoyable to use, mainly because it was not covered in fancy switches and dials. Complications like that would've put me off immediately.

The only real criticisms of this rig that I have, is the length of the antenna which is 1.5m when fully extended, and the brightness of the I.e.d. panel display. I found that the

antenna restricted my movements when I was operating indoors, so I soon learned that an external antenna is best.

Although I found that the l.e.d. display is fine indoors or in the shade, outside in sunlight I found it to be almost unreadable unless I screened it with my hand.

I thoroughly enjoyed using this rig, and in my opinion it is ideal for the beginner like me. I should also point out that enthusiasm for CB radio has infected our house. As a result of the test sessions my mum, sister and dad are now fascinated with what's on the bands! That's it from 'Toad' for now, but I look forward to working you on 27MHz in the near future.

#### **Good Introduction**

Well, Donna seems to have had an good introduction to CB radio. She enjoyed the experience so much that she's now the proud owner of a Jesan hand-held.

Having introduced a beginner to CB via the hand-held, I thought it best to have a good look at the rig on the bench. It had proved itself as a very simple method of getting someone on the air quickly, but what was it like otherwise?

Firstly, I must say that for a hand-held transceiver - it's a big rig. In fact, because of the very angular styling, the Jesan transceiver looks and feels even bigger than it really is,

Donna also commented on that old problem with hand-held rigs, the long antenna. However, the long antenna is necessary for the rig to operate correctly. Even then the antenna has to be a technical compromise due to the true length of whip that's needed at a frequency of 27MHz.

This transceiver has a front panel mounted l.e.d. display showing the channels, bar indication type S-meter and power output. When it's switched on, the receiver automatically selects channel 9.

A useful (and necessary) feature is the ability to switch off the l.e.d. to save battery power. Tuning is exceptionally easy, as it's carried out by using the 'up and down' channel select buttons. This facility is most useful because in effect it acts as a form of scanning unit.

The Jesan is fitted with a front panel mounted r.f. power pushbutton switch. This is of the pushto-operate type, push again to switch off, type of control. When the rig is in the low power setting, only one segment of the S-meter (it doubles as a power indicator) illuminates. When high power is chosen, two segments light.



#### **Tight Fitting**

The transceiver is supplied with a (very) tight-fitting carrying case. This allows operation of the top mounted squelch and volume controls and the main transmitreceive switch on the side.

Access to the auxiliary power input is from a side panel mounted coaxial socket, using one of the standard input jacks found on imported charging equipment. The user has the option of fitting either eight non-rechargeable 1.5V cells, or 10 NiCad rechargeable batteries.

As most operators would use the rig on NiCad power, there's no way of bypassing the charging facility. In other words, when external power is connected, whatever batteries are fitted, will be in parallel with the incoming supply at all times. This means, that ordinary non-rechargeable cells should be removed when an external power source, such as a CB main 13.8V d.c. unit, or car battery, is used to avoid possible damage by explosion.

#### **Specifications**

#### **Transmitter**

4W (high) 0.4W (low) Power output

Modulation type F3E (f.m.) Deviation +1.5kHz

Spurious emissions All harmonic and spurious supression greater than MPT

1320 requirements

Receiver

Type Dual conversion superhet with r.f. stage and 455kHz ceramic filter

Frequency control Crystal-controlled p.l.l. synthesiser providing 40 channels

Sensitivity 1µV for 10dB S/N Selectivity 60dB down at ±10kHz

Squelch range

First i.f. 10.695MHz, 2nd i.f. 455kHz. Intermediate frequency

Image rejection

Audio output 500mW maximum at 8Ω load Current drain 120mA standby (no signal) (maximum) 1.2A (high) 500mA receive

External antenna 50Ω nominal (phono socket)

Power source Nominal 12V

General

Microphone Built-in electret condenser type

Speaker 57mm moving coil type

Meter Bar type, I.e.d. (S-meter on receive, relative power indication

on transmit)

**Batteries** 8 AA/UM3 1.5V cells or 10 NiCad rechargeable cells.

#### Easy To Use

Like Donna, I found the handheld easy to use. I soon found the external antenna socket to be handy and when I used the Jesan CB-950 with a mag-mount antenna on my car roof, nobody I worked could tell it was only a small rig!

My only real 'niggle' involved the battery compartment. I found that the supplied dummy batteries (made from angled metal) didn't make good electrical contact. Strangely enough, this was due to the hard plating on the surface of the metal! I had to work on the metal with a mild abrasive quite a bit, before contact was reliably made.

Despite the dummy battery problem, I don't think it will be much of a problem in practice because most operators will opt for NiCad batteries. I would anyway!

#### Summary

So, what do we think of the Jesan CB-950? Donna liked it, and despite its large size she found it very easy to use. I found it to be very simple to use, and it coped very well with strong interfering adjacent channel signals, suffering very little from the form of interference commonly known as 'bleed over'

I've discussed the results with Donna and in our opinion we think that this transceiver will prove very popular as an introductory rig. It will also suit anyone needing a sturdy, good-value-for-money stand-by transceiver for the car or emergency use;

Our thanks go to Mike Devereux at Nevada Communications at 189 London Road, North End, Portsmouth, Hampshire PO2 9AE, tel: (0705) 662145 for the loan of the transceiver, which is available from them at £79.95.



WE ARE PLEASED TO OFFER THESE FULL FEATURED HAND HELDS (AS REVIEWED IN THIS MONTHS PW). APPROVED TO FULL UK SPECIFICATIONS

#### **JESAN CB 950**

Suitable for short to medium range from one to ten miles according to local terrain.

Transmits 4 Watts output or 0.4 Watts (for extended battery life).

40 channel coverage on UK spec, frequencies.

Suitable for a wide variety of uses, business, pleasure, emergency, etc.

Sensitive receiver with ceramic filters for strong signal handling.

CB 950 TELESCOPIC ANTENNA £79.95 **CB 950 RUBBER DUCK ANT** £79.95

(Add £3.75 carriage).

State antenna required when ordering, Send in £2.00 for our full catalogue of 27MHz and amateur radio equipment.



### NEVADA COMMUNICATIONS


189 LONDON ROAD, PORTSMOUTH PO2 9AE.

ORDER HOTLINE: 0705 662145 FAX: 0705 690626

#### Construction

## The PW Challenger A Simple 3.5MHz CW Transmitter

Steve Ortmayer G4RAW describes this simple c.w. transmitter as an ideal Novice project. As it's so easy the circuit also offers a challenge to more experienced, but reluctant homebrewers. So, find that soldering iron and get busy!



When I was 11 years old I wanted to build a transistor amplifier for my crystal set. As the circuit looked complicated, I hit on the idea of drawing out the circuit and sticking the paper on a board.

I then pushed drawing-pins into the wood, at various points on the circuit diagram. It was then a comparatively simple job to solder the components to the board, using the pins as terminals. To my delight the circuit worked!

#### **Novice Training**

When the Novice training schemes started, I was interested to see the drawing-pin and baseboard method used as part of the training in the official manual. Many people will have used this technique over the years, and it still forms a useful part in training.

The Novice Instructors Manual gives details of two

'test sets' which the students have to make as part of their tuition. The test sets are made on boards, using the very same method that I'm suggesting.

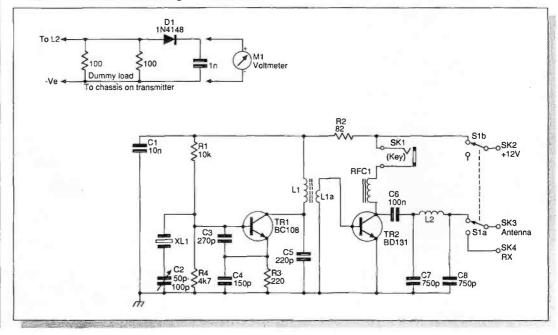
So, I thought that as Novice trainees would be familiar with this very simple technique, they'd like to have a go at building a simple transmitter using the pin-board method. It may also offer a delightfully lazy challenge to all you reluctant home-brewers!

Once you've built this project, you may even be more energetic and make it up permanently on a p.c.b., and perhaps build a box for it! There's also a Challenger receiver, built in the same way to follow in a future article

#### **Crystal Oscillator**

The circuit, shown in the lower part of Fig. 1, is based on a simple crystal oscillator and power amplifier

Fig. 1: Circuit of the ultra-simple 3.5MHz transmitter (below) and a suitable dummy load/r.f. voltage probe (left).



(p.a.) using two transistors. Similar circuits have appeared in *Sprat*, the G-QRP Club journal, which incidentally, I recommend as another 'good read'.

The PW Challenger circuit and other, similar versions, seem to be off-shoots and developments of the 'Universal QRP Transmitter' by Wes Hayward W7OI and Doug DeMaw W1FB. This design was first described in their well-known book Solid State Design For The Radio Amateur, published by the ARRL.

#### **Challenger Construction**

To start the Challenger construction, you should first draw out the circuit to fit the wooden base. The base material must be soft enough to allow the drawing-pins to be pushed in.

Wooden floorboard off-cuts are ideal for the baseboard. Only people with cast iron thumbs, and a surplus of drawing-pins should try using chipboard!

Next job is to stick the drawn circuit onto the board. After this, the (good quality brass) drawing-pins are pushed into the baseboard at the locations shown in the diagram, Fig. 3.

As the drawing-pins have a relatively large surface area, they need quite a bit of heat when it comes to soldering. The best way round this, is to thoroughly 'tin' all the pins before starting the actual wiring-up.

By previously 'tinning' the drawing-pins, when you come to solder the various connections, you'll only need to melt a small area of the solder. This method has a double advantage because the joint is easier to make, and the pins won't take as long to cool down, reducing the chances of 'dry joints'.

#### **Two Inductors**

The two inductors in the circuit are wound on toroids. If you haven't wound a toroid before, don't worry, it's not a difficult process!

When you're winding this form of coil, you only have to remember that every time the wire passes through the central hole in the toroid, you've completed another turn. It's as simple as that.

#### Wiring Up

Wiring up can be done by using either ordinary tinned (non-insulated 22s.w.g copper wire, or the ordinary type pvc insulated single-core wire. I suggest that it's a good idea to make the 'earth' or 'chassis' line from plain tinned wire.

Very often with the drawing-pin method, the actual component leads can be soldered directly to the drawing-pins. You save wire and time this way, and it's easier for the inexperienced constructor to follow the circuitry.

To help inexperienced constructors, the outlines and connections of the two transistors are shown in Fig 2. The outline, and the circuit symbol for the diodes used in the circuit are also shown.

The front and rear panels, which can be of wood, metal or plastics, is mounted on the baseboard by using woodscrews. Another, extremely simple way of making front and rear panels is to use p.c.b. material.

Off-cuts from p.c.b. material have the advantage of being easy to cut, and of course you can make solder connections. It's also very simple to make larger holes in this type of board, to mount tuning, volume and switching controls.

#### **Simple Switching**

The transmit-receive switching is very simple, and it's based on a double-pole change-over switch

How Difficult? Beginner
How Much? Approxim

Approximately £10 (depending on material to hand)

#### **Shopping List**

#### Resistors 0.25W 5% Carbon Film

82Ω 1	R2
220Ω 1	R3
4.7kΩ 1	R4
10kΩ 1	R1

#### Capacitors polyester or disc ceramic

150pF 1	C4
220pF 1	C5
270pF	C3
750pF 2	C7, 8 (see note*)
10nF 1	Cl
100nF 1	C6

\*Note: C7 and 8 must be silver mica or polystyrene, preferably silver mica. As 750pF is an odd value, 680pF and 68pF in parallel will do the job.

Capacitors (variable)

50/100pF	C2	(see text)

#### Semiconductors

1N4148 1	D1
BC108 1	TR1
BD131 1	TR2

#### Inductors

L1	38 turns of 26s.w.g. on a T-50-2 toroid
Lla	5 turns of 26s.w.g. wound over L1
L2	22 turns 22s.w.g. on a T-50-2 toroid
DEC1	(madia francomou abalta) 6 suma af 20 mm

(radio frequency choke) 6 turns of 30s.w.g. wound on a

ferrite bead

#### Miscellaneous

Double-pole change-over switch, suitable crystal (XL1) see separate address list, wooden baseboard size to suit (150 x 80 x 20mm suggested), front and rear aluminium panels to suit, phono type sockets for 12V d.c. supply, transmit antenna output and receiver antenna output, 6.3mm jack socket for Morse key, brass drawing-pins,  $50\Omega$  miniature coaxial cable (miniature microphone cable is a good substitute), plastics jack socket for Morse key. (A metal type is unsuitable for mounting on the aluminium front panel because there is 12V on both sides of the socket).

Toroids available from: Ferromagnetics, PO Box 577, Mold, North Wales CH7 1AH.

Crystals in Novice band (3.565-3.585MHz) available from Electrovalue, PO Box 99, Corby, Northamptonshire, NN17 9RS @ 50p (3.579MHz) and (3.575MHz) from Cricklewood Electronics, 40 Cricklewood Broadway, London NW2 3ET for 99p.

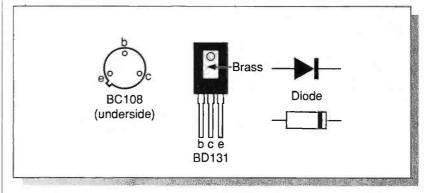



Fig. 2: Semiconductor outlines, and diode symbol showing cathode identifier band.



(d.p.c.o.). The switching wiring diagram is shown on the right-hand side of the main circuit in Fig. 1.

Don't forget to check the action of your d.p.c.o. switch, to make sure you have got it right. I suggest that you arrange the transmit/receive switch to be in the transmit position when the toggle is down.

I give you this advice because many toggle switches work in the opposite direction (see 'Getting Started The Practical Way', page 42 October issue, Editor) to their operating levers. It's best to check, so that you don't run into problems.

#### **Start Testing**

Don't forget to check for short circuits, wrong connections and other mistakes. Once you have completed the wiring and checks, you can start the testing stage of the project.

When you're testing the transmitter, a dummy load

Looking at the transmitter from the rear, showing the antenna, Morse key, receiver and 12V power 'phono' type plug sockets.

should be connected to the transmitter output. A suitable dummy load and r.f. voltage probe can be made up from two  $100\Omega$  1W resistors in parallel. A suitable circuit is shown in Fig. 1., above the main circuit diagram.

Connect up a suitable 12V power supply (I used a CB radio power unit) and check for r.f. output using the dummy load.

The output power depends on the transistors and the supply voltage. I tried 12V which provided 1.75W, and a 13.8V CB supply which gave 2W. A 15V supply resulted in an output of 2.5W. As the Novice licence permits 3W into the antenna or 5W input, there should be no problem regarding power levels with this little rig.

Once you have proved you have r.f. output, listen to your receiver when you are transmitting. You will notice that varying C1, the vxo (variable crystal oscillator) frequency will change slightly, but not by very much on this band.

The value is not critical, and any value between 50 and 100pF will provide a slight frequency shift. Despite this, it's still useful to be able to move frequency, even if it's only by 1.5kHz!

#### On The Air

Using the Challenger on the air is as equally simple as the constructional method. Placing the transmit-receive switch in the transmitting position provides a 12V supply to the crystal oscillator. You can then 'net' the receiver to the transmitter frequency by listening for the signal.

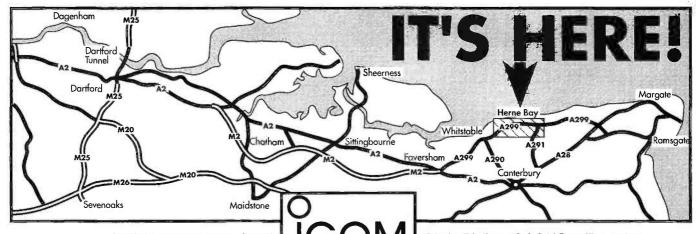
Don't forget to switch the receiver beat frequency oscillator on, or to select the c.w. position on the receiver. You can soon identify your signal by its strength and the fact it goes off when you put the switch back to receive.

Various antennas can be used, but if you use antennas other than a 3.5MHz dipole, you'll need a suitable tuner. I use a wire approximately 20m long in conjunction with a 20m long counterpoise, which provides an approximate  $50\Omega$  match.

My first QSO with the Challenger transmitter brought a 559 report from Carlisle and a comment "TX sounds fine" from the other station. It gave me quite a thrill, achieving so much from so little. So, I can only suggest that you get those drawing-pins stuck in, find that soldering iron and join the fun!

PW

Fig. 3: The completed transmitter showing the point-to-point wiring made possible by the use of the drawing-pin and baseboard method.



Just in case you had forgotten where we are, we thought this map might help. Icom's Retail Shop is easily accessible by road or rail and has been serving Amateurs in the south-east for many years.

Apart from the excellent range of ICOM equipment you will be able to compare it with Kenwood, Yaesu and other top brands. A full range of antennae and accessories are also stocked.

Chris Ridley G8GKC will make you welcome and help you choose from new and second-hand gear. Part exchange is also available,

To make your purchase as pleasant as possible we offer free carriage using the Post Office or Interlink and a one year warranty on new equipment, backed by ICOM's excellent servicing facilities. Credit card orders will be dispatched the same day if possible.

Opening Hours: 09:00 - 17:00 Tuesdays through to Saturdays inclusive

### **Icom Retail**

Unit 8 Herne Bay West Industrial Estate Sea Street Herne Bay Kent CT6 8LD Tel: 0227 741741 Fax: 0227 360155



D A T O NICS LIMITED


Clayton Wood Close West Park Leeds LS16 6QE Tel: 0532 744822

For products you can rely upon to give amazing results

For information on **Active Antennas, RF Amplifiers, Converters, Audio Filters,** the **Morse Tutor** and **Speech Processors** send or telephone for a free catalogue and selective data sheets as required.

All our products are designed and made in Britain.

Orders can be despatched within 48 hours subject to availability.



## **QRP Contest 1991 Results**

Despite the worst weather ever experienced for the Practical Wireless QRP contest, 51 groups and 41 individuals braving the storms entered the ninth annual event in June this year. The bad weather kept many groups from operating on the popular mountaintop sites. This has given the results table an unusual look. It had become normal for stations on the Welsh mountains to be amongst the top positions. This year there were only two GWs in the top 20.

The Winners Cup goes, again, to the Mansfield Contest Group GOMCG/P, operating from Harboro Rocks in Derbyshire.

The leading Scottish station, the Civil Aviation Authority Radio Society GM4CAA/P, receive the Tennamast Trophy for the fourth time

From 1984 to 1987, a group known as the Bug Bashers won the contest from a variety of Welsh mountains, and achieved the number one position last year. This year, unable to persuade the others to assist him Chris Easton G8TFI/P, entered as a single ('Solo Bug Basher') operator. He gained, not only the leading single operator position, but also second place overall. This was equalled only once before by a single operator, G0CDA/P in 1988.

The summary of the positions of all 92 entrants was published in last month's *PW*. The list will also be distributed via the packet radio network shortly after this issue is published. Look on your local BBS for a bulletin from G4HLX.

Congratulations to all certificate winners, which includes the leading station in each locator square.

### **Wet And Windy**

There's no doubt, that for those

Neill Taylor G4HLX brings you the views and full results of this year's PW QRP Contest.



Operators from G4BPJ/P standing L-R, David G0AIX, Clive G1CHM. Sitting L-R, Helen G7IWL, Brian G4BPJ. Not forgetting the photographer, Gerald G0JFS.

attempting to go portable for the contest, the wet and windy weather posed formidable problems. The result of the very wet period leading up to the contest, made GW1HGV comment, "The previous week's heavy rain made our normal site inaccessible even with four-wheel drive vehicles".

Getting onto site was a problem for many other groups too, G6D0D/P mentions including a tractor in their contest kit next year. They said, "We didn't get on top of the hill until ten minutes after the contest had started, due to the slippery access track". At G2T0/P, "Mud on the field was four inches deep"!

### Miserable Job

Having reached the site, the second problem was erecting the antenna mast. From GOMCG/P, "The rain made setting up a miserable

job, especially in view of the fact that we usually get some sunbathing in on this contest!" Many groups set up the station the evening before the contest. A single operator GI0EJN/P, who backpacked to the summit of Slieve Binnian in deteriorating weather, commented, "By 11pm the wind was fairly howling and the rain really heavy".

Pity those leaving the tent to manually rotate the antenna, like GOMWV/P, "Rain, thunder and lightning didn't help and were a great discouragement to standing outside turning the antenna by hand. So it didn't get turned very often". Entering as a single operator for the first time, G7EKH/P, found that "In the occasional gaps between heavy showers I was able to take the radio to the bottom of the mast, making it easier to rotate the antenna". A few came off lightly, like this, GX4AAX/P

had "Just a few spots of rain".

The major problem presented by the weather was a serious operational one, reported by GW60RE/P, "Things started to go wrong early on when we were plagued by 'rain static' that lasted for some hours and this caused a constant S5-S9 signal, masking all but the strongest stations". "The last straw", at G6ESJ/P, "when the static level on the receiver rose steadily from S5 to S9, wiping out all chance of contact other than a 40 over 9 signal". Even the winners, GOMCG/P suffered from this effect for some of the time.

### **Dodgy Lightning**

Lightning, such as at G3UAX/P, "The last few hours were very dodgy with heavy lightning. Twice we had to abandon the station and retire to the car". From G6ESJ/P "Due to ever increasing risk of lightning strike we were forced to shut down the station for an hour".

Having erected a tent on a hill-top, it can become rather popular in such conditions, "Great fun, together with all the hill walkers who took refuge in our tent during the worst of the weather" said G6DOD/P.

Most groups seem to have kept their spirits up, despite the conditions. Nevertheless, there were disappointments, as summed up by G6ESJ/P. "We had a higher mast, a better receive capability radio, a speech processor for more 'punch', a digitised CQ and, a better site - all this thrown, almost literally, to the winds by good old Mother Nature".

### **Conditions**

The general view seems to be that propagation conditions matched the weather, and coupled with lower than usual activity, partly again due to the weather, many operators found it quite hard going to keep up a stream of contacts.

For example G2HR remarked "Conditions this year, seemed particularly poor. Some squares (e.g. 1070, 71, 72, 73) seemed unreachable by our, 1091, station. No signals from EI, GI or GM, and those stations worked in distant squares, seemed to be fading

Certificate Winners	Strict	<b>指满地名</b> 美国特雷
Group/Operator		Callsign
Mansfield Contest Group		GOMCG/P
Chris Easton (solo Bug Basher)		GBTFI/P
Rugby Amateur Transmitting Soc.		G7APD/P
Doug Mellor		G0GXT/P
Chris Partington		GOCLP/P
Hugh Penny		GW1IKN/P
Civil Aviation Authority RS		GM4CAA/P
Michael Quinn		EI3GF/P
Steve Maipass & others		GOOGS
	Group/Operator  Mansfield Contest Group Chris Easton (solo Bug Basher)  Rugby Amateur Transmitting Soc. Doug Mellor  Chris Partington Hugh Penny Civil Aviation Authority RS Michael Quinn	Group/Operator  Mansfield Contest Group Chris Easton (solo Bug Basher)  Rugby Amateur Transmitting Soc. Doug Mellor  Chris Partington Hugh Penny Civil Aviation Authority RS Michael Quinn

		Le	ading m	ulti-oper	rator sta	itions			
Pos	Name	Cell	score	QS0	Squ	Loc	Ant	asi	TX/RX
1	Mansfield Contest Group	GOMCG/P	11808	328	36	1093EC	4x14P +2x17Y	380	IC251E
3	Rugby A.T.S.	G7APD/P	7350	245	30	1093AD	4x17Y	460	FT225RD
4	R. Thornley & S.Mayer	G1NUS/P	6832	244	28	1093AB	2x9Y	405	FT290R
5	Roger Stansfield & Colin Potter	G3UAX/P	4888	188	26	ID91GI	2x17Y	300	IC271E
7	Martyn Wright & Nell Underwood	G4RLF/P	4008	167	24	1080WX	60	275	IC211E
8	Didham Radio Club CG	G10RC/P	3860	193	20	1093BJ	BJ4x9Y	35	FT290R
11	Stroud District ARS	G4SRS/P	2560	128	20	IO81WS	16Y	265	FT221R
12	South Essex ARS	G4RSE/P	2400	120	20	J001EN	19Y	55	IC271E
14	Mark Wheeler & others	G6DOD/P	2346	138	17	1091DI	7	7	FTF221R
16	Civil Aviation Authority RS	GM4CAA/P	2310	105	22	1085D1	17Y	725	FT290R

badly". There was a general lack of activity on the continent, noticed even at G6HH/P on the south coast at Hastings: "The continentals all seemed to have gone out for the day with not one foreign station in spite of our calls in that direction".

One reason for lack of activity was the very good conditions on 50MHz. attracting many operators, particularly on the continent. Confirmed by PE1EWR, "Unfortunately we had to deal with a major opening on 50MHz which took away much (at least my) attention". Like others, G0FUW/P, remarked "A pity the 'lift' didn't get up to 144MHz - that would have livened things up!" In fact there were some rumours of Sporadic-F openings to OH and I, but no one in the contest has such a contact in their log, although several operators report just-missed contacts with F stations which had Es-like properties. At GW60RE/P, "Called by a very strong French station, FC???/P. We exchanged details but before we could confirm his callsign he disappeared. He gave us RS 59 from J010IA - might have been an Es contact"

Poor propagation and fading signals required determination to exchange all the necessary information. GM1FML/P says "I must congratulate the YL on G0GRI/P for her competence and patience as we exchanged information almost letter-by-letter. A lot of inexperienced stations would not have persevered." He went on to tell of another station who gave up as soon as callsigns could not be exchanged in one go.

Contestants, such as GOOVA/P, noticed the poor propagation, "I think that this was my lowest entry since first entering this contest in 1985". Newcomers continue to be surprised by the level of activity, G7HME said "The band really came alive! I have never heard so much activity in the s.s.b. section before, and there were plenty of people happy to reply to my 'CQ Contest' calls."

### Stimulating

Other groups trying out contest operating for the first time found it a positive experience. For example, GOLAR/P said "If one word had to be

used to describe the event and its outcome, it would have to be stimulating". At GW2F0F/P too, the remark was, "It is the first time this club has ever entered a contest. All of the members operating the station, and those who visited us perched on top of a hill enjoyed it thoroughly".

"As always, a good-natured friendly contest. The XYL says it's a conspiracy putting the contest on Father's Day, though", was how GOFUW/P found the event. OK Steve, but what would she say if we put it on Mother's Day?

Power supplies for portable operation often pose problems, and not just for running the transceiver. A dismay at GW7HMV/P, "On arrival (on the summit of Halkyn mountain) we decided to make a nice hot cup of tea. The kettle took just under one hour to boil!" A novel approach tested by GM1FML/P, "We tried out a solar panel recharger on the hill and got more than 500mA for a large proportion of the day - considering economising on dryfit batteries next time".

"All did not go to plan", said G7APD/P, "the accident happened whilst hoisting up four 9-element Tonnas on a 12m mast, 40 minutes before the contest started. A guy rope fouled on a nearby fence. It all seemed to happen in painful slow motion. Lessons have been learnt. Fortunately four 17-elements on a 18m mast had been erected the evening before".

Operators at GOLAR/P-were spending the night before the contest on their site when, to their surprise, "At 4.15am about 40 schoolgirls wandered through the site in single file, as if it were the most common occurrence in the world". At G7EKH/P though, "The only disturbance was a sheep which kept trying to eat my guy ropes". (Try whispering 'Mint sauce' in its ear Ed.)

### Next Year

As ever, most entrants in this years contest are eagerly looking forward to next year. It takes more than awful weather and flat propagation conditions to put off the keen *P W* contester! As GI40WA/P said, "Weather: terrible, stuck in a cloud for hours. Conditions: terrible,

Square	Name of group or operator(s)	Callsign	Contestants in square
062	Michael Quinn	EI3GF/P	1
1063	John O'Sullivan	E/6ARB/P	1
1064	Gerrard Elliot	GI40WA/P	
1070	Bideford Bay ARC	GOUKD/P	2
1071	Pembroke & District ARC	GW20P/P	1
1073	John Hulse & Robin Trangmar	GW80RE/P	
1074	Fred Sweeney	GIDEJNIP	2
1076	Adden Beale & Stephen-Hill	GM1FML/P	
1080	Mattyn Wright & Neil Underwood	G4RLF/P	7
1081	Hugh Pahny	GWIKNIP	7
082	Chris Easton	G8TFI/P	3
083	North Wates Wafflers	GW0NWR/P	-12
1084	Stave Hartley	GOFUW/P	3
1085	Civil Aviation Authority RS	GM4CAA/P	3
1086	Menstrie Morse Group	GM/RZB/P	2
1090	Peter Thompsoh	G8DDY/P	2.
1091	Roger Stansfield & Colin Rotter	G3UAX/P	10
1092	Gharnwood AR Contest Club	GOOCE/P	10
1093	Mansfield Contest Group	GOMCG/P	10
1094	Great Lymley AR&ES	G1UDP/P	-3
1095	Northumbrien ARC	GX4AAX/P	BURE L
J000	Hastings Electronics & AC	G6HH/P	1
1003	South Essen ARS	G4RSE/P	4
1002	High Wych Contest Group	G1SAS/P	2
UDTI	Frenk Leanen	PEJEWR	1
JB22	Gerard Nieboer	PASEKK	Service Property

9 61		0.00
Pos	Group or operator(s)	Callsign
6	Doug Melior	G0GXT/P
7	Martyn Wright & Neil Underwood	G4RLF/P
9	Chris Partington	GOCLP/P
0	Hugh Penny	GW1IKN/P
1	Stroud District ARS	G4SRS/P
12	South Essex ARS	G4RSE/P
13	I.L. Carter	GOGRI/P
14	Adrian Jordan	G0HAS/P
16	Civil Aviation Authority RS	GM4CAA/P
17	High Wych Contest Group	G1SAS/P



a real slog. But I still enjoyed the contest and hope to do it again next year!"

There is one common theme amongst the usual plea for another similar event next summer, as GOMCG/P put it, "next year please organise better weather". Well we

Members from Sutton & Cheam RS, during the contest.

can't do more than our usual policy of a weekend close to midsummer day, which is simple next year as the solstice falls on a Sunday, so we provisionally set the date of the next QRP Contest as 21st June 1992 (but weatherman Jim Bacon G3YLA's working on it).

And the 1992 contest should be a rather special one. G4ARI/P, a real veteran of the PWQRP contest, has noticed this, so let's give him the final word: "I have followed the contest since its inception, and am disappointed to see the number of stations taking part dropping each year." (Actually Tim, the lowest year was 1989). "It's an ideal contest for all types of station from the hardened contester to the recently licenced. If my calculations are right, next year's PW144 MHz QRP Contest will be the 10th.

Leading single operator stations Pos Name Call score 050 Squ Loc Ant asl, m TX/RX G8TFI/P 8769 237 37 1082LB 4x9Y IC202 Chris Easton One Bug Basher Contester Doug Mellor Chris Partington GOGXT/P 179 1093AF 13Y 4475 500 GOCLP/P GW1IKN/P 3322 3173 151 1093AF 1081JO TS700G 22 20 17 17 16 8Y 8Y 365 480 240 270 280 850 455 535 Hugh Penny 167 FT290R 139 138 109 77 2363 2346 1091FN 1091CL 13Y 13Y 13 14 23 26 31 34 GOGRI/P GOHAS/P TR751E Adrian Jordan Tony Crake -Old G1GVACG FT290R 1091G1 1084IN 1084WR 1063VF 1744 1540 GOOVAP TR751E G0FUW/P Steve Hartley 20 17 20 FT290R TR9130 F7290R Dr. Jazz John D'Sullivan G1JGE/P EI6ARB/P 1224

G4HLX says:
"What could be more befitting such an anniversary than a record turn-out for 1992".

## A Christmas Present . .

Subscribe now to **D-i-Y Radio** and we will send:

- ◆ The latest fun-packed edition
- ◆ A "Can't wait for my Novice Licence" badge
- A plastic wallet so you can keep your issues of D-i-Y Radio safe
- An RSGB Map of Western Europe (900mm wide and 1200mm high)
- Money-off vouchers
- D-i-Y Club card
- ◆ An RSGB pen

### For a Whole Year . .

We will also send a further five editions of D-i-Y Radio at two-month intervals during 1992.

### Maybe For a Lifetime

Wouldn't it be wonderful to pass on the pleasure which amateur radio has given you. D-i-Y Radio encourages a long term interest in radio and electronics and may even help towards a worthwhile

Each 16-page full colour edition of D-i-Y Radio for beginners of all ages - includes:

- Complete construction projects
- A colourful wall poster
- Special offers
- Prize competitions
- ◆ An equipment/kit review
- Special features, letters, puzzles, etc.

## **UK** subscription

(Overseas prices on application) (RSGB members see RadCom for members' offer)

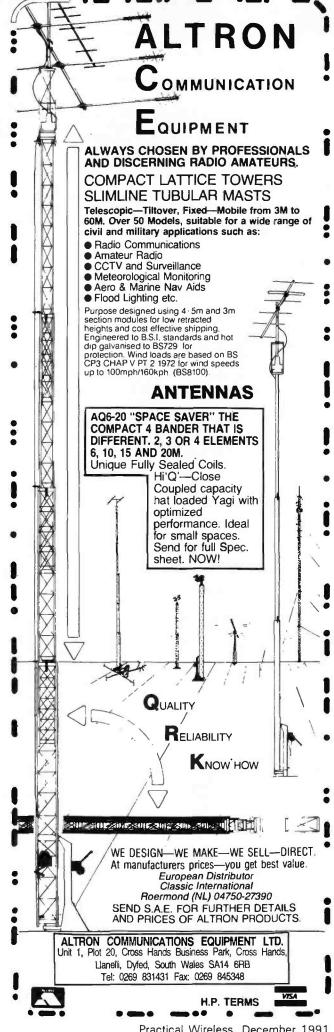
Subscribe before 6 December and we will send a D-i-Y Subscriber's Pack marked with your personal message and "not to be opened till Christmas".


A Present to: BLOCK CAPITALS PLEASE Address:
Age:
(Please leave the rest blank if buying for yourself)
Your message (not more than ten words)
_
From:Address:
.,,,,,,,,,,,,,,,,,,,,,,,,,,,,,,,,,,,,,,

Please make your cheque payable to the RSGB, and send it to:



D-i-Y Radio, (Dept PW2), RSGB, Lambda House, Cranborne Road, Potters Bar, Herts. EN6 3JE





### The PW Beaver A Simple Transmitter-Receiver For 50MHz - Part 3

There aren't many components on the metering and filter p.c.b.s, but they are a little different from the others. The circuits are shown in Fig. 3.1. They differ in construction from the main boards as they employ surface-mount techniques.

It's not a difficult job, but you should carefully orientate the semiconductors using short lead-outs. Don't forget that you're working 'the other way way round' now!

The meter board, p.c.b. 4, Fig. 3.2, is actually mounted directly on the back of the meter itself. The p.c.b. is secured by using double-sided adhesive tape. The variable resistor R43 is used to set the relative power indication on the meter.

The filtering board, p.c.b. 3, also shown in Fig. 3.2, uses the same surface-mount approach as the metering board. The inductor, L12 is wound using 22s.w.g. enamelled wire, 5mm diameter. This board is then supported by 6mm pillars, on the antenna socket mounting bolts. Connection to the antenna socket is then via a short wire link.

### **Boxing The Beaver**

Mark and drill the box to suit your own requirements. The prototype I built was put into a home-made case, similar to the Maplin Electronics 231 box.

I fashioned a dial from aluminium which was then mounted on the front of a Jackson slow-motion, using the drive's flange. The drive itself is mounted on the case front panel, I then used stand-off pillars to correctly place a mounting plate in position for the receiver's variable resistor tuning control.

### **Connecting Up**

Wire up both boards using insulated wire for the d.c. and audio volume control. Miniature coaxial cable should be used for the r.f. connections to the receiver input and the filter boards.

The d.c. power supply input is made by a 2.3mm jack socket, with the polarity protection diode being wired directly from the fuse holder to the case. Connection to the loudspeaker (if you use an external speaker) is by a 3.5mm jack socket mounted on the rear panel. The microphone can be wired directly to the p.c.b. or via a socket.

After the usual checks, and after making a meter check for shorts, connect up the power supply. If the current exceeds 200mA on receive or 400mA on transmit, switch off and look for the reason why!

### **Transmit Testing**

To start the transmit testing, you should set all variable capacitors to half-mesh. The cores of L7 and L8 should be adjusted so that they are flush with the tops of their respective formers. The core of T4, the modulation transformer, has little effect and can be left flush with the top of the ferrite.

Next, operate the 'Net' button, and with a diode probe, adjust L7 for maximum reading on the gate of TR4. Connect a power meter to the antenna socket and operate the p.t.t. switch on the microphone. Now adjust L8, C54, C55 and C69 (C69 is on the filtering board) for maximum reading on the power meter.

Now, it's time to work a friend on air, or use a

This month Mike Rowe G8JVE rounds off the basic Beaver transmitter-receiver with the description of the final power, Smeter and filter boards. Mike also suggests some further ideas for the project.

Fig. 3.1: Circuits of the filtering p.c.b. (left) and the Smetering and power output indication circuit (right).

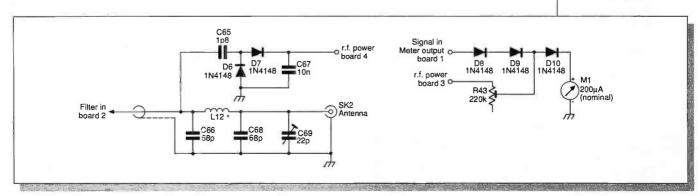
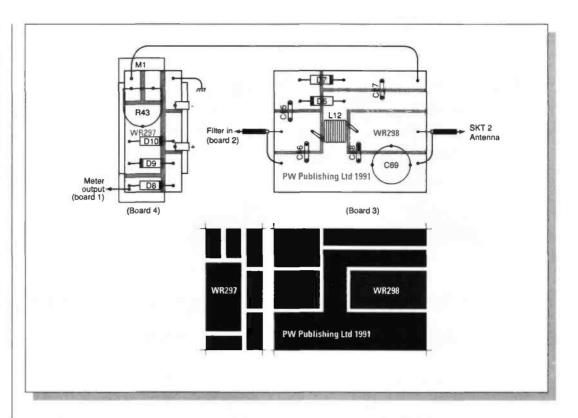


Fig.3.2: Surfacemount type p.c.b.
overlay details for
the metering board 4
(left) with the p.c.b.
design (WR297). The
surface-mount
design and overlay
for the filtering
board (board 3) is
shown above the
associated p.c.b.
design (WR298).



monitor receiver, to set the modulation. Increase the modulation level slowly, by adjusting R39 and slight adjustment of C54 to obtain the best modulation quality.

Finally, the power meter reading level on the front panel has to be set. This is done by adjusting R43 on the meter board, p.c.b. 4, so as to provide a two-thirds deflection reading on the scale.

## That's it, you're already to go....see you on six!

Acknowledgements: I'm very grateful for the help provided by the Rev. George Dobbs G3RJV for help and ideas on the modulator. Thank you also to STS Communications for the loan of test equipment.

How Much? How Difficult™	£5 + p.c.b.s Intermediate	
Shopping List		
Resistor (rotary) minis	ture preset p.c.b.	mounting R43
Capacitors Disc ceramic		
1.8pF		C65
68pF	2	C66, 68
10nF	5.1 The state of t	C67
Variable Miniature foil trimmer		
22pF	1	C69
Semiconductors		
1N4148	5	D6,7,8,9,10
Miscellaneous		
(Components not described coaxial socket, miniate fixing tape.		

### **Shopping For The 2N3553**

Sources for the 2N3553 transistor are: J. Birkett

25 The Strait Lincoln LN2 1JF Tel: (0522) 520767.

Raedeck Electronics Bannerly Road Garretts Green Birmingham Tel: 021-784 8655.

Mainline Electronics PO Box 235 Leicester LE2 9SH Tel: (0533) 777648.

### **PW Beaver Modifications And Up-dates**

There are a few modifications that can be made to improve the linearity of the PW Beaver transmitter. The system as presented, has a rising audio frequency response, chosen for communications clarity.

Due to the spread of capacitor tolerances, some units may exhibit a slight 'ringing' tone on the transmit audio. This is due to the inductance of T4 and the capacitors C50 and C51.

The latter two components may be reduced to about 1000pF each without undue changes to the circuit action. This value is the recommended minimum which you should use. To increase the low frequency audio, the value of C63 may be increased to a maximum of  $470\mu F$ .

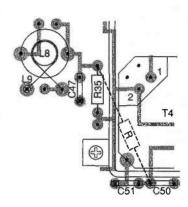
Also due to component value tolerances, some units may not be very linear on loud sounds, producing a rather 'woolly' transmit quality. This may be due to inadequate drive from the m.o.s.f.e.t. TR5, on speech peaks.

Adding a resistor of about  $100-150\Omega$ , between pin 4 of T4 and the junction of R35/C47 should improve this problem. The two locations are shown in Fig. 3.3.

If you attempt this modification, the value of R32 should be changed to about  $22k\Omega$ . This is only to reduce the operating point, and the overall power dissipation of TR5.

To increase the r.f. drive to TR6 even further, you can change the value of R36 to  $1k\Omega$ , and R37 to  $100\Omega$ . This modification can cause some instability in the p.a. stage, and so a slightly different 'tune-up' procedure must be used. This new procedure is carried out after the unit is fully built up.

Fig. 3.3: Modification details on Beaver transmitter p.c.b, to improve modulation (see text above).



### **New Tune-up**

The new tune-up procedure is much easier if a second PW Beaver is available to listen to the signal produced. Should you be unable to get hold of a second unit, remove the 'signal in' connection of the receiver board, and wire the receiver permanently on, and then tune into your own transmitted audio.

If an audio signal generator is available, this makes the testing much easier. Begin by injecting an audio signal of no more than 100mV at 1kHz into the microphone input.

Reduce the modulation to zero with R39, then adjust C54 and C55 for a maximum r.f. output (500mW-1W). Increase the modulation until audible distortion may be heard in the received audio.

Readjust C54/55 to try to reduce this distortion, even if this reduces the r.f. output power. If all is well, the displayed r.f. power on M1 should increase by a half to one division of the meter (5-10%) on modulation peaks.

### **Second Oscillator**

The receiver tuneable second oscillator is not on the high side of the 2-4MHz first i.f. This fact was incorrectly stated in the first part of the project. The oscillator is actually on the low side.

When setting this oscillator, by measuring the frequency with a digital counter, try to get a range of 1.545MHz for a 50MHz received signal and 3.545MHz for a 52MHz signal. Of course, everything is pro rata in between (2.545MHz for 51MHz received).

### **Beaver Modulation**

As presented, the PW Beaver needs about 30mV(r.m.s.) audio signal for full (100%) modulation. Most dynamic microphones only provide this level at sound levels, of which most of us are not capable!

There would be little chance of overmodulating and causing 'splatter' with this combination. However, if you are using an amplified microphone, then care must be taken to limit the speech peaks to keep modulation below this level.

A suitable circuit for a 'Microphone Pre-Amp With AGC' was published in the August 1984 issue of PW. Reprints are available from the editorial offices.

We have s.s.b.
receive capability
under
construction,
which we hope to
bring out in a
future issue. We
also have a 25W
p.a. under way for
this or any other
low power
transmitter, again
to be presented in
a future issue.

### Theory

This month Ray Fautley G3ASG, having finished off the basic theory, turns his hand to show the use of maths in practical everyday situations.

## Mathematics For The RAE

Before I go on with the everyday uses of mathematics, I'll put you out of your misery by giving you the answers to the problems I left you with last month.

- (i)
- (ii) b (iii) d

The last question seemed a bit of a stinker, but it was essentially the same as calculating the resonant frequency of a tuned circuit. So, in having changed it around you could now find the inductance, or capacitance to resonate at a

## particular frequency. It really wasn't that bad, now was it?

We'll begin applying our maths to problems by first considering the (rather boring) UNITS in radio and electronics, as well as many others subjects.

They are known as SI UNITS (Systeme Internationale d'Unites) and are shown in Table 1. The SI units are BASIC UNITS and are those nearly always used in formulae found in radio text books. Examples encountered in everyday practical problems, however, are very rarely in BASIC UNITS but in larger (multiples) or smaller (sub-multiples) of the basic units. The most commonly used of these appear in Table 2.

As the formulae relating the various electrical units are usually given in BASIC UNITS, it is most important to ensure that practical values in examples are ALWAYS converted into basic units **BEFORE** commencing any calculation. Failure to do this could result in errors of several orders of magnitude in answers to problems.

What does 'Orders of magnitude' mean? One order of magnitude is either 10 times or one tenth of the unit. So an error of several orders of magnitude, could result in an error multiplying or dividing the correct answer by hundreds or thousands of times! Obviously a pitfall to be avoided!

Let's look at some examples of converting the practical values encountered in everyday problems into the basic units required when making calculations.

(i) A resistor is stated to have a resistance value of  $27k\Omega$ . What is its value in **BASIC UNITS?** 

Table 2 shows us that kΩ is the same as the BASIC UNIT x  $10^3$ . So expressing  $27 K\Omega$  in BASIC UNITS is  $27 \times 10^3 \Omega$ , or another way, it is  $27 000 \Omega$ .

Another example:

(ii) A voltage is given as 2μV.

What is its value in BASIC UNITS?

From Table 2,  $\mu V$  this is the same as the BASIC UNIT x 0-6

So  $2\mu V$  in BASIC UNITS is the 2 x  $10^{-6}V$ , or two millionths of a Volt.

(iii) A frequency is given as 14.2MHz.

What is its value as expressed in BASIC UNITS? **Table 2** shows us that MHz is the same as BASIC UNIT of Herz (Hz), multiplied by  $10^6$ . So 14.2MHz in BASIC UNITS is  $14.2 \times 10^6$ Hz, or 14.200.00Hz.

(iv) A capacitance value is stated as 50pF. Express its value in BASIC UNITS. From Table 2, pF is the same as the BASIC UNIT x  $10^{-12}$ . The value of 50pF in BASIC UNITS, is  $50 \times 10^{-12}$ F, or 50 million-millionths of a Farad.

	Committee was been been been been been been been bee	
Symbol	Unit	Symbol
E	Volt	E
V	Volt	V
Q	Coulomb	C
1	Ampere	Α
R	Ohm	Ω
Р	Watt	W
F (or f)	Hertz	Hz
С	Farad	F
L	Henry	Н
t	Second	s
	E V Q I R	E Volt V Volt Q Coulomb  I Ampere R Ohm P Watt F (or f) Hertz C Farad L Henry

Table 1: Basic Units used in electrical calculations.

Table 2: Basic units with sub-multiples and multiples, only the most common values have been shown.

ж10 <sup>-12</sup>	х10-9	x10 <sup>-6</sup>	х10 <sup>-3</sup>	Basic Unit	ж10 <sup>3</sup>	x10 <sup>6</sup>
	nanoAmp	microVolt μV microAmp	milliVolt mV milliAmp	Volt (V)	kiloVolt kV KiloAmp	MegaVolt MV MegAmp
	nA	μΑ	mA	Amp (A)	kA	MA
			milliOhm mΩ	Ohm (Ω)	kilOhm kΩ	MegOhm MΩ
picoWatt pW	nanoWatt nW	microWatt μW	milliWatt mW	Watt (W)	kiloWatt kW	MegaWatt MW
				Hertz (Hz)	kiloHertz kHz	MegaHertz MHz
picoFarad pF	nanoFarad nF	microFarad μF	milliFarad mF	Farad (F)	1	
		microHenry μΗ	milliHenry mH	Henry (H)		
	nanosecond ns	microsecond μs	millisecond ms	second (s)		

### Older Methods

Although not so commonly seen nowadays, small capacitance values were often expressed in µF. For example, 0.0005uF for the maximum value of a variable capacitor used for tuning. How do we express this value in BASIC UNITS?

Table 2 shows that µF is the same as the BASIC UNIT  $\times 10^{-6}$ . So we have  $0.0005 \times 10^{-6}$ , now 0.0005 is the same as  $5 \times 10^{-4}$ , and putting the bits together,  $5 \times 10^{-4} \times BASICUNIT \times 10^{-6}$  or  $5 \times 10^{-10}$ F (500picoFarads).

### Thinking Caps On

Did you find Basic units not very interesting? A bit boring? Perhaps, they are a most essential building block to be mastered before continuing, so try these problems out now. The correct answers will appear in the next part of the

Problems in the use of BASIC UNITS.

(i) A duration of time is given as 34ns (34 nanoseconds). The time period expressed in BASIC UNITS?

(a)  $34 \times 10^3$ s

(b)  $34 \times 10^{-9}$ s

(c) 34 x 10-6s

(d)  $34 \times 10^{-3}$ s

(ii) A power level is quoted as 1mW. In BASIC UNITS the power is?

(a)  $1 \times 10^3 W$ 

(b) 1 x 10<sup>-6</sup>W

(c) 1 x 10<sup>-9</sup>W

(d)  $1 \times 10^{-3} W$ 

(iii) A coil is said to have an inductance of 7.5μH. This in BASIC UNITS is?

(a)  $7.5 \times 10^{-6}$ H (c) 7.5H

(b)  $7.5 \times 10^3 H$ (d)  $7.5 \times 10^{-3}$ H

(iv) A resistor has a value of 2.2MΩ. In BASIC UNITS

(a)  $2.2 \times 10^{-3}\Omega$ 

(b)  $2.2 \times 10^6 \Omega$ 

(c)  $2.2 \times 10^{-6}\Omega$ 

(d)  $2.2 \times 10^3 \Omega$ 

(v) A current of 25nA in BASIC UNITS?

(a)  $25 \times 10^6 A$ 

(b)  $25 \times 10^3 A$ 

(c)  $25 \times 10^{-6} A$ 

(d)  $25 \times 10^{-9} A$ 

(vi) A frequency of 3kHz is the same in BASIC UNITS?

(a) 3 x 10-6Hz

(b)  $3^{\circ} \times 10^{3} Hz$ 

(c) 3Hz

(d) 3 x 10<sup>6</sup>Hz

(vii) A voltage of 1.5kV converted into BASIC UNITS?

(a) 1.5V

(b)  $1.5 \times 10^{-6} \text{V}$ 

(c)  $1.5 \times 10^3 \text{V}$ 

(d)  $1.5 \times 10^{-3} \text{V}$ 

(viii) A capacitor has a marked value of 220µF. In BASIC UNITS its value is?

(a)  $220 \times 10^{-6}$ F

(b) 220 x 10<sup>-9</sup>F

(c)  $220 \times 10^3 F$ 

(d) 220F

(ix) A current of 5A expressed in BASIC UNITS?

(a)  $5 \times 10^6 A$ 

(b) 5A

(c)  $5 \times 10^{-6} A$ 

(d)  $5 \times 10^{-3} A$ 

(x) A resistance of  $4.7k\Omega$  in BASIC UNITS?

(a)  $4.7k\Omega$ 

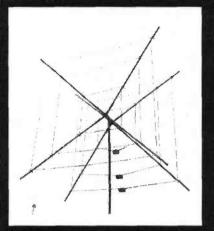
(b)  $4.7 \times 10^6 \Omega$ 

(c)  $4.7 \times 10^3 \Omega$ 

(d)  $4.7 \times 10^{-9} \Omega$ 

Fairly easy really, weren't they? If so, make up a few more for yourself. If not, go back to Table 2 again and reread the worked examples. Answers in the next part of the series.

## PW Special Offer



**Buy A Nelson** Electronics Three **Band VHF** Cubical-quad Antenna Kit For £145 inclusive of VAT and carriage, Saving You £35 off normal price of £180!

Have you always wanted to work on 50, 70 and 144MHz but didn't want a huge antenna farm? Well, the medium gain Nelson Electronics Three Band VHF Cubicalquad Antenna is just the job for you. With just one antenna you can explore the under-used bands on 50 and 70MHz and even work cross-band on 144MHz. This relatively small, rugged three band cubical-quad antenna takes up less space than a single beam for 144MHz.

You've seen the review in the November issue of PW, and here's your chance to join the activity on the less crowded allocations. Rob Mannion G3XFD and Tex Swann G1TEX think that the space-saving medium gain Nelson Cubical-quad antenna is an ideal way to start on v.h.f. So come on up and join the fun and save money!

### **HOW TO ORDER**

Complete both coupons in ink, giving your name and address clearly in block capitals. Coupon (2) will be used as the address label to despatch your antenna to you. Send the coupons with your cheque to: Practical Wireless, Cubical-quad (December), FREEPOST, Enefco House, The Quay, Poole, Dorset BH15 1PP. If you wish to pay by credit card (Access, Mastercard, Europard or Visa only), please fill in your card details and sign the coupon where indicated. Available to readers of PW in England, Scotland, Wales, N. Ireland, the Channel Islands, the Isle of Man and BFPD addresses. Orders are normally despatched within 28 days, but please allow time for carriage. The closing date for this offer is 11 December 1991.

To: PRACTICAL WIRELESS, Nelson Cubical-quad Offer (December). FREEPOST, Enefco House, The Quay, Poole, Dorset BH15 1PP.	(1)
Please send meCubical-quad/s @ £145.	
Name	********
Address	***************************************
	***********
Postcode	********
☐ I enclose cheque/PO (Payable to PW Publishing Ltd) £	******
□ Charge to my Access/Visa Card the amount of £	•••••
Card No.	
Valid from to	
SignatureTel:	
	(2)
Name	********
Address	***********
	******

If you do not wish to cut your copy of PW you must still send this flash with full details and remittance. PW Publishing Ltd., Poole, Dorset (Reg. No. 1980539 England)

> PW DEC 1991 **NELSON OFFER**

## Reflections

This month, Ron Ham remembers the help given to him from an 'Uncle Elmer' to start off in radio.

This time I have three points to chat about, firstly, the value of an 'Elmer' to guide the young toward there world of radio, secondly, special thanks to the readers mentioned, more about the hazards of lightning and thirdly, (yes again!) the dangers of looking directly at the sun with the naked eye or with optical instruments.

### **Uncle Elmer**

Our worthy editor, Rob
Mannion G3XFD, referred to his
'Elmer' in the October 'Keylines'
which reminded me of the uncle
who encouraged me, at the age of
10, to build a one valve wireless
receiver that worked somewhere in
the short wave bands. This little
'bread-board' set with its single
tuning coil, 120V high tension
battery, 2V accumulator and pair of
S.G. Brown headphones was my
entry into the world of radio.

Briefly, three years later I started part-time work for a cycle and wireless dealer and at the age of 14, I began full-time employment in the industry. That was 50 years ago and the only difference being, that my 'Elmer' showed me not a hobby, but an interesting way to earn my living.

As many of you may know, the subject has never been a hobby to me. My 'Elmer' taught me to use tools and make things, never to be put off by complicated looking gear, "because someone had to make it in the first place", an appreciation of engines, instruments, model aircraft and the dangers of lightning.

By the time I had reached the age of 12, he had given me the 'hands-on' chance to operate cinematographs, ranging from 9.5 to 35mm machines, charge large numbers of accumulators and to see the maintenance and workings of traffic lights. My 'Elmer' enjoyed his life-long work in the 'electronic' world and told me many times not to be 'narrow minded', because, "one day my boy, sets won't need repairing and you won't have a job."

### **Lightning Experience**

The main theme of my October column was thunder and lightning which prompted several of you to tell me about your personal experiences during such storms. Unfortunately I would have required a few more magazine pages to have included all the details you kindly sent.

However, some of what I have used will make your hair stand on end, hi. One evening Wyn Mainwaring (Llandeilo) was walking on the headland by Watchet, "watching some aerial pyrotechnics up country - Hinkley Point way". Suddenly and most vividly, he saw "an orange streak go across the Bristol Channel, hit something around Barry and then streaked back again, 'earthing' its fury on the Quantock Hills." On another occassion while Wyn accompanied a small party of radio enthusiasts from the car-park to the the entrance gate of a radio rally on the Isle of Wight, a "large lonely black cloud" drifted by. Although he gave thought to the charge it might contain, the cloud passed by a long-wire antenna without incident. Soon they were in the display area where Wyn was keen to see a genuine crystal set, with a 'cat's



Fig. 1: Lightning arrester on church spire.

whisker' and crystal detector, working on the counter. This receiver was so broadly tuned that both Radios Solent and Victory were audible. However, as he reached for the 'heavy metal-cased old' headphones they emitted a hefty crack momentarily before "the deafening roar of a lightning strike on a tall tree barely half a mile awaywas heard." Later, Wyn picked up the "cans" and the crystal set was still working!

### **Local Colliery Hit**

Back in 1959, David Williams (Blaenavon) was a shift electrician at a local colliery when, early one afternoon, the winding gear headframe received a direct hit. "This was a big structure, the wheels at the top being 6m in diameter and 27m off the ground," said David and added that the effect of this strike was "one very frightened electrician", a strong smell of ozone and a hole punched in the side of the 76/406mm thick steel tank of the incoming 11kV oil circuit breaker. The latter was in a building about 100m from the headgear and in addition to the supply going off there was burnt switchgear contacts and carbonised insulating oil.




Fig. 2: Lightning conductor entry to earth.

### **Damaged Audio**

While doing service work,
Harry Leeming (Blackburn) had
two, expensive, tuner-amplifier
units in for repair following
thunder-storms. The first had
received a direct hit and the second
"Just went off" during a storm. The
mains and antenna leads of unit one
were "strips of copper melted on the
wall", the back was blackened and
inside, "the short length of coax
from the socket at the rear to the
tuner head, had unsoldered itself at
both ends."

There was not a mark on unit two, but, after an hours examination, Harry found every diode, transistor and f.e.t. that he tested was blown and consequently the equipment was written off. Personally, I think a 'write off' is the best course of action in such circumstances because, if Harry had replaced all the faulty parts and got it working, what would be the life expectancy of the remaining components that survived the strike?

### Sad Occasion

My October column reminded a local CB enthusiast, Leon
Greenfield about a sad occasion, some years ago, when he went to feed the cows in the morning and found several of them dead under an oak tree that had been struck during an overnight storm.

It seems that the animals were sheltering beneath the branches from the frightening conditions. Furthermore, I am told that lightning also killed some cattle on the South Downs during that violent thunder storm in July 1989 when I took the photographs featured in my October column.

### Sudden Thunderclap

"The damage caused is unbelievable", said Maurice Schofield (Broadstairs), who suffered a strike in July this year. Following a sudden thunderclap,

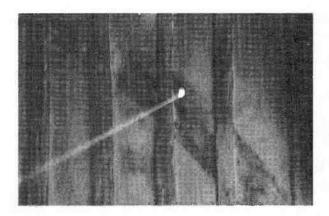


Fig. 3: Beam of sunlight entering a hole in a wooden roof timber.

Maurice quickly operated his h.f. antenna switch to earth everything, disconnected his IC251E, but forgot to remove the antenna from his IC490E.

A few minutes later there was a large flash in his garden which brought down his 'W3DZZ'. The lightning flashed over a double pole switch-fuse on his isolating transformer, tripped the m.c.b. on that circuit, blew the interface on his 144 and 432MHz equipment and his masthead pre-amplifiers, damaged the two Icoms and a portable TV in the kitchen and wrote off the p.a. transistor on his 432MHz 60W amplifier, Maurice said the cost was staggering, and added, "I am still not sure how the lightning damaged the 251E as the antenna was disconnected, it must have found its way back via the power supply, which, by the way was also destroyed".

### Close Call

Peter Ingram, Steven
McDonald and John Sellars had a
close call one sunny afternoon
while operating a Scout JOTA event
from Lapwing Lodge high up above
Paisley. As John commented on the
large amount of static that was
appearing on the bands, the others
noticed a spark hop across an
unused PL239 connector, and
someone remarked on how dark and
cloudy it had suddenly become.

They were using a dipole strung between a chimney and a large metal flag pole. Peter told me that while Steven was operating, "he put his hand towards his rig and suddenly there was a large flash as a spark leapt from the rig to his hand!"

Fortunately he was unhurt and there was no damage to the set. They reckon that the lightning struck the 'earthy' side of the dipole and discharged itself through Steven. "The voltage must have been quite massive to jump the large gap (a couple of centimetres) to his hand and then he was, I suppose, lucky not to be actually

holding the metal of his rig," said

While the storm lasted they saw several discharges from the "now removed plugs" to the metal radiator over which the leads were hung. About the latter Peter wrote, "this could be static building on the antenna during the storm, but is that not the cause of lightning itself? There is the old saying that lightning never strikes twice, but we saw more than one discharge, so could antennas attract lightning?". I wish we knew the answers to that one Peter!

### Earthing

In August and September, Joan and I visited a number of village flower shows in East and West Sussex. We used the occasions to take a closer look at the lightning conductors fitted to church spires. They all appear to have similar systems, an ornamental 'arrester' point at the top and a hefty copper tape-like down lead, Fig. 1. This makes its entry to earth and no doubt some form of ground plate or radials at the bottom, Fig. 2. George Garden (Edinburgh) remembers his family having an "aerial change-over switch" with one line connected to an angle-iron




Fig. 4: Unfocussed image of the sun on the opposite wall.

bar "dug deeply into the gravel outside the lounge window."

### **Joan's Suggestion**

"What about that for your column", was Joan's suggestion while we were looking at a reconstructed medieval house at the Weald and Downland museum, near Goodwood, on September 15. She had spotted a beam of sunlight entering a hole in a wooden roof timber, Fig. 3, producing an unfocussed image of the sun on the opposite wall, Fig. 4. You may have seen something similar through a crack in the blinds or curtains of a darkened room. Such shafts of light are bright enough but, for example, imagine the injury that would be done to your eyesight and brain if such a beam came through a telescope, amplified and focused to a fine point by the instrument's object glass and eyepiece. Joan further suggested that if we occupied this particular house, the area of wall seen in Fig. 4, could be carefully scribed to make some form of "solar-beam clock".

### **Solar Observations**

Patrick Moore (Selsey) kindly sent a drawing, Fig. 5, of the chain

Fig. 5: Chain of sunspots observed by Patrick Moore on September 12.

of sunspots that he observed, by the projection method, at 0815 on September 12 and there is little doubt in my mind that had Fig. 4 been in focus, Joan and I would have seen a similar number.


Ted Waring (Bristol) projected the sun's image and counted 22 sunspots on August 26, 20 on September 6 and 15 on the 19th. In Plymouth, Clive Brook, using a 60mm refractor, 25mm eye piece and projection screen, observed two sunspot groups on September 4, 5, 6, 7 and 26, three on the 17th, 18th, 20th and 22nd, four on days 8, 9, 10, 21 and 25, five on the 12th and 13th and six on the 15th. Depending on the movement of cloud and the amount of haze, Clive's observation times varied throughout the day

### **Tropospheric Opening**

Weather conditions were right for the tropospheric opening which occurred during the last week-end of August. Friday the 30th was "livened up" for 14-year old Michael Larsson (Cheadle) when, between 1010 and 1330 he tuned through Band II (88.75-106MHz) and received signals, both mono and stereo, from stations in Denmark and Germany and a wide variety from England and Wales.

He identified transmissions from Denmark's Radio P1 and P2, Aurich, Deutschlandfunk and Hessischer Rundfunk in Germany and his UK log of BBC and/or ILR stations specifically mentions Hull, Holme-Moss, IOM, Lancashire, Leeds Llangollen, Liverpool, Manchester, Merseyside, Moel-y-Parc, Preston, Stockport, Stoke-on-Trent, Winter-Hill and Wrexham. Between 1500 and 1600 on the 27th, Roy Patrick (Macclesfield), using an Audioline 415 portable, heard Century Radio from Dublin and while on holiday in Caister, he logged Belgium's 'BRT2' each day from September 7 to 14 and Hull's Viking Radio on the 9th and 12th.

### Reflections-



### **Mars Missions**

Further to last months news on the proposed AMSAT-DL MARSAT, it has been learned that a United States presidential panel has recently introduced a programme aiming to land Americans on Mars by the year 2014. The plan included the establishment of a permanent human settlement on the moon and the use of nuclear powered rockets to launch manned interplanetary missions. In addition to providing human explorations of these worlds, the concept included the construction of moon-based solar electric power generating stations that will use lasers and microwaves to beam energy back to Earth. As the Americans, like the Russians, are keen on both the social and technical advantages of having amateur radio on all of their space missions, those of us still around can look forward to some very long distance DX in 23 years time!

### AO-13 Operations Update

The OSCAR-13 has been functioning particularly well recently, and

### SATELLITE SCENE by Pat Gowen G3IOR

This month Pat Gowen G3IOR catches up with the latest news of the old favourite OSCAR-13, covers some of the functions of the most recent amateur spacecraft, mentions plans for the future, and provokes some thoughts as to just what does constitute an amateur satellite.

during the solar disturbances of late August and early September was the only 'band' supporting DX. It provided fully effective daily contacts between myself and G3LDI whilst he was with N7ZL in Washington state, when all the h.f. bands failed the attempted schedule.

John Branegan GM4IHJ reports that Oscar-13's perigee had fallen to 771km by 29 August 1991. While this indicates a slight reduction in the steepness of AO-13's Kamikaze dive, it is not as yet very reassuring. The

present descent rate of 1.2km per day will, even if it decreases considerably, bring OSCAR-13 down to the point where though its dash to earth has ceased, the satellite's low altitude susceptibility to drag will prevent it recovering and re-attaining a safe altitude. Some micro software has problems in dealing with high eccentricity orbits, and the original W3IWI iteration loop may fail if AO13's eccentricity gets much higher. Binary substitution is a much safer way to do this calculation, and this is to be recommended in future Phase-III type software.

James Miller G3RUH, explains the future AO-13 operations and the schedule to the end of the year. From September 18 until December 12 when the satellite will have an ideal pointing of 180/0°, and thus provide excellent transponder communications. It will be in Mode B from Mean Anomaly 000 to 095, Mode JL from MA 095 to MA 125, except from November 17 to December 25 when it will be in Mode JL from MA 125 to MA 130 with the B mode transponder turned off. Mode S will appear from MA 130 to MA 140, and Mode B will come on again from MA 140 to MA 256. The omni-directional antennas will be used from MA 230, through perigee until MA 030.

The planned OSCAR-13 re-orientation to Blat/Blon 180/20 was completed on August 15 when the transponder schedule was changed to provide continuous Mode B operation. At this attitude the angle of the sun to the solar panels was 31°, resulting in an effective illumination of 100 x Cosine 31, i.e. 86% of the possible maximum. With the satellite antennas pointing 20° out of the orbit plane, the 'squint' produced gave very poor antenna-to-earth pointing angles indeed. To improve this situation, the attitude latitude was steadily reduced by magnotorquing by just 2° at a time, with the solar cell illumination consequently improving about at some 4% per week. By September 18, when the Sun angle fell to below 30°, Modes JL and S were able to be restored.

James wrote, "As the attitude latitude was lowered the Sun angle was implicitly worsened, ultimately reaching 43°, or 73% illumination. This is the poorest value at which we have ever operated AO-13. However, tests via the Whole Orbit Data collection facility showed that the battery remained adequately charged (only just!) during the heaviest usage at the weekends".

The implication of these tests is that during future attitude changes over the next two years the out-of-plane ALAT values can be restricted to about +10° instead of the +25° which had been feared, so ensuring continuous good service on Mode B at these times.

James G3RUH is requesting feed-back on the feelings of some users who have stated that too much time is devoted to Mode L, a transponder said by some to be used "too little by too few". Peter DB2OS, Graham VK5AGR, James G3RUH and other interested stations in the control and command network would welcome constructive discussion about this, and any suggestions of alternative ways of structuring the schedule are welcomed.

James points out your need to remember the following limitations and constraints that must apply in your considerations of the proposed schedule, viz....

- 1: Modes L and S are only useful when the squint angle is less than
- 2: The S mode transponder is only on when Mode B is selected, and works far better if Mode Bs passband is off, e.g. no 435 to 145MHz transponder activity.
- 3: Mode S beacon only on when L is on and J is off.
- 4: Mode J can only be on when Mode L is on.

When all the feedback is in by the end of the year the command team will assess the suggestions, and then see how best to reconfigure the flight software to accommodate the ideas received where possible. If no feedback results, then of course no changes will occur, so it is up to the users in the best possible decisive democratic way possible. You can contact James via packet as G3RUH @ GB7DDX, Peter as DB2OS @ DK0MAV and Grahamas VK5AGR @ VK5WI. You may write to them OTHR, or send your message via UO-14 or FO-20. Altematively, you may get messages to them via your local AMSAT representative or national organisation.

Up-to-date details of operations from the AO-13 controllers are always available on OSCAR-13's p.s.k., RTTY and c.w. bulletins. RTTY



Fig. 1: Dave G4WFQ pictured by his own equipment.



Fig. 2.

### AR2002 LAST PRODUCTION SPECIAL OFFER £399

An end of production stock clearance provides the opportunity for you to acquire the high performance AR2002 wide coverage receiver at an attractive price. The AR2002 is a superb choice for the first time purchaser, combining performance with ease of operation. The business user or enthusiastic listener will appreciate the excellent strong signal handling characteristics (very important in urban areas or hill-top locations), high sensitivity and good selectivity. The AR2002 is a versatile unit covering a range of applications including airband, marine, amateur band, professional monitoring etc. If you already have a receiver, perhaps now is the time to consider buying your standby or second set.

Two frequency bands are employed 25 - 550 MHz and 800 - 1300 MHz. Reception modes are AM, FM (narrow) and FM (wide). Typical measured sensitivity (FM narrow), is better than 0.35 uV and is largely maintained across the tuning range. Increments for tuning and searching are available in 5, 12.5 and 25 kHz.

Control of the AR2002 is via a positive (non membrane) keypad. UP-DOWN frequency change is also available through a conventional rotary tuning control. External computer control is possible through the rear connector, the levels are not RS232 so a small interface is required (available from Garex Electronics).

Twenty memory channels are provided, with easy keyboard entry and recall. Each memory channel stores frequency and mode information without restrictions. The memories can be recalled manually or scanned in sequence for easy and enjoyable listening. A programmable search facility is provided. The complete frequency coverage of the receiver can be scanned in 5 kHz, 12.5 kHz or 25 kHz steps. If desired two limits, one high and one low can be programmed by the user and searching is possible upward or downward. The speed of scan and search is selectable in two speeds. A delay facility may be switched to cope with the slight delay encountered when listening to simplex communications. Memory one may be used as a priority channel being monitored every two seconds. Front panel readout of information is by liquid crystal display (LCD) which provides frequency, increment, delay, channel lockout and even a real time clock. A bar graph signal indicator allows comparative measurements to be made, this also helps with direction finding.

The AR2002 is powered from 12 - 14V DC. The set is supplied

with a suitable mains adaptor, DC lead, telescopic aerial and

operating manual.

AR2002 Special price £399.00 including VAT. Carriage by post £5.00 extra.

Please phone for a list of participating dealers. For a complete set of leaflets and price list please send a S.S.A.E. (34p).



AOR (UK) Ltd.
Room 2, Adam Bede High Tech Centre,

Derby Road, Wirksworth, Derbys. DE4 4BG. Tel: 0629 - 825926 Fax: 0629 - 825927

E&OE

### SPECIAL NOTICE TO READERS

Although the proprietors and staff of PRACTICAL WIRELESS take reasonable precautions to protect the interests of readers by ensuring as far as practicable that advertisements in PRACTICAL WIRELESS are bona fide, the magazine and its Publishers cannot give any undertakings in respect of claims made by advertisers, whether these advertisements are printed as part of the magazine, or are in the form of inserts.

While the Publishers will give whatever assistance they can to readers having complaints, under no circumstances will the magazine accept liability for non-receipt of goods ordered, or for the late delivery, or for faults in manufacture. Legal remedies are available in respect of some of these circumstances, and readers who have complaints should address them to the advertiser or should consult a local Tradings Standards Office, or a Citizen's Advice Bureau, or their own solicitor.

### **G6XBH G1RAS G8UUS** VISIT YOUR LOCAL EMPORIUM Large selection of New/Used Equipment on Show AGENTS FOR: YAESU • AZDEN • ICOM • KENWOOD • ALINCO ACCESSORIES Welz Range, Adonis, Mics, Mutek Pre-Amps Barenco Mast Supports, DRAE Products, BNOS Linears & PSU's \* ERA Microreader & BPS4 Filter, SEM Products \* \* Full range of Scanning Receivers \* AERIALS, Tonna, Full Range of Mobile Ants, Jaybeam BRING YOUR S/H EQUIPMENT IN FOR SALE JUST GIVE US A RING **Radio Amateur Supplies** 3 Farndon Green, Wollaton Park, Nottingham NG8 1DU

Tel: 0602 280267

Off Ring Rd., between A52 (Derby Road) & A609 (likeston Road)
Monday: CLOSED Tuesday-Saturday 10.00 am to 5.00 pm





### COMMUNICATION CENTRE OF THE NORTH

The largest range of communications equipment available in the North. Full range of receivers, transceivers, antennas, power supplies, meters. Ali tubing - wall brackets - rotators - insulators.

### **FULL KENWOOD RANGE IN STOCK.**

BUTTERNUT	
HF2V 40-80M vertical	£143.77
20MRK 20M add on kit	£34.25
HF6VX 6 band vertical	£182.97
TBR160S 160M add on kit	£55.16
HF5B Triband Mini Beam	£240.11
NEW R5 5 Band Vertical	£268.72
CUSHCRAFT	
A3 3 element Triband	£331.86
A4 4 element Triband	£408.75
10-3CD 3 element 10m	£123.51
15-3CO 3 element 15m	£143.06
20-3C2 3 element 20m	
AP8 8 band 25ft vertical	
AV5 5 band 25ft vertical	
R5 5 Band vertical Antenna	
15 element 2 Boomer	£98.95
ANTENNA TUNERS	
Kenwood AT230	£213.20
MFJ0 Random Wire Tuner	£46.06
MFJ945C 300 watt Versatuner	£99.45
MFJ948 MkII 300 watt Tuner	£123.37
MFJ986 Roller Inductor Tuner	£324.00
MFJ989B 3kW ATU	£377.00
MFJ 949C 30V watt tuner	£172.00

SCANNING RECEIVER RANGE	
AR300 Base Station	
AR2002 Base Station	
AR950 Base Station	
AOR 2000 Hand Held	
AOR 2500 Base Receiver	
AOR 2800 Base Receiver	
VT125 Airband Receiver	
RS37S Airband Hand Held	£64.77
ICOM R7000 Base Station	
R535 Airband Base Station	
WIN 108 Hand-Held Airband	£178.81
SWR/POWER METERS	
SX200 1.8-200MHz	£66.42
SX400 140-525MHz	£80.72
W510 1.6-30MHz	
DIAWA CN410M 35-150MHz	£63.06
DIAWA CN460M 140-450MHz	£66.82
NS660P 1.8-150MHz + PEP	£117.50
DUMMY LOADS	
MFT300 Watt D. load	£34,23
TenTec 300 Watt Dummy Load	£33.72
L20 20 Watt Dummy Load	
MFJ1701 6 Way Antenna Switch	£40.00
MFT202B Antenna Noise Bridge	

### A FULL RANGE OF RECEIVERS FOR AIR-BAND - MARINE - SHORT WAVE - AVAILABLE

G5RV full size £18.91 half size £16.35. Full range of Antenna - NEW HIGH POWER G5RV ANTENNA £28.61 TOIL SIZE 218.31 INITI SIZE 218.35. TUIL Lange of Artenine - NEW Hort Town of ANNI ANTI-CESS GSRV 160-100 M Antenna 528.50 Accessories plus full range or VHF - UHF - HF mobile antennas.

Leane of RSGR and ARRI militations in stock.

AKD PRODUCTS NOW IN STOCK

Full range of RSGB and ARRL pulications in stock. Part Exchanges welcome. Sencond hand lists daily. Send S.A.E. for details of any equipment. HP terms. Access/Barclaycard facilities.

Open 6 days a week. 24 Hour Mail Order Service. Goods normally despatched by return of post. POSTAGE-CARRIAGE EXTRA AT COST

AKD PRODUCTS NOW	IN STOCK
D13ON Wideband Discone	Antenna
25-1300MHz	£81.72
6 Metre 3 El Beam	
50M Copper Antenna Wire	E7.10
HS50B 1-1 1kW Balun	£25.12
BENCHER KEYING PADDLE:	S.

Phone 0942-676790.

### STEPHENS JAMES LTD.

47 WARRINGTON ROAD LEIGH, LANCS, WN7 3EA

### TX-3 RTTY CW ASCII TRANSCEIVE

High performance, low cost, Unbeatable features, BBC, CBM64 tape £25, disc £27. SPECTRUM tape £40, +3 disc £42 inc adapter board. VIC20 RTTY CW program tape £20. All need our TIF1 interface or a terminal unit.

### **GX-2 FAX SSTV TRANSCEIVE**

All modes of FAX and colour/mono SSTV. Review in July 91 Rad Com. BBC only. Complete system only £99 or £119 with FAX direct

### RX-8 MULTIMODE RECEIVE SYSTEM

Fax to screen and printer, colour SSTV, HF and VHF PACKET, RTTY, AMTOR, CW, ASCII, UoSAT. Every feature. Full disc, printer support. Review in July 91 Rad Com. BBC only. Complete system only £259. DISCOUNT for BX-4 users

### **RX-4 RTTY CW SSTV AMTOR RECEIVE**

Still a best-seller. BBC, CBM64 tape £25, disc £27. VIC20 tape £25. SPECTRUM tape £40, +3 disc £42 inc adapter board. All need our TIFI interface. SPECTRUM software-only version £25.

TIF1 INTERFACE for best HF & VHF performance with our software. Kit £30, ready-made & boxed £40. Only with TX-3 or RX-4 software.

### APT-1 WEATHER SATELLITE MODULE

Converts satellite signal for display on any FAX system. £59. For use with RX-8, all connections included and price only £39 if ordered at same time as RX-8

### FAX AND WEATHER SATELLITES

Full resolution charts and greyscale pictures from any SPECTRUM computer to a dot matrix printer. FAX £80 or WX SATS £99, both £139.

> Also MORSE TUTOR £8, LOGBOOK £8, RAE MATHS £8 for BBC, CBM64, VIC20, SPECTRUM. BBC LOCATOR with UK, Europe, World maps £10. All available on disc £2 extra. Full info available on everything. Please ask. PRICES INCLUDE VAT AND P&P BY RETURN



### technical software (P.W.) VISA



Fron, Upper Llandwrog, Caernarfon LL54 7RF Tel: (0286) 881886.



### SUREDATA

AMSTRAD REPAIR AND SECOND USER SALES

The shelves are now restocked and we've got a nice selection of new and second user AMSTRAD PC's for you.

To start with we have new PC1640 DD with ECD monitors at £449, PC2086/30 systems mono vga £515, colour vga £615, PC2286/40 systems mono vga £615, colour vga £615, PC2286/40 systems mono vga £615, colour vga £715, all with 12 month warranty, VAT and carriage included. The Second User dept has PCWs and PCs starting from £200 so give us a call and see what we've got to offer. The repair dept. is always glad to diagnose faults over the phone and give you an estimate of cost and finally YES we do take plastic as well as money.

73 John G3TLU.

SUREDATA TELEPHONE: 081-902 5218 DEPT PW. IMIT 5. STANLEY HOUSE. STANLEY AVENUE, WEMBLEY, MDDX HAO 4JB (opposite Corothy Avenue)

Second User HOTLINE: 0831 616519 (After hours)

## **VALVES**

Phone for a most courteous quotation 081-743 0899

## & TRANSISTORS

We are one of the largest stockists of valves etc. in the UK.

### COLOMOR (ELECTRONICS) LTD

170 Goldhawk Road, London W12 8HJ Tel: 081-743 0899 Fax: 081-749 3934

### SPECTRUM COMMUNICATIONS

KITS AND READY BUILT PRODUCTS individually hand crafted products and qualified technical support

TRANSVERTERS for 10mW-500mW 10 metre drive. Clean 500mW output, low noise and 15dB gain Rx side. Types TRC2-10, TRC4-10, TRC6-10, PCB KIT £55.50. PCB BUILT £83. BOXED KIT £78, BUILT £110.50. Repeater shift TRC2-10r add £7.50 to kit or £10 to built

TRANSVERTERS for < 1mW 10 metre drive. Buffered versions of above types TRC2-10B, TRC4-10B, TRC6-10B. PCB KIT £64.25, PCB BUILT £94. BOXED KIT £85.75, BUILT £127.

TRANSVERTERS for 500mW-5W 2 metre drive. Includes an interface for RF sensed switching and attenuation. Types TRC4-2i (built only), and TRC6-2i. Prices as buffered versions above.

LINEAR AMPLIFIERS 500mW in 25W out switched, suit transverters above. Types TA2S2, TA4S2, TA6S2. BOXED KIT £71, BUILT £89.25. LINEAR AMPLIFIERS 500mW in 25W out unswitched, suit MEON or similar transverters. Types TA2U2, TA4U2, TA6U2. BOXED KIT similar transverters. £56.75, BUILT £68.

LINEAR AMPLIFIERS 2.5W in 25W out switched, suit FT290 and FT690. Types TA2S1, TA6S1. BOXED KIT £48.50, BUILT £62.

RECEIVE PREAMPS low noise, 20dB gain adjustable, 100W handling. Types RP2S, RP4S, RP6S, RP10S. BOXED KIT £28.50, BUILT £39. Masthead versions RP6SM, RP2SM, BOXED KIT £46.50, BUILT £59. RECEIVE CONVERTERS add 2, or 4, or 6 metres to receiver tuning 28–30MHz, low noise, 26dB gain. Types RC2–10, RC4–10, RC6–10. Or add 4, or 6, or 10 metres receive to a 2 metre transceiver, low noise, 15dB gain. Types RC4–2, RC6–2, RC10–2. PCB KIT £22.50, PCB BUILT £31.75, BOXED KIT £38.25, BUILT £49.50.

REPEATER TONEBURST 1750Hz auto-toneburst type AT1750, PCB KIT £5. BUILT £7.


10 METRE CONVERSION BOARD for UK81 CB's with LC137 or TC9119P PLL's, SC29 board with fitting instructions £20, state rig type when ordering. We can do the work for £38.50 inc. rig carriage.

PLUS MANY OTHER KITS AND 10 METRE CONVERSIONS
AND COMPONENTS

Send SAE for free Full Catalogue of all our products.

Kits include pots and heatsinks. VAT & P&P inclusive prices.

Unit 4, Grove Trading Estate, Dorchester, Dorset. Tel 0305 262250 Shop times: 9-1 2-5 Tues-Fri, 9-1 Sat. Closed Sun & Mon.



comes on at 15-20 and 45-50 minutes after each hour, c.w. is at the hour until five minutes after the hour and also from 30-35 minutes after each hour, and p.s.k. for the rest of the time. Frequencies are 145.812MHz whilst on Mode B and 435.656MHz on Mode J or L, plus or minus the normal Doppler shift.

### **SARA-OSCAR-23**

Malcolm G4OFF, has been tracking the 145.955MHz 300 baud ASCII 1200/2200Hz signal from 'SARA' and is very anxious to translate his copy into meaningful values as soon as he receives the telemetry decoding format. He provides us with the following NASA 2-line Keplerian element set which is providing reasonably good tracking.

SARA

21578U 91 50  $91227.70017922.00002147\,00000-0$ 75784-3 0 143

21578 98.5428 301.2416 0006075 131.8888 228.2786 14.35658602 4259

Malcolm's findings are that he seems to be having problems in getting a strong enough signal, despite tracking with a 7-element vertically polarized 145MHz beam. Whilst he gets a strong signal from both DOVE and UoSAT-2 on 145.825MHz, SARA appears many decibels weaker. The common band and time reported UoSAT-2 telemetry was radiating 265mW, so SO-23's reputed 1W of output ought to be 6dB up on UoSat 2 and only 5dB down on the powerful DOVE 3.6W signal. It would seem not! G3CQE, G1VSX and G1OOB report similar difficulties, yet Joe Kasser W3/G3ZCZ has no such problem. He claims the signal to be adequate, and has no difficulty in receiving it using his 10-element vertical and horizontal switchable 145MHz Yagi.

To help, GM4IHJ elaborates further on the purpose of 'SARA' that you first read about in our October column. The investigation of the radio emissions from Jupiter at the low frequency 1 to 1000kHz spectrum appears to come from a spot on Jupiter and from the plasma link between Jupiter and its little volcanic moon 'Io'. The second and more interesting short wave spectrum from 2 to 40MHz are already known to come from the plasma in the magnetic doughnut torus which Jupiter's massive magnetic field throws around moon Io. Io's volcanoes are throwing out sulphur, oxygen and several other atoms and molecules at a prodigious rate and this material is magnetically 'bottled' by Jupiters magnetic field and then ionised. So great is the magnetic field

and ionisation that the natural gyro frequency of the electrons in this torus can reach 40MHz, and it is very strong at around 20MHz. A further as yet unexplained band of signals runs from 75 to 15000MHz.

planetary link between Jupiter and Io, and the natural beaming of the signal out into space, the signal bursts keep sidereal time, appearing roughly four minutes earlier each successive day, and it takes about two hours for the beam to swing across the earth. Thus, this shortwave activity is not continuous, but if Jupiter is above your horizon and the ionosphere is thin, say at night, when the burst reaches earth space, the signal can get down through the ionosphere and can be heard on the ground using a quite simple indoor single loop horizontal antenna rigged around the shack ceiling. SO-23, high above the screening ionosphere, with luck, will hear much more and provided SARA's orbit stays in sidereal step with Jupiter it should give uninterrupted observation of Jupiter over many months. If however SARA slips out of sidereal synchronism, the earth will get between it and Jupiter, causing breaks in observation of up to forty minutes per orbit".

If you would like more information about 'SARA' contact ON1KVE @ ONITRC via the packet network, or write to BELAMSAT asbl, Thier des Crichions 2, B-4032 Chenee, Belgium. All reports of the satellite sent to them will be answered by a special OSL.

### **SARA AN INTRUDER?**

The fact that the IARU space coordinator put out on the packet network, an amazing and hardly believable statement stating that amateur SARA satellite has been declared an intruder in the Radio Amateur 145MHz space band creates a major problem, as the logical basis of this statement is difficult to comprehend. Is an amateur satellite that doesn't carry a transponder an intruder? Are the UoSAT spacecraft to be declared outcasts because they carry scientific equipment and no transponder? Is the new UO-5 spacecraft on shaky ground because it uses frequencies both inside and outside the amateur space band for its function? Whilst I think we would all agree that the BADR-1 Pakistan military UoSAT look-alike using 145.825 and 144.010MHz, wasn't an amateur satellite, especially as the details of its transmissions were never revealed to the amateur radio community to make valuable use of, surely we cannot say this of any other?

Surely an amateur satellite providing such a valuable and rewarding

Fig. 3.

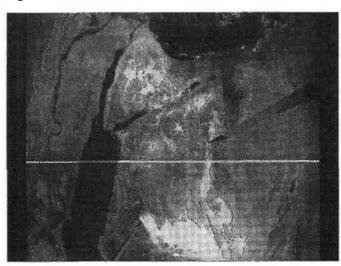


Fig. 4.

experiment as SARA is of more value to the future of the international amateur radio movement than many other uses to which our bands and spacecraft are put? Isn't this of the very stuff that demonstrates our usefulness and so helps to keep our jealously regarded frequencies from the hands of those who would gladly seize them for commercial or military use? Is DOVE, a non-transponder educational satellite to be labelled an intruder? Are we apt to lose our licenses if we listen to or report a 'non amateur accredited' signal, even if it's on the amateur bands? Perhaps the biggest question of all is who makes this decision as to what constitutes an amateur satellite, and what is and is not required to classify this status?

### **DOVE PROGRESS**

Bob McGwier N4HY, is making slow but steady progress in teaching DOVE to speak. He and his XYL Shann N2HPE, have already uploaded WOD code that will permit the microsat command team to follow the health of DO-17, which is currently excellent. DOVE is putting out some 3.6W during 95% of its orbit, which accounts for the powerful packet signal we hear on 145.825MHz. At the time of writing Bob and Shann are working on tests of the hardware of the voice module. We should be hearing a fully functional 'DOVE' cooing soon now, but, remember that we have been saying this for a year now!

### **UoSAT-OSCAR-22**

UO-22, alias UO-5, nee UoSAT-F has been taking many first class snapshots of the earth from its vantage point in space. By the end of September it had snapped good pictures of Spain and Portugal, the Red Sea, Romania, Bulgaria and Greece, the North American Great Lakes region, East South Africa, the Persian Gulf including one of the smoke plume from the burning oil wells, the clouds and ice of Antarctica, Denmark, Northern Australia, North Africa, the Straits of Hormuz, the Gulf of Mexico. Egypt and the upper Nile, Italy, Djibouti, Yemen and Somalia.

Dave G4WFQ, pictured by his own equipment in Fig. 1, has been downloading those images at his station and processing them into a standard image display format. The results of his efforts can be seen on Figs. 2, 3, and 4. The bright line sectioning the captured picture is a product of the printer, and is not present on the original shot.

OSCAR-22 does a whole lot more than taking such high quality pictures, and as space permits, we shall be covering more of its capabilities in later issues. PW

## PACKET PANORAMA

This month Roger Cooke G3LDI brings news of a Russian packet station's problems, and how they were overcome.

Let me start this month off by wishing everyone involved in packet, and those thinking of getting involved, a very Happy Christmas and an eventful New Year. Let us hope that 1992 brings about the badly needed, radical changes to all the data bandplans.

Next time, I'll write something about my holiday in the USA with regard to the packet scene there and in Canada. It's quite different to our own packet scene, as some of you doubtless know!

Peter GOGSZ, has been busy again. During the summer Joe Kasser G3ZCZ, paid a visit to the UK and made a point of calling on Peter, to bring along his latest version of Lan-Link. As Peter is a beta-tester for Joe, I asked him to run a comparison between Lan-Link and Paket4.

Due to space considerations, we cannot put the reports in *PW*, but they should be quite useful for anybody looking for that ultimate terminal program. You'll see later how to get a copy of the report. I went along with Pat G3IOR, who kindly took the photograph, **Fig. 1**, of Joe, Peter and myself, in Peter's shack.

### **Very important Bug**

Rex G0MWH, who has been testing Paket4 on a KAM, has informed me of what appears to be a very important BUG! It seems that Paket4 is incompatible with the French Bulletin Board Software used on some Packet BBSs. This is the software known as FBB v 3.1, but may include other versions.

The problem arises when a packet user calls the sysop of the BBS and he replies. Somewhere in his reply is a bit of code that 'tells' ALL Paket4 systems, monitoring at the time, that they are connected to the BBS (though the TNC doesn't show signs of a

connect). This 'opens up' the LOG (capture to disc) file on each system. They are then left open, and everything that appears on the screen goes into the disk file. This continues until either you notice what's happened, OR your disc becomes FULL.

So if you are running Paket4 and have one of these FBB BBSs in your area, don't leave the system unattended. Failing that of course, you can include the station's callsign in your LCALLS list (with BUdlist OFF). This will stop it from making a connect.

I did ask others about this difficulty, and it would appear that this problem arises regardless of your setup. **YOU HAVE BEEN WARNED.** 

I don't know if this is a bug in Paket4 or in the FBB software, it ONLY happens with the Paket4/FBB combination. If you have any ideas, I would be pleased to hear about them.

### **Moscow Mail**

Recently, I watched mail, passing between Bernie N3CBW in Moscow, and a UK station. I was asked to help out with the connection, as the UK station was not too active. During the course of the exchange, Bernie who is a teacher in Moscow, offered to

write about the activities over there. He sent the following, together with the photograph, **Fig. 2**, of the club station UZ3AXD.

"Moscow's population of 10 million is swelled by about 23 000 students attending Moscow State University (MGU) from Russia and other countries. The university is one of the largest academic structures in the world, and home to the amateur radio club station, UZ3AXD.

"High above the city of Moscow, the club not only commands a great view of the city, but is an extraordinary and exciting site for amateur radio operations. The main building towers to over 250m, topped with a gold star. There are four wings to the massive structure, two at each end of the rectangular building. Each wing has its own tower, 23 floors (100m) high.

"The University Radio Club (MGURC) has its station, UZ3AXD, in one of these wings. Only on top of the massive city TV tower, rising to about 530m, or the Kremlin building itself could the location be better.

### **Home Brew**

"Since 1957 the club station has operated with home-brew

or surplus equipment. Some of which is 'large boat' anchor proportions. The club could also qualify as a physical fitness club, when moving equipment up to the tower. Yes there are lifts, but they don't always work, or offer convenient access to where the station is located.

"The club station has good testing, repair and construction facilities. Prior to April this year, the club's equipment mainly consisted of 70/80s vintage home-made, equipment. The packet station is a home-made computer with 32kb of memory, a loaned b/w TV and MFJ 1274 TNC. The antennas consist of dipoles for h.f., a double 9element beam, a 16-element beam and a vertical groundplane for 144MHz. For 430MHz they have a four by 14element beam.

"The club makes the work bench and testing facilities available to all-comers. There's also a samovar and hot-plate for making snacks for members, friends and guests. Morse enthusiasts of the University Telegraph Club (UTC), also share the facilities of UZ3AXD.

"The Telegraph Club operates an independent QSL bureau for USSR. Address to the bureau as: UTC, PO Box 585, 117234 Moscow, USSR. This service is for both incoming and outgoing QSL's.

"Thanks to a generous gift from Kenwood (USA) Corporation and CQ Magazine the radio club hopes for increased membership and more active operations from UZ3AXD."

### **Background**

The background to this story is, that preceding a trip to Moscow, Bernie and George Jacobs W3ASK, (propagation editor of *CQ Magazine*) discussed with the Kenwood (USA) Corporation and *CQ* 



Fig. 1: Pat Gowen G3IOR's photograph of Roger G3LDI, Joe G3ZCZ/W3 and on the right Peter G0GSZ.

## PACKET PANORAMA

Magazine, the circumstances of MGURC, in respect of the lack of modern equipment and the difficulty obtaining hard currency to purchase such equipment. Mr Wayne Yoshida of Kenwood and Dick Ross, Publisher of CQ, responded with a joint donation of a TS-680 and (220V) PS-430 power supply to UZ3AXD.

At the invitation of the University, Bernie flew to Moscow on March 28 to give lectures and seminars to the Russian Parliament and local councils. He delivered the gifts to UZ3AXD, as well as other pieces of equipment donated by US amateurs for their Soviet amateur colleagues.

Given the reciprocal callsign of UT4U/N3CBW in Kiev and UA3A/N3CBW in Moscow. Here he operated a packet BBS, from his Hotel room, with the help of local amateurs. He was also, of course, the first foreign guest to take advantage of UZ3AXD's 'new' station.

Bernie also added this message from Vyacheslav RW3AA, "Moscow State University attracts the



Fig. 2: The station of UZ3AXO, Vyacheslav RW3AA on the left of the standing group, Bernie N3CBW on the right.

brightest students and has a very active science faculty studying disciplines affecting electronics and radio operations. The lack of modern equipment at the University puts a damper on the contributions these talented people can make to amateur radio. The club hopes to attract and keep, resident 'brain power' for experiments benefitting radio amateurs worldwide.

"Most of the club's members are young scientists studying for their degrees. Their participation in UZ3AXD can only be to the advantage of amateur radio."

### One Of The Few

"The University Radio Club operates one of the few packet radio facilities in Russia, and worked through a v.h.f. link with RK3KP, a major h.f. link for Europe, and RS3A. Your GB7LDI has forwarding with RK3KP, while RS3A was the major link to North America, via 4X1RU in Israel. However, with the departure of the station chief RA3AT last June, RS3A closed down its operations. We would like to fill the void in packet operation, created by this shut-down, but don't have the necessary computer

European radio amateur users may register copies of Landlink, cost £24.00 (Sterling inc VAT etc), and obtain support from Terry Dansey at ReadyCrest Ltd.
PO Box 75, Chatham, Kent ME5 9DL, England Most credit cards are accepted by ReadyCrest. Tel: (Voice) on 44 (0)634 687168
FAX: 44 (0)634 687178
DATA: (BBS) 44 (0)634

equipment. Perhaps in the future some help will be forthcoming".

### Morse Or Packet

200931

"Listen for UZ3AXD on the h.f. bands for s.s.b. or c.w. or send a packet message to UZ3AXD @ RK3KP.SUN.EU and see what response you get! Best wishes to all from Vyacheslav (Slava) Lukin, RW3AA, Station Chief, MGURC".

As usual, news and views to G3LDI @ GB7LDI, QTHR or tel: (0508) 70278, 24-hr answering. HNY and Happy packeting.

For a copy of the Lan-Link /Paket4 review send an A5 stamped s.a.e. to: Paket4/Lan-Link Review, PW Publishing, Enefco House, Poole, Dorset BH15 1PP.

### Starting Frame

H-bit: A bit in the SSID of each digipeater address that causes packets to be repeated in the correct digipeater sequence.

Half-duplex: A physical or logical connection between two points over which data my travel in both directions alternately (one direction at a time). Hang-time: The transmission of an unmodulated carrier by a voice repeater after each transmission, used to indicate that the repeater is functioning; also called squelch tail.

Hardware flow control: Flow control that is controlled by the DCE (TNC) and DTE-originated signals on the serial interface between the two devices. HDLC: Abbreviation for High-level Data Link Control (see below).

**Header:** The non-data portion of a packet frame. The header precedes the data portion of the frame.

Hex or Hexadecimal: A base 16 number system that uses the symbols A, B, C, D, E, and F to continue after the numbers 0-9.

High-level Data Link Control (HDLC); An ISO (for ISO see below) standard as defined for the Link-layer of OSI-RM.

I frame: Abbreviation for Information frame (see below).

Immediate command: A command that causes the TNC to perform a task immediately

Information field: The field in an AX.25 frame that contains the user data. Information frame (I-frame): An AX.25 frame that contains user data.

Input frequency: The operating frequency of a full-duplex repeater's receiver and a user's transmitter.

Intelligent terminal: A DTE that provides numerous support functions as well as basic input and output functions.

International Organisation for Standardisation (ISO): An international organisation responsible for formulating computer communication and other standards.

ISO-3309: An international standard enitiled, "Data communication - Highlevel data link control procedures - Frame structure."

## Back in the August issue I mentioned the difficulty people were having with unlicensed TV transmissions in Kent. I had a phone call from the DTI's investigation branch who said that thanks to reports received, this pirate had been silenced. A letter of thanks was sent to the Kent Television Group.

The DTI pointed out that any abuse of the amateur spectrum should be reported to them either direct or better, via the Amateur Radio Observation Service (AROS). It is essential that precise details of dates, times, frequencies, modes and the nature of transmissions are given, otherwise the authorities cannot investigate. Reports to AROS should be sent to G3STG (QTHR), marked 'AROS - Confidential'.

### **News From Kent**

The latest KTG newsletter notes that following the recent tests from G4CZJ's QTH at High Halstow, it has been decided to seek a site on the Hoo peninsula. A suitable building 60m a.s.l. has been located, and discussions are under way with the owners. In the meantime the repeater will continue as a manned facility from High Halstow.

Construction of new equipment for the repeater GB3KT, to replace items borrowed to get the project off the ground, is proceeding apace. Nick G8NAV has donated a power supply for the transmitter. The transmitter driver is a Solent unit, with a crystalcontrolled p.l.l. unit donated by lan G4MLY. The receiver is being built by Chris G8GHH, complete with interdigital filter, GaAs-f.e.t. pre-amp and crystal-controlled local oscillator. A Camtech video i.f. board is also being used. The control logic is based around BATC Teletron and Cropredy modules; video and audio switching is being prepared by Brian G6PKS. Further news can be had from G4AYT, G4CZJ or any other members of the Group.

### Software Subjects

It's software subject time. Do you remember the plea from Mr Everall G6FTA asking about the Amiga computer package called 'AVT Master'? He was inclined to order it from the States but was told by the American distributor that the US version wouldn't work in the UK. As a result he paid nearly twice the price for the UK version, only to find that (you guessed) it is a raw NTSC product and identical to that sold in the States.

So you - but not G6FTA - can save your pennies by ordering direct from an American retailer (the distributor refused to sell direct). Despite all this, it is a marvellous program by all accounts. G6FTA says the picture quality is breathtaking and the resolution is so good that you have to use the enlarge mode to see all the detail

## The World of ATV

Andy Emmerson G8PTH discusses pirate stations, Amiga software and slow-scan TV, before turning to Warsaw Satellite TV and a video aimed at beginners.

(zooming in on part of the image). He has now sent off for an Overview board from Florida, which has an interface for picking up microwaveweather Fax pictures. He says you should be aware that these programs gobble up the computer's memory and you will probably have to add two megabytes of RAM to make them work.

Finally, he says a fellow Amigan rang him from Scotland and offered some other programs but never got in touch again! So whoever that was, if you're reading this, would you please give G6FTA a ring. That goes for anyoneelse interested inswapping public domain software for weather, Fax and SSTV applications. His number is (0992) 27166, and if you do get intouch, don't forget to tell us as well!

### Narrow Band

I don't get to mention narrow band television here very often, so it is perhaps worthwhile giving them a plug. They deal with systems of narrower bandwidth than slow-scan TV, but it's not all Nipkow discs and the like.

In fact some of the members use state-of-the-art technology to get their picture on the screen. Jeremy Jago of the NBTVA (Narrow Band Television Association) tells me people have even copied broadcast television's sound-in syncs technique.

There is room during the frame

suppression signal for a little bit of toneburst, leading to the development of (wait for it) Morse in syncs! They will, however, strive to avoid being submerged under a flood of naturally incompatible individual modes.

If you'd like to learn more about how much can be achieved with NBTV, send an s.a.e. to Mr N. Reynolds, Narrow Bandwidth TV Association, 6a Collingbourne Road, London W12 0JQ.

### Warsaw Correspondent

Stanislaw Pazur, our regular correspondent from Warsaw, seems to have caught the sun while basking on the shore of the Baltic Sea. However, he has acquired a 1.3m aluminium offset satellite dish and looks forward to installing this soon.

Stanislaw can already receive Astra 1A, 1B (H polarisation), ECS II F1 and ECS II F2. He says he has also seen transmissions via the ECS I F5 satellite at 21.5° east from Lomia, during the visit to Poland of Pope John Paul II.

### Satellite Tape

A new VHS video tape I've just receivedgives anhonest-to-goodness entry-level introduction to satellite television, which can be an absolute minefield for the unwary. Many ATVers may well be considering

branching out into this area but would like a quick rundown on what's involved first. If so, *The Dish Doctor's Guide to Satellite TV* should be of interest

This guide is different from most tapes you can buy on satellite TV. For a start, it does not tell you how even a Novice can save hundreds of pounds by installing their own system, instead it suggests you leave it to an expert (wise advice for beginners!). Secondly, it's not a stuttery shambles knocked together on a flickery, fuzzy camcorder; this is a professional broadcast-quality job with two cameras and a professional lighting and sound crew (and it shows!).

On this 60-minute tape the viewer is taken through the process of having a satellite TV outfit installed in the home, through choosing the best location for the dish to the setting up of the equipment for best picture (and minimum patterning on the TV screen).

Presenters of the the serious contentin the tape are the well-known writers Peter Pearson and James Whale. Peter Pearson is the 'Dish Doctor' of Satellite TV Europe magazine, who in my opinion consistently writes sane reviews and articles. He comes over very well, and the viewer is also treated to a visitto his dish farm in rather more down-to-earth surroundings than James Whale's pad. All explanations are practical, using melons and hatpins plus computer graphics to illustrate the points!

Altogether, it's an absorbing hour's viewing. Some of the presenters' fluffs are left in and turned into jokes, and the programme loses its authority somewhat when the crew start joining in the interview (but JW upstages them). There are also some rather unsubtle plugs for products and publications, which make you wonder if this was originally intended to be a sponsored video. It's not a freeby, though, and at £14.95 it's fair, but not outstanding value for money. Specialist interest videos can never be as cheap as sell-through films, though, and I suspect you won't regret parting with your cash for this tape.

The Dish Doctor's Guide to Satellite TV - Volume 1, starring Peter Pearson and James Whale, is released on 1 November 1991, price £14.95 plus £2 post and packing. The tape is available by mail order only from 3P Video, 6 Greenhow Park, Burley-in-Wharfedale, ILKLEY, Yorks LS29 7LZ.

TPAC

Who's that guy on the right? He looks familiar, doesn't he? Of course, it's James Whale and together with 'Dish Doctor' Peter Pearson he presents a video guide to satellite television (details in the article).

=Reg Ward & Co Ltd. 1 Western Parade, West Street, Axminster, Devon, EX13 5NY.
Telephone: Axminster (0297) 34918

Yaesu	1		ICOM			KENWOO	D
FT1000 HF Transcelver   FT1900 HEW HF Transcelver   FT197 HF Transcelver   FT197 Total Models (767)   FELT67(72) Zm Models (767)   FELT67(73) Speaker   FT197 Speaker   FT198 Speaker   FT198 Speaker   FT199 Speaker   FT19	2995.00 (10.00 192.89 14.00 192	C7514   C7735   C773	HF Transceiver HF Tra	1535.00 1 1000.00 1 115.00 0 115.00 0 155.00 0 1	10.00	MEW HE Transceiver HF 9 Band Gen. Cov. TX/RX HF 9 Band Gen. Cov. TX/RX HF 9 Band Gen. Cov. TX/RX HF 6 Ben. Cov. TX/RX HF 6 Ben. Cov. TX/RX HF 6 Ben. Cov. TX/RX HI 6 Ben. Cov. TX/RX HI 7 Ben. Cov. TX/RX HI 7 Ben. Cov. TX/RX HI 8 Ben. A TX/POwer Meter Power Supply Speaker 10/160 Z4W Linear 2 m Handheld 2 m 7 Ben. Handheld 2 m 7 Ben. Handheld 7 Ben. Handheld 7 Ben. Handheld 7 Ben. TX/RX HI 8 Ben. Coverage HF/RX HI 8 HANDHEL 2 m Z5W M/M Mobile VHF/UHF Transceiver Gen. Coverage HF/RX HI 8-174 HHI Coverter (R2000) HEW 2 m/T/Dcm. FM Mobile 2 m FM Mobile S5/10/SW 7 Com. FM Mobile 2 m FM Mobile S5/10/SW FM Coverage HF/RX FM Gen. Coverage HF/RX HI 8 HANDHEL 2 m FM Mobile S5/10/SW FM Gen. Mobile FM Gen. Michael FM Gen. Ben. Michael FM Gen. Ben. Michael FM Gen. Ben. Michael FM Gen. Ben. Ben. Ben. Ben. Ben. Ben. Ben. B	2995.00 (10.00) 996.30 (10.00) 996.30 (10.00) 125.5.0 (6.00) 177.55 (6.00) 1485.00 (6.00) 1485.00 (6.00) 1485.00 (6.00) 1485.00 (6.00) 1525.30 (6.00)
MH12A28 Speaker Mic Miniature (23/73/727)  FR60900M 60-959MHz Scanning RX	31.73 (2.5 31.73 (2.5 520.06 (10.5	0) R1 0) R72	150kHz - 1300 MHz RX NEW HF RX 5000KHz-1800MHz	365.00 659.00 (	(6.00) (10.00) (6.00) HANSEN	- SWR/PWR Meter	s ——
PASSOUND COME Supply for USE OF PASSON COME Supply for USE OF PASSON COME A CARL A CAR	25.54 (2.5 22.32 (2.5 35.19 (2.5 649.00 (10.0 102.18 (4.0 60.28 (3.0 21.46 (3.0 90.95 (3.0 25.54 (3.0 20.42 (3.0	0)	Straight key (adjustable tension) Straight key (Brass) Straight key (Brass) Straight key (Brass)	50.75 26.75 29.50 26.00 27.00 100.00 91.50 37.80	JD110  Oscar 1718  Yaesu Y550 (4.00) Yaesu Y5500 (4.00) Comet C0120 (4.00) Comet C0120 (4.00) Comet C0270 (4.00) Comet C02700 (4.00) Dlawa CN101 (4.00) Dlawa CN103N (4.00) Dlawa CN103N	1.5-150MHz 3.5-150MHz 1.6-60MHz 140-525MHz 140-150,430-450 1.8-200MHz 1.6-60MHz 1.6-60MHz 1.6-150MH	16.50 (3.00) 27.45 (4.00) 95.00 (3.00) 83.00 (3.00) 36.75 (4.00) 76.60 (4.00) 79.85 (4.00) 79.85 (4.00) 69.95 (4.00)
YH1 Lightweight Mobile H/set-Boom mic SB10 PTT Swiich Box 270/2700 — Antennas	29.38 (3.0 22.48 (2.5	0) MK 784 0) MK 788 STARMASTER Dewsbury	Squeeze key Squeeze key Electronic Keyer Unit (No Paddie)	25.50 35.75	(4.00) (4.00) CS2ET CS201GS (4.00) Camel CSW20 (4.00) T25	Miscellaneous 3 Way S0239 Switch 2 Way 'n' Skts Switch S0239 switch	12.95 (4.00) 27.50 (4.00) 26.50 (4.00) 11.60 (3.00)
DSC770 70-700MHz RX Discone D130 26-1300MHz Discone Jaybeam TB3 Mkill 3e HF Tribander	25.50 (6.0 76.65 (6.0 403.10 (10.0	O) Dewsbury O)	Electronic Memory Keyer (No Paddle)  Rotators -		T100 T200	30W Dummy Load 190W Dummy Load 200W Dummy Load Wavemeter 120-450MHz	11.60 (3.00) 50.00 (3.00) 66.50 (3.00) 27.84 (3.00)
Crestive	305.00   10.0 357.00   10.0 46.49   (6.0 56.00   (6.0 76.85   (6.0 101.18   (6.0 26.00   (4.0 55.76   (6.0	0) G250 0) G400 0) G400RC 0) G600RC 0) G2000RC 0) G2000RC	Light Outy Medium Duty Medium Duty Medium Duty (Round Face) Medium/Heavy Outy Heavy Outy Elevating Rolator Azimuthkievatina	454.80 203.00	(6.00) WAI (6.00) PK232 (6.00) Datong D7D (6.00) Datong FL3 (6.00) Datong FL3 (6.00) Datong ASP (6.00) Datong ASP (6.00) Datong ASP	Wavemeter 120-45UMHz PackeURTIY Terminal Morse Tutor Audio Filiter Audio Filiter/Autonotch Processor 4 pin Processor 8 pin Active Antenna	27.84 (3.00) 319.95 (4.00) 66.36 (4.00) 102.07 (4.00) 153.21 (4.00) 97.01 (4.00) 97.01 (4.00) 81.09 (4.00)
Instant credi	it available	Acce	OPEN TUES-SAT 9.00-5	.30	STOCK ITEMS USUA	ALLY DELIVERY/INSUR	IANCE PRICES
VISA Mail/Telephone order by Cheques cleared before			(CLOSED MONDAYS LUNCH 1-2pm	) DE	SPATCHED WITHIN	48HRS IN BRAC (E&O	



Unit 5 **Parsons Green Estate Boulton Road** Stevenage Herts SG1 4QG

MANUFACTURERS OF: AMATEUR RADIO EQUIPMENT **ACCESSORIES & FILTERS** 



### MAIL ORDER DEPT.

Stock Items Normally Despatched within 48 hours 21 days latest

TEL. 0438 351710



### **BRITISH DESIGNED & BUILT**

2 METRE MOBILE **TRANSCEIVER** 

£193.75

### BRIEF SPEC.

- ★ 2 Mtr FM Transceiver
- ★ Supply Voltage 13.2V
- ★ Channel Spacing 25kHz
- \* Pre-Programmed Channels
- ★ Tone Burst Facility
- ★ TX. Output Power 25 & 5 Watts
- ★ RX. Sensitivity >0.4μV
- \* RX. Audio Output 2 Watts
- ★ Listen on Input for Repeater Operation

Can be Factory programmed to start up on PACKET CHANNELS

### 20 CHANNEL FULLY SYNTHESISED 4 METRE NOW AVAILABLE

ALL PRODUCTS ARE AVAILABLE FROM US DIRECT MAIL ORDER OR WHY NOT MAKE USE OF OUR ACCESS & VISA FACILITIES TO ENSURE MINIMUM DELAY Props RT & VEL Wagstaffe.

ALL AKD PRODUCTS CARRY THE USUAL AKD 2 YEAR GUARANTEE, PRICES QUOTED ARE CORRECT AT TIME OF GOING TO PRESS AND INCLUDE VAT

Technical Adviser: John Armstrong G8MVH



TRADE ENOUIRIES WELCOME TRADE ORDERS CAN NOW BE PLACED FAX ON 0438 357591

### THE VINTAGE WIRELESS BOOK LISTING

Published regularly containing 100s of out of print, old and collectable wireless and TV books magazines etc. Send four first class stamps for next copy of £2:50 for next four issues.

### **SCOOP PURCHASES**

EARLY WIRELESS By Anthony Constable. This excellent book retraces the paths of history which culminated in the final appearance of the wireless set. Many early sets are illustrated. Much information for the the wireless historian. 167 illustration and laminiated boards. Brand new. £8.50 +

CLANDESTINE WARFARE By James Ladd and Keith Melton This Informative book studies, weapons and equipment employed by SOE and OSS in WW2. Including a chapter on radio communications equipment with photos of tranceivers etc., and a chapter on collecting military and industrial Intelligence, selection, training and sabotage. Large format. Brand new. Published £14.95 OUR PRICE £9.95 + £1.50 p&p.

SECRET WARFARE THE BATTLE OF CODES AND CIPHERS By Bruce Norman. A detailed outstanding work with emphasis on the development of modern intelligence and the use of codes and ciphers. Throws light on top secret strategies of code breaking including WW2 stratagies includes a history of codes. Clear and concise analysis. Extensive use of diagrams one of the few books on cryptography previously unpublished material. Brand new. £4.95 including post.

VINTAGE VALVES A listing of new and unused valves of all types 1925 to 1975. SAE for list with your requirements. WANTED: PRE 1975 wireless books, magazines, catalogues any printed



### CHEVET BOOKS,



Dept PW, 157 Dickson Road, Blackpool FY1 2EU Tel: (0253) 751858.

### R. W. GRAPHICS

The Birthday Shop, Market Hill, Braintree, Essex CM7 6HG



Tel: (0376)20991

### DIARIES

Amateur radio diaries with navy or maroon covers A5 Desk - £4.20 + 80p p&p - Pocket - £2.70 + 50p p&p

### **LOG BOOKS**

Containing amateur radio information 50 page £1,65 + 60p p&p - 100 page £2,65 + 68p p&p

### D.I.Y QSL CARDS

£2.55 + 70p p&p per 100 Please send for samples

## *NTERPRISE* APPLICATIONS WA2 8QP

**5 Clarendon Court** Winwick Quay Warrington Tel: (0925) 573118

### MK.II MICROREADER



The easiest way to receive CW & RTTY without all the fuss of computers. Just plug into your speaker socket and switch on. The Microreader automatically decodes both amateur and commercial stations displaying the received text on

its own LCD screen. The Microreader also incorporates a MORSE TUTOR facility that allows you to check both your receiving and sending performance. £170.00

### **BP34 AUDIO FILTER**

Someone once said that this filter is too good for amateur radio use. We, along with hundreds of BP34 users would disagree. The BP34 combines ease of use with a degree of performance not found in any other filter. Exceptionally sharp cut off and guaranteed 80dB stopband attenuation make this filter a must for the more serious user.

### **RS232 DISPLAY**

Don't tie up your computer while monitoring. This new unit will display, store and print messages sent via the RS232 output from the MICROREADER or PACKET TNC. Text is stored in memory and at the same time displayed on the large 160 character backlit screen. A unique scrolling facility allows you at any time to scroll back and forth through over fifty screens of text messages while still receiving data. The display incorporates a PARALLEL PORT that allows printing of all or selected sections of text at the touch of a button. £185.00

### **BP12 DATA FILTER**

A compact low power filter specifically designed for data applications such as CW, RTTY & HF PACKET. Both audio and TTL tone data outputs are provided. Ideal for use with computers. £44.00

All products are guaranteed for two years and all prices include VAT and postage and packing.



## 0692-650077 EASTERN COMMUNICATIONS





AOR AR2800 Base/mobile scanning receiver featuring coverage from shortwave to microwaves 500kHz-600MHz & 800MHz-13000MHz. All mode AM, FM-N, FM-W, and built-in BFO for USB, LSB, CW. 1000 memories and 10 search banks. Operates from 13.8V DC. Supplied with AC adaptor, DC lead, mobile mount and telescopic aerlal.



AOR AR3000, Unique top of the range wide band scanning receiver. All mode AM, FM-N, FM-W, USB, LSB, CW. Frequency coverage is 100kHz-2036MHz with no gaps. Supplied with telescopic aerial, 13.8V DC lead, and AC power supply.



AOR AR2000. Hand-held wide band scanning receiver. Improved specification. Continuous coverage 500kHz-1300MHz. AM, FM-N, & FM-W modes. 1000 memories and 10 search banks. Supplied with internal nicads, or can be powered by dry cells. Power and charge from a cigar lighter socket with lead supplied. AC charger and case in-

For the largest selection of aerials, receivers transceivers and transcervers, visit the UK's largest amateur radio showroom. We also offer a 'next day' mail order service.

WE PAY TOP PRICES FOR G000 QUALITY EQUIPMENT.



YAESU

EVERYTHING FOR THE RADIO AMATEUR, + FAX, PHONES, COMPUTERS, ANSWERING MACHINES & CAR PHONES RETAIL SHOWROOMS OPEN TUESDAY - FRIDAY 9.00 - 5.30 - SATURDAY 9.00 - 4.00

KENWOOD



### Having difficulties with THE RAE?

PWT Electronics have produced a 3 hour video on "RAE Maths ONLY" to help with the RAE Exam. ALSO: RAE COURSE on video.
Contains nearly all you need to know for the Radio Amateurs Examination. Both videos £25.00 each incl. p&p. VHS only.

PWT Electronics, 21 Elmbank, Buckfastleigh, Devon TQ110DN Telephone: (0364) 43433

AVO Model 8 Multimeter with case & leads £40.00 500V Meggers £35.00 Navigational gyroscope assemblies. Bausch & Lonb twin turret ...£250.00 large bench microscope. 240V/110 1kW transformers (not cased) ....... A quantity of government surplus instruments, oscilloscopes, etc. Send SAE for lists. VAT extra.

AC ELECTRONICS,

17 Appleton Grove, Leeds LS9 9EN Tel: (0532) 496048

PLEASE MENTION PRACTICAL WIRELESS WHEN REPLYING TO ADVERTISEMENTS.

### SRW KILOWATT LOUDENBOOMER

400 Watts output on all 9 H.F. bands, Internal mains P.S.U. Total Weight 6Kg, Only 14" wide, 10"deep and 5"high. Fits on MFI desk! Matches FT747 etc. DrIve with any 50 to 100 watt output rig. RF or hardwire switching. The power gain of a beam, on all the bands. At least 2 's' points! NOW ONLY £549 + VAT. For more details contact Steve Webb, G3TPW at:

S.R.W. COMMUNICATIONS Ltd., Astrid House, The Green, Swinton, MALTON, North Yorkshire YO17 0SY Tel: (0653) 697513.



## Back-Scatter

Last time I had important news from the USSR; this time however the big event has been the re-opening of amateur radio in Albania. Since the last ZA activity was more than 20 years ago, and that was an isolated event, I can imagine the size of the pile-ups on the first day.

Alas, it brought out all the worst instincts among Europeans. For the good of the hobby in the long-term it really is about time some licences were withdrawn to encourage better manners among the rest. It's no good us saying any one country is better - or worse - than any other. The plain truth is that amateur radio has a full complement of louts in every country where the hobby is generally established.

Again, we could all ask ourselves whether the biggest pile-up, (or the the most prestigious contest) needs spread over thirty or more kHz of the band, plus at least twice that space covered in splatter from overdriven rigs. There's no point in having the latest gear, if you have a signal that makes 20kHz or more unusable to the majority who aren't DX chasers? Do we really need to have our h.f. bands sound like a close relation to a metropolitan 144MHz repeater?

I'll pause while my blood-pressure drops!

### The Bands

From your reports, the bands have been difficult at times, but brilliant at others this time around. The sun seems to have 'done its thing' and restructured somewhat, with obbligato accompaniment on the A-index, which at times seems to have been well into the sub-storm level. That having been said, let's take a peek at the bands as seen by our various reporters.

### The 1.8MHz Band

The 1.8MHz bands isn't an area where I've been drowned in reports lately, so I welcome a word from John G3BDQ (Guestling) who included a photograph of his outside collection of antennas as 'highlighted' by fresh snow....the only thing that puzzles me is how he avoids the weight of wire crushing the housel And - they call it 'wireless!!' However, 1.8MHz activity produced contacts with Y25CG/P, SV8ZS (Zante Is), UA1ASM and UZ4PWA in one short session.

Angie GOHGA (Stevenage) completed several EU contacts but found more were spoilt by the QRN.

Turning to Ted G2HKU (Sheppey), I find Ted contriving to hobnob with a virulent 'flu bug which reduced activity all round, but ON7BW, HB0/HB9NL and UA9XKZ did find the rway into the log hereabouts. On a different tack again, Ted notes that he has been playing about with a home-brew 'magnetic' loop, and finds it very worthwhile. For example ON7BW, all

**HF Bands** 

Reports to
Paul Essery GW3KFE
287 Heol-y-Coleg, Vaynor, Newtown, Powys SY16 1RA

but unworkable on the vertical, becomes Q5 when the loop is switched in. The UA9 was inaudible on either vertical or G5RV, but 100% readable on the loop. Ted notes that Kent used to be known as Cone county, the garden of England but now it grows - motorway cones! Ted is seriously thinking about a helicopter to get to work.

As for the column, not a single entry in the log on Top Band, and precious little elsewhere. However, I had a pleasant natter one day with G4AKY (Sevenoaks), who is now up to around the 170 countries mark on the band but comments that activity seems to be a hit down.

### The 3.5MHz Band

The 3.5MHz band is often another area ignored by correspondents. However, Eric GOKRT in Welling notes that he tried some slow CQs in the Novice portion of the band, but with no reaction; but his 2W of QRP, fired into 25m of wire and a counterpoise, connected with DL3WL/P, DL4YEE, GW8NV, ON5OO, ON4VM, PA3FUW and 13 Gs. There were two-way QRP contacts with GOAXE, GONTR, G2DAN, G3KDO, G3MJX, G3NGA, G3YHO, G4VXJ, G4ZXN and ON5AG. Interestingly, when Eric got back from hols, there were no contacts to be had and investigation showed a vine had wound some tendrils round the antenna. By cutting them away, normal service was resumed.

Angie GOHGA raised a string of EUs on the key, and then did a QSY to s.s.b.

to work G4EVI.

Now we turn to c.w. addict Pat ON7PQ (Kortrijk) who mentions his contacts with JA1HQT, JR3QAK, HF0POL, KP2A/KP5, VP8GAV, CX3SR, CX4GL, LU2BRG, LU6HGC, PY2NQ, ZS4TX, JJ1VKL/4S7, 4K1AFM, 4K1A, 5H3RA, FG5CW and 6W1QB.

There was just a singleton for John G3BDQ, who used s.s.b. on ZL1RU just to satisfy himself the antenna still worked!

### The 7MHz Band

Our local GB50ATC day, on September 28, was it may be recalled 'blessed' with a leak in the cloud cover. However, one of the funniest things I have seen in years was GW3JSV attempting to work 7MHz s.s.b. while right outside the operating tent the band were doing their drums and fife performance. Would the safety valve blow, or would the boiler burst....?

Serious 7MHz activity was the order at Pat ON7PO, where 8P9AP, KP2A/ KP5, XYORR, 9L1US, JWOCX, C9RAA, S79HX, 9K2ZZ, VP5VEP, Z21HS, HK3CAA/HR1, 4K1AFM, PJ5/N4XO, LU1ICX and ZA1A were all entered in to the computer.

For Angie GOHGA the big one was ZA1A, but she also raised a string of East coast Ws, UA9YS and lots of Scandinavians in the daytime. Coming down to just 20W, she made it to UA9CDV, UA9CLB, EA9GK, NU1T/EA8 and ZX3RF, who said he was in Moldavia. We reserve judgement on this one for the moment, since no-one

else reports a similar one.

Now, to another offering from Eric G3LPS (Blackburn), all 7MHz c.w. Eric says he will put his T1154 back on the air this winter to complete a 7MHz WAC with it, but alas every time he uses it he gets letters asking for modification data! The E-W path has been more in evidence this time, and a rare 0400 foray upon the band paid off with contacts to Swaziland and S. Africa. CW contacts were completed with CO7MF, T77Z, 4K1B, UA70XWV, PU1LOG, VK5FE, CX3EU, HF0POL, UY7U, UJ1K, VS6WY for a Gotaway, ER50PQ, PY6ML, PT7VJD, both these being QRP, HBO/Y81XH, 9H8F, UAOWB, UF6FAL, YCOUNC, 4K1ADQ, 3DAOBK, Z\$1QD, ZS1AAX, LU2XR, IA5/IK4DCT (IOTA Eu 28), JW0GB (YL Laila), RY0B/UB5BAX, DK7VW/5B4 who was using QRP at 2W, UJ8JMM, UA0QFC, UA0QE, U0AG, UM8NC, JW/DJ5PA, JE1CGC, UA0ABB, UL7FCG, 9K2ZZ, UA2/ RC2ARK, RK9UIF, R420A, UA9ACQ, UI8IZ (Samarkand), CT0B (QSL via CT1CWT), TF3CW, OH3GZ/OF0, UI8BAA, JA7SN, UA0QFL, SV/W7SW, C9RAA, and PZ1AP.

John G3BDQ managed to work up a little enthusiasm for the band, so that he keyed with 4X6KK, JA6CPD and ZA1A. The latter were listening up over about 50kHz or more, while on the transmit frequency people were sending 'pirate', jamming with strings of dots or key down, and the rest. But during a brief window, while the jammer rested his tired fingers, John managed to nip in and complete a QSO.


### The WARC Bands

A new reporter to start us off on the WARC bands is GOKDZ (Thirsk), who has inverted-yee antennas for 10 and 18MHz. Most operation is on 10MHz, where the c.w. sorted out ZL2AGY, ZL4HB, VK3VJ, JA3REK, HC5AI, FM5WD, JW0CX, HF0POL, YS1AG, 4K2OIL (Franz Josef), HI8A, WA6VNR, AA6PG, strings of East Coast Ws, UA0JH, and OK4DWJ/MM of the coast of Peru who dished out a report of RST599 plus ten. As for 18MHz we find ZD8LII, ZD8WD, KH6AFS, JA8LP, UG6GAK, HI8A, PT7AQ, KP2A/KP5. V85FC, 5H3RA, HF0POL, UA0FZ, TF3CW, DX7XG/7P8 and JA4ICZ/MM off the west coast of VK.

Vince 9H1IP went on 24MHz to raise 9K2ZZ, 3X0HNU, RJ4X, 0Y0FF, UI8DX, HC8GR (Galapgos), VP5VEQ, YL2AG, VP9MN, VP2MR, V63AO, UF6FL, 7Z11S, 5H3RA, and 4J3GM; while on 18MHz the tally of scalps was 0D5ZZ, UL7ACI, 9M2HB, 9K2ZZ, 4S7EA, LY1BY, VV5DEH, HK4EB, UF6FL, VP8GAV, 3C1EA, and VP8CFM (S. Orkney).

Next we return to Ted G2HKU who looked on 10MHz and found TK/DL8NBH, OY7ML, HB0/HB9NL and K3SEW. For 18MHz the score was U0AL, and on 24MHz TA2AO was worked - all c.w.

Mary GONZA (Kirkby-in-Ashfield)



John G3BDQ's outside collection of antennas, as 'highlighted' by fresh snow!

### Back-Scatter REQUEST OUR COLOR AWARD FOR 9

SEND 5\$ OR EQUIV TO ONGBY

CONFIRMING OUR QSO/SWL RPRT

TO RADIO	PDE1	DATE	3 1211	145	RST	MHz	NAME OF THE OWNER.	
	DAY	MONTH	YEAR	GIVIT			2 WAY	
					50		SSB	
ON6CQ							-EW	
	S - See		1	VY 73 E	S BEST	DX	2000	

PSE/TNX QSL VIA ONGBY

REGIE YAN 1 T

Coaststation Oostenderadio OST

province of WEST-VLAANDEREN





Meilleures salutations Schöne grüsse Kind regards

e beste groeten vanwege Oostenderadio



R.T.T. — Gewest van de radio maritieme diensten perronstraat 6 8400 oostende tel. (059) 70 65 65 telex 902 telefax (059) 70 13 39

stuck to s.s.b. to raise VU2RX, VU2XYL and TA2AK.

The letter from Don G3NOF (Yeovil) mentions side-band contacts with A45ZZ, EN50PQ, Z21CS, ZS6AIP/7P8, 5H3RA, 5N0CEP and 9M2HB for 18MHz. On 24MHz we find Don entering A25AA, JA1WPX, RO4OA, XYORR and YBOMCA into his log.

John G3BDQ only tried 10MHz where he made it on c.w. to JA1UQP.

We start the ON7PQ list on 24MHz, where Patmade it out to 5W1JU, FY5FA, A45N, VP2EXX, FR5EL, JT/K5VT, 9Y4KB, XYORR, ZD8WD, 5H3RA, 8P9FF, JT1CD, VK2DXI/9M2, 4K1A, UI8DX, V63WW, V85FC, and C9RAA. For 18MHz the tally included UZ8FO, UM8MBA, KL7KJ, KP2A/KP5,4K1ADQ,VS6WV,GU3MBS, XYORR, KC6WW, JW/J5PA, 7P8FE, VU2FWW, TF3CW, FY5FA, V63WW, CO6CG, ZK10Q, 9K2ZZ, 4K1A, 3B8FE, V85FC, ZD8LII, 7P8RQ, FG/F6DGT, C9RAA, S79HX, JT1CD, KH6AQ, HC5AI, C21NQ, 3C1EA, and FW/AA7AF. Down to 10MHz now, for NI6T, KP2A/KP5, VP8GAV, J3/AE6I, ZP6CW, XY0RR, 707TA, JW0CX, V85FC, C9RAA, SV/ W7SW, 9K2ZZ, 4X4MU, VK6HD, FR5FI, 4K1AEM, JJ1VKL/4S7, KP2A, PJ8AD, 9Y4SD, PZ1DV, CO6CG, YS1AG, HC5AI, ZD8LII, UF6FEI, UD850DZ, VS6BI, HF0POL and KC6WW.

### Contests

Early warning of the CQ WW 160 Meter Contest. The c.w. leg is over the weekend of 24-26 January 1992, and the sideband one February 21-23, between 2200GMT on the Friday to 1600GMT on the Sunday. Use of packet, a spotting net, or a logging assistant makes you a multi-op; use of a computer in the station does not. Log sheets to be 40 contacts to the page, ruled columned for date, GMT, RS(T) each way, multiplier claimed, and points claimed. Dupe/check sheets required if more than 200 contacts, or the entry is used as a checklog only. Include a summary sheet and signed declaration, printed name and mailing address. If a computer log, you must include a legible print-out. Score two points for a QSO in own country, five points same continent, 10 points other continent. The multiplier is the sum of each USA state, VE area (13), DX Country, and maritime mobile. Final score is QSO points total times sum of the multipliers. Canada and USA as such do NOT count as a multiplier. Unacknowledged duplicates or unverifiable contacts may each be penalised by three contacts, a second multiplier may also be lost for each one so removed. If the corrected score shrinks by 3% or more, disqualification may be considered, also for violation of license regulations. Mailing deadlines, for the c.w. contest February 28, for the s.s.b. leg March 31. Address Donald McClenon N4IN, 3075 Florida Avenue, Melbourne, FL 32904, USA. Please indicate c.w. or s.s.b. on the envelope.

We're too late on the shelves to remind you of the CQ WW DX Contest Phone leg, October 26/27, but November 23/24 is the time for the c.w. leg. One-hundred watt stations are in the QRP class, while QRPp operators below 5W r.f. output go in a separate QRPp listing. Categories, single-op single or multi-band (one operator, no assistance from any form of DX alerting assistance, only one signal at a time); Single-operator assisted permits use of DX spotting aids. In either case all functions in the station performed by one operator. Multi-operator, (a) single transmitter, all band only. Multimulti, (b) with only one signal and running station during the same period defined as 10 minutes. Multi-multi with all transmitters located within a 500m diameter circle OR within the property limits if greater. All antennas must be physically connected by wires to transmitters and receivers. Team contesting: a group any five operators in the single-op category. A station can only be on one team per mode. Exchange RST plus CQ Zone number. Score one point for each country in own continent, three for different continent. Multiplier one for each different zone contacted on each band plus one for each different country. No QSO points for a contactin your own country

but such contacts may count for multiplier credit. Final score equals total of QSO points times the sum of your zone and country multipliers. Logs at 80 contacts per sheet, clearly showing dupes. QRP and QRP/p stations to show this on the summary sheet, as well as the usual details and declaration. Usual disqualification rules. Logs to be postmarked by January 15, addressed to CO Magazine, 76 North Broadway, Hicksville NY 11801. Indicate phone or c.w. on the envelope.

### The 14/21/28MHz Bands

I've already over-run our space, so....!

Firstly a voice from the past is Chris G4LDS (Burnham-on-Crouch) who used to write from Chelmsford a decade or so ago. Now he has an FT-707 and a home-brew 3.5-28MHz trap dipole in the loft. Thus Chris misses his beam! On 14MHz s.s.b. he managed to raise ZA1QA (QSL to Box 5 Komoro, Hungary 4622) and on 28MHz ZS6AIS/ P/7P8, EA6/DL6RDE, 9L1US, CX4GL, 5B4SA, SV3AQN, FR5DX, W1-0, CN8EC, VP8CDL, LU1CF and ZA1QA again.

On 14MHz c.w., Ted G2HKU gave UF6FJ, VK2APD, KA4IFF, VK2AYD, LU1AO, 4S7WP, VK2ALG, VK8AV, VK5CGB, GM4CXM/Y09, VE3AX, 9K2ZZ, YN/SM00IG, SV/W7SW (Corfu) and PZ1DY; S79MX was raised on 21MHz and on 28MHz the tally was KI6SV, TA2DA, 8P9AP, KB50G, 4Z4UW, LU5DOF, UH8BBU and 4K1A (Molodezhnaya Base, Antarctica).

Now Mary G0NZA, who on s.s.b. found VK7GK, VP2EXX, 5B4SA, HF0POL, KP4SF, VK4AEI/P (Fraser Island), ZA1A, D44BC and ZL3VK on 14MHz, while the 28MHz crop adds 5H3RSA, VP8CGH, TT8SA, HL1XP. 9K2NG,7Q7JWL,TA3PB,UZ9XWG and JA1SGX.

For Pat ON7PQ, 28MHz managed ZD9BV, XYORR, KHO/JA1SLS, 3B9FR, 4K1B, C9RAA, 3B8CF/3B7, ZA1A, YN/ SM00IG, CO8RL, G4AAL/8R1, Z21HS, OD5SK, ZD8WD, S79HX, 4K1A, FM4FZ, KP2J, ZD8LII, 5Z4FM and ZC4ZC. The 21MHz band accounted for A22GH, 8P9AP, UA0X/EK250RA, XY0RR, 3B8CF/ 3B7, FW/AA7AF, EZ0Z, C9RAA, RV9CBF/UA0K (IOTA As 61), HR1LW, TL8CP, HI8A, OK3CLA/5N0, 9K2ZZ, 3B9FR, TF3CW, 9X5HG, 7Q7LA, ZK10Q(N. Cooks), ZA1A, A71ND and 4S7WP. Finally on 14MHz we note C9RZZ, XYORR, EKOI, ZA1A, C9RAA, S79HX,3W/4K2OT,4K1B,4K1A,U100C, YN/SM00IG and TL8DJ - all c.w. of course.

Don G3NOF chose the s.s.b. mode; 14MHz for JT1BG, JY3ZH, P29DX, VKs, VU2PEP, VU2TDZ, XX9AW (QSLs to KU9C), XYORR, ZA1A, ZA1QA, 3B8FU, 3B8CF/3B7, 3B9FR, 3DA0AY, 4K4BG, 5H3DC and 9M8AJ. On 21MHz there were BY5RY, CP1FF, CP6RW, DU3RCM, ES10D/0, FF0XX, HL9Aa, OA4ANR, P29AS, P29DX, R06/RB5FF, TI2MEN, UA0FF (Zone 19), VKs, VK2DXI/9M2, VP2VER, VP9WS, WP4AZT, XW8KPL, XYORR, YE7T, ZA1A, ZL4AAG, 3D2AXV (Rotuma), 4J4GDN and 9M8FH. That leaves 28MHz, where Don booked in BY5QW, HR1RMG, JT1BG, KH0AC, KP2V, XY0RR, YC1FCC, ZA1A and 3B9FR.

Finally John G3BDQ, who looked on 14MHz c.w. to raise US8R, UJ8AH, UL8VWE, BV2DA, TJ1GG, JT1/KC7V, XYORR, V58AA and ZA1A, while 21 MHz c.w. made it to UA70XWW, HI8Z, FH5EL and OHOPQ.

### Vale

Finally a note to mention the passing of Frank Parkhurst BRS10663 of Yeovil, at 79. Frank was a founder member of the Yeovil club, who was a keen s.w.l. and constructor of receivers in the 1920s, and more recently had turned to HAB, with some 4020 heard out of the 4052 possible. The Yeovil crowd all mourn his passing.

### **Next Time**

That's yer lot for now. Apologies to all those whose lists were heavily pruned. Deadlines for coming issues are November 20 at the latest, then 10 December 1991 and 20 January 1992.



WE HAVE SEED A 100 % OSL TO YOU WIN BUREAU AND WE ARE LOOKING FOR FOR YOUR CARD, SO PLEASE QSL ONLY VIA BUREAU.

This special prafix is used by the Glubstation OROOST of the Coaststation OSTEND RADIO for celebrating the 40 years of Kingship by his Majesty King Boudewijn I.

### SANGEAN ATS 803A

### (Direct Key-in World Receiver with Quartz Alarm Clock Timer)

### SPECIFICATIONS & FEATURES

\* 150-29.999 continuous tuning with no gaps. Phase locked loop-double conversion Superheterodyne \* Full Shortwave/AM/SSB 150-29999kHz No Gaps! + FM 87.5 - 108 Mono/Stereo \* Five Tuning Functions: Direct Press Button Frequency Input Auto Scanning. Manual Scanning Memory Recall and Manual Tuing Knob \* Built-in Clock and Alarm. Radio turns on automatically at preset time.and frequency. \* Large digital frequency display. \* Fourteen Memories - Nine memory channels for your favourite station frequencies. Last setting of mode and waveband stored in 5 memories. \* Direct Direct Press-button Access to all 12 Shortwave broadcast bands. \* Two



Shortwave broadcast bands. \*Two
power sources - battery or AC mains
adaptor. \*General coverage of all
a.m. bands in LW/MW/SW (Dedicated Broadcast Band Coverage on
all versions) Plus of course the f.m. band for quality sound broadcasts in headphone stereo. \* SLEEP Function turns the radio on or off after an adjustable time of 10-90 minutes. \* Separate BASS and TREBLE controls for maximum

IREDLE CONTOS for maximum listening pleasure. \* External antenna jack for better reception. \* Adjustable r.T. GAIN control to prevent overloading when listening close to other strong stations or if there is interferenc. \* New improved wide/narrow filter (6/2.7kHz) \* b.f.o. control (Beat Frequency Oscillator)-enables reception of SSB/USB/LSB (single side band) and c.w. (Morse Code) transmissions. \* Illuminated display to facilitate night-time usc. \* Designed for both portable and Desk Top use. \* Five dot LED Signal Strength Indicator.

indicator.
DIMENSIONS: 29.2cm x 16.0cm (11.5in x 6.3in x 2.36in)
OUTPUT: 1200mW (10% THD) WEIGHT: 1.7kg (3.75lbs) Without batteries. Wide/Narrow

£109.95 + £5 check, test and P&P.

### S.R.P. TRADING



Manufacturers and distributors of communications equipment Unit 20, Nash Works, Forge Lane, Belbroughton,

Nr Stourbridge; Worcestershire.

Telephone: (0562) 730672 Fax: (0562) 731002 SHOW ROOM OPENING TIMES:

Mon- Fri: 9:00 - 5:30pm Sat: 9:00 - 1:00pm Callers welcome.

### **SERVICE MANUALS**

CTV ..... 1.50

BRC 200 Series Svc Man BC6468 Svc Man	CTV3.50 CTV1.50
TECHNICS	
	D Player 2.00 CD Play 2.00 Turn 1.00 Turn 1.00 Turn 1.00
SANYO	
CTP370/371 Svc Man CTP430/431 Svc Man CTP1101 Svc Man CTP6131 Svc Man CTP6130 Svc Man	CTV 1.50 CTV 1.50 CTV 1.50 CTV 1.00 CTV 1.00
PHILIPS	
N1512 Svc Man 611 Chassis Field Svc info 37 KT 2060 Svc Man 520 Series Svc Man VR2075 Svc Man VR2340 Svc Man VR6462 PPF Svc Man	VCR 4.00 CTV 2.50 CTV 0.50 CTV 3.00 CTV 3.50 VCR 3.50 VCR 3.00
PYE	MATEL 1.00
176 Svc Man CT 70171 Svc Man KT3 Chassis Svc Man System 4 Tech Svc Man PANASONIC	MTV 1.00 CTV 2.50 CTV 3.00 ÇTV 10.00
NV788 Svc Hints	VCR 1.50
NV788 Svc Man NV788 Training Man	VCR 3.50 VCR 2.00

BUSH

BC6240 Svc Man

NV2000 Svc Man

TC2203 Svc Man

TC2207 Svc Man

CTV 2.50
CTV 2.50
CTV 2.00
CTV 2.50
CTV 2.00
CTV 3:00
3.00
CTV 1.50
CTV 1.50
MTV 1.00
CTV 1.50
CTV 1.00
CTV 1.00
CTV 1.00
CTV 1.00
Steren CTR 1.50
ataPort Rad . 0.50

### **ABBREVIATIONS**

RAD	Radio
MTV	Mono TV
Turn	
Svc	
Man	Manual
Port	
CTV	colour TV
T/T	
Dir/drv	
Sys	
CTR Cassett	e Tape Recorder

Payment or part payment with stamps is accepted to a maximum value of 99p. No single stamp over

We have lots more available from manufacturers, Hitachi, Dynatron, Ferguson, ITT, Mitsubishi, Murphy, Radio Mobile, Sharp and Thorn. From 50p each. For full list, send 7" × 5" and SAE to address below. (Please allow 28

VCR .... 3.50

CTV ..... 2.50

Postal Oders and Cheques made payable to: PWP LTD

Box No. 21, Enefco House, The Quay, POOLE, Dorset BH15 1PP



### YAESU FT-990



Amateur Bands TX 160-10m. General coverage RX.. Upto 100W p.e.p. RF output. Automatic internal A.T.U. Internal mains P.S.U.

### ICOM IC-726



The advanced IC-726 is now here to expand your worldwide DX'ing contacts. Amateur operators of every level will enjoy this sophisticated yet easy-to use transceiver.

### **YAESU FT-650**

24.5, 28 & 50MHz All Mode Transceiver. Excellent value for money!

**ALWAYS A LARGE** SELECTION OF SECOND **HAND & COMMISSION** ITEMS IN STOCK.

The ULTIMATE RECEIVER!

NRD535 .....£1115 NOW ONLY .... £970

### **AUTHORISED DEALERS** FOR:

\* YAESU \* ICOM \* STANDARD \* \* YAESU \* ICOM \* STANDARD \*
REVCO \* G WHIP \* DRAE \* STAR
MASTERKEY \* WELZ \* DATONG
\* I.C.S. \* FAIRMATE \* YUPITERU
\* ALINCO \* AOR \* TONNA \*
JAYBEAM \*
SANDPIPER \* BNOS \* AKD \*
CAPCO \* REVEX\*

### INSTANT FINANCE AVAILABLE SUBJECT TO STATUS.

Prices correct at time of going to

### POINTS TO CONSIDER WHEN CHOOSING THE EMPORIUM TO BUY YOUR NEW RIG FROM:

 The largest selection of new and second-hand equipment in the North of England,

All demo transceivers are available for back to back tests enabling you to choose the make of model best suited to your

Adequate stocks of all

equipment kept.
4. 98% of all servicing and guarantee work carried out in house - often while you wait, therefore eliminating the 2 or 3 weeks delay while your equipment is returned to the main importer.

A friendly and expert advice service both technical and practical.

### HANDHELD SCANNERS

### HP-200



Most popular scanning handheld ever! If you don't believe us ask your friends, they probably have one.

£269

### MVT-7000



The very latest in a family of quality pocket scanners, coming with a super wide-hand continuous coverage from 100KHz - 1300MHz

### ICOM 1C-R1



A base station in a handheld scanner! Too many features to list, must be seen!

£369

### L FAVOURITES

- E	1
588	-
411	ю,
PLUS THE U	SUA
YAESU	
FT-1000	Top
FT-990	Ger
FT-767GX	HF
FT-650	δm,
FT-757GXII	121

IC-781

IC-735

IC-725

IC-5608 IC-2410 DR-590 C-528 DJ-560

IC-R72 IC-R71

op of the range eneral Rx, ATU, PSU F& 2/5/70 option 6m/10m, SSB,13.8V 12V General Covers Ideal for mobile us

HF + built-in ATU & PSU

All band transceit HF Gan. Cov. -12V Budget HF - 12V HF/5m - 12V DUAL BAND TRANSCRIVERS with LCD Keypad Dual receive/Display Inc. Airband Duel recei Extremely popular Great value for mo IC-W2E ICOM IC-R9000 IC-R7000 IC-R100 Another Icam winner

Unbalievable Can't be beater Budget scanner Budget HF Receiver

NEXT.

OUR AIM IS 100% SATISFACTION

**Amateur Radio** Communications, 38 Bridge Street, Earlestown. Newton-le-Willows. Merseyside WA12 9BA.

TEL: (0925) 229881 FAX: (0925) 229882

OPEN TUES-SAT 10-5PM 1 MILE FROM J23, M6 AND 41/2 MILES OFF J9, M62

RST MAIL ORDER CO. LANGREX SUPPLIES LTD, 1 MAYO ROAD, CROYDON, SURREY CRO 2QP.

### SPECIAL EXPRESS MAIL ORDER SERVICE

		EM34	10.00	PY33	2.50	I 6AS6	6.00	4000	
AZ31	£ p 4.00	EM81	10.00 2.50	PY81	1.50	6AS7G	9.50	6SC7 5SG7M	3.00 2.50
CL33	8.00	EM87	2.50	PY82		SATE	2.00	6SJ7	3.00
DY86/7	1.50	EN91 Mull	7.50	PY83	1.50	BAUSGT	5.00	6SK7	3.00
DY802	1.50		3.50		1.50	SAU6	2.50		
E88CC	6.95	EY51 EY86	1.75	PY88	2.00			6SL7GT	4.50
E180F	4.50	EY88		PY500A	4.00	687	4.00	6SN7GT	4.50
			1.75	PY800	1.50		4.00	5SS7	3.00
E810F	25.00	EY500A	3.00	PY601	1.50	698	4.00	6U8A	1.50
EABC80	1.95	EZ80	1.50	QQV02-6	19.50	68A6	1.50	6V6GT	4.25
EB91	1.50	E281	1.50	QQV03-10	5.00	6BA7	5.00	6X4	3,00
EBF80	1.50	GY501	3.00	QQV03-10 N	Au₹ 15.00	68E6	1.50	6X5GT	2.50
BF69	1.50	GZ32	6.50	QQV03-20A	25.00	68H6	2.50	12AT7	2.25
EBL31	12.50	GZ33	4.50	QQV06-40A		68J6	2.25	12AU7	2.25
EC91	6.50	GZ34 GE	7.50	OV03-12	10.03	6BN6	2.00	12AX7	2.25
CC33	7.50	GZ37	4.50	RIB	4.00	68Q7A	3.50	12AX7A GE	7.00
CC35	7.50	K761	7.50	R19	3.00	6BR7	6.00	128A6	2.50
ECC81	2.25	KT66	15.00	SP41	6.00	6BR8A	4.00	12BE6	2.50
CC82	2.25	KT66 GEC	35.00	SP61	4.00	6BS7	6.00	128H7A GE	6.50
	emens 2.25	K777 Gold L				6BW6	4.50	12BY7A GE	7.00
ECC85	3.50	WILL GOOD	P.O.A.	U19	10.00	6BW7	1.50	12E1	7,00
-0000		KTBB		U25	2.50				20.00
CC88 CC91	4.75		15.00	U26	2.50	6BZ6	2.50	12HG7 12GN	
20001	2.00	N78	9.00	U37	7.50	6C4	1.95	30FL1/2	1.50
ECF80	1.50	OA2	2.70	UABC80	1.50	6C6	3.50	30P4	2.50
ECH35	3.50	092	2.70	UBF69	1.50	6CB6A	3.00	30P19	2.50
ECH42	3.50	OC3	2.50	UCH42	4.00	6CD6GA	5.00	30PL13	1.50
ECH81	3.00	003	2.50	UCHB1	2.50	6CL6	3.75	30PL14	1.80
ECL80	1.50	PC86	2,50	UCL82	2.00	6CG7 GE	5.25	300B(PR)	120.00
ECL82	1.50	PC88	2.50	UCLB3	3.00	6CH6	6.00	5728	70.00
ECL83	3.00	PC92	2,50	UF89	2.00	6CW4	8.00	805	50.00
ECL86	1.75	PC97	2.00	UL41	10.00	606	3.50	807	5.00
EF37A	3,50	PC900	2.00		10.00	6005 GE	12.00	811A	18.50
EF39	2.75	PCF80	2.00	ULB4	2.00	60Q68	9.50		
EF40	5.00	PCF82	1.50	UY41	4.00	6EA8		812A	52.50
EF41				UY85	2.25		3.50	B13	27.50
	3.50	PCF86	2.50	VR105/30	2.50	6EH5	1.85	866A	25.00
EF42	4.50	PCF801	2.50	VR150/30	2.50	6F6	3.50	872A	20.00
EF50	2.50	PCFB02	2.50	Z759	35.00	6GK6	4.00	931A	25.00
EF54	4.50	PCFB05	1.70	Z803U	25.00	6H6	3.00	2050A GE	10.00
EF55	3.50	PCFB08	1.70	2D21	3.50	6HS8	4.95	5763	10.00
EF80	1.50	PCH200	3,00	3B28	20.00	6.15	3.00	5814A	4.00
EF86	5.00	PCL82	2.00	4CX250B	24.00	6J6	3.00	5842	12.00
EF91	1.95	PCL83	3.00		AC 62.00	6J7	4,00	6080	8.50
EF92	2.15	PCL84	2.00	5R4GY	6.00	6JB6A GE	15.00	6146B GE	15,00
EF183	2.00	PCL85	2.50	5U4G	5.25	6JE6C	12.50	6550A GE	15.00
EF 184	2.00	PCL86	2.50			6JS8C GE	11.25		
EH90	1,75	PCL805	2.50	5V4G	4.00	6K6GT	3.00	6883B GE	16.00
	2.50			5Y3GT	2.50			6973	11.00
EL32		PD500	8.00	5Z3	4.00	6K7	4.00	7025 GE	7.00
EL33	7.50	PFL200	2.50	524GT	2.50	6K8	4.00	7027A GE	12.50
L34 Phili		PL36	2.50	6/30L2	1.75	6KD6 GE	11.95	7199	10.00
L34 Sien		PL81	1.75	6A87	3.00	6L6G	8.50	7581A	12.00
L36	4.00	PL82	1.50	6AH6	4.00	6L6GCSYL	9.50	7586	15.00
LL80	25.00	PL83	2.50	6AK5	4.50	6L6GC Siemer 6L6GC GE	s 4.50	7587	23,00
L81	5.00	PL84	2.00	6AL5	1.00	6L6GC GE	9.50	7868	110.00
L84	2.25	PL504	2.50	6AM6	1.95	6L7	3.50	8068	15.00
L86	2.75	PL508	5.50	6AN5	5.00	6LQ6	12.50	8417 GE	11.50
EL91	4.00	PL509	6.00	6ANBA	4.50	6Q7	4.00	34.7 02	11.30
EL95	2.00	PL519	6.00	6AO5		6RHH8/6KN8	12.00	Prices corre	nt when
EL360	18.50	PL802	6.00		3.25	6SA7	3.00		
1300	18.30	rioue	0.00	6AR5	25.00	D3A7	3.00	Soud to	DL622
	-684 1166	Valves, Tu	bes and	Transistors. from s	Over 600 stock	<ul> <li>Closed Sate</li> <li>types available</li> </ul>	able	Fax: 081 68	4 3056
VISA		Terms C.W	.O and	Visa Cards a		Orders despa	tched		
rices =	xcluding		Quotation	s for any typ		ed SAE.		Te	elex
AT ad	17.5%			acking £1.0				946	





11 Kent Road. Parkstone, Poole, Dorset BH12 2EH. Tel: 0202 738232 Fax: 0202 716951

Check your field strength

### with a SALDETA SIGNAL METER Covers 4,2

and 70cms. A high quality signal strength meter for VHF/UHF and CATV frequencies. 45-110MHz; 110-300MHz; 231-295MHz; 470-860MHz. Measures 20uV

Continuous indication of beam heading. Clamps to 2in (52mm) max. mast and takes 11/2 in (38mm) max. stub mast. 'Offset' type mounting. Vertical load to 10mV. Digital Display for direct readout. Built-in speaker for AWFM monitoring. carrying 45kg, Special offer £44.95 plus £4.50 p&p. Complete with carrying case. Specification leaflet AR1201 Alignment (support) bearing. Allows greater/higher head loads. available (S.A.E.) £319 inc VAT plus £6.50 for Fitted above rotor. £18.60.

Plus felt range of Reveo Discones, air/marine entennes, rotators and all seriel herdware.

and Alignment Bearing

Rotor unit type AR300XL and control console.

VISA

Sand 75g for our PRO/AM

### MAKE YOUR INTERESTS PAY!

Over the past 100 years more than 9 million students throughout the world have found it worth their while! An ICS home-study course can help you get a better job, make more money and have more fun out of life! IcS has over 90 years experience in home-study courses and is the largest correspondence school in the world. You learn at your own pace, when and where you want under the guidance of expert 'personal' tutors. Find out how we can help YOU. Post or phone today for your FREE INFORMATION PACK on the course of your choice. (Tick one box only!)

lame		Address	
GCSE/GCE/SCE over 40 examina	tion subje		
Electrical Contracting/ Installation		Computer Programming	
Electrial Engineering		Car Mechanics	
Basic Electronic Engineering (City & Gulids)		Refrigeration & Air Conditioning	
Electronics		TV, video & Hi-Fi Servicing	

### PACKET RADIO FROM THE SPECIALISTS!

We thought it was about time we changed our ad to let you know about the other things do here at Siskin. A large part of business involves continuing product support such as updating products with new firmware, supplying leads for that DC-light handheld you have just purchased and likewise leads for your new supercharged computer.

LATEST UPDATE RELEASE INFO PacComm E1.1.6D4 (PMS V3.0) Kantronics Version 3.06 (KAM 4.00) PK-232 - new AMTOR MBX + Packet-Lite PK-88 - improved MBX + Packet-Lite (Don't worry if you purchased your TNC elsewhere, we will be pleased to help you

PacComm/BSX Real Time Clock .....£ 29.95 PacComm "open squelch" module....£ 29.95 PK-232/PK-88 Real Time Clock......£ 29.95 Kantronics Real Time Clock/Backup.£ 29.95 PacComm 9600 baud modem.....£ 95.00 PSK-1MICROSAT MODEM..... ....£189.00

BITS-THAT-JOIN-IT-ALL-UP Handheld transceiver to TNC leads. £11.95 (Above includes all ICOM, KENWOOD, STANDARD, KENPRO, CTE & most YAESU handhelds to all the TNCs we stock Regular transceiver to TNC leads .....£11.95 Computer to TNC leads... ....from £10.95 (We keep leads for just about everything including PCs, Spectrums, Macs, Archimedes, Macs, STs, Amigas and many more).

Just a few of our products.... PACCOMM

HANDIPACKET as used on MIR...£199.00 PC-320 dual port PC card ......£ 159.00 TINY-2 with PMS version 3.0.....£ 149.00 TNC-320 dual port.HF/VHF.....£199.00

PK-232MBX+AMTOR MAILBOX £319.95 PK-88 VHF/HF TNC + new MBX...£149.95 PCB-88 PC internal card TNC......£149.95

KPC2 HF/VHF with Wefax ..... ..£168.59 KPC4 VHF/VHF dual port ...... KAM all mode with Wefax..... £247.25

We supply software for most computers <u>FREE</u> of charge with all TNCs & Multimodes.

CONFUSED NEWCOMER?

Don't be shy, we are here to help. Call or write for our latest catalgue/price list. We also stock good books and demonstration tapes. Call anytime from 8am-8pm most days often including weekends

If it's in stock (and it usually is ) we will despatch it the same day.

NOTE: Prices do not include carriage

### Siskin Electronics Ltd

2 South Street. Hythe, Southampton, SO4 6EB. Tel: 0703-207587,207155

FAX: 0703-847754







## Back-Scatter

### VHF Up

Reports to
David Butler G4ASR
Yew Tree Cottage
Lower Maescoed, Herefordshire HR2 0HP

### Solar Data for September 1991

Between September 1-8, the quiet side of the sun was facing us and, although there were a number of flares during this period, little came of them. The magnetic indices were very unsettled, being at a sub storm level of 30 units on September 2. Ouring the period, September 9-15, very little activity occurred apart from a sudden storm commencement starting on September 9 producing some weak auroral activity on the v.h.f. bands. This storm gave rise to a further period of unsettled geomagnetic activity, the A index reaching 30 units on September 10.

Oespite the noisy side of the sun looking our way from September 16, very little solar activity was recorded. There was only one M type flare in the week up to September 22 and consequentally the solar flux levels declined, averaging 177 units. However, between September 23-29, the geomagnetic activity increased considerably with many flares being recorded and as a result a number of small scale auroral events took place on the v.h.f. bands.

On September 26 the geomagnetic A index was at a sub storm level of 36 units. Despite all this activity, it is now obvious that the sun has started to settle down after some massive restructuring. By the end of September there was an active and quiet region one ach side of the sun, with two peaks of magnetic activity spaced either side of one of the more active regions.

### **Season Forecast**

Many of the seasoned 50MHz DXers are saying that this Winter's seasonis going to be excellent and, despite November 1990 being a bit of a flop, I have no reason to doubt them. During November and early December, check the 50MHz band, between 1130-1400UTC, for Caribbean and North American DX. If conditions are really good, then this path might stay open through to January.

Annual c.w. ladder						
Band (MHz)						
Station	50	70	144	430	Points	
G4ASR	48	49	335	_	432	
G40UT		40	142		182	
GOFYD	10	1	37		47	
GOEVT	15	1	111	1	26	
GW4VVX		T	11	-	11	
GM4CXP		1	6		7	

Number of different stations worked since 1 January 1991

Annual v.h.f./u.h.f. table

	50A	AHz	70MI	łz	144M	Hz	430M	Hz	1296N	Hz	
Station	Counties	Countries	Points								
G6HKM-	60	49			71	22	40	10	32	7	291
GONFH	44	25	30	7	61	17	43	11	13	2	253
G4FCD	13	19			82	13	54	12	30	5	228
GBESB	7	6	20	5	85	14	45	8	14	5	209
G8ASR	1	52	50	9	55	26					195
G4LDR	24	19	to	2	51	12	35	5	-	_	158
G8PYP	15	36	1	1	43	19	19	5			139
G0EVT	13	10	1		32	16	11	3			85
<b>GW7EVG</b>					47	8					55
G1THG	8	11	1		23	9					51
G7CLY					38	10					48
GM4CXP	2	1	2	2	22	3					32

### **Auroral Events**

There were a number of minor auroral events during September, and although none of them were especially large, they are still worth mentioning. On September 25, I caught the tail end of an event, at 1640UTC, and worked LA2AB (J059) on 144.040MHz, 52A 53A. Does anyone have any further details of this opening?

You should all note that this propagation mode has provided good DX opportunities every month of this year and this situation is unlikely to change for some time. Therefore, you should get into the habit of checking the v.h.f. bands, during the late afternoon, for any auroral activity.

### **Excellent Tropo**

Many operators have written in reporting the excellent tropo conditions which effected the v.h.f. and u.h.f. bands during late August and early September.

Terry Chaplin G1UGH (J002), favourably located on the east coast, made the most of the North Sea ducts by working many Scandinavian stations on the 144MHz band. On August 29. the contacts included OK2UJ (J044), OZ/OB4LL (J047), OZ1BEF (JO46) and OZ7RD (JO56). He also heard SM6KJX (J067). Propagation was best to the north on August 31, s.s.b. contacts being made with GM1VLA/P (1085), GM4BAP/P (1087), GM4CAQ (IP90) running 10W to an HB9CV antenna and a nice wet one with GOPDE/MM located in J009. On September 3, the prevailing path was to Scandinavia again, contacting many OZ stations, LA6HL (JO28), LA8AK (J038), LA9RAA (J028), SK4KR (J079), SK4RPP (JD79), SK6EI (J068), SM6BWQ (J068), SM6JMZ (J066) and

Fig. 1: ARRL e.m.e. contest - moon tracking data.

SM7AED (J066). By September 6, the propagation had swung around to eastern Europe with many Czechoslovakian stations being heard.

Ralph Sachs G2CZS (J001) reports working two new countries and 10 new squares on the 144MHz band during September. On the 3rd he worked his first Norwegian station, LA8AK, following that up by contacting three OZs and four SMs. Although Ralph had worked Sweden back in the 1950's, this was his first opening to that country since again becoming active on s.s.b. Other contacts during September included, OK1JKT/P on the 6th and HE7PMF/P (JN46) and LX/ON4AOI (JN29) on the 7th. On September 22, G7BPH/P (IN79) on the Lizard, Cornwall, found a place in the log.

Ela Martyr G6HKM (J001) missed the Scandinavian event on September 3, but soon made up for it the next day. On the 144MHz band, she worked many OLs, OZ60L (J065), SP1EOI and SP1HLE (J073), SP3RBF (J071) and SP2BOR, SP2MKO and SP3EPX all in J083. Moving up to the 430MHz band, Ela worked DF1AS and DL0USB (J052), SP3RBF and, for her best ever OX on the band, SP2DOV (J093). Up on the 1296MHz band, Ela made s.s.b. contacts with DC9YC (JO31), OF1AS (JO52), DF9QX (J042), DL3YEE (J042), PE1BNK (J021), PA0AGO (J032), PA0BAT (JO31), PAOHRK (JO21) and PEORKI (J032). A really good day! Conditions were just as good on September 6 with QSOs on 144MHz being made with strings of Germans and OK1FYW/P, OK1IBL, OK1JAS/P, OK1JKT/P, OK1OA/ P and OK1UFG/P, all in J060.

Later in the evening, DE/PA3CNX (JN77) was contacted for a new locator square. Although there were some OX stations still audible during the morning of September 7, they had all disappeared by the time the IARU contest

started at 1400UTC. Even so, Ela managed a very creditable 404 QSOs. Just imagine what the scores would have been if the band had stayed open!

Oare I mention what John Regnault G4SWX (J002) worked, on September 3, on the 144MHz band? Only a total of five LAs, 20 OZs and 38 SMs! On September 4, he finished off with SP1CWL, SP2FAV, SP2NJI, SP3BLR, SP3EPX, SP3RBF, SP3SLK and SP3VBE. It must be the sea path that does it!

Even with an array of four 5-element Yagis, Peter Atkins G4DOL (1080) could only just detect the DX stations being worked by the east coast operators. As with most tropo openings, it always comes to he who waits, and for a brief time during the morning of September 7 the 144MHz band was open to southern France and Switzerland. By 1000UTC, all the DX had disappeared but later in the day, from 1400UTC, a path had opened up in a southerly direction to Spain. Using a 4CX250B amplifier running 300W, Peter worked EA1BFZ (IN81), EA10VY/P (IN81), EA1EBJ/P (IN73), EA1TA (IN53), EA1WZ (IN53), EB1CFK (IN73), EB10MS/P (IN73), EB1EUW/P (IN82), EA2AZW/P (IN82) and EA2LU/P (IN93). On September 12, he worked his first Polish station, SP1MVG/MM, It was a pity that he was located in the English Channel. Better luck next time Peter!

In the opinion of Jim Smith GOOFE (1090) this was his best 144MHz tropo opening since 1989. Like everyone else he also managed to work the OLs, OZs and SMs but couldn't crack the pile up of stations in 1091 and J001 working LA8AK. Jim reports that the last time he worked an LA was back in 1985! The IARU contest weekend, September 7-8, found EA2LU/P, FF6KNB/P (IN92), HE7S/P (JN36) and best of all, a new country, LX/PA3FPS/P (J030).

Living on the foothills of the Black Mountains in Herefordshire (1081), I am unable to take any advantage of coastal ducting that frequently effects those in 1090, J001 and J002. It was not until September 6-7 that I was able

SATUR	DAY N	OVEM	BER 23
UTC	Az	El	Hz
0530	268	33	-201
0600	273	28	-211
0630	279	24	-218
0700	284	20	-221
0730	290	16	-220
0800	295	12	-215
0830	300	80	-206
0900	306	04	-194
0930	311	01	-178
1730	51	02	+243
1800	57	06	+258
1830	62	09	+268
1900	68	13	+275
1930	73	17	+278
2000	78	22	+277
2030	84	26	+273
2100	89	30	+264
2130	95	35	+251

SUNDA	Y NO	VEMB	ER 24
UTC	Az	El	Hz
0630	266	33	-213
0700	272	28	-224
0730	278	24	-231
0800	283	19	-235
0830	288	15	-235
0900	294	11	-230
0930	299	07	-222
1000	305	04	-210
1030	310	00	-194
1830	52	00	+232
1900	57	04	+247
1930	63	80	+258
2000	68	12	+265
2030	74	16	+269
2100	79	20	+268
2130	.85	24	+264
2200	90	28	+255
2230	96	33	+243

## Back-Scatter

to work some of the better DX available on the 144MHz band. During the evening of September 6, I managed to work OE/PA3CNX on s.s.b. at 52 bothways but conditions were much better on September 7, between 0730-0900UTC, when s.s.b. contacts were made with FC1AYE (JN36), FC1HUP (JN36), FC1JHX (JN25), F6IRF (JN35), HB9BNI (JN37), HB9DBM (JN47), HB9DFG (JN37), HB9DKM (JN37), HB9DFG (JN47) and HE7ULF (JN47).

Jon Acton GONFH (1081), located near Bristol, mentions a good contact he made on August 29 with DN5UI (JO11) on both the 430MHz and 1296MHz bands. On September 3, coinciding with the 144MHz Scandinavian activity contest, Jon worked 12 OZs and one SM station.

Derek Moore G1THG (1081) mentions that he always seems to miss the DX but he did manage to pick up one new country, Alderney, and six new counties during September.

"I switched on the 144MHz f.m. equipment and heard Gl0CAH in Co. Fermanagh" reports **Gary Nicholas GW7EVG** (1083), this contact, on August 30, giving him a new one for the log. On September 4, Gary worked his bestever DX by contacting GM4CCC/P (1097) on s.s.b. Contests are a great way of picking up new ones and the eventon September 7-8 provided Gary with GU4APA/P on Alderney, F10LW/P (J000) and TW1C/P(JN09), the first time he had worked into France via tropo.

### **Meteor Showers**

The following data, concerning meteor showers occurring in the next few weeks, will help you determine in which direction to beam at specific times and when the shower is below the horizon.

The Leonids meteor shower will be encountered between November 13-19, peaking on Monday 18th. Between 0100 to 0300UTC beam north or south, 0300 to 0400UTC beam north-east or south-west, 0400 to 0800UTC beam east or west, 0800 to 1100UTC beam south-east or north-west. The usefulness of the shower for radio communication purposes is not very good from 1100UTC onwards, and between 1700 to 2300UTC the radiant of the shower is below the horizon.

The Geminids shower lasts from December 6-14, with maximum activity occurring on Friday 13th. Between 2000 to 2200UTC beam north or south, 2200 to 0100UTC beam north-east or south-west, 0100 to 0300UTC beam east or west, 0300 to 0500UTC beam southeast or north-west. The shower radiant is low between 0900 to 1900UTC. One unusual feature of this shower is that it has been observed, that the long duration meteor bursts occur about three hours later than the main peak, around 0300UTC.

Michael Theiss LASSAA is inter-



Fig. 2: Nick G4KUX and David G4ASR with a gift from the SM7 6M Group! Photo by G4VXE.

ested in c.w. skeds on the 50MHz band from either his home QTH (J029XB) or from his weekend cottage (J039AB). He uses a TS680S, 10W and a cubical-quad antenna. Anyone interested should send the normal information plus telephone number. Contact Mike at Raunev.1, 4120 Tau, Norway.

### **Moonbounce Contest**

For those that wish to participate, the second leg of the ARRL e.m.e. 'moonbounce' contest is being held on November 23-24. Fig. 1 gives details of moonrise and moon settimes to enable those of you with fixed Yagis to hear signals off the moon.

I have based the calculations on central England and have also included the amount of doppler shift to be expected on the 144MHz band. You never know, you might hear VK3AMZ (QF22). He is now QRV with a pair of 250s and four, 15-element DL6WU Yaois.

Franco Giorgi 12FAK is again active on e.m.e. following a rebuild of the antenna system. He is now using 1618-element, 5.5 WL long yagis and is looking for schedules on either m.s. or e.m.e. especially with single Yagi stations running 200-300W. You can send your sked requests to Via

Priv.Zavattarello 24, I-27043 Broni PV, Italv.

### The 50MHz Band

The 50MHz band conditions during September were surprisingly good with a number of openings into Australia, Africa and South America. I mentioned lastmonth that we stood a good chance of an opening to VK during October. Well, I was only three days out! On September 28, from around 0900UTC and lasting for less than 30 minutes, VK6JQ and VK8ZLX were both worked from southern England. Conditions were still favourable on September 29, and from 0905UTC, VK6JQ was again worked by a number of stations in the south.

A good opening to South America took place on September 1, from 1745UTC, with CX4HS, CX8BE, CX9TP, LU7FA, LU8DIO, LU9AEA, PY5CC and PZ1AV being worked by many stations around the UK. Ouring the firstweek of October, the band was again open to Argentina and a number of stations also reported hearing the FY7THF beacon.

Most of the DX traffic during September, however, was over the African path with A22BW, CN8BC, CN8ST, TR8CA, TU2EW, TU2OJ, TU4DH, V51DM, V51E, ZS4S, ZS6s, ZS9A, ZS9H, 3DA0BK, 5V7JG, 7Q7RM, 9J2HN, 9L1US, 9Q5EE and 9Q5TE featuring in many DXers logs. It's worth noting that 9Q5TE (J175IQ) is crystal controlled on 50.114MHz or 50.152MHz.

During the first week of October, the group that opened up Albania to amateur radio became QRV on 50MHz. The best propagation path from ZA at thattime was to the south and a number of ZS6 station were he ard working this new DXCC country. Chris Gare G3WOS was the only UK operator reported to have worked ZA1A (JN91).

Paul Redman GW7HEC is looking to make data contacts via packet radio, RTTY or AMTOR with any interested stations. He uses an Icom IC-726 running 10W into a 4-element Yagi and monitors 50.600MHz from 5pm during the week days and at all times during the weekends.

### The 70MHz Band

On the 70MHz band, Ken Eastty G3LVP (1081) made good use of the RSGB Trophy contest held on September 29. Running 15W into a 3-element Yagi, fixed to the north because of a faulty rotator, he worked on s.s.b. EI9FK/P (1062) Arklow, GI4TVV/P (1074) Co.Down, GM3TCU/P (1075) Isle of Arran and GM4BVY/P (1085) near Moffatt. Ken has just finished building the 70MHz PW Meon transverter, getting about 6W output.

At my QTH, the Trophy contest produced very similar results to that of G3LVP, my best DX being GM4ZUK/P (1086) near Montrose, at a distance of 552km.

### The 430MHz Band

John Hill G7CLY (1093) is now QRV on the 430MHz band, using a Microwave Modules transverter, 30W amplifier and a 21-element Yagi at 10m a.g.l.

Graham Taylor G4JZF has written in following my recent remarks about mobile operation on the 50MHz band. He also reports that he has been operating mobile on 430MHz s.s.b. since 1983. He uses an Icom IC402, 25W amplifier and a 5/8 over 5/8 WL antenna but rarely gets any replies to his calls although he has worked a few other mobiles on the band. When he is stationary, the antenna is flipped over into a horizontal position making it act like a beam. With this configuration, Graham has worked 15 countries and 55 locator squares, the best DX being OK1KKH/P (JN79) at 1228km.

### **Weinheim Convention**

During September I was fortunate to visit what must be undeniably the largest v.h.f. convention in Europe. Organised by the Weinheim amateur radio club OLOWH, it is held annually,



Fig. 3: LA6HL/TF - operating from Iceland.



near Mannheim, over a three day period. For me, it wasn't the trade show and flea market, which are of gigantic proportions, nor was it the sheer size of the operation, handling upwards of 10 000 enthusiasts or indeed the varied lecture programme that made this such a success. It was because this is THE ONLY place to meet all the real European DXers that you've worked via meteor scatter, aurora or moonbounce. During the proceedings I managed to speak to DXers from 23 countries, including three v.h.f. operators from Rostov-on-Don in UA6. The social events, lasting all night, are something else and definitely not for the faint hearted! The photograph Fig. 2, shows Nick Peckett G4KUX and myself wondering what to do with the gift received from the Swedish 6M Group! Tnx SM7SCJ.

### **Icelandic Operation**

I gave details, in last months column, of the e.m.e. contacts made by **Johannes Baardsen LA6HL/TF** during his Icelandic operation earlier this year. To complete the picture, this month I will concentrate on the results made via Sp-E, Au-E and m.s. on the 50 and 144MHz bands. Within a day of arriving in Iceland, Johannes, had a good Sp-E opening to the UK on the 50MHz band. Between 1107-1135UTC on July 5 he worked G3BJD, G3CJ, G3KOX, G3KPT, G4CCZ, G4IGO, G0HVQ and GW0MDQ.

Unfortunately, this was the only opening on 50MHz which Johannes observed. Another one-off propagation event, this time on the 144MHz band, occurred on July 8. From 2200UTC, and lasting for some hours, contacts could be made via Auroral-E. Signals were fairly weak but more importantly, T9, via this field-aligned propagation mode.

Contacts, lasting for nearly two hours, were made with GM4IPK and GM4YXI but despite many calls being made on c.w. no other stations were heard. Because of its geographical location, the only successful way to make contacts from Iceland, apart from using e.m.e. is via meteor scatter, reflecting v.h.f. signals from ionised meteor trails. A number of QSOs were made via this mode, GM4YXI managing to work LA6HL/TF in five locator squares, HP94, IP14, IP15, IP24 and IP35. Johannes also completed with PA3BIY, PA3BZL, PA3DZL, PA3FOC and PAORDY. All meteors catter QSDs were made with an FT225RD and 160W. The picture Fig. 3, shows LA6HL/TF assembling the 15-element Cue Dee Yagi, for an evenings m.s. operation from IP94.

### **DXpedition Update**

Paul Duncan GW7KES provides a DXpedition update and says he will be operating maritime mobile from the Royal Research Ship Challenger between December 4-20. The ship is



amateurs helped John G4PDQ, sysop of the GB7DXC DXCluster, celebrate his marriage to Pauline G8MZV on September 14.

A 'cluster' of

Back Row Left to Right: Andy GOJXM, Evan G3CJ, Tim G4VXE, Terry G3JFH, Derek G3NKS and Maurice G3XKD. Seated: Pauline G8MZV and John G4PDQ.

scheduled to sail from Troon on the west coast of Scotland to a working area in the North Sea. The final day or so will be spent sailing to Barry, South Wales. Paul is uncertain which squares he will sail through and at what times of the day he will manage to get on the radio, but thinks it likely that he will be QRV most evenings and early in the morning. He will use a TR-751E, 25W amplifier into an 8-element Yagi and will operate on 144.250MHz.

Kim Bjoern OZ1EYE gives his DXpedition update and says he is also planning to operate from some wet North Sea squares, activating JO25, JO26, JO35 and JO36. The expedition will take place between December 10-14, with most activity being on meteor scatter but this will be ceased if there are good tropo or auroral conditions. He will be QRV on 144.217MHz for s.s.b. and 144.117MHz for c.w. QSOs.

If you want a sked, you must leave your name, callsign, address and telephone number as Kim will contact you in the week before the expedition. He can be contacted via packet radio, OZ1EYE @ DZ8BDX or direct at Skelvangsvej 149 3th, OK-8900, Randers, Denmark.

UBSV, operating on 144.097MHz from KN58XA and UBSQ operating on 144.104MHz from KN76RX, will both be active between December 11-14 for the BCC meteor scatter contest. Both groups will be operating random, transmitting during the first 2.5 minute period at 200 w.p.m.

### **Beacon And Repeater News**

Following successful on-air testing, the beacon 4N3SIX, operating on 50.014MHz, has been moved to a permanent location, JN76HD, near Ljubljana. It runs 10W into a 5-element Yagi beaming towards the UK.

In order to comply with the French 50MHz band plan, which only begins at 50.200MHz, the beacon FX4SIX has been moved up in frequency to 50.315MHz. Located near Poitiers, JN06CQ, it runs 50W e.r.p. from a pair of crossed dipoles.

Other beacons, high up in the band, include ZS5SIX on 50.321MHz, 5B4CY on 50.500MHz, and the CU beacon, located in the Azores, on 50.877MHz.

The 1.3GHz beacon/repeater GB3CP, located in Crawley, is now back on the air. When not being used as a repeater, it transmits continuously, on 1297.075MHz, to act as a beacon. In common with all 1.3GHz repeaters, the input frequency is 6MHz lower than its output, in this case 1291.075MHz. Reports would be welcomed by the Secretary of the Sussex Repeater Group, Mike Mundy GOGNV.

### **Wider Coverage**

In some parts of the UK, it may be advantageous to link repeater units togetherto give a wider coverage area. For example, your chances of making a mobile QSO in northern Scotland may be greatly increased if two v.h.f. repeaters are connected together, thus giving two separate coverage areas. The linking may be done on another frequency band, direct on the same band or hard wired, in the case of v.h.f. and u.h.f. units located on the same

Recently, the Radio communications Agency has agreed to linking proposals for three separate pairs of repeaters for an 18 month experimental period. The units are GB3BD and GB3BL, both u.h.f. repeaters in Bedfordshire, the v.h.f. repeater GB3AR and the u.h.f. repeater GB3AN, both located in Caernarfon, and the Scottish v.h.f. repeaters GB3AY and GB3DG.

### **QRZ** Contest!

The 144MHz fixed station contest, organised by the RSGB v.h.f. contests committee, will be held on Sunday December 1 between 0900-1700UTC. This popular contest always generates a great deal of activity and is your last chance during 1991 to pick up those rare counties. Although aimed at the single operator, fixed station, the contest also features a section for club members affiliated to the RSGB. Teams, of up to five members, can participate. Stations exchange RST, serial number and locator.

The RSGB 430MHz cumulative contests have been arranged to run on November 17 and December 3, between 1930-2200UTC. Microwave cumulatives, for the 1.3 and 2.3GHz bands, will be held on November 25 and December 10, also between 1930-2200UTC.

A Scandinavian microwave activity contest will be held on November 19 between 1800-2200UTC. The 50MHz section will be held on November 26, the 144MHz section on December 3 and the 430MHz section on Oecember

### **Deadlines**

Please send your letters to reach me by the end of the month. I always write up the column in the first few days of the following month. Don't forgetthat I can also receive messages via packet radio at my mailbox GB7TCM.

Photographs of your shack, antennas or any v.h.f. activity are especially welcome. Other pictorial items such as QSL cards, awards, certificates, etc., are also required. They can all be returned if you want them back.

### 144MHz QRB Table

Top distances (km)					
Tropo	3160	GM4YXI			
Aurora	2029	<b>G4ASR</b>			
Sp-E	3080	G0EVT			
Meteor	3100	GW4C0T			

Write out your advertisement in BLOCK CAPITALS - up to a maximum of 30 words plus 12 words for your address - and send it together with your payment of £2.35, and corner flash or subscriber dispatch label to: Donna Vincent, PW Bargain Basement, Enefco House, The Quay, Poole,

Subscribers must include the dispatch label bearing their address and subscription number to qualify for their free advert.

Dorset BH15 1PP.

Advertisements from traders, apparent traders or for equipment which it is illegal to possess, use or which cannot be licensed in the UK, will not be accepted.

No responsibility will be taken for errors.

For Sale Trio TS711E 144MHz multi-mode,£600 o.n.o., also Cap.Co SPC 3000D a.t.u., £210 o.n.o. Dudley Taylor, 6 Broadlands Way, Oswestry, Shropshire SY11 2TD. Tel: (0691) 657696.

Wanted Hallicrafters SX-28 or SX-28A h.f. receiver (550kHz-42MHz) preferably in good condition. Will collect. Peter Jarrett, 7 Pinecroft, Marlow, Bucks SL7 3BJ. Tel: (0628) 485671.

For Sale 934MHz Commtel masthead pre-amp, masthead mobile preamp, 2 x 16 ele co-phased beams, collinear, rotator, co-axial, cables, plus much more, £300. Will split or swap for h.f. ham gear. Ken GOORH, 4 Park Avenue, Thatcham, Newbury, Berkshire. Tel: (0635) 66881.

For Sale Tektronix 561A oscilloscope complete with trolley, manuals and probes. Very good condition, £220 o.n.o. Also have various *HRT* magazines 1986-1988 free to whoever wants them. Paul. Tel: (0235) 530940.

For Sale Bush type SUG 26 receiver; Kolster Brandes type KB 830, Pye type p76; HMV radiogram 5315A; any offers? Mr Barcis, 88 Manfield, Skelmersdale, Lancs. Tel: (0695) 29357.

Wanted Military wireless equipment any age, condition immaterial within reason p.s.u. for DST 100. Any parts

## BARGAIN BASEMENT

for DST 100. Control unit for C13, will collect, pay carriage, make interesting swaps. Tel: Somerset (0278) 784205.

Exchange Yaesu FT-209 Mk1, case, NiCads, charger, never mobile, plus 25W 50MHz TVTR little used, for h.f. TVTR. Also Practika outfit for tranzmatch/Morse reader. Granville GIFGA. Tel: (0254) 394177 after 6pm.

Wanted Manuals for Jasonkit Scope 04-10, Heathkit r.f. signal generator r.f.-IV Codar preselector PR40. Andy. Tel: (0473) 212891.

HRO Would Mr Ireland from Scotland who telephoned following my advertisement in October *PW* offering HRO technical data please write or phone. Wanted HRO coils - all bandspread and general coverage for frequencies above 14MHz. John Teague, Perrotts, Lydford on Fosse, Somerton, Somerset TA117HA. Tel: (0963) 24319.

For Sale Welz diamond f/glass x50 144MHz collinear new, £37. Daiwa CN650 23cm p.w.r/s.w.r.meter, £67. Tokyo Hy-power HL160V 144MHz linear,£205 2W/160W also HL110U, £295. Paul G4XHF. Tel: (0293) 515201 evenings.

For Sale Psion LZ64 128K & 16K Datapaks, 32K RAMPAK, Commslink, Mains p.s.u., boxed in excellent condition. Cost new around £380, £145 o.n.o. Please write giving evening phone number. Peter Crosland, 12 Hamber Lea, Bishop's Lydeard, Taunton TA4 3NJ.

Wanted Yaesu FC-901 a.t.u. and or FV101 DM to match my 101ZD. Goff GW4VWY. Tel: (0443) 772387 anytime.

For Sale Eimac tube 8873 for the Heathkit SB230 linear-amp. G2DRT, QTHR. Tel: (0494) 814240.

For Sale FT-707 g.w.o. case scratched, £350. FT-107R 144MHz, 50MHz modules. 144MHz only 2W output hence, £110. FT-290 working OK but fault on scan, £120 with NiCads. Brian G4SDL, 6 Knowsley Avenue, Davyhulme, Manchester. Tel: 061-748 4010 or (0831) 127011.

For Sale Pye Westminsters (2), both modified for single 70cm with crystals but one (at least) badly trimmed (core damage). Both with mic and LS. First reasonable offer accepted. Bill Jarvis GM8APX, 6 Peggy's Mill Road, Edinburgh EH4 6JY.

Wanted DST 100 receiver and/or parts for refurbishing aged RX. Tom Bartlett. Tel: (0508) 20657.

For Sale Realistic PRO 35 hand-held scanner,£125 o.n.o. Yaesu FRG-7000 h.f. receiver,£250. Amstrad 2086/30 32Mb 14inch VGA hi res colour monitor,5½ drive,3½ drive,£650. Tel: (0732) 366704.

For Sale FT-757 GXMkII with 13.8V 20A p.s.u., £750. RN 50MHz transverter wired for use with above rig, £150 or both together, £880. FT-290R Mk1 MuTek board fitted 2 months ago, complete with 2.2AH NiCads, charger, 1/4 wave wip and manuals all boxed, £230 as new. Terry G4OXD. Tel: (0462) 435248 after 6pmor leave message.

For Sale Yaesu FRG-7700 all-mode receiver 150kHz-30MHz with FRT-7700 a.t.u. Original box and manual v.g.c. £225. Tel: (0843) 63445.

For Sale mint boxed, Hamegoscilloscope HM1005 100MHz, £500. 1GHz frequency counter, £100. Sweep generator, £90. Dual 0-30V 3A p.s.u., £140. Signal generator 100kHz-150MHz, £50. Ray. Tel: (0282) 842124 anytime.

For Sale Yaesu FT-One general coverage h.f. transceiver (base station) f.m. boards fitted, boxed with manual, £825 o.n.o. (May consider exchange for mobile transceiver with cash adjustment). Please contact Mr B. Williams, Bradford, Yorkshire. Tel: (0274) 880895.

Wanted TL-120 linear for my TS-130 and if possible the MB-100 mobile mount. Peter G3ELH, 3 Buckmore Avenue, Petersfield, Hants GU32 2EF.

For Sale Diamond D-130 Discone 25-4300MHz. All stainless, one month old 'boxed as new' plus 4m length of UR67 cable,£55. Tel: (0425) 620413.

Free Ancient gear and junk: 1944 vintage battleship radio 1-20MHz. Homelab signal generator 100Hz-140MHz. Airmec oscillator 3Hz-30kHz. All working plus allsorts. The lot free to good home, collect. Dave, Crawley, Sussex. Tel: (0293) 8835 10.

Exchange complete camera outfit. Rollei 35s, black, 2.8 sonnar, l/hood, 2 filters, h/book, mint. Sunpack electronic flash, mint, Voigtländer acc/ shoe rangfinder (col. item) plus other accessories in small gadget bag for Trio 600 receiver in v.g.c. Tel: Tyne & Wear 091-526 7902.

Exchange Fullerscopes 'Export' 61/4in Newtonian reflecting telescope. Heavy equatorial mount, mains driven RA, three eyepieces, cost £800. For Martelec graphstore or other advanced framestore plus adjustment if needed. Paul. Tel: Blackpool (0253) 826535.

For Sale Yaesu FRG-9600 all-mode scanner 60-905MHz, mint condition, with free h.f. adapter, £300. Graham G6SUQ, 42 David Close, Harlington, Middlesex. Tel: (0494) 424227 during office hours.

For Sale FRG-8800 with converter and active antenna, £525 o.n.o. Tel: (0963) 251304.

For Sale Early 1950s valved SAS 'spy' type hand-held miniature RX 500kHz-18MHz, with battery box (collectors item), £50. Legal 28MHz multi-mode converted CB radio, 15W s.s.b., a.m., f.m., with DTI cert., £70. National Panasonic MW/SW car radio-stereo cassette player, model No. CQ-707EW. Radio covers 500kHz to 1.6MHz, 3-7MHz and 9-16MHz, £70 o.n.o. G3XFD c/o PW office.

For Sale Trio R1000 h.f. receiver excellent condition, n.b.f.m. board fitted, £230. I. Clarke. Tel: Beconsfield (0494) 676391.

Wanted Mature s.w.l./constructor/collectorseeks Eddystone EC10 MkII, Heathkit Mohican GC1U, Lowe SRX-30 and AR88 with a view to a long term caring relationship. Tel: West Sussex (0243) 512329.

For Sale Trio R2000 h.f. receiver, little used and boxed with accessories, £325 for quick sale. Tel: Derbyshire (0773) 746385. Buyer collects.

For Sale BBC Computer, RTTY, AMTOR, FAX, SSTV, 128K, sideways RAM 80t/40t double drive, high res colour monitor, plenty of software, manuals, etc. £300. Details Tel: Bucks. (0240) 27531.

Wanted Eddystone receiver, especially older models such as 750 or 640, in good or poor condition. Tel: (0226) 288718.

Have Create 730V-1 dipole 7-28MHz, unused. AVO test gear - valve tester, signal generator, l.c. bridge, all stored but believed OK. Swap for astronomical telescope, home-brewed considered if good. R. W. Sharp, 77 Cloche Way, Swindon SN2 6JN. Tel: (0793) 826325 evenings after 7pm.

For Sale Icom 2GE 144MHz f.m. hand-held TCVR with CM7 battery pack (7W) and Icom mic. boxed, mint, £185. Mizuho 14MHz QRP hand-held with mic., antenna, d.c./d.c.unit, £150, mint. Tel: (0444) 241567.

For Sale FRG-7 h.f. receiver 0-30MHzu.s.b.-l.s.b., good condition, £110 will deliver reasonable distance. Tel: Skelmersdale (0695) 22573 evenings.

ARMY RADIO type C.42. Freq 36/60 Megs FM for 24V DC with P.U no leads AFV type set £95. ARC-44 T/Rx compact airborne unit freq 24/51.9 MHz in 100 kHz chan FM nom 8 watts into  $50\Omega$  for use on 24V DC supplied with control box dynamotor units circs etc £38 or with 8ft whip & coupler unit with control box dynamotor units circs etc £38 or with 8tf whip & coupler unit £54 **STR 37 VHF** *A/*C **Radio** freq range 116 to 135,95MHz in 50kHz chan for use on 24V DC with Fol & Sq controls small unit supplied tested on Rx with connec £68 Tech info £9.50 **MORSE KEYS.** Army general purpose adjustable keys £8.50 **WATTMETERS RF** Mil type CT443 low power 50Ω absorbtion wattmeter to 1GHz as 3 ranges 100/300mW & 1.5 watt as direct cal 3.5 dia meter in Inst case size 7x8x7" with BNC connec tested £45. cal 3.5 dia meter in Inst case size /x8x/" with BNC connec tested £45. OPTICAL ACCS mixed selection of lenses, eyepieces, mirrors, prisms etc mostly new about 12 items £23. ALARM UNITS Racal type IR747L Infra Red Heat sensors range 15m at 90' to sensor reqs 12V DC 25mA as contacts to work ext relay & local LED Ind with inst leaflet £16.50. ACCEPTOR UNITS Pre Selector unit part of Army R.234 Rx equipment tunes 2/27 Mes in 4 bands direct cal with 10.1 slow motion dial as 75 $\Omega$  I/P & O/P circs, with double tuned high Q coils on 19" panel no pwr req with circ

Above prices inc cerr. & VAT. Goods Ex equipment unless stated new, 2 x 24p starros for list 47/1.

### A. H. SUPPLIES

Unit 12 Bankside Works, Darnall Road, Sheffield S9 5HA Phone: (0742) 444278

## J. BIRKETT 25 The Strait RADIO COMPONENT SUPPLIERS SPECIAL WIRE ENDED CAPACITORS 1000pt 10kVw 60p each, 4 for £2. WIDE SPACED VARIABLE CAPACITORS 150pt @ £3.50. WIDE SPACED VARIABLE CAPACITORS 150pt @ £3.50. WITE ENDED DIODES. SP127 @ 12 for £1. PHILIPS RF MODULES 40-440MHz BGY84 @ £5.95, BCY85 @ £4.95. FERRITE RODE 1/<sub>2</sub> x 44 © 50p. 1/<sub>4</sub> x 8 with Abort Wave Winding @ £1.30. MOTOROLA RF POWER TRANSISTOR LIKE MRF455 with Data @ £9.95. WIRE ENDED RF CHOKES 0.15µH. 0.47µH. 1,12µH. 1.5µH. 1.5µH. 15µH, 39µH, 39µH, 39µH, 30µH, **RADIO COMPONENT SUPPLIERS** Lincoln, LN2 1JF

PHILIPS X BAND DOPPLER MODULE CL8690 @ £7.95

ACCESS AND BARLCAY CARDS ACCEPTED P&P 60p under £5, over FREE unless otherwise stated.

CM HOWES KITS available by post and for callers.

## Lee Electronics 400 Edgware Road, London W2 1ED Telephone: 071-723 5521

Communique (UK) Ltd

## YES

## we are still in business in fact this is our 20th year!!

We closed the shop for refurbishment (tarting up to you lot), but hope to reopen as soon as the paint dries - watch this magazine for date. Of course you can still get your mail order goods on 071-723 5521 or by post as usual.

Regards,

Norman G4THJ

## C.M.HOWES OMMUNICATIONS

Mail order to:





EYDON, DAVENTRY **NORTHANTS NN11 6PT** Tel: (0327) 60178







### ER THAN THE AVERAGE K

We are pleased to announce a new range of "hardware packages" to compliment our electronics kits. The hardware packages include a custom made case with pre-punched anodised aluminium front panel which enables your home constructed equipment to have a top class finish. The case, chassis and covers are all 2mm (14SWG) aluminium, so the emphasis is on solid quality. All the cases in this new range have similar styling, so several pieces of equipment side by side look really

Building your own equipment is one of the big pleasures of amateur radio. If you have been put off building by the thought of having rather scruffy looking items in your shack, your worries are over! That little QRP rig you have always fancied building now looks even more attractivel

CA10M	Dual Band SSB/CW Transceiver Hardware Pack:	£29.90
CA80M	Single Band CW Transcelver Hardware Pack:	£29.90
CA30M	Antenna Interface (ATU+SWR+Side-tone)	£28.90
CA5M	Digital frequency counter/display:	£23.90
CA5M	Digital frequency counter/display:	£23.90

Hardware packs contain the case, switches, knobs, sockets, nuts and bolts etc. as appropriate for each project.

### KITS TO BUILD A 40 OB SOM OBD OW TRANSCEIVED

KIISIU	BUILD A 40 OR SUM CAP CW TRANSCEIVER	
DcRX	Receiver, Balanced FET mixer, up to 1W audio O/P	£15.90
CTX	Transmitter. Up to 5W on 80M or 3W on 40M version	£14.80
CVF	VFO module. Tunes Tx and Rx together with IRT offset	£10.90
CSL4	Filter, 300Hz wide CW filter plus sharp SSB filter	£10.50
DCS2	"S Meter". 2 chip driver circuit + custom made meter	£9.20

KIIS IUE	SUILD A TU & TO SSB/CW THANSCEIVER	
DXR10	Receiver. Direct conversion, excellent perforance	£26.60
HTX10	SSB Exciter. Filter type SSB and CW Generator	£49.90
HPA10	Power Amplifier. Can be set for 10W or 3W PEP	£33.90
VF10	VFO Module. Dual Band with IRT.	£17.50
DCS2	"S Meter" 2 chip driver circuit + custom made meter	€9.20

### KITS TO BUILD THE ANTENNA INTERFACE

CTU30 SWB30 ST2	ATU. Covers all bands 1.8 TO 50MHz. 30W RF SWR/Power indicator/load, includes custom made meter CW Side-tone. Senses RF or direct key operation.	£31.50 £12.90 £8.90

### KITS TO BUILD DIGITAL FREQUENCY COUNTER

DFD5	Counter. 5 Digit, 1kHz and 100Hz resolution. 35MHz	£41.50
CBA2	Buffer/Pre-amp	£5.90

Please add £1.20 P&P to your total kit order, or £3.00 if ordering hardware.

All HOWES kits contain a good quality drilled PCB with screen printed parts locations, full clear instructions and all board mounted components. Please send an SAE for a copy of our free catalogue. Sales and technical advice are available during office hours. Delivery is normally within 7 days.

73 from Dave G4KQH, Technical Manager

## PW Index Volume 67 January to December 1991


Contructional General		Ramsey 50MHz FM Receiver Kit by Rob Mannion G3XFD		
A 3.5MHz Loop Antenne by Christopher Page G4BUE	Mar	SGC SG-230 'Smartuner' by Rob Mannion G3XFD		
A Magnetic Loop for 50MHz by Kevin James G6VNT	Feb	Spectrum Communications 50MHz Power Amplifier by Tex Swenn G1TEX		
A Six Element Experimental HB9CV by Tony Martin G4XBY	Apr	Surface Mount Device Audio Amplifier Kit by Paul Webster		
A Three Element Portable 144MHz Beam Antenna by Kevin Jemes G6VNT	July	The AKD 2001 144MHz Transceiver by Richard Ayley G6AKG.		
Antenna Construction - Piping Up On 144MHz by Richard Barrett G1VFV	May			
	Jan	Vaccu FT 5700 Qual Band Mahila Transpaires by Bishard Aday CRAKC		
High Voltage Regulated PSU by Niel Starkie		Vaesu FT-5200 Dual Band Mobile Transceiver by Richard Ayley GBAKG		
PW Morse-Master by Steve Ferrow G8IWY Part 1 24	June	Yaesu FT-990 HF Transceiver by Rob Mannion G3XFD		. 20
PW Morse-Master by Steve Farrow G8/WY	July	Theory		
PW Speed-Brush - The Key To Successful Morse by Steve Drimayer G4RAW49	May	Luculy		
Rally Solder Station by Bob Price GW3ECH	Mar			
The £1 Balun by Steve Nicholls GOJFM	June	Circular and Square Loop Antennas by Fred Judd G2BCX		24
Whipping Up a Cheap Antenna by James Stirrat	June	Getting Started - The Practical Way by Rev. George Dobbs G3RJVP		19
Constructional Transmitting		Getting Started - The Prectical Way by Rev. George Dobbs G3RJVP		53
Constructional Transmitting		Getting Started - The Practical Way by Rev. George Dobbs G3RJVP		36
		Getting Started - The Practical Way by Rev. George Dobbs G3RJVP		47
A Simple 934MHz Antenna by Fred Judd G2BCX	Oct	Getting Started - The Practical Way by Rev. George Dobbs G3RJVP	irt 5	32
A Valved Transceiver for 3.5MHz by John Keeley G6RAV	Apr	Getting Started - The Practical Way by Rev. George Dobbs G3RJVP	rt 6	41
PW Beaver - A Simple AM Transmitter For 50MHz by Mike Rowe G8JVE Part 1 38	Nov	Getting Started - The Practical Way by Rev. George Dobbs G3RJVP	rt 7	41
PW Beaver - A Simple AM Transmitter For 50MHz by Mike Rowe G8JVE Part 2 39	Dec	Getting Started - The Prectical Way by Rev. George Dobbs G3RJVP	irt8	60
PW Challenger - A Simple 3.5MHz CW Transmitter by Steve Ortmeyer G4RAW32	Oec	Getting Started - The Practical Way by Rev. George Dobbs G3RJVP	rt 9	28
PW Chatterbox 1,8MHz AM Transmitter by Rev. George Dobbs G3RJV & Ian Keyser G3RDD		Mathematics For The RAE by Ray Fautley G3ASGP	irt 1	47
	Aug	Mathematics For The RAE by Ray Fautley G3ASGP	rt 2	47
PW Meon 4 Transverter by Andrew Telbot G4JNT	May	Mathematics For The RAE by Ray Feutley G3ASGP		32
PW Mean 4 Transverter by Andrew Telbot G4JNTPart 234	June	Mathematics For The RAE by Ray Fautley G3ASG		45
PW Meon 4 Transverter by Andrew Talbot G4JNT	July	Mathematics For The RAE by Rey Fautley G3ASG		31
PW Natterpole 1.8MHz Vertical Antenna by Ien Keyser G3RDD	Aug	Mathematics For The RAE by Rey Feutley G3ASG		28
PW-50M Vertical Antenne For Mobile Operation by Fred Judd G2BCX	Oct	Mathematics For The RAE by Rey Fautley 63AS6 P		32
PW-50V Vertical Antenna For 50MHz by Fred Judd G2BCX	Sep	Mathematics For The RAE by Rey Fautley 63AS6		42
Universal Repeater Toneburst Generator by Mike Rowe GBJVE 49	Feb	Protective Multiple Earthing & The Radio Enthusiast by Hanry Muldoon		
Chivelsal nepeater Tolleguis Centerator by Mixe nowe boove	Len			
Constructional Receiving		Pulsed System Receivers by Gerald Stencey G3MCK		
Constituctional necessing		Taking Another Look At Fuses by Ken Green G1NAK		
		The Long Wire - A Simple Antenna For All Occasions by Fred Judd G2BCX		
PW Beaver - A Simple AM Receiver for 50MHz by Mike Rowe G8JVE28	Dct	The Oscilloscope in Your Workshop by Fred Judd G2BCX		35
PW Chatterbox 1.8MHz AM Receiver by Rev. George Dobbs G3RJV22	Sep	The Oscilloscope In Your Workshop by Frad Judd G2BCX		42
The Sudden - A Compact Receiver for the Amateur Bands by Rev. George Dobbs	Mar	The Oscilloscope In Your Workshop by Fred Judd G2BCXP	irt 3	53
0 4 4 17 45 1 4 1		The Oscilloscope in Your Workshop by Fred Judd G2BCX	irt4	26
Constructional Test Equipment				E 4
Five Bells Go To Iceland by Dave Johnson G4DHF	Oct	Valve Technology & Characteristics by Peter Buchan G3INR	irt 5	51
Five Bells Go To Iceland by <i>Dave Johnson G4DHF</i>	Oct Apr Feb July Aug	Errors & Updates  Circular & Square Loop Antennas Part 2 January 1991  Low Cost NiCad Tester February 1991  Low Cost NiCad Tester February 1991		. 35 . 22
High Impedance Oscilloscope Probe by Stave Farrow G8IWY	Apr Feb July	Errors & Updates  Circular & Square Loop Antennas Part 2 January 1991  Low Cost NiCad Tester February 1991  Low Cost NiCad Tester February 1991  Mathematics for the RAE May 1991		35 22 26 27
High Impedance Oscilloscope Probe by Steve Farrow G8/WY	Apr Feb July	Errors & Updates  Circular & Square Loop Antennas Part 2 January 1991  Low Cost NiCad Tester February 1991  Low Cost NiCad Tester February 1991  Mathematics for the RAE Mey 1991  PW Beaver 50MHz Receiver October 1991		35 22 26 27
High Impedance Oscilloscope Probe by Stave Farrow G8/WY	Apr Feb July Aug	Errors & Updates  Circular & Square Loop Antennas Part 2 January 1991 Low Cost NiCad Tester February 1991 Low Cost NiCad Tester February 1991 Mathematics for the RAE May 1991 PW Beaver 50MHz Receiver October 1991 PW Marland SSB Transmitter September 1990		35 22 26 27
High Impedance Oscilloscope Probe by Stave Farrow G8/WY	Apr Feb July Aug	Errors & Updates  Circular & Square Loop Antennas Part 2 January 1991  Low Cost NiCad Tester February 1991  Low Cost NiCad Tester February 1991  Mathematics for the RAE May 1991  PW Beaver 50MHz Receiver October 1991  PW Marland SSB Transmitter September 1990  PW Robin Frequency Counter July & August 1991		35 22 26 27 38 23
High Impedance Oscilloscope Probe by Stave Farrow G8/WY	Apr Feb July Aug Nov Feb	Errors & Updates  Circular & Square Loop Antennas Part 2 January 1991 Low Cost NiCad Tester February 1991 Low Cost NiCad Tester February 1991 Mathematics for the RAE May 1991 PW Beaver 50MHz Receiver October 1991 PW Marlend SSB Transmitter September 1990 PW Robin Frequency Counter July & August 1991 PW Robin Frequency Counter Part 2 August 1991		35 22 26 27 38 23 20
High Impedance Oscilloscope Probe by Steve Ferrow G8/WY	Apr Feb July Aug Nov Feb Aug	Errors & Updates  Circular & Square Loop Antennas Part 2 January 1991  Low Cost NiCad Tester February 1991  Low Cost NiCad Tester February 1991  Mathematics for the RAE May 1991  PW Beaver 50MHz Receiver October 1991  PW Marland SSB Transmitter September 1990  PW Robin Frequency Counter July & August 1991		35 22 26 27 38 23 20
High Impedance Oscilloscope Probe by Steve Farrow G8/WY	Apr Feb July Aug Nov Feb	Errors & Updates  Circular & Square Loop Antennas Part 2 January 1991 Low Cost NiCad Tester February 1991 Low Cost NiCad Tester February 1991 Mathematics for the RAE May 1991 PW Beaver 50MHz Receiver October 1991 PW Marlend SSB Transmitter September 1990 PW Robin Frequency Counter July & August 1991 PW Robin Frequency Counter Part 2 August 1991		35 22 26 27 38 23 20
High Impedance Oscilloscope Probe by Stave Farrow G8/WY	Apr Feb July Aug Nov Feb Aug Nov Jan	Circular & Square Loop Antennas Part 2 January 1991 Low Cost NiCad Tester February 1991 Low Cost NiCad Tester February 1991 Mathematics for the RAE May 1997 PW Beaver 50MHz Receiver October 1991 PW Marland SSB Transmitter September 1990 PW Robin Frequency Counter July & August 1991 PW Robin Frequency Counter Part 2 August 1991 PW Sudden 3:5MHz Receiver March 1991  New Products		35 22 26 27 38 23 20 28 39
High Impedance Oscilloscope Probe by Stave Farrow G8/WY	Apr Feb July Aug Nov Feb Aug Nov Jan	Circular & Square Loop Antennas Part 2 January 1991 Low Cost NiCad Tester February 1991 Low Cost NiCad Tester February 1991 Mathematics for the RAE May 1997 PW Beaver 50MHz Receiver October 1991 PW Marland SSB Transmitter September 1990 PW Robin Frequency Counter July & August 1991 PW Robin Frequency Counter Part 2 August 1991 PW Sudden 3:5MHz Receiver March 1991  New Products  A. F. Bulgin & Co New Bulgin Component Catalogue		35 22 26 27 38 23 20 28 39
High Impedance Oscilloscope Probe by Stave Farrow G8/WY	Apr Feb July Aug Nov Feb Aug Nov Jan Nov	Errors & Updates  Circular & Square Loop Antennas Part 2 January 1991 Low Cost NiCad Tester February 1991 Low Cost NiCad Tester February 1991 Mathematics for the RAE May 1991 PW Beaver 50MHz Receiver October 1991 PW Marland SSB Transmitter September 1990 PW Robin Frequency Counter July & August 1991 PW Robin Frequency Counter Part 2 August 1991 PW Sudden 3.5MHz Receiver March 1991  New Products  A. F. Bulgin & Co New Bulgin Component Catalogue AKD - 144MHz Mobile Transceiver		35 22 26 27 38 23 20 28 39
High Impedance Oscilloscope Probe by Stave Farrow G8/WY	Apr Feb July Aug Nov Feb Aug Nov Jan Nov Nov Mar	Errors & Updates  Circular & Square Loop Antennas Part 2 January 1991 Low Cost NiCad Tester February 1991 Low Cost NiCad Tester February 1991 Mathematics for the RAE May 1991 PW Beaver 50MHz Receiver October 1991 PW Marland SSB Transmitter September 1990 PW Robin Frequency Counter July & August 1991 PW Robin Frequency Counter Part 2 August 1991 PW Sudden 3:5MHz Receiver March 1991  New Products  A. F. Bulgin & Co New Bulgin Component Catalogue AKD - 144MHz Mobile Transceiver Alexander Maple & Co - Customised Power Line Filters		35 22 26 27 38 23 20 28 39
High Impedance Oscilloscope Probe by Stave Farrow G8/WY	Apr Feb July Aug Nov Feb Aug Nov Jan Nov Mar Mar	Errors & Updates  Circular & Square Loop Antennas Part 2 January 1991 Low Cost NiCad Tester February 1991 Low Cost NiCad Tester February 1991 Mathematics for the RAE May 1991 PW Beaver 50MHz Receiver October 1991 PW Barland SSB Transmitter September 1990 PW Robin Frequency Counter July & August 1991 PW Robin Frequency Counter Part 2 August 1991 PW Sudden 3:5MHz Receiver March 1991  New Products  A. F. Bulgin & Co New Bulgin Component Catalogue AKD - 144MHz Mobile Transceiver Alexander Maple & Co - Customised Power Line Filters Alpha Electronics - Catalogue		35 22 28 27 38 23 20 28 39
High Impedance Oscilloscope Probe by Stave Farrow G8/WY	Apr Feb July Aug Nov Feb Aug Nov Jan Nov Mar Mar June	Errors & Updates  Circular & Square Loop Antennas Part 2 January 1991 Low Cost NiCad Tester February 1991 Low Cost NiCad Tester February 1991 Mathematics for the RAE May 1991 PW Beaver 50MHz Receiver October 1991 PW Harland SSB Transmitter September 1990 PW Robin Frequency Counter July & August 1991 PW Robin Frequency Counter Part 2 August 1991 PW Sudden 3:5MHz Receiver March 1991  New Products  A. F. Bulgin & Co New Bulgin Component Catalogue AKD - 144MHz Mobile Transceiver Alexander Maple & Co - Customised Power Line Filters Alpha Electronics - Catalogue Ascom Radiocom Ltd The Radio Communications Glossary		
High Impedance Oscilloscope Probe by Steve Ferrow G8/WY	Apr Feb July Aug Nov Feb Aug Nov Jan Nov Mar Mar June Nov	Errors & Updates  Circular & Square Loop Antennas Part 2 January 1991 Low Cost NiCad Tester February 1991 Low Cost NiCad Tester February 1991 Mathematics for the RAE May 1991 PW Beaver 50MHz Receiver October 1991 PW Marlend SSB Transmitter September 1990 PW Robin Frequency Counter July & August 1991 PW Robin Frequency Counter Part 2 August 1991 PW Sudden 3:5MHz Receiver March 1991  New Products  A. F. Bulgin & Co New Bulgin Component Catalogue AKD - 144MHz Mobile Transceiver Alexander Maple & Co - Customised Power Line Filters Alpha Electronics - Catalogue Ascom Radiocom Ltd The Radio Communications Glossary Beckman Industrial Ltd Video		
High Impedance Oscilloscope Probe by Steve Farrow G8/WY	Apr Feb July Aug Nov Feb Aug Nov Jan Nov Mar Mar June Nov Dec	Errors & Updates  Circular & Square Loop Antennas Part 2 January 1991 Low Cost NiCad Tester February 1991 Low Cost NiCad Tester February 1991 Mathematics for the RAE May 1991 PW Beaver 50MHz Receiver October 1991 PW Marland SSB Transmitter September 1990 PW Robin Frequency Counter July & August 1991 PW Robin Frequency Counter Part 2 August 1991 PW Sudden 3:5MHz Receiver March 1991  New Products  A. F. Bulgin & Co New Bulgin Component Catalogue AKD - 144MHz Mobile Transceiver Alexander Maple & Co Customised Power Line Filters Alpha Electronics - Catalogue Ascom Radiocom Ltd The Radio Communications Glossary Beckman Industrial Ltd Video Blue Rose Electronics - Catalogue		
High Impedance Oscilloscope Probe by Steve Farrow G8/WY	Apr Feb July Aug Nov Feb Aug Nov Jan Nov Mar Mar June Nov	Errors & Updates  Circular & Square Loop Antennas Part 2 January 1991 Low Cost NiCad Tester February 1991 Low Cost NiCad Tester February 1991 Mathematics for the RAE May 1997 PW Beaver 50MHz Receiver October 1991 PW Marland SSB Transmitter September 1990 PW Robin Frequency Counter July & August 1991 PW Robin Frequency Counter Part 2 August 1991 PW Sudden 3:5MHz Receiver March 1991  New Products  A. F. Bulgin & Co New Bulgin Component Catalogue AKD - 144MHz Mobile Transceiver Alexander Maple & Co - Customised Power Line Filters Alpha Electronics - Catalogue Ascom Radiocom Ltd The Radio Communications Glossary Beckman Industrial Ltd Video Blue Rose Electronics - Catalogue BREMA - The Satmakers		
High Impedance Oscilloscope Probe by Stave Farrow G8/WY	Apr Feb July Aug Nov Feb Aug Nov Jan Nov Mar June Nov Dec Nov	Errors & Updates  Circular & Square Loop Antennas Part 2 January 1991 Low Cost NiCad Tester February 1991 Low Cost NiCad Tester February 1991 Mathematics for the RAE May 1991 PW Beaver 50MHz Receiver October 1991 PW Marland SSB Transmitter September 1990 PW Robin Frequency Counter July & August 1991 PW Robin Frequency Counter Part 2 August 1991 PW Sudden 3.5MHz Receiver March 1991  New Products  A. F. Bulgin & Co New Bulgin Component Catalogue AKD - 144MHz Mobile Transceiver Alexander Maple & Co - Customised Power Line Filters Alpha Electronics - Catalogue Ascom Radiocom Ltd The Radio Communications Glossary Beckman Industrial Ltd Video Blue Rose Electronics - Catalogue BREMA - The Setmakers Briticent International Ltd Twin-line & Mono-line Sockets		
High Impedance Oscilloscope Probe by Stave Farrow G8/WY	Apr Feb July Aug Nov Feb Aug Nov Jan Nov Mar June Nov Dec Nov	Circular & Square Loop Antennas Part 2 January 1991  Low Cost NiCad Tester February 1991  Low Cost NiCad Tester February 1991  Mathematics for the RAE May 1991  PW Beaver 50MHz Receiver October 1991  PW Marland SSB Transmitter September 1990  PW Robin Frequency Counter July & August 1991  PW Robin Frequency Counter Part 2 August 1991  PW Sudden 3.5MHz Receiver March 1991  New Products  A. F. Bulgin & Co New Bulgin Component Catalogue  AKD - 144MHz Mobile Transceiver  Alexander Maple & Co - Customised Power Line Filters  Alpha Electronics - Catalogue  Ascom Radiocom Ltd The Radio Communications Glossary  Beckman Industrial Ltd Video  Blue Rose Electronics - Catalogue  BREMA- The Satimakers  Briticent International Ltd Twin-line & Mono-line Sockets  Bruel & Kjaer (UK) Ltd Naw Power		
High Impedance Oscilloscope Probe by Stave Farrow G8/WY	Apr Feb July Aug Nov Feb Aug Nov Jan Nov Mar Mar Juns Nov Dec Nov	Circular & Square Loop Antennas Part 2 January 1991  Low Cost NiCad Tester February 1991  Low Cost NiCad Tester February 1991  Mathematics for the RAE May 1991  PW Beaver 50MHz Receiver October 1991  PW Marland SSB Transmitter September 1990  PW Robin Frequency Counter July & August 1991  PW Robin Frequency Counter Part 2 August 1991  PW Sudden 3:5MHz Receiver March 1991  New Products  A. F. Bulgin & Co New Bulgin Component Catalogue  AKD - 144MHz Mobile Transceiver  Alexander Maple & Co - Customised Power Line Filters  Alpha Electronics - Catalogue  Ascom Radiocom Ltd The Radio Communications Glossary  Beckman Industrial Ltd Video  Blue Rose Electronics - Catalogue  BREMA - The Setmakers  Briticent International Ltd Twin-line & Mono-line Sockets  Bruel & Kjaer (UK) Ltd Naw Power  Bruel & Kjaer (UK) Ltd Booklet		
High Impedance Oscilloscope Probe by Stave Farrow G8/WY	Apr Feb July Aug Nov Feb Aug Nov Jan Nov Mar Mar June Nov Dec Nov	Circular & Square Loop Antennas Part 2 January 1991 Low Cost NiCad Tester February 1991 Low Cost NiCad Tester February 1991 Mathematics for the RAE May 1991 PW Beaver 50MHz Receiver October 1991 PW Marlend SSB Transmitter September 1990 PW Robin Frequency Counter July & August 1991 PW Robin Frequency Counter Part 2 August 1991 PW Sudden 3:5MHz Receiver March 1991  New Products  A. F. Bulgin & Co New Bulgin Component Catalogue AKD - 144MHz Mobile Transceiver Alexander Maple & Co - Customised Power Line Filters Alpha Electronics - Catalogue Ascom Radiocom Ltd The Radio Communications Glossary Beckman Industrial Ltd Video Blue Rose Electronics - Catalogue BREMA - The Satmakers Briticent International Ltd Twin-line & Mono-line Sockets Bruel & Kjaer (UK) Ltd New Power Bruel & Kjaer (UK) Ltd Booklet BSI Sales - A Must For Exporters		
High Impedance Oscilloscope Probe by Stave Farrow G8/WY	Apr Feb July Aug Nov Feb Aug Nov Jan Nov Mar Mar June Nov Dec Nov	Circular & Square Loop Antennas Part 2 January 1991 Low Cost NiCad Tester February 1991 Low Cost NiCad Tester February 1991 Mathematics for the RAE May 1991 PW Beaver 50MHz Receiver October 1991 PW Barland SSB Transmitter September 1990 PW Robin Frequency Counter July & August 1991 PW Robin Frequency Counter July & August 1991 PW Robin Frequency Counter Part 2 August 1991 PW Sudden 3:5MHz Receiver March 1991  New Products  A. F. Bulgin & Co New Bulgin Component Catalogue AKD - 144MHz Mobile Transceiver Alexander Maple & Co - Customised Power Line Filters Alpha Electronics - Catalogue Ascom Radiocom Ltd The Radio Communications Glossary Beckman Industrial Ltd Video Blue Rose Electronics - Catalogue BREMA - The Setmakers Briticent International Ltd Twin-line & Mono-line Sockets Bruel & Kjaer (UK) Ltd Naw Power Bruel & Kjaer (UK) Ltd Booklet BSI Sales - A Must For Exporters Cirkit Distribution Ltd Cirkit Catalogue		
High Impedance Oscilloscope Probe by Stave Farrow G8/WY	Apr Feb July Aug Nov Feb Aug Nov Jan Nov Mar Mar June Nov Dec Nov	Circular & Square Loop Antennas Part 2 January 1991 Low Cost NiCad Tester February 1991 Low Cost NiCad Tester February 1991 Mathematics for the RAE May 1991 PW Beaver 50MHz Receiver October 1991 PW Marland SSB Transmitter September 1990 PW Robin Frequency Counter July & August 1991 PW Robin Frequency Counter Part 2 August 1991 PW Sudden 3:5MHz Receiver March 1991  New Products  A. F. Bulgin & Co New Bulgin Component Catalogue AKD - 144MHz Mobile Transceiver Alexander Maple & Co Customised Power Line Filters Alpha Electronics - Catalogue Ascom Radiocom Ltd The Radio Communications Glossary Beckman Industrial Ltd Video Blue Rose Electronics - Catalogue BREMA - The Setmakers Briticent International Ltd Twin-line & Mono-line Sockets Bruel & Kjaer (UK) Ltd Naw Power Bruel & Kjaer (UK) Ltd Naw Power Bruel & Kjaer (UK) Ltd Booklet BSI Sales - A Must For Exporters Cirkit Distribution Ltd Cirkit Catalogue CM Howes Communications - Cases added to Howes' Kit Range		
High Impedance Oscilloscope Probe by Steve Ferrow G8/WY	Apr Feb July Aug Nov Feb Aug Nov Jan Nov Mar Mar June Nov Dec Nov	Circular & Square Loop Antennas Part 2 January 1991 Low Cost NiCad Tester February 1991 Low Cost NiCad Tester February 1991 Mathematics for the RAE May 1997 PW Beaver 50MHz Receiver October 1991 PW Marland SSB Transmitter September 1990 PW Robin Frequency Counter July & August 1991 PW Robin Frequency Counter Part 2 August 1991 PW Sudden 3:5MHz Receiver March 1991  New Products  A. F. Bulgin & Co New Bulgin Component Catalogue AKD - 144MHz Mobile Transceiver Alexander Maple & Co Customised Power Line Filters Alpha Electronics - Catalogue Ascom Radiocom Ltd The Radio Communications Glossary Beckman Industrial Ltd Video Blue Rose Electronics - Cetalogue BREMA - The Satmakers Briticent International Ltd Twin-line & Mono-line Sockets Bruel & Kjaer (UK) Ltd Booklet BSI Sales - A Must For Exporters Cirkit Distribution Ltd Cirkit Catalogue CM Howes Communications - Cases added to Howes' Kit Range CMR Audio - Digital Audio CQ Call		
High Impedance Oscilloscope Probe by Stave Farrow G8/WY	Apr Feb July Aug Nov Feb Aug Nov Jan Nov Mar Mar June Nov Dec Nov	Circular & Square Loop Antennas Part 2 January 1991 Low Cost NiCad Tester February 1991 Low Cost NiCad Tester February 1991 Mathematics for the RAE May 1991 PW Beaver 50MHz Receiver October 1991 PW Marland SSB Transmitter September 1990 PW Robin Frequency Counter July & August 1991 PW Robin Frequency Counter Part 2 August 1991 PW Sudden 3.5MHz Receiver March 1991  New Products  A. F. Bulgin & Co New Bulgin Component Catalogue AKD - 144MHz Mobile Transceiver Alexander Maple & Co - Customised Power Line Filters Alpha Electronics - Catalogue Ascom Radiocom Ltd The Radio Communications Glossary Beckman Industrial Ltd Video Blue Rose Electronics - Catalogue BREMA - The Setmakers Briticent International Ltd Twin-line & Mono-line Sockets Bruel & Kjaer (UK) Ltd Now Power Bruel & Kjaer (UK) Ltd Booklet BSI Sales - A Must For Exporters Cirkit Distribution Ltd Cirkit Catalogue CM Howes Communications - Cases added to Howes' Kit Range CMR Audio - Digital Audio CQ Call Dent-O-Care Ltd Multi-Brush		
High Impedance Oscilloscope Probe by Stave Farrow G8/WY	Apr Feb July Aug Nov Feb Aug Nov Jan Nov Mar Mar June Nov Dec Nov Dec Nov	Circular & Square Loop Antennas Part 2 January 1991 Low Cost NiCad Tester February 1991 Low Cost NiCad Tester February 1991 Mathematics for the RAE May 1997 PW Beaver 50MHz Receiver October 1991 PW Marland SSB Transmitter September 1990 PW Robin Frequency Counter July & August 1991 PW Robin Frequency Counter Part 2 August 1991 PW Sudden 3:5MHz Receiver March 1991  New Products  A. F. Bulgin & Co New Bulgin Component Catalogue AKD - 144MHz Mobile Transceiver Alexander Maple & Co Customised Power Line Filters Alpha Electronics - Catalogue Ascom Radiocom Ltd The Radio Communications Glossary Beckman Industrial Ltd Video Blue Rose Electronics - Cetalogue BREMA - The Satmakers Briticent International Ltd Twin-line & Mono-line Sockets Bruel & Kjaer (UK) Ltd Booklet BSI Sales - A Must For Exporters Cirkit Distribution Ltd Cirkit Catalogue CM Howes Communications - Cases added to Howes' Kit Range CMR Audio - Digital Audio CQ Call		
High Impedance Oscilloscope Probe by Steve Ferrow G8/WY	Apr Feb July Aug Nov Feb Aug Nov Jan Nov Mar Mar June Nov Dec Nov	Circular & Square Loop Antennas Part 2 January 1991 Low Cost NiCad Tester February 1991 Low Cost NiCad Tester February 1991 Mathematics for the RAE May 1991 PW Beaver 50MHz Receiver October 1991 PW Marland SSB Transmitter September 1990 PW Robin Frequency Counter July & August 1991 PW Robin Frequency Counter Part 2 August 1991 PW Sudden 3.5MHz Receiver March 1991  New Products  A. F. Bulgin & Co New Bulgin Component Catalogue AKD - 144MHz Mobile Transceiver Alexander Maple & Co - Customised Power Line Filters Alpha Electronics - Catalogue Ascom Radiocom Ltd The Radio Communications Glossary Beckman Industrial Ltd Video Blue Rose Electronics - Catalogue BREMA - The Setmakers Briticent International Ltd Twin-line & Mono-line Sockets Bruel & Kjaer (UK) Ltd Now Power Bruel & Kjaer (UK) Ltd Booklet BSI Sales - A Must For Exporters Cirkit Distribution Ltd Cirkit Catalogue CM Howes Communications - Cases added to Howes' Kit Range CMR Audio - Digital Audio CQ Call Dent-O-Care Ltd Multi-Brush		
High Impedance Oscilloscope Probe by Stave Farrow G8/WY	Apr Feb July Aug Nov Feb Aug Nov Jan Nov Mar Mar June Nov Dec Nov Dec Nov	Circular & Square Loop Antennas Part 2 January 1991 Low Cost NiCad Tester February 1991 Low Cost NiCad Tester February 1991 Mathematics for the RAE May 1991 PW Beaver 50MHz Receiver October 1991 PW Marland SSB Transmitter September 1990 PW Robin Frequency Counter July & August 1991 PW Robin Frequency Counter Part 2 August 1991 PW Sudden 3.5MHz Receiver March 1991  New Products  A. F. Bulgin & Co New Bulgin Component Catalogue AKD - 144MHz Mobile Transceiver Alexander Maple & Co - Customised Power Line Filters Alpha Electronics - Catalogue Ascom Radiocom Ltd The Radio Communications Glossary Beckman Industrial Ltd Video Blue Rose Electronics - Catalogue BREMA - The Setmakers Briticent International Ltd Twin-line & Mono-line Sockets Bruel & Kjaer (UK) Ltd Now Power Bruel & Kjaer (UK) Ltd Booklet BSI Sales - A Must For Exporters Cirkit Distribution Ltd Cirkit Catalogue CM Howes Communications - Cases added to Howes' Kit Range CMR Audio - Digital Audio CQ Call Dent-O-Care Ltd Multi-Brush Diametric Technical Ltd Graphic Overlay Panels		
High Impedance Oscilloscope Probe by Stave Farrow G8/WY	Apr Feb July Aug Nov Feb Aug Nov Jan Nov Mar Mar Juns Nov Dec Nov Jan June June June June June Sep	Circular & Square Loop Antennas Part 2 January 1991 Low Cost NiCad Tester February 1991 Low Cost NiCad Tester February 1991 Mathematics for the RAE May 1991 PW Beaver 50MHz Receiver October 1991 PW Marland SSB Transmitter September 1990 PW Robin Frequency Counter July & August 1991 PW Robin Frequency Counter Part 2 August 1991 PW Sudden 3.5MHz Receiver March 1991  New Products  A. F. Bulgin & Co New Bulgin Component Catalogue AKD - 144MHz Mobile Transceiver Alexander Maple & Co - Customised Power Line Filters Alpha Electronics - Catalogue Ascom Radiocom Ltd The Radio Communications Glossary Beckman Industrial Ltd Video Blue Rose Electronics - Catalogue BREMA - The Satmakers Briticent International Ltd Twin-line & Mono-line Sockets Bruel & Kjaer (UK) Ltd Booklet BSI Sales - A Must For Exporters Cirkit Distribution Ltd Cirkit Catalogue CM Howes Communications - Cases added to Howes' Kit Range CMR Audio - Digital Audio CQ Call Dent-O-Care Ltd Multi-Brush Diametric Technical Ltd Graphic Overlay Panels Electroustic Ltd Surface Mount Inductors		
High Impedance Oscilloscope Probe by Steve Ferrow G8/WY	Apr Feb July Aug Nov Feb Aug Nov Jan Nov Mar Mar June Nov Dec Nov Jan June June June June June June Sep	Circular & Square Loop Antennas Part 2 January 1991 Low Cost NiCad Tester February 1991 Low Cost NiCad Tester February 1991 Mathematics for the RAE May 1991 PW Beaver 50MHz Receiver October 1991 PW Marland SSB Transmitter September 1990 PW Robin Frequency Counter July & August 1991 PW Robin Frequency Counter Part 2 August 1991 PW Sudden 3:5MHz Receiver March 1991  New Products  A. F. Bulgin & Co New Bulgin Component Catalogue AKD - 144MHz Mobile Transceiver Alexander Maple & Co - Customised Power Line Filters Alpha Electronics - Catalogue Ascom Radiocom Ltd The Radio Communications Glossary Beckman Industrial Ltd Video Blue Rose Electronics - Catalogue BREMA - The Setmakers Briticent Internetional Ltd Twin-line & Mono-line Sockets Bruel & Kjaer (UK) Ltd Naw Power Bruel & Kjaer (UK) Ltd Booklet BSI Sales - A Must For Exporters Cirkit Distribution Ltd Cirkit Catalogue CM Howes Communications - Cases added to Howes' Kit Range CMR Audio - Digital Audio CQ Call Dent-D-Care Ltd Multi-Brush Diametric Technical Ltd Graphic Overlay Panels Electroustic Ltd Surface Mount Inductors Electroustic Ltd New Range		
High Impedance Oscilloscope Probe by Stave Farrow G8IWY	Apr Feb July Aug Nov Feb Aug Nov Jan Nov Mar Mar June Nov Dec Nov Jan June July June Sep	Circular & Square Loop Antennas Part 2 January 1991 Low Cost NiCad Tester February 1991 Low Cost NiCad Tester February 1991 Mathematics for the RAE May 1991 PW Beaver 50MHz Receiver October 1991 PW Marlend SSB Transmitter September 1990 PW Robin Frequency Counter July & August 1991 PW Robin Frequency Counter Part 2 August 1991 PW Sudden 3:5MHz Receiver March 1991  New Products  A. F. Bulgin & Co New Bulgin Component Catalogue AKD - 144MHz Mobile Transceiver Alexander Maple & Co - Customised Power Line Filters Alpha Electronics - Catalogue Ascom Radiocom Ltd The Radio Communications Glossary Beckman Industrial Ltd Video Blue Rose Electronics - Catalogue BREMA - The Setmakers Briticent International Ltd Twin-line & Mono-line Sockets Bruel & Kjaer (UK) Ltd New Power Bruel & Kjaer (UK) Ltd Booklet BSI Sales - A Must For Exporters Cirkit Distribution Ltd Cirkit Catalogue CM Howes Communications - Cases added to Howes' Kit Range CMR Audio - Digital Audio CQ Call Dent-O-Care Ltd Multi-Brush Diametric Technical Ltd Graphic Overlay Penels Electroustic Ltd Surface Mount Inductors Electroustic Ltd New Range Emware - Enlog System		
High Impedance Oscilloscope Probe by Stave Farrow G8IWY	Apr Feb July Aug Nov Feb Aug Nov Jan Nov Mar June Nov Dec Nov Jan June July June Sep	Circular & Square Loop Antennas Part 2 January 1991 Low Cost NiCad Tester February 1991 Low Cost NiCad Tester February 1991 Mathematics for the RAE Mey 1997 PW Beaver 50MHz Receiver October 1991 PW Marland SSB Transmitter September 1990 PW Robin Frequency Counter July & August 1991 PW Robin Frequency Counter Part 2 August 1991 PW Sudden 3:5MHz Receiver March 1991  New Products  A. F. Bulgin & Co New Bulgin Component Catalogue AKD - 144MHz Mobile Transceiver Alexander Maple & Co Customised Power Line Filters Alpha Electronics - Catalogue Ascom Radiocom Ltd The Radio Communications Glossary Beckman Industrial Ltd Video Blue Rose Electronics - Catalogue BREMA - The Setmakers Briticent International Ltd Twin-line & Mono-line Sockets Bruel & Kjaer (UK) Ltd Booklet BSI Sales - A Must For Exporters Cirkit Distribution Ltd Cirkit Catalogue CM Howes Communications - Cases added to Howes' Kit Range CMR Audio - Digital Audio CQ Call Dent-O-Care Ltd Multi-Brush Diametric Technical Ltd Graphic Overlay Panels Electroustic Ltd Surface Mount Inductors Electroustic Ltd New Range Enware - Enlog System Ernie Aston G4TYF - The G4TYF Log		
High Impedance Dscilloscope Probe by Stave Farrow G8IWY	Apr Feb July Aug Nov Feb Aug Nov Jan Nov Mar Mar June June July June Sep	Circular & Square Loop Antennas Part 2 January 1991 Low Cost NiCad Tester February 1991 Low Cost NiCad Tester February 1991 Mathematics for the RAE May 1997 PW Beaver 50MHz Receiver October 1991 PW Marland SSB Transmitter September 1990 PW Robin Frequency Counter July & August 1991 PW Robin Frequency Counter Part 2 August 1991 PW Sudden 3:5MHz Receiver March 1991  New Products  A. F. Bulgin & Co New Bulgin Component Catalogue AKD - 144MHz Mobile Transceiver Alexander Maple & Co Customised Power Line Filters Alpha Electronics - Catalogue Ascom Radiocom Ltd The Radio Communications Glossary Beckman Industrial Ltd Video Blue Rose Electronics - Catalogue BREMA - The Satmakers Briticent International Ltd Twin-line & Mono-line Sockets Bruel & Kjaer (UK) Ltd New Power Bruel & Kjaer (UK) Ltd Booklet BSI Sales - A Must For Exporters Cirkit Distribution Ltd Cirkit Catalogue CM Howes Communications - Cases added to Howes' Kit Range CMR Audio - Digital Audio CQ Call Dent-D-Care Ltd Multi-Brush Diametric Technical Ltd Graphic Dverlay Panels Electroustic Ltd Surface Mount Inductors Electroustic Ltd New Range Enware - Enlog System Ernie Aston G4TYF - The G4TYF Log Five Star Connectors - Retrofit Latch Header Shields		
High Impedance Oscilloscope Probe by Steve Farrow G8IWY	Apr Feb July Aug Nov Feb Aug Nov Jan Nov Mar Mar June June June Sep Nov Apr Nov Apr Nov Apr Nov Apr Nov Apr Nov Apr Nov Apr Nov Apr Apr Apr Apr Apr Apr Apr Apr Apr Apr	Circular & Square Loop Antennas Part 2 January 1991 Low Cost NiCad Tester February 1991 Low Cost NiCad Tester February 1991 Mathematics for the RAE May 1997 PW Beaver 50MHz Receiver October 1991 PW Marland SSB Transmitter September 1990 PW Robin Frequency Counter July & August 1991 PW Robin Frequency Counter Part 2 August 1991 PW Sudden 3:5MHz Receiver March 1991  New Products  A. F. Bulgin & Co New Bulgin Component Catalogue AKD - 144MHz Mobile Transceiver Alexander Maple & Co - Customised Power Line Filters Alpha Electronics - Catalogue Ascom Radiocom Ltd The Radio Communications Glossary Beckman Industrial Ltd Video Blue Rose Electronics - Catalogue BREMA - The Setmakers Briticent International Ltd Twin-line & Mono-line Sockets Bruel & Kjaer (UK) Ltd Now Power Bruel & Kjaer (UK) Ltd Booklet BSI Sales - A Must For Exporters Cirkit Distribution Ltd Cirkit Catalogue CM Howes Communications - Cases added to Howes' Kit Range CMR Audio - Digital Audio CQ Call Dent-D-Care Ltd Multi-Brush Diametric Technical Ltd Graphic Dverlay Penels Electroustic Ltd Surface Mount Inductors Electroustic Ltd Surface Mount Inductors Electroustic Ltd New Range Emware - Enlog System Ernie Aston G4TYF - The G4TYF Log Five Star Connectors - Retrofit Latch Header Shields FJP Kits - Catalogue		

John Branagan - MIR Handbook	15	July	PW Subscribers Club Special Offer - All About Cubical
Ken Hatton - Dubas		Mar	PW Subscribers Club Special Offer - Antenna Company
Klippon Micro-Systems - Plug-in Relays Offer 2 Channels		Mar	PW Subscribers Club Special Offer - Ferrell's Confident
LMI UK - New Catalogue		May	PW Subscribers Club Special Offer - Help For New Han
Maplin Electronics - Home & Business Telephone Exchange system		Mar	PW Subscribers Club Special Offer - QRP Classics
Maplin Electronics - Be On The Safe Side	14	Mar	PW Subscribers Club Special Offer - Starter Tool Kit
Maplin Electronics - Neighbourhood Watch		May	PW Subscribers Club Special Offer - Towers' Internatio
Maplin Electronics - The Jet Cat		Oac	PW Subscribers Club Special Offer - Wings At War & V
Martin Lynch - Motorcycling Association		July	PW Subscribers Club Special Offer - WRTH
Matelect Ltd - The Metelect PCI-3 Picoemmeter	16	Feb	Quiller QI9003 Multimeter Offer
Mintfordd Engineering - Chassis-Style Cases		Nov	Special Book Offer Guide To Utility Stations Ninth Edition
Nelson Electronics - 50MHz Cubical-Quad Antenna	15	Oct	The Microset PT110 Power Supply Offer
Nevada - MCS500 Mobile Control Station	16	Apr	
Northern Ireland RA Award - WAGI	15	Oct	Regula
NTL - London Satellite Link	14	Oct	
POQ Publishing - Radio Listeners Guide 1991	17	May	Advert Index71 Jan,
Peter Dodd G3LDO - The Antenna Experimenter's Guide	19	Nov	
QuartSlab Marketing Ltd - Advance Information	16	Jan-	Broadcast Round-up by Peter Shore
Quiswood Ltd Real Oual Display	14	June	
Racal Recorders - Highly Successful	16	Jan	C8 Corner by Rick Maybury
Racal Recorders - The World's First		Jan	CB High & Low by 'Quaynotes'29 Mar, 49 Apr, 63 May
Raycom Communication Systems Ltd Ramsey Kit-Transceiver		Nov	Club News
RSGB - D-i-Y Radio		Oct	
SGC Inc - SG-2000 Radiotelephone		Apr	Focal Point - The World of ATV by Andy Emmerson G8F
Siskin Electronics Ltd Beginners' Guide		Aug	
Siskin Electronics Ltd Packet radio/multimode program		Mar	HF Bands by Paul Essery GW3KFE61
SMART Communications - New Range		Feb	V. di-
South Oartmoor School ARC		Sep	Keylines 11 Jan, 1
SRS Products - New Eurorack Brochure		Mar	Newsagents Box39 Jan, 29 Feb,
STC Electronic Services - Personal Computers		Feb	Newsdesk '91
STC Instrument Services - 100MHz Oscilloscope		Jan June	Newsuesk 31
STC Instrument Services - New Catalogue		Feb	Packet Panorama by Roger Cooke G3LDI
TAR Communications - New Catalogue		Aug	rackat randiama by moger cooke bocommunication
Technology Partners - Equipment Costing Guide		Mar	PCB Service
Terrabyte Electronics - Memory		Feb	, , , , , , , , , , , , , , , , , , , ,
The Patent Eye - Practical Guide		Jen	PW Bargain Basement 30 Mar, 57
Thurlby-Thander Ltd Standard Signal Generator		Oct	
Venus Electronics - Try-Before-Buy Software		Aug	PW Binders
Vintage Wireless Company - Catalogue	16	Apr	PW Book Reviews37 Feb
Vintage Wireless Company - The 1992 Valve Catalogue	17	Dec	Amateurs Q & A Reference Manual, Solid State Desi
Waters & Stanton Electronics - Alinco OJ-X1	18	Nov	Equipment, Essential Circuits Reference Manuel, 51 Fet
What A Good Idea!			Notebook, The ARRL Antenna Book, 30 Mar - World Re Transformers, The Setallite Book, Radio Listeners Gu Stations, Air Band Radio Handbook 3rd Edition, Space
Bigger Steps Taken by Stephen Lovell G8XPZ	63	Mar	W1FB's Design Notebook, The Satellite Exparimentar's He
Cascode Cathode-Follower by Robert Kerr GM4FDT	52	Nov	66 Dec - Redio Ameteur and Listeners Pocket Book, Short
CW Side-tone on the Uniden 2830 by Gerard Boylen	63	Mar	Simple Low-Cost Wire Antennes For Radio Amateurs
Five Up, One Oown on 144MHz by J. D. Bolton G4XPP		Feb	Notebook.
Paddling At 50Hz by P. Wilkinson GOIIT		Aug	PW Book Sarvice88 Jan, 68 Feb. 76 Mer, 88 Apr,
PL259 Modification by J. D. Bolton		Sep	
Regulated discharge, the Key to improved health by Niel Starkie.		Feb	PW Subscribers Club
Two Valve Safe Radio by John Tye		Nov	D. d. Oissa
Use an '80' in your antenna for any HF Band by Michael Stott GONEE.		Jan	Radio Oiery
Yapsu-2/11 by Mas'od bin Haji Letib	46	Aug	D. C. L.
Competitions			Radio Line
Oompetitions.			Tractiving 100amman and 120am
Caption Competition	15	Nov	Reflections by Ron Ham
Crossword		Jan	•
Limerick Tie breaker		May	Satellite Scene by Pat Gowen G3IDR
Puzzle Picture	55	Feb	
Spot the Difference	g, 13 Oc	t, 15 Oec	Services
Wordsearch	, 14 Juh	y, 14 Sep	12 Jun
Supplements			Subscriptions
PW 144MHz Datacard		May	Wanna Swep
PW 430MHz Oatacard		Nov	What A Good Idea133Jan, 41 Feb, 42 Fe
Special Offers			Wireless-Line 17 Jan
Alinco DR112 Offer	19	July	
Coaxial Antenna Switch Offer		Nov	
Dayton HamVention Holiday			
	38	Feb	1
Kenpro KT-44 Transceivers		Feb Oct	
Kenpro KT-44 Transceivers	58		
•	58 21	Oct	
MA 18 VOX Unit	58 21 30 46	Oct June	

W Subscribers Club Special Offer - Ar		Mas
AA 2002CHD012 CIDD Shacial Clist - W	Il About Cubical Quad Antennas	No
M Cubanibara Club Cannial Office Co	rrell's Confidential Frequency List	June
•	elp For New Hams 67	Aug
	RP Classics	Ser
	tarter Tool Kit 67	Juh
	wers' International Transistor Selector	
	Vings At Wer & Wings: The Jet Age74	00
		Mar
	/RTH30	Me
	47	Fel
	tions Ninth Edition	Jar
ne Microset PTTTU Power Supply Dire	er	Ma
	Regulars	
dvert Index	71 Jan, 71 Feb, 80 Mar, 71 Apr, 79 May, 63 June,	
	71 Aug, 71 Sep, 70 Oct. 86 Nov,	
roadcast Round-up by Peter Snore	66 Jan, 66 Feb, 73 Mar, 63 Apr, 69 May, 5	
D.C b. Bi-t Mankur	64 July, 64 Aug, 65 Sep, 64 Oct,	
	r, 49 Apr, 63 May, 23 June, 31 July, 41 Aug, 27 Sep. 64 Nov,	
-	r, 49 Apr, 63 May, 23 June, 31 Jury, 41 Aug, 27 Sep, 64 Nov, 	
146M2 """"	17 Jan, 14 Feb, 15 Mar, 15 Apr. 16 May, 13 June, 15 Aug, 17 Sep, 17 Oct, 37 Nov,	
neal Point - The Model of ATI/h 4 - 4	15 Aug, 17 Sep, 17 Oct, 37 Nov, y Emmerson G8PTH58 Jan. 60 Mar. 6	
Tear comt - The World of ATV by And	y Emmerson G8P1H	,
E Bands by Paul Essay CM/2KFF	53 Aug, 59 Dct, 61 Jan, 61 Feb, 86 Mar, 59 Apr, 64 May, 50 J	
. Danus by Faul Essery BYYSKFE	July, 60 Aug, 59 Sep, 60 Oct, 74 Nov,	
ndiese	المارية بالمارية بالمارية والمارية المارية المارية المارية المارية المارية المارية المارية المارية المارية الم	
by::::::::::::::::::::::::::::::::::::		
Day	Aug, 11 Sep, 11 Oct, 13 Nov Aug, 11 Sep, 11 Oct, 13 Nov. 39 Jan, 29 Feb, 44 Mar, 50 May, 27 June, 56 July, 38 Oct,	
ewsuesk 91		
ankan Barrarana hu Barra Casta Car	14 Aug, 15 Sep, 14 Oct, 16 Nov, DI	
ackat Pandrama by noger Looke GSL		
CR Sania	55 Aug, 52 Sep, 51 Dct, 72 Nov, 29 Feb, 44 Mar, 61 May, 45 June, 59 July, 59 Aug, 30	
CB Service		овр, о 65 Na
W Rargain Rasement	30 Mar, 57 Apr, 48 May, 27 June, 59 July, 59 Aug, 46	
	Oct. 36 Nov.	
W Binders		
W Book Reviews	37 Feb - Hints & Kinks for the Redio Amateur, Th	e Rad
mateurs Q & A Reference Manual.	Solid State Design for the Radio Amateur, High Power V	Vireles
	ce Manuel, 51 Feb - The ARRL Antenne Compandium Volum	
lotebook, The ARRL Antenna Book, 3	0 Mar - World Redio & TV Handbook, 72 May - Transmiss	ion Lin
	0 Mar - World Redio & TV Hendbook, 72 May - Trensmiss dio Listeners Guide, 56 Aug - The Pocket Guide to RTTY (	
ransformers, The Setellite Book, Ra		and FA
ransformers, The Setallite Book, Rai tations, Air Band Radio Handbook 31	dio Listeners Guide, 56 Aug - The Pocket Guide to RTTY (	and FA 62 Nov
rensformers, The Setellite Book, Rai tations, Air Bend Radio Handbook 3i V1FB's Design Notebook, The Satellite E	dio Listeners Guide, 56 Aug - The Pocket Guide to RTTY or rd Edition, Spece Redic Hendbook, Flight Routings 1991,	and FA 62 Nov Indboo
ransformars, The Setellite Book, Ra tations, Air Band Radio Handbook 3 VIFB's Dasign Notebook, The Satellite E 6 Dec - Radio Amataur and Listaners Po	dio Listeners Guide, 56 Aug - The Pocket Guide to RTTY ( rd Edition, Spece Redio Hendbook, Flight Routings 1991, Experimenter's Hendbook, Reflections, The ARRL Antenne He	and FA 62 Nov Indboo icetion
ransformars, The Setellite Book, Ra tations, Air Band Radio Handbook 3 VIFB's Dasign Notebook, The Satellite E 6 Dec - Radio Amataur and Listaners Po	dio Listeners Guide, 56 Aug - The Pocket Guide to RTTY ( rd Edition, Space Radio Hendbook, Flight Routings 1991, Exparimanter's Hendbook, Reflections, The ARRL Antenna Ha cket Book, ShortWeve Communications, Radio/Tech Modifi	and FA 62 Nov Indboo icetion
ransformars, The Setellite Book, Raitations, Air Bend Radio Handbook 3 VIFB's Design Notebook, The Satellite E 8Dec-Redio Amateur and Listaners Po Simple Low-Cost Wire Antennas For Jotebook.	dio Listeners Guide, 56 Aug - The Pocket Guide to RTTY ( rd Edition, Space Radio Hendbook, Flight Routings 1991, Exparimanter's Hendbook, Reflections, The ARRL Antenna Ha cket Book, ShortWeve Communications, Radio/Tech Modifi	and FA 62 Nov Indboo icetion Antenn
ransformars, The Setellite Book, Raitations, Air Bend Radio Handbook 3 VIFB's Design Notebook, The Satellite E 8Dec-Redio Amateur and Listaners Po Simple Low-Cost Wire Antennas For Jotebook.	dio Listeners Guide, 56 Aug - The Pocket Guide to RTTY or rd Edition, Space Radio Hendbook, Right Routings 1991, Experimenter's Hendbook, Reflections, The ARRL Antenna Ha icket Book, ShortWeve Communications, Radio/Tech Modifi Radio Amateurs, W1FB's Help For New Hams, W1FB's A	and FA 62 Nov indboo icetion Antenn 68 Oct
ransformars, The Setellite Book, Raitations, Air Bend Radio Handbook 3 VIFB's Design Notebook, The Satellite E 8Dec-Redio Amateur and Listaners Po Simple Low-Cost Wire Antennas For Jotebook.	dio Listeners Guide, 56 Aug - The Pocket Guide to RTTY of rd Edition, Space Radia Hendbook, Right Routings 1991, Exparimanter's Hendbook, Reflections, The ARRL Antenna Ha ocket Book, ShortWeve Communications, Radia/Tach Modifi Radio Amateurs, W1FB's Help For New Hams, W1FB's , 76 Mar, 88 Apr, 76 May, 60 June, 68 July, 88 Aug, 68 Sep, 84 Nov,	and FA 62 Nov Indboo icetion Antenn 68 Oct 68 Oct
ransformers, The Setellite Book, Reitations, Air Bend Radio Hendbook 3it VIFB's Design Notebook, The Satellite EBDec-Redio Amateur and Listeners Poimple Low-Cost Wire Antennas For Iotebook.  W Book Sarvice	dio Listeners Guide, 56 Aug - The Pocket Guide to RTTY of Edition, Space Radio Hendbook, Flight Routings 1991, Experimenter's Hendbook, Reflections, The ARRL Antenne Hecket Book, ShortWeve Communications, Radio/Tech Modifi	end FA 62 Nov Indboo icetion Antenn 68 Oct 68 Os July, 6 66 De
ransformers, The Setellite Book, Reitations, Air Bend Radio Hendbook 3it VIFB's Design Notebook, The Satellite EBDec-Redio Amateur and Listeners Poimple Low-Cost Wire Antennas For Iotebook.  W Book Sarvice	dio Listeners Guide, 56 Aug - The Pocket Guide to RTTY of Edition, Space Radio Hendbook, Flight Routings 1991, Experimenter's Hendbook, Reflections, The ARRL Antenne Hecket Book, ShortWeve Communications, Radio/Tech Modifi	end FA 62 Nov Indboo icetion Antenn 68 Oct 68 Os July, 6 66 De
ransformers, The Setellite Book, Reitations, Air Bend Radio Hendbook 3it VIFB's Design Notebook, The Satellite EBDec-Redio Amateur and Listeners Poimple Low-Cost Wire Antennas For Iotebook.  W Book Sarvice	dio Listeners Guide, 56 Aug - The Pocket Guide to RTTY of rd Edition, Space Radio Hendbook, Hight Routings 1991, Exparimanter's Hendbook, Reflections, The ARRL Antenna Ha ocket Book, ShortWeve Communications, Radio/Tech Modifi Radio Amateurs, W1FB's Help For New Hams, W1FB's A . 76 Mar, 88 Apr, 76 May, 80 June, 88 July, 88 Aug, 68 Sep, 64 Nov, 50 Feb, 30 Mar, 67 Apr, 74 May, 58 June, 67	end FA 62 Nov indboo icetion Antenn 68 Oct 58 Oct July, 6 66 De 25 July
ransformers, The Setellite Book, Reitations, Air Bend Radio Hendbook 3it VIFB's Design Notebook, The Satellite E 6Dec-Redio Amateur and Listeners Poimple Low-Cost Wire Antennas For Iotebook.  W Book Sarvice	dio Listeners Guide, 56 Aug - The Pocket Guide to RTTY of Edition, Space Radio Hendbook, Flight Routings 1991, Experimenter's Hendbook, Reflections, The ARRL Antenne Heicket Book, ShortWeve Communications, Radio/Tech Modifi. Radio Amateurs, W1FB's Help For New Hams, W1FB's 1.76 Mar, 88 Apr, 76 May, 80 June, 68 July, 88 Aug, 68 Sep, 64 Nov, 50 Feb, 30 Mar, 67 Apr, 74 May, 58 June, 67 Aug, 21 Sep, 67 Oct, 83 Nov, 20 Jan, 59 Feb, 18 Mar, 66 Apr, 16 May, 31 June,	and FA 62 Nov indboo icetion Antenn 68 Oct 68 Oct July, 6 66 De 25 July 26 De
ransformers, The Setellite Book, Reitations, Air Bend Radio Hendbook 3i VIFB's Design Notebook, The Satellite E 6Dec-Redio Ameteur and Listeners Poi imple Low-Cost Wire Antennas For Jotebook. W Book Sarvice	dio Listeners Guide, 56 Aug - The Pocket Guide to RTTY of Edition, Space Radio Hendbook, Hight Routings 1991, Experimenter's Hendbook, Reflections, The ARRL Antenne Hecket Book, ShortWeve Communications, Radio/Tech Modifi	end FA 62 Novemboo icetion Antenn 68 Oct 68 Oct July, 6 66 De 25 July 26 De 81 No
ransformers, The Setellite Book, Reitations, Air Bend Radio Hendbook 3i VIFB's Design Notebook, The Satellite E 6Dec-Redio Ameteur and Listeners Poi imple Low-Cost Wire Antennas For Jotebook. W Book Sarvice	dio Listeners Guide, 56 Aug - The Pocket Guide to RTTY of Edition, Space Radio Hendbook, Hight Routings 1991, Experimenter's Hendbook, Reflections, The ARRL Antenne Hecket Book, ShortWeve Communications, Redio/Tech Modifi	end FA 62 Novemboo icetion Antenn 68 Oct 68 Oct July, 6 66 De 25 July, 26 De 81 No 1 July,
rensformers, The Setellite Book, Rentations, Air Bend Radio Handbook 3it VIFB's Design Notebook, The Satellite EBDec-Redio Amateur and Listeners Polimple Low-Cost Wire Antennas For Iotebook.  W Book Sarvice	dio Listeners Guide, 56 Aug - The Pocket Guide to RTTY of Edition, Space Radio Hendbook, Right Routings 1991, Experimenter's Hendbook, Reflections, The ARRL Antenna Hacket Book, ShortWeve Communications, Radio/Tech Modifi Radio Amateurs, W1FB's Help For New Hams, W1FB's Nov., 76 Mar, 88 Apr, 76 May, 80 June, 68 July, 88 Aug, 68 Sep, 64 Nov., 50 Feb, 30 Mar, 67 Apr, 74 May, 58 June, 67 Aug, 21 Sep, 67 Oct, 83 Nov., 20 Jan, 59 Feb, 18 Mar, 66 Apr, 16 May, 31 June, 38 Aug, 38 Sep, 30 Oct, 31 & 34 Nov., 74 Mar, 65 July,	end FA 62 Nov ndboo icetion Antenn 68 Oct 68 Oe 95 July, 6 66 De 25 July, 26 De 81 No 1 July, 14 Oe
rensformers, The Setellite Book, Rentations, Air Bend Radio Handbook 3it VIFB's Design Notebook, The Satellite EBDec-Redio Amateur and Listeners Polimple Low-Cost Wire Antennas For Iotebook.  W Book Sarvice	dio Listeners Guide, 56 Aug - The Pocket Guide to RTTY of Edition, Space Radio Hendbook, Right Routings 1991, Experimenter's Hendbook, Reflections, The ARRL Antenna Hacket Book, ShortWeve Communications, Radio/Tech Modifi Radio Amateurs, W1FB's Help For New Hams, W1FB's A. 76 Mar, 88 Apr, 76 May, 80 June, 68 July, 88 Aug, 68 Sep. 64 Nov. 67 Apr, 74 May, 58 June, 67 Aug, 21 Sep. 67 Oct, 83 Nov. 20 Jan, 59 Feb, 18 Mar, 66 Apr, 16 May, 31 June, 38 Aug, 38 Sep, 30 Oct, 31 & 34 Nov. 74 Mar, 65 July, 12 Jan, 12 Feb, 12 Mar, 11 Apr, 11 May, 9 June, 12 Aug, 12 Sep, 12 Oct, 14 Nov.	and FA 62 Nov ndboo icetion Antenn 68 Oct 68 Oe July, 6 66 De 25 July 26 De 81 No 1 July, 14 Oe 42 July
ransformers, The Setellite Book, Raitations, Air Bend Radio Handbook 3it VIFB's Design Notebook, The Setellite E 6Dec - Radio Amsteur and Listeners Posimple Low-Cost Wire Antennas For Iotebook.  W Book Sarvice	dio Listeners Guide, 56 Aug - The Pocket Guide to RTTY of Edition, Space Radio Hendbook, Right Routings 1991, Experimenter's Hendbook, Reflections, The ARRL Antenna Hacket Book, ShortWeve Communications, Radio/Tech Modific Radio Amateurs, W1FB's Help For New Hams, W1FB's A. 76 Mar, 88 Apr, 76 May, 80 June, 68 July, 88 Aug, 68 Sep. 64 Nov. 67 Apr, 74 May, 58 June, 67 Aug, 21 Sep. 67 Oct, 83 Nov. 20 Jan, 59 Feb, 18 Mar, 66 Apr, 16 May, 31 June, 38 Aug, 38 Sep, 30 Oct, 31 & 34 Nov. 74 Mar, 65 July, 12 Jan, 12 Feb, 12 Mar, 11 Apr, 11 May, 9 June, 12 Aug, 12 Sep, 12 Oct, 14 Nov. 49 Jan, 44 Feb, 40 Apr, 55 May, 42 June, 10 Apr, 15 May, 42 June, 10 Apr,	and FA 62 Nov indboo icetion Antenn 68 Oct 68 Os July, 6 66 De 25 July, 26 De 81 No 1 July, 14 Os 44 Os
ransformers, The Setellite Book, Raitations, Air Bend Radio Handbook 3it VIFB's Design Notebook, The Setellite E 6Dec - Radio Amsteur and Listeners Posimple Low-Cost Wire Antennas For Iotebook.  W Book Sarvice	dio Listeners Guide, 56 Aug - The Pocket Guide to RTTY or de Edition, Space Radio Hendbook, Flight Routings 1991, Experimenter's Hendbook, Reflections, The ARRL Antenne Heicket Book, ShortWeve Communications, Radio/Tech Modifi Radio Amateurs, W1FB's Help For New Hems, W1FB's 1, 76 Mer, 88 Apr, 76 Mey, 80 June, 68 July, 88 Aug, 68 Sep, 64 Nov, 50 Feb, 30 Mer, 67 Apr, 74 Mey, 58 June, 67 Aug, 21 Sep, 67 Oct, 83 Nov, 20 Jan, 59 Feb, 18 Mer, 66 Apr, 16 Mey, 31 June, 38 Aug, 38 Sep, 30 Oct, 31 & 34 Nov, 12 Jan, 12 Feb, 12 Mer, 11 Apr, 11 Mey, 9 June, 12 Aug, 12 Sep, 12 Oct, 14 Nov, 49 Jan, 44 Feb, 40 Apr, 55 Mey, 42 June, 49 Jan, 44 Feb, 40 Apr, 55 Mey, 42 June, 48 Aug, 54 Sep, 52 Oct, 69 Nov,	end FA 62 Nov endboo icetion 68 Oct 68 Oct 68 De 25 July, 66 De 25 July, 14 Oc 42 July, 44 Oc 68 July 44 Oc 68 July
rensformers, The Setellite Book, Rentations, Air Bend Radio Handbook 3/ VIFB's Design Notebook, The Setellite E BDec - Redio Amateur and Listeners Posimple Low-Cost Wire Antennas For  Josepook.  W Book Sarvice	dio Listeners Guide, 56 Aug - The Pocket Guide to RTTY or de Edition, Space Radio Hendbook, Hight Routings 1991, Experimenter's Hendbook, Reflections, The ARRL Antenne Heicket Book, ShortWeve Communications, Radio/Tech Modifi Radio Amateurs, W1FB's Help For New Hems, W1FB's 1, 76 Mer, 88 Apr, 76 Mey, 80 June, 68 July, 88 Aug, 68 Sep, 64 Nov, 50 Feb, 30 Mer, 67 Apr, 74 Mey, 58 June, 67 Aug, 21 Sep, 67 Oct, 83 Nov, 20 Jan, 59 Feb, 18 Mer, 66 Apr, 16 Mey, 31 June, 38 Aug, 38 Sep, 30 Oct, 31 & 34 Nov, 74 Mer, 65 June, 12 Jan, 12 Feb, 12 Mer, 11 Apr, 11 Mey, 9 June, 12 Aug, 12 Sep, 12 Oct, 14 Nov, 49 Jan, 44 Feb, 40 Apr, 55 Mey, 42 June, 48 Aug, 54 Sep, 52 Oct, 69 Nov, 58 Jan, 52 Feb, 58 Mer, 51 Mey, 39 June,	and FA 62 Nov Indboo Indboo Indboo Indboo 68 Oct 68 Oct 68 Oct 68 De 25 July 26 De 81 No 1 July 14 Oc 42 July 44 Oc 48 July 44 Oc 48 July 44 Oc
rensformers, The Setellite Book, Rentations, Air Bend Radio Handbook 3/ VIFB's Design Notebook, The Setellite E BDec - Redio Amateur and Listeners Posimple Low-Cost Wire Antennas For  Josepook.  W Book Sarvice	dio Listeners Guide, 56 Aug - The Pocket Guide to RTTY or de Edition, Space Radio Hendbook, Hight Routings 1991, Experimenter's Hendbook, Reflections, The ARRL Antenne Heicket Book, ShortWeve Communications, Redio/Tech Modifi Redio Amateurs, W1FB's Help For New Hems, W1FB's A. 76 Mar, 88 Apr, 76 May, 80 June, 58 July, 88 Aug, 68 Sep, 64 Nov, 50 Feb, 30 Mar, 67 Apr, 74 May, 58 June, 67 Aug, 21 Sep, 67 Oct, 83 Nov, 20 Jan, 59 Feb, 18 Mar, 66 Apr, 16 May, 31 June, 38 Aug, 38 Sep, 30 Oct, 31 & 34 Nov, 74 Mar, 65 July, 12 Jan, 12 Feb, 12 Mar, 11 Apr, 11 May, 9 June, 11 2 Aug, 12 Sep, 12 Oct, 14 Nov, 49 Jan, 44 Feb, 40 Apr, 55 May, 42 June, 48 Aug, 54 Sep, 52 Oct, 69 Nov, 58 Jan, 52 Feb, 58 Mar, 51 May, 39 June, 50 Aug, 58 Sep, 54 Oct, 66 Nov,	end FA 62 Nov ndboo ccetion 68 Oct 68 Oct 68 Oct 68 Det 66 Det 25 July, 26 De 81 No 1 July, 14 Oe 44 Oe 44 Oe 48 July, 48 De 13 Ma
ransformers, The Setellite Book, Relations, Air Bend Radio Hendbook 3t VIFB's Design Notebook, The Satellite E BDec-Redio Amateur and Listeners Polimple Low-Cost Wire Antennas For Idotebook. W Book Sarvice	dio Listeners Guide, 56 Aug - The Pocket Guide to RTTY of Edition, Space Radio Hendbook, Hight Routings 1991, Experimenter's Hendbook, Reflections, The ARRL Antenne Hecket Book, ShortWeve Communications, Radio/Tech Modific Radio Amateurs, W1FB's Help For New Hams, W1FB's Nov. 16 Mer, 88 Apr, 76 May, 80 June, 88 July, 88 Aug, 68 Sep, 64 Nov. 50 Feb, 30 Mer, 67 Apr, 74 May, 58 June, 67 Aug, 21 Sep, 67 Oct, 83 Nov. 20 Jan, 59 Feb, 18 Mar, 66 Apr, 16 May, 31 June, 38 Aug, 38 Sep, 30 Oct, 31 & 34 Nov. 74 Mar, 65 July, 12 Jan, 12 Feb, 12 Mar, 11 Apr, 11 May, 9 June, 12 Aug, 12 Sep, 12 Oct, 14 Nov. 49 Jan, 44 Feb, 40 Apr, 55 May, 42 June, 48 Aug, 54 Sep, 52 Oct, 69 Nov. 58 Jan, 52 Feb, 58 Mar, 51 May, 99 June, 50 Aug, 56 Sep, 54 Oct, 66 Nov. 13 Jan, 13 Feb, 16 Mar, 13 Apr,	end FA 62 Nov ndboo ccetion Antenn 68 Oct 68 Oct 66 De 25 July, 26 De 81 No 1 July, 14 Oe 44 Oe 48 July 44 Oe 48 Del 13 Ma 15 Oe
ransformers, The Setellite Book, Relations, Air Bend Radio Hendbook 3it VIFB's Design Notebook, The Satellite E 6Dec-Redio Amateur and Listeners Polimple Low-Cost Wire Antennas For Jotebook.  W Book Sarvice	dio Listeners Guide, 56 Aug - The Pocket Guide to RTTY or de Edition, Space Radio Hendbook, Hight Routings 1991, Experimenter's Hendbook, Reflections, The ARRL Antenne Heicket Book, ShortWeve Communications, Radio/Tech Modifi Radio Amateurs, WIFB's Help For New Hams, WIFB's 1,76 Mar, 88 Apr, 76 May, 60 June, 68 July, 68 Aug, 68 Sep, 64 Nov, 50 Feb, 30 Mar, 67 Apr, 74 May, 58 June, 67 Aug, 21 Sep, 67 Oct, 83 Nov, 20 Jan, 59 Feb, 18 Mar, 66 Apr, 16 May, 31 June, 38 Aug, 38 Sep, 30 Oct, 31 & 34 Nov, 74 Mar, 65 July, 12 Jan, 12 Feb, 12 Mar, 11 Apr, 11 May, 9 June, 112 Aug, 12 Sep, 12 Oct, 14 Nov, 49 Jan, 44 Feb, 40 Apr, 55 May, 42 June, 48 Aug, 54 Sep, 52 Oct, 69 Nov, 58 Jan, 52 Feb, 58 Mar, 51 May, 39 June, 50 Aug, 56 Sep, 54 Oct, 66 Nov, 13 Jan, 13 Feb, 16 Mar, 13 Apr, 12 June, 13 July, 13 Aug, 13 Sep, 13 Oct, 15 Nov, 12 June, 13 July, 13 Aug, 13 Sep, 13 Oct, 15 Nov,	end FA 62 Nov endboo icetion Antenn 68 Oct 68 Oct 68 De 25 July, 66 De 81 No 1 July, 14 Oc 42 July 44 Oc 48 July 48 De 13 Me 15 Oct 68 No 68 No
ransformers, The Setellite Book, Relations, Air Bend Radio Hendbook 3it VIFB's Design Notebook, The Satellite E 6Dec-Redio Amateur and Listeners Polimple Low-Cost Wire Antennas For Jotebook.  W Book Sarvice	dio Listeners Guide, 56 Aug - The Pocket Guide to RTTY or de Edition, Space Radio Hendbook, Hight Routings 1991, Experimenter's Hendbook, Reflections, The ARRL Antenne Heicket Book, ShortWeve Communications, Redio/Tech Modifi Radio Amateurs, W1FB's Help For New Hams, W1FB's .  76 Mar, 88 Apr, 76 May, 60 June, 68 July, 88 Aug, 68 Sep, 64 Nov, 50 Feb, 30 Mar, 67 Apr, 74 May, 58 June, 67 Aug, 21 Sep, 67 Oct, 83 Nov, 20 Jan, 59 Feb, 18 Mar, 66 Apr, 16 May, 31 June, 38 Aug, 38 Sep, 30 Oct, 31 & 34 Nov, 74 Mar, 65 July, 12 Aug, 12 Sep, 12 Oct, 14 Nov, 49 Jan, 44 Feb, 40 Apr, 55 May, 42 June, 48 Aug, 54 Sep, 52 Oct, 69 Nov, 48 Aug, 54 Sep, 54 Oct, 66 Nov, 13 Jan, 13 Feb, 16 Mar, 13 Apr, 12 June, 13 July, 13 Aug, 13 Sep, 13 Oct, 15 Nov, 12 June, 13 July, 13 Aug, 13 Sep, 13 Oct, 15 Nov, 15, 67 Apr, 74 May, 58 June, 67 July, 67 Aug, 21 Sep, 67 Dct	end FA 62 Nov endboo icetion Antenn 68 Oct 68 Oct 68 De 25 July, 66 De 81 No 1 July, 14 Oc 48 July 44 Oc 48 July 48 De 13 Me 15 Oct 68 No 68 No
ransformers, The Setellite Book, Rantations, Air Bend Radio Handbook 3/ VIFB's Design Notebook, The Setellite E Boec-Redio Ameteur and Listeners Polimple Low-Cost Wire Antennas For Josebook.  W Book Sarvice	dio Listeners Guide, 56 Aug - The Pocket Guide to RTTY or de Edition, Space Radio Hendbook, Hight Routings 1991, Experimenter's Hendbook, Reflections, The ARRL Antenne Heicket Book, ShortWeve Communications, Redio/Tech Modific Radio Amateurs, W1FB's Help For New Hams, W1FB's 1, 76 Mar, 88 Apr, 76 May, 60 June, 68 July, 68 Aug, 68 Sep, 64 Nov, 50 Feb, 30 Mar, 67 Apr, 74 May, 58 June, 67 Aug, 21 Sep, 67 Oct, 83 Nov, 20 Jan, 59 Feb, 18 Mar, 66 Apr, 16 May, 31 June, 38 Aug, 38 Sep, 30 Oct, 31 & 34 Nov, 74 Mar, 65 July, 12 Aug, 12 Sep, 12 Oct, 14 Nov, 49 Jan, 44 Feb, 40 Apr, 55 May, 42 June, 48 Aug, 54 Sep, 52 Oct, 69 Nov, 55 Jan, 52 Feb, 58 Mar, 51 May, 39 June, 10 Jan, 13 Feb, 16 Mar, 13 Apr, 12 Juna, 13 July, 13 Aug, 13 Sep, 13 Oct, 15 Nov, 12 Juna, 13 July, 13 Aug, 13 Sep, 13 Oct, 15 Nov, 16, 67 Apr, 74 May, 58 June, 67 July, 67 Aug, 21 Sep, 67 Dct, 63 Jan, 63 Feb, 69 Mar, 60 Apr, 65 May, 5	end FA 62 Novendboo icetion 68 Oct 68 Oct 60 Oct 60 Oct 60 Oct 60 Oct 60 Oct 60 Oct 60 Oct 60 Oct 60 Oct
ransformers, The Setellite Book, Rantations, Air Bend Radio Handbook 3it VIFB's Design Notebook, The Satellite E Boec - Radio Amateur and Listeners Posimple Low-Cost Wire Antennas For Idotebook.  W Book Sarvice	dio Listeners Guide, 56 Aug - The Pocket Guide to RTTY or de Edition, Space Radio Hendbook, Flight Routings 1991, Experimenter's Hendbook, Reflections, The ARRL Antenne Heicket Book, ShortWeve Communications, Radio/Tech Modifi Radio Amateurs, W1FB's Help For New Hems, W1FB's 1, 76 Mar, 88 Apr, 76 May, 80 June, 68 July, 88 Aug, 68 Sep, 64 Nov, 50 Feb, 30 Mar, 67 Apr, 74 May, 58 June, 67 Aug, 21 Sep, 67 Oct, 83 Nov, 20 Jan, 59 Feb, 18 Mar, 66 Apr, 16 May, 31 June, 38 Aug, 38 Sep, 30 Oct, 31 & 34 Nov, 74 Mar, 65 July, 12 Sep, 12 Oct, 14 Nov, 12 Aug, 12 Sep, 12 Oct, 14 Nov, 49 Jan, 14 Feb, 10 Apr, 55 May, 42 June, 48 Aug, 54 Sep, 52 Oct, 69 Nov, 58 Jan, 52 Feb, 58 Mar, 51 May, 39 June, 19 Sep, 13 Oct, 16 Nov, 12 June, 13 July, 13 Aug, 13 Sep, 13 Oct, 15 Nov, 12 June, 13 July, 13 Aug, 13 Sep, 13 Oct, 15 Nov, 17, 67 Apr, 74 May, 58 June, 67 July, 67 Aug, 21 Sep, 67 Dct 61 July, 61 Aug, 61 Sep, 81 Oct, 77 Nov, 61 July, 61 Aug, 61 Sep, 81 Oct, 77 Nov,	end FA 62 Novemboo icetion 68 Oct 68 Oct 60 Oct 60 Oct 60 Oct 60 Oct 60 Oct 60 Oct 60 Oct 60 Oct 60 Oct
ransformers, The Setellite Book, Relations, Air Bend Radio Handbook 3it VIFB's Design Notebook, The Setellite E Boec - Redio Ameteur and Listeners Posimple Low-Cost Wire Antennas For Idotebook.  W Book Sarvice	dio Listeners Guide, 56 Aug - The Pocket Guide to RTTY or de Edition, Space Radio Hendbook, Hight Routings 1991, Experimenter's Hendbook, Reflections, The ARRL Antenne Heicket Book, ShortWeve Communications, Radio/Tech Modifi Radio Amateurs, W1FB's Help For New Hems, W1FB's 1, 76 Mer, 88 Apr, 76 Mey, 80 June, 68 July, 88 Aug, 68 Sep, 64 Nov, 50 Feb, 30 Mer, 67 Apr, 74 Mey, 58 June, 67 Aug, 21 Sep, 67 Oct, 83 Nov, 20 Jan, 59 Feb, 18 Mer, 66 Apr, 16 Mey, 31 June, 38 Aug, 38 Sep, 30 Oct, 31 & 34 Nov, 74 Mer, 65 June, 12 Jan, 12 Feb, 12 Mer, 11 Apr, 11 Mey, 9 June, 12 Aug, 12 Sep, 12 Oct, 14 Nov, 49 Jan, 44 Feb, 40 Apr, 55 Mey, 42 June, 48 Aug, 54 Sep, 52 Oct, 69 Nov, 56 Jan, 52 Feb, 58 Mer, 51 Mey, 39 June, 50 Aug, 56 Sep, 54 Oct, 66 Nov, 13 Jen, 13 Feb, 16 Mer, 13 Apr, 12 June, 13 July, 13 Aug, 13 Sep, 13 Oct, 15 Nov, 167 Apr, 74 Mey, 58 June, 67 July, 67 Aug, 21 Sep, 67 Dct, 61 July, 61 Aug, 61 Sep, 61 Oct, 77 Nov, 61 July, 61 Aug, 61 Sep, 61 Oct, 77 Nov,	68 Oct 69

## Christmas Pres

## Solve them with a PW Subscription or reviewed here and lots more from ou



Short Wave Communications Peter Rouse GU1DKD PW Publishing Ltd. ISBN: 1-874110-00X 187 pages, price £8.95

Available from PW Book Service, £1 post and packing. Newly published, this book, as its name suggests covers a very wide area and as such provides an ideal introduction to the hobby of radio communication. Logically laid out chapters take the reader through basic radio propagation, how to work your radio, and what the controls do. One chapter deals specifically with antennas, and another with band plans. There are many pages of useful information of where and when to listen on the bands, so you can successfully receive the service or transmissions that interest you. Using simple, understandable language throughout, the author has managed to make this book

a good basic, very readable introduction to a complex subject.

Newcomers to the hobby will be delighted to find a copy in their stocking.

W1FB's Help For New Hams Doug DeMaw W1FB American Radio Relay League ISBN: 0-87259-287-1 155 pages, price £6.95 Available from *PW* Book Service, £1 post and packing.

We have reviewed this book before, and have no hesitation in recommending it once again. Here in the UK the Novice licence and its practical approach to helping newcomers to go on the air is proving successful. In the USA, Doug DeMaw W1FB has been practising what he preaches for a long time. Covering topics in 'notebook' style such as 'The Newly Licenced Amateur' right through to TVI and BCI, on the air conduct and safety, this book comes packed with useful tips, advice and information. It is highly recommended for any radio amateur, let alone the newcomer.



Radio / Tech Modifications (Number 3) Artsci Inc. PO Box 1848 Burbank California USA CA91507 160 pages, price £9.95 Available from PW Book Service, £1 post and packing.

If you are either involved with the servicing of amateur radio equipment or specialised receiving gear, this simply produced book will prove invaluable on your workbench. Clearly laid out and designed with an index, the reader is provided with a quick guide to what equipment is covered in the book. All the diagrams and modifications are clear and concise and the book contains information on Alinco, Icom, Kenwood, Yaesu, and most of the well-known makes of equipment. A good buy for anyone interested in modifying equipment in an informed way.

Radio Amateur And Listener's Pocket Book Steve Money G3FZX Heinemann Newnes ISBN: 0-434-91259X 160 pages, price £9.95 Available from PW Book Service, £1 post and packing.



There aren't many books in our hobby that can be truly called 'pocket books'. This however, is one that really does fall into that category. It's a slim volume, packed with information and no doubt could easily fit into many stockings at Christmas, and equally well into coat pockets too. Covering topics ranging from radio frequencies, amateur radio and onto digital communications, this miniature manual, for that's what it is, provides an excellent reference work. There are many offices where the information provided has proved invaluable and the PWoffice is no exception. An excellent little gift for any radio enthusiast, whether beginner, s.w.l. or transmitting amateur.

Simple, Low Cost Wire Antennas For Radio Amateurs William I. Orr W6SAI and Stuart D. Cowan W2LX Radio Publications Inc.

Lake Bluff IL 60044 USA ISBN: 0-933616-02-3 190 pages, price £7.50

Available from PW Book Service, £1 post and packing.

When it comes to getting theory over in a painless way, the Americans certainly know how to do it well. No anaesthetic is needed for this delightfully simple, humorous, informative and very practical approach to antenna work. Readers are given an idea of the style adopted in the book by chapter headings such as 'Your Antenna And Signal Interception' with accompanying sub-headings such as 'How Does The Radio Wave Get Down That skinny Cable?' Covering everything from fundamentals to the s.w.r. meter and universal antennas in 13 easy-to-read chapters, this book despite its small size compares well to larger publications. A delightful and easy technical read.

W1FB's Antenna Notebook Doug DeMaw W1FB American Radio Relay League 130 pages, price £6.95

Available from PW Book Service, £1 post and packing. Once again we have no hesitation in repeating a review and repeating a recommendation. Doug DeMaw's approach to the subject of antennas is as eminently practical as his style in the rest of the hobby. Packed throughout its notebook-style 130 pages, this book really urges the reader on to have a go and build antennas. Doug DeMaw deals with everything, from fundamentals to practical antennas. The theory side is dealt with in a non-fussy friendly way, and he leads the reader right round to so-called 'invisible antennas' and high gain systems, measurements and literally everything the practical radio enthusiast wants to know. Very highly recommended.


## ent Problems?

r a book from our great range. Some book service on the following pages.

## PW SUBSCRIBERS' CLUB

Be sure of your copy every month and qualify for the Subscribers' Club as well. Special offers and discounts normally available to all members, including those abroad.

This month's special offer, the JIM PSU-101 bracket being used in conjunction with a hand-held scanner (not supplied).



Save £2.75!

This month, *Practical Wireless* Subscribers' Club Members have the chance to buy a very useful accessory to keep radio equipment safe in the car, office or home.

Do you take your hand-held transceiver, scanner or other handportable rig with you in the car? Has it ever slid off the parcel shelf, fallen on the floor or been generally 'knocked about a bit'? Well, this month's handly little bargain for Subscribers' Club members, is the JIM PSU-101 securing bracket.

Your radio equipment, whether it be a hand-held transceiver, receiver or scanner, can be held safely and securely on its felt-covered support frame. You can use it at home, and when you are working mobile. The JIM bracket can even be used to keep the rig secure in other locations, even in the garden. While you're digging away, the rig can be safely left on the back of a garden chair and you won't miss that QSO or excuse to stop work!

As a member of the PW Subscribers' Club, you can buy your JIM PSU-101 for £6.95 including post and packing, (normal price £9.70 inc. post and packing).

If you have a subscription then you will know all about the *Practical Wireless* Subscribers' Club. If you do not have a subscription then doubtless you will be wondering just what this page is all about. Membership of the *PW* Subscriber's Club is free and automatic for all Subscribers, and is our way of saying thank you to all those who have enough faith in their favourite magazine to pay for it 'up front'. Each month there will be Special Offers and occasional competitions with some really useful prizes to be won.

	Section of the sectio
	Please indicate the type of subscription required:  PRACTICAL WIRELESS 1YEAR  ☐ £19.00 (UK)  ☐ £21.00 (Europe)  ☐ £22.00 (Rest of World)
	SHORT WAVE MAGAZINE 1 YEAR  Li £21.00 (UK)  Li £23.00 (Europe)  Li £25.00 (Rest of World)
	SPECIAL JOINT SUBSCRIPTION 1 YEAR ONLY LE £34.00 (UK) LE £37.00 (Europe) LE £39.00 (Rest of World)
	Prices current at November 1991 Subscription to commence with issue dated
	☐ Please send me THE JIM PSU-101 SECURING BRACKET at the special PW Subscribers' Club price of £6.95 inc. P&P.
1	To: PW Publishing Ltd., FREEPOST, Subscriptions Dept., Enefco House, The Quay, Poole, Dorset BH15 1PP
ļ	Name
 	Address
1	
İ	
ĺ	☐ I enclose cheque/PO (Payable to PW Publishing Ltd) £
	Charge to my AssessAlice Could the amount of 5

If you do not want to deface your PW a photocopy of this coupon will be accepted.

Card No.

**Credit Card Orders** 

can be taken on (0202) 665524.



### **BOOK SERVICE**



The books listed have been selected as being of special interest to our readers. They are supplied from our editorial address direct to your door. Some titles are overseas in origin.

### **HOW TO ORDER**

POST AND PACKING; add £1.00 for one book, £2.00 for two or more books, orders over £40 post and packing free, (overseas readers add £1.75 for one book, £3.50 for two or more for surface mail postage) and send a postal order, cheque or international money with your order (quoting book titles and quantities) to PW Publishing Limited, FREEPOST, Enefco House, The Quay, Poole, Dorset BH151PP. Please make your cheques payable to Practical Wireless, payment by Access, Mastercard, Eurocard or Visa also accepted on telephone orders to Poole (0202) 665524. Books are normally despatched by return of post but please allow 28 days for delivery. Prices correct at time of going to press. Please note: all payments must be made in Sterling.

O/P = Out of print, O/S = Out of stock.

### NEW BOOKS

### **AMATEUR RADIO**

AN INTRODUCTION TO RADIO WAVE PROPAGATION (8 P253)
J.G. LEE
How does the sun and surrapids affect the propagation of the radio waves which
are the basis of our hobby? They affect the ionosphere, but differing frequencies
are treated differently. Find our how to use charts to predict frequencies that will
be the most profitable. Wat effect will noise have on the signal? Find out with this
book. 116 pages. 23.85

AN INTRODUCTION TO VHF/UNF FOR RADIO AMATEURS (BPzs1)
1.D. Pools An excellent book to go with the new Novice or full calleign. Nine
craptess and an appendix deal with all aspects and frequencies from 50 to
1300MHz. 36 pages: £3.50

WITF9's DESIGN NOTEBOOK
Doug De MAW WITF9This book is simed at the non-technical amateur who
wants to build simple projects and obtain a basic understanding of smatteur
electronics. 155 pages 25.35

**ORP CLASSICS** 

CRF CLASSICS
Edited by Beb Schetgee KU76
Operating ORP is fun. This book increases the enjoyment by showing you how to build items that you can be proud of. The can hoold their own against the "Kenysecon" rig, and come much cheaper too. Extracts from OST and the ARRL handbook, superbly packed in. 274 pages . CRUS.

THE SATELLITE EXPERIMENTER'S HANDBOOK 2nd Edition

THE SATELLITE EXPERIMENTER'S HANDBOOK 2nd Edition Martin Devider M2UBC. The book is divided into four main sections - History, Getting Started, Techincal Topics and Appendices, it provides information on spacecraft built by, and for, radio amature, in addition, it discusses weather, IV-broadcast and other satellities of interest to a mateurs. 313 pages 214.50

WIFE'S HELP FOR NEW HAMS

Doug De Marry WrFFB

This book covers averything from getting scquainted with new equipment to constructing anthones, station layout, interference and operating problems to on-the-sir conduct and procedures. 155 pages . £8.85

### CONSTRUCTION

COIL DESIGN AND CONTRUCTION MANUAL (8 P160)

8. 8. Selected
Covering audio to r.f., frequencies, this book has designs for almost averything.
Sections cover such topics as makes and audio output transformers, choices and
r.f. coils. What is the required turns ratio? This book will show you have to find out.
Text and tables: 100 pages. 22.58

SIMPLE ELECTRONIC CIRCUIT AND COMPONENTS (SPIR) F.A. WILSON

F.A. WILSON
Components, circuits, formulae and ratio matters are dualt with in this book,
book to fill in the gaps that appear when taking the RAE or the Novice course. Al
eminently suitable for anyone wishing to study at home. 200 pages. 23.90

SHORT WAVE SUPERHET RECEIVER CONSTRUCTION (BP276)
R.A. Penfold A general purpose receiver to build, from antenna to audio, described in understandable English. 74 pages. 22.85

### **ANTENNAS**

ALL ABOUT CUBICAL CLIAD ANTENNAS
DWITHIAM I, OF WISSAL and Stuert D. Cerean W2LX
The quad antenna carre into being, and popularity, over 50 years ago. This book shows you how to design build and feed this versatile antenna, If you just want to build one then, there are ready to go designs for bands between 7 and 50MHz.
122 pages. 25.75

THE ANTENMA EXPERIMENTER'S GUIDE
Peter Deeld ENLOG Although written for Radio Ameteurs this book will be of
interest to anyone who enjoys experimenting with antennes. You only need a
very basic browledge of radio & electronics to get the most from this book.
207 pages. CELOB

### **FAULT FINDING**

MORE ADVANCED TEST EQUIPMENT CONSTRUCTION (BP246)
R.A. Panelold.
A follow on from Test Equipment Construction (BP246) this book looks at digital methods of measuring resistance, votage, currant, capacitaince and frequency.
Attocks of measuring semi-conductors, slong with test gear for ganeral radio related tenders. 102 pages. 28.89

HOW TO USE DECILLOSCOPES AND OTHER TEST EQUIPMENT (87257)

R.A. Penteld Hints and ideas on how to use the test equipment you have, to check out, or fault

find on electronic circuits. Many diagrams of typical waveforms and circuits, including descriptions of what waveform to expect with particular faults, or distortion in audio amplifiers. 104 pages. 23.59

### LISTENING GUIDE

FERRELL'S CONFIDENTIAL FREQUENCY LIST

remetat. 3 - Committee I I I AL FRESULENCY LIST Compiled by Good Not lings of the Lings. The band 4-28MHz covered in great depth. Who is using what fraquency and mode, what is that callisign? These are some of the answers this book will help you find. A very comprehensive book. 350 pages. 217.85

SOUNDS EASY (1891 EDITION)
Compiled by Kon Device
A compiled suide to the numerous local radio stations throughout the UK. If you
do a lot of traveiling this book is invaluable. Its mised by areas, it makes finding
you kind of sounds easy. 52 pages. £2.95

AIR TRAFFIC RADIO 1881 Edition Ken Davies Frequencies and abbreviat

Frequencies and abbreviations used in air traffic control throughout the UK.
Where to listen for towns, ground and radar control in civilian and other airports,
It also includes a small section on off-shore oil related use. 64 pages. 23.65

INTERNATIONAL RADIO STATIONS GUIDE (8 P255)

INTERNATIONAL RADIO STATEMES BUILD: (#7239)
New ravision by Patrs Shore
As in, "Broadcast Roundup", his column in PM/ Patrs Shore has laid the book out in world areas. There are sections covering English larguage transmissions, programs for Dares and s.w.l.A. Along with sections on European medium weve and UK f.m. stations. 286 pages. #538

THEORY

RITHER PRACTICAL ELECTRONICS CALCULATIONS AND FORMULAE (BP144) F.A. Wileven Contains sections about electrical basics, electrostatica, electromagnetism, mathematics, signal processing and generation, amplifiers, noise distortion and reliability. On the radio front there are sections about, waves, spectrum matters, receivers, entennes and transmission line calculations. Finally general formulae and conversion factors are given with a short history of electronics squeezed in at the end. 450 pages, 24.95

REFLECTIONS Transories in Lines & Automose
McWalter Measured W259
This will help dispet the helf-trathe and outright myths that many people believe
are true about transmission lines, standing waves, antenna matching, reflected
power and antenna tuners. 327 pages. £14.59

### **RADIO**

AIR & METEO CODE MANUAL
10th Edition. Joern Klimpenham
Detailed descriptions of the World Meteorological Organisation Global
Telecommunication System operating FAX and RTTY meteo stations, and its
message format with decoding examples. Also detailed description of the
Aeronautical Fixed Telecommunication Network amongst others. 269 pages £15.80

HIGH POWER WIRELESS EQUIPMENT:
Articles from Prestical Electricity 1918-11
Edited by Heary Watter Young
A reprint of interesting practical articles from the very early days of radio.
59 pages. 28.86

PASSPORT TO WORLD BAND RADIO 1992 This book gives you the information to explore

This book gives you the information to suplans and enjoy the word of broadcast band listening. It includes features on different international radio stations, receiver reviews and advice as well as the hours and languages of broadcast stations by frequency. 389 pages 21485

RADIOTELETYPE CODE MANUAL

10th Edition, Jeeng Klispershase This book gives obtailed descriptions of the characteristics of telegraph transmission on short were with all convenertial modulation types including voice frequency telegraphy and comprehensive information on all RTTY systems and c.w. alphabets. 36 pages, 45.8.8.

RESCUE

RESCUE
Paul Beaver & Paul Berriff
This book follows the life and conditions of rescue helicopter crews. This is not drame, this is real life and it makes a true impression of the rescuervices for the reader. There are transcriptions of air/ground and between crew dialogues, a summary of the main discress and resuce radio frequencies and helicopter base locations. 1927pages. 28.80

SCANNERS (Third Edition)
Perter Reuse GU1000.
Aguide for users of scanning receivers, covering hardware, antennas, accessories, frequency allocations and operating productives. 245 pages. ELLIS

SHORT WAVE RADIO LISTENERS' HANDBOOK

Arthur Miller In easy to-read and non-technical language, the author guides the reader through the mysteries of a mateur, broadcast and CB transmissions. 207 pages. 27.66

WORLDWIDE HF RADIO HANDBOOK Mertyn R. Coeke This book lists high frequencies used by aircraft and seromatical ground stations. Divided into sections, Military, Civil etc. The book should be assy to use. £8.85

1934 OFFICIAL SHORT WAYE RADIO MANUAL
Editad by Hugo Gernsback
A fascinating reprint from a bygone age with a directory of all the 1834 s.w.
receivers, servicing information, constructional projects, circuits and ideas on
building virtage radio sets with modern parts. 200 pages. 218.15

### TELEVISION

A TV-OXERS HANDS OOK (BP176) R. Bunnay Information on transmission standards, propagation, receivers including multi-standard, colour, satellites, antennas, photography, station identification, interference etc. Revised and updated 1986. 67 pages. 25.86

GUIDE TO WORLD-WIDE TELEVISHON TEST CARDS
Edition 3. Ke ith Harner & Berry Smith
Completely revised and expanded, this is a very handy and emirful reference book
for the DATY enthusiast, Over 200 photographs of Test Cards, togos, atc., world
wids. #Dipages. E4.88

THE ATV COMPENDIUM

Billia to Weeding EditCold
This book is for those interested in arresteur television, particularly the horse
construction segment. There is not a 70cm section as the author felt this is covered
in other books. Other fields, such as 3cm TV, are covered in depth. A must for the
practical ATV enthalists. I My again. ELBIO

### SATELLITES

AN INTRODUCTION TO SATELLITE TELEVISION (SP100) F. A. Wilson

F. A. Witheas Answers all binds of questions about astallite television. For the beginner thinking about hings or purchasing a satellite. TV system there are details to help you along. For the engineer there are technical details including calculations, formulae and tables. IVP specs. 25.36

SATELLITE TELEVISION A Inymen's guido

Porter Peacrase
Prictures from space, that's what satellite belovision is all about. Orbiting satellites
35 GODE migh receiver IV signals from stations on the earth and retrement them
back again. This book explains all you need to brown to set up your own satellite
IV terminal at home, dish and accessories, cable and owner, 75pages. E13

SATELLITE TELEVISION INSTALLATION GUIDE

2nd Edition. John Broads
A practical guide to satellite television. Ostailed guidlines on installing and aligning dishes based on practical experience. 56pages. \$11.86

THE SATELLITE ROOK (A complete guide to satellite TV theory and

John Breeds: This book dasks almost exclusively with television broadcast satellites and is a comprehensive collection of chapters on topics, each written by a expert in that field. It appears to be aimed at the professional satellite system installer, for whomit is invaluable, but in this be appreciated by a much wider audience - anyons interested in satellite technology. 200pages. £27.86

WEATHER SATELITE MANDBOOK 4th edicion
Dr Bable E Teggert WBBDQT
This book replans all about weather satellites, how they work and how you can
receive and decode their signals to provide the fascinating pictures of the world's
weather. There are plenty of circuit diagrams and satellite predicting programs,
192 pages. £14.50

### THEORY

A BEGINNERS GUIDE TO MODERN ELECTRONIC COMPONENTS (BP28).
RA Penfold
This book covers a wide range of modern components. The basic function This book covers a wide range of modern components. The basic functions of the components are described, but this is not a book on electronic theory and does not assume the reader has an in-depth knowledge of electronics. It is concerned with practical aspects such as collour codes, deciphering code numbers and the suitability, 164 pages. £3.95

AUDIO (Elements of electronics - book II)
F.A. Writees
This book studies sound and hearing, and examines the operation of microphones, loudspeakers, amplifiers, oscillators, and both disk and magnetic resorbing, intended to give the reader a good understanding of the subject without perint involved in the more complicated theory and mathematics. 320 pagest 23, lies

EYENTOA Y ELECTRONICS DATA BOOK
Miles Toe ley BA
This book is a investible source of information of everyday relevance in the world
of electronics. It contains not only sections which deal with the assential theory of
electronic circuins, but it also deal with a wide range of practical electronic
applications. 250 pages. 25.856

RILTER HANDBOOK A practical de sign guide
Batan Niew indomak!
A practical book, describing the design process as applied to filters of all types.
Includes practical assimples and BASIC programs. ISS pages. 225.88

FROM ATOMS TO AMPERES

PADMS TO AMPERES
FAWillison
Explains in simple terms the absolute fundamentals behind electricity and
electronics. 244ps gas. 23.59

PRACTICAL ELECTROMICS CALCULATIONS AND FORMULAE (BPSS)
F. A. Wilson
This has been written as a workshop manual for the electronics enthusiast. There
is a strong practical bias and higher mathematics have been avoided where
possible. 249 pages. E3.85

SOLIO STATE DESIGN FOR THE RADIO AMATEUR
Las Heyward W7201 and Doug Do Moor W1 F8
Back in print by popular damand A revised and corrected edition of this useful
referance book covering all aspects of solid-state dissign. 296 pages. £18.85

THE ARRL ELECTROMICS BATA BOOK
Doug De Miler W1FS
Back by popular demand, completely revised and expanded, this is a handy
reference book for the r.f. designer, technician, amateur and expanimenter.
200 pages. CA.65

TRANSMISSION LIME TRANSFORMERS
Jerry Sevick W2F861
This is the second edition of this book, which covers a most irriguing and
confusing near of the hobby, it should enable anyone with a modicum of skill to
make a belun, etc. 270 pages. £13.59

### BEGINNERS

AN INTRODUCTION TO RADIO DXING (8Per)

R. A. Perdeld
How to find a particular station, country or type of broadcast and to receive it as clearly as possible.

112 pages. 21.55

SEGMINER'S GUIDE TO RADIO 8th Edition, Serden J. King Radio signals, transmittars, receivers, entennes, components, valves and semiconductors, C8 and ameteur radio are all dealt with hers. 266 pages. 28.95

ELECTRONICS SIMPUFIED - CRYSTAL SET CONSTRUCTION (EPR). F. A. Wileoecspecially written for those who wish to take part in basic radio building. All the acts in the book are old designs updated with mode m bcomponents. 72 pages. E. 172 pages.

### LISTENING GUIDES

### AIR BAND RADIO HANDBOOK (3rd Edition)

sperio at Smith Listen to conversations between aircraft and ground control. The author, an air traffic controller, explains more about this listening hobby. 174 pages. £7.50

DIAL SEARCH
1891 Edition. George Wilcox
The listener's check list and guide to European broadcasting. Covers m.w., l.w.,
v.h.f. and s.w., including two special maps. 54 pages. 23.86

FLIGHT ROUTINGS 1981

T.T.Williams
Identifies the flights of airlines, schedule, charter, cargo and mail, to and from the
UK and Eire and overflights between Europe and America. 104 pages. 25.25

GUIDE TO BROADCASTING STATIONS
20th Edition 1989/90, Phillip Dierrington
Frequency and station data, receivers, antennas, Latin Arrenican DXing, reporting,

GUIDE TO FACSIMILE STATIONS 11th Edition

Joars Kilngenfuss: I are specified to the specified and sp

GUIDE TO FORMER UTILITY TRANSMISSIONS
and Edition, Joery Kilngerhase
Built on continuous monitoring of the radio spectrum from the sixties until the
recent past. A useful summary of the former activities of utility stations providing
information for the classification and identification of radio signals, 126 pages.
E8.00

GUIDE TO UTILITY STATIONS
Sub Edikion. Joerg Klingenfluss
This book covers the complete short wave range from 3 to 30MHz together with
the adjacent frequency bands from 0 to 1500Hz and from 1.6 to 3MHz. It includes
details on all types of utility stations including FAX and RTIY. There are 1580z
entries in the frequency list and 3123 in the alphabetical callsign list plus press
services and meteorological stations. 502 pages. £19.00

HF OCEANIC AIRBAND COMMUNICATIONS

AP OCEANIC AIRDARD COMMUNICATION TO A 37 AGE Action . Bill Laver .

HF aircraft channels by frequency and band, main ground radio stations, European R/I networks and North Atlantic control frequencies. 31 pages. £3.95

MARINE UK RADIO FREQUENCY GUIDE
Bill Laver
A complete guide to the UK a.w. and v.h.f. marine radio networks. Useful
information, frequency listings and the World Marine Coastal Phone Stations.
67 pages. £4.85

NEWNES SHORT WAVE LISTENING HAND BOOK
Joe Pritchard 61 UUW
A technical guide for all short wave listeners. Covers construction and use of sets
for the s.w.l. who wants to explore the bands up to 30MHz. 280pages. £1465

RADIO LISTENER'S GUIDE 1991

Clive Weedyser:

This is the third edition of the essential guide of rall radio listeners. Simple-to-use maps and charts show the frequencies for all the radio stations in the UK. When travelling or at home, the guie gives you all the frequencies you'll ever need. 59 pages. £2.38

THE COMPLETE WHEALHF FREQUENCY GUIDE

1991 Edition.
This book gives details of frequencies from 26-2250MHz with no gaps and who uses what. Recently updated, there are chapters on equipment requirements as well as antennes, etc. 80 pages. 25.55

THE INTERNATIONAL VMF FA GUIDE
THE INTERNATIONAL VMF FA GUIDE
THE SITTERNATIONAL VMF FA GUIDE
THE SITERNATIONAL VMF FA GUIDE
The latest action of this useful book gives concise details of repeaters and beacons workide plus coverage maps and further information on UK repeaters.
75 pagest. \$2.86

THE POCKET GUIDE TO RTTY AND FAX STATIONS
BILL Laver
A handy reference book listing RTTY and FAX stations, together with modes and other essential information. The listing is in ascending frequency lorder, from 1.8 to 27.1MHz. 80 pages. EX.65

SHORT WAVE LISTENERS CONFIDENTIAL FREQUENCY LIST Bill Lawer Covering the services and transmission modes that can be heard on the bands between 1.835 and 28.7MHz. 28.86

WORLD RADIO TV HANDBOOK 1991
Country-by-country-listings of Lw., mw. & s. w. broadcast and TV stations. Receiver test reports. English language broadcasts. The s.w.l.'s "bible", 576 pages. £17.95

### INTERFERENCE

INTERFERENCE HANDBOOK (USA)
William R. Nelson WASFOS
How to locate and cure rf.i.for radio a mateurs, CBers and TV and stereo owners.
237 pages. 28.59

RADIO FREQUENCY INTERFERENCE (USA)
What causes rij77 Are all rij1, problems difficult, expensive and time-consuming to cure? These questions and many more are answered in this book. 84 pages. 24.30

### **AMATEUR RADIO**

ALL ABOUT VHF AMATEUR RADIO (USA)
W.I. OH WISSAI
VHF/JHF propagation, including monbounce and satellites, equipment and antennas. 177 pages. 25.50.

AMATEUR RADIO CALL BOOK (RSGB)
1991 Edikion
Now incorporates a 172-page section of useful information for ameteur radio
enthusiasts. 429 pages. £7.20

AMATEUR RADIO SATELLITES the first 25 years
Arthur C. Gee G2UK
This sovenir publication is mainly a pictorial account of the pattern of developments
which have occurred over the last 25 years in a mateur radio satellite operations.
34 pages, 22.25

AN INTRODUCTION TO AMATEUR COMMUNICATIONS SATELLITES BP290

A. Pickerd
This book describes several currently available systems, their connection to an appropriate computer and how they can be operated with suitable software. 102 pages. CALIST.

AN INTRODUCTION TO AMATEUR RADIO (8P257)

1. D. Poele
This book gives the newcomer a comprehensive and easy to understand guide through ameteur radio. Topics include operating procedures, jargon, propagation and satting up a station. 150 pages: £3.58

HIRTS AND KINKS FOR THE RADID A MATEUR Edited by Charles L. Histohimen and David Newkirk A collection of practical ideas gleaned from the pages of *QST* magazine. 152 pages 24.56

HOW TO PASS THE RADIO AMATEURS' EXAMINATION (RSGB)
Clive Smith G472H and George Benbow G3HB
The background to multiple choice seams and how to study for them with sample
RAE papers for practice plus maths revision. 88 pages. £8.70

PASSPORT TO AMATEUR RADIO
Reprinted from PW 1981-1982
The famous series by GW3JGA, used by thousands of successful RAE candidates in their studies. Plus other useful articles for RAE students.
96 pages: £1.50

PRACTICAL GUIDE TO PACKET OPERATION IN THE UK Mike Mansfield GSAWD

minus minus materials in anxious introduces the temperature. Problems reas are discussed and suggestions made for solutions to minimise the problems. Deals with the teachnical aspects of packet taking the reader through setting up and provides a comprehensive guide to essential reference meterial. Strages. Ed. 85

PRACTICAL IDEAS FOR RADIO AMATEURS

fen Poole G3YWX.

Offers a wealth of hints, tips and general practical advice for all transmitting amateurs and short wave listeners. 128 pages £5.55

RADID AMATEUR CALLBOOK NORTH AMERICAN LISTINGS 1901

69th Edition Listings of US amateurs (including Hawaii). Also contains standard time chart, census of amateur licences of the world, world-wide GSL bureau and much more. Over 1400 pages> £18.50

RADIO AMATEUR'S GUIDE TO RADIO WAVE PROPAGATION (HF Bends). F. C. Judd 528CX The low and why of the machenisms nd varietions of propagation in the h.f. bands. 144 pages. 190.95

THE 1991 ARRL HANDBOOK FOR THE RADIO AMATEUR
This is the 66th edition of this very useful hardback reference book. Updated
throughout it has several new sections covering oscilloscopes, spectrumare lysers,
digital frequency synthesis, phase-noise measurement and new constructional
projects. 1200 pages. £18.65

THE ARRIL OPERATING MANUAL Another very useful book from the ARRIL Although writen for the American radio amateur, this book will also be of use and interest to the UK amateur. 684 pages £12.95

THE ARRL SATELLITE ANTHOLOGY
The best from the Arrateur Satellite News column and articles out of 31 issues of OST have been gathered together in this book. The lettest information on OSCARs 9 through 13 as well and the RS satellites is included. Operation on Phase 3 satellites (OSCAR 10 and 13) is covered in detail, 97 pages. £5.85

THE ARRL UNF/MICROWAVE EXPERIMENTER'S MANUAL

Various Authors
A fully excellent menual for the keen microwave enthusiast and for the budding microwaves. Withcortributions from over 20 specialist authors. Chapters covering techniques, theory, projects, methods and methematics. 448 pages 21 4.50

THE COMPLETE DX'ER
Bob Lacher WMXNI
Now back in print, this book covers squipment and operating techniques for the DX
chaser, from beginner to advanced. 187 pages 12:189

THE RADIO AMATEUR'S DX GUIDE (USA)

15th Edition
The guide contains information not easily obtained elsewhere and is intended as an aid and quick reference for all redio amateurs interested in DX.
36 pages. £2.95

THE RADIO AMATEUR'S QUESTIONS & ANSWER REFERENCE MANUAL 4th Edition, R. E. S. Petri GOCCI.
This book has been compiled especially for students of the City and Guilds of London Institute RAE. It is structured with carefully selected multiple choice questions, to progress with any recognised course of instruction, althoughts is not intended as a text book. 290 pages. £2.86

THE BAE MANUAL (RSGE)

The latest action of the standard aid to studying for the Radio Amateurs' beamination. Updated to cover the latest revisions to the syllabus.

137 pages 28.70

YOUR GATEWAY TO PACKET RADIO
Stan Horzepa WATLOU
What is packet radio good for and what uses does it have for the leverage lametan?
What are protocols? wher, why, when? Lots of the most asked questions are answered in this useful book. It included details of networking and space comunications using packet. 278 pages. (2),85

### MAPS

IARU LOCATOR MAP OF EUROPE

OARC
This multi-coloured, plastics laminated, map of Europe shows the AIRU
("Maidenhead") Locator System. Indispensible for the v.h.f. and u.h.f. DXer.
697.x 877mm 153.75

NORTH ATLANTIC ROUTE CHART

This is a five-colour chart designed for the use of ATC in monitoring transatiantic flights. Supplied folded. 740 x 520nm; £4.58

RADID AMATEUR'S MAP OF NORTH AMERICA (USA)
Shows radio ameteur prefix boundaries, continental boundaries and zone boundaries. 260 x 636mm 23.50

RADIO AMATEUR'S PREFIX MAP OF THE WORLD (USA) Showing prefixes and countries, plus listings by order of country and of prefix, 1014 x 711mm. £350

RADIO AMATEUR'S WORLD ATLAS (USA) Seventiaen pages of maps, including the world-polar projection. Also includes the table of allocation of international callsign series. £4.58

### DATA REFERENCE

DIGITAL IC EQUIVALENTS AND PIN CONNECTIONS (8P140)

ж. настивия Equivalents and pin connections of a popular selection of European, American and Japanese digital i.c.s. 236 pages. #5.85.

INTERNATIONAL TRANSISTOR EQUIVALENTS GUIDE (DP65)

A. witch sees Possible substitutes for a popular selection of European, American and Japanese transistors. 320 pages. £3.65

NEWNES AUDIO & HI-FI ENGINEER'S POCKET BOOK

Vivian Caps!
This is a corcise collection of practical and relevant data for anyone working on sound systems. The topics covered include microphones, gramaphones, CDs to name a few. 190 pages. Handback £18.85

NEWNES COMPUTER ENGINEER'S POCKET BOOK
This is an invaluable compendium of facts, figures, circuits and data and is
indispersable to the designer, student, service engineer and all those intarested
in computer and microprocessor systems. 200 pages. Hardback 210.05

Turn to page 70 for more books.

NEWNES ELECTRONICS POCKET BOOK 5th Edition

on textion
Presenting all expects of electronics in a readable and largely non-mathematical
form for both the enthusiest and the professional engineer.
315 pages: Hardback £18.65

NEW NES RADIO AMATEUR AND LISTENER'S POCKET BOOK
Stave Money ESPZX
This book is a collection of useful and intriguing data for the traditional and modem
ameteur swell as the s.w., I Topics such as AMTOR, packet radio, SSTV, computer
communications and maritims communications are all covered. 160 pages, £9.95

NEW NES RADIO AND ELECTRONICS ENGINEER'S POCKET BOOK
18th Edition. Keith Brindley
Useful data covering math, abbreviations, codes, symbols, frequency bunds/
allocations, Us broadsassing stations, semi-conductors, components, etc.
325 pages. Hardnack ERUS

POWER SELECTOR GUIDE (RP236)

PTOWER SELECTION OF USE A CONTROL OF THE ACT 
### CONSTRUCTION

HOW TO DESIGN AND MAKE YOUR OWN PCDs (BP121)

Designing or copying printed circuit board designs from magazines, including obtocorachic methods. 60 pages. £2.50 INTRODUCING ORP

INT RODUCING CRP
Collected articles from PW 1983-1985
An introduction to low-power transmission (QRP). This book includes full constructional details of a variety of designs by Rev. George Dobbs G3R.W for transmitters and transcribers covering Top Band to 14MHz, together with test equipment by Tony Smith G4FAI. 64 pages. £1.50

MORE ADVANCED POWER SUPPLY PROJECTS (BP192)

RL AL Pentotal
The practical and theoretical aspects of the circuits are covered in some detail.
Topics include switched mode power supplies, precision regulators, dual tracking regulators and computer controlled power supplies, etc. 82 pages. £2.95

POWER SUPPLY PROJECTS (8P76)

R.A. Penfold

This book gives a number of power supply designs including simple unstabilised types, fixed voltage regulated types and variable voltage stabilised designs.

97 pages: 22.56

PRACTICAL POWER SUPPLIES
Collected articles from PW 1978-1985
Characteristics of batteries, trensformers, rectifiers, fuses and heatsints, plus designs for a entry of mainscriven powers upplies, including the PW Marchwood" giving a fully stabilised and protected 12V 30A d.c. 46 pages. £1.25

ORP NOTEBOOK
Daug De Maw W1F8
This book deals with the building and operating of a successful ORP station. Lots
of advice is given by the author who has spent years as an ardent ORPer. All the
text is easy-to-read and the drawings large and clear. 77 pages. £4.85

TEST EQUIPMENT CONSTRUCTION (8/244) R.A. Pen le ld

Describes, in detail, how to construct some simple and inexpensive, but extremely useful, pieces of test equipment. 104 pages: £2.95

50 (FET) FIELD EFFECT TRANSISTOR PROJECTS (8 Pag)
F.G. Rayer
So circuits for the a.w.l., radio ametaur, experimentar or audio enthusiest using
f.a.t.s. 104 pages. \$2.86

### **ANTENNAS (AERIALS)**

ALL ABOUT YERTICAL ARTENNAS (USA)
W.I. GPT WISSAI & S. D. Coveren WZLX
Theory, design, construction, operation, the secrets of making vertical work,
191 pages 72.55 G/S

AN INTRODUCTION TO ANTENNA THEORY (8P1ss)
H. C. Wright
This book deals with the basic concepts relevant to receiving and transmitting
antennas. Lost obligarums reduce the amount of mathematics involved,
86 pages. \$2.35

ANTENNA IMPEDANCE MATCHING Wilfred N. Ceron 
Proper impedance matching of an antenna to a transmission line is of concern to 
antenne engineers and to every radio ametion, a properly matched antenna as the 
termination for a line minimises feed-line losses. Power can be fed to such a line 
without the need for a matching network at the line input. There is no mystique 
imoved indesigning even the most complex multi-element metworks for broadband 
coverage. Logical step-by-step procedure is followed in this book to help the radio 
amateur with this task. 192 pages . £11.95

BEAM ANTENNA NANDBOOK (USA) W. f. Orr WISSAI & S. O. Cowen WZLK Design, construction, adjustment and instellation of h.f. beam antennas. 199 pages. ET 58

NOVICE ANTENNA NOTEBOOK
Doug De Marw W1FB
Another book from the pen of W1FB, this time offering "new ideas for
beginning here". All the drawings are large and clear and each chapter ends
with a glossary of terms. 130 pages. £8.85

DUT OF THIN AIR Callected Antenne Articles from PM 1877-1980 Including such favourities as the ZL Special and "2BCX 16-element beams for 2m, and the famous "Slimi Jim", designed by fred Judd G2BCX. Also features systems for log Band, mediumware/long wave loop designs and a v.h.f. direction finding loop. Plus liters on propagation, accessories and a rtenne design. 80 pages. £1.80

SIMPLE, LDW-COST WIRE ANTENNAS FOR RADIO AMATEURS (USA)
W. I. ON' WISSAI & S. D. Cowan WZLX
Efficient amenas for Top Band to 2m. including "invisible" antennas for difficult
station locations. 191 pages. £7.38

THE ARRL ANTENNA BOOK (USA) 18th Edition
A station is only as effective as its antenna system. This book covera propagation,
practical constructional details of almost every type of antenna, test equipment
and formulas and programs for beam heading calculations. £14.30

BOOK SERVICE continued from P. 69



0202

THE ARRL ANTENNA COMPENDIUM (USA)
Volume One
Fascinating and hitherto unpublished material. Among the topics discussed are
queds and loops, log periodic arrays, beam and multi-band antennas, verticals and
reduced size antennas. 175 peges. 29.50

THE ARRL ANTENNA COMPENDIUM (USA)
Volume Two
Because antennas are a topic of great interest among radio amateurs, ARRL HQ
continues to receive many more papers on the subject than can possibly be
published in QST. Those papers are collected in this volume. 208 pages \$3.50

THE RADIO AMATEUR ANTENMA HANDBOOK William I. Orr WISSAI & Stuert. D. Cowen WZLX 13g], quad, quagi, i-p. vertical, horizontal agod "sloper" antennas are all covered Also towers, grounds and rotators. 190 pages. £6.75

WIFB'S ANTENNA NOTEBOOK
Doug DeMow WIFB
This book provides lots of designs, insimple and easy to read terms, for simple wire
and tubing antennas. All drawings are large and clear making construction much
easier. 124 pages. £6.95

WIRES & WAYES
Collected Antenna Articles from PW 1900-1984
Antenna and propagation theory, including NBS Yagi design data. Practical
designs for antennas from medium waves to microwaves, plus accessories such
as a.t.u.s., s.w.r. and power meters and a noise bridge. Dealing with TVI.
160 pages: 12.60

25 SIMPLE AMATEUR BAND AERIALS (BP125)
E. M. Noll How to build 25 simple and inexpensive aerials, from a simple dipole

through beam and triangle designs to a mini-rhombic. Dimensions for specific spot frequencies including the WARC bands. 80 pages. £1.95

25 SIMPLE INDOOR AND WINDOW AERIALS (8P136)
E. M. Not! Designs for people who live in flats or have no gardens, etc., giving surprisingly good results considering their limited dimensions. 64 pages. £1.75

### 25 SIMPLE SHORT WAVE BROADCAST BAND AERIALS (BP132)

E. M. Notl Designs for 25 different aerials, from a simple dipole through helical designs to a multi-band umbrella. 80 pages. £1.95

25 SIMPLE TROPICAL AND MW BAND AERIALS (BP145)
E.M. No!! Simple and inexpensive aerials for the broadcast bands from medium wave to 49m. 64 pages. £1,75

### **FAULT FINDING**

## ARE THE VOLTAGES CORRECT? Reprinted from PW 1982-1983 How to use a multimeter to fault-find on electronic and radio equipment, from simple resistive dividers through circuits using diodes, transistors, i.c.s and valves. 44 pages. £1.50

GETTING THE MOST FROM YOUR MULTIMETER (BP239)
R. A. Penfold
This book is primarily aimed at beginners. It covers both analogue and digital
multimeters and their respective limitations. All kinds of testing is explained too.
No previous knowledge is required or assumed. 102 pages. £2.95

MORE ADVANCED USES OF THE MULTIMETER (BP265)
R.A. Penfold
This book is primarily intended as a follow-up to BP239, Getting the most from your Multimeter. By using the techniques described in this book you can test and analyse the performance of a range of components with just a multimeter (plus a veryfew inexpensive components in some cases). The simple add-ons described

### OSCILLOSCOPES, HOW TO USE THEM, HOW THEY WORK 3rd Edition

Usuritzoaco so.

I an Mickman
This book describes oscilloscopes ranging from basic to advanced models and the accessories to go with them. £14.95

### TRANSISTOR RADIO FAULT FINDING CHART (BP70) C. E. Miller

Used properly, should enable most common faults to be traced reasonably quickly. Selecting the appropriate fault description at the head of the chart, the reader is led through a sequence of suggested checks until the fault is cleared. 635 x 455mm (approx). 60.95

### **COMPUTING**

AN INTRODUCTION TO COMPUTER COMMUNICATIONS (BP177)
R. A. Penfold
Details of various types of modern and their applications, plus how to interconnect
computers, moderns and the telephone system. Also networking systems and
RTTY. 96 pages. £2.95

### **MORSE**

INTRODUCING MORSE
Collected Articles from PW 1982-1985
Ways of learning the Morse Code, followed by constructional details of a variety of keys including lambic, Tnambic, and an Electronic Bug with a 528-bit memory.

48 pages: £1.25

Mark Francis
Designed to make you proficient in Morse code in the shortest possible time, this book points out many of the pitfalls that beset the student.
87 pages. £4.95

AC ElectronicsAH Supplies	
AKD	53
AOR UK	
Aerial Techniques	
Allweld Engineering	
Amateur Radio Communications.	57
ARE Communications	12
Birkett, J	62
Dirkett, J	03
Castle Electronics	6
Chevet Books	
Colomor	
Colonior	40
Datong	25
Dewsbury	
Dressler Communications	
Dressier Communications	19
ERA	E 4
Eastern Communications	54 E A
Lastern Communications	54
Henry's Audio	E0
Howes C.M Communications	50
nowes c.w communications	03

## INDEX TO **ADVERTISERS**

ICS Intertext58 Icom (UK)2, 3, 35, Cover iii
Lake Electronics
Nevada31
Maplin ElectronicsCover iv Martin Lynch11
PW Publishing57 PWT Electronics54
R & D Electronics47 RAS Nottingham47

RSGB	58 54 72 9
SRP Trading	54 58 27
Communications Cover in Stephens James	48
Talent Computers Tandy Technical Software	7
Ward Reg & Co Waters & Stanton	53 8

ORDER FORM FOR CLASSIFIED  The prepaid rate for classified advertisements is 42 pence per word (minimum single column centimetre iminimum 2.5cm). Please add 17.5% VAT to the total	ADS PLEASE WRITE IN BLOCK CAPITALS  12 words), box number 70p extra. Semi-display setting £13.90 products All charges postal orders at a barrade soughly to Broate
Wireless. Treasury notes should always be sent by registered post. Advertise Advertisement Dept., Practical Wireless, Energy House, The Quay, Poole, Do	ements, together with remittance should be sent to the Classifie
Please insert this advertisement in the issue of Pra	10 : 40 : 10 : 15 : 15 : 15 : 15 : 15 : 15 : 1
it in the next available issue of PWI forinsertion/s. I enclose Ch add 17.5% VAT to total).	
Name Augustine sales and the second	
Address	
AND THE RESIDENCE OF THE PROPERTY OF THE PROPE	
······································	

## lassified Ad

To advertise on this page see booking form on page opposite. current issues of the magazine

Whilst prices of goods shown in advertisements are correct at the time of going to press, readers are advised to check both prices and availability of goods with the advertiser before ordering from non-

### Service Sheets and Servicing

### Educational

COURSE FOR CITY & GUILDS, Radio Amateurs Examination, Pass this important examination and obtain your licence, with an RRC Home Study Course, For details of this and other courses (GCSE, career and professional examinations, etc) write or phone - THE RAPID RESULTS COLLEGE, DEPT JX106, Tultion House, London SW19
4DS. Tel: 081-947 7272 (9am-5am) or use our 24hr
Recordacall service 081-946 1102 Quoting JX106.

LEARN MORSE. Beginner and advanced tapes £5 each, oscillator £10 including instructions. Sterling notes only. E15EM, 159 Ceide Ardmor, Dublin 5.

### **Valves**

HIGH POWER TRANSMITTER VALVES, Kivstrons, Magnetrons, 4CX350A, 4CX1000A, 4CX250B, etc. One million valves in stock. Phone or fax for quote, discounts for large value inquiries. Orders from manufacturers. Govt. Depts., overseas etc. welcome. BILLINGTON VALVES, Oakendene Industrial Estate, Near Horsham RH13 8AZ. Callers by appointment only. FAX: (0403) 86510. Telex: 87271, Phone: (0403) 865105. Minimum order £20 + VAT.

### **Books**

RADIO CIRCUITS DEMODULAORS, FM demodulators, rectifiers, Zeners, bridge rectifiers, voltage stabilisers, battery rechargers, power supplies. See "50 Circuits using Germanium, Silicon and Zener disodes" BABANI book BP36 price

CIRCUITS BUILT USING DIGITAL ICs; voltage controlled oscillator, phase sensitive detector, quartz crystal oscillator, signai in jector, phase lock loop. See "50 Circuits Using 7400 series ICs" BABANI book number BP58 price

### Receivers

B.F.O. KITS, resolves single side-band on almost any radio,£14.95. CORRIGAN RADIOWATCH, 7 York Street, Ayr KA8 8AR.

G3LLL for ICOM & YAESU - BUT Holidays? Phone first Also CW Filters FT101ZD, 902, 707 & 102 £40 P.P. - Valves & Mod kits 101E, etc. - P.X. Commission sales. HOLDINGS AMATEUR ELECTRONICS, 45 Johnson Street, Blackburn BB2 1EF. Tel: (0254) 59595.

OSCILLOSCOPE EX-MOD Double Beam with manual £60.00. Telequipment D61 Dual Beam scope 10MHz Bandwidth £155.00, Scopex 4D 10A Oscilloscope Dual Bandwidth £155.00. Scopex 4D 10A Oscilloscope Dual Beam £130.00. New Spreuge 47,000 uf 25V elec caps £1.75 each. 4CX250FG Tx RF valves used with holder £17.00 each. Send SAE for Compenents and electronic surplus lists all prices include P&P. Tel: Wolverhamton 20315. COLLECTORS PARADISE,56a Worcester Street, Wolverhampton WV2 4LL.

AMSTRAD SATELLITE OWNERS Convert to tuneable audio more stations £18 leaflets F.M.O. (0706) 823036.

ICOM IC-7000 UNUSED IN BOX, C/W Antenna, coax, manual, £750 ono. Medway 864656

### Components

J. A. B. Electronic and RF Components. (Toko now available). Callers:- 1180 Aldridge Road, Rear of Queslett Motors, Great Barr, Birmingham. Tel: 021-356-6928 For opening times. MAIL ORDER Catalogue & Discount Vouchers send 75p.

### **TECHNICAL INFORMATION SERVICES (PW)**

76 CHURCH STREET, LARKHALL, LANARKSHIRE ML9 1HE
Phone: (0698): 884585, Mon-Fri, 9am-5pm. OR. Phone: (0698): 883334 any other time.
IMMEDIATE dispatch on all ACCESS & VISA orders
PHONE OR WRITE NOW FOR FREE QUOTE & FREE CATALOGUE with every S.A.E.

SERVICE MANUALS & SERVICE SHEETS

Remember, not only do we have EVERY Service Sheet ever made, but we also have ONE OF THE WORLDS LARGEST SELECTION OF SERVICE MANUALS NOTE:- Over 200 separate Titles of Technical books are always in stock, ever 1/2 are exclusive to TIS! CTV SERVICING by fund - £14.96, VCR SERVICING by BEECHINGS - £25.00, Ku-BAND SATELLITE TV - £25.00

### SERVICE MANUALS

Available for most Video Recorders, Colour & Mono Televisions, Cameras, Test Equipment, Amateur Radio, Vintage Valve Wireless, Amy Audio, Music Systems, Computers, Kitchen Appliances, etc.

Equipment from the 1930s to the present and beyond. Over 100 000 models stocked, originals and photostats.
FREE catalogue Repair and Data Guides with all orders.

MAURITRON TECHNICAL SERVICES (PW), 8 CHERRY TREE ROAD, CHINNOR, DXDM, DXD 4QY Tel: (0844) 51694 FAX: (0844) 52554

TECHNICAL MANUALS, AR88, CR100, R210, HRO, £4 each, Circuits only 150 pence, plus SAE, lists thousands. BENTLEY, 27 De Vere Gardens, liford, Essex IG1 3EB. Phone: 081-554 6631.

### Miscellaneous

HEATHKIT U.K. Spares and Service Centre. Cedar Electronics. 12 Isbourne Way, Broadway Road, Winchcombe, Cheltenham. Glos. GLS4 5NS. Tel: 0242

**DIY INEXPENSIVE RADIO PROJECTS.** Easy to make. SAE. **RYLANDS**, 39 Parkside Avenue, Southampton SO1 9AF

### THE SCIENTIFIC WIRE COMPANY

	ENAME	LLED COP	PER WIRE	
SWG	11b	8oz	4oz	202
8 to 34	3.63	2.09	1.10	0.88
35 to 39	3.82	2.31	1.27	0.93
40 to 43	6.00	3.20	2.25	1.61
44 to 47	8.67	5.80	3.49	2.75
48	15.96	9.53	6.38	3.69
		LATED CO	PPER WIR	E
14 to 30	10.10	5.20	2.93	1.97
	TINN	ED COPPE	R WIRE	
14 to 30	3.97	2.41	1.39	0.94
Fluxcore				
Solder	5.90	3.25	1.82	0.94
	der £3.00 ad			
			resistance wil	rė.

### Wanted

Dealer enquiries welcome.

WANTED, help to get a UniSys B25 computer going. Has worked but won't complete boot-up process. Phone (0602) 819549.

WANTED, MOST PRE-1965 WIRELESS & AUDIO Components and accessories. In large or small quanti-ties. Must be new or unused. Also MOST VALVES WANTED for CASH. Must be unused and boxed. CBS, 157 Dickson Road, Blackpool FY1 2EU (0253) 751858.

WANTED VALVES ESP. KT66, KT88, PX4, PX25, Klystrons, Magnetrons, Transistors, I.C.s, Plugs, Sockcess. If possible send written list - we reply same day.

Cash waiting. BILLINGTON VALVES, Oakendene Industrial Estate, Near Horsham RH13 8AZ. Callers please phone for appointment. Tel: (0403) 865105. FAX: (0403) 865106, Telex: 87271,

TEST GEAR, Computers, Computer Surplus, Amateur. Bought for cash. (0425) 274274

## Computer Soft/w & Hard/w

### PC SOFTWARE BY G4BMK

RTTY, AMTOR, CW (Tx and Rx) SSTV, FAX, Audio Analyzer (Rx only). See review PW June 1990 Page 66. A high performance multimode program for IBM PC compatibles. £99 complete. Any mix of modes to your choice - send SAE for details and prices. Use with ST5, Versaterm etc, or our matching T.U., built, boxed: £69. State callsign, if any, with order.

GROSVENOR SOFTWARE (PW) 2 Beacon Close, SEAFORD, East Sussex BN25 2JZ Tel: (0323) 893378

COMMODORE COMPUTERS (+4, C16, 64, 128). "MICROCOM" CW/RTTYTX/RX with superb Morse tutor. "TURBO LOG" ultimate high speed station log.
"MICROCOMINTERFACE" ready built. S.A.E. to:-Moray Micro Computing, Enzie Stackhead, Buckle, Moray AB5 2BR. (Telephone: 0542 7384).

IBM/COMPATIBLE SHAREWARE 10,000+ FILES. Send £1.50 for comprehensive catalogue on disk. Cheapest prices! AK SHAREWARE, 54 Sheldrake Road, Mudeford, Dorset BH23 4BP.

ATARI 520/1040/STE MORSE MASTER. All resolu-tions. Highly commended, this feature packed. TRAINER/ SIMULATOR is ideal for use by novices and professionals. Send/receive under REALISTIC on-air conditions (QRM, QRN, QRG,QSB). Cable included. £29.99 from BOSCAD LTD. 16 Aytoun Grove, Baldridgeburn, Dunfermiller, Fife KY12 9TA. Write for information pack, or Telephone: (0383) 729584, evenings.

### For Sale

GET ON TO 2M SYNTHESISED FOR UNDER £50. Storno COM644 sets, with full conversion details £39.95. Full conversion kits available. Crystal controlled CQM644's from £14.95. All radios are cleaned, tested, and supplied with circuit diagrams. For details please send SAE to HAMS 4 HAMS, Dept PW, 54 Hampton Drive, Newport, Shropshire. (0952) 825679.

STEREO FM TRANSMITTER Stereo modulator, FM modulator and transmitter included in one chip 88-108MHz, full kit (inc PCB and 38kHz crystal) £15.95. Built add £8. GENTECH, 11 Uxbridge Street, Kensington, London W8 7TQ.

RCS VARIABLE VOLTAGE D.C. BENCH POWER SUPPLY 1 to 24 volts up to 0.5 amp. 1 to 20 volts up to 1 amp. 1 to 16 volts up to 1.5 amps. D.C. Fully stabilised. Twin panel meters for instant voltage and current readings, Overload protection. Fully variable. Operates from 240V A.C. Compact Unit size

£45 hel VAT. Port

NEW MODEL. Up to 38 volts DC at 6amp. 10 amp peak, Fully variable. Twin P Meters. Size 14,5 x 11 x 4 Sin. 2061ac VAT, Carr 55

RADIO COMPONENT SPECIALISTS

337 Whitehorse Road, Croydon SURREY, U.K. Tel: 081-684 1665 List Large B.A.E. Bellowy 7 days. Callory Welsome. Closed Wednesday

### **YOUR LOCAL DEALERS**

### **SOUTH WALES**

### **ELECTRO MART**

Receivers, Scanners, Howes, ERA, CB, Marine radio etc. part exchange welcome.

Full Service & Repair Facilities 96 High St, Clydach, Swansea Tel: 0792 842135

### SOUTHAMPTON

## South Midlands Communications

Official Yaesu Importer

S.M. House, School Close, Chandlers Ford Industrial Estate, Eastleigh, Hants S05 3BY. Tel: 0703 255111

### **PORTSMOUTH**

### Nevada Communications

Visit our showrooms for Icom, Kenwood, amateu radio products and a large range of scanning receivers. New and part exchange welcome.

> 189 London Road, North End, Portsmouth, Hants, PO2 9AE Tel: 0705 662145

### DERBYSHIRE RILEY'S T.V. SERVICES LTD.

SUPPLIERS OF:-SCANNERS - C.B. 27-934 MHz -AERIALS - TEST METERS - TOOLS -TELEPHONES KITS AND CABLES

125 LANGWITH ROAD HILLSTOWN CHESTERFIELD S44 6LX PHONE 0246 826578

CLOSED WEDNESDAY

### **HERNE BAY**

## ICOM (UK) LIMITED

The Official Icom Importer

Unit 8, Sea Street Herne Bay, Kent CT6 8LD Tel: 0227 741741 Fax: 0227 360 155

Open Mon-Fri 9 am-5.30 pm (Lunch 1-2)

### SCOTLAND

## JAYCEE ELECTRONICS LTD

20 Woodside Way, Glenrothes, Fife KY7 5DF Tel: 0592 756962 (Day or Night)

Open: Tues-Fri 9-5; Sat 9-4; Sun by appointment KENWOOD, YAESU & ICOM APPROVED BEALERS

A good stock of new and secondhand equipment always in stock

## PLEASE MENTION PRACTICAL WIRELESS

**ADVERTISEMENTS** 

### DEVON

### Reg. Ward & Co. Ltd.

The South-West's largest amateur radio stockist. Approved dealer for Kenwood, Yaesu and Icom

1 Western Parade, West Street, Axminster, Devon, EX13 5NY Tel: 0297 34918

(Closed 1.00-2.00 and all day Monday)

### BUCKINGHAMSHIRE

### **Photo-Acoustics Ltd.**

Approved Kenwood, Yaesu and Icom dealer (part exchange always welcome)

58 High Street, Newport Pagnell, Buckinghamshire MK16 8AQ Tel: 0908 610625

(Mon-Fri 9.30-5.30, Sat 9.30-4.30)

### CORNWALL

24hr, 7 days a week

### SKYWAVE

RADIO AMATEUR AND MARINE COMMUNICATIONS SERVICES ICOM, YAESU, NAVICO, JAYBEAM, etc.

> Siades Road, St. Austell, Cornwall PL25 4HG Tel: 0726 70220 Voice Bank: 0426 961909

## Contact Marcia on the Advertising Hotline (0202) 676033

for our rate card for display advertising throughout Practical Wireless, also for the special rate to advertise in this section.

### YORKSHIRE

YAESU

COM Kenwood

### Alan Hooker

**Radio Communications** 

42, Netherhall Road, Doncaster Tel: 0302 325690

> Open Mon-Sat 10-5pm Closed Thursdays

### WEST SUSSEX

MAIL ORDER RETAIL

### BREDHURST <sup>2</sup> ELECTRONICS LTD.

High St., Handcross, West Sussex Tel: (0444) 400786

Situated at the Southern end of M23. Easy access to M25 and South London.

Open Mon-Fri 9am-5pm YAESU except Wed 9am-12.30pm.
Sat 10am-4pm.

### VISA

## RADIO SHACK



### **KENWOOD TS-850S**

The latest transceiver from this famous stable TS-850S SUPERB SPECIFICATIONS

Creating a new era in Amateur Radio!

Call us for the latest details and stock position, also for any other model from

### KENWOOD ICOM YAESU

Scanners by AOR, Fairmate, Jupiter, Icom, Realistic, Bearcat to name but a few. Competitive service and prices. We will be pleased to quote you for anything you require in the communications or computer field. In order to avoid a great deal of time wasting on both our parts, we now deal with callers by appointment. We are pleased to hear from you and see you, and we aim to give you the attention you deserve, so please call us first.

73s Terry Edwards G3STS



### RADIO SHACK

188 BROADHURST GARDENS, LONDON NW6 3AY

(Just around the corner from West Hampstead Station on the Jubilee Line) Giro Account No. 588 7151 Fax: 071-328 5066 Telephone: 071-624 7174



# ICOM Count on us! IC-725 Budget HF



- General Coverage Receiver
- 105dB Dynamic Range
- 100W Output

- DDS System
- 26 Memories
- Scanning
- CI-V Computer Control
- Semi Break-in

The new ICOM IC-725 budget H.F has been produced due to the demand for a simple, high specification transceiver. Despite the limited features, compared to more expensive equipment this set retains a superior level of technical performance necessary to operate on the H.F. bands today.

Additional features include Noise Blanker, Pre-amp, Attenuator, AGC and RIT. The DDS Sytem (Direct Digital Synthesizer) ensures fast Tx/Rx switching times, ideal for Data Communications. An A.T.U. controller is built

into the IC-725 for use with the AH-3 H.F. Automatic Antenna Tuner for mobile or base station operation.

Accessory options available are the PS-55 20A P.S.U., AH-3 Auto Antenna Tuner, UI-7 AM Tx. FM Tx/Rx Unit, FL-100 500Hz CW Filter, FL-101 250Hz CW Narrow Filter and SP-7 External Loudspeaker.

For more information on the IC-725 budget H.F. and other ICOM amateur equipment contact your nearest authorised ICOM dealer or phone us direct.

### Icom (UK) Ltd.

Dept PW, Sea Street, Herne Bay, Kent CT6 8LD, Tel: 0227 741741 24 Hour. Fax: 0227 360155 Datapost: Despatch on same day whenever possible.

Visa & Mastercards: Telephone orders taken by our mail order department. Instant credit & interest free H.P. available.



