Constructional

Rediscover Top Band Build The PW Chatterbox AM Transmitter & Receiver

Reviewed This Month

The Ramsey 50MHz Receiver Kit The Ideal Novice Project

Plus

Antenna Construction
The PW Natterpole Top Band Vertical Antenna

Come Fly With Us How You Can Join The Dayton '92 Trip

Focal Point, CB High & Low, Competition Results, And Lots More!





DIODE TESTER

THE NEW

FT-1000 FOR DYNAMIC DX

The FT-1000 is a new top of the range all mode h.f. transceiver that is the result of more than 25.000 hours of intensive research by Yaesu's top design engineers. They have adopted a completely new approach to the application of digital and RF technology. The extensive use of surface mounted components has allowed six microprocessors and five Direct Digital Synthesisers to be integrated with a simple to use operator interface to give a highly reliable full featured transceiver that has been optimised for serious h.f. applications. Please write or call SMC or your local authorised Yaesu dealer for the full specifications of this dynamic new transceiver and discover how you can open up the bands.



YAESU

UK Sole Distributor

South Midlands Communications Ltd S.M. House, School Close, Chandlers Ford Industrial Estate, Eastleigh, Hants SO5 3BY Tel: (0703) 255111

AUGUST 1991 (ON SALE JULY 11) **VOL. 67** NO. 8 **ISSUE 1013**

NEXT ISSUE (SEPT) ON SALE AUG 8

EDITORIAL & ADVERTISEMENT OFFICES

Practical Wireless Enefco House The Quay Poole Dorset BH15 1PP ☎ Poole (0202) 678558 (Out-of-hours service by answering machine)

CREDIT CARD ORDERS

(0202) 665524 (Out-of-hours service by answering machine)
FAX Poole (0202) 666244

Rob Mannion G3XFD Art Editor Steve Hunt **Technical Projects Sub-Editor** NG ("Tex") Swann G1TEX
Technical Artist/ **Photography** Rob Mackie **Production** Sharon George **Editorial Assistant** Donna Vincent **Administration Manager** Kathy Moore

Accounts Manager Alan Burgess **Accounts Assistant** Darren Howe

Clerical Assistant Rachel Parkes

Advertisement Manager

Roger Hall G4TNT PO Box 948 London SW6 2DS = 071-731 6222 Cellphone 0860 511382 FAX 071-384 1031

Advert Copy and Make-up (Poole Office)

Marcia Brogan ≠ Poole (0202) 676033 FAX Poole (0202) 666244

Contents ugust 199



19



Our thanks go to W E Boone & Co. Ltd., of 91 High Street in Poole, for the loan of workshop tools used in the cover photograph.

Regular Features

- Advert Index
- 60 Back-scatter
- Bargain Basement 59
- 68 Book Service
- Competition Corner 13
- Keylines 11
- Newsdesk '91 14
- 59 **PCB Service**
- 38 Radio Diary
- Receiving You 11
- 13 Services
- 67 Subscribers' Club
- Wireless-Line

- 16 Come Fly With Us Roger Hall G4TNT
- The PW Chatterbox 1.8MHz AM **Transmitter & Receiver Part 1** Rev. George Dobbs G3RJV and lan Keyser G3ROO
- **PW Review** The Ramsey Electronics 50MHz **FM Receiver Kit** Rob Mannion G3XFD
- The Oscilloscope In Your Workshop Fred Judd G2BCX
- **Mathematics For The RAE** Ray Fautley G3ASG
- **Getting Started -**The Practical Way Rev. George Dobbs G3RJV
- The PW Robin Frequency **Counter Part 2** Mike Rowe G8JVF
- **CB High & Low** 'Quaynotes'
- The PW Natterpole 1.8MHz **Vertical Antenna** Ian Keyser G3ROO
- What A Good Idea! P. Wilkinson GOIIT
- What A Good Idea! Mas'od bin Haji Latib
- 48 Reflections Ron Ham
- Satellite Scene Pat Gowen G3IOR
- **Focal Point The World Of ATV** Andy Emmerson G8PTH
- **Packet Panorama** Roger Cooke G3LDI
- **Book Reviews**

COPYRIGHTO PWPUBLISHING LTD. 1991. Copyright in all drawings, photographs and articles published in Practical Wireless is fully protected and reproduction or finitation in whole or port Is expressly forbidden. All reasonable precautions are taken by Practical Wireless to ensure that the advice and data given to our readers are reliable. We cannot however guarantee it and we cannot accept legal responsibility for it. Prices are those current as we go to press.
PUBLISHED on the second Thursday of each month by PWP publishing Ltd., Enetco House, The Quay, Poole, Dorset BH15 1PP, Printed In England by Blackmore Press, Shaftesbury, Dorset. Tel: 0747 53034. Distributed by Seymour, Winsor House, 1270 London Road, Nortury, London NSVI6 40H, Tel. 681-679 1899, Fax Cell-879 8807, Telles 6812925. Sole Agents for Australia and Korvaland, London and Gotol, Asiable, Ltd., Subut Africa - Central Native Agency Ltd. Subscriptions INLAND E1900, EUROPE 221, DVERSEAS (by ASP1222, payable to PRACTICAL WIRELESS, Subscription Department, PW Publishing Ltd., Enetco House, The Quay, Poole, Dorset BH15 1PP, PRACTICAL WIRELESS is sold subject to the following conditions, namely that it shall not, without the written consent of the publishers first having been given, be lent, te-sold, hired out or otherwise disposed of in a multilated condition or in any unauthorised cover by way of Trade, or affixed to or as part of any published on or advertising literary or pictoral matter whatsoever. Practical Wireless is Published monthly for \$40 per year by P.W. Publishing Ltd. Enefco House, The Quay, Poole, Dorset BH15 1PP Ltd., Second class postage pald at Middlesex, N. J. 08846.

OICOM

IC-2SE, SIMPLE OR MULTI-FUNCTION 144 MHz FM TRANSCEIVER

Icom's tradition of building high quality, reliable handhelds continues with the IC-2SE an incredibly compact handheld designed with features that exceed larger, bulky handhelds. The IC-2SE proves that superior quality comes in all sizes.

Slim and unbelievably compact.

The IC-2SE measures only $49(W) \times 103.5(H) \times 33(D)^*$ mm with the BP-82 Battery Pack. Hold the IC-2SE in your hand to truly appreciate its miniature size. Weighing just $270g\dagger$ with the BP-82, the IC-2SE will easily fit anywhere — on belts in shirt pockets, handbags, etc. *1.9(W) \times 4(H) \times 1.3(D) in. \pm 9.5 oz.

Simple design for operating convenience.

Even with its tremendous versatility and a wide variety of functions, the IC-2SE is easy to use. All functions are performed by a total of just six switches and three controls. The IC2SE includes both simple and multi-function modes. The result is two transceivers in one: both an easy-operation and multi-function transceiver. Simple mode ensures totally error-free operations. Multi-function mode allows you a variety of function settings depending on your operating requirements.

Other advanced features:

Reduced size doesn't have to mean reduced quality. The IC-2SE proves this with a wide variety of advanced functions.

- Tuning control on the top panel for quick QSYing.
- Monitor function that allows checking of the input frequency of a repeater.
- Function display that clearly shows all information required for operations.
- Splash resistant design and durable aluminum die-cast rear panel for dependable outdoor operations.

Options

• BA-11, Bottom Cap. Pratective cap far terminals an the base of the IC-2SE.

• Battery packs and case.

BP-81		7.2V, 110mAh
BP-82		7.2V, 300mAh
BP-83		7.2V, 600mAh
BP-84		7.2V, 1000mAh
BP-85	***************************************	12V, 340mAh
BP-86		Case far six R6 (AA) size batteries

• BC-72E, AC Battery Charger.

Desk top charger for the BP-81 - BP-85.

• CP-12, Cigarette lighter cable with noise filter. Allows you to use the IC-2SE through a 12V cigarette lighter socket. Also charges the BP-81 - BP-85.

• FA-140BB, 144MHz flexible antenna.

Flexible antenna for 144MHz band operation. Same type supplied with the IC-2SE.

•HM-46, Speaker/Microphone.

Cambination speaker and micraphane equipped with an earphane jack. Clips to your shirt ar lapel.

•**HS-51, Headset.** Headset with VOX function that allaws you hands-free operation.

• Carrying Cases.

Carryi	ng Case	Battery Packs, Battery Case
LC-53	***************************************	BP-81
LC-55		BP-81, BP-83 or BP-86
LC-56	*************	BP-84 or BP-85
. MR.	30 Maum	ing Bracket

Mounts the IC-2SE in a vehicle or an a wall.

• OPC-235, Mini DC Power Cable.

For use with a 13.8 V DC power supply

4SE, 70cm VERSION NOW AVAILABLE

Actual Size



Datapost: Despatch on same day whenever possible.

Visa & Mastercards: Telephone orders taken by our mail order dept. instant credit & interest free H.P.





Count on us!

THE COMPACT HANDHELD WITH A SPLIT PERSONALITY

5 Watt Output Power.

Utilizing a specially designed ultra-small highly efficient power module, the IC-2SE delivers a full 5 W* of output power. Bring those distant repeaters into range.

* At 13.8V DC

48 Memory Channels.

The IC-2SE has 48 fully-programmable memory channels and one call channel. Each memory and call channel stores an operating frequency and other information required for repeater operations.

Convenient Repeater Functions.

The IC-2SE is equipped with programmable offset frequencies for accessing repeaters. All memory channels and a call channel store repeater information for your convenience. The IC-2SE includes a newly designed 1750 Hz tone call transmit function. A 1750 Hz tone call transmits when the PTT switch is pushed twice quickly.

Power Saver for longer operating time.

The power saver ensures lower current flow during standby conditions. Operating times are much longer than with older, more conventional transceivers.

Built-in Clock with timer functions.

The IC-2SE is equipped with an advanced 24-hour system clock with timer function. The transceiver automatically turns on when real time matches a pre-programmed time. This is perfect for scheduling QSO's. Auto power-off timers and other settings can be made in clock mode.

Convenient Scan Functions.

The IC-2SE is equipped with VFO and memory scan.


- **VFO Scan.** VFO Scan repeatedly scans all VFO frequencies. In addition, unnecessary frequencies can be skipped.
- Memory Scan. Memory scan repeatedly scans memory channels.

Auto Power Off Timer Function.

If you ever forget to turn the IC-2SE off, don't worry. It will turn itself off. Power-off time can be selected or deactivated using multifunction mode. Preserve battery pack power for the times when you need it most.

Priority Watch.

Why interrupt calls to check other stations? Priority watch monitors a specified station every five seconds while you operate on a VFO frequency. Continue with your communications and let priority watch do the checking for you.



outh Midlands

Southampton (0703) 255111 Leeds (0532) 350606


Chesterfield (



A QUART IN A PINT POT?

Never I hear you say, well YAESU's engineers have done it again with the **NEW** Dualband FT5200

- ★ Dualband 2m and 70cms
- ★ 50/5W on 2m and 35/5W on 70cms
- ★ Crossband full duplex operation
- ★ Reversed-mask dual LCD display
- ★ Built-in antenna Diplexer
- ★ Trunk Mount Cable Option 3m or 6m





T-990 HF TRANSCEIVER



- Amateur Bands 160-10m
- General Coverage Receiver 100W Output (25W AM Carrier)
- 50 Memories
 - Built in iambic memory keyer

Based on the remarkable performance and easy operation of the FT-1000, Yaesu's new FT-990, combines the basic technical features of that top-of-the-line model with several recent advances resulting in a spectacular performer at a very reasonable price.


Utilising Direct Digital Synthesisers (DDS) and the extremely quiet receiver circuitry of its big brother, the FT-990 delivers silky smooth tuning, pure local signals and clear reception of even the weakest stations.

So if you're looking for top performance in an HF transceiver, try out the FT-990.

You might just fall in love!

FT-26 & FT-76

MINI HANDHELDS A REAL HANDFUL!



- **UP TO 5W OUTPUT**
- 5.5-16 VOLT DC INPUT
- **AUTOMATIC PWR SAVER**
- 53 MEMORIES
- **BUILT IN VOX (WITH YH2)**
 - CTCSS OPTIONAL

Not shown full size.

Southampton (0703) 255111 SMC HQ, School Close, Chandlers Ford Ind. Est. Eastliegh, Hants SO5 3BY. 9am.-5pm. Mon-Fri 9am.-1pm Sat

Leeds (0532) 350606 SMC Northern. Nowell Lane Ind. Est. Nowell Lane. Leeds LS9 6JE. 9am.-5.30pm. Mon-Fri 9am.-1pm Sat Chesterfield (0246) 453340 SMCMidlands, 102 High Street, New Whittington Chesterfield 9.30am.-5.30pm. Tues-Sat

Birmingham 021-327 1497 SMC Birmingham. 504 Alum Rock Road. Alum Rock Birmingham B8 3HX. 9am.-5.00pm.Tues-Fri 9am.-4pm Sat.

Axminster (0297) 34918 Reg Ward & Co. Ltd. I Western Parade. West Street, Axminster, Devon EX 13 5NY. 9.00am.-5.20pm. Tues-Sat

mmunications Ltd.

0246) 453340 Birmingham 021-327 1497 Axminster (0297) 34918

DAIWA PRODUCTS

SMC are pleased to announce that we are now the official UK Distributor for the complete range of DAIWA products.



PS 304

POWER SUPPLIES

PS120 Mk2 3-15v Variable 9A/12A max. £69.95 1-15v Variable 24A/30A max. £129.95 RS40X 1-15v Variable 32A/40A max. £189.00

COAX SWITCHES

2 Way SO239 DC-600MHz lkW CS201 £13.95 CS201G2 2 Way N DC-2GHz 1kW **SWR METERS**

CN103N 150-525MHz LINEAR AMPLIFIER

1.8-150MHz

LA2080H 2m 1.5-5W in 30-80W out £159.95



CN 101

SMC FOR ALL YOUR ACCESSO

15/150/1500W

20/200W N

£59.95

£69.95

токуо	HY-P	OWER	
TRANSCEIV	ERS		
HT106	6m Tro	nsceiver 10W P.E.P. SSB/cw £305.50	C
HT120	20m Tr	ensceiver 10W P.E.P.SSB/cw . £305.50	C
HT180	80m Tr	insceiver 10W P.E.P.SSB/cw . £305.50	C
HP100S	Power :	Supply for HT series	B
HC100	A.T.U.	30-10M 5 bond 200W P.E.P £109.00	B
HCF100	CW Na	rrow filter HT series £39.85	A
HNB100	Noise B	lanker HT series	A
HBK100	Mobile	Bracket HT series£10.20	A
TUNERS			
HC400L		n 350W P.E.P £203.00	C
HC2000	160-10r	n 2kW P.E.P £365,00	D
LINEARS			
HL2K		n HF Linear 2kW£1450.00	E
HLIK		n HF Linear 1kW	D
SAGRA-600	Oliver Co.	25w drive 600w output £815.00	E
HL100B/10	10m	10W in 100W output P.E.P. £182.00	C
HL100B/20	20m	10W in 100W output P.E.P. £182.00	C
HL100B/80	80m	10W in 100W output P.E.P. £182.00	C
HL66V	6m	10W in 50-60W output £131.75	C
HL166V	6m	3/10W in 80/160W output £255.00	C
HL37V	2m	3W-in 32W output £90.95	В
HL62V	2m	10W in 60W output £137.95	C
HLI 10V	2m	2/10W in 100W output £220.00	C
HL180V	2m	3/10/25W in 170W output £299.00	C
HL36U	70cm	6/10W in 25/30W output £138.00	В
HL69U	70cm	10/25W in 50W output £220.00	C
HL130U	70cm	3/10/25W in 120W output £397.00	C
TRANSVERT	TERS		
HX240	2m to F	IF 80, 40, 20, 15 & 10m	
	2.5W/1	OW in 30-40W P.E.P. output £254.50	В
HX640	6m to I	IF as above£254,50	B
COMET	PRO	DUCTS	
BALUNS			
CBL-30	1;1	1.7-30MHz, 1kW P.E.P £18.95	A
CBL-2000	1:1	0.5-60MHz, 2kW P.E.P £25,50	A
HANDHELD			
CH72S	2m/70	cm BNC 0dB/3.2dB 2m/70cm .£12.25	A
MOBILE AN			
CA2x4MB	2m/70	cm 4.5dB/7.5dB 2m/70cm £38.50	C

DOL TITLEM		
CF-305	50/144 Duplexer UHF conn £25.00	В
CF416MN	144/430 Duplexer UHF/N conn £26,00	В
CFX-514	50/144/430 Triplexer UHF conn £36,75	В
CFX4310	144/43071200 Triplexer UHF/N conn. £36.75	В
Critatio	111/100/1200 111/100121 012/11 00121 2001/0	200
MOUNTS		
TER	Adjustable trunk mount	В
RS17	Mini trunk mount. £12.75	A
RS16		
	Mini Gutter mount £12.75	В
CK-3LX	Mint Cable Assy for R\$16/R\$17 £16.25	В
MINT MORT	LE ANTENNAS	
CHL215	2m/70cm 0dB/2.15dB 2m/70cm \$14.75	В
CHL23J	2m/70cm 2,15dB/3.8dB 2m/70cm £17,35	В
CHLZSJ	zm//och 2(15db/3.8db zm//ocm£17.55	В
BASE ANTE	NNAS	
CA350DB	6m/10m 2.15dB/6.5dB	D
CA2x4WX	2m/70cm 6.5dB/9.0dB	C
CA2x4MAX	2m/70cm 8.5dB/11.9dB£102.12	C
FILTERS		
CF-30MR	HF Cut off 32MHz 1kW P.E.P	В
CF-50MR	6m Cut off 54MHz 1kW P.E.P £38.75	В
CF-30H	HF Cut off 32MHz 2kW P.E.P \$80.75	A
CF-30S	HF Cut off 32MHz 150W cw	A
CF-50S	6M Cut off 57MHz 150W cw £20.35	A
CF-BPF2	2m Bornd Poss 150W cw	A
METERS SW		
CM-420	2m/70cm 15-50W Mini 236.75	В
CD-120	1.8-200MHz 15/60/200W	В
CD-160H	1.6-60MHz 20/200/2000W	В
CD-270D	140-525MHz 15/60/200W	В
(III) \$3 \$1		
COAX SWIT		
CSW-20	2 way DC-1000MHz SO239 £26.50	A
CSW-20N	2 way DC-1500MHz N £45,95	В
ACCESSOR		10000
CEP-M2	Eurphone 3.5mm kack£1.28	A
CES-M2	Mini Clip on Speaker 3.5mm jack £5.62	A
СНМ-М4	Mini mic + PTT 2.5mm jock	A
		200
	POSTAGE ON ALL THE ABOVE ITEMS ARE CO.	DED
AS FOLLOW	S:	
A - £1.75	D = £10.00	

	250/	Acquisition was associate	
١	RS17	Mini trunk mount	A
ı	RS16	Mini Gutter mount £12.75	В
j	CK-3LX	Mint Cable Assy for R\$16/R\$17£16.25	В
ì	MINI MOBI	LE ANTENNAS	
ı	CHL21J	2m/70cm 0dB/2.15dB 2m/70cm £14.75	B
l	CHL23J	2m/70cm 2,15dB/3.8dB 2m/70cm £17.35	В
i	BASE ANTE	INNAS	
,	CA350DB	6m/10m 2.15dB/6.5dB	D
l	CA2x4WX	2m/70cm 6.5dB/9.0dB	C
l	CA2x4MA	K 2m/70cm 8.5dB/11.9dB£102.12	C
	FILTERS		
ı	CF-30MR	HF Cut off 32MHz 1kW P.E.P	В
i	CF-50MR	6m Cut off 54MHz 1kW P.E.P £38.75	В
l	CF-30H	HF Cut of 32MHz 2kW P.E.P \$80.75	A
ı	CF-30S	HF Cut off 32MHz 150W cw	A
i	CF-50S	6M Cut off 57MHz 150W cw £20.35	A
ı	CF-BPF2	2m Band Pass 150W cw	A
ļ	METERS SV	/R/FWR	
i	CM-420	2m/70cm 15-50W Mini	В
ı	CD-120	1.8-200MHz 15/60/200W	В
i	CD-160H	1.6-60MHz 20/200/2000W	В
ı	CD-270D	140-525MHz 15/60/200W	В
i	COAX SWI	TCHES	
i	CSW-20	2 way DC-1000MHz SO239 £26.50	A
i	CSW-20N	2 way DC-1500MHz N £45,95	B
	ACCESSOR		MIT LES
1	CEP-M2	Eurphone 3.5mm jack£1.28	A
ı	CES-M2	Mini Clip on Speaker 3.5mm jack £5.62	A
Į	СНМ-М4	Mini mic + PTT 2.5mm jock	A
i		POSTAGE ON ALL THE ABOVE ITEMS ARE COL	ED
į	AS FOLLOV	VS:	
ı	A - C1 75	D = C10 00	

СНМ-М4	Mini mic + PTT 2.5mm jock
PRICES FO	R POSTAGE ON ALL THE ABOVE ITEMS ARE CODED
AS FOLLO	ATS:
A - £1.75	D = £10.00

STRUMECH VERSATOWER

	STANDARD 1	3M20 SERIES	
	13M20P25	25FT POST MOUNT	£468.83
	13M20P40	40FT POST MOUNT	£660.35
	13M20P60	60FT POST MOUNT	£777.85
	13M20FB25	25FT FIXED BASE MOUNT	£324.30
ĺ	13M20FB40	40PT FIXED BASE MOUNT	£442.33
	13M20FB60	60FT FIXED BASE MOUNT	£609.83
	13M20BP25	25FT BASE PLATE MOUNT	£553.43
	13M20BP40	40FT BASE PLATE MOUNT	£767.28
	13M20BP60	60FT BASE PLATE MOUNT	£863.63
	13M20M25	25FT MOBILE TOWER	£2226,63
	13M20M40	40FT MOBILE TOWER	£2439.30
	13M20M60	60FT MOBILE TOWER	£2613.20
	HEAVY DUTY	16M20 SERIES	
	16M20P40	40FT POST MOUNT	£820.15
	16M20P60	60FT POST MOUNT	£930.60
	16M20P80	80PT POST MOUNT	£1457.00
	16M20FB40	40FT FIXED BASE MOUNT	£658.00
	16M20FB60	60FT FIXED BASE MOUNT	£780.20
	16M20FB80	80FT FIXED BASE MOUNT	£1245.50
	16M20BP40	40FT BASE PLATE MOUNT	\$869.50
	16M20BP60	60FT BASE PLATE MOUNT	£972.90
	749 40000000	0.0000 m h 000 mr 1 mm 1 7 0 10 mm	#1F10 00

16M20M40	40FT MOBILE TOWER	£2909,30
16M20M60	SOFT MOBILE TOWER	£3031.50
16M20M80	BOFT MOBILE TOWER	£3760.00
MIDITOWER	SERGES	
MIDITOWER P30	SERIES 30FT POST MOUNT	£500 .55
	Contract to the Contract of th	£500.55

All towers except mobiles are available from stock 13M20 and 16M20 series all supplied with auto brake with H2R head unit drilled to take GS-065 bearing. Holding down bolts for BP and FB towers are available at £29.38 per set extra.

1 EXTRA SECTION ADD £45.83

Alternative winches and head units are available at extra cost.

Delivery is by quotation dependent upon distance.





CA2x4KG 2m/70cm 6.0dB/8.4dB 2m70cm £40.75

- ■Free Finance on selected items, subject to status. Details available on request.
- Up to £1000 instant credit, a quotation in writing is available on request, subject to status.
- Yaesu Distributor Warranty, 12 months parts and labour.
- Carriage charged on all items as indicated or by quotation. ■ Prices and availability subject to change without prior notice
- Same day despatch wherever possible.


Waters & Stanton 0702 206835 BEST PRICES! FAST MAIL ORDER 07 204965

ALINCO

NEW DJ-1FE

- 2 Metre Handheld
- + Airband RX!

£239



The DJ-1FE is a new generation of handheld from ALINCO. Its ergonomic design wins instant appeal whilst its compact size (110 x 53 x 37mm) and tailored shape allows it to sit comfortably in the palm. "Solid yet diminutive", "comprehensive yet simple to use", are phrases that best describe it. And in specification the DJ-1FE is up at the front leaving its competitors gasping!

Features include; 40 memories, digit message display, triple power outputs, 5 Watts capability, vox facility, remote control facility, 6 way scan modes, Auto power off, battery save, illuminated keypad, 5 - 25kHz steps, Tone encoder option, etc.

If you want the full story of why ALINCO is now leading the field in handheld technology send for the colour brochure. Best Airband Receiver Ever! VT-125MkII 1169

It's a fact, the VT-125 mkII is the best and most sensitive airband receiver ever produced. That's not just our opinion, it is the opinion of the professionals who are buying this in quantities!

- 108-142MHz
- 30 Memories
- 25KHz steps
- Free ni-cads
- Free Mains charger
- Latest Mk-II version!
- Full accessories



Are A

PANASONIC

DATONG

Ham's Best Friend!

If you want the very best antenna for VHF or UHF then choose from the range that is stocked by most amateur radio dealers! Diamond give you more gain and quality £ for £. They are tough, sleek, pre-tuned, and have a spares back-up that is second to none. All "X" series models are fibre glass encapsulated and knock down into sections for easy transport. And if after purchasing, you are not convinced that they are great value for money with super low VSWR's, simply return the antenna to us within 14 days for a full refund. Now that's the kind of confidence that our competitors don't have. Nuff said!

CP22J	2m 2×%th 6/5dB gain	49.95
The follo	owing have patented "C" load pha	sing.
X-50	2m/70cm 4.5/7.2dB 1.7m	59.95
X-300	2m/70cm 6.5/9dB 3.1m	89.00
X-500	2m/70cm 8.3/11.7dB	119.00
X-700	2m/70cm 9.3/13dB	199.00
Others:		
D-707	Active base 1.5-1300MHz	99.00
D-505	Active mobile as above	69.00
CP5	80-10m Hf vertical complete!	189.00
SAE for	26 page Diamond Catalogue. Fab	ulous!



2m & 70cm 2W •130-174 & 400520MHz Rx • Key pad entry • Rotary tuning • 2 x Vol/Squ controls
•5/125/28kHz etc steps • DTMF
•Dual Watch • Scanning • Bell
alarm •40 memories • 12v DC-DC
•Auto dial •AC charger
•700mAh pack •169 x 57 x 32mm
•Rubber Duck • Plus many other
features. • Phone for details.

DR-590E 2M & 70CMS £499

2m & 70cms • 45 Watts • 10 or 5 Watts low power • Dual watch • Full Duplex • Automatic Repeater Memory • 38 Memories • Auto Band Change • Reverse Repeater • 6 channel steps 5-25kHz • Brightness control • Priority • Bell Function • Detachable front panel option • Built-in speaker • Fist mic and full mounting kit • 150 x 50 x 178mm.

TONNA VHF - UHF AERIALS

We are appointed UK distributors Available direct or from most good dealers

KENWOOD SPECIALIST DEALER



TS 850! £1325 + FREE PSU!

COMING SOON! New TS 450 & TS 690 Phone for information and delivery Full 12 month warranty Phone for latest DEALS!

TS-140S	Compact HF rig + FREE PSU!	£880
TS-450S	Classic HF rig + FREE PSU!	£1099
TS-690S	HF with 6 metres + FREE PSU!	£1299
TL-922	Hunky 2kW Linear in stock!	£1495
TS-790E	2m/70cms (Part Ex welcome!)	£1525
TH-77E	Dualband handy + Free High Gain Ant	£395
TR-751E	2m All Mode + FREE PSU!	£610

Retail and Mail Order: Retail Only:

22 Main Road, Hockley, Essex SS5 4QS. Tel: (0702) 206835/204965 12 North Street, Hornchurch, Essex. Tel: (04024) 44765

VISA & ACCESS MAIL ORDER. 24 Hour Answerphone. Open 6 Days a Week 9am-5.30pm. Rail: Liverpool St./Hockley or District Line/Hornchurch

ALL MAJOR BRANDS STOCKED

LARGEST IN SOUTH EAST

DIAMOND PAKRATT AOR



6 Royal Parade, Hangar Lane, Ealing, London W5A 1ET, England. Tel: 081-997 4476. Fax: 081-991 2565



TURN YOUR SURPLUS RIG INTO

PHONE 081 997





Why wait weeks to sell that well loved but surplus FT101 or whatever. If you have decided you must part -Make a quick clean break - CALL US.

Come and see London's Best selection of new and used ICOM, Yaesu, Kenwood, Standard, JRC, AOR and all leading makes.

Opening Hours:

Monday-Friday 8.30-6.00pm Saturday 9.00-3.00pm NEW Reserved car parking at rear of showroom. ALL EASY TERMS ARE BASED ON AN APR OF 34.4%

Listen to AOR

In the last decade AOR has gained a reputation for unique high performance wide band radio receivers world wide. With the arrival of its new subsiduary AOR (UK) Ltd. UK customers may enjoy a much closer link with the factory

AR2500 and AR2800 The NEW base - mobile scanning receivers featuring coverage from shortwave to microwaves. ALL mode operation AM, FM (narrow), FM (wide) and built-in BFO for USB, LSB and CW. Operation is from a nominal 13.8V DC supply (AC adaptor supplied). SSB is used by many services especially on shortwave (including Amateur band and



oceanic airband) to extend the operational coverage of their transceivers. It's inclusion on these receivers isn't just an added bonus but a positive asset. The BFO allows selection of either side-band and the fine shift control ensures the very best audio quality. The choice between the AR2500 and AR2800 is difficult. Although both models look similar on the outside (being housed in a strong plastic cabinet), their design concept is radically different inside the cabinet. The AR2500 was conceived in the USA where listeners desire massive memory capacity (*Elephant memory*) and fast *turbo speed* search and scan. There are 1984 memories (62 banks x 32 ch) and 16 search banks. Even an RS232 port is provided for computer connection. The AR2500 covers 500KHz to 1500MHz with no gaps. The AR2800's strong point is superior SSB/CW receive performance and versatility, Amateur band CW reception is of a crisp and clean tone. A conventional memory channel and search bank layout is employed in much the same way as the well proven AR1000. There are 1000 memories and 10 search banks. The AR2800 covers 500KHz to 600MHz and 800MHz to 1300MHz. R.R.P. AR2500 £419, AR2800 £395

AR2000 The NEW AR2000 must be the ultimate hand portable receiver. Frequency coverage of the AR2000 is now continuous 500KHz to 1300MHz (with no gaps). One major change is the replacement of the 154.825 MHz crystal with a highly-stable 12.8 MHz reference and multiplyer chain. The result is an improved frequency stability with a further reduction in unwanted products. Modes are AM, FM (narrow), FM (wide).

For detailed leaflets and price list please send a S.S.A.E. (17p). Prices shown include VAT, carriage extra.

Room 2, Adam Bede High Tech Centre. Derby Road, Wirksworth, Derbys. DE4 4BG. Tel: 0629 - 825926 Fax: 0629 - 825927 E&OE YOU WILL ALWAYS GET THE BEST DEAL AT

SPECIAL OFFERS AVAILABLE AT YOUR LOCAL RALLY: PHONE TO RESERVE

ALL MAJOR BRANDS ON OFFER **MANY MAJOR ITEMS AVAILABLE -**INTEREST FREE!

DUAL BAND 2M+70CMS HANDY'S



IC-W2 £395 NOW IN!



TH-77E KENWOOD £397 or £133 DEP

+ 9 x £29.33



C528STANDARD £379 with

Expanded receiver



IC-24ET £299 Inc. NICAD & **CHARGER**

HF TRANSCEIVERS WITH GENERAL COVERAGE

TS850S



£1473 Incl. Auto ATU & Power Supply

SUPER BARGAIN TS950SD

KENWOOO TOP OF RANGE PSU, ATU, DSP **ALL FILTERS** £2,995!! ICOM IC765 £ PHONE BARGAIN.

IC-735



£929 CASH PRICE

RECEIVERS AND SCANNERS

ICR-7100



All mode receive. 25-2000MHz £P.O.A. S.A.E. Details

IC-R72E ICOM



£663.or £221 DEP +9 x £49.11



SUPERSCANNER CASH PRICE £695

BONITO

NEW **AR2000** £257 Inc. NICAD

CHARGER

DAIWA

COMET ANTENNA

'The *effective* aerial'

NON RADIAL: Mobile antennas independent of vehicle ground plane CHL21J 144/432 Mhz, Unity/2.15dB, 100W Dnly 29cms long CHL23J 144/432 Mhz 2.15dB/3.8dB 100W Dnly 0.44 metres ..£14.80 ..£17.30 \$25.85 .£33.50 538.30

2x4 SERIES + TRIBAND mobiles and

base station antennas CA-2x4M 144/432 Mhz 4.5/7.2dB 150W 1.53 metres CA-2x4KG 144/432 Mhz 6.0/8.4dB 120W SSB 2.06 metres£40.83
 CPR5400 High quality Mobile Dual Bander 144/430 MHz
 \$30.55

 CPR5600 High quality Mobile Dual Bander 144/430 MHz
 \$41.15

 CX 702 Mobile Tribander 50/144/430 MHz 2.15/6.0/8.48B 120W 2.1M
 \$45.55

 CX 725 Base Tribander 50/144/430 MHz 2.15/6.2/8.48B 200W 2.43M
 \$71.50
 CX-801 Mobile Tribander 144/432/1296 MHz 3/6.8/9.6dB 100W 1.0M ... £36.40

2x4 SERIES & DUAL BANDERS featuring the

CA-2x4WX 144/432 MHz 6 5/9 0dB 200W 3 18 metres Glassfibre \$80.70 CA-2x4BX 144/432 MHz 3.0/6.0dB 120W 1.15M \$38.80 GPX2010 PRESTIGE Base Antenna for 2M (9.50B) 70cms (13.2dB) 7.9 Metres long 4 Section 200W The Highest Gain Dual Bander in the World! ________\$146.00

SR SERIES TO ORDER ONLY.

MONO BANDER MOBILE ANTENNAS \$15.50 03.022. MONOBAND BASE ANTENNAS

ABC21 5/8 wave Ground Plane 144 MHz 3.4dB 200W 1.4 metres ABC22A 2 x 5/8 wave 144 MHz 6.5dB 2.87 metres \$25 00 .236.80 ABC23 3 x 5/8 wave 144 MHz 7.8dB 200W 4.5 metres ... \$22.00 CA712EF 432 Mhz Twelve x Half wave! 9.5dB 3.10 metres\$56.20

HF & 50 MHZ -5 Vertical with Loaded Radials for 80/40/20/15/10 M 200W SSB 5.29 Metres. Features trifilier wound toroidal core. SPECIAL OFFER ... 2199.00

CHA-6 Vertical as above but with "six" metres
52HB4 4 EI.HB9CV Beam 10.4dB for 50 Mhz 400W SSB 3.2M
CBL30 HF 1.7 — 30 Mhz Balun 1:1 1kw \$229.00 .£19.40 CBL200 .5-60MHz Balun 1;1 2KW PEP . \$25.55 CRZ/DISCONE & HANDHELD ANTENNAS

CRZ12DB A Unique wide band Active antenna 500 Hz to 1500 Mhz 1.24 Metres 998 4ff CRZ07 Mobile Active Wide Band Antenna 0.5-1500 MHz 1.05 metres £68.00 CDS180 Discone antenna 25-1300 MHz + TX 6/2/70/23cm 4.105 metres £71.00 CDS150 Discone antenna 25-1300 MHz + TX 6/2/70/23cm 1.785 metres

CH72S Designed for dualband 144/432 MHz handhelds 0/3.2dB BNC . CH2S Flexi Half wave BNC (self resonant) £12.00 \$12.25 CA2BN BNC Telescopic Quarter wave antenna ROD2 BNC 5/8 wave base loaded Telescopic antenna CH720C BNC Dualband 2M/70cms Flexi-Black 2.15/3.8dB 50W 0.45M ... \$14.85

B-20 144/430 MHz Dual Band Mcbile Slimitine Black 2.15/5.0dB 50W 0.775M Long \$23.70

FULL LIST ON REQUEST

MOBILE DUAL BANDERS

NEW!

TM702 **KENWOOD**

> £455 or £152 DEP + 9 x £33.67

NEW C5608D STANDARD



£221 DEP + 9 x £49.22

BONITO FAX **DECODER**

DETAILS SAE

NEW with SSTV

AMATEUR RADIO ACCESSORIES

NEW: "R" SERIES



NS660P PEP meter

— a fair

HEAD OFFICE:

5 The Street, Hatfield Peveral Chelmsford, Essex CM3 2EJ Tel: 0245 381626/381673 Fax: 0245 381436

Hours: 9-5 (Closed Thursdays)

GLASGOW: Unit 17 Six Harmony Row Goven Glasgow Scotland G51 38A. Tel: 041 445 3060 Hours: 8.30-5.30 Mon-Fri

(closed Saturday)

WIGAN: Greensway Arcade Gerrard Street Ashton-in-Makerfield Wigan, Lancs Tel: 0942 713405 LEICESTER: OAVE FOSTER (Agent) Tel: 0533 608189

Latest calls 8.30pm please!

deal deal — the best deal

RSGB

YOUR OROER CAN BE TELEPHONED WITH CREDIT CARD DETAILS & DESPATCHED IMMEDIATELY!



£111.40 .. £46.50 NS660P 1.8-150 MHz 15/150/1500W PEP & Hold ... \$57.80 **DAIWA POWER SUPPLIES**

PS313II 1-15V Variable 30amp max Cross needle meter PS304 1-15V Variable 30amp max £126.25 PS120MII 3-15V Variable 9.2amp Protection circuit ... PS140II 13.8V 12amp Protection circuit ...

DAIWA ANTENNA TUNERS CNW319II 3 5-54 MHz 150W CW CNW419 1.8-30 MHz continuous 200W (100W 1.8-3.4) CNW518 8 Bands 3.5-30 MHz 1KW CW £291.25 CNW727 ATU 2M/70cm + SWR/PWR 200W CW (150W-70cm)

DAIWA LINEAR AMPLIFIERS LA2035R 2M + Pre-amp 1-5W in/30W out .

LA2065R 2M + Pre-amp 1-14W in/60W out \$72.80 LA2155H 2M + Pre-amp 1.5-25W in/150W out LA4090 70cm + Pre-amp 10W in/85W out 25W in/90W out £251.40

ALL DAIWA PRODUCTS AVAILABLE -FULL CATALOGUE ON REQUEST





A Talking Multitester. Press a button on the probe and the meter will call out it's reading in clear English. The reading is also shown on the units large, easy to read LCD display. Features autoranging, autopolarity, continuity sounder, diode-check and over-range indicators.

Measures to 1000 VDC, 750 VAC, 300mA AC/DC, 30 megohms resistance.

Requires 4 "AA" batteries.

B Digital Multimeter. Full autorange or manual range control, selectable by a switch. Easy to read LCD display, Ideal for use in the field, lab, shop, bench or home. Fold-out stand allows you to adjust position for better visibility or to hang unit. Features continuity check, autopolarity, diodecheck and low battery indicator. Measures to 1000 VDC, 750 VAC, 200 mA AC/DC, 20 megohms resistance. Requires 2 "AA" batteries.



ALL THE ACTION AS IT HAPPENS!

InterTAN U.K. Ltd., Tandy Centre, Leamore Lane, Walsall, West Midlands. WS2 7PS Tel: 0922 710000



MARTIN LYNCH G4HKS

THE AMATEUR RADIO EXCHANGE CENTRE

286 Northfield Avenue, Ealing, London W5 4UB. Tel: 081 566 1120 Fax: 081 566 1207

MARTIN'S MIDSUMMER MADNESS!!

stacks of bargains available now

DON'T FORGET I STILL HAVE THE LARGEST STOCKS OF USED EQUIPMENT IN THE COUNTRY AND I HAVE APPARENTLY BECOME THE LARGEST INDEPENDENT RETAILER OF YAESU -AND THAT'S OFFICIAL. WHAT REALLY COUNTS IS CUSTOMER SERVICE -MARTIN LYNCH HAS A TEAM DEDICATED TO SERVING YOU, THE RADIO AMATEUR OR ENTHUSIAST WITH KNOWLEDGE AND BACK-UP YOU WOULD BE HARD PUSHED TO FIND ANYWHERE IN THE U.K. WITH YOUR CONTINUED SUPPORT, WE WILL KEEP ON GROWING. THANKS TO ALL OF YOU WHO HAVE SUPPORTED THE 'TEAM' SO FAR.

BUYING OR

73 Martin G4HKS

SELLING... DIAL 081-566 1120

LONDON'S TONNA ANTENNA STOCKIST

DON'T FORGET TRICITY INSTANT FINANCE

Martin Lynch is a Licenced Credit Broker. Full written details available on request. Typical APR 36.8%.

PHONE 081 566 1120 VISA







For fast mail order Tel: 081 566 1120. Please add £10.50 for 48 hour delivery.

Shop opening hours: Tuesday-Saturday 10-6pm.

24 hour sales HOT LINE 0860 339 339 (after hours only). FAX order line open 24 hours



Total list price over £2000+, ONLY £1849.

You have seen the adverts for this transceiver for over six months. These are direct from the U.K. official YAESU Importer and I have got a limited number offered with two matching accessories FREE!

FT990 HF Transceiver with BUILT IN PSU AND AUTO TUNER

PLUS: DVS-2 Digital Voice Storage and MH1B8 Microphone worth over £170



Total list price almost £2000. Special offer only £1599!! Saving nearly £400. FT767GX series II with built in PSU and Auto Tuner PLUS: 2 Metre and 6 Metre modules fitted, & MH1B8 Microphone - FREE!

Yaesu's innovative all band, all mode transceiver has been around for a couple of years. Since it's introduction, Yaesu Engineers have continuously updated the specification to help keep it the "NUMBER ONE ALL ROUNDER." Continous Coverage Receive, all mode. AM/FM/USB/LSB/CW, built in Auto tuner. Mains PSU and options for 2m, 6m and 70cm - IN ONE NEAT PACKAGE. What are you waiting for?! My special deal, obviously ..



LIST OVER £1600. Special offer only £1299!! Saving £326!! So, did LYNCHY get stuck with a few from the last promotion on the FT736R back in MAY? Not likely!! Still the best selling QUAD BANDER to date. 25W MULTI-MODE output on 2m & 70cm, fitted satellite module for duplex operation, built in Mains PSU and expandable to 6m and 23cm, all in one box. FT736R with 2/70cm plus 6 metre card absolutely FREE.

After the recent appointment as the only authorised Kenwood Dealer in the EALING area, I can now offer this exciting H.F. Masterpiece from stock. Kenwood have a knack of "Getting it right" - this one is no exception.




BEAT THE IMMINENT PRICE INCREASE - ONLY £1325



TS450S £1099 TS690S £1299

Complete re-design and bang up to date, two new TWINS to the Kenwood stable The TS450S is the latest HF general coverage all mode with optional tuner -The TS690S is identical, but with the additional 6 Metre band fitted as standard. The demand will be high for these two, so get your name down quick!

DEPOSITS NOW BEING TAKEN



TM741E with free PG-4K (Worth over £30) ONLY £729.

Back to basics? The Kenwood engineers looked at the competition (and their own previous models), scrubbed out 70% of the controls and buttons and Hey Presto! A superbly engineered, no-nonsense front panel layout that even a newcomer to mobile operation will find easy. But do not underestimate the power within its tiny dimensions - 50W/35W on 2M/70cm, optional 6m, 10m &23cm cards available as a plug-in, remote head, TRIPLE SIMULTANEOUS WATCH, full AM receive on AIRBAND. Extended receive including Cellular, (who needs to watch Satellite Movies on Saturday Night?) - This really is a milestone in engineering!

Keylines

I'm looking forward to working my first UK Novice amateur radio station. I can still remember the thrill I got when my licence arrived. Unfortunately for me though, it arrived when I was suffering from a very bad dose of 'flu' and I couldn't get on the air for a few, very frustrating days.

In the early 70s, and I've still got the log-book recording the QSO, I had another thrill when I managed to work QRP 'over the pond' to the USA. It was quite an achievement for me, because my rig was one of the early Heathkit HW7s running at less than I W on 21MHz.

Hearing a station with slow, but impeccable Morse, I answered the CQ call. I ended up having an enjoyable QSO with a 12 year-old girl! My ego was somewhat deflated, when I learned that she was only running 3W into a home-brew rig using a tree-mounted antenna!

Novice Prize

To show our support for the newly-licensed Novice stations, PW is offering a year's subscription to the first five operators to send in photographs of themselves in action. The photograph must show the operator and their allocated callsign. We'd also be interested to know who the other station was and how the QSO went.

We're also very interested to hear about school radio club activities. Our 'Club News' feature in 'Newsdesk '91' is proving very popular, but how about letting us know what your school is getting up to on the air? I'm very much involved in assisting with radio clubs at my daughters' school, so I would be interested to hear your stories and achievements.

Testing Time

The advent of the Novice Licence has not been without its difficulties. I've no doubt that much 'midnight oil' has been burnt to get the system underway.

There's also no doubt that there are still not enough Novice trainers and other essential volunteers. However, there's one problem that's been highlighted by the recent Novice examination (the first), and that's the lack of examination centres.

Both the RSGB and the City & Guilds have expressed their concern at the small number of examination centres offering the Novice Examination. But, despite the fact that I share their concern, I know that this is not a new problem!

In my opinion, the situation has existed since financial pressures were placed on regional colleges and other educational establishments by local and central government. As a result, 'minority' interest subject teaching and examination facilities have suffered. Unfortunately for us, amateur radio falls into the minority interest category.

I've already mentioned my concern, regarding the diminishing RAE course and exam facilities, in a comment below Dave Mason G3ZPR's letter in the July PW's 'Receiving You'. Dave's concern related directly to the RAE, but the problem is, I'm sure, going to apply to the Novice

Examination. We must all act now, if we're to overcome this problem.

Although it's only midway through June as I write, we're already receiving advance news of RAE classes. Please keep sending this information to PW. Don't forget, if YOU are running a class, with or without examination facilities at the completion of the course, please DO tell us.

All news on RAE classes will appear in 'Newsdesk '91', and we hope to have an up-todate list available. Don't forget, even if you are not involved, but still have information on a class that's not receiving the necessary publicity, we'd like you to write and tell us NOW. Unless potential radio amateurs have full support from established radio enthusiasts, studying and preparing for the RAE could seem easy, when compared to the difficulty in finding an. examination centre!

Back To Earth

It's nice to know that Helen Sharman and her colleagues from the JUNO mission are safely back on earth. Although I'm not directly involved in amateur radio 'in orbit' so to speak, I found the whole episode fascinating.

Although I wasn't able to play a part in the mission, I'm fairly certain that the MIR station was visible to the naked eye here in Dorset, when it passed over the UK on the Tuesday afternoon. In the past I have been able to see relatively low earth-orbiting spacecraft during daylight hours, but this time I'm not

Did anyone else get a visual sighting? It would be interesting to hear if anyone else caught a glimpse of the craft. My possible sighting of the 'shack in the sky' made me feel that little bit closer to a magnificent educational effort. The JUNO mission has undoubtedly shown people both young and older, that science and technology are exciting and can make a wonderful hobby and a possible career.

73 DE Rob Mannion G3XFD

Receiving You...

Dear Sir

Please forgive my bad writing. For me, letter writing is something that nobody should have to suffer, but this is one letter I am determined to write!

I have to write the letter, for how can I otherwise thank *PW* for organising the Dayton HamVention tour. I can only describe the trip as the most enjoyable, and the greatest experience of amateur radio that I am ever likely to have.

The trip to Dayton itself was great (being the first time I have ever flown in an aircraft), but to arrive at the show and see so many people all sharing the same hobby is something that will stay with me for many years to come.

Unfortunately it will not be possible for me to go again in '92, but if you continue to organise the trips, I WILL BE THERE IN '93.

So to Rob G3XFD, to Roger G4TNT and the rest

of the gang, thank you all for making my trip, the holiday of a lifetime. I'll be thinking of you next year, but watch out in '93, I'll be first through the gate! I'm also grateful that *PW* even manages to get to us down here in Cornwall, so please keep up the good work!

Brian Lucock GOLCJ Newquay, Cornwall

Editor's reply: We're glad you came Brian, and perhaps you'll be tempted by the Dayton '92 trip details in this issue. It was delightful to have two 'tastes of Cornwall' on the Dayton '91 trip. The second 'taste', much to everyone's surprise, was when the (American) airline served up scones and Cornish clotted cream, half-way over the Atlantic. Brian approved because the cream came from his home town!

Dear Sir

I have noticed the enthusiasm for the younger lads interested in valves.

I have boxes of exequipment valves, i.e. 6L6M, 6J7, 6K7, 6Q7, 6V6, 6K8, etc., and even a 25L6. These valves are mostly G and GT, with many 7, 8, or 9 pin types.

In fact, there must be at least 500 of all types. I even have some of my father's old valves such as types FC2, FC4, FC13C, MHD4, HL13DD and more.

The Octal-based valve line up for standard receivers may be had from me, for the lads at only the cost of the postage from me. I have no doubt that many more people are interested in valved equipment, including

Rob Robins G8BSK St. Denys Southampton

Receiving You...

Send your letters to the Editorial Offices in Poole, the address is on our contents page. Writer of the Star Letter each month will receive a voucher worth £10 to spend on items from our PCB or Book Services, or on *PW* back numbers, binders, reprints or computer program cassettes. And there's a £5 voucher for every other letter published.

Letters must be original, and not duplicated to any other magazines. We reserve the right to edit or shorten any letter. Brief letters may be filed via our Prestel Mailbox number 202671191. The views expressed in letters are not necessarily those of *Practical Wireless*.

.

Dear Sir

I'm one of your regular readers, and a long standing admirer of PW from my small country - Bulgaria.

I would like to say many, many thanks to all who make PW so interesting, and so useful a radio amateur's magazine. I read many other magazines including: Radio Rivista, CQ, DL, Radio Communication, DUBUS and so on, but in my opinion PW is the best magazine. I read it with great pleasure.

The best, interesting and most useful reading for me is Amateur Satellites 'Satellite Scene', written by Pat Gowen. My most heartfelt appreciation goes to Pat, who spares no effort, and time to select and write the information for his articles. I'm also grateful for his highly readable style, and simple language form. Every month 'Satellite Scene' is very enjoyable.

Thanks must also go to all the authors who provide the wonderful constructional projects. Such articles are particularly important to Bulgarian radio amateurs.

To my great regret, I must say that prestige of Bulgarian radio amateurs is not good in the world of amateur radio. At least, it is not so good as I want it to be.

I am not going to deny that this evaluation is undeserved, but you must be told the reasons. In Bulgaria we do not have shops for amateur equipment or electronic components. It's impossible to buy materials for antennas, except for wire antennas.

There is no paper for OSL cards, and it's impossible to buy amateur radio books. The economic situation makes it difficult for our fascinating hobby. I'm sure that I can say that many good, intending radio amateurs give up due to difficulties.

There are few commercial transceivers in our country. Most amateurs here work with home-constructed equipment. Remarkable stations exist, despite this. For example LZ2US, Marko, has a good EME, with everything from antennas to receivers being home-built. Because of his excellent work, Marko has won many awards.

Because in Bulgaria we haven't the right to buy free currency, commercial equipment may be obtained only from the 'black' market, where it costs much more. A commercial transceiver, such as the FT-747, can cost 21 000 Levs, while a monthly salary in Bulgaria is approximately 250 Levs.

Many Bulgarians lose interest in the hobby because of the problems. In spite of this, I am optimistic and think that in future, conditions will change. Bulgarian radio amateurs will regain their international prestige. They won't be ashamed of their country, and they will be proud of their beautiful climate and new, friendly conditions for radio amateurs.

Christo Mintchev

Stara Zagora

Bulgaria

Editor's comment: The PW team were delighted to receive your letter Christo. I had the great pleasure of meeting some of your countrymen at the Friedrichshafen show in Germany in 1990. We are all very pleased to hear you find the magazine so interesting. Perhaps you could send us an article, with lots of photographs, so we can learn more about amateur radio in Bulgaria. We look forward to hearing more from you and your friends.

Dear Sir

Reference 'Keylines' in the June issue of PW.

My inner feelings, since becoming a 'B' Licensee, have been totally expressed by G3XFD, and I doubt anybody could have done it better.

Paragraph three on page 16, makes no bones about it. I would only change **ONE WORD** in 'Keylines'. Instead of saying, at the end of column three in the paragraph "Surely, if" it might better start: "Surely, since....."!

Are we not already on the hook? We are! I agree heartily with what you say immediately. It should also apply to all new radio amateurs.

I suggest that new A class licensees must

not use h.f. in their first year, even though they have their Morse ticket. In year one they must use a 'B' callsign **SUFFIX**, and on 30MHz+ only.

The suffix can be dropped after a year when they have experienced 'B' frequencies. A new GOZZZ/7 on v.h.f. for a year, would drop the suffix and graduate painlessly to GOZZZ, being backed up by his first renewal document.

The Radiocommunications Agency should give this suggestion a green flag. By the way, as a schoolboy in 1932, I enjoyed the *PW* number one issue!

S. R. Bourne G1IAI Newport Isle of Wight

Dear Sir

Like you, ('Keylines' June PW) I have on occasions sensed a condescending attitude to class B licensees. I find this rather odd, when I think of the historical background to the licence.

In the old days, most amateurs built their own equipment for transmitting. They learned Morse because c.w. was the easiest way to get on the air and work some DX. Self-trained Morse operators would also prove to be a valuable asset in wartime. At the same time, operation on 'phone required big amplifiers, massive modulation transformers and a deep pocket!

The class B licence was introduced much later for the benefit of the technical wizards who wanted to experiment with v.h.f. and TV. By this time, the authorities were presumably looking more for potential TV and radar technicians. For both parties, the Morse code was irrelevant and there were no implications of second class citizenship.

Nowadays, most amateurs operate with factory made equipment. This will often have synthesised oscillators and digital frequency readout, and be able to generate any mode required. Class destructions between Class A, B (and CB for that matter) shouldn't persist. If knowledge of Morse code is not needed on 27MHz, it cannot be essential on 28MHz.

We can live with a little misplaced snobbery. But, the narrow-minded attitude which it infers, has affected current developments, particularly project YEAR and the introductory stages of the Novice licence.

Phil Mayer G0KKL Poole Dorset

Competition Corner

PLEASE NOTE THAT FROM NOW ON WE WILL ACCEPT PHOTOCOPIES FOR COMPETITION ENTRIES. (PHOTOCOPIES MUST BE ACCOMPANIED BY THE 'FLASH' ABOVE).





PRIZES...PRIZES...PRIZES

First prize winner can choose either a one year PW subscription

£20 in vouchers for the book service.

The two runners-up can choose from either a six month PW subscription or £10 in book vouchers.

Circle the 12 differences, fill in the form below and send your entry to PW Publishing Ltd., August 1991 Spot The Difference Competition, Enefco House, The Quay, Poole, Dorset BH15 1PP.

Closing Date 23 August 1991.

The Editor's decision on the winner is final, no correspondence will be entered into.

Name
Address
p.,,,,,,,,,,,,,,,,,,,,,,,,,,,,,,,,,,,,
4
Postcode
Subscription
Vouchers (please specify)

We will always try to help readers having difficulties with a Practical Wireless project, but please note the following simple rules:

1: We cannot give advice on modifications to our designs, nor on commercial radio, TV or electronic equipment.

2: We cannot deal with technical queries over the telephone.

3: All letters asking for advice must be accompanied by a stamped, self-addressed envelope (or envelope plus IRCs for overseas readers).

4: Make sure you describe the query adequately.

5: Only one query per letter please.

Back Numbers & Binders

Limited stocks of many issues of PW for the past years are available at £1.65 each including post and packing.

Binders, each holding one volume of PW, are available price £4.50 each (£1 P&P for one, £2 for two or

Send all orders to the Post Sales Department.

Subscriptions

Subscriptions are available both for the UK and overseas. Please see current issues for the latest prices

Constructional Projects

Each constructional project is given a rating to guide readers as to its complexity.

Beginner: A project that can be tackled by a beginner who is able to identify components and handle a soldering iron fairly compe-

Intermediate: A fair degree of experience in building electronic or radio projects is assumed, but only basic test equipment is needed to complete any tests and adjustments.

Advanced: A project likely to appeal to an experienced constructor and often requiring access to workshop facilities and test equipment for construction, testing and alignment. Definitely not recommended for a beginner to tackle on their own.

Components for our projects are usually available from advertisers. For more difficult items a source will be suggested in the article. Kits for many of our recent projects are available from CPL Electronics who advertise in the magazine.

The printed circuit boards are available, mail order, from the Post Sales Department.

Mail Order

All PW services are available Mail Order, either by post or using the 24hr Mail Order Hotline (0202) 665524. Payment should be by cheque (overseas orders must be drawn on a London Clearing Bank), Access, Mastercard or Visa please.

Wireless Line

This is an information service for the radio enthusiast, updated each Friday. Calls cost 45p per minute peak time and 34p per minute offpeak. The number to ring is: (0898) 654632

New Catalogue

West Midlands hased T.A.R. Communications now have details of their extended range of antenna and associated hardware products, published in a new 1991 Summer Catalogue edition.

This company's range of products concentrates on antennas, hardware and literally everything associated with rigging techniques. The free catalogue, complete with discount vouchers, clearly illustrates their particularly extensive range of hardware, rotators and antennas

For further details of T.A.R. Communications's business, marine, p.m.r., airband and custom-built antennas services, contact (0384) 390944.

COMPETITION WINNERS December 1990: Wordsearch Competition Winner: Mrs L. Jasper from Bognor Regis, Sussex Runners-up: Mr C. Howson from Norwich, Norfolk. Mr L. Ellison January 1991: Crossword Competition Winner: Mr P. Polson from Fife, Scotland Runners-up: Mrs M. Sables from Deepcar, Sheffield. Mr H. Wagg from

Help!

Could anyone help Ken Hatton, in locating a static voltmeter?

Ken G4IZW, represents 'The Not Forgotten' society, an organisation helping disabled ex-servicemen, and for over 23 years he has been engaged in the design and provision of various electro-mechanical aids for the handicanned.

If anyone could help, please contact Ken at: Hamilton House **Boat Road** Rellingham Northumberland NE48 2AP.

Special Event Station GB4RAF

The RAF station at Valley in North Wales, is commemorating 70 years of No. 4 Flying Training School on Saturday 17 August, It's also RAF Valley's Open Day and Air Show. Assistance is being provided by Dragon ARC and RAF ARS. More details from:

Dave Keeley GW00Gf on (0407) 810996.

BARTG

Membership of the British Amateur Radio Teledata Group for 1991 is £10 for the year. You can join by sending your £10, name and address to:

Miss Ann Reynolds G6ZTF 169 Bell Green Road Coventry CV6 7GW.

BARTG News is now put onto packet using the callsign of GB2ATG and sent to GBR. Some transmissions on 14MHz RTTY continue. this depends on the willingness of the local newsreaders to continue transmissions. The 3.5 and 14 MHz transmissions still continue using RTTY.

Software Sales are now handled by: John Barber G4SKA 32 Wellbrook Street Tiverton Devon EX16 5JW.

Publication Sales are now handled by: Ted Batts G8LWY 27 Cranmer Court Richmond Road Kingston-on-Thames Surrey KT2 5PY.

Secretary and Publicity Officer is: Ian Brothwell G4EAN 56 Arnot Hill Road Arnold Nottingham NG5 6LQ.

The BBC is to close its oldest transmitting station - The high frequency short wave operation at Daventry, Northamptonshire.

World Service programmes, currently beamed abroad from Daventry, will be transferred next year to the BBC transmitters at Woofferton in Shropshire. The transfer will begin in April 1992, and it's expected to be completed by the end of the year.

The transfer has been made possible by a reduction in the Voice of America's use of Woofferton, Under a reciprocal agreement dating back to 1943, Woofferton has been operated by the BBC for the transmission of VOA programmes as well as its own.

Between 30 and 40 jobs will be lost as a result of the closure, and the BBC will be seeking to resettle staff involved at other locations as vacancies arise.

Daventry was opened in 1925 as a long wave transmitter. Regional transmitter services were added in 1927 and the forerunner to today's World Service was inaugurated from Daventry in 1932. Until 1978, Daventry was also the home of the medium wave transmitter for the BBC's Radio 3 service.

The BBC will continue to have a presence at Daventry after the transmitters go off the air. The site will be used as a maintenance base servicing the BBC's domestic Radio and Television transmitting stations in the area.

BBC To Close Daventry Shortwave

Air Training Corps 50th Anniversary

from Onchan, Isle of Man.

February 1991: Spot The Difference Competition Winner: Mrs H. Studdart from Deeside, Clwyd

Winner: Mr C. Morse, from North Walsham, Norfolk Runner-up: Liz Emery from Kencot, Glos.

CORRECT ANSWER: RF counter measures aircraft.

February 1991: What on Earth Competition

March 1991: Wordsearch Competition

May 1991: Smartuner Competition

Olching, Fed Rep. of Germany.

May 1991: CB Loop Competition

Cork Fire

Runners-up: Mr C. Sansom from Horsington, Somerset. Mr I. Maywood from Avoch. Rosshire.

Winner: Mr Prasad from Hyderabad, India Runners-up: Mr C. Clark from Dingwall, Rosshire. Mr P. Murphy from

April 1991: Spot The Difference Competition
Winner: Mrs M. Murray from Edinburgh, Scotland
Runners-up: Miss P. West from Paignton, South Devon. Mr E. Gauci from

Winner: Mr D. Walpole from Norwich, Norfolk Runners-up: J. Morris from Alford, Aberdeenshire. P. Jordan from Read-

ing, Berkshire. E. Trowell from Sheerness, Kent. K. Hemmrich from

Winner: Jack Pellam from Wittering, Cambridgeshire. Name suggested: CAP 27 Commander.

Runners-up: D. W Friend from Horley, Surrey. Wayne Haverson from Emsworth, Hants. R. S. Bibb from Kettering, Northants.

The above special event station 'GB50ATC' will be on the air from the 20th to 23rd November 1991 from 1365 Squadron in Aylesbury, Buckinghamshire.

Operating on the 3.5, 7, 14 and 144MHz bands using f.m., s.s.b. and c.w., depending on time, radio conditions and the operators available.

Primary frequencies are 3.710, 7.045 and 14.290MHz. For long distance communications they'll be on air 1200hrs GMT daily on 14.290MHz.

There will be special QSL cards sent to all stations worked and for s.w.l.s and you can QSL via the Bureau or direct to G4PSH.

For further information, contact:

Terry Owen 4 Stonehaven Road Aylesbury Buckinghamshire HP19 3JQ. Tel: (0296) 85760.

Radio Amateurs' Course

A RAE course is to be held at Rhondda College. The full session length is to be from September to May. Classes are to be held each week for two and a half hours per evening, on possibly, but not definitely Monday evenings. Students male or female, young or not-so-young, all welcome. Further information from the course tutor John Howells GW4BUZ on (0443) 432187 or 432542.

Beginners' Guide

 $Siskin\,Electronics, probably\,better known for their support\,of$ packet radio, have a 71-page beginners' guide to IBM PC computing. Many of you will have ventured into the world of computing via this route, and may be finding that the manuals supplied are a little too vague or difficult.

Follow the easy-to-read chapters in the book by Don Bradbury and learn to 'drive' the beast a little better. Normally priced at £3.95, but mention that you are a PW reader and it's yours for

A Guide To Personal Computing by Don Bradbury, available for £3.95 (£2.95 P W) from:

Siskin Electronics Ltd. 2 South Street Hythe, Southampton SO4 6EB. Tel: (0703) 207587/207155.

Try-Before-Buy Software

Venus Electronics are continually updating their shareware catalogue. This 12-page short form catalogue has sections covering business to games, word-processing to flight training. These shareware disks are a wonderful way of building up programs that suit you. It really is trybefore-buy!

For a catalogue contact: Venus Electronics 26 Pevensey Way Frimley Camberley GU16 5YJ. Tel: (0252) 837860.

Blue Rose Electronics

Surface mount technology is becoming more popular with radio construction enthusiasts. Blue Rose Electronics, based in Warrington, have published their latest catalogue which is packed with all the necessary details on surface mounting devices, related materials, prices and applications

In reality, this A4-sized booklet which costs £1.50, should be regarded as a comprehensive combined designer's handbook and catalogue, dealing with the steadily growing application of the surface mount device. For further details contact Blue Rose Electronics on (0925) 727848.

Morse Class

A new Morse code course will commence in September 1991 at Oldswinford Hospital School, Heath Lane, Stourbridge.

Primarily aimed at the 12w.p.m. Amateur Radio Morse Test, the course will run until Easter 1992, and will include hints on operating procedures and a weekly onair net.

For enrolment details, please contact the tutor, Phil Harris G4SPZ on (0299) 403025.

Shropshire Morse Course

Wellington College of Arts & Technology will, for the first time, be running a Morse course, Enrolment dates are Monday 9th and Tuesday 10th September 1991. The course will run for 10 weeks on a Thursday evening 7 to 9pm. The cost will be £22 and the course objective will be 12 words per minute. For more details. contact the course tutor John Christopher GOISI at: Wellington College of Arts & Technology Heybridge Road Wellington Telford Shropshire.



Radio Scouting

The National HQ of the Boy Scouts of America K2BSA, will soon have their own station at Camp Wilson in Dallas County. The site is being sponsored by numerous groups including K2BSA, ARA, AMSAT International, Southwest Dallas ARC, Texas Utilities ARC and the Dallas remote imaging group

Operations are planned to include h.f., v.h.f., u.h.f., packet, satellite, Amtor and ATV.

The station will be the main control station for an amateur radio network of 29 Scout stations worldwide:

Radio Amateurs' Course

North Trafford College are offering another Radio Amateur's Course this year. It starts in September, with the Course Tutor being J. T. Beaumont G3NGD. Theory will be covered on Monday evenings or Wednesday mornings, Morse code on Tuesday evenings or Wednesday afternoons, amateur television on Wednesday mornings and advanced Morse code on a Monday evening. The full day course (Wednesday) should appeal to retired or unemployed people, as a successful student could apply for an 'A' licence at the end of the first year. Enrolment dates are September 2nd, 3rd and 4th. North Trafford College **Talbot Road Centre** Stretford Manchester M32 0XH.

Amateur Radio Class

Tel: 061-872 3731.

The popular Cambridge class will run on Tuesday evenings, 7 to 9pm, from September 24, until the examination in May 1992. It is being held at Chesterton Community College, Gilbert Road, Cambridge. The enrolment evenings are Tuesday 10th and Wednesday 11th September, 7 to 9pm. The fee for the whole course is £73, and early application is advised. The course tutor is Martin Mann G4FFO, telephone (0223)

Scottish Tourist Board RA Expedition Group

On July 20/21 - GB60NTS will be on the air for the National Trust for Scotland Diamond Jubilee Celebration Weekend. The event will be held in Pollok House, Pollok Park, Glasgow. This is where NTS was born and where six. men discussed forming the organisation 60 years ago.

The Trust was founded as a Charity in 1931 by a Private Act of Parliament. It was founded to promote the permanent preservation, for the benefit of the Nation, of lands and buildings in Scotland of national interest or national beauty. There's a special QSL card for every contact.

John (Paddy) McGill **GM3MTH** Tel: (0236) 40495.

Radio Amateurs' Exam

Havering College of Further. & Higher Education, will run a Radio Amateur Examination preparation class starting on Monday September 9, and a Morse Examination class starting Thursday 12 September. For more information write to Stuart Woosnam GONKP or Chris Potarzycki GONJR at: Havering College of F & HE Quarles Campus Tring Gardens Harold Hill Romford Essex RM3 9ES. ortelephone (0402) 381460 Ext. 7131.

Club News

Derby & District ARS meet Wednesdays, 7.30pm at 119 Green Lane, Derby. July 17 is a Barbeque - Drum Hill, Little Eaton, the 24th is 'PMR Peripherals' talk by Mobicom Ltd., the 31st is 'Satellites and High Definition Television' by Chris Muriel G3ZOM and August 7 is a Junk Sale. Details from Richard Buckby G3VGW on (0773) 852475.

Salisbury Radio & Electronics Society meet at Grovesnor House, Churchfields Road, Salisbury, 7.30pm. On July 23 a Video will be shown all about 'Aerials and their Design' from a lecture given by Louis Varney G5RV. For more information, contact David Kennedy, 'Celeborn', 11 Silverwood Drive, Laverstock, Salisbury SP1 1SH. Tel: (0722) 330971

Wakefield & District RS meet Tuesdays, 8pm in the First Floor Rooms, Ossett Community Centre, Prospect Road, Ossett. July 16 is a Car Treasure Hunt - GOFLX, the 23rd is Morse Operating - GOBQB, the 30th is On the Air (CW) and August 6 is a Visit to Rally Site (Rodillian School). Details from John-LLoyd Bailes GOMVA, 239 Towngate, Ossett, West Yorkshire WF2 0QE. Tel: (0924) 220048.

Bromsgrove ARS meet at Lickey End Social Club, Alcester Road, Burcot, Bromsgrove. July 23 is a 145MHz Direction Finding Contest (G2FTY). Mr D. Edwards G4ZWR, 2 Mason Close, Headless Cross,

Redditch, Worcs B97 5DF. Tel: (0527) 546075.

Norfolk ARC meet Wednesdays, 7.30pm at 'The Norfolk Dumpling', The Livestock Market, Harford, Norwich. July 17 is an Informal & Committee meeting, the 24th is 'Keeping the Trains Running' by Mike Rowe of British Rail, the 31st is a Quiz - with a difference, August 4 is a Club outing to Woburn Rally and the 7th is HF SSB NFD/Town & Country Show briefing. Details from Jack Simpson G3NJQ on (0603) 747992.

Fylde ARS meet 2nd & 4th Thursdays, 7.45pm at South Shore Tennis Club, Midgeland Road, Blackpool. July 25/August 8 are Informals. Eric

Fielding G4IHF on (0253) 726685.

Braintree & District ARS meet 1st & 3rd Mondays at the Community Centre, Victoria Street, July 15 is Tools & Techniques' by David G3PEN and August 5 is 'Travel Talk' by David G0KQV. M. Andrews, 22 Arnhem Grove, Braintree, Essex CM7 5UQ. Tel: (0376) 27431.

Loughton & District ARS meet in Room 14 of Loughton Hall at 7.45pm. July 12 is 'Computers in Banking' by Mike G4KCK. More details from Mike Pilsbury G4KCK on 081-504 4581.

Couldsdon ATS meet 2nd Mondays, 7,45pm at St. Swithun's Church Hall, Grovelands Road, Purley, Surrey. July 8 is a 144MHz Fox Hunt, assemble at Grovelands Road, Andy Briers GOKZT on 081-668 7004.

Sutton & Cheam RS meet 3rd Thursdays, 7.30pm at Downs Lawn Tennis Club, Holland Avenue, Cheam, Surrey, with natter nights on 1st Mondays, in the Downs Bar. July 18 is an extraordinary general meeting plus Video evening, August 1 is a Committee meeting at G3CDK, the 4th

pius vioco evening, August 1 is a Committee meeting at USCUK, the 4th is the Woburn Rally and the 5th is a natter night. Further details from John Puttock GoBWV, 53 Alexandra Avenue, Sutton SM1 2PA.

Three Counties ARC meet every other Wednesday, 8pm at the Railway Hotel, Liphook, July 17 is Telecommunications in the North Sea' and the 31st is a Computer night. More info from Kevin G8GOS on

(0420) 83091.

Aylesbury Vale RS meet 1st & 3rd Wednesdays, 8pm at the old Village Hall in Hardwick, except during June, July and August, when there is only one meeting on the 1st Wednesday of the month. August 7 is a talk by Dave Thorn G8EOW on 'Getting Properly Connected'. Details from Martyn Baker GOGMB on (0908) 560026.

Maidenhead & District ARC meet at The Red Cross Hall, The Crescent, Maidenhead, 7.30pm. July 16 is 'Planning Permission for Aerials' by Peter G3WYK, the 21st is the McMichael rally and August 1 is a 144MHz Fox Hunt. For further information, contact Neil G8XYN on (0628)

Grafton RS meet Fridays, 8pm at Holy Trinity Church Hall, Stapleton Hall Road, London N4. July 19 is 'WWII Radio Interception'. Further info from Rodney Harrigan GOJUZ on 081-368 8154.

Prudential ARS is open to employees of the Prudential companies and you can get details from Dennis Egan GW4XKE, 4 Hazel Grove Longmeadow, Dinas Powis, South Glamorgan CF6 4TE. Tel: (0222)

Mansfield ARS have a Junk Sale on August 1. They meet at the Polish Catholic Club, off Windmill Lane, Woodhouse Road, Mansfield, 7.45pm, Mary G0NZA on (0623) 755288.

Bradford ARS meet 2nd & 4th Thursdays, 8pm at the Polish Ex-Service club, Shearbridge Road, Bradford, West Yorkshire. August 8 is a discussion evening on 'The Novice Licence'. For more details, contact Charles Bolt GOACX, 55 Leyside Drive, Allerton, Bradford, West York-shire BD15 7BY. Tel: (0274) 494694.

Gloucester ARS meet at St. John's Ambulance HQ, Heathville Road, Gloucester, 7.30pm. August 7 is 'Something Different'. Details from Mrs

J. Beckingham on (0425) 28533 Ext. 2741. Wimbledon & District ARS meet 2nd & last Fridays in St. Andrews Church Hall, Herbert Road, Wimbledon SW19. July 12 is 'Weather Satellite Update' by Dave Young GBVXB, the 26th is camp briefing and

August 3-11 is annual camp, Barwell Estate, Chessington, Surrey. Chris Frost GOKEB, 61 Selbourne Avenue, Tolworth, Surrey KT6 7NR. Tel: 081-

Echelford ARS meet in the Community Hall, St. Martin's Court, Kingston Crescent, Ashford, Middlesex, 7.30pm. July 25 is Chairman's evening. More details from P. Townshend G6PMT on (0344) 843472.

Ipswich RC have a new secretary, Mrs S. M. Elden G8HYE, 124 Larchcroft Road, Inswich IP1 6PQ.

Nottingham ARC meet Thursdays, 7.30pm at the Sherwood Community Centre, Mansfield Road, Nottingham. On July 18 they have a 144MHz Fox Hunt & Activity on the Air, the 25th is a demonstration of 'Mast and Aerial Erection' by Martin G6ABU and August 1 is a talk on 'AMTOR' by Alan G3XOF. They are also running a special event station at Gedling Comprehensive School on July 13. Further details from Rex Beastall on (0602) 733740.

Feature

Come Fly With Us

Last month we brought you the Dayton Show report. This time, Roger Hall G4TNT shares some of the highlights and adventures of the first readers' trip to Dayton. Then he lets you in on our plans for the 1992 trip.

I had dreamed about going to the Dayton HamVention for many years. In 1990, expansion plans at PW Publishing meant that at last, I had my chance.

The trip was marvellous. I met so many people who were interested in PW and Short Wave Magazine, that we decided to have a booth there in 1991. I also thought it would be an excellent idea to share the experience with our readers, and so the Dayton Readers' Trip was born.

Good Idea

It seemed like a good idea at the time, but snags appeared as soon as work started on the project. I was about to discover that there were to be one or two problems on the way.

The Gulf War, and airlines not wanting to give me firm prices, caused a few headaches. More aspirins were needed, when I realised that the RSGB show at the NEC clashed with Dayton. I began to wonder if we would ever get there!

Dayton Departure

I needn't have worried. It was alright on the night! The airline tickets were issued, the rooms organised, and the booth was booked. Suddenly, it was time to go.

I went out a couple of days before the main party to help get the booth ready. Another job was to smooth the way at the Hotel, and arrange buses, etc.

By Thursday evening the booth had been set up, the three day tickets to the show collected and the Hotel was ready for us. I had also managed to get into Cincinnati to find out about coaches for next year. Flying this route will save us having to change planes during the Dayton 1992 trip.

Dayton Arrival

When I arrived at Dayton airport that evening, I found Rob Mannion G3XFD, and about 30 readers standing outside. It had been a long flight, although some of the party had taken just as long to reach Gatwick from their homes. They'd come from as far away as Comwall and Newcastle!

A quick phone call to our Hotel, the 'Radisson Inn', soon brought the buses to pick us up. It wasn't very long before Rob's party were hurrying to their rooms to sleep off the effects of the journey.



The Dayton HamVention giant flea market is an Aladdin's Cave of delight for everyone.

Airport Adventures

The PW party members had enjoyed the trip and I managed to have a chat to several before they headed off to bed. This was when I first heard about the Gatwick adventures.

The adventures started when one of the party simply vanished, but luckily he reappeared just before the flight was due to leave. Then another member of the party, who'll remain nameless in print, very nearly missed the flight because he upset the security staff.

It reached a stage where the Special Branch were called in, and it was only one of life's little coincidences that saved him. It turned out that the Special Branch Officer knew Rob from years ago, AND that he turned out to be a PW reader!

I don't know what was said, but the Special Branch officer eventually decided to leave the telling-off for Rob to do. So, accompanied by a lot of finger wagging, the party thankfully headed for the aircraft.

The flight was uneventful, but Mike Stott GONEE, brightened up the journey. Generous Mike endeared himself to everyone, by providing decorative blankets and luggage straps. The cabin staff were amused, and impressed, when they saw everyone wrapped in blankets embroidered with the logo "PW RULES OK!"

Early Start

Although the show opened officially at 12pm on the Friday, most of our party went a lot earlier because the flea market opened at 8am! An early start is needed, because as Les GOSKF said, "Even after three days I didn't get to see it all".

If you've never been to America, it's almost impossible to appreciate how cheaply you can eat. Rob G3XFD, all six foot eight inches of him, with matching giant-sized appetite, ate regularly at the appropriately named 'Big Boys' restaurant. Here, even Rob could have all he could eat for around \$5!

Free Buses

It's easy to get there. Free buses run to and from the Hara Arena, the local malls, hotels and tourist attractions. So, you don't need a car on this trip!

Most people found the time to use the buses to visit one of the other attractions or a shopping mall. The nearest, the Salem Mall, is just five minutes away by bus, and it contains more than 100 shops and 22 eating places. The Dayton Mall at the other end of town has almost 140 shops, 25 eating places, 8 cinemas and parking for 7000 cars!

Shopping in America is a revelation to most visitors. Almost everything costs the dollar equivalent to the amount we pay in pounds, or less! I bought Ralph Lauren, Yves Saint Laurent shirts (they were on special offer at about \$20 each) and a couple of pairs of trousers (Levi Dockers at \$18) to accommodate my expanding waistline.

Now I wish I'd taken a bigger suitcase and bought more, especially when I noticed that the 'Sears' shop had a sale on, and Levi 501s were going for \$18.95. One of our readers had been given a shopping list by his children, and he spent \$600 on trainers for them!

Never Crowded

During the day the HamVention was always busy, but never crowded. This is surprising when you consider that more than 30 000 people attended each day. On the booth I met many of our American and Canadian readers, and had the chance to get the latest news from readers coming to chat about their latest discovery or bargain buy.

I didn't manage to attend any of the 50 or so forums

To Dayton '92

that were taking place, but I heard later that they were very interesting. Unfortunately, there just wasn't enough time.

Elaine Richards G4LFM, from Short Wave Magazine went to the talk for SWL and Scanner Listeners, where she picked up some hot news on the new Drake receiver. The good news is that Short Wave Magazine will be reviewing the receiver, as soon as one becomes available.

Alternate Activities

Unfortunately, I also missed all the 'Alternate Activities' which are aimed mainly at visitors' wives and girlfriends. This year, there were 35 talks and craft classes covering Glass Etching, Wheat Weaving, Shrink Art, Counted Cross Stitch and so on. We heard that they were very well attended, so they must have been good if they kept people away from the shopping malls.

The show organisers know that Dayton is a family affair, so they also arrange lots of activities for children. That's how I met 'Presto The Clown', who was there to entertain at a childrens' party.

We swapped balloon models, I showed him a poodle I'd made, and he showed me his teddy bear and so on. But I had to admit defeat in the end, when he made a motorbike large enough for a child to sit on!

Parents were also given a chance to rest on Sunday morning. Mum and Dad were able to relax while the children went off on a trip, where they had fun and food before they were returned to suitably refreshed parents.

Ray And Alan Entertain

Most people were happy with eating at 'Big Boys', but one evening there was the chance of a real treat. The surprise came when Ray Withers and Alan Hooker, both well known to PW readers, decided to organise something different.

Alan and Ray took a group of readers to a local restaurant and bought everyone a meal. We provided the drinks, and when I say the party poured itself into the bus back to the Hotel, I've chosen my words carefully!

I learnt a lot at the party. If you ever need any advice on how to make an antenna out of drinking straws, just ask Tony G4IMZ. With only the aid of Elaine's penknife and a torch borrowed from Liz' G0JWN, he constructed some wonderfully intricate beam antennas.

Early Shopping

I'm afraid that there's not enough space to tell you everything about the official and unofficial evening events. But I can tell you about the night we went shopping at 2am, only to find the enormous store was packed out with shoppers and their children!

Other party members had found time to visit the huge aircraft museum. It's particularly good and Dayton can never be accused of forgetting that the pioneering aviators, the Wright brothers, came from the city.

Honesty Rewarded

To round off, I must pass on a delightfully true story that Terry Edwards of Radio Shack told me. He was in the main arena listening to Jim Simpson, a friend of his, drawing the winning tickets for the \$100 000 worth of prizes given away this year.

Suddenly, Jim broke off in the middle of the draw because he said he'd an important announcement to make. Jim announced that early that day, someone had lost an unmarked envelope containing \$1800. Fortunately it had been found, handed in to the office and returned to its grateful owner.

The announcement drew a gasp of admiration and a



round of applause from the audience for the honest amateur who had returned the envelope. The draw then restarted, but a few minutes later Jim stopped again, because there was something to add to the story.

Jim announced that the people on the Icom stand were so impressed by the honesty of the person who'd returned the money, that they were presenting one of their top-of-the-range transceivers as a reward. This was greeted by even louder applause from the crowd. This reaction, to me, typified the show. It was full of good people having an excellent time.

Planning Next Year

For the Dayton '92 trip, we're planning to fly straight into Cincinnati. We'll then go by coach for the last 50 miles into Dayton, to avoid changing planes.

We've overcome any possible Hotel problems, but the number of places available for next year is strictly limited. If you're interested, fill in the coupon below and we'll send more details as they become available.

The cost should cost be around £500-£600, but don't send any money now. If you decide to come with us, we'll ask for a deposit nearer the time. We're also hoping to offer options such as extended holidays to enable you to explore America independently. As another alternative, complete holidays in Florida or California can be arranged

All you have to do is to send the Freepost coupon to me at the address below and I'll look forward to seeing you on the Dayton '92 trip.

George Dobbs G3RJV (right) introduces some of the PW party to US and Canadian QRPers. Liz G0JWN is wondering why PW Editor (G3XFD) comes so big! The jovial character with the black beard and box on his head is Mike Stott G0NEE.

Name	
Address	
*************************	·
***************************************	Postcode
/*************************************	Postcode
Tel:	



Castle Electronics

Tel: 0384 298616

Fax: 0384 270224

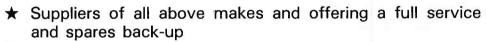
MAJOR SERVICING/REPAIR CENTRE FOR ALL AMATEUR. PMR AND COMMERCIAL RADIO EQUIPMENT... KENWOOD YAESU



plus MOTOROLA and MAXON and all other major manufacturers







★ Supply and installation of all PMR and commercial radio systems

★ Guaranteed 7 day turnround (subject to spares availability)

★ Collection and delivery service available if required

★ Trade service enquiries welcome

(special rates)

Castle Electronics are a fully equipped DTI approved radio engineering company based in the West Midlands, who specialise not only in PMR equipment, but in land and marine based HF communications equipment of all types.

Our engineers are widely experienced in not only early but also digital/ synthesised radio equipment covering a wide range of makes and models.

A 24 hour emergency call out service is available covering the whole of the UK.





KENWOOD

UNIT 3, "BAIRD HOUSE", DUDLEY INNOVATION CENTRE PENSNETT TRADING ESTATE, KINGSWINFORD **WEST MIDLANDS D76 8XZ**





The PW Chatterbox 1.8MHz AM Transmitter And Receiver

Part 1

The amateur band between 1.8 and 2MHz is a little odd, in that we rarely hear anyone calling it 1.8MHz. More often it's referred to by its affectionate nickname 'Top Band'.


If you talk to any radio amateur who has been licenced for 20 years or more, and mention 'Top Band', you'll see his eyes glaze over! The corners of his mouth will then begin to rise, and you'll hear endless stories of the Sunday morning nets on a.m.

The local 'natter' on Top Band, particularly using a.m. equipment, has a firm place in the folklore of amateur radio. It's something many of us have grown up with, and now you can join in too!

The Idea

In recent years I have had few excursions on the band, except for the occasional relaxing c.w. QSO. It's a pleasant band, a place to relax and make friends. Despite this, I must admit to being a little surprised, when PW's editor asked me if I had thought of designing an amplitude modulated transceiver for 1.8MHz.

Apparently, the idea originated as a request from readers. It seems that, almost unknown to me, groups of radio amateurs had been forming a.m. nets on the band. It sounded like fun, and so the 'Chatterbox' project was soon under way.



The Chatterbox

The Chatterbox is designed as a rig for the local 1.8MHz a.m. net, although I will describe how it can be used on c.w. with up to 10W input. But you should bear in mind that the basic design is dedicated to a.m. use.

The Chatterbox is made up of a separate transmitter and receiver. This approach goes back to the old days of 1.8MHz equipment, but I must admit that nostalgia was not the primary aim.

I decided that when building an a.m. receiver for local use, it's very much easier to have separate units. I also think that many people will only want to build the transmitter, as they'll already have a suitable receiver.

There's been a lot of interest in 1.8MHz a.m. operation recently. To get you on 'Top Band', the Rev. George Dobbs G3RJV and Ian Keyser G3ROO, have come up with the PW Chatterbox, a complete a.m. station.

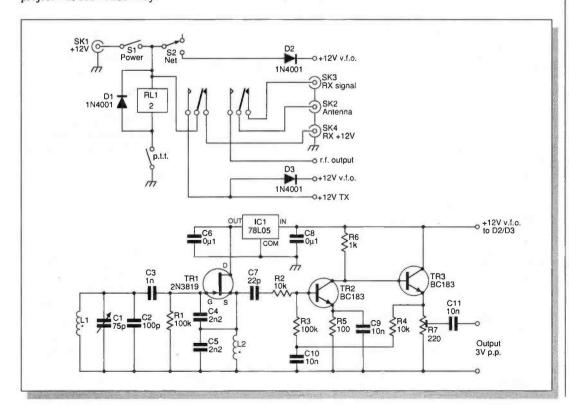


Fig.1.1: The PW Chatterbox v.f.o. circuitry (below) with the switching and control circuitry shown above.

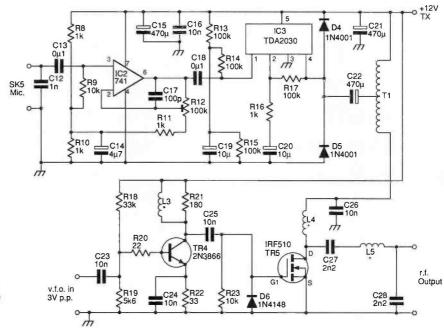
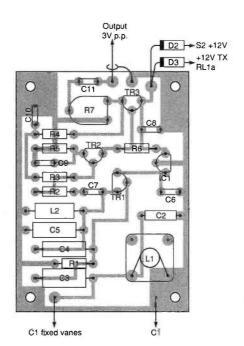


Fig.1.2: The Chatterbox modulator (above), driver and power amplifier stage (below) circuitry.



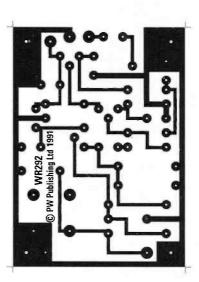


Fig. 1.3: Layout of the v.f.o. p.c.b. with component overlay (left) with the underside of the single-sided p.c.b. showing copper tracks, on the right.

Simple Receiver

The receiver portion of the Chatterbox is a simple a.m. only design, capable of matching the performance of the transmitter. If you require a 1.8MHz DX receiver, you'll have to look elsewhere!

To fall in line with these ideas, the prototype transmitter and receiver were built in separate, but linked, boxes. The styling is rather like the famous B2 'Spy' transmitter-receivers, once so popular on the bands.

When I began work on the project, I spoke to Ian Keyser G3ROO, and we were soon working jointly on the idea. There are few problems in getting a solid state, 10W c.w. signal on 1.8MHz. The problem comes when you're looking for the easy production of amplitude modulation.

Ian told me of the excellent a.m. signal put out on the band by Doug G4RGN, on a 1.8MHz net in Kent. Doug very kindly supplied us with his circuit, which is simple, neat and works very well and it forms the basis of the Chatterbox transmitter.

The transmitter is a real joy to usc. The p.a. stage is almost 'bomb-proof' and is very efficient. You can obtain 10W out for approximately 12W input. I could almost claim that it's a solid state switch working at a frequency of 2MHz!

Familiar Circuit

The circuit of the v.fo. is shown in Fig. 1.1. It's that familiar favourite, the parallel tuned Colpitts circuit that I, and hundreds of others use whenever a v.f.o. is required for the h.f. bands.

The v.f.o. is capable of high output and has a preset, R7, to control the output. This may require adjustment for optimum results, and the best modulation quality.

Good quality polystyrene capacitors are used for the frequency determining portions of the circuit. The

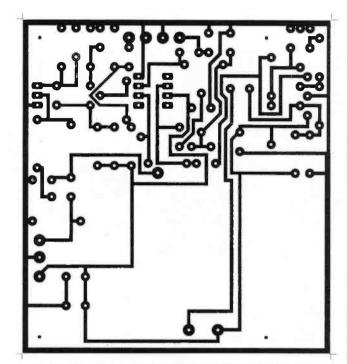

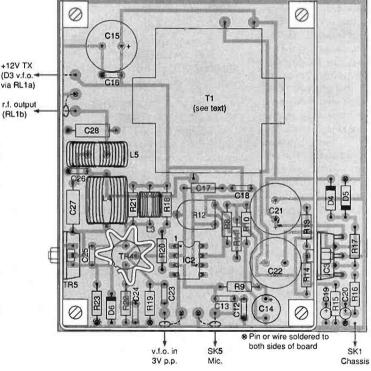


Fig.1.4: The component overlay and copper track layout of the double-sided Chatterbox p.a. and modulator p.c.b.





capacitors involved are C2-5.

The v.f.o. tuning inductor, L1, is close-wound on a 7mm former with a core (Maplin LB17T or similar surplus former). I hold the turns in place with bees wax to add stability. Mechanical stability is important throughout the v.f.o. Although oscillator stability should present few problems at 2MHz, a badly built v.f.o. will drift.

Extra stability is provided by two stages of buffering amplification, coupled with a regulated supply line for the f.e.t. oscillator stage. The v.f.o. should be built in its own screened box. It also requires a slow motion drive and I used a 6:1 vernier drive and dial in the prototype.

Transmitter Board

The circuit for the main transmitter board is shown in Fig. 1.2. This board contains both the transmit stages and the amplitude modulator.


The modulator forms the top part of the circuit diagram and the transmit driver and power amplifier the lower portion. We'll consider the r.f. portion of this stage first.

The output from the v.f.o. is fed into a single driver stage, which is a 2N3866 bipolar transistor. A homewound r.f. choke, L3, damped by a 180Ω resistor forms a wideband load.

Power Amplifier

The power amplifier is an IRF510 power f.e.t. with an r.f. load comprising L4. This stage is modulated with the aid of an audio frequency transformer, T1. The output has a low pass filter formed around L5 and C28.

The diode, D6, acts as a d.c. restorer. The f.e.t. requires a turn-on voltage of 3V. This voltage is obtained by rectifying the drive, so that if the drive fails, the p.a. stage turns off so it won't overheat.



The completed Chatterbox transmitter section. The v.f.o. section is to the left, with the variable capacitor for frequency control visible in the top left hand corner of the picture. The power amplifier and modulator stages are to the right, with the modulation transformer shown located in the middle of the 'u' shaped combined heatsink and screening panel (see text). The d.c. restoring action ensures that the drive waveform is positive-going, and the negative half is not wasted, and as the required drive for full output is at least 20V peak-to-peak, it avoids possible damage from excessive negative gate voltage.

The output low pass filter also looks rather odd. But it works! As the internal capacitances of the f.e.t. are large, it's necessary to use series capacitance on the input of the filter. The power amplifier stage is capable of delivering 8 to 10W of r.f. output.

The Modulator

The modulator is built around two i.c.s, a 741 preamplifer and a TDA2030 power amplifier. The overall gain is set at the preamplifier stage with a preset control.

The circuit closely follows the manufacturers data for the TDA2030. This is a very useful, beefy audio amplifier which works very well and reliably in this application.

The modulation transformer, T1, is a centretapped transformer in series with the power f.e.t. The transformer is a homewound job using a special former, the R.S. Components Ferroxcube 228-264. This is also available from Maplin Electronics as part FT33L.

The cores used are designed for power oscillators and switch mode power supply systems. The component is made up from the two 'E' shaped halves of the ferrite core, and a moulded former.

Take great care when handling the ferrite sections, as they are very brittle. During the testing of the prototype transmitter, two cores were damaged in the post. Broken ferrite sections can be glued together, and still used, but it's better not to break them in the first place!

Transformer Winding

The transformer is wound on the moulded former, and the E shaped ferrite cheeks are then added to the assembly. The transformer requires 300 turns of wire, centred tapped for the audio input.

The transformer can be made by winding on 150 turns, making a tapping and then adding a further 150 turns. I tried several methods and wire gauges and decided upon a bifilar winding of 150+150 turns of 0.4/0.5mm (26s.w.g.) enamelled copper wire.

The original prototype had 300 turns, centre tapped and wound with 0.71mm wire, but this can only be achieved with careful winding on a lathe. In practice however, the bifilar winding using the wire suggested above produced the same results without

overheating problems.

The easiest method of making the transformer is to buy two small reels of 0.4/0.5mm wire, and then use them both in the winding process. The windings are made side by side. To make the job easier, you can mount the reels on a thin rod to act as a spindle, allowing them to turn freely as the wire pays out.

The winding consists of turns made with the **two** wires side by side. You should treat the wires as one wire. Start the operation carefully, and as neatly as

possible, wind on 150 turns.

Distribute the winding as evenly as possible over the whole width of the former. Don't forget to leave about 150mm of wire free at both ends of the turning. The completed job will result in four ends of wire, two starts and two ends. If you've got more than this something's wrong!

The necessary tapping is made by joining the end of one winding to the beginning of the other. The correct wire for the connection may be sorted out using a testmeter. These connections MUST be correct. If they aren't, the transformer won't work. If there's any doubt, carefully check. Don't forget that the order of the windings to complete the transformer is: beginning-to-end to beginning-to-end.

Chatterbox Switching

Shown in the top half of Fig. 1.1, are the switching arrangements for transmit and receiving on the Chatterbox. The press-to-talk switch on the microphone, controls a 12V two-pole change-over relay.

One pole of the relay moves the antenna input from receive to transmit. The other pole, places 12V on to the v.f.o. and transmitter boards when the p.t.t. switch is pressed.

Unusually, the v.f.o. is switched off during the receive periods. This is not usually advised in normal transmitter practice, because of switch-on drift. In this application however, with an a.m. transmitter on 2MHz, the effects of short term drift is relatively unimportant.

Should the transmitter be required for frequent use on c.w., it would be advisable not to switch the v.f.o. off on receive. It may be better to provide an offset to remove it from the receiver passband.

The switch, S2, is a net switch to locate the transmitter frequency prior to transmitting. It switches the v.f.o. on, which then provides enough r.f. to locate the transmitter frequency. For accurate netting it may be advisable to switch on the receiver b.f.o. The switch, S1 is the main on-off switch.

Building The Boards

Layout of the v.f.o. board is shown in Fig. 1.3, and the layout of the main transmitter board is shown in Fig. 1.4. Following usual practice, the v.f.o. board is single-sided, although the transmitter board is double-sided to aid stability.

Just visible running around the edge of the p.c.b. is Fig. 1.4, is the simple wrap-round heatsink which is used for the p.a. f.e.t. and the audio amplifier chip. The heat-sink is homemade from aluminium and is 70mm high. The best method of making the heatsink, is to cut and file the metal to suit the individual p.c.b..

Heat Precautions

The f.e.t. used in the p.a. requires an insulated mounting kit to isolate the device from the heatsink. However, the TDA2030 audio amplifier i.c. doesn't require insulation from the heatsink in this single rail configuration.

At this stage, I recommend that TR5 and IC3 are attached to the heatsink before their leads are soldered to the board. This simple precaution will dissipate the heat involved during the soldering process.

Testing Time

I suggest that you should start by building and testing the v.f.o. first. It's easy to locate the oscillator on a suitable 1.8 MHz receiver, when its in the c.w. or s.s.b. mode.

The core of the tuned circuit should be adjusted for the required band coverage. With the values given, the v.f.o. will cover the whole of the 1.8 to 2MHz band, and you should check carefully to see that the v.f.o. doesn't stray 'out of bounds'. This is best done with an accurately calibrated receiver, frequency meter or crystal calibrator.

In practice, the ability of the v.f.o. to cover the entire allocation is useful for c.w. Don't forget that the whole band is not used for a.m. operation, and you wouldn't be popular if you used an a.m. signal on the bottom sector of 1.8MHz!

Setting Up

The transmitter is easy to set-up. It may be done by ear, or by using a cheap audio oscilloscope to monitor the signal.

If an oscilloscope is available, you should set it up on an high input audio range. The transmitter must be fed into a 50Ω dummy load capable of dissipating 10W


There should be enough r.f. available, for you to lay the probe close to the dummy load, enabling the 'scope to display the classic trace of an a.m. signal.

The next stage is to adjust the r.f. level using the v.f.o. preset control, and the audio gain preset control on the transmitter board, to obtain the best modulation level consistent with good quality. If a 'scope is not available, connect the transmitter into the dummy load, and monitor the signal on an a.m. receiver. The presets are adjusted for the highest, good quality output.

Microphone Surprise

Surprisingly, I found that a cheap CB-type microphone produced the best quality. If you don't have a microphone handy, the Maplin Electronics Communications Microphone type WF05F gave very acceptable results.

The transmitter is easy to use, and all you do is point and fire! The only other adjustment is to net onto the required frequency. Then you press the microphone switch and talk. I know there's at least six Chatterbox transmitters already in use, and they're all producing good quality signals on 1.8MHz.



The finished project ..read next month for the receiver part of the 'Chatterbox'

How Much? £27 + p.c.b.s + boxes **How Difficult? Intermediate**

Shopping List

Resistors

Carbon Film 0.4W 5% 22Ω R20 33Ω **R22** 100Ω R5 R6, 8, 10, 11, 16 1kΩ 5 $5.6k\Omega$ R19 $10k\Omega$ R2, 4, 9, 23 $33k\Omega$ **R18** 100kΩ 6 R1, 3, 13, 14, 15, 17

Carbon Film 1W 5% 180Ω 1 R21

Variable horizontal mounting 220Ω 1 R7 $100k\Omega$ 1 R12

Capacitors

Polystyrene

100pF 2 C2, 17 1nF 1 C3 2.2nF 4 C4, 5, 27, 28

Miniature Disc Ceramic

22pF 1 C7 1nF 1 C12

10nF 8 C9, 10, 11, 16, 23, 24, 25, 26

0.1μF 4 C6, 8, 13, 18

Electrolytic Radial 16V (working minimum)

4.7μF 1 C14 10μF 2 C19, 20 470μF 3 C15, 21, 22

Variable

75/100pF 1 C1, Jackson ceramic type C801 recommended, with 6:1 slow-motion drive

Semiconductors

BC183	2	TR2, 3
IRF510	1	TR5
TDA2030	1	IC3
1N4001	5	D1, 2, 3, 4, 5
1N4148	1	D6
2N3819	1	TR1
2N3866	1	TR4
78L05	1.	IC1
741	P	IC2

Inductors

L1 32t of 0.2mm enamelled copper wire, close wound on a 7mm former with ferrite core.

L2 1mH axial leaded inductor.

L3 15t 0.2mm enamelled copper wire on a ferrite bead.

L4 15t 0.4mm enamelled copper wire on a Cirkit 'jumbo bead' (order No 55/06301) ferrite bead.

L5 32t of 0.4mm enamelled copper wire on a T50-12 toroidal core.

T1 See text for details, wound on a Ferroxcube transformer (Maplin order No. FT33L)

Miscellaneous

Printed circuit boards will be available from the PW PCB service. Two suitable aluminium boxes, (Minfford), 1.5mm aluminium sheetfor the heatsink, coaxial plugs and sockets as required, interconnecting wire, miniature coaxial wire, 0.2mm and 0.4/0.5mm enamelled copper wire, short lengths of heavy (0.8/1.0mm) copper wire, two single pole switches, suitable microphone with p.t.t. switch, one d.p.c.o. 12V relay.

Next month, I'll bring you the full details of the companion Chatterbox receiver. In the meantime, get building and I hope to work you on 'Top Band' a.m. very soon!

Suppliers

Cirkit Park Lane Broxbourne Herts. EN10 7NQ Tel: (0992) 444111

Maplin Electronics plc PO Box 777 Rayleigh Essex SS6 8LU Tel: (0702) 552961

Minfford Engineering Sun Street Ffestiniog Gwynedd LL41 4NE Tel: (0766) 762572

Electromail PO Box 33 Corby Northants NN17 9EL Tel: (0536) 204555

The Ramsey 50MHz FM

I was very pleased to find that home construction is very much alive in the USA. At least, that was the impression I got from my thoroughly enjoyable trip to the Dayton HamVention.

As I'm very much involved in running a series of school radio clubs, I was on the look-out for constructional projects, ideas and kits. I fully intended to bring some home if there were any that proved suitable for my young club members.

There's something about a kit that really encourages you to have a go. There's no excuse, it's all there, ready to go! All you have to do is to apply the ingredients, such as time, patience, a little expertise in soldering and a large helping of enthusiasm.

Kits On Show

To be quite honest, I'd never heard of the Ramsey kits before I went to the HamVention. But, after I'd been able to wander around the show, I soon noticed the kits on display at various booths and I was very impressed at what was on offer.

Eventually I found my way to the Ramsey booth, where the New York based company had their full range of kits on show. In fact, I was able to see many of the projects built and working, including the newly-launched Ramsey 144MHz f.m. 3W fully synthesised transceiver.

At first sight, the Ramsey kits, neatly packed in seethrough plastics bags, don't look as if they're anything really special. The surprise comes when you open the bag, empty the carefully packed contents and glance through the manual.

I was most impressed with the quality of the components, and the simple but very effective way of presenting the kits. However, in my opinion the secret of the Ramsey kit success must surely be the manual. I can honestly say that the manual impressed me very much indeed.

The manual isn't a glossy, full colour job. It's not large, and it doesn't come packed with photographs. But it is a 'no frills' simple-to-use book, extremely well written, and with all the information you require. In fact, I regard the Ramsey manual as being so well-prepared and so readable, that other manufacturers should take another look at their own kit instructions.

Getting Started

My only regret is that I did not have the room or enough money to bring back more of the Ramsey kits. The variety on offer are ideal for newcomers to the hobby. After building a receiver or transmitter, newcomers will have gained much experience and learned much more about the equipment they're using.

As our front cover photograph illustrates, I consider



The first-time Ramsey kit builder gets a surprise when they see the quality of the manual, the p.c.b. overlay and the p.c.b. itself.

Kit building is still
very popular,
especially in the
UK. Rob Mannion
G3XFD,
discovered the full
range of Ramsey
kits when he was
attending the
Dayton
HamVention and
was very pleased
he did!

Receiver Kit

that the Ramsey kits will prove no obstacle to constructors of any age. The step-by-step approach, with component overlay charts on nearly every page, will guide the constructor to successful completion. Additionally, Ramsey also provide a full technical description of the particular project undertaken, and this is backed up by a block diagram showing what each section does.

Ramsey advise constructors to read the manual thoroughly before starting to build. I took their advice, worked my way through the manual, and ended up being even more impressed!

To simulate a very basic workshop, I worked on our lounge table. The lighting wasn't very good, so I rigged up a table lamp. Good lighting is essential and I recommend an adjustable-position light for this work. Some of the components are very small and have even smaller lettering and numerals for identification.

How It Works

The 50MHz f.m. receiver kit I chose for this review, is based around the Signetics NE602 integrated mixer, product detector and oscillator, and the Motorola MC3359 i.c. with suitable filtering and audio amplification. A block diagram of the receiver is shown in Fig. 1.

The completed receiver is very sensitive, and Ramsey claim a sensitivity of under $1\mu V$. More than adequate audio output is provided by an LM386 i.c. stage, making this kit a very useful project for anyone requiring a basic receiver.

The p.c.b. supplied with the kit was of very good quality. All the major components are easy to identify and Ramsey supply a two-colour p.c.b. overlay (approximately twice full size) to assist in component placing.

Progress Summaries

As I worked my way through the kit, I found the progress summaries very useful. At the end of each particular section, the manual tells you exactly what you've done so far and what the stage of the project does.

I brought back two Ramsey 144MHz f.m. receiver kits and two of the 50MHz versions. Both 144MHz kits were built by my young radio club members (their ages range between 13 and 16), and they found the progress summaries invaluable. In fact, my help wasn't needed, because the summaries told them everything they wanted to know!

Finally, when the kit is completed, the manual tells you about alignment, testing and boxing the project up. There's also a fault-finding and test procedure to accompany the alignment section plus a separate frouble-shooting section. I'm pleased to say that in my case, the fault-finding sections weren't needed.

The Finished Project

When you've finished any kit project, it's a good idea to make the most of your efforts by placing the finished job in a decent box. The smaller Ramsey kits aren't supplied with a box, but I had no problem in buying a suitable aluminium container at a rally.

Ramsey offer a suitable enclosure for each kit, but I've found that a home-made box (using copper laminated p.c.b. material) does the job very well. The

Conclusions

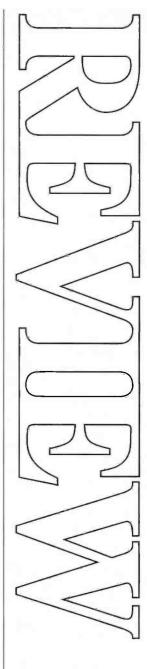
I like the Ramsey kits very much indeed. I think the manuals are excellent. Their range of kits is expanding all the time, and the 50MHz f.m. receiver kit featured in this article was only introduced in April 1991. We're planning to review their newly-introduced 144MHz f.m. transceiver kit later this year.

Although we have excellent kits available here in the UK, I consider that the Ramsey v.h.f. range will prove very popular with constructors on this side of the Atlantic. I also feel that the author and designer of the manual, Dan F. Onley K4ZRA, should be congratulated for his excellent work. His manual will surely encourage other people's constructional efforts.

The full range of the amateur radio kits made by Ramsey Electronics Inc., and the cases to hold the completed projects are now available in the UK. The 50 and 144MHz f.m. receiver kits cost £29.95 plus post and packing. The kits are available from: Raycom Communication Systems Ltd., 963 Wolverhampton Road, Oldbury, West Midlands B69 4RJ. Tel 021-552 0073.

finished kit has three identical potentiometers for tuning, audio volume control and squelch, plus an onoff switch. I fitted extensions to the knobs so that the receiver would fit into my home-brewed box. Once the receiver was safely housed, I mounted one of the small epicyclic slow motion vernier-type dials, to provide tuning. This is an approach that works very well, and I thoroughly recommend anyone to try it out on one of the receiver kits.

My school radio club members intend to build six or so of the 144MHz receivers for club use, and I've made the enclosures so that they can be hand-held. The next stage is to organise a fox-hunt and to test the club members' map reading and direction-finding abilities!



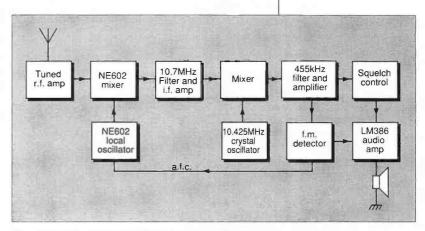


Fig. 1: Block diagram of the Ramsey 50MHz f.m. receiver kit built by Rob Mannion G3XFD.

Theory

The Oscilloscope In Your Workshop

Part 4

To round off his short series on the 'scope in your workshop, Fred Judd G2BCX looks at specialised instruments based on this most useful, and perhaps the most neglected 'tool' in the amateur workshop.

Fig. 1: The CE15 spectrum monitor by Cushman Electronics Inc.



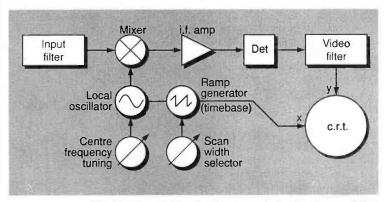
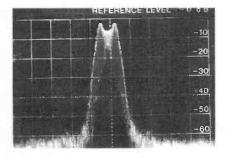


Fig. 2: Circuit block diagram of the Cushman CE15 spectrum monitor.

Fig. 3: Transmission at 150MHz. Frequency modulation of a single audio signal at a frequency of 1kHz. The deviation is 5kHz (see text).



thought that in this final part, we should have a look at three different types of instruments employing the c.r.t. for special applications. At the top of the list are spectrum monitors, or analysers, which could be regarded as 'scopes incorporating other special circuitry.

Also in this category are large screen v.d.u.s of 220 x 180mm. These should **not** be confused with computer v.d.u.s. This type is also known as the X-Y display. They are almost complete single-trace 'scopes, requiring only a variable 'ramp' wave for a timebase and provide a black and white display.

The final category is the long persistence display. I've already briefly mentioned that some cathode ray tubes have what is known as a long persistence screen. This type of c.r.t. is sometimes called a 'long afterglow tube'. With this type of c.r.t., the time trace and any deflections produced by signals can remain visible on the screen after the event for many seconds, minutes and (for particular applications) even an hour or so.

Spectrum Monitors

Spectrum monitors are perhaps better known as 'spectrum analysers', and were at one time used almost exclusively in laboratories. However, continued development has resulted in simplification and considerable reduction in cost.

The spectrum monitor is a combination instrument, with its own c.r.t. display. It functions as a tuneable r.f. voltmeter for alignment of transmitters, checking modulation levels, receiver performance (stage gain and other measurements), antenna tuning, analysing different forms of interference and for the detection and measurement of harmonics and spurious signals generated by transmitting and audio equipment.

A low-cost spectrum monitor, the Cushman model CE15, is shown in Fig. 1. This instrument incorporates what might be regarded as a superhet receiver with a 'sweep tuned' local oscillator. The l.o. sweep rate is synchronised with the c.r.t. timebase (ramp generator). Thus the horizontal deflection on the c.r.t. is directly proportional to signal frequency. Vertical deflection does of course depend on input signal amplitude. A simple block diagram of the CE15 circuitry is shown in Fig. 2. This is an arrangement common to most low-cost spectrum monitors.

The frequency range of the acceptable input signals is determined by the tuning range of the local oscillator. In the Cushman CE15 for instance, the l.o. tuning range is 2.1 to 3.1GHz. This l.o. range allows the instrument to accept input frequencies from 1MHz to 1GHz.

Practical Uses

Space permits only a few examples of practical uses. The oscillogram, Fig. 3, which should be of interest to narrow band f.m. users, shows a 150MHz transmitter carrier modulated by a 1kHz sinewave.

Frequency modulation produces a large number of sidebands, even when the signal is modulated with a single frequency. The bright trace indicates the outside

envelope of the sideband power and which makes it easy to check for excessive deviation. In this example deviation has been adjusted for 5kHz peak.

The oscillogram, Fig. 4, shows a strong harmonic from a rather poorly designed, unmodulated 27MHz CB transmitter virtually swamping a weak TV signal. Significant interference can be caused by high order (8th, 9th, 10th and higher harmonics) from poorly designed transmitters, as well as from the local oscillators of receivers.

Radar Displays

Former radar screen displays, employing 300mm diameter long persistence c.r.t.s can be modified for other uses. The example shown, Fig. 5, and virtually stripped of its original circuitry, was a Raytheon marine radar display. This had rotating deflection coils which allow the use of a rotating timebase with its start at the centre of the tube.

With new transistor and integrated circuits installed, I used this modified unit for displaying the radiation patterns of transmitting antennas. The antennas were scaled down to operate at a very high frequency.

The photo, Fig. 5, shows (to the right) the model antenna rotator, which is synchronised to rotate with the display timebase with the aid of 'Selsyn' motors. Beneath the display (on the left) is a linear dB meter for checking radiation magnitudes.

The display also incorporated a special device for producing a perfect 'dipole radiation pattern' for use at any amplitude on the screen. This facility could be superimposed over the radiation patterns of real (rather than mathematical) model antennas for comparison and related 'gain' measurements. The pattern of the electronic dipole is shown, Fig. 6, on the display screen.

The radiation pattern from a 914MHz model of the 12-element ZL special, designed for 144MHz, is shown in Fig. 7. I also used a transparent screen over the c.r.t. on which specific marks could be made with a 'Chinagraph' pencil.

Illuminated transparent Perspex screens, with maps traced on them, as in Fig. 7, could also be fitted over the display screen. The full details, techniques and working examples were originally published in the PW reprint book Out of Thin Air, which is available from the PW Book Service.

Long Persistence

Extra long persistence but smaller diameter c.r.t.s, are most suitable for very slow timebase operation. This is because the image formed, is retained for quite a long time after the event.

I built a special 'scope to help with Sporadic-E observation, which was carried out over four years, in conjunction with the Rutherford Appleton Laboratory.

It operated with a timebase that could be made to run for up to about two minutes maximum with a very long afterglow 18mmc.r.t. This 'scope was particularly useful for observing photographically and recording variations in the amplitude of h.f. band signals reflected from Es clouds and other phenomenon. Good

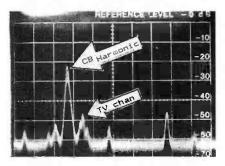


Fig. 4: Harmonic analysis. High order harmonic from an unmodulated 27MHz CB transmitter, interfering with a weak u.h.f. TV signal.




Fig. 5: Modified marine radar unit, used for displaying radiation patterns from antenna models scaled-down to u.h.f. (see text).

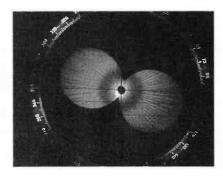


Fig. 6: Electronically generated radiation pattern of a half-wave dipole, used with the display unit shown in Fig. 5.

photographs could be produced, as the example, **Fig.** 8, clearly shows.

Large Screens

Larger visual display units, again not to be confused with computer displays (v.d.u.s), have a large c.r.t. with an average size of 23×18 mm. They are normally used in conjunction with a conventional 'scope, as in Fig. 9.

The 'picture' displayed on the 'scope can be reproduced on a much larger scale. For this purpose, X-Y v.d.u.s normally have a white trace. Such instruments incorporate most of the facilities common to ordinary 'scopes, such as: timebase amplitude control, trace shift, brilliance control, d.c. inputs (with amplifiers), image inversion, Z modulation input, etc., and as mentioned before, only requires a timebase waveform.

Timebase ramps are available as an output from most modern 'scopes. The amplitude required is from 5 to 10V. Note: Earlier models such as the Marconi Instruments TF 2212A X-Y v.d.u., which is the type I use, have a limited frequency Y amplifier frequency response.

Fig. 7: Radiation pattern from a model of the 12-element ZL Special beam antenna, operating at 914MHz. (The other marks on display were for reference purposes only).

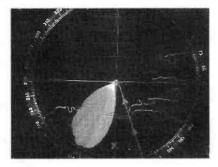


Fig. 8: Use of very long persistence cathode ray tube. The trace duration is 25 seconds and it indicates variations in the amplitude of signals reflected from a Sporadic E cloud.

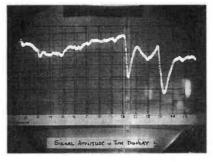
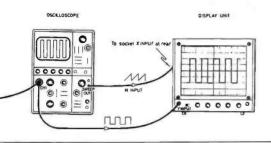


Fig. 9: How a large screen X-Y display unit is used in conjunction with a conventional oscilloscope. (see text).



Series Summary

Although I appreciate that most of the items mentioned in this final part, are outside the normal applications for a 'scope, they may well be of interest to serious experimenters. However, even a good secondhand instrument can become a valuable and instructive electronic diagnostic 'tool' in any amateur radio shack. It's my wish in summing up the series, that you'll now get much more from the 'scope in your workshop.

Fred Judd G2BCX

OUT NOW

SUMMER 1991 CATALOGUE

- 192 pages
- £££'s discount vouchers
- 100s new products
- New range kits
- Over 3000 lines
- Fast same day despatch

Available from most large newsagents or directly from **Cirkit**







IRKIT DISTRIBUTION LTD

Park Lane · Broxbourne · Hertfordshire · EN10 7NQ Telephone (0992) 444111 · Fax (0992) 464457





NAVICO

ALINCO

OR V

S

SEY KIT DISTRIBUTORS)

CK DISTRIBUT

2

MFJ

.

BUTTERNUT

.

ELECTRONICS (UK DISTRIBUTORS)

OPTO

ICOM - YAESU - KENWOOD - STANDARD

INSTRUCTIONS

Before purchasing a radio please read FULL INSTRUCTIONS to prevent financial damage.

- (1) Decide which product/transceiver/kit/receiver/scanner or accessory you want.
- Telephone or write to all the other advertisers in this magazine and check stock availability, PRICE, delivery and service backup.
- (3) When you have called all the other dealers, telephone RAYCOM for a price to suit your budget, or the best Part exchange deal.

Alternatively, call RAYCOM first, and save even more money!! RAYCOM has been around since 1979 and we are one of the few companies who supply ALL MAJOR MAKES of equipment. We have more agencies than anyone in the business.

We are a large professional Radio communications company, the largest in the West Midlands. We operate nationally and internationally, so why not place a local call and find out why.

We accept all major credit cards (inc. American Express) and offer hire purchase terms, lease and interest free credit on certain items. RAYCOM is a licensed credit broker. We can find the right purchase scheme for you. We also take cash!!

Please call: Ray, Kim, Mike, Ann, Chris, John 1, 2 or 3, Keith, Belinda, Sue, Ian, Paul, Tony, Trevor, Chrisie, Ken, Ollie, or Jackie. We all want to help, what can we do for you?

Please call 021 552 0073 Amateur Sales. 0930-1730 hrs

After hours advice/sales/service 0836 771500 (until 2100 hrs daily)

WE WORK EIGHT DAYS A WEEK.

G1KZH G6KZH G4KZH G0KXT G4STG G8VIO G8AEO WE ALSO PURCHASE USED EQUIPMENT DEAD OR ALIVE!

A large SAE brings you our largest used list and information pack

PROFESSIONAL SALES ON 021 544 6767 OR 0836 282228 OR 0836 340888

International House, 963 Wolverhampton Road, Oldbury, West Midlands B69 4RJ













SWITCH



- RADIO-TEC - LOWE - AZDEN - JAYBEAM - BEARCAT JRC (UK DISTRIBUTORS)

SPECIALISTS IN DRESSLER ACTIVE RECEIVE ANTENNAS



50-1500MHz Now UPGRADED Sept 90

'N' Type Connection

Gain 11.5dB
Noise 3.0dB
Intercept point
3rd Ord
+ 21dbm



£163.00

Now with fully tuneable interface.

EXCITING NEW SHORTWAVE ACTIVE ANTENNA

ARA 60

30kHz to 60MHz up to 100MHz.

Size: 940mm high 64mm diameter

Gain: 11dB

Intercept point 3rd order + 44dbm

£163.00

Also a wide range of masthead pre-amps available for most V.H.F. and U.H.F. frequencies, including scanner pre-amps from £89.



191 FRANCIS ROAD LEYTON · E10 6NQ · LONDON

TELEX 8953609 LEXTON G PHONE 081-558 0854 081-556 1415 FAX 081-558 1298

24hr Hotline ansaphone No: 081-558 0854

OPEN MON — FRI 9AM — 5.30PM
OPEN SAT — 9.30AM — 4.30PM
INTEREST FREE HP FACILITIES AVAILABLE
MANY ITEMS PROMPT MAIL ORDER









Prices correct at time of going to press. Please phone for latest ounte.

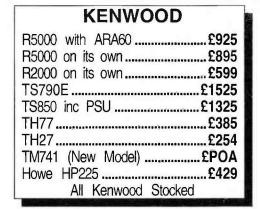
Or contact your local agent anytime on the following number: Terry (Biggleswade, Beds.) 0767 316431

IC24ET £299 SUPER OFFERS

ICOM IC781 IC970 E/H IC725 IC726 IC2SE IC2SET
IC765 5 ONLY £2175 ICR100
ICW2 NOW IN STOCK IC-R9000 inc
ARA60 + AR1500 £4000 ALL SPECIAL PRICES



LARGEST U.K. ICOM DEALER Authorised Kenwood Dealer



	£695 £259
SHINWA E BREA £32	KTHROUGH

LARGEST LONDON YAESU DEALER



NRD535 only

NRD535 with ARA60 £1115



STANDARD

C528 AX700 C112 C5608 FEW ONLY C500£299

COME AND VISIT OUR TOTALLY REFITTED LONDON SHOWROOM WE NOW HAVE AN EXTENSIVE RANGE OF PRE-OWNED UNITS

£1015

Mathematics For The RAE

Part 5

For those of you who would like the answers to the indices questions I left you with last time, here they are:

- (i) d (ii) a
- (iii) d (iv) c
- (v) b (vi) a
- (vii) d (viii) a *

With answer (viii) above there wasn't a possible answer. However, if you ignored the '[' ']' brackets then (a) was the answer. But if you didn't ignore them, then the answer would have been 10^2+4x10^3 . Our apologies for the confusion!

I'm sure you had them all correct, didn't you? Even the one we accidentally made more difficult!

Algebra Time

It's time to change the subject now, as we turn to Algebra. What does algebra mean to you? Is it a name that conjures up fear? A lot of people seem to go to pieces as soon as that word appears!

However, they don't seem to worry about simple formula like Ohms law, which is itself a bit of algebra. So why the difficulty?

Algebra isn't difficult, but we've got to start somewhere. The fear of algebra seems to stem from the use of letters instead of figures. The reason for using letters (or other symbols) is that by their use, a general statement can be made which can be used to solve real problems. This is done by substituting numerical values for the symbols used in the general statement or formula.

As I've said, algebra isn't difficult, but we've got to begin somewhere. So, to get to the level where formulae becomes meaningful, we must start by understanding simple algebra.

Simplicity Rules

Taking something really simple, such as: Y + Y = 2Y

If the answer isn't immediately obvious, then try reading it as 'one Y plus one Y equals two Ys'. Still not got it? Then how about 'one transistor plus one transistor equals two transistors', is that obvious? If we call a transistor 'Y' then we get the original Y + Y = 2Y, perhaps you've got it now?

That's why its called a general statement as 'Y' (or any other symbol or letter) can be used to represent anything we like.

Algebraically, we can write:

$$Y + Y = 2Y$$

as
$$1 \times Y + 1 \times Y = 1(Y) + 1(Y) = 2(Y)$$
.

Anything inside brackets (), sometimes called parentheses, is to be multiplied by whatever is immediately outside the brackets. For instance:

$$3(Y) + 6(Y) + 1(Y) = 3 x Y + 6 x Y + 1 x Y$$

= 3Y + 6Y + Y (one times Y is the same as just Y)
= 10Y.

Brackets (Parentheses) are also used to separate terms in algebra, so that there is less likelihood of errors. We'll discover more about this later.

Whenever symbols and/or figures are written exactly next to each other, they're considered as having to be multiplied together. Sometimes a full stop ('.') is used to represent the multiplication (or of course the 'x' or 'times' with which we are more familiar).

More often than not, no sign is used at all. This **ONLY** applies when terms are **MULTIPLIED** together. With the widespread use of computers in the office and home, the star '*' symbol is commonly used. This can sometimes clarify an 'x' (for multiplication) or an 'x', used as a term.

Addition And Subtraction

Additions and subtractions use the familiar + or signs. Of course, the letter Y (or y) is not the only letter used in algebra! My choice of Y was quite arbitrary as any letter or symbol can be used.

Different symbols are employed to identify different things. We can't add 3 rabbits to 4 cats, can we?

In algebra, this potentially difficult job could be written as:

3r + 4c, or 3x + 4Y (the 3 and 4 are coefficients). The rules for adding and subtracting in algebra

- (i) Write down the addition or subtraction to be made.
- (ii) Move the terms about to get everything of **ONE TYPE** together.
- (iii) Add (or subtract) the coefficients of the SAME TYPE terms.

Just to show you, here's an example of algebraic addition using the rules I've mentioned:

- (i) Add together 4a, 3b, 6c, 5b, 7a and 11c
- 4a + 3b + 6c + 5b + 7a + 11c
- = 4a + 7a + 3b + 5b + 6c + 11c
- = 11a + 8b + 17c (the answer)

Common Symbol

Where any symbol is common to two or more terms, it can be used as a multiplier outside a bracket as in:

$$4a + 7a + 3b + 5b + 6c + 11c$$

= $a(4 + 7) + b(3 + 5) + c(6 + 11)$

where coefficients of 'a' are grouped together, as are those of 'b' and 'c'. The answer is still 11a + 8b + 17c.

Another way of using brackets for the same example would be:

(4a + 7a) + (3b + 5b) + (6c + 11c) showing 'a', 'b' and 'c' terms more clearly. The answer would still have been the same!

Theory

This month Ray
Fautley G3ASG
finishes off on
indices and
decides that it's
time for a very
gentle introduction
to algebra. Ray
assures everyone
that there's no
need to be afraid
of this subject, as
it's quite userfriendly really!

Important Signs

It's VERY IMPORTANT in algebra that the + and - signs are always written, for if a sign is accidentally omitted then terms could incorrectly be multiplied together instead of being added or subtracted.

Well, that wasn't so bad was it? You can rest easy for now, as I'm not going to set any questions, but don't stop practising!

Theory

This month, the Rev. George Dobbs G3RJV starts probing and sniffing around electronic circuits, with the help of the common-garden diode!

Getting Started - The Practical Way

We've already looked at meters and multimeters and met the diode. Now I'm going to show you how a diode can become a useful, but simple, accessory using a multimeter. But let's begin with a look at a classic application for the diode in that old favourite, the crystal set.

Receiver Circuit

The circuit, Fig. 1(a), is the classic circuit of a 'crystal set'. It employs a suitable (long!) antenna and earth connected to a tuned circuit consisting of a coil, L1, and a variable capacitor C1, which 'gathers' and tunes the radio signals.

A diode, D1, detects the signal and extracts the required audio (sound) signals which can then be heard on a pair of high impedance headphones. The capacitor across the headphones shunts unwanted radio signals to earth.

Simple Radio

The crystal set got its name because the original receivers, built in the 1920s, used lead-ore (Galena) or other crystalline materials for the detector. It's a very simple circuit and the result is a very basic radio receiver.

No batteries are required. The receiver is powered by the radio signals themselves. However, the audio output is low, even with a good signal strength and it requires a decent antenna.

With only one simple tuned circuit to select the required signal, it also has difficulties in 'sorting out' individual stations. Despite the disadvantages, crystal sets do work, and they're fun. If you have never built one, you must!

The coil, L1, can be approximately 80 turns of enamelled copper wire of about 0.4mm (24-28 s.w.g.), closely wound on a toilet roll former (wait until the roll is finished please!). The tuning capacitor, C1, can be any variable capacitor of around 500pF. If you don't have one, the Maplin FT78K is suitable.

Any ordinary diode will work, but if you wish to be precise and use a germanium diode, the OA91 (Maplin QH72P) will do. The capacitor can be a disc ceramic type. For best results, the headphones must be a high impedance type.

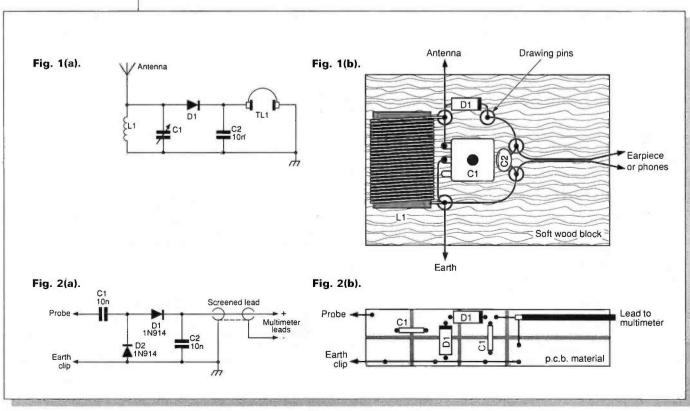
Modern, low impedance 'phones (portable cassette types) will not work very well. The receiver can be laid out like the circuit diagram. You can then build it by soldering the parts onto brass drawing pins, pushed into a piece of soft wood, as in Fig.1.(b).

Another Application

The crystal set 'detector' is only one application of the diode. Another variation of the idea can prove useful when you're building and testing radio circuits. It can then be used to detect whether a radio frequency signal is present and check its relative strength.

The circuit, Fig. 2(a), shows a diode probe. This is for use with a meter, enabling r.f. (radio frequency) signals to be detected and measured.

The circuit has two diodes. The first, D1, works like the crystal set diode, producing a positive voltage at the cathode (the marked end) when a signal is detected. The second diode, D2, doubles on this action by producing a negative voltage at the anode (the unmarked end) in the presence of a signal. Since both positive and negative-going parts of the signal waveform are detected, this probe gives what is called a peak-to-peak reading of the signal.



Probing The Works

Now it's time for us look at the action of the whole circuit. You'll see that one side of the probe is connected to the earth (or ground) of the circuit to be measured.

The part of the circuit to be tested, is connected via a stiff wire probe. The capacitor, C1, couples the signal to the diodes. It also blocks any d.c. voltages present at the testing point. Remember that the capacitor allows an alternating current (the signal is a.c.) to pass, but blocks any d.c.

This characteristic is also used by C2. This action does not affect the d.c. voltages produced by the diodes, but it 'shorts out' any remaining signal from D1 and D2.

Following rectification, the signal will have been changed into a d.c. voltage which can be measured by a multimeter. The positive supply will be at the cathode end of D1, and the negative side at the earth end of the probe.

The probe is connected to the multimeter by means of a screened lead which can be made from coaxial cable. Diode probes are often used near circuits which can radiate r.f. signals. These can be picked up by the meter leads, producing confusing readings.

The illustration, Fig. 2(b), shows a simple way to build a diode probe. It's built by surface mounting the components onto a narrow piece of blank p.c.b. material. The layout is shown with the copper side up. The lines on the board are made by carefully drawing a hacksaw blade across the surface of the copper. This method produces a series of 'pads', as in Fig. 2(b).

It only takes three or four firm strokes of the saw blade to cut through the thin layer of copper, so be careful! The size of the board is not very critical, and mine was 70mm long by 10mm wide. This makes the pads only 5mm thick, just enough for the components.

Inspect the channels for burrs and slivers between the pads before making any connections. Then clean the p.c.b. with soapy water after de-greasing it by using a scouring powder.

The soldering connections are clearly shown in Fig. 2(b). It's essential to get D1 and D2 connected the right way round in the circuit. The small bar painted on one end of the diode indicates the cathode end of the component.

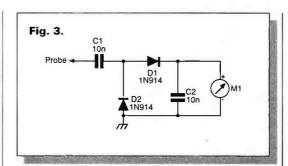
I used 1mm (20s.w.g.) tinned copper wire for the probe, but any scrap stiff wire will do the job. The braiding on the screen wire must be exposed by cutting back the plastic sheath. This is then pulled away from the inner conductor and twisted to form a pigtail and soldered carefully to the p.c.b. The next job is to fit plugs suitable for your meter, on the other end of the lead.

When I want to make measurements, I use a lead with crocodile clips at either end, connected to the probe earth pad. Finally, due to the way the p.c.b. is made, you should ensure that all the pads at the 'earthy end' of the probe are connected together.

Probing About

Using the probe is easy, as you only have to connect it to your multimeter, set to a voltage range. The range selected will depend upon the signal level in the circuit to be measured.

Unless you're testing transmitter power stages, the



range selected will be in the order of a few volts. If the reading is very low, a mA or even μ A range can be used to tune or peak low level signal circuits,

An easy way to test the probe, is to apply it to an audio signal. Try connecting the probe across a loud speaker with the multimeter on a low voltage range. It should produce a reading which will vary with the loudness of the signal.

One interesting version of this circuit, called a 'sniffer', is shown in **Fig. 3**. It's basically the same circuit, but this version uses a small, surplus tape recorder meter of around $200\mu A$ full-scale deflection (f.s.d.).

If you can't find a surplus meter, the Maplin LB80B will do the job. The whole circuit can be built on the terminals at the back of a suitable meter if required.

Relative Strength

The sniffer is only designed to show that r.f. is present and give a relative indication of its strength. A short length of wire, connected to C1, will provide a suitable antenna. There are no ranges or sensitivity adjustments in this circuit. The length and placement of the probe wire is used to get a suitable reading.

In the past, I've used the sniffers for field strength meters when working portable away from home, or when tuning up my mobile whip. An r.f. sniffer is a handy item to have around. If you don't build one now, you may find you'll do so later when the need arises. Keep building, and I'll see you next time.

PW

Shopping List

Crystal Set: Variable capacitor 300 to 500pF, (Maplin FT78K).

Diode OA91 (Maplin QH72P), 10nF disc ceramic capacitor (Maplin BX00A), enamelled copper wire, high impedance headphones, brass drawing-pins, connecting wire and solder and wood for base-board (see text).

RF Probe and Sniffer: Diodes D1, D2 1N914 type or similar (Maplin QL71N), C1/C2 10nF disc ceramic type. Blank p.c.b. material, screened lead, crocodile clip. For sniffer: surplus meter or Maplin LB80B.

M COMMUNICATIONS LTD—

CHATHAM ROAD, SANDLING, MAIDSTONE ME14 3AY Tel: 0622-692773, 762274 Fax: 0622-764614 Tlx: 965834 All prices subject to change

Item	SCANNERS & RECEIVERS	Drice	P/P	ltem	WIDE BAND ANTENNA	NS Price	P/P
R900K R2000	Seanning RX 8-1300MHz Scanning RX 8-1300MHz Scanner RX 25-1300MHz hand held Scanner RX 25-1300MHz hand held Scanner RX 25-130MHz Base/Mobile Wideband RX Wideband RX 60-950MHz Airband VHF & UHF Handheld Airband 108-136MHz General Coverage HF Receiver	incl. VAT £235.00	£10.00 £10.00	AH 7000		i-+11/AT	€5.00
12000 VT500 VT6000	Scanning Hx 8-1300WHz. Scanner RX 25-1300MHz hand held. Scanner RX 25-13.MHz Rass/Mohile	£249.00	£10.00 £10.00 £10.00	YADC 2 DSC 8 SC3000	Discone 25-1300MHz Discone 14-1300MHz Discone TX/RX 7-6800MHz Discone 300-512MHz	£84.41 £25.50 £65.99	£5.00 £5.00
)0)0	Wideband RX	£510.00	£10.00 £10.00	303000	Discone 300-312MHZ	103.33	10.00
9600(M) 5	60-950MHz	£520.00	£10.00 £10.00		ICOM		
00	Handheld Airband 108-136MHz	£178.00	£10.00 £10.00	h	ICOM	Orina	P/P
00 25	General Coverage HF Receiver	£895.00	£10.00 £10.00	Item	Description HF All Band, General Coverage Rx 12V MF ALL Handportable with Nicadicharge. 2M FM Handportable with Nicadicharger 2M FM Mobile 25W 20 Memo 12V. 2M FM Mobile 45W 20 Memo 12V. 2M Transceiver SSBF/M/CV 100W 12V 70CM FM Handportable inc Nicadicharger 70CM FM Handportable inc Nicadicharger 70CM FM Handportable inc Nicadicharger Automatic Antenna Tuner 100W Automatic Antenna Tuner 500W 2M/70CM FM Handportable	Price incl.VAT	
1	Hand portable Receiver	£399.00	£10.00	IC-751A IC-735	HF All Band, General Coverage Hx 12V HF All Band, General Coverage Rx 12V	£1535.00 £1000.00	£13.00 £13.00
8800	General Coverage HF Receiver General Coverage HF Receiver	£875.00 £649.00	£10.00 £10.00	IC-726 IC-725	HF All Band, General Coverage Rx + 6m HF All Band, General Coverage Rx 12V	£1015.00 £779.00	£13.00
				IC-2SE IC-2SET	2M FM Handportable with Nicad/charger	£279.00 £299.00	£6.00
	BUTTERNUTT (U.S.A.) Description	Crino	0.0	IC-2GE IC-228E	2M FM Handportable with Nicad/charger 2M FM Mobile 25W 20 Memo 12V	£269.00 £299.00	£6.00
rem VX		Price incl.VAT	P/P	IC-228H IC-275H	2M FM Mobile 45W 20 Memo 12V 2M Transceiver SSB/FM/CW 100W 12V	£1090.00	£6.0
V	6 Band Vertical. 80/40m Vertical 18 & 24MHz Add on Kit. HF6V Raddi Kit. Mounting Post HF6 & HF2 HF2V 20m Add on Kit. HF2V 30m Add on Kit. HF2V 30m Add on Kit. 160m Add on Kit on HF6 & HF2 3dB 2m Colinear 5 Band Mini Beam	£183.03	£5.00 £10.00	IC-4SE IC-4SET	70CM FM Handportable inc Nicad/charger	£324.00	26.0
111	18 & Z4MHZ Add on Kil. HF6V Radial Kit.	£37.66	£3.00 £3.00	IC-4GE IC-AT150	70CM FM Handportable Inc Nicad/charger Automatic Antenna Tuner 100W	£359.00	£6.00 £10.0
S MRK	Mounting Post HF6 & HF2 HF2V 20m Add on Kit	£12.87 £34.66	£2.00 £3.00	IC-AT500 IC-W2E	Automatic Antenna Tuner 500W. 2M/70CM FM Handportable	£535.00 £395.00	£10.0 £6.0
MRK R160S	HF2V 30m Add on Kit	£34.66 £65.90	£3.00 £3.00	-			
ICV ICVS	3dB 2m Colinear 5dB 2m Colinear	£73.07 £83.07	£6.00 £6.00		KENWOOD		
5B	5 Band Mini Beam	€267.29	£10.00	ltom	Dintin-	Price	P/P
	CUSHCRAFT (U.S.A.)			Item	Description	Price incl.VAT	
Item	Description	Price	P/P	TS950S TS850S	Standard version of 1595050. NEW HF Transceiver 12V DC.	£2,999.00 £1,325.00	£10.0 £10.0
WB			£5.00	TS950SD TS140	NEW Transceiver HF 9 Band Gen Cov. TX/Rx	£880.00	£10.0
ICD	Cushcraft 15-3CD 3E1 25m Beam	£143.94	£13.00 £13.00	PS50 AT230	H/Duty PSU All Band ATU/Power Meter.	£235.00 £208.67	£10.0
CD CD	Cushcraft 124WB VHF Beam Anten. Cushcraft 15-3CD 3E1 25m Beam Cushcraft 15-4CD 4E1 15m Beam Cushcraft 20-3CD 3E1 20m Beam Cushcraft 20-4CD 4E1 20m Beam Cushcraft 15E1 2m Yagi Antenna 18 Element 2m Boomer Cushcraft 3 Ele Tribander SS. Cushcraft 4 Ele Beam Autenna	£244.24	£13.00 £13.00	TH25 TH45	Standard version of TS950SD Standard version of TS950SD NEW HF Transceiver 12V DC NEW HF Transceiver 12V DC NEW Basic en Cov. TV/Rx. HF Us PS All Band ATU/Power Meter NEW 20m H/Held NEW 70cm H/Held NEW 70cm H/Held 2m H/H 2m H/H 2m H/H Keyboard 2m 25W M/M Mobile NEW 2m/70cm FM Mobile 2m/70cm FM Mobile 2m/70cm FM Mobile NEW 2m FM Mobile 50/10/5W. NEW 70cm FM Mobile 35/10/5W.	£254.00 £275.00	£10.0
WB 8XL	Cushcraft 15E1 2m Yagi Antenna	£101.17	£13.00 £13.00	TH75 TH205	NEW 2m/70cm/H/Held	£395.00 £215.26	£10.0
SS	Cushcraft 3 Ele Tribander SS.	£331.79	£13.00 £13.00	TH215 TR751	2m H/H Keyboard 2m 25W M/M Mobile	£252.13 £610.00	£10.0
S 0-6 8	Cushcraft 6m 6 Ble Beam Antenna	£186.32	£13.00	TM701 TM721	NEW 2m/70cm FM Mobile	£455.00 £675.00	£10.0
X2B X450B	Cushcraft VHF Vertical Antenna	£46.42	£13.00 £4.00	TM231E TM431E	NEW 2m FM Mobile 50/10/5W	£295.00 £325.00	£10.0 £10.0
5	Cushcraft AV5 Trapped Ven Ant	£47.64 £155.89	£4.00 £13.00				
3 N	Cushcraft 3 Ele Tribander SS Cushcraft 4 Ele Beam Antenna Cushcraft 6m 6 Ele Beam Antenna 8 Band Vertical. Cushcraft VHF Vertical Antenna Cushcraft VHF Beam Cushcraft AV5 Trapped Vert Ant. Cushcraft 10, 15 & 20m Dipole. Cushcraft 10, 12 & 17m Dipole. Cushcraft Lightning Arrestor Cushcraft 12 Wave Vert 10-20m 3 Element Monobander	£162.80	£13.00 £13.00		TEN TEC (U.S.A.)		
C1 C2	Cushcraft Lightning Arrestor Cushcraft Lightning Arrestor	£6.58 £6.58	£1.00 £1.00	Item	Description	Price	P/P
C4H	Cushcraft Lightning Arrestor	£22.78 £269.41	£1.00 £5.00			incl MAT	Fit
N3	3 Element Monobander	£129.46	£13.00	TT 563 TT 585	Omni V HF Transceiver CW/SSB/FM 200 9 bands Paragon General Coverage HF Transceiver 200W	£1,839.00	-
	MFJ (U.S.A.)			TT 961 TT 282	Omn V HF Transceiver CW/SSBFM 200 9 bands Paragon General Coverage HF Transceiver 200W Power Supply for Omn, Paragon 6.3MHz 250Hz Filter 6.3MHz 1800Hz Filter 6.3MHz 1800Hz Filter 9.0MHz 1800Hz Filter 9.0MHz 250Hz Filter 9.0MHz 250Hz Filter 9.0MHz 250Hz Filter 9.0MHz 250Hz Filter 9.0MHz 260Hz Filter 9.0MHz 260Hz Filter FM Transceive Module for Omni 8. Paragon 9.0MHz 2 KHZ Filter Titan Linear 1 5kW 160-10m Hercules II 500W Solid State 160-10m Hercules II 500W Solid State 160-10m Hercules II Fower Supply 100A 13.8V Ten Tec Electric Hand Microphone Ten Tec Electric Hosk Microphone Ten Tec ATU 200W 1T match 160m-10m Ten Tec ATU 200W 1T match 160m-10m	£215.00 £65.63	£2.0
ltem .	Description (O.O.A.)	Price	PIP	TT 285 TT 288	6.3MHz 500Hz Filter 6.3MHz 1800Hz Filter	£65.63	£2.0
J1701		incl VAT	£3.00	TT 1140	9.0MHz 500Hz Filter	£16.34 £65.63	£2.0
J1704 J202B	4 Position Ant Switch RF Noise Bridge	£67.86 £71.54	£3.00 £3.00	TT 218	9.0MHz 1800Hz Filter 9.0MHz 250Hz Filter	£65.63	£2.0
J204B J260	Antenna Noise Bridge	£95.70 £33.19	£3.00 £2.00.	TT 256	9.0MHz 2 4KHz Filter	£65.63	£2.0
J401B J407B	Econo Keyer Kit Flectronic Keyer	£60.52 £80.45	£3.00 £3.00	TT 425E TT 420	Titan Linear 1 5kW 160-10m Hercules II 500W Solid State 160-10m.	£2,257.00 £839.00	£20.0 £10.0
J422B J422BX	Electronic Morse Key Bencher Electronic Morse Keyer W/O Bencher	£149.43	£3.00 £3.00	TT 9420 TT 700C	Hercules II Power Supply 100A 13.8V Ten Tec Electret Hand Microphone	£660.00 £32.72	£10.0
J484C J722	Grandmaster Memory Keyer	£165.85	£3.00 £3.00	TT 705 TT 238	Ten Tec Electret Desk Microphone. Ten Tec ATU 2.0kW 'L' match 160m-10m	£66.45 £369.55	£3.0
J723 J752C	CW Siter	£49.60	£3.00 £3.00	TT 254	Ten Tec ATU 200W 'T' match 160m-10m	£156.60	€6.0
J815 J840	SWR Meter 2kW	£80.45	£3.00 £3.00 £2.00				
J840 J841 J901B	6-way Antenna Switch 4 Position Ant Switch RF Noise Bridge 300W Dummy Load Econo Keyer Kit Electronic Keyer Electronic Morse Key Bencher Electronic Morse Keyer W/O Bencher Grandmaster Memory Keyer CW/SSP Filter CW/Filter Tunable Filter SWR Meter 2kW 2m Wattmeter 2m In-line Wattmeter 200 Wat ATU	£43.05	£2.00		YAESU		
J931 J931			£6.00 £6.00	Item	Description	Price	P/P
J945C	Versa Tuner 11 Mobile	£107.72	£6.00 £6.00	FT1000	HP Transceiver	£2,995.00	£10.0
J949D J962B/C	Aminical Ground 300 Wait Basic Tuner Versa Tuner 11 Mobile De Luxe 300W ATU 1.5kW ATU 1.5kW ATU	£172.88 £265.12	£10.00	FT767 FT747GX FT757GX	HF Transceiver Budget HF Transceiver	£1,599.00 £659.00	£10.0
J986	1.5kW Roller Inductor Tuner	£323.93	£10.00	FP700	Mk II HF Transceiver 20A P.S.U.	£969.00 £223.75	£10.0
	LOADS & SWITCHES			FC700 FP757HD	Manual ATU Heavy Duty 2m PSU	£152.24 £264.37	£6.0
tem	Description	Price	PIP	FT290 FT690	Mk II Super 290 2m Mullimode 2.5W	£429.00 £399.00	£6.0 £6.0
)			£2 00	FT411 FT811	New 2m H/H Keyboard New 70cm H/H Keyboard	£225.00 £239.00	€4.0
0	Toyo 100W 1-500MHz Dummy Load	£46.72 £68.44	£3.00 £3.00	FT470 FT23R	New 2m/70cm Dual Band H/H. 2m Min: H/H	£389.00 £209.00	£4.0
2	Texpro 1.5kW 160-10M Dummy Load Kovo Coaxial switch 2 way 1.0kW	£77.17 £23.03	£3.00 £2.00	FT73R FNB9	70cm Mini H/H Nicad Battery Pack (23/73)	£229.00 £29.37	£4.0
450M 450N	Toyo Coaxial Switch 2 way 2.5kW 1-1500MHz SO239	£18.50 £26.00	£2.00 £2.00	FNB10 FT990	Nicad Battery Pack (23/73)	£35.25 £1,849.00	£2,0
AE UHF AE VHF	15/50W 1-500MHz Oummy Load. Toyo 100W 1-500MHz Dummy Load. Toyo 200W 1-500MHz Dummy Load. Texpro 1.5kW 160-10M Dummy Load. Koyo Coaxial Switch 2 way 1.5kW 1-1500MHz SO239 Toyo Coaxial Switch 2 way 2.5kW 1-1500MHz SO239 Toyo Coaxial Switch 2 way 2.5kW 1-500MHz 'N UHF 3 position Antenna Switch 'N VHF 3 position Antenna Switch 'SO239'.	£26.64	£3.00 £3.00	FT5200	Description HP Transceiver HF Transceiver Budget HF Transceiver Mk ii HF Transceiver 20A P.S.U. Manual ATU Heavy Duty Zm P.S.U. Mk II Super 290 Zm Mullimode 2.5W Mk II 6m M/Mode 2.5W Mk II 6m M/Mode 2.5W Me Zm HH Keyboard New 70cm HH Keyboard New 70cm HH Keyboard New Zm/70cm Dual Band H/H Zm Mini H/H 70cm Mini H/H 70cm Mini H/H 70cm Mini H/H Nicad Battery Pack (23/73) Nicad Battery Pack (23/73) All Mode 160 10M Gen. Coverage RX 2M/70cm Dual Band Transceiver 50/40W	£639.00	€6.0
	VSWR/POWER METERS	***·-	20.00				
ltem	Description	Price	P/P	Item	ROTATORS	Price	PIP
60			£2.00	AR40		incl. VAT £226:53	£8.
70	Koyo 7/40/400W 140-460MHz Koyo 5/20/200 1.8-1300MHz	£125.00 £125.00	£3.00	CD4511 HAM4	Hy Gain for up to 8.5 sq. ft. wind load	£310.98	83
100	Koyo 2KW 1.8-60MHz Diamond 1 6-60MHz 30W/300W/3kW	£79.98	£2.00 £3.00	T2X	Hy Gain lor up to 20 sq. ft. wind load	£504.81	£8.0
200	Koyo 15/60W 2m In-Line VSWR Koyo 740/400W 140-460MHz Koyo 5/20/200 1.8:1300MHz Koyo 2KW 1,8-60MHz Damond 1.6-60MHz 30W/300W/3kW Diamond 1.8-200MHz 5/20/200W Diamond 140-525MHz 15/50W handheld	£65.00	£3.00 £2.00	2303 G400RC	Yaesu Round 360° metre	£182.85	₹6.0
400	Didition 140-325Wife Forott Hallando	130.15	12.00	G600RC AR200XL	Offset lead unit. 3 wire, rotary dial control	£240.00 £50.57	£6.0
				G250 KS050	Hy Gain for up to 3 so, ft. wind load Hy Gain for up to 8 5 so, ft. wind load Hy Gain for up to 15 so, ft. wind load Hy Gain for up to 20 so, ft. wind load Sky King Light Duly Rotator Yaesu Round 360° metre Yaesu Round 360° metre Yaesu Round 360° metre Yaesu Round 360° Offset lead unit. 3 wire, rotary dial control Yaesu twist and switch control Kenpro Stay Beaning Yaesu Rotator lower mast clamp	£/9./5 £20.39	£3.0 £3.0
				GC038	Vacco Datatos lavios mant alama	£17 35	Fre.

— we have over 1000 items in stock. We are located just off the East Junction 3, M2 and Junction 6, M20. Follow the signs to SANDLING.



Instant credit available
Mail/Telephone order by cheque or Credit Card
(E&OE)



OPEN TUES SAT. 9,30 5.30 (CLOSED MONDAYS)

STOCK ITEMS USUALLY DESPATCHED WITHIN 24 HRS:





The PW Robin Frequency Counter Part 2

Before we continue, there are some corrections to be made from last month. In Fig. 1.3 of the first part of the article, the centre pole of S1b should be shown connected to +5V, not left floating as shown.

In the parts list, this switch should have been described as double pole changeover (d.p.c.o.) not s.p.c.o. There were some supply rail labels missing in the circuit diagrams of Fig. 1.2 and Fig. 1.3. Pin 16 of ICs1-3 should be shown as connected to +5V, as should pin 13 of IC6. The junctions of R25, 23, 21 and R19 should also be shown connected to +5V. Sorry about that!

Building Stage

Let's begin the construction with the main p.c.b., starting by placing all the links on the board. You should use insulated wire links if there is a possibility of a short circuit.

Don't forget to thoroughly check the positioning of these links as many are under i.c.s, and any mistake will be very difficult to correct afterwards. You'll also see that many components are soldered to both sides of the p.c.b., so they can provide low impedance earth paths. Sockets are used for all i.c.s except for the prescaler chip, IC5.

The next stage is to fit all the resistors, capacitors and diodes. The choke, RFC1 is made by winding four turns of enamelled copper wire (diameter about 0.3mm) on a ferrite bead.

After fitting RFC1 on the board, the transistors, crystal, trimmer, p.c.b. pins, fuse-holder and fuse are mounted and soldered. Don't overheat the crystal and trimmer as both are easily damaged. Now you can, with the exception of IC3 & 5, fit all the i.c.s into their sockets, making sure they're the right way round!

Display Board

Following the methods I've mentioned, you can now make up the display board. Make sure that the seven segment displays are the right way up. The decimal points must be at the bottom. The resistors R1 and 17, are fitted on the track side of the p.c.b., with insulating sleeves over the end wires.

The display board can then be fitted to the main p.c.b. Line up the display board with the right hand edge of the main board, and at right angles to it. The next stage is to check that the holes for the limiting

resistors line up with the 4511 driver i.c.s. You should carefully position the display board, so that the holes are no less than 3mm above the surface of the main board.

When you are satisfied with the alignment, make two small solder joints to hold the two p.c.b.s together. Re-check the alignment, and solder the boards securely together. Fit all the limiting resistors (fitted with insulated sleeving), starting from the bottom.

Testing Time

Now it's time to start testing. Start by temporarily mounting the 5V regulator to a heatsink, attaching it to the main board with the shortest leads possible. You should then check for 5V on each of the i.e.s. Finally, and assuming everything's in order, you should remove power and make the following temporary links:

(a) IC3 pin 7 and IC3 pin 10 to 0V

(b) IC7 pin 15 to IC2 pin 5.

Now you can re-apply the power. The display should now light up and the right hand (units) digit should increment by one every second. If it doesn't, check, with an oscilloscope, that the clock is running or by listening on an h.f. receiver.

The display should continue to increment by one count per second. Leave this connection until you have checked the last three digits for correct counting and display.

Remove power and transfer the link from pin 5 of IC3 to pin 10. Re-apply power and verify that the display counts at approximately one thousand, every four seconds or so.

Allow the system to count, until all digits have been checked out. This takes time, but it does help in testing both the display and counter sections. Any miscounts are usually caused by solder bridges between pins, or by dry joints which cause non-displaying segments.

Setting Up Inputs

To set up the input, you should switch off the power and fit IC3 and IC5. Switch on again and check the d.c. voltage at the collector of TR1. This should be in the range 2.5 - 3.0V. If it's not, you should adjust the value of R5 to correct this reading. Increasing the value of R5 will increase this voltage and vice versa. The

After describing the circuitry in the first part of the PW Robin, Mike Rowe G8JVE gets into the 'nitty gritty' and describes the assembly of the frequency counter.

Addenda

Transistor TR1 (BFR34A) may be difficult to source. A BFR90/90A may replace it. Similarly with TR2 (BF241), a BF167/198, or similar, may be substituted. A kit of PW approved electronic components are available for the price of £46 inclusive of post and packing, from: DJ Electronics 46 Ensbury Park Road, Winton, Bournemouth BH8 2SL Tel: (0202) 515073 The crystal, switch and BNC sockets are included, but not the case or cabling.

Fig. 2.1: The component side of the PW Robin's display p.c.b. The processor and prescaler circuits are on the lower, double-sided portion of the board.


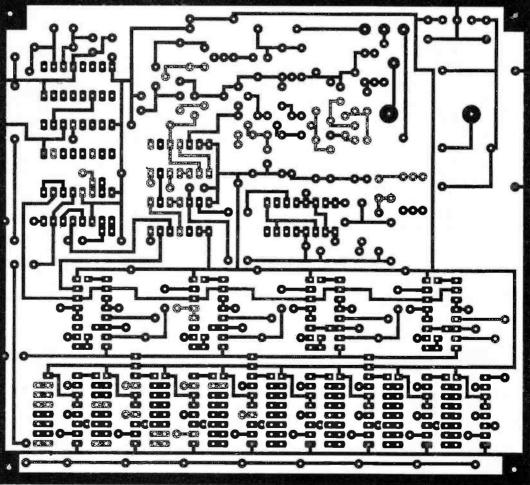


Fig. 2.2: The track pattern side of the PW Robin frequency counter. See Fig. 2.3 for the position of the links on the component side of the p.c.b.



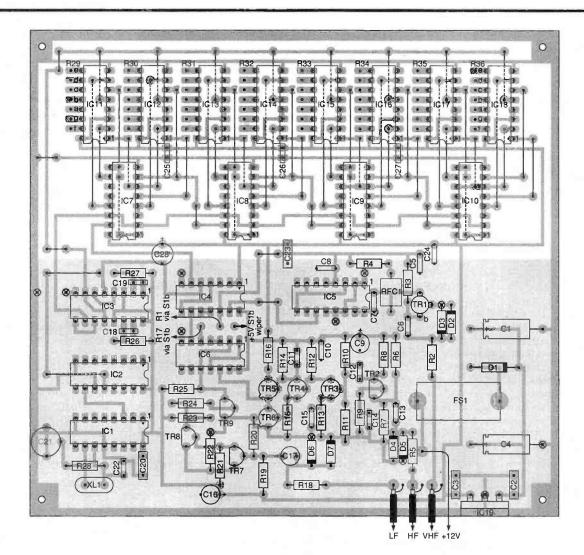
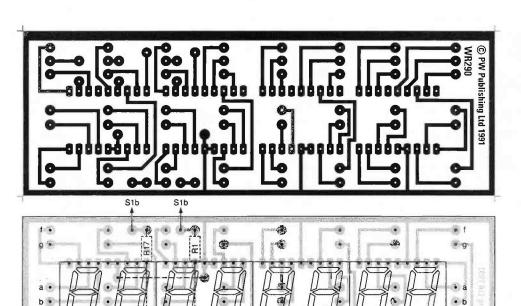


Fig. 2.3:
Component
placing on the
p.c.b. It's essential
that the links
shown are made
first, as some pass
under other
components. The
links in the
'ground plane'
area should use
insulated wire.



*

• d • e R29

Fig. 2.4: The display board, track and component overlay. The links should be made first. Resistors R1 and R17 are fitted on the track side of the p.c.b.

d

Table 1: The measured voltages, obtained from the working PW Robin. All voltages in the prototype unit were measured with a +5V rail and no signal input.

Acknowledgements.

My thanks go to STS

Communications and

G4UAW for the help,

equipment to produce

the prototype.

assistance and use of test

Table 1

	E	В	С
TR1	0.0	0.7	2.8
TR2	0.1	0.8	3.7
TR3	0.02	0.72	1.5
TR4	0.75	1.5	0.85
TR5	0.0	0.75	0.14
TR6	0.14	0.85	4.9
TR7	0.1	0.8	0.8
TR8	0.1	8.0	1.4
TR9	0.0	0.7	0.0

values in **Table 1** are the value of voltages found in the prototype and may be used as the basis of any fault-finding.

Counting For Real

The next job is to temporarily wire up the 5V side of S1, and reconnect the power. The display should now only show zeros. If it doesn't display all zeros, check for the presence of the reset and latch pulses.

You can now feed a signal to the h.f. and l.f. inputs in turn. But don't forget that the displayed frequency may not be correct, as the unit still has to be calibrated.

The next stage is to remove the 5V supply to the l.f./h.f. section and connect up the v.h.f. side of the circuit. Check that the display still shows a frequency, but at a figure of one tenth the previous value displayed.

Calibration

To calibrate the counter, a known frequency must be used. A crystal calibrator checked against a 'standard' signal is suitable. To set the calibration, you should adjust the trimmer C21, to give the correct frequency on the display.

Casing The Counter

Don't forget to allow for the height of the mounting pillars when cutting the slot on the front panel for the displays. Also, you shouldn't forget to allow for the thickness of the display filter when you're drilling the mounting holes for the p.c.b.

Modifications

If you only want to use the Robin as an l.f./h.f. frequency counter, omit all components associated with TR1 and IC5. You should then permanently connect pin 5 of IC6 to 5V.

With this variation, S1 needs only to be an s.p.s.t. type, switching the 12V input. This will reduce the cost by about £10, and leave you with a counter capable of counting up to approximately 40-50MHz.

Happy Counting!

PW

Radio Diary

* Practical Wireless & Short Wave Magazine in attendance

- *July 13: The Cornish RAC will be holding their rally at Penair School, St. Clements, Truro. All the usual attractions, refreshments, free parking, etc. Doors open 10am, 9.30am for the disabled. Talk-in on S22. Rolf Little Tel: (0872) 72554.
- *July 14: The Sussex Amateur Radio & Computer Fair will again be held at Brighton Racecourse. All the usual traders and other attractions will be there. Doors open at 10.30am. Ron Bray G8VEH. Tel: (0273) 415654 office hours.
- July 21: The 8th McMichael rally and car boot sale takes place at the Haymill Youth and Community Centre, Burnham Lane, Slough (near Burnham railway station). Starts at 10.30am and admission is £1. The car boot sale is £6 per pitch on the day. There is free parking on site and talk-in is available on S22. Neil G8XYN on (0628) 25952.
- July 21: The Colchester Mobile rally will be held at the Sports & Leisure Centre, Brinkley Lane, Colchester. Easily accessible site with free car parking and an extensive area under cover for traders and radio societies.
- July 28: Rugby ATS have their annual Car Boot Sale, venue to be advised nearer the time. The event opens at 10am and talk-in will be provided by GB8CBS on S22. Kevin G8TWH on (0203) 441590.
- *July 28: The Scarborough ARS will be holding their annual rally at The Spa, South Foreshore, Scarborough. Doors open at 11am until 4pm. Many trade stands, large Bring & Buy, Tombola, licenced bar and refreshments. Morse tests followed by a demonstration by the North Yorkshire Morse test team. Entrance 50p including a prize draw. Ian Hunter G4UQP (QTHR). Tel: (0723) 376847.
- August 11: The 32nd Annual Derby Mobile rally will take place this year at a new venue, Littleover Community School, Rykneld Road, Littleover, Derby. The school is situated on the A5250 road, just north of its junction with the A38. Talk-in on 144MHz. All the usual attractions, including the famous monster Junk Sale. Martin Shardlow G3SZJ, QTHR. Tel: (0332) 556875.
- *August 11: Hamfest 91 will be held at the Flight Refuelling Sports & Social Club Grounds, Merley, Wimborne, Dorset. The event opens at 10am and will feature a Bring & Buy, trade stands, radio and electronics car boot sale, craft fair, field displays and attractions for the whole family. Special disabled parking is available in the grounds and overnight camping can be arranged. John GDAPI. Tel: (0202) 619649, Rob GGDUN. Tel: (0202) 479038.
- August 18: The West Manchester Radio Club's 'Red Rose Rally' will be held at the Bolton Sports & Exhibition Centre, Silverwell Street, Bolton (town centre). All the usual trade stands, societies, Bring & Buy, etc. All at pavement level, with facilities for the disabled. Refreshments and bar available all day. Doors open at 10.30am for disabled and 11am for the general public. Admission £1, children free. Dave G1100 on (0204) 24104 evenings only.
- September 1: Preston ARS will be holding their 24th Annual Rally at the University of Lancaster, as in previous years. Godfrey Lancefield G3DWQ, QTHR. Tel: (0772) 53810.

- *September 1: Telford amateur radio rally will be held at the Telford Exhibition Centre, Telford Centre, Shropshire. Doors open 11am (10.30 disabled). John Bumford GOGTN, 19 Bewdley Avenue, Monkmoor, Shrewsbury SY2 5UQ.
- September 8: Vange ARS will be holding their annual rally at the Laindon Community Centre, Laindon High Road/Aston Road, Laindon, Basildon, Essex. The centre is only a short walk from Laindon Station (British Rail) on the Fenchurch Street to Shoeburyness Line. Doors open from 10.30am to 4.30pm with admission at 50p. The rally will include many traders, Bring & Buy, refreshments and a free raffle. Talk-in is on S22. Approach roads will be signposted. Doris Thompson on (0268) 552606.
- *September 8: The Lincoln Hamfest will be held at the Exhibition Centre, Lincolnshire. Doors open 10.30am to 5.30pm (10am disabled). Sue Middleton, 14 Toronto Street, Lincoln.
- *September 8: The Scottish Amateur Radio Convention will be held at The Northern College of Education, Gardyne Road, Dundee. Parking available for 1000 cars. Alan Glashan GM4JCM, 35a Lochinver Crescent, Dundee DD2 4UA.
- *September 15: The BARTG Rally will be held at Sandown Exhibition Centre, Esher, Surrey. Located close to London, it is a 10-minute drive from the M25 (junction 10) and is not far from the M3, M4 and M40. Free parking for over 5000 cars. Dn-site catering, hot and cold meals, snack, beverages and licensed bar. Doors open 10.30am to 5pm, admission £1 for adults and DAPs, with children under 14free if accompanied by an adult. Talk-inon S22. Peter Nicol G8VXY, 38 Mitten Avenue, Rubery Rednal, Birmingham B45 0JB. Tel: 021-453 2676.
- September 15: The East of England radio rally will be held in the ICI Building, The East of England Showground, Oundle Road, Peterborough. Admission is £1, doors open 10.30am (10am for the disabled). There's a main traders' hall with bar and catering, a traders marquee with Bring & Buy, separate outside area with flea market plus radio and electronic car boot sale. Various other attractions Which-Kit Car Show, Caravan Club Rally, Banger Racing, Golf Driving Range & Go-Karts, Nene Park & Nene Valley Railway, acres of free parking. Nigel G1ARV. Tel: (0733) 78685.
- *September 15: The Bristol Radio Rally will be held at Brunel's Great Train Shed, Temple Meads, Bristol. D. Farr (0272) 839855.
- *September 22: The Norfolk Amateur Radio, Computer & Electronics Rally is being held in Swardesdon, about 8km south of Norwich. The rally itself will be held within the grounds of G3LD1. All normal trade stands will be attendance along with a Bring & Buy, food and drink, etc. Talk-in will be available on S21 and the gates are open between 1000 and 1600. G40NF. Tel: (0603) 747782.
- *September 22: The Centre of England Amateur Radio Rally will be held at the British Motorcycle Museum, Bickenhill, near the NEC Birmingham (junction 6 M42), Doors open 10.30am, admission £1, OAPs 50p, children free. Over 60 trade stands in three large exhibition halls, Bring & Buy, talk-in on \$22, bar and restaurant available, ample free parking, concessionary rates to visit museum. Frank Martin G4UMF. Tel: (0952) 598173.



DATONG ELECTRONICS LIMITED

Clayton Wood Close West Park Leeds LS16 6QE Tel: 0532 744822 Fax: 0532 742872

For products you can rely upon to give amazing results

For information on Active Antennas, RF Amplifiers, Converters, Audio Filters, the Morse Tutor and Speech **Processors** send or telephone for a free catalogue and selective data sheets as required.

All our products are designed and made in Britain. Orders can be despatched within 48 hours subject to availability.





RST MAIL ORDER CO. LANGREX SUPPLIES LTD, 1 MAYO ROAD, CROYDON, D SURREY CRO 2QP SPECIAL EXPRESS MAIL ORDER SERVICE

EM34	P.O.A.	PY33	2.50	6AS6	6.00	6SC7	3.0
EM81	2.50	PY81	1.50	6AS7G	9.50	6SG7M	2.5
EM87	2.50	PY82	1.50	6AT6	2.00	BSJ7	3.0
	7.50	PY83		6AU5GT	5.00	6907	3.0
	3.50			6AU6	2.50	6SL7GT	4.5
	1.78			6AW8A	4.00		4.5
EYB8	1.78			687	4.00	6SS7	3.0
EY500A	3.00			688	4.00	GUBA	1.5
				68A6	1.50		4.2
				6BA7	5.00		3.0
				68E6	1.50		2.5
				68H6			2.2
							2.2
							2.2
						12AX7A GE	7.0
							2.5
							2.5
							6.5
							7.0
							20.0
							1.5
							2.5
082							2.5
		UCH42	4.00				1.5
		UCH81	2.50				1.8
		UCL82	2.00				70.0
PC88		UCL83	3.00				50.0
		UF89	2.00				5.0
	2.00	UL41	10.00			811A	18.5
	2.00	UL84	2.00	6DQ5 GE	12.00	812A	52.5
PCF80	2.00			6DQ68	9.50	813	27.5
PCFB2	1.50			6EA8	3.50	866A	26.0
PCF86	2.50			6EH5	1.85		20.0
				6F6	3.50		25.0
							10.0
PCF805	1 70				3.00		10.0
							4.0
		2020					12.0
			20.00				8.5
							15.0
							16.0
1 100				SUSSECUE	11.23		11.0
							7.0
		5Z3					12.5
							10.0
							12.0
			3.00				15.0
		6AH6	4.00				23.0
			4.50				€10.6
		BAL5	1.00				15.0
		6AM6	1.95			8417 GE	11.5
		BAN5	5.00				
PL509	8.00	BANBA	4.50	8Q7	4.00		
PL519	6.00	BAQ5	3.25	6RHH8/6KN		Prices correc	
PL802	8.00	BAR5	25.00	6SA7	3.00	going to :	
	C CYS1 CYS1 CYS1 CYS1 CYS1 CYS0 CYS00 CYS00	1.50 1.50	10	0 First Mul. 7.50 Priss 1.50 Priss 1.50 First 3.50 Priss 1.50 First 3.50 First 3.50	0 EN91 Mul 7.50 PP38 1.50 6AUSCI SET 1.50 EV31 3.50 PP38 1.50 6AUSCI SET 1.50 EV31 3.50 PP38 1.50 6AUSCI SET 1.50 PP38 1.50 FP38 1.50	0 FM91 Mul 7.50 P783 1.50 6AUSGT 5.00 6AUSGT 5	0 ENSY 1.50 PY83 1.50 6AUSCT 5.00 6SY.7 S.00 5 EYS 1.75 PY88 1.50 6AUSCT 5.00 6SY.7 S.00 5 EYS 1.75 PY88 1.50 6AUSCT 5.00 6AUSCT 5.00 5 EX.7GT 5.00 5 EYS 1.75 PY80.0 4.00 6AVS 4.00 6SY.7GT 5.00 5 EYS 4.00 6AUSCT 5.00 6AVS 4.00 6SY.7GT 5.00 5 EYS 4.00 6AVS 4.00 6AV

1 Western Parade, West Street, Axminster, Devon, EX13 5NY.
Telephone: Axminster (0297) 34918

Ouotations for any types not listed S.A.E., Post and packing £1.00 per order + VAT

Reg Ward & Co. Ltd. СОМ Yaesu HE Transcaiver
NEW HF Transcaiver
Module (1797)
70cm Middle HF Transcaiver
10A P.S.U.
Heavy Dry Zen Heavy
Holling Hill
Module 2.5 W
Holling HM
Module 2.5 W
Holling HM
Module 2.5 W
HOLLING HM
MID HM
MODE HM
MOD 2995.00 | 15. OI) P.O.A. 1599.00 | 110. OI) P.O.A. 1599.00 | 110. OI) 182.89 | 14. OI) 228.89 | (4. OI) 182.89 | (6. OI) 182. FT990
FT970
FT970 Clock Charger ry Pack 7.2V (SE SERIES) y Battery Case (SE SERIES) ry Pack 72,1000m AL (SE) Cigar Lead (SE SERIES) C converter operate from 1 Mini speaker mic SWR/PWR Meters C W Keyers HF Receiver
Converter 118-175 for above
RIX ATU
Hand 600 8pin mic
Beats 600 8pin mic
Boom mobile mic
Lightweight phones
Padded phones phones t Mobile H/set-Boom mic ritch Box 270/2700 Miscellaneous Electronic Keyer Unit (No Paddle) Electronic Memory Keyer (No Paddle) 59.95 (4.00) 95,00 (4.00) (4.00) (4.00) (3.00) (3.00) (3.00) (3.00) (4.00) (4.00) (4.00) (4.00) (4.00) (4.00) (4.00) Antennas Rotators DELIVERY/INSURANCE PRICES IN BRACKETS (E&GL) STOCK ITEMS USUALLY DESPATCHED WITHIN 48 HRS



ARC-44 AIRBORNE T/Rx compact unit intended for use in Helicopters freq 24 to 51.9 Mc/s in 100Kc steps mode FM nom o/p 8 watts into 50 ohm comprises T/R, Control Chan Sel Box, Dynamotor unit, req 24/28v DC at 5 amps uses min & sub min valves with circ details. £38 also available with 8ft whip & matching unit at £54.

SCOPES ADVANCE OS2200A. General purpose dual trace bench scope with storage modes, spec as normal scope DC to 25 Mc/s at 10 Mill/V Cm TB 2 Sce Cm to 0.1 Us Cm. T.B. delay, TV Line & F sync etc checked with book. £195 further gen on request.

CRL BRIOGE UNIVERSAL (CT530) lab type high resolution bridge Wayne Kerr type B221 covers wide range of CRL & Z & G with low Imp adaptor checked with leads Inst etc at £95 also CT375 Bridge similar but less functions at £65

AIRCRAFT VHF T/Rx STR.37 compact unit covers 116 to 135.95 in 50 Kc channels regs 24/28v DC size 6×4" by 10" deep fitted Vol & Sq controls as AF out for phones (will work spk) checked on Rx with See Day by the deep interview of 3c continues as a second of the property of the seed of the wind connect details. (65 Tech MRK available at £9.50.

BENCH POWER UNITS for 240v provides two DC stab O/P of 0 to 30v at 2 amps on ea circ can be

used as singe 4 amp or series connec 0/60v at 2 amp fitted dual Amp meters & cal volts controls in case size 13x9x17" tested. £45

Above prices include Carr/Post & VAT.

Goods ex equipment unless stated new

2×22p stamps for List 46/1

A.H. SUPPLIES

Unit 12, Bankside Works, Darnall Rd, SHEFFIELD S9 5HA. Phone. 444278 (0742)

S.E.M

UNIT P. UNION MILLS. ISLE OF MAN

Telephone: (0624) 851277

S.E.M. Q.R.M. ELIMINATOR MKII. This device can phase out completely local interference of ANY KIND. Connects in your serial feeder and covers 100kHz to 60MHz. You can transmit through it. £98.50 incl ex stock. HI Q RECEIVER AERIAL MATCHING UNIT. Provides a high selectivity impedance match for wire or co-ax fed serials to your receiver £66.50 incl

S.E.M. TRANZMATCH MKIII. The only Aerial Matcher with UNRALANCED. and TRUE BALANCED OUTPUTS. 1kW 1.8-30MHz, £165.00. Built-in EZITUNE (see below), £55.00. Built-in Dummy Load, £10.90.

EZITUNE (see below), £55.00. Built-in Dummy Load, £10.90. EZITUNE. Allows you to TUNE UP on receive instead of transmit. FANTASTIC CONVENIENCE. Stops QRM. Boxed unit, £59.50. P.C.B. and fitting instructions to fit in any ATU, £55.00. FREQUENCY CONVERTERS, V.H.F. to H.F. gives you 118 to 146MHz on your H.F. receiver, Tune Rx, 2-30MHz, £77.00 ex stock. H.F. to V.H.F. gives you 100kHz to 60MHz on your V.H.F. scanner, £66.50 ex stock. Plug in aerial lead of any receiver. Tuning from 100MHz

2 or 6-METRE TRANSMATCH. 1kW, will match anything, G2DYM or G5RV: on VHF. £55.00 ex stock.

DUMMY LOAD. 100W THROUGH/LOAD switch, £38.00 ex stock.

VERY WIDE 8AND PRE-AMPLIFIERS. 3-500MHz. Excellent performance. 1.5dB Noise figure. Bomb proof overload figures. £45.00 or straight through when OFF, £55.00 ex stock.

R.F. NOISE BRIDGE. 1-170MHz. Very useful for aerial work measu resonant freq. and impedance. £59.50 ex stock.

IAMBIC MORSE KEYER. 8-50 w.p.m. auto squeeze keyer. Ex stock. Ours is the easiest to use. £59.50. First class twin paddle key, £35.00 ex

TWO-METRE LINEAR/PRE-AMP. Sentinel 40: 14× power gain, e.g. 3W-40W (ideal FT290 and Handhelds), £125.00. Sentinel 60: 6× power, e.g. 10W In, 60W out, £135.00. Sentinel 100: 10 × 100W out, £165.00.

H.F. ABSORPTION WAVEMETER. 1.5-30MHz, £55.00 ex stock. MULTIFILTER. The most versatile audio filter. BANDPASS Hi Pass, Lo Pass and two notches. £95.00 ex stock.
HIGH PASS FILTER/BRAID BREAKER. Cures T.V.I., £8.95 ex stock.

CO-AX SWITCH. Three-way + earth position. D.C.-150MHz, 1kW, £39.50 ex stock.

12 MONTHS COMPLETE GUARANTEE INCLUDING TRANSISTORS

Prices include VAT and delivery. C.W.O. or phone your CREDITCARD NO. Ring or write for further data or catalogue. Orders or information requests can be put on our Ansaphone at cheap rate times.

G6XBH G1RAS G8UUS

Visit your Local Emporium Large selection of New/Used Equipment on Show AGENTS FOR:

YAESU • AZDEN • ICOM • KENWOOD • ALINCO ACCESSORIES

Welz Range, Adonis, Mics, Mutek Pre-Amps Barenco Mast Supports, DRAE Products, BNOS Linears & PSU's * ERA Microreader & BPS4 Filter, SEM Products *

★ Full range of Scanning Receivers ★

AERIALS, Tonna, Full Range of Mobile Ants, Jaybeam BRING YOUR S/H EQUIPMENT IN FOR SALE JUST GIVE US A RING

Radio Amateur Supplies

3 Farndon Green, Wollaton Park, Nottingham NG8 1DU Off Ring Rd., between A52 (Derby Road) & A609 (Ilkeston Road) Monday: CLOSED Tuesday-Saturday: 10.00 a.m. to 5.00 p.m

Tel: 0602 280267

J. BIRKETT

RADIO COMPONENT SUPPLIERS

Lincoln, Tel. 520767 LN2 IJF SHI R.F. POWER MODULE TYPE M Centre Frequency 156 MHz 28 Partners J.H.Birkett

Wat 12 Vol with Data @ £17.95.
POWER MODULE HIGH BAND PC BOARD, With 2N 4427, 2N:5641, 2N:5643
or Similar Plas PG 50:585.
TANTALLIM BEAD CAPACITORS 4.7uf or 15uf 10v.W. @ 15 for £1.00.

TANTALUM BEAD CAPACITORS 4.74 or 15uf 10v.w. © 15 for £1.00.

STORNO MID BAND BOOT MOUNTING FM TRANSCENERS with Loudseeker and Control Box © 2000 (PSP £4.00).

REDIFON FM TRANSCENER Mid Band Boot Mounting with Loudspeaker and Control Box © £8.95 (PSP £4.00).

MOTOROLA DASH MOUNTING UHF SINGLE CHANNEL TRANSCENER less Mike © £25.00 (PSP £4.00).

MOTOROLA DASH MOUNTING UHF SINGLE CHANNEL TRANSCENER less Mike © £25.00 (PSP £4.00).

WIRE BIODED DIODES BY127 1300 PV 1 Amp © 12 for £1.00.

WIRE BIODED DIODES BY127 1300 PV 1 Amp © 12 for £1.00.

RF. POWER MOSFETS MIF 138. 400MHz 15 Wat 28 volt © £9.95, Matched Pair © £18.00, PHILLIPS BUF244, 15 Watf 400MHz.

20 Volt © 5395, BF7-35 (MFF134) © £7.95, VM1180, BO Watf © £19.95.

RF. POWER TRANSSETOR HF similar to MFF455, 60 Watf 300MHz © £19.95.

RF. POWER TRANSSETOR HF SIMILA BFR64 © £400 and at PTAMACO © £19.95.

RFTS 2NC819 © 25p, J004 © 20p, 2NS823 © 30p, 2NS824 © 30p, BFW11 © 30p, BFW12 © 30p, J230 © 20p,

DUAL CATE 3N201 © 80p.

UUAL CARE SIACH 9 409. LARGE BLACK and SILVER (NKOSS 1½") Die. © 50p each. POWER TRANSISTOR, 24:0055 © 5 for \$2.00, 80790 © 5 for \$2.00. GOOD QUALITY TELESCOPIC AEPIAL. Closed 6", Extended 42" with Knudde Joint © \$1.95.

ACCESS and BARCLAY CARDS ACCEPTED, P&P 60p under £5, over lines, unless otherwise stated

C.M. HOWES KITS Available by post and for callers

NEW! 40M ORP TX/RX KIT

COMPLETE TO THE LAST NUT!



- * 2W CW OUTPUT
- 7.0-7.1MHz
- * STABLE VFO SIDETONE
- ★ AUDIO FILTER

* CASE AND ALL HARDWARE INCLUDED *

DTR7 - KIT £87.50 READY BUILT £140.00

Send SAE for Brochure or call Alan, G4DVW on 0602 382509 Post, packing & insurance £3.00



LAKE ELECTRONICS

7 MIDDLETON CLOSE, NUTHALL, NOTTINGHAM NG16 1BX (callers by appointment only)



ALL **VALVES & TRANSISTORS**

Call or Phone for a most courteous quotation

25 The Strait

081-743 0899

We are one of the largest stockists of valves etc. in the UK

COLOMOR ELECTRONICS LTD

170 Goldhawk Road, London W12 8HJ

Fax 081-749 3934.

I'll start at the 'high end' this month with a letter from Les Jenkins GB37 who writes from Godalming in Surrey. Les mentioned, in a short but very interesting letter, that he's changed his 934MHz cables and achieved better results on the air.

He reports that "At the start of the 934MHz days, people either used the usual RG-213 or RG-58U cables, which are both a bit lossy for this band. The only other alternative that was readily available was the Pope H100 type. This offered a considerable improvement, in spite of the fact that no N-type plugs fitted accurately".

"Then at last", Les continued "there appeared a suitable range of cables and plugs, and since I replaced the H100 with some of the 10D FB cable, there has been a noticeable improvement in transmission and reception. My s.w.r. readings have improved and the new cable has the advantage of being more flexible with losses per metre of only 0.105dB".

Thanks for that information Les, there's a lot of us, even on lower frequencies, who lose out because of 'lossy' cables. We could all learn something. There have been many occasions when I've seen excellent quality home-base antennas on 27MHz, fed with poor quality (often wrong impedance) cables.

The operators can't understand why their highmounted antenna performs badly! Finally, as we're talking about antennas, I'm pleased to say that the 934MHz project from Fred Judd G2BCX, is in the PW office and ready to go. We've only got to wait for the editor to 'get his finger out' and publish it for us! (Hint taken Quaynotes, we'll publish the design as soon as we can. Editor).

To round off this month, I must comment on a fascinating and detailed letter from York-based **Keith Chapman**. Keith's letter came via the editor, and although Rob Mannion will reply separately, I thought that the letter would encourage 934MHz operators.

Keith's letter is encouraging because he reports that there has been an upsurge in activity in his area with three active



By 'Quaynotes'

This month, Quaynotes passes on some advice to improve your u.h.f. CB signal, information on PW's forthcoming 934MHz antenna design and glad tidings to the winner of the rather 'loopy' May competition.

operators in York, while others are busy in the West and South Riding of Yorkshire. "Many new stations are 'popping up' on the air" Keith says. From Keith's letter it appears there's also much activity in the Newcastle area. He also mentions that many of the operators active in the north of England, keep in touch through regional newsletters which in their own way firmly support the 934MHz Club UK.

Thanks for the newsletter Keith, and I look forward to seeing a few more examples. That's the lot for the 'high end', keep the letters coming in and I'm looking forward to seeing the 934MHz antenna design in print!

Scene On Twenty-Seven

Well, I've got no doubt whatsoever that 'High & Low' readers were interested in the CapCo. 'Loop' competition. Altogether, I must have read over 400 entries!

The entries were read by

myself, PW editor Rob Mannion and Helen & colleagues at CapCo. There were some really good names, one or two were 'naughty' and unfortunately unusable (but they were funny all the same!).

Judging the competition was fun. It also made me realise what a difficult job manufacturers have, when it's time to choose a name for a new product. Despite that, you all entered into the spirit of the competition and enjoyed yourselves at the same time.

The winning entry was from Jack Pellam from Wittering in Cambridgeshire. Jack suggested the name 'CAP 27 Commander', and he'll soon be in command of his own antenna. Well done Jack, and I can assure you that your threat to go ahead and buy a CapCo. Loop anyway, win or not, didn't sway the judging team in their deliberations!

By the time this edition of 'High & Low' appears, the three runners-up will have been informed, but I must also thank D. W. Friend (Horley, Surrey), Wayne Haverson (Emsworth, Hampshire) and R. S. Bibb (Kettering, Northamptonshire) for their excellent efforts.

Loopy Review

To round off at the 'low end' this time, I think it's an appropriate time to tell you what my thoughts were on the newly-named CAP 27 Commander. You can see from the photograph in the May issue of 'High & Low', that the antenna is a very rugged design and so I decided to try it out from my home.

I'd already made up my mind that this antenna would be popular as a 'roof-space' job. So, obviously, the first place I tried it, was in our loft. From this position the antenna worked very well, but I found that it was necessary to be fairly near the loop to adjust the tuning to my working frequency.

Once the loop was tuned, it worked very well indeed. It certainly proved very useful in reducing interference and splatter from nearby channels. Having to tune the loop turned out to be no real problem either, because I quickly found that I mostly used my favourite channels anyway.

I compared the loop with my own vertical CB base antenna (based on the PW RB10 design from July 1990). After lengthy trials, I found that the loop wasn't as good as the base antenna when working stations more than 20km away. However, the loop proved far superior when working local stations and the reduction in electrical noise was dramatic.

To sum up, I would say that the loop would be an ideal antenna for someone who is limited to a roof-space installation, or tends to work on a small number of closely-related channels. However, having said that, I now understand that CapCo. have introduced a remote controlled, motor-driven version. I've no doubt that there'll be one or two of you out there who'd like to try one of those!

See you next month, keep working on CB channels both high and low.

Quaynotes.

Slow Scan TV Illegal On CB Channels

Although there has been much interest shown in slow scan TV on the 'CB High & Low' page recently, we now understand that such operation is definitely illegal within the terms of the CB radio licence. As PW does not wish to seem to encourage unlicensed activities, and has a definite policy to avoid doing so, the topic will not be covered in the future unless there is a change in the licence conditions.

Editor.

Construction

Antenna Construction The Natterpole 1.8MHz Vertical Antenna

Ian Keyser G3ROO, found that his appetite for 1.8MHz work was whetted after the Chatterbox project, so he designed the Natterpole, a simple Top Band vertical antenna.

After working with George G3RJV on the PW Chatterbox, I found that the 'Top Band Bug' had bitten me well and truly. I was determined to put out a better signal on 1.8MHz.

After trying several wire antennas for 1.8MHz, I decided that there was not a lot to choose between them. So, I decided to tackle the problem from the vertical direction!

Although more difficult to construct than wire antennas, the PW Natterpole's performance is far superior in both groundwave and DX working. If it's properly constructed and maintained it should prove trouble-free for several years in our climate.

I started the design process off, knowing I had the constraint of a 10m square garden. My computer, when fed with the design information for a vertical antenna, produced an azimuth plot showing a truly omni-directional pattern, as I hadn't written details about house, tree and other items into the program.

The elevation plot showed, as expected, the greatest radiation to be at approximately 30° . The effect of this would be, I thought, a good groundwave signal at up to 30km range and then a skip zone of a few hundred kilometres. In other words, the Natterpole is good for local and DX working but I can't talk to the English Midlands from my QTH in Kent!

Natterpole Recipe

I decided that the simple approach was best, and you'll find that the main ingredients are easy to find, borrow or buy. The diagram, Fig. 1, shows the basic circuit of the final version of the Natterpole.

Two scaffold poles are required. If you can't afford two brand new poles (and the alloy tubes aren't cheap), it's a good idea to visit to your local scrap metal merchant where you'll probably find a shorter length of steel material for the base of the antenna.

I've tried to make it clear in the diagram, that the antenna is based around two poles and a section of alloy TV antenna mast material. The main radiator is actually insulated from the supporting length with layers of pvc insulating tape. This is done so that the scaffold-pole clamps can grip the vertical sections, without 'shorting' the system out *(see Editorial note in shopping list).

The Centre Coil

The Natterpole centre coil was wound on a 100mm diameter former that I'd bought at a rally. My coil already had 40 turns of thick wire on it, and I calculated that I needed to wind another ten turns of heavy (2.5mm section will do) pvc insulated wire. I worked out that the final inductance was approximately 150µH.

The finished coil was fixed over the glass fibre centre insulating section of the pole, by two 125mm long lengths of 4BA brass studding and 12 nuts. I made some heavy braiding by stripping old lengths of coaxial cable, to use as straps to connect the coil to the poles and to bond all the joints.

Heavy Currents

There'll be heavy current flowing in the bottom section of the antenna, so you will have to keep the resistance in the system to the lowest possible value. You don't want to waste valuable power heating up the pole!

The prototype Natterpole was temporarily lashed to a gate post with polypropylene rope, and a piece of Perspex to stop it shorting to the fencing. The assembly was mounted on a glass bottle to keep it clear of the ground. Very much 'Heath Robinson' style but perfectly acceptable for the first tests!

Using the fencing around the garden as a ground plane radials, I started my tests. I loop-linked my dipmeter to the antenna and found that it resonated at 1.990MHz.

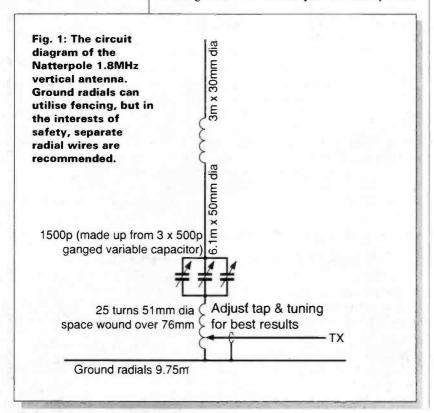
My computer program showed me that the feed impedance was in the order of 6Ω , which is very low and difficult to match. Very high current will be flowing, and as I've already mentioned, you must use as thick a wire as possible for all connections.

Matching Solution

One solution to achieve matching, would be to make a 9:1 transformer, but that approach wouldn't allow the antenna to be used over the whole band. Electrically short antennas have a high Q and therefore have a narrow bandwidth. I wanted to tune the system over the whole band and enable a good s.w.r. to be maintained on the 50Ω coaxial feeder cable.

After several attempts 1 decided to use a series tuned circuit at the bottom of the antenna. At resonance, the series tuned circuit has a low impedance across it, and a match can be found on the inductor to feed the antenna from the transmitter at 50Ω . Using crocodile clips on the base coil, to select a suitable matching point, I found a good point within seconds and achieved a 1:1 ratio.

On your finished antenna, the tuning and matching Practical Wireless, August 1991



system can be protected by making a housing from a suitable plastics container, such as the types used to hold cooking oil, detergent, etc. You can arrange the bottom of the radiator pole to terminate in the neck of the container (cut the bottom of the container away) which then acts as rain shield.

You'll have to make a water-tight seal at the point where the radiator pole passes through the neck of the container. Bathroom-type, flexible silicone-based sealants are ideal for this job! The bottom of the container can then be held back in place (after you've tuned and tested the system) with pvc tape.

On Air Tests

After extensive testing on the air, with a lot of help from my friend Dick G2ACG, I was satisfied that the Natterpole was working well. Dick only lives about 8km away from me and he was receiving me at S-9 +20 when I was running 1W into the Natterpole.

I then changed over to my 40m 'long wire' which then provided a very slightly weaker signal at Dick's end. Finally, for the local tests I changed over again to my 1.8MHz dipole, which is 15m above the ground.

Changing over to the 1.8MHz dipole made the signal slightly weaker at Dick's QTH, and proved to my satisfaction that the antenna was working as expected. Various other QSOs showed beyond doubt that the antenna was good for local and DX working, but not so good, compared to the dipole, for intermediate operation (the English Midlands from Kent is one example I've mentioned).

Conclusions

I've got to do many more tests on the Natterpole, but I'm thoroughly enjoying working with the antenna. The next project is to see if I can come up with the 'Natterwire' antenna!

Finally, I suggest that when you build your ground post pole section for the Natterpole, that you surround the base with broken bricks, etc., before pouring the concrete in. You can also protect the bottom of the pole from rusting by layering it with strong pvc tape.

Don't forget that the radiating sections must be insulated from the ground support post. I realise that many of you won't follow my own construction methods that closely, but please remember the safety aspect and make sure your version of the antenna is safely mounted. It has been known to get windy in the UK in recent years!

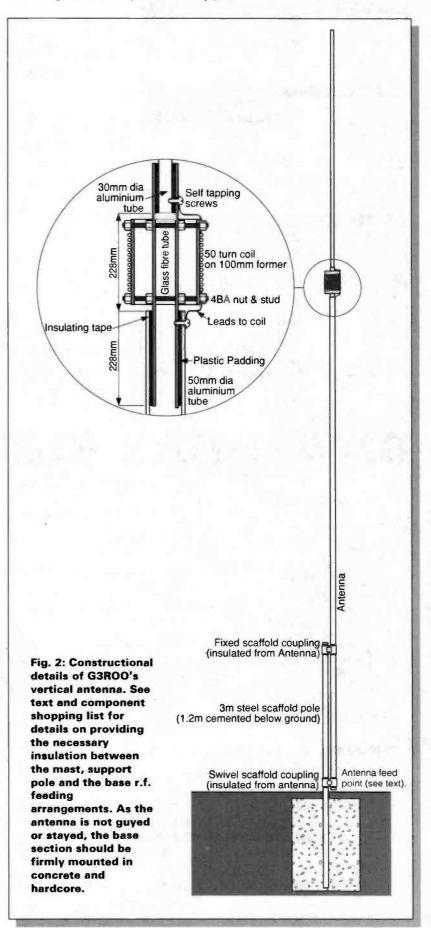
I hope you have as much fun on 'Top Band' as I have, and I look forward to working you on 1.8MHz using your PW Chatterbox transmitter-receiver and the Natterpole antenna.

PW

Shopping List

One length of steel scaffold pole (ground post), one 6.1m length of alloy scaffold pole (radiator bottom section) and one 3m length of 30mm diameter alloy TV antenna mast tubing. Coilformers, heavy duty wire, crocodile clips, brass nuts and bolts, insulating tape, Plastic Padding filler-resin mixture (available from car accessory shops) and a short section of glass fibre tube. Safety Note: Take care when mixing the Plastic Padding, because of the vapours given off from the mixture, it's a job best done out of doors and away from naked lights. You'll also need a three section 500pF variable tuning capacitor, with as wide spacing between the fixed and moving vanes as possible.

* Editorial Note: Non-metallic scaffold clamps and swivel joints are available, even if they are difficult to find. Such clamps are made from a nylon-like material and are used when insulating and non metallic materials are needed (for electrical use and where the danger of sparks from metal-to-metal contacts are a danger). Your local scaffolding contractor may be able to help you locate the materials needed.





BREDHURST ELECTRONICS LTD. High St, Handcross, W. Sx. RH17 6BW (0444) 400786

SITUATED AT SOUTHERN END OF M23 — EASY ACCESS TO M25 AND SOUTH LONDON

RECEIVERS	
Lowe HF225	€429
Icom ICR71	£875
icom ICR72	€689
Kenwood R2000	€599
Kenwood VC10 V.H.F. Converter	£165
Yaesu FRG8800	€649
Yaesu FRV8800 V.H.F. Converter	£102
Kenwood R5000	€895

HF TRANSCEIVERS	
Kenwood TS950S	£2995
Kenwood TS940S	£1995
Kenwood TS850S	£1325
Kenwood TS140s	0883
Kenwood TS680s	£995
Yaesu FT990	£1849
Yaesu FT767GX	£1599
Yaesu FT747GX	€659
Icom IC765	£2550
Icom IC751A	£1535
Icom IC735	£1000
Icom IC725	£779
Icom IC726	£1015

2M TRANSCEIVERS	
Kenwood TH27E	€254
Kenwood TH25E	£238
Kenwood TH205E	£178
Kenwood TH215E	£178
Kenwood TR751E	2610
Kenwood TM241E	£295
Yaesu FT411 + FNB10	£260
Yaesu FT290R11	€429
Yaesu FT26 + FNB25 +NC	28C £245
Yaesu FT212RH	£325
Icom IC2GE	£269
Icom IC229E	£299
Icom IC275E Inc PSU	£1090
Icom IC2SE	£279
Icom IC2SET	£299
DDEDILLDAT	CLE

70CMS TRANSCEIVERS	
Kenwood TM441E	£325
Kenwood TH46E	£275
Kenwood TH47E	£275
Yaesu FT790RII	£499
Yaesu FT811 + FNB10	£274
Yaesu FT712RH	£359
Icom IC4GE	£289
Icom IC4SE	£304
Icom IC448E	£349

DUAL BAND TRANSEIVERS	
Kenwood TM731E	£675
Kenwood TM531E	£415
Yaesu FT470R + FNB10	€424
Yaesu FT736R	£1359
Icom IC322OE	£510
Icom IC2400E	€649
Icom IC2500E	€689
Icom IC24E	£385
Standard C528	£387

SCANNING RECEIVER	S
Icom ICR7000	£1012
Yaesu FRG9600M	€520
Kenwood RZ1	£475
AOR AR2002	£498
AOR AR3000	£779
Signal R535 Airband	£254
Icom IC R100	€510

ANTENNA TUNER UNITS		
FRT7700	093	
FC757AT	€357	
AT230	£213	
AT250	€374	
ICAT150	£335	
MFJ941D	£119	
MFJ949C	£173	

CHALLENGER DX-VI

MULTIBAND GAP ANTENNA

- * Launches RF from an elevated GAP.
- ★ Eliminates earth loss.
- Comes pre-tuned.
- Uses only 3 radials @ 25 feet.
- Total bandwidth on 40, 20, 15, 12, 10, 6, 2 metres, 130kHz on 80 metres.

£229.00

GOODS NORMALLY DESPATCHED WITHIN MAIL ORDER & RETAIL

ANTENNA BITS 1:1 Balun 2kW P.E.P. £17.95 £2 00 LC160 160 Mtr Wire Antenna Shortener (Pairs)£22.95 £2.00 LC80 80 Mtr Wire Antenna Shortener (Pairs) £23.95 £2.00 T15 21MHz Traps 1kW (Pairs) £37.90 \$2.00 14MHz Traps 1kW (Pairs) T20 £37.90 £2.00 7MHz Traps 1kW (Pairs) 239.90 £2.00 T80 3.5MHz Traps 1kW (Pairs) £39.90 £2.00 16SWG Hard Drawn Copper Wire (50 Mtrs) £12.95 €2.50 Small Ceramic Egg Insulators (each) £0.30 €0.65 Large Ceramic Egg Insulators (each) €0.85 £0.40 300Ω Slotted Ribbon Cable (per mtr) €0.58 £0.10 450Ω Slotted Ribbon Cable (per mtr) £0.50 £0.10

R-X Noise Bridge for antenna checks	
up to 100MHz	£59.95
Receiver Preamp - 1.8 to 54MHz. Up to 20dB gain	£119.95
Transceiver Preamp - R.F. Switched	£119.95
- up to 20dB gain	£149.95
Super Snooper - vertical Indoor	E 145.30
antenna for SWL	£39.95
Loop antenna - Directional Indoor	200.00
antenna 6 loop ranges phone for details	
Tuner Tuner - ATU adjustment without	
transmitting	£99.95
SWR & Power meter - LED display	
SWR without adjustment	
20W 200W 2000W PEP	£129.95
2W 20W 200W 2000W PEP expanded	
display	£189.95
VLF converter - 10 - 500kHz	
converter	£79.95
Baluns 350W PEP 1.7 - 30MHz	. £23.95 each
1:1, 1:5, 2:1, 3:1, 4:1, 5:1, 6:1,	
7.5:1, 9:1, 12:1, 16:1 Baluns - up to 6kW PEP phone for details	

THE CHURCONT

BREDHURST ELECTRONICS LTD HIGH ST, HANDCROSS, W. SUSSEX. RH17 6BW (0444) 400786

Open Mon-Fri 9am-5pm except Wed 9am-12.30pm. Sat 10am-4pm

PONTES DEWSBU

Professional-grade, high performance data communications decoder/analyser, yet easy to

Decodes Morse code, standard baudot, bit-inversion, arq, fec, ASCII, packet radio and variable speed baudot and

For professional users, 14 additional commercial data communications modes (on supplementary eproms) are available.

Measures baud rates with high accuracy and makes synchronous and asynchronous bit analysis.

LED-bar indication for tuning.

Hard-and software additions and upgrade capabilities.

Built-in f7-b (f6) decoder.

Universal microprocessor video card (24 lines x 80 characters or 18 lines x 40 characters. Extensive rfi-filtering on all lines.

5 int. language sets, including Cyrillic and Greek.

RS-232c/v. 24 serial port, Centronics parallel port. Optimal customer's support due to in-home r+d and 1

PRICES FROM £996.20 inc. VAT.

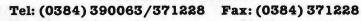
For details of this and other decoders please send an s.a.e.

wavecom W 4010



Stockists of DIAWA - VIBROPLEX - ICOM - YAESU - KENWOOD - JRC - WAVECOM

DEWSBURY ELECTRONICS, 176 LOWER HIGH STREET, STOURBRIDGE, **WEST MIDLANDS DY8 1TG**



BURY OF THE PROPERTY OF THE PR

Instant finance available subject to status. Written details on request.





Innovation Into Investment

We've always been proud of our authors and their work. Now you can join in - and win £25 - by sending circuits and projects to 'What A Good Idea'. It's the ideal solution to the advice often offered by friends who suggest that 'You should publish that!'

Circuits - accompanied by the minimum of text - must be neatly and clearly drawn in ink. Wherever possible the idea must be original, although your suggestion might be a significant improvement based on another idea. In which case you should always quote the original source. All entries will be acknowledged. Send your entry, with your name and address, to: 'What A Good Idea', Practical Wireless, Enefco House, The Quay, Poole, Dorset BH15 1PP.

PLEASE NOTE: that we at PW may not have built and tested the circuit, but present it on an 'as-is' basis. We do take the greatest care in preparation of the article, but cannot be held responsible for the suitability of the original suggestion, or for any damage that may occur to property or equipment in implementing this idea.

Paddling At 50Hz

Fancy a paddle key, but can't afford one? I was in this situation some time ago, and I decided to do something about it. An old round-pin mains plug, a piece of broken hacksaw blade, coupled with some scrap pieces of plastics material became my paddle

The drawing, Fig. 1, should make it a little more plain. The pieces of plastics material are used to dampen the action of the paddle, and they may be changed to suit the action needed.

Take the plug apart, and fix the top half to a suitable base board. Take out each supply pin, drill and then tap suitable holes for the screws. These screws become the dot and dash contacts.

Earth Pivot

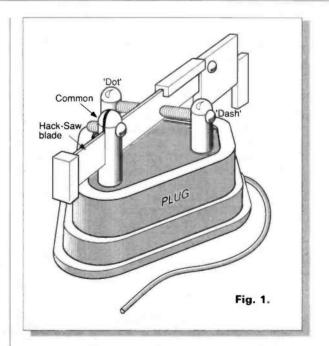
The next stage is to make a saw cut through the 'earth' pin so that the saw blade is held centrally between the other two pins. Then drill another hole at right angles to the saw-cut, to form the clamp for the blade. Scrape the paint from the saw blade, especially in the areas of the contacts.


Make yourselves a paddle handle from some plastics material and fix it to the blade. To finish off the paddle, pieces of old plastics material are added to the spine of the blade and to the clamped end. By adjusting the amount of material added and the length of the free blade, a suitable action may be created.

P. Wilkinson G0IIT Alford, Lincoln

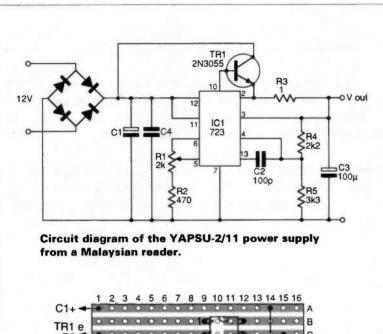
Further reading.


'PW Iambic keyer', an article by J. Maynard G4EJA in *Introducing Morse* available from the PW Book Service, price £1.25 + p&p.





WHAT A GOOD IDEA





YAPSU-2/11

(Yet another power supply unit 2-11V)

It's not always easy to find a suitable transformer to power low voltage projects. This unit uses any transformer with a secondary voltage of 8-15V. It could also be fed directly from a 12V battery or p.s.u.

I dislike having to buy batteries in large numbers for a personal stereo set. I already had a 12V source and so I set to and designed the circuit presented here. The diode bridge and capacitor C1 are only needed if the system is to be powered from a mains transformer. The working voltage of C1 should complement the transformer used, but it must have a capacitance value of at least 2000µF for adequate smoothing.

Based on a commercial design, but modified to give a range of lower voltages, it uses a portion of the reference voltage of the 723 i.c. This portion, controlled by the setting of R1, is fed to the internal comparator of the i.c. Transistor TR1 is a 2N3055 although almost any high power n.p.n. would do.

Resistor R3 gives short circuit protection at about 600mA. As shown, the p.s.u. should provide currents up to 600mA, at voltages between 2 and 11V

Mas'od bin Haji Latib Johor, Malaysia

Shopping List Resistors Metal Film 0.6W

1Ω	1	R3
470Ω	1	R2
$2.2k\Omega$	1	R4
$3.3k\Omega$	1	R5
Rotary V	ariable	
$2k\Omega$	1	R1

Capacitors

Oubacteo.		
Disc ceran	nic	
100pF	1	C2
100nF	1	C4
Electrolyti	c 16V	W
100µF		C3
Semicond	uctors	
2N3055	1	TRI
723	1	IC1

Optional components

For C1 and the diodes see text.

Further reading

Practical Power Supplies available from the PW Book Service, priced at £1.25 + p&p.

Tidy up that pile of mags! 0202 665524

PW BINDERS Only £4.50 each

(plus £1 p&p for one binder, £2 p&p for two or more, UK or overseas)

Are you tired of sifting through cardboard boxes and carrier bags to find that useful item in *PW*? Our smart binders, covered in blue plastics, are a must for your library, keeping your magazines in good condition and easily accessible.

Plus! Tidy up those other mags too. Plain binders to take any A4 size magazines - no names, no pack drill!!!

HOW TO ORDER

Send a postal order, cheque or international money order with your order stating number and type required to:

PW Publishing Limited, FREEPOST, Enefco House, The Quay, Poole, Dorset BH15 1PP.

Payment by Access, Mastercard, Eurocard or Visa also accepted on telephone orders to Poole (0202) 665524. Normally despatched by return of post but please allow 28 days for delivery.

Prices include VAT where appropriate.

NTERPRISE APPLICATIONS WA2 8QP LTD.

5 Clarendon Court Winwick Quay Warrington Tel: (0925) 573118

MK.II MICROREADER



The easiest way to receive CW & RTTY without all the fuss of computers. Just plug into your speaker socket and switch on the Microreader automatically decodes both amateur and commercial stations displaying the received text on its own LCD screen. The Microreader also incorporates a MORSE TUTOR

facility that allows you to check both your receiving and sending performance

BP34 AUDIO FILTER

Someone once said that this filter is too good for amateur radio use. We, along with hundreds of BP34 users would disagree. The BP34 combines

ease of use with a degree of performance not found in any other filter. Exceptionally sharp cut off and guaranteed 80dB stopband attenuation make this filter a must for the more serious user. £109.50

RS232 DISPLAY

Don't tie up your computer while monitoring. This new unit will display, store

and print messages sent via the RS232 output from the MICROREADER or PACKET TNC. Text is stored in memory and at the same time displayed on the large 160 character backlit screen. A unique scrolling facility allows you at any time to scroll back and forth through over fifty

screens of text messages while still receiving data. The display incorporates a PARALLEL PORT that allows printing of all or selected sections of text at the touch of a button. £185.00



BP12 DATA FILTER

A compact low power filter specifically designed for data applications such as CW, RTT & HF PACKET. Both audio and TTL tone data outputs are provided. Ideal for use with computers. £44.00

All products are guaranteed for two years and all prices include VAT and postage and packing.



S SPECTRUM COMMUNICATIONS

KITS AND READY BUILT PRODUCTS Individually hand crafted products and qualified technical support

TRANSVERTERS for 10mW-500mW 10 metre drive. Clean 500mW output, low noise and 15dB gain Rx side. Types TRC2-10, TRC4-10, TRC6-10, PCB KIT £55.50. PCB BUILT £83. BOXED KIT £78, BUILT £110.50. Repeater shift TRC2-10r add £7.50 to kit or £10 to built

TRANSVERTERS for < 1mW 10 metre drive. Buffered versions of above types TRC2-10B, TRC4-10B, TRC6-10B. PCB KIT £64.25, PCB BUILT £94. BOXED KIT £85.75, BUILT £127.

TRANSVERTERS for 500mW-5W 2 metre drive. Includes an interface for RF sensed switching and attenuation. Types TRC4-2i (built only), and TRC6-2i. Prices as buffered versions above.

LINEAR AMPLIFIERS 500mW in 25W out switched, suit transverters above. Types TA2S2, TA4S2, TA6S2. BOXED KIT £71, BUILT £89.25. LINEAR AMPLIFIERS 500mW in 25W out unswitched, suit MEON or similar transverters. Types TA2U2, TA4U2, TA6U2. BOXED KIT £56.75, BUILT £68.


LINEAR AMPLIFIERS 2.5W in 25W out switched, suit FT290 and FT690. Types TA2S1, TA6S1. BOXED KIT £48.50, BUILT £62.

RECEIVE PREAMPS low noise, 20dB gain adjustable, 100W handling. Types RP2S, RP4S, RP6S, RP10S. BOXED KIT £28.50, BUILT £39 Masthead versions RP6SM, RP2SM, BOXED KIT £46.50, BUILT £59. RECEIVE CONVERTERS add 2, or 4, or 6 metres to receiver tuning 28–30MHz, low noise, 26dB gain. Types RC2–10, RC4–10, RC6–10. Or add 4, or 6, or 10 metres receive to a 2 metre transceiver, low noise, 15dB gain. Types RC4–2, RC6–2, RC10–2. PCB KIT £22.50, PCB BUILT £31.75, BOXED KIT £38.25, BUILT £49.50.

REPEATER TONEBURST 1750Hz auto-toneburst type AT1750, PCB KIT £5. BUILT £7.

10 METRE CONVERSION BOARD for UK81 CB's with LC137 or TC9119P PLL's, SC29 board with fitting instructions £20, state rig type when ordering. We can do the work for £38.50 inc. rig carriage.

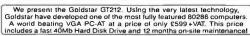
PLUS MANY OTHER KITS AND 10 METRE CONVERSIONS
AND COMPONENTS

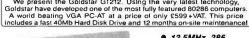


Unit 4, Grove Trading Estate, Dorchester, Dorset. Tel 0305 262250

Shop times: 9-1 2-5 Tues-Fri, 9-1 Sat. Closed Sun & Mon.

oldS PC-AT COMPATIBLE GT212





- 12.5MHz 286
- Landmark 17MHz
- 1Mb RAM (4Mb max)
- 40Mb IDE Hard Disk
 24ms Access Time
 720K/sec Transfer Rate
- 51/4" 1.2Mb Floppy Drive
- 3 Expansion Slots
- Serial, Parallel
 Mouse Ports
- VGA Supports 3 Standards VGA 640 x 480 31.5MHz S-VGA 800 x 600 ... 35.2MHz 8514A ... 1024 x 768 ... 35.5MHz
- 12 Months On-Site Maintenance
- DOS 4.01, Application & Utility Software

VGA Monitors
VGA Mono Monitor £100
VGA Colour Monitor £200
S-VGA Colour Monitor £200
(The beauty seduce Monitor £200
fine beauty seduce Monitor £200
fine beauty seduce monitor is a puntos
square and careful for Communi

- Educational Discounts
 Volume Discounts Are
 Available For Education
 Orders
 - Slimline Case
 With Small Footpring

SERIAL INTERFACE
 RS 232 serial interface
 DB9 female connector on the motherboard

MONITOR £699 £799 £899

GoldStar GT212

80286 PC-AT PERSONAL COMPUTER

Technical Specifications

CPU

80286 Microprocessor
 12.5MHz & 8.25MHz selectable clock speeds
 80287 Math Co-Processor Socket

ROM BIOS

RAM standard and configures to 1Mb, 2Mb or 4Mb Ri

MASS STORAGE

Hard Disk Average Access time (CORE Te Sec Data Transfer (CORE Teat) Half Height Floppy Drive 1.2Mb

HARD DISK CONTROLLER

FLOPPY DISK CONTROLLER

EXPANSION SLOTS

SPEAKER
Internal, programmable sonething

CLOCK/CALENDAR

keys rs for Num Lock, Caps Lock and Scroll Lock

PARALLEL INTERFACE

UK KEYBOARD

Mouse port PS/2 compatible Gipin Mini-DIN ----

ompatible : nector on the motherboard

VIDEO

VGA MONITORS - OPTIONAL

POWER SUPPLY switch selectable, fan cooled
 Input voltage 115/230 Volts AC, 60/50 MHz
 Output 5v +/- 12v DC Power

DIMENSIONS

ne Case - Small Footprim 425x38x105 cm (WxDxH) ard - 47x21x35 cm (WxDxH) SOFTWARE INCLUDED

01 with DOS Sneii V3.2 Lartup & Diagnostics Programs Program sktop - WIMP environment t Word Plus - Word Processor

MANUALS INCLUDED V4 User Gu Shell Quide Manual

GW-Basic Manual
 GT212 Operations Manual
 GEM 3 Desktop Guide
 First Word Plus Manual

SOFTWARE OPTION
 Microsoft Windows v3 £99.VAT

GoldStar

GoldStar Technology is a multi-billion dollar international corporation, a world leader in computer manufacturing employing over 33,000 stalf, For over 30 years they have manufactured and labelled computers for many of the world's leading computer companies. Now, GoldStar have turned their attention to marketing their own brand name and are now offering a range of high quality, low cost PC's and Monitors under the original GoldStar label.

Siskin Electronics Ltd. PC House,

2 South Street, Hythe Southampton SO4 6EB. Tel: 0703 207587/207155 Fax: 0703 847754

tion to the test test and test and a test at a

Reflections

Over a period of many years I have had the pleasure of meeting and talking to hundreds of radio enthusiasts in both amateur and professional circles. Although they may not realise it, their interests and technical ability often covers a far wider field than their prime subject. There has never been any doubt in my mind that the majority of radio people have to be a rather special 'Jack of All Trades' to carry out the work they do.

For instance Chris Pearce (Southampton) has renovated an exmilitary wireless truck, Fig. 1, made by Humber about 1948 and powered by a Rolls Royce engine. Chris showed me the selection of aerials, masts and fittings, the complex ignition-interference suppression and the all important camouflage used to hide such a station when it's static.

Inside the vehicle were a variety of ex-army sets, wet-batteries and associated WT and RT equipment that he has fitted in the rear cabin. Believe me readers, this area is as carefully restored as the exterior and, when on exhibition, each section of the vehicle has its own dedicated spectators. To undertake such a task successfully you would require knowledge and skills of mechanical, electrical and radio engineering.

On May 26, I met Dave Higginson G8JET (Doncaster), Fig. 2, a TV service engineer and industrial photographer. He recently restored, "from tuner to tube", to good working order, a Thorn 2000 colour TV set for demonstration and exhibition by the National Museum of Film, Photography and Television in Bradford. This particular televisor was the first all solid state colour receiver. Dave is a collector and restorer specialising in the 1920s to 30s period of wireless and allied equipment. He is a member of two specialist groups, the British Vintage Wireless Society and the 405 Alive Club. In addition to his expertise in electronics, Dave couldn't renovate the complex equipment without the ability to use a wide variety of tools and test-instruments and be able to freely work with blueprints, circuits, wood and metal.

Some of you may remember an old friend of mine, the late Eric Cosh G2DDD (Littlehampton), who was one of the pioneers of the

This month Ron Ham recalls his memories of meeting radio enthusiasts, both professional and amateur, from all walks of life, with a particular look at one or two 'Jack of all trades' who specialise in restoring historical equipment.



Fig. 1: Chris Pearce's Humber Wireless truck.

56, 144, 432 and 1296MHz bands. It sounds unbelievable today, but during Eric's time, as each of these frequencies were allocated for amateur use, the majority of requirements, from antennas to transmitters, had to be homebrewed. This was because there was little on the market to meet the new and advanced technology, demanded by the introduction of ever higher frequency bands. Eric had separate fully-tooled workshops for wood, metal and radio engineering and, like Dick

Ganderton the editor of our sister publication *Short Wave Magazine*, he was an active model and steam engineer.

There are thousands of people within the radio fraternity like Chris, Dave, Dick and Eric, who have these associated skills and use them for business and pleasure. I bet there are several among the members of your local radio club, so, if any of you want to become a home-constructor, don't be afraid to ask for their advice, I'm sure it will be willingly given. Furthermore,



Fig. 2: Dave Higginson G8JET.

how many 'Practical' magazines can you remember that were started by PW's first editor, the famous F. J. Camm? Did you know, for example, that his elder brother Sydney, another very practical man, designed the Hawker Hurricane fighter. This famous aircraft, along with the R. J. Mitchell's Supermarine Spitfire, helped to maintain British air supremacy during the Battle of Britain.

Meeting The Navy

Equipment, however good, must be operated in the proper manner by people. During last October I was delighted to have another chat to Mike Matthews G3.IFF and Ron New, left and centre respectively in Fig. 3, of the Royal Naval Amateur Radio Society. This reminded me that among my archives I have a copy of the official publication National Service published by H.M.S.O. in 1939. The opening of the foreword, written by the Right Honourable Sir John Anderson, M.P. Lord Privy Seal, says "Men and Women all over the country are today eager to fit themselves voluntarily for National Service. Some have already decided what service they can best give and are fitting themselves by training to give it". A sub-heading on page 30 reads, R.N. Volunteer (Wireless) Reserve and from the subsequent text I quote, "is formed for the purpose of training and providing telegraphists for service in the Royal Navy in emergency"...and..."The age limits are 18 to 45, and candidates should be amateur operators or should be interested in wireless telegraphy transmission work in the Morse Code"

Under another heading on page 42, R.A.F. Civilian Wireless Reserve the authorities required "Men who are proficient amateur wireless operators, preferably holders of General Post Office Transmitting and/or Experimental Licences"... and ... "Training is normally undertaken by members at their homes and with their own sets. and consists of pre-arranged programmes of transmissions from Royal Air Force W/T Stations and general liaison between members". I wasn't surprised when my research revealed that both organisations were mainly the

Practical Wireless, August 1991




Fig. 3: Mike Mathews G3JFF (left) and Ron New (centre) with Ron Ham.

Fig. 4: Sunspots observed by Patrick Moore on May 9.





Fig. 5: You can easily point your 144MHz antenna at the rising or setting sun for solar radio noise detection.



brainchild of RSGB Council members, and were established in the early and late 1930s respectively.

Astronomy

Last month Clive Brook
(Plymouth), showed us how he built the sun projection screen attached to his telescope. However, if you don't fancy making one, you can see if a screen can be purchased as a separate unit. I thought of this approach while looking at the goodies in a photographic store. I had spotted a solar screen attached to a new, tripod-mounted, refractor telescope. A piece of good quality plain paper can be attached to the screen on which any visible projected sunspots can be pencilled in.

One of the solar projection methods was used by Patrick Moore, at his observatory in Selsey, to observe and draw the two large sunspot groups, Fig. 4, at (900 on May 9. Readers who already watch Patrick's television programme The Sky At Night, will already know that items of current astronomical interest can be seen on BBC CEEFAX page 616, but for those who don't, it's to be recommended.

Meteor Showers

While thinking of the night sky, the expected peaks of two of the Aquarids meteor showers should occur on July 29 and August 7, plus one of the Capricornids on August 2 and the Perseids on the 13th. For several days around those mentioned, the earth encounters.

great swarms of meteors on its orbital path around the sun and they really are a beautiful sight to see.

These tiny but solid particles manifest themselves as streaks of sometimes colourful, bright light as they burn up on entering the earth's atmosphere. However, if the sky is overcast, or the moon too bright for viewing, those with scanning receivers can try setting a channel to 70.31MHz and listening for minute 'pings' of speech or music that suddenly jump above the receiver background noise. By this method, you will get some idea of the hourly rate of entry.

The received 'ping' signals will be from the Polish broadcast station at Gdansk, and are being deflected by the temporary ionisation created by the decaying meteor trails. During the peaks periods, many TV DXers tune through some of the more distant vision channels in Bands I and III looking for 'pings' of picture, so you will not be alone in your efforts. Do let me know how you get on.

Observations

Last month I talked about radio-blackouts being associated with solar activity, since when, our editor, Rob Mannion experienced a big one while he was in Dayton, Ohio, USA on April 25/26. He tells me that the "h.f. broadcast bands were virtually dead" and that he could not find the BBC's World Service for a couple of days, and then only a weak signal. When you're used to active bands, it's hard to imagine a partial or total blackout until it is actually

experienced and then you 'hear' nature at work. Fred Pallant G3RNM (Storrington) noticed something similar on 28MHz, between 0900 and 1000 on May 17th when he reported, "not a peep from any beacon (except GB3RAL)" and by 1046 only the African beacon ZS5VHF had appeared. Also at 1647 on the 23rd he wrote, "have listened at various times throughout the day - have only heard GB3RAL." Ern Warwick (Plymouth) noted "fastfading" on the signals from ZS6DN/ B on 14.1 MHz on the 23rd and 24th. He heard the German beacon DK0WCY on 10.144MHz giving weak auroral warnings at 1730 on the 25th, 0900 and 1400 on the 26th and 0800 on the 27th. In his general report on 28MHz for May, Ern said the band was "dead" around 0850 on the 5th, 1900 on the 13th, 1100 on the 16th. In addition he noted a "high background noise" (no doubt solar) at 0850 on the 3rd, 1300 on the 16th and 1010 on the 25th and a "fade-out" at 1240 on the 17th. Gordon Foote (Abingdon) found 28MHz conditions good on the 20th and 21st, when he logged 12 international beacon signals, "but", says Gordon, "in contrast there followed "terrible Thursday" 23rd May and "frightful Friday" 24th May!" when all he heard was ZS6PW on the 24th. "Two days with no sigs!" remarked Ted Owen (Maldon) about the sparse activity on those days.

Solar radio noise is something often discussed in this column because an outburst can mean that a stream of charged particles, ejected by the sun, are heading towards the earth's orbital path. One of the simple ways of finding out if radio-waves are being emitted when sunspots are present, is to point a 144MHz Yagi (usually mounted horizontally) toward the rising or setting sun, Fig. 5. Next, set your receiver in the a.m. position, which should be tuned off station and listen for definite fluctuations in the background noise. Of course, if your beam can be elevated then the sun can be checked at anytime during the day.

Sporadic-E

I'm preparing this column at the beginning of the 1991 Sporadic-E season. Between now and early September, an event, big or small, can happen at any time during the daylight hours. Such events can produce some interesting conditions, mainly between 28 and 80MHz. So far, Bob Brooks (South Wirral) has received television pictures in Band I (approximately 40-70MHz) from Iceland and Norway around 1440 on May 25, the USSR during the early evening of the 26th, Denmark and Sweden early on the 28th, Spain at 1010 on the 29th and Norway again at 1400 on the 30th. Around 1430 on the 25th, I logged test-cards from the Norwegian regionals Bagn and Melhus and at times their signals were so strong that the built-in telescopic rod on my JVC 3060 receiver was sufficient antenna for good results.

Reflections

Satellite Preferences


There are many conflicting opinions regarding the set of six microsats launched last year. Some satellite users state they would have preferred Mode B analogue transponders. Others prefer Mode L and S, even more Mode A, some an ATV transponder, and some others digital transponders. Many would like to see a fixed geostationary OSCAR and others a slowly drifting 'geosat'. Even more would like a Molniya orbiter, and more prefer the DX semi low earth orbits such as used by RS-1 to RS-8.

Some amateurs foresee the need to utilise the much higher frequency bands on a 'use or lose' basis. Meanwhile others wish to continue to use the lower frequencies, as these are readily available to most amateurs in most countries, at low station outlay costs.

The designers and engineers in AMSAT have further considerations, with little apparent interest in 'oldhat' ideas already well tried and tested. They like to do something new and novel, which is what many would say amateur radio progress is all about. This is most certainly one way of maintaining the amateur hold on coveted frequencies. The results of the considerations were the new breed of microsats called 'PACSAT's, i.e. Packet Radio Satellites, using high speed digital data transfer, with downlinks mainly in the amateur space allocation in the 430MHz band.

The PACSATs

With the PacSats, amateurs now have a highly reliable way to communicate internationally, and a full-time Bulletin Board Service (BBS). They are also a means to receive both the Amsat News Service bulletins and the most topical sets of satellite orbital elements as soon as they are available. The amateurs no longer depend on propagation variables, net availability, an h.f. packet link, or even worry about busy signals from a v.h.f. packet or landline BBS. Because of the orbit of the PACSATs, global coverage of the world makes it possible for all of the world amateurs to see a PACSAT pass at least six times each day. Norberto LU8DYF reports from Argentina that he managed to receive 680k of data from UoSAT-3 in a single pass, which to quote Dave G4WFQ "is phenomenal". When one considers the multipath space-to-earth possibilities at 435MHz, it's even more amazing that such a fast solid copy is possible.



SATELLITE SCENE by Pat Gowen G3IOR

This month Pat Gowen G3IOR looks exclusively at the new packet radio microsats and their users, the reasons for the long wait for the satellites and their capabilities and problems.

Waiting Nearly Over

Satellite enthusiasts complain that it is now 16 months since the launch of the microsats, and that not all of them are, as yet fully operational or reliable. In response, Harold Price NK6K of AMSAT states:

"The wait for the microsat BBS seems to be just about over. The AMSAT Engineering Team has loaded the BBS software onto UO-14, AO-16 and LU-19 which are now running at 9600 bauds, and AMSAT News Service Bulletins are now available". In respect of the long wait, he adds:

"As you may know, the microsat development effort was Herculean in scope, in that the time span from initial concept to delivery of flight hardware was less than 18 months. Normally, a project of the magnitude and technical complexity of the microsats would take upwards of 48 months to complete. The accelerated launch date constraints prevented simultaneous development on hardware and software systems. This left the AMSAT engineering team to split the development efforts into two phases as:

- 1. Hardware development to be completed prior to launch
- 2. Software development which would occur for the most part following launch

For the first few months after launch, efforts were focused on fully characterising the spacecraft in their new environment. Once the AMSAT engineering team felt comfortable that they had stable birds, energy was then shifted towards development of the store and forward (BBS) or 'file server' software and associated ground station software".

Each time the uploaded program crashed, Harold Price NK6K and Jeff

Ward G0/K8KA, had to perform download memory dumps to determine the cause of the crash. They then attempted to recreate it on groundbased microsat and UoSAT simulators, finally writing code to address the series of events which caused the crash.

John Branegan GM4IHJ, points out that the microsats operate in a relatively harsh radiation environment. This is because the earth's magnetic field is not centred on the earth's geographic centre, but is centred 600km nearer Singapore than the geocentre. The radiation environment is harshest over Brazil and the South Atlantic (e.g. antipodeal to Singapore). This is because the Van Allen Radiation Belts come closer to earth in that region. Radiation causes Single Event Upsets (SEUs), and 'bit flips' in the microsats memory which then changes data thereby corrupting files. To avoid accumulation of SEUs in memory, the memory needs to be read and corrected regularly or 'washed'. Pre-launch data suggested SEUs at a rate of one per ten million bits-perday. In fact, the microsats seem to be registering ten times more SEUs than this, meaning that the files will, in future, need to be washed regularly.

Although exhaustive testing was done prior to upload of the BBS code, the use of the spacecraft by real users was difficult to simulate. In some instances, the crashes are caused by users who have written their own code to download and upload files. This was shown by the improperly formatted upload frame which earlier crashed UO-14. Despite the problems created, the AMSAT engineering team want to emphasise that rolling your own software IS encouraged. However, AMSAT does not anticipate issuing an award for the person who crashes the satellite the most.

If you are writing your own code, AMSAT encourages you to take additional time to desk-check your commands, prior to testing them out on the Microsats. Use your code to prepare a frame, print it out, and look at it by hand'. If you have any questions at all about the protocol specifications, please ask the experts, such as Jeff Ward G/K8KA, at the University of Surrey, who is only too pleased to help.

Harold concludes, "Remember, you are actually witnessing the development effort of the satellites. Although it may appear that the satellites are not functioning to their full potential, they are close. Each time someone crashes the birds, in actuality, we are moving towards a more stable BBS code. This sort of testing cycle is nominal in software development. Meanwhile, try it out, and have some fun, just remember, we are not quite finished with it yet!"

DOVE DO-17

Perhaps the biggest complaint regarding the microsats, is coming from educators and enthusiasts who were planning to use the DOVE satellite in their work, and have been disappointed. The mass opinion, is that DOVE, with its wide-ranging interest, relative user simplicity, ease of access and low cost user outlay, should have been completed first, and not left until last as appears to be the case.

Professor Martin Sweeting G3YJO, head of the UoSAT project, points out that it was vital to first prove reliable established software effectiveness of over 250 KBytes on the other satellites such as UoSAT-3, before venturing onto DOVE, as it has some mission critical hardware deficiencies. He writes, "It is essential that this process be carried through in a level headed and cautious manner, testing each step and in front of the other, without permitting external pressure to precipitate possibly fatal action". He is convinced that the AMSAT Software team have followed the correct path by first developing and proving the software on UO-14 and AO-16, and concludes, "The disappointment of waiting fifteen months for DOVE to 'speak' is understandable, but surely that wait is better than risking total loss of the mission?"

WO-18

The WEBERSAT has a camera, and its controllers began shooting pictures in the dark, with wide iris settings to establish controls for the

upcoming full moon imaging experiments. In doing so, they managed to achieve a good picture of the upper right-hand corner of the moon. The phase was crescent, i.e., little of the moon was lit. Despite this, the brightness of the bytes of the object were well above 170, suggesting a full moon may adequately illuminate the Earth for imaging. The specifications for the camera didn't promise good results. Although the device was not selected to be able to image relatively dim astronomical objects, it apparently can. A following picture of Indonesia was also of excellent quality.

LU-SAT

Marcelino LU7DSU, of the AMSAT Argentina Engineering Group, reports that all the tests have been completed on LU-SAT, and that the BBS is now available for use by radio amateurs on a worldwide basis. The first message to appear was from Dr. Carlos Saul Menem LUISM, President of the Argentine Republic. which read, "To all Radio Amateurs: As the President of the Argentine Republic, I am very pleased to give my regards to all Radio Amateurs, students, scientists and technicians, all around the world, that access this, the First Argentine Communications Satellite. As a ham radio operator I know very closely the activities of this community that fraternise the world through their communications, that gives an important support on different emergencies, that actively participate in the technological advances, as it is evidenced with this, and other satellites that have preceded it. We Argentines feel very proud of integrating the small group of countries that share their communications satellites with amateurs all over the world".

Microsat Users Directory

From Japan JA6FTL tells us that fifty five stations in 12 countries are active on UO-14, listed as the following:

CT1DIA, DB2OS, DD1EG, DF5DP, DL1YDD, DL8NCI, DF3LZ, DD1EG, G3YJO, G4WFQ, G8NOB, G0/K8KA, G0MJW, G3RUH, G4AXC, I2KBD, JA6FTL, JR1EDE, JR1ING, JA1OGZ, JA1QHQ, KF4WQ, K8YAH, K7PYK, K8IRC, WC8J, WA2LQQ, W3QNS, WB6YMH, WD0E, W7KRC, W9FMW, WB0KSL, WA9FMQ, WD3Q, N4HY, NK6K,



N6HBB, N5AHD, N5BF, N3FKV, LU8DYF, ON6UG, PE1CHL, PA3DVG, SM5BVF, SM0TER, SV1IT, SV3KH, VK2BKQ, VK3DTO, VK5AGR, VK7ZBX, VK6BMD and VK6VV.

On AO-16, JA6FIL shows that 84 stations in 18 countries had become active on AO-16. They are:

DF5DP, DL8NCI, DUIPOL, EA2CLS, EA8RT, FD9QB, FO5LQ, GO/N6IYT, G4WFQ, G3RUH, HB9AQZ, HB9CQK, I2KBD, I3RUF, JA6FTL, JR1EDE, JA10GZ, KZIB. KD9QB, KC4EBR, KA9LNV, KC4SA, K6OYY, KD2CQ, K8RSP, KB9CML, K6OYY, KD8SI, KE0VZ, KZ1B, KC8WF, KI6QE, N4HY, NK6K, N8DNX, N8AM, N8ITP, N5BF, NU6X, NJ1H, WH6AMX, WJ9F, WA5NOM, WC8J, WB9ANQ, WB0MPQ, WD0ETZ, WA3PSD, W9FMW, W0SL, WB6LLO, WBIHBU, AL7LD, LUIEXC, LU2BDT, LU4AEY, LU4ENQ, LU7ABF, LU7DSU, LU7XAC, LU8EBH, LU3XAL, LU6DWA, LU7AA, OH2SN, ON5PV, ON6UG, SM5BVFSM0TERPY2BJOSV3KH VE3CDY VE8DX, VK2BKQ, VK2AIT, VK3DTO VK5ZTY VK5AGR VK5HI VK5ZK VK6BMD, VK6VV, VK7ZBX and VS6VII

Whilst this is a tiny minority compared to the many on OSCAR-13, and even more on RS-10 and 12, users are growing.

MICROSAT Ground Station Software

The Store and Forward software loaded on UO-14, AO-16 and LU-19 requires ground station software in order to interpret the data which is in

binary rather than ASCII format. A description of the protocol used was presented at the proceedings of the 9th ARRL Networking Conference.

This software is available as shareware on Compuserve in USA, and is now being developed for PCs other than the IBM and IBM clones. For ATARI and MAC users, there is now some software with a PG 'lookalike'. There's also a TLM Decoder by PE1CHL which has successfully implemented the Broadcast and FTLO Protocol. The ATARI file called NET.PE1CHL ATARI BROADCAST FTLO TCP/IP NET/ ROM MBOX is currently being carried on UoSAT-3 and is some 150k long in an Arc file. The MAC programs are called BCAST2.SIT (PG equivalent) and KISSTIL.SIT (for telemetry). BCAST2 is about 90k and KISSTIL is about 31k long.

AMSAT-UK

The AMSAT-UK organisation hold the latest proven and updated versions of much software, and a request and s.a.s.e. sent to the Secretary, Ron Broadbent G3AAJ, AMSAT-UK,94 Herongate Road, London E12 5EQ, will provide the availability. Current users, G3WFQ and G3CDK can provide helpful advice on the AMSAT Nets.

Harold Price NK6K, describes the software to be used by ground stations. "The software is broken into five distinct packages, PFHADD is a program which adds a header to a file, and prepares it for uploading. The header contains information on the source, destination, and contents of the file. It also contains the file name, which is used when the file is later downloaded. A file must have the

header added before it can be uploaded. Basically, you create a file using you favourite editor, or get a file from any other source, including '.exe' or '.zip' files; runit through PFHADD; and get a '.out' file. This file is then sent via PG.

The PG program is used to upload and download files in the connected mode. It can get a directory of all files on the spacecraft, a later version will be able to select files based on the contents of their headers. The PG program has an upload command which will send all files with a tag of '.out' in the current directory. It will also automatically continue files which were partially transmitted on a previous pass. It has a download command which will download selected files, and it will automatically continue files which were partially downloaded on a previous pass.

The PHS program removes the header from a file, which has been downloaded or received as a broadcast. It will use the embedded file name to build a file on your disk (if a file with that name does not already exist).

Program Broadcast

Another program is PB (broadcast), and this is a program which is used to capture files which are being broadcast. It can capture up to 10 concurrent broadcast files. Lists of missing segments of files are kept, and files can be gradually accumulated over several passes. It can also request that a file be added to the broadcast queue. A requested file is broadcast for five minutes. A special version of PB is available to 'official bulletin stations' to have messages broadcast for longer periods. These will be things like orbit element files and AMSAT news.

These five programs are preliminary versions, and require some human intervention to direct their activities, such as selecting files to capture and download. Future versions will be totally automated. In addition you'll be able to send and receive ASCII or binary files of arbitrary length (up to 2MByte for the first version), and will be able to passively receive bulletin and other broadcast files".

Naturally, there's lots more to tell you about the new packet microsats, but this, plus the other news, will have to wait until next month.

LOWE-FLYING AT CUMBERNAULD All day - every day!

We are very pleased to announce that we have now moved our Glasgow shop from Queen Margaret Road to a new centre at Cumbernauld Airport. It is a sparkling new showroom inside the

main airport terminal building in which there is also a restaurant and bar on the first floor where the family can enjoy some refreshment whilst watching the aeroplanes; an excellent way of allowing you to browse around and try out the rigs at your leisure in a superb noise-free environment.

Now here's something we know that many of our customers will really like!! We are open seven days a week!!

So a visit will make a great weekend outing in lovely country surroundings. The centre will be run by Sim GM3SAN but he's going to need some help from one or two part-time enthusiasts

> to maintain the 7 day service! If you are interested. please give him a call on 0236 721004.

We've left the best 'til last! Come and fly Lowe at Cumbernauld. As a special offer to celebrate our move, we will give a free trial flying lesson to all customers spending over £300 in a single purchase during the first two months. That's an offer you will not find anywhere else!



Great products - unequalled service - open countruside

How to find us

Just follow the signs to Cumbernauld Airport from the main A80. Our shop is the first thing that you see as you walk into the main airport terminal building. It's that easy!

LOWE ELECTRONICS LIMITED

Cumbernauld Airport Main Foyer, Cumbernauld, Scotland Tel: 0236 721004

AKD

Parsons Green Estate **Boulton Road** Stevenage Herts SG1 4QG

MANUFACTURERS OF: AMATEUR RADIO EQUIP **ACCESSORIES & FILTERS**



MAIL ORDER DEPT.

Stock Items Normally Despatched within 48 hours, 21 days latest.

TEL. 0438 351710

144MHz MOBILE TRANSCEIVER

£193.75

INC VAT

EASY TO OPERATE

IDEAL FOR BEGINNER ND ENTHUSIAST ALIKE

YEAR WARRANTY

BRIEF SPEC

- ★ 2 Mtr FM Transceiver
- ★ Supply Voltage 13.2v
- ★ Channel Spacing 25kHz
- ★ Pre-Programmed Channels
- Listen on Input facility for Repeater operation

TX. Output Power 25 & 5 Watts

RX. Sensitivity > 0.4uV

BRITISH

DESIGN

Audio Output 2 Watts

WATCH THIS SPACE: 4M version, same price, equal spec. COMING SOON!

ALL PRODUCTS ARE AVAILABLE FROM US DIRECT & VISA FACILITIES TO ENSURE MINIMUM DELAY

ALL AKD PRODUCTS CARRY THE USUAL AKD 2 YEAR MAIL ORDER OR WHY NOT MAKE USE OF OUR ACCESS GUARANTEE, PRICES QUOTED ARE CORRECT AT TIME OF GOING TO PRESS AND INCLUDE VAT

TRADE ENQUIRIES WELCOME TRADE ORDERS CAN NOW BE PLACED BY FAX ON 0438 357591

Props: RT & VEL Wagstaffe. Technical Adviser: John Armstrong G8MVH

Microwave Bands

On the 'top' coast of North Wales (on the map) John Lawrence GW3JGA and John Cronk GW3MEO are busy on 1.2GHz, sending P5 f.m. ATV pictures to one another. At present, this is over a cluttered 1.6km path in Prestatyn, but they are working on extending their coverage along the coast.

If you follow the coastline around Britain you eventually come to the north Kent coast, and there you'll find Ron G6GHP and Chris **G4AYT** playing microwaves at X Band (10GHz). By trying reception at various portable locations of a signal from Chris's Whitstable location, they have discovered that 10GHz TV signals travel an amazing distance. Using just a barefoot Solfan head (without a dish) they have exchanged P5 pictures between Whitstable and a high spot on the Isle of Grain, making a path length of some 34km. This is not quite line-of-sight, and I think it's remarkable! The 10GHz allocation is definitely a band with potential, too bad so many people don't try it. Of all the ATV bands, it has got to be the cheapest to get going on, and perhaps someone will knock up an 'Airfix' type kit of parts for the diffident.

Our picture this time, Fig. 1, was taken at Ron's QTH in Margate. It shows a signal sent by him, on 10.3GHz, over a 25km obstructed path to G4AYT at Whitstable, then sent back by Chris on 1.2GHz. The picture is P5, with colour still visible - just like closed circuit, so Ron says! Microwaves appeal to Ron. He started working with microwaves in 1987 and is still using the same Solfan equipment as then. The only difference is that he has improved the modulator circuitry. Of course, the price of Solfan heads has tumbled in four years, and you can now pick them up for a fiver or less. Dirt cheap! Ron is also pleased to acknowledge the help and encouragement he has had from his QSO-partner Chris.

As the winner of BATC Diamond award number 6, and having done 10GHz to death, Ron is now looking for new challenges. He is experimenting with something new (to him), 2.3GHz, and is building a station for the band. He has nothing on the air yet but might be spurred on if there were someone else fairly local in Kent or Essex who was also interested. He is QTHR and would also like to find someone in Essex of the Netherlands who would be interested in conducting transoceanic TV tests on 10GHz.

Borrowed Bands

I think it's no secret that the various law enforcement agencies 'borrow' the amateur bands for surveillance television from time to time. They used to use 430MHz but now prefer the very bottom and top ends of 1.2GHz. This of course is a great boon for the manufacturers of ATV equipment, who are now

The World of ATV

Andy Emmerson G8PTH takes his bi-monthly look at ATV and reports on some remarkable happenings on 10GHz in Kent.

finding a ready and expanding market for their wares. On looking at one UK manufacturer's catalogue, Tom O'Hara W60RG told me that:

"The catalogue and data sheets makes one think everyone is spying on everyone else in England! The bugging business is obviously a much bigger and more lucrative market than cheap old hams".

I'm sorry if that rattled anyone's cage! However, even if that news didn't, perhaps the following will. It really made my blood boil!

Normally you'd say that any video signals on 1.2GHz must be a good thing. But there's a not-sowelcome TV transmission on the 1.2GHz (shared) band in the form of a private (non-amateur) station on the Kent side of the Thames estuary. This transmission provides local amateurs with a rather boring, and unchanging view of a caravan site. The signal can be picked up in Margate, so it isn't exactly running flea power. However, what's more annoying is that it's bang on 1.310GHz, which is a repeater output channel.

The use of 'amateur' television for this kind of surveillance is totally illegal and what is even more tragic is that the transmitters are allegedly being sold by a local G3 'amateur', who really ought to know better.

One of his installations is allegedly in operation in north-east Kent and has even been allegedly received in the Netherlands! This would be amazing if it was not so pathetic. Perhaps the local amateurs could conduct some legitimate high power tests on 1.310GHz. This might induce the caravan site owner to close his QRM machine down or at least change the frequency!

Oxford On The Air

A communication from Jeff G8PX (who says two-letter calls are just as 'real' as three-letter ones!) advises that G6NB and G3UMF have reported improvements in signal strength, since the GB3TV repeater at Dunstable has been overhauled. Jeff can now see GB3TV drawing out the Union Jack, and when he gets his masthead pre-amp finished he hopes to get a viewable picture. Jeff has also added a p.l.l. to his Solent transmitter.

Repeater News

In addition, Jeff remarks that he had heard the Aylesbury Vale Repeater Group are considering a 2.4GHz ATV repeater if there is sufficient support. If you are interested in having a TV repeater

Hey, things are happening at Crawley! I understand that the Crawley Radio Club are taking over the running and housekeeping of the repeater and that permission has been given for a better located (higher) site. This should increase the transmission range, which is reportedly rather localised at present.

covering the Oxford-Aylesbury area please let Jeff know (QTHR), as he is

making up a list of supporters to

send to the repeater group.

Celtic Connection

Derek GW3FDZ writes from Dyffryn Ardudwy - "I am pleased to report that I still have regular QSOs with Craig EI3FW, normally on a Thursday and Sunday evening at 2100 hours. A novel QSO that you should know about, is that he let the New Year in for me at midnight this last New Year's Eve, and then vice versa! Joyful celebrations were going out on 430MHz in both directions!

SSTV News

S. Bunin UB5UN, J. Jakonon UA3ALA, J. Czubaczensko UW6LC. E. Suchowierchow UA3AJT and A. Blasienko UP3BD were the first constructors of SSTV reception equipment in the Soviet Union. They took their equipment to a radio exhibition in 1973 but the organisers were not interested in SSTV and had UB5UN's apparatus removed. The SSTVers' fortunes changed 13 years later in 1986, when the club station U3WRW received temporary permission to use the SSTV mode at the radio-amateur exhibition. They made about 20 contacts with European stations including DF2YT, DJ8LE, ON5NM, SP9AMN, SP9PAC, SP9GND, LZ1KNP, HB9ANT and Y21UO. Since 1 March 1990 amateur stations of the first category in the USSR have been allowed to use SSTV on the frequencies 7.035-7.045MHz, 14.225-14.235, 21.335-21.345, 28.675-28.685 and all u.h.f. bands.

The U3QC station uses the photo-mechanical type of transmission. Thanks go to BATC member Stan Pazur in Warsaw for this information, and it was the only SSTV news received, apart from Thomas GM4CAU in Aberdeen, who is having good results with the G3WCY/G4ENA system. At the moment, Thomas is QRV only on 144MHz as far as SSTV is concerned. However, he is hoping to have an antenna erected for 7MHz soon, and he's already seen some good pictures on 7.040MHz. On the 14MHz band he has received pictures from most of Europe and Canada, USA and Japan. He just missed South Africa due to QRM. All using the eight second frame method. He intends to send us some off-screen photographs (good!) to let others see what can be done with a home-brew SSTV system. PW



Fig.1: There are a few G6 stations left and I don't mean G6/T ones either! This is Ron G6GHP from Margate as received at Whitstable and re-transmitted back.

PACKET PANORAMA

This month Roger Cooke G3LDI brings news of a special rally, takes a quick look at the Japanese packet system and ends up with an invitation to packet groups.

I mentioned in my last column that Costis 5B4TX, is responsible for the distribution of the SV9AIZ BBS program. (PW May 1991) I only got the callsign wrong! It should have been SV7AIZ. Apologies to Spiros, and I offer my wrist for slapping!

The 1991 BARTG rally takes place this year on Sunday September 15 at Sandown Exhibition Centre, Esher, Surrey. Located close to London, it's a 10 minute drive from the M25 (junction 10) and is not far from the M3, M4 and the M40 (now open all the way to Birmingham). Obviously this rally has the emphasis on data communications, but is also of general interest to most amateurs. However, with over 250 tables in a large hall you will be able to see the latest in computers, peripherals for computers, radios, t.n.c.s, software, books and all the rest of the usual expected bits and pieces.

There's free parking, on-site catering, talk-in on S22 and SU22. Admission is £1 for adults, under 14s are free if

accompanied by an adult. The event is open from 10.30am until 5pm. Further details are available from Peter Nicol on 021-453 2676.

Rallies always provide a good meeting place, and this one is particularly useful for amateurs with a similar interest. The influence of packet has even persuaded the name to be changed from British Amateur Radio Teleprinter Group, to the British Amateur Radio Teledata Group. The group publish a quarterly magazine which caters for most data modes. If you want more information, write to the secretary, Ian Brothwell G4EAN, 56 Arnot Hill Road, Arnold, Nottingham NG5 6LQ.

The Japan Amateur Radio League (JARL) publishes a monthly newsletter. The March 1991 issue of the newsletter published some guidelines for packet radio users and BBS sysops. The guidelines make interesting reading. I've extracted the main points, but please bear in mind that these are verbatim translations and they reflect the Japanese culture.

JARL Guidelines

"Guidelines for packet radio

- 1. Packet radio operators must observe the frequency segments stipulated in the JARL 'Amateur Bandplan'.
- 2. Packet radio operators must take the responsibility to see that the contents of information dispatched by their stations do not conflict with 'Amateur Radio Operation Standard'. Such information must not deviate from the definition of Amateur Service stipulated in the Radio Law of Japan. Including the possibility of such information spreading widely even if intended for specific station (it may well be transmitted to others through store-and-forward system).
- 3. Packet radio operators must not only be interested in technical matters, but likewise utilise packet radio for its technical development.
- 4. Those who use BBS's must avoid transmitting (writing) redundant messages (documents) in order to enhance transmission efficiency. The

callsign of the dispatching station (including the name of the person responsible in the case of a club station) must be clearly shown on every document so that the dispatcher can be identified.

"Guidelines for BBS's Sysops

- 1. Those who have set up a BBS must take good care of its system and documents (messages?) so that the recording and forwarding functions of the BBS work properly.
- 2. Those who keep a BBS must at all times bear in mind that any message deviating from the 'Amateur Radio Operation Standard' or Amateur Service should not be accepted. When encountered they must endeavour to avoid transmitting such messages to other stations.

The Amateur Radio Operation Standard formulated by JARL is as follows:

- "1. Not to diminish the reputation of any individual or organisation by openly disclosing facts against others wishes.
- 2. Not to infringe human rights of other people by the use of

Fig. 1: The Sysops of the East Anglia Data Group (EADG) meeting. They're putting on brave faces despite the bar being closed.



PACKET PANORAMA

libellous or insulting words.

- 3. Not to invade the privacy of others.
- 4. Not to express assertions or opinions in connection with politics, religions, elections, or any other issue in dispute.
- 5. Not to disturb social order or obstruct good customs.
- Not to use indecent or obscene expressions which may offend others.

"JARL intends to review the contents of the current Amateur Bandplan this year and in this regard have already received various options as outlined below. The JARL Board of Directors has asked its Frequency Committee to study them

- 1. Formulation of frequency segments for RTTY and packet communication in the 'data' classification on the h.f. bands.
- 2. Study of appropriate segments of the f.m. classification on the 144MHz
- 3. Extension of period of use, and formulation of frequency for audio contact, with regard to ATV communications in the 430MHz band
- 4. Separation of the 'c.w/ DATA' classification in the 50, 144 and 430MHz bands''.

It looks as though the JARL are experiencing similar problems to ourselves, with regard to the actual use or misuse of the BBS system. They are at least trying to discipline their network, by

curtailing or limiting the content of bulletins in this way, at least their sysops can't then be accused of being 'censors'.

The h.f. side is also suffering the same lack of band-planning and space, that the rest of the world is having to combat. Let's hope that by 1992 we can get some international agreement on the need for a specific segment of each band, instead of each country adopting their own 'solution' to the problem.

Meeting

The photograph, Fig. 1, shows a recent meeting of the East Anglian Data Group, This group is holding regular sysop meetings in Thetford. It usually has an attendance of 15 to 22, which is not bad for just one area. The main discussion topics are normally routing of private. mail, bulletins, the local network problems, nodes and qualities plus topics of BBS interest, etc. I wouldn't really know what magazine is being displayed, perhaps you can make it out?

Do you have a packet group in your area? Would you like a mention in 'Packet Panorama'? If your answer is yes, then let me have names, addresses and your views please, to G3LDI @GB7LDI or QTHR. For those still using voice communications, you can phone me on (0508) 70278 (there's an answering machine if I'm not available).

73 and happy packeting de Roger G3LDI.

DO YOU HAVE A PACKET GROUP IN YOUR AREA?
WOULD YOU LIKE A MENTION IN PACKET
PANORAMA?
IF YOU DO, CALL G3LDI AT QTHR OR VIA GB7LDI.

Starting Frame

CARRIAGE RETURN. (<CR>): A DTE (Data Terminal Equipment) key or a control character that is used to indicate the end of a line of typed information; it causes the DTE display to begin printing at the left-hand margin.

CCITT: International Telegraph and Telephone Consultative Committee, a part of the International Telecommunication

CHARACTER BITS: The bits that represent an alphanumeric or control character. See ANSI and ASCII in *PW* April '91.

CHECKSUM: A short form of Check Summation usually an 8-bit value. The Byte values of all the characters in a program, message or in memory added together. There is no account taken of the overflow. Also the sum (in hexadecimal) of the bits in the t.n.c. software in ROM. It should be equal to the check sum published in the t.n.c. manual. This is a very simple check of integrity, see CRC below.

CLONE: A device that is an identical copy of, or that duplicates another device. Nowadays this is usually taken to mean a computer that is functionally identical to an IBM PC. **COLLISION**: A condition when two or more transmissions occur at the same time and cause interference to the intended receiver(s).

COMMAND MODE: The t.n.c. operating mode where the t.n.c. is waiting for command input from the user.

COMMAND MODE CHARACTER: A control character that causes the t.n.c. to enter the command mode. Many t.n.c.s start with the default of '\$03' (pressing Control+C together) CONFIGURATION COMMAND: A t.n.c. command that selects a parameter that is used by the t.n.c. when it performs a task.

CONNECT: To establish a communications link (a connection) between two packet-radio stations, At the t.n.c. level this is normally shortened to 'C'.

CONNECTION: At the link-layer, logical coupling of two packet-radio stations for information transfer and control purposes.

CONNECTION PROTOCOL: A network layer protocol that sets up and maintains a clearly defined path for the transfer of packets between the source and destination during a single data communications session; also called virtual circuit protocol.

CONNECTIONEESS PROTOCOL: A network layer protocol that transfers each packet independently along the best available route; also called datagram protocol.

CONTROL FIELD: An 8-bit pattern in an HDLC frame containing commands or responses, and sequence numbers, indicating the frame type.

COSI-SWITCH: An implementation of the CCITT X.25 virtual circuit networking protocol for the t.n.c.-2 written by Howard Goldstein N2WX.

CRC: Cyclic Redundancy Check, normally a 16-bit value calculated from the contents of a file or message. A mathematical operation in which the results are sent with a transmission block to enable receiving stations to check the integrity of the data.

CSMA: Carrier Sense Multiple Access. A channel access arbitration scheme in which packet-radio stations listen on a channel for the presence of a carrier before transmitting. **CTS (Clear to Send)**: An RS232-C/EIA232-D serial interface signal. CTS informs the DTE that the DCE (data communications equipment) is able to transmit data. This is in effect the 'go ahead' signal. This is the machine equivalent of good operating practice.

Book Reviews

The Pocket Guide To RTTY and FAX Stations.
Bill Laver.
SPA Publishing Ltd.
ISBN 0-9512729-5-057.
57 pages, price £3.95.
Available from PW book services, 85p post and packing.




A slim volume, but nonetheless jam-packed with information for those whose interests lie with this reception mode. It assumes a little knowledge of the modes, containing only an aide-memoir to the RTTY and FAX methods. This memoryjogger is contained in the first few pages. Then there begins a comprehensive list of frequencies, stations and modes used. These lists are a little cryptic, but along with the times of transmissions, which even a beginner should begin to receive something within a very short time. The range of frequencies covered, begins with the Tallinn (Russian) station on 518kHz, and ends with the French military use of

If you buy this book you will have a pocket (216x138mm) full of up-to-date information on FAX and RTTY.

Air Band Radio Handbook 3rd Edition.
David J. Smith.
Patrick Stephens Limited ISBN 1-85260-339-9.
173 pages, price £6.99. Available from PW book services, 85p post and packing.

This almost pocket-size (211x156mm) book manages to pack a wealth of information about aircraft and control into 19 chapters and six indices. Not only does it deal with the radio side of the hobby, but it also expands into areas such as navigation, airspace and control, both over land and ocean. It discusses weather and its effect on the control and flight routings. One small snippet found, was that Concorde takes fixed flight paths over the oceans. As flying at that height puts them above most of the weather. There is one section covering a range of radios which may be used to listen to this fascinating area of radio communications. When you've chosen your radio, there are lists of frequencies and callsigns to listen out for.

Super value-for-money, for either novice or 'old-hand'.



Space Radio Handbook.
John Branegan GM4IHJ.
Radio Society of Great Britain, Seven Stars Publishing, Marfow.
ISBN 1872309 05 4.
242 Pages, 244 x 183mm, softback. £12.00 (£13,34 incl p&p).

Whether you are a mere beginner, a keen space enthusiast or an experienced satellite user with increasing interest, this new book is for you. It covers every aspect of space radio, from the basic solar physics to both manned and unmanned spacecraft and their various communications systems. Adequate coverage is given to all forms of space related contacts, be it the many types of amateur spacecraft, commercial, navigational or weather satellites. The subjects of aurora, meteor scatter and moonbounce, and even amateur radio astronomy are covered. The many fascinating propagational aspects are fully covered without using the complex jargon so often used among experts.

Whilst such a book could have been very complex, John Branegan has written it so that all of the many related subjects are comprehensive and fully understandable to all, with lots of assistive diagrams, charts and tables to help the reader understand the principles and practices. The use of computers and programs are covered, as are tracking methods and antennas, plus a fascinating series of practical experiments that may be performed without the need of complex and expensive equipment. John looks ahead also, covering the future of amateur radio in space.

This book is a regular 'bible' for the space radio enthusiast, and a great boon to those who wish to teach or learn of space physics and the practice, and is thoroughly recommended to readers of all ages, who will find it invaluable in explaining the many mysteries that otherwise abound in this topic.

Pat Gowen G3IOR



56

Flight Routings 1991.

Compiled by T. T. Williams and S. J. Williams.

T.T & S.J. Williams Haverford West ISBN 0-9514431-2-7.

114 pages, price £5.25. Available from PW book services, 85p post and packing.

If you have an interest in listening into the world of airband radio, then this book is a must as the reference for 1991. Little or no space is wasted in this pocket-sized book. It is filled almost to bursting point with the callsigns and short flight details of almost all aircraft passing over, or within UK airspace. The guide aim is "assisting airband listeners to quickly find details of a flight, once they have identified an aircraft's callsign". There's a list of 112 airlines from Aberdeen Air to Z.A.S. Airlines. Each airline and flight has its own callsign.

Checking this callsign out against the listings will give you the airline, flight times, destination and aircraft type. With one page for your own notes, even the inside back cover has information printed on it. Find out what 'Watchdog', 'Clansman', 'Leopard' or 'Cygnet' refer to. This book is an absolute 'must' if you listen to the airbands.



SUREDATA

AMSTRAD REPAIR AND SECOND USER SALES

We still have few of last month's offer, NEW AMSTRAD PC1512 SD Mono with 3.5" 720k second drive fitted, with a 12 month return to base warranty, all for £360 including VAT

A new batch of 1512/1640 3.5" 720k drive kits has arrived and they are cheaper than before, so we are now selling them at £60 inclusive of VAT and carriage.

The repairs department is busier than ever (Amstrad themselves now refer people to us) but we always do our best to help you over the phone and provide a rapid turn round on items received for repair.

We take money & plastic. So pick up the phone and let us help you.

73 John G3TLU.

SUREDATA TELEPHONE: 081-902 5218 DEPT PW. UNIT 5. STANLEY HOUSE. STANLEY AVENUE, WEMBLEY, MDDX HAO 4JB (opposite Dorothy Avenue)

Second User HOTLINE: 0831 616519 (After hours)

Having difficulties with RAE MATHS?

PWT Electronics have produced a 3 hour video on "RAE Maths ONLY" to help with the RAE Exam. ALSO: RAE COURSE on video. Contains nearly all you need to know for the Radio Amateurs Examination.

Both videos £25.00 each incl. p&p. VHS only.

PWT Electronics, 21 Elmbank, Backfastleigh, Devon TQ110DN





SALES (DEVON)
Communications Specialists



Largest stockist of CB Radio, Scanners and Accessories in Devon, part exchange welcome, full workshop facilities on the premises.

★ Open Sundays & Evenings by request ★ We will mail to you at our cost ★ (All personal callers please telephone first to avoid disappointment)

SOUTH BRENT, DEVON TQ10 9JT Tel: (0364) 73891 Fax: (0364) 72907

C.M.HOWES

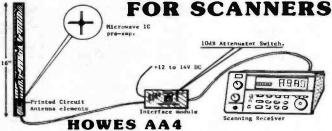
COMMUNICATIONS



VISA

Mail order to: EYDON, DAVENTRY **NORTHANTS NN11 6PT** Tel: 0327 60178

ACTIVE ANTENNA



The HOWES AA4 Active Antenna gives full coverage from 25 to 1300MHz. It is designed to be the ideal solution for those requiring a compact, broadband antenna for use with scanning receivers. The AA4 features advanced technology with a low noise microwave IC amplifier.

- Fully broad-band covering 25 to 1300MHz.
- Low noise microwave IC (NF <3dB). Over 15dB gain. IP3 +15dBm.
- Coax powering 12 to 14V DC at less than 20mA
- 10dB switched attenuator on the receiver interface board.
- 16 inches long, 1,2 inches wide. Easy to build kit or ready built modules.

If your scanner reception could benefit from the addition of a remotely located antenna, or you would like a much neater, more compact alternative to the ugly discone types, then the HOWES AA4 could be just the job! You can read the review in the November '90 Short Wave Magazine. Excellent performance in a small space!

AA4 Kit: £19.80

Assembled PCB modules: £26.80

AA2 ACTIVE ANTENNA for 150kHz to 30MHz

The HOWES AA2 is the active antenna to use for general coverage HF reception, Broad-band performance that does not tail off at the higher frequencies. The neat, compact answer for those with limited space, holiday use, mobile operation etc. Two selectable gain settings, local or coax powering (12 to 14V). IP3 +38dBm, Easy to build and much liked by customers!

AA2 Kit: £8.50

Assembled PCB: £12.90

HF SSB and CW RECEIVERS

Our range of simple, but very effective receivers opens up the world of long distance radio communications for a very modest outlay. Most of the kits listed below are designated for use on various amateur bands. Give us a ring to discuss your requirements for frequencies not

CLARK SCAM HEAVY DUTY 40' TELESCOPIC PNEUMATIC MASTS

Retracted 7'8' Head load 40lbs with or without supporting legs + erection kit in bag + handbook

CLARK SCAM HEAVY DUTY 70' TELESCOPIC PNEUMATIC MASTS Retracted

TEXSCAN CATV SET TOP CONVERTOR Tuner FX range 54MHz - 450MHz output on

channel 48 UHF-PAL-Synthesiser controlled - keypad or IR remote controller brand new & boxed

RACAL MA4204 ENCRYPTION UNIT (Speech or data security scrambling) for use with

HF-VHF or field telephone equipment. Soild state. Alloy air sealed case - 12V DC supply - each unit can send or receive - but two must be used one to receive the other for sending both switched

to the same number selectable from rotary switches on the front panel 512 operating codes

RACAL MA4230 - MA4231 AUTOMATIC MORSE RECEIVING AND SENDING SYSTEM. MA4230 AUTOMATIC MORSE SENDER - Small solid

state unit incorporates a full alphanumeric keyboard for entering messages which can be sent

immediately or stored for 30 days. Output is in Morse code 10 to 20 wpm or 8 to 16 times this speed.

Internal storage of up to 1000 characters etc., contained in small alloy airtight case with book.

Brand new. MA4231 AUTOMATIC MORSE READER Self contained - receives Morse code from

above unit or radio audio output at up to 160 words per minute, by hand or automatic - stores up

to 912 characters - readout on unit - letter by letter - ·LED display or printer VDU etc., many adjustable speeds ASC11 or Baudot. Power 11-30V DC or AC mains by MA4232 power unit with book - MA4230 + MA4231 + battery charger + line adaptor & book. Not tested. Internal battery (NICAD) may need replacing due to storage. Brand new ________£100 AS ABOVE BUT ARABIC NOT ENGLISH But supplied with kit to convert to English

MARCONI TF2008 SIGNAL GENERATORS 10KC/S TO 510MC/S AM/FM or sweep output. Complete with book. Not tested - as they come from the pile - will have small faults - as received MOD hence clearance price. £250 each.

Front panel protected with metal cover therefore fair condition. Wooden kit box

Small selection only listed. Export trade & quantity discounts price is Ex-works. SAE all enquiries. Phone for appointment or for demonstration of any item, availability or price change. VAT and carriage extra.

JOHNS RADIO

Government and manufacturers surplus Electronic items.

Stabilized power units and Telecommunication Equipment

84 Whitehall Road East, Birkenshaw, Bradford BD11 2ER

Tel No: (0274) 684007 Fax No: (0274) 651160

new keyboard cover + proms + book. Line adaptor - Brand new

ARMY TYPE MORSE KEYS Large quantity available.

ARMY WHIP AERIALS AND BASE 12' or 16' - NEW .

with circuits & information. Not tested. .

available - Brand new with book.

£500 - £800

£5 ea

£20 - £25

. £20 or two for £30 IR Control £5

.... £150 or two for £275or four for £500

The kits contain the electronics to build the receivers. "Hardware packages" contain the mechanical items (case, dial, knobs, sockets etc) to go with the "works" supplied in the basic kit. In addition, all our amateur band receivers have matching transmitters to suit the Novice and full amateur licence. These can be combined with other kits to form complete transceiver projects.

SSB/C	W RECEIVERS	Kit	Assembled PCB
DXR10	3 Band (10,12 & 15M) for DX amateur work	£26.60	£39.90
DcRx54	4.45MHz Aircraft band (rescue etc)	£15.90	£22.70
DcRx20	, 40 or 80M Single band amateur receivers.	£15.90	£22.70
DXR10	Hardware package: £14.90	DcRx Hard	are package: £16.50
RECEIV	VER ACCESSORIES		
CBA2	Buffer to enable use of DFD5 counter	£5.90	£9.50
CSL4	Sharp, dual bandwidth (SSB & CW) filter	£10.50	£17.40
DCS2	"S Meter" kit for above receivers	£9.20	£13.80
DFD5	Digital frequency counter/display	£41.50	£64.50
XM1	Crystal Calibrator, 8 marker frequencies	£16.90	£22.80

CV100 - ADD SHORTWAVE TO YOUR SCANNER!

This kit converts 1 to 40MHz up to 101 to 140MHz so you can tune these frequencies with a normal VHF scanner. No mods to the radio are needed.

CV100 kit: £26.50

Assembled PCBs: £37.90

PLEASE ADD £1.20 P&P to your total order value.

HOWES KITS are produced by a professional RF design and manufacturing company. They contain a good quality printed circuit board with screen printed parts locations, full clear instructions and all board mounted components. Sales and technical advice are available by phone during office hours. Please send an SAE for our free catalogue or specific product data

73 from Dave G4KQH, Technical Manager.

TX-3 RTTY CW ASCII TRANSCEIVE

High performance, low cost. Unbeatable features. BBC, CBM64 tape £25, disc £27. SPECTRUM tape £40, +3 disc £42 inc adapter board. VIC20 RTTY CW program tape £20. All need our TIF1 interface or a

GX-2 FAX SSTV TRANSCEIVE

All modes of FAX and colour/mono SSTV. Review in March 90 Amateur Radio. BBC only. Complete system only £99 or £119 with FAX direct printing option.

RX-8 MULTIMODE RECEIVE SYSTEM

Fax to screen and printer, colour SSTV, HF and VHF PACKET, RTTY, AMTOR, CW, ASCII, UoSAT. Every feature. Full disc, printer support. Reviews Oct 89 Ham Radio Today & March 90 Amateur Radio. BBC only. Complete system only £259. DISCOUNT for RX-4 users.

RX-4 RTTY CW SSTV AMTOR RECEIVE

Still a best-seller. BBC, CBM64 tape £25, disc £27. VIC20 tape £25. SPECTRUM tape £40, +3 disc £42 inc adapter board. All need our TIFI interface. SPECTRUM software-only version £30. TIF1 INTERFACE for best HF & VHF performance with our software. Kit £25, readymade & boxed £40. Only with TX-3 or RX-4 software.

APT-1 WEATHER SATELLITE MODULE

Converts satellite signal for display on any FAX system. £59. For use with RX-8, all connections included and price only £39 if ordered at

FAX AND WEATHER SATELLITES

Full resolution charts and greyscale pictures from any SPECTRUM computer to a dot matrix printer. FAX £80 or WX SATS £99, both £139.

Also MORSE TUTOR E8, LOGBOOK E8, RAE MATHS E8 for BBC, CBM64, VIC20, SPECTRUM. BBC LOCATOR with UK, Europe, World maps £10. All available on disc £2 extra.

Full info available on everything, Please ask. PRICES INCLUDE VAT AND P&P BY RETURN.



CUSHCRAFT

1

TONNA

龄

BUTTERNUT

7

MIRAGE

ri-

MET

14

BNOS

ROTATORS

23

ME

4

LANDWE

HR

4

DRAE

25.

즈

DATONG

19

SANDPIPER

technical software (P.W.) VISA

Fron, Upper Llandwrog, Caernarfon LL54 7RF Tel: (0286) 881886.

COMMUNICATION CENTRE OF THE NORTH

The largest range of communications equipment available in the North. Full range of receivers, transceivers, antennas, power supplies, meters. Ali tubing - wall brackets - rotators - insulators

FULL KENWOOD RANGE IN STOCK.

BUTTERNUT	
HF2V 40-80M vertical	£143.77
20MRK 20M add on kit	£34.25
HF6VX 6 band vertical	
TBR160S 160M add on kit	£55.16
HF5B Triband Mini Beam	£240.11
NEW R5 5 Bend Vertical	£268.72
CUSHCRAFT	
A3 3 element Triband	
A4 4 element Triband	
10-3CD 3 element 10m	
15-3CD 3 element 15m	
20-3C2 3 element 20m	
AP8 8 band 25ft vertical	
AV5 5 band 25ft vertical	
R5 5 Band vertical Antenna	
15 element 2 Boomer	£98.95
ANTENNA TUNERS	
Kenwood AT230	
MFJ 962B 1.5kW Tuner	£246.24
MFJ 949C 300W Versatuner	£160.41
MFJ 941D watt Basic	£107.28
MFJ 1601 Random Wire Tuner	£45.97
Kenwood AT250 Automatic Tuner	£373.95
TEN TEC '254" 200 Watt Antenna Tuner	£153.26
ET-1 300 Watt Antenna Tuner	£111.95
A FILL RANGE OF RECEIVERS	FOR AIR-R

SCANNING RECEIVER RANGE	
AR300 Base Station	£781.63
AR2002 Base Station	£497.58
AR950 Base Station	£254.38
AR900 Hand-Held	£203.33
AR800 Hand-Held	£168.98
RS37S Airband Hand Held	£64.77
ICOM R7000 Base Station	
R535 Airband Base Station	£240.11
WIN 108 Hand-Held Airband	£178.81
AR1000 Hand-Held	£254.41
SWR/POWER METERS	
SX200 1.8-200MHz	£66.42
SX400 140-525MHz	£80.72
W510 1.6-30MHz	
DIAWA CN410M 35-150MHz	£63.06
DIAWA CN460M 140-450MHz	£66.82
NS660P 1.8-150MHz + PEP	£117.50
KOYD-100 1.8-60MHz	
KOYO-200 1.8-200MHz	£61.31
KOYO-400 140-525MHz	£63.34
DUMMY LOADS	
MFT300 Watt D. load	
TenTec 300 Watt Dummy Load	£33.72
L20 20 Watt Dummy Load	£22.48
NEW GAP VERTICAL All band vertical	£210.00

GE OF RECEIVERS FOR AIR-BAND - MARINE - SHORT WAVE - AVAILABLE

G5RV full size £18.91 half size £16.35. Full range of Antenna - NEW HIGH POWER G5RV ANTENNA £28.61 G5RV 160-10M Antenna £28.50 Accessories plus full range or VHF - UHF - HF mobil AKD PRODUCTS NOW IN STOCK

full range of RSGB and ARRL pulications in stock. Part Exchanges welcome. Sencond hand lists daily. Send S.A.E. for details of any equipment. terms. Access/Barclaycard facilities. Open 6 days a week 24 Hour Mail Order Service ods normally despatched by return of post. POSTAGE-CARRIAGE EXTRA AT COST.

lenna
£81.72
£26.56
£7.10
£25.12

Phone 0942-676790.

STEPHENS JAMES LTD.

47 WARRINGTON ROAD. **LEIGH, LANCS. WN7 3EA** Write out your advertisement in BLOCK CAPITALS - up to a maximum of 30 words plus 12 words for your address - and send it together with your payment of £2.35, and corner flash or subscriber dispatch label to: **Donna Vincent**, *PW* **Bargain Basement**, **Enefco House**, **The Quay**, **Poole**, **Dorset BH15 1PP**.

Subscribers must include the dispatch label bearing their address and subscription number to qualify for their free advert.

Advertisements from traders, apparent traders or for equipment which it is illegal to possess, use or which cannot be licensed in the UK, will not be accepted.

No responsibility will be taken for errors.

FOR SALE Yaesu FT-290R multimode, NiCads, charger, case, 2A p.s.u., s.w.r. meter, four antennas, linear amplifier, boom mike, etc., £230. Howes factory built 144MHz to 3.5MHz transverter, £50. BBC Master, £250. GW0HQD. Tel: (0222) 843493.

FOR SALE Telequipment model A4 oscilloscope, £40 o.n.o. AR88 communications receiver, £50 o.n.o. Perry G7CQD, Westwinds, Bredenbury, Bromyard, Hereford HR7 4TF. Tel: (0885) 483233.

FOR SALE Jesan CB 950, CB 40 channel walkie talkie - 'rubber duck' antenna, c.w. case - power lead for cigarette lighter, Nevada magnetic mount antenna, As new, boxed, £50 o.n.o. Mr L. Dean, 56 Highfield Avenue, Meir, Stoke-on-Trent ST3 5LZ. Tel: (0782) 324206.

FOR SALE Alinco ALR-22/E 25/5W mobile 144MHz f.m. complete, £180. Icom micro 2e hand-held 144MHz f.m., £90. Both good condition, possible exchange h.f., RX. G8ZGY, The Cottage, Fieldside, Crowle, Near Scunthorpe. Tel: (0724) 710747.

FOR SALE Pye PF8 u.h.f./f.m. handhelds RB10, NiCads, £55 some unxtalled, £45 each. Starphone u.h.f./f.m. hand-helds, RB10, NiCads in leather case, £45. No case, unxtalled, £15. Graham G7DNU. Tel: (0702) 205058.

BARGAIN-BASEMENT

FOR SALE Thurlby 0-30V 1 Ap.s.u. digital readout, £45. Black Star 10Hz-100MHz frequency counter, £49. Both as new. Philips 120MHz frequency counter, £40. Lyon sine/square wave oscillator, £35. John G6BJQ, 53 Main Street, Walton, Street, Somerset BA16 9QQ.

FOR SALE Yaesu FT-902 DM, h.f., TX/RX, v.g.c., mic and manual, original box, £500 to include postage, Will Swap for Icom IC-551H. Andrew, Isle of Man. Tel: (0624) 626080

FOR SALE Icom 275E/SM8, £750. Yaesu FRG8800, £450. Robot 400/camera, £195. BBC B + ROM software, £400. Also mouse, colour monitor and drive. Must sell all soon. Offers please! Robin G8VVY. Tel: Gloucester (0452) 770392 or Stonehouse (0453) 828891 days or (0453) 886400 evenings.

FOR SALE 2 Eddystone 880 receivers, £185 each. Tektronix 585 oscilloscope with type 585 plug-in, £130. Solartron CD1400 oscilloscope, £55. Trio 9R-59DS receiver, £55. Radford STA25 pre-amp and tuner, £75. Tel (0734) 782236.

FOR SALE PRO 31 Portable scanner, v.h.f. 68-88MHz, 138-174MHz, u.h.f. 380-512MHz, £95. Mr I. Christie, 37 Abbey Road, Llandudno, Gwynedd. Tel: (0492) 877996.

FOR SALE KW201 valved amateur bands receiver. 1.8 to 28MHz in 11 200kHz bands. 2 x conversion, mechanical filter, handbook, £65. Leak Stereo 20, valved amplifier and 1 pre-amp, £15. Joe Walker, 3 Constable Road, Ipswich, Suffolk IP42 2UW. Tel: (0473) 221032.

FOR SALE Tektronix 5000 series oscilloscope and dual trace plug-in units. Excellent condition, £375. Paul. Tel: (0522) 525886 evenings.

WANTED Collinear, 12-element preferred, plus pre-amp for 934MHz CB. Cash waiting. Warren, 439 Radipole Lane, Weymouth DT4 0QF. Tel: (0305) 774277.

FOR SALE 80m transverter in cabinet with meter, £75. 10m transverter,£70. Both require 144MHz input multi-mode operation 10W output, h.f. wavemeter,£25. Tel: 021-351 6285 evenings.

FOR SALE Yaesu 9600 all-mode receiver with h.f. fitted, £425 o.n.o. Amstrad PC 2086, 32Mb hard drive 14" high resolution v.g.a. monitor and external 5¹/₄" drive and software, £850 o.n.o. Alan. Tel: (0732) 366704.

FOR SALE Hitachi 12in DX TV u.h.f./v.h.f./Band I. Mains or battery with leads and workshop manual, £50. Mr A. Price GW8YJN, 2 Grassholm Place, Broad Haven, Haverfordwest SA62 3HX. Tel: (0437) 781265 after 6pm.

FOR SALE Collins S line, pristine specimen comprising 75S3B, 3253, 516F2 brand new p.a. valves, spares, all manuals. Insured courier service delivery. Nearest offer to £800. Harvey Jackson, Lessos, Askew Gate, Kirkbyin-Furness, Cumbria LA17 7TE.

FOR SALE TS440 with VS-1 and YK-88S plus Drae 24 p.s.u. and MC80 desk mic boxed mint including operation and service manuals for TS440,£992 o.v.n.o. L. Ayre G3DPR, 15 Sea Road, Barton-on-Sea BH25 7NA. Tel: (0425) 615676.

WANTED reliable h.f. TX/RX, possibly TS130S. Will exchange or sell either Yaesu FT-290 II or Amstrad PC1512DD, each valued around £325. Both in v.g.c. may swap both for the right TX/RX. Keith ex-G8YBF, QTHR. Tel: 061-4775303 not QTHR.

FOR SALE AVO CT36 valved voltmeter complete manual, £50.

Tektronix scope 585A type Hadapter, complete circuit and users manual, slight fault, £30. Can deliver reasonable distance. Mr Read G4KCB, 2 Princess Avenue, Great Sankey, Warrington WA5 3JF. Tel: (0925) 727749.

FOR SALE Yaesu FRG-7700 receiver with FRT-7700 a.t.u. and FRV-7700 v.h.f. converter, £300 the lot. First to see will buy, very good condition. Mr Kenneth Ingram, 265 Town Street, Middleton, Leeds LS10 3SE. Tel: (0532) 708213.

FOR SALE Trio R-600 h.f. receiver, £190. Tatung TMR7602 h.f. receiver, £70. Both immaculate with manuals, etc. Reason for sale, want Icom R72 or Yaesu 8800. Tel: Simon (0295) 261455 evenings.

FOR SALE Jaybeam 137MHz weather satellite cross dipole antenna -as new, £28. Kantronics KPC 4 dual port TNC latest firmware, £200. Andrews LDF4-50 connectors (M/F) new, £16 each. Paul Chamberlain G4XHF, 9 Goffs Close, Crawley, West Sussex. Tel: (0293) 515201.

FOR SALE Kenwood TH-25E 144MHz hand-held, including soft case, charger, NiCad pack, spare battery box, manual, original packing, immaculate condition, £165. J. Porter G4OHJ, Bidford on Avon, Warwickshire. Tel: (0789) 773286.

FOR SALE Your club equipment. Don't forget that you can sell that surplus club gear through 'Bargain Basement' and buy something new with the money!

WANTED A Mark III Whotsit. Do you need a difficult-to-find spare part for the club station? Why don't you use 'Bargain Basement'. Someone, somewhere, can help you!

Readers' Ads August 1991 Coupon

PCB SERVICE

Printed circuit boards for *Practical Wireless* constructional projects are available from the PW PCB SERVICE. The boards are made in 1.5mm glass-fibre, and are fully tinned and drilled. All prices include postage, packing and VAT for UK orders.

Orders and remittances should be sent to: PW Publishing Limited, FREEPOST, Enefco House, The Quay, Poole, Dorset BH15 1PP, marking your envelope PCB SERVICE. Cheques should be crossed and made payable to PW Publishing Ltd.

When ordering, please state the Article Title and Issue Date as well as the Board Number. Please print your name and address clearly in block letters, and do not send any other correspondence with your order. You may telephone your order using Access or Visa. A telephone answering machine will accept your order outside office hours.

Please allow 28 days for delivery.

Board	Title of Article	Issue	Price £
WR292	CHATTERBOX v.f.o	AUG 91	4.80
WR293	CHATTERBOX (TX)	AUG 91	5.70
WR289	MEON 4 (CONTROL)	JULY 91	POA
WR288	MORSE MASTER	JUNE 91	4.89
WR286	MEON 4 (LIN AMP)	JUNE 91	5.54
WR294	CHATTERBOX (RX)	SEPT 91	5.90

Always check a recent issue of PW for the current details of price and availability, or call the office. Please enquire for p.c.b.s not mentioned here as this is only a list of recent additions to the service.

So much for Global Warming - I have the heating on in June....brrrr! Please note also the changed deadline dates below.

Conditions

Conditions have been somewhat "like the curate's egg", difficult at times, brilliant at others.

The 1.8MHz Band

I have the May issue of the G3XTT/G3RBP Top Band Newsletter to hand, and the first thing I see is that VE3KQS is also now in the field. All I can say is I doubt there is enough support for two such specialist publications. I hope they can, between them, ensure continuity of regular 1.8MHz news to keep activity rolling on this band.

The general consensus of opinion, seems to be that the season since January on this band has been below par - although the Newsletter Editor himself remarks that he has a feeling this is more down to activity than conditions.

Ted G2HKU (Isle of Sheppey) found the band too noisy, although he didjust - manage to keep his sked with ON7BW going despite the daylight path.

Angie GOHGA (Stevenage) has been having a listen on the band, although as yet she doesn't have a suitable antenna for the band. However, at 0305Z on May 21, she heard K2SG having a QSO with someone this side; he was giving and getting 579, and was noted as 559 to GOHGA.

As far as I'm concerned, 1.8MHz operation is by courtesy of a switch-mode p.s.u., sold for professional use, which generates an S9+10 signal every 15kHz or so up the band. If one happens to be between raspberries, as it were, all is o.k. - but the snag is that the raspberries slide up and downthe band like the soap in the bath!

The 3.5MHz Band

The 3.5MHz band is the home of the mythical race of sideband pundits, who can lay the law down on any subject under the sun so long as actual knowledge is not regarded as relevant!

Eric G3LPS (Blackburn) spent a little keying time on the band, and raised N4ZC, W1MK, N2NT, P34A, K1ZM and K5MA in the wee small hours of the WPX contest, plus R6L at around 2330Z.

On this band, G0HGA has about 28m of wire, and a key with which she managed G3ATH, G3ZWH, G4BJM, G40EC, G4ZMH, G0NTT, GM0EFH, M0RSE, 0H6MQE, IK3HXB, YU3XY, YT2EZ, DL/YL2NL and OK1RR.

Turning to Pat ON7PQ (Kortrijk) we find that he keyed with 1A0KM, UI9ACQ, RA9AK and C30EUA. At the end of this list, I found the terse comment "Summer Time!"

HF Bands

Reports to Paul Essery GW3KFE

287 Heol-y-Coleg, Vaynor, Newtown, Powys SY16 1RA

On this band GOKRT (Welling) uses 2W c.w. out from a Lake rig, and receives with a Howes. They are coupled to 25m of wire and a counterpoise. The aim is mainly to make QRP-QRP contacts, which this month were completed with GOCDG, GOFGW, GOFYP, GOJBQ, GOLDJ, GOMOU, GONEZ, GONXA, GOOGN, G3GC, G3SES, G3TWG, G4AL, G4EHT, G4JRE, G4YEP, GB2LOW and GU4YBW. A few QRO stations were worked, notably DK8PD, DL6LX, F6EQC, ON7MO and nine Gs.

The 7MHz Band

Another band requiring a good attenuator in the receive system!

GM3JDR (Aukengill) is a mainly c.w. operator, and on 7MHz he found 1A0KM. VK3YD. 5I3SM and H44XF.

Next we turn to G3LPS (Blackburn) who notes the band has been fairly lively at times in late evening/early morning sessions, and as usual at this time of year mainly in a N-S direction. Eric notes 4J1FS on Malyj-Vysotskij Islands doling out contacts in the WPX contest. Eric was number 068, but towards the end 4J1FS was dishing out serial numbers in the 3500 mark! Among the QSOs noted on the key, we can see YL200SM, PY7ZZ/7, Z21HS, PY7XC, LU5EHV, MORSE, GB200SIG, SZ4SM (from SM-land), RZ10A/A (IOTA EU66), UJ8JI, CE4IDY, LU1ICX, 4K2OIL (Franz Josef Land), UL7CA, PY4PJ, LU6EF, 4K1A (Antarctica), UI8IZ who had 8W to a vertical, CP6UH 6W1QB (QSL via DK3NP), CX3AW, UI8BDU, PJ1A RI8BD, VP2E? who only sent his call once, lost under QRM, KB5KO/AE, CO2VG, various rare Russians in the CQ-M contest, ZO8Z. LW1EXU, IB0/I01A (Santo Stefano Is), VP2MOH (QSL via KJ4VH), RZ4W/ UB4JKA (Oblast 095), OY/N6HR, and a selection from the WPX contest by way of HI8A, UQQA, UF6QR, UI9ACP. 4J1FS for a New One, P34A, FQ2M, VP5W, Z08Z, UA9SA, ZP50Y, ISO/ OL6RAI, YM2KC (Turkey?), ZB2X, VOIMP, UW9TM, R6L, SV8AA, 4M2BYT, RW9WA, UD60KW, YM7A (Turkey again?), 4K1AFM (Antarctica), LU60BJ/H and PY4MS.

Ted G2HKU tried the band just once for a c.w. contact with 4U6ITU. Angie G0HGA tried putting her c.w. into a best bent wire, which produced W2VT, W1HMD, W4XJ, K1JKS, PY7XC, PJ1A, 1A0KM, C30EUA (QSL via HB9MM), J49CW, GB200SIG, MORSE, GB2JUNO, GB0RN on HMS Fearless, G4F0C, GB200SM, OY/OK9FE, 7S30WG, S13SM both SM in disguise, and SV0MW/8 at 0910Z.

Turning to ON7PQ, Pat keyed with 1A0KM, FS/JH4ADK, FS/JG1TCB,

4U6ITU, HI8AX/QRP, C30EUA, LU4KV, SV0MW/SV8, J49CW, Z21HQ, ZD8Z, FH5EJ, FY5EW, 9V10K and PZ1DV.

The 10, 18 and 24MHz Bands

This time it's GM3JDR first. On 10MHz c.w. VK3CKL, VK5FE, JJ1VKL/4S7, on 18MHz c.w. VP2EXX, D68KN, 9Y4KB, H44VU, VA3NXB, AH6JF, 4L0DXC, FW0BX, T77C, ZL2ALJ, VU2TS, UA0ZC, 4K1A, VK7AAQ, ZS6QU and VA6UX. On 24MHz c.w. VK6ASO, VK2ALG, ZL4HB, ZL1AIZ, ZL2UW, VP2EXK, UW0LT, KH2D, 3C1EA, SV9AOH, SV5AEL, 4K1A, OY1CT, PA0GAM/ST2, 3A/DK6AS, 9M2FS, 9Y4KB, UL7RD, YB5QZ, 3B8CF, FY5FA, VU2NBT, CE3BGP and A41JV. A switch to 24MHz s.s.b. yielded A92BE, VU2DPD, ZS1ACY, EL2CX, SV1UM/8, SV5AZR, EL2SM and 5NHBK.

Don G3NOF (Yeovil) is all-s.s.b. and skipped 10 and 18MHz this time. However on 24MHz, Don managed FH8CB, FR5DX, KEODR (Colorado), PYOSK, PYOSK, RW9FW, UJ8KA, TL8CK, TL8MB, V29A, VP2EHF, VP2EXX, VP8CFV and 9K2SH.

On to G2HKU who stuck to the key throughout the month, to find on 10MHz HI8A, 6W6JX, G4MVA/5B4, EA9KD, T77C, FS/JA6ILT and WA5BGD.

Pat ON7PQ brings up the rear with, on 10MHz, FS/JA1IFP, 9Y4KB, ISO/DL6RAI,C30EUA,SV5/DJ2GM/P,HI8A,PA0GAM/ST2. On 18MHz we find TA2/F6AUS, FS/JA1IFP, EA/DF3FJ/P,G4MVA/5B4,F00VU,H44XF,KF6B/KH2,ZD8LII,KH3AE,H44SX,ZZ1AA,9Y4KB,ET2A,PJ2/PA0VDV,ISO/DL6RAIFO5DVAG9A/WH0 and 3C1EA. That leaves 24MHzforFS/JL1RUC,8N6ARL,YB50Z,H44SX,4X4MU,FH5EJ/P,AG9A/WH0,ISO/DL6RAI,ET2A,3B8FE,PJ7/VP2EXX,VP2MOH,BV2FA,9M2FS,C06OD,9Y4KB,PAGAM/ST2 and FG5FF.

Comments

Noting that he still needs Heard Is, St. Peter/St. Paul, ZA and CEOZ, GM3JDR notes that both Heard Island and the LA1EE/P were audible for days upon end but operating with so wide a split -50kHz - that he couldn't possibly 'get at them' with his FT101ZO. I suppose the answer is probably to have a separate receiver. I used to have a switch in the coaxial line between transceiver and linear with which to divert the antenna to a receiver. In fact, this seems probably a better solution than the modern arrangement.

There seems to be a problem over the YAORR and 3W3RR QSLs at the time of writing. They were supposed to have been out a month ago, but to date I haven't heard of anyone receiving a card. Furthermore I hear W4FRU has

been returning cards with a note saying he has not received any logs. Letters to Romeo Stepanenko and Ed Kritzky NT2X remain unanswered. What goes on?

People

ZD8DX had a severe fall while in Ascension, but is now back in the USA and under intensive care. Please send all getwell cards to Dave Porter K2PBB, Holmes Regional Hospital, 1350 S Hickory St, Melbourne, Florida 32901, USA.

Things

We heard this morning that the DXAC have agreed unanimously to add Penguin Is to the OXCC list. That makes the current list of possibles up to 323. QSLs may be submitted, but NOT before September 1. I've also heard that the SV2ASP/A and DJ6SI/SY operations from Mt Athos have been accepted and cards may be submitted forthwith.

Silent Key

I'm sorry to report that 'Brad' Bradbury BRS 1066, has died at the age of 79. A long-time s.w.l. as his BRS number indicates, and sub-manager of the RSGB QSL Bureau. As a result, G4IEY has taken over the latter chore, for the G3A, G3B, G3C, and G3O series callsigns.

The 14MHz Band

Mary GONZA (Kirkby-in-Ashfield), seems to have stuck to s.s.b. this time, by way of PT7SY, X33JP (Madeira Is), YL30WW, UR0UCH, 9K2IC, C30EUA, UH3W/UA4FEG, U050Y, V29A, N6TIB, MYV5KBA, 4U1UN, II00NU (a UNICEF call), IK3PQH/P/IL3 in San Giorgio in Alga Lagoon, Venice, and KA2HTV.

Angie GOHGA, got out to some fifty Ws, plus ZL3GQ, VK4XA, VK6RU, VP2VA, VP2EOH, VK40IO, Z08VJ, EA6ZY, YV1NX, PJ1A, PY7PO, PY4UM, HK3RQ, C30EUE (QSL via HB9MM), KP4L, MORSE, JW0GB, VE2ZAN and OY3QN.

In Belgium, ON7PQ has FO0VU, 1A0KM, 5R8AL, 4K4/UA0KW, 4K4/ UA0KBZ, FS/JH4A0K, 9J2SZ, 9V1YR, A43DX/A, V47EA, 9Y4KB, H44VG, H44SX, H44XF and AG9A/AH2.

Now to GM3JOR, who keyed with LU3XPM, 3C1EA, ZL1HY, ZL1BZT, ZL2AWK, XE2EFC, FY5FP, PJ1A, XE2FFY, UA00FC, UA0BFU, BV20M, FU5O, 4K4/UA0KW, 4K2FJL, RC2CQ/UA0I,9J2SZ,JW5E,F00VU and H44VG.

The s.s.b. from G3NOF was used on HB0/DA1WA, HK0EFU, UJ9SWE, V29A, Y11BGD, 3Z0J and 4J1FS.

'Just to show he doesn't spend all his time on 7MHz' G3LPS keyed with SV9BAI, UW90/UW9A0, UA9YC/UA0Y, EK9SYC (QSL via UA9TX), 4K20IL (QSL via UA9MA), UD850AI (Box 73 Baku

370092), VK5GZ, HK3LT, VK2PP, RJ4X, VK5AL, ZL1VV, G3RUG/EA6, VK2RAS/1, VK1KT (both the same operator in RSARS activity month), VK6AJ, VK6WT, IQ9ITU, PJ1A, ZD8LII, LU4KV, CE4DCZ, YN/SM00IG, JU1SU(QSL via UA4WA), 4J1FS and HS1AAM.

Onthisband, G2HKU found his way overto VK4XA, VK2ALG, ZC4RF, VK5AL, SI1MI, JL1ZCG, LU4FC, VK7CW, VK2PP, J49CW, WB2YQH, VK6CGB, DG9M, VK7EQ, VP8GAV, 4K1ADQ, RW8/UA4FDS, 4K4/UA0KBZ (Wrangel Is), and SI3IM. Down at the QRP, 4W level, Ted was able to make another QSD with 4K4/UA0KBZ.

The 21MHz Band

Angie GOHGA leads off here, and she starts with some 21W signals, VK3MJ at midnight UTC, JA3PEX, H44VG, H44XF, H44SX, UI8A/G3SWH, TA5/N5NLL, PJ2/PA0VDN, VE1ABB, VE3HX, RT7U, and the usual crop of Europeans, Russians and Gotaways, all c.w.

Now to Mary GONZA who found VQ9CQ, UJ8XCZ, LU4DWE, C30EUA, UH5W/UA4FEG, UO5Y, V29A, AJ1L/KP4, JA1RJK, N1CNC and W2QCV, all on s.s.b.

It was c.w. all the way for Pat ON7PO. For this band he notes 9K2/HB9CVM, 1A0KM, FS/JA1IFP, SI3SM, A43DX/A, FK/JA1WPX, H44SX, H44VG, FO0VU, PYOSR, H44XF, AG9A/AH2, 7Z1AB, ET2A, ZD8Z, AG9A/WH00 ZD8SE. 3C1EA and FR5A/T.

From over the border, GM3JDR offers c.w. with 4K1ADQ, 4K2OIL, 4K2/UA3DJG, CM2VS, 7Z1AB, VP5P, BZ10K, H44VG, H44XF, H44VU, MORSE, A41JV, VU2BK, VP2EXX, HL1EIZ, UD850DWZ, 7X2CR, 9N1MM, UA9YC/UA0Y, EXOFFW, YB2FEA, VU2TTC, RJ0J,

UAOCAC, VK6BFW, 3A200SM, 7M1GAG, ZV8WAS, BV2DA, DX1HB, PZ1DY, CD2VG, SY/DJ6SI and 6W6JX.

Yeovil-based G3NDF is a s.s.b. buff.
Don raised A22A, BY5RA, C9RTC, C58T, CU2YA, D44BS, F00KAW, HK0TCN, IF9/DJ80P, II00NU, JAs, JX3EX, NS6D, RA0AL, TU2XP, TJ1FN, UH5W/UA4FEG, UW0ME/A, UW0LAP, V29A, VE7BAS, VU2TTC, W5IJU (10TA NA 56), W6YMR/UB5W, W7YD, WB7CHS, YBYCS, ZD8Z, ZS1KS, 4U6ITU, 5B4ZI and 9M6HS.

The 28MHz Band

On 28MHz, G2HKU notes PY2KXI, WA4SNI, JY9SR, ZD8VJ and H44XF.

For G3NOF the pickings included A22AK, A41KV, AP2JZB, FG5FC, FT4WC, FH4EH, PY0SR, V2/VE3QDC, VP2EOH, VP5JM, VQ9JC, VU2MPS, XW8KPL, XQ0X, YC4GDS, ZC4KS, ZD8DX, ZZ8SW, 3X1AU, 3X1SG, 6C1RJ

(=YK) and 9X5NH.

Just a couple of c.w. contacts for GM3JDR. Don worked H44VU and RD850DM.

Pat DN7PQ is another c.w. operator, he keyed with TR8GL, Y88POL (Antarctica), Z21HQ, V47EA, H44XF, H44VG, ZD8Z, TL8FD, ZD8VJ, 7Q7JA and FH5EJ.

For her effort, GONZA offers TFOCHA in Djakarta, CE3FSB and UD850SF all s.s.b.

Finally G0HGA who had a long c.w. QSO with JA1NUT, AA8AO, PZ1DY, EA8UH, UA9CR, 4X6VU, H44SX, ZD8LII, ZD8VJ, and a sporadic-E contact with FD1PGP, mostly at 599.

Deadline Change!

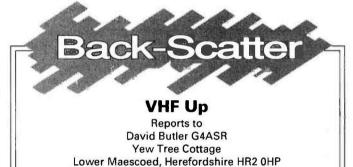
The deadlines for the October, November and December issues are August 1, 29th and October 3 to arrive, addressed as above. Sorry!

At the time of writing this column, June 9, there had not been any 144MHz Sp-Eopenings in the UK. This was possibly due to the very high geomagnetic activity prevailing during the early part of June, which tends to disrupt the formation of the requisite ionised layer. Apart from one or two good days on the 50MHz band, there has been very little so far to jump up and down about. However, by the time you read this there should have already been a number of 144MHz Sp-Eopenings, with the likelihood of this continuing until the first week of August.

Openings on 50MHz via Sp-E were recorded on virtually every day during May, allowing contacts to be made with operators in CN, CT, DL, EA, F, I, ISO, IT9, LA, LX, OE, DN, OH, OY, OZ, PA, SM, SV, YO, ZB, 5B4 and 9H. Star turn of the month was the joint Finnish/Russian expedition to Malyj Vysotskij Island. Using the callsign 4J1FS, this DXCC country was worked from the UK on four consecutive days between May 24-27.

Many stations have probably worked Wolfgang IN3TWX, during Sp-E openings on both 50 and 144MHz. The picture, Fig. 1, shows his 28/50MHz antenna system and although the boom of the 50MHz Yagi is only 2.7m long, many UK contacts have been made with it despite a very poor take-off to the north-west. In fact, sometimes he finds that signals are stronger via backscatter than on the direct path.

The first 70MHz QSO this year, between the UK and Gibraltar, occurred on June 2 at 1230UTC when Martin Vincent G3UKV (ID82) worked ZBOW(IM76) on 70.200MHz. Paul ZBOW then went on to work a number of stations on s.s.b., and later in the opening changed to f.m. to work the crystal controlled p.m.r. brigade.



Among the surprised operators to work ZBOW was **Ken Eastty G3LVP**. He normally uses his modified p.m.r. box and indoor vertical antenna, to chat to the locals in Cheltenham and was very surprised when Paul opened up the squelch!

To find out the chances of an opening, you can telephone the RSGB Sp-E hotline on (0426) 952211. Jim Bacon G3YLA, the IARU Region 1 Sp-E

co-ordinator, records a daily message giving details of possible Sp-E reflection points within Europe, and although it is not a forecast, it can give some useful pointers as to when conditions look favourable. Jim would welcome logs of Sp-E openings, especially from the 144MHz band. These can be sentto me for forwarding to the RSGB Propagation Studies Committee.




Fig. 1: Wolfgang IN3TWX's 28 and 50MHz antenna system.

Aurora!

A number of small scale auroras occurred during May. In central England they were reported on May 13, 14, 26 and 31. I have no doubt that there were many more than this and, if you live in Scotland, you probably experienced them nearly every day!

I first heard the opening on May 14 at 1610UTC, working GM0JKF (1087) on 50MHz, GM6VXB (1097) at 1632UTC on 70.200MHz s.s.b. and five other GMs on 144MHz. The opening faded out at my QTH around 1710UTC. During the event on May-31, I stayed exclusively on 144MHz, working at 1607UTC, SM5DCX (JD89) followed by a handful of contacts with stations in 1063, 1075, 1076, 1086, 1093, 1095 and J001. My final contact was made at 1744UTC after which I could hear no more auroral signals.

Vince Shirley GOORC, (1093) last reported to this column as G7ENF and has obviously since passed his Morse test. Congratulations! Vince mentions that he doesn't particularly want to operate on h.f. but wanted to be able to use c.w. on the v.h.f. bands. An excellent decision if I may say so! He is very pleased with the results so far. especially as he participated in the aurora on May 31, working GI4DPH on 50MHz for a new country and GM4DJS on 144MHz for a new square. Vince reports that the aurora faded out with him at 1745UTC, exactly the same time as observed by myself.

A number of minor auroral events were recorded during the firstweek of June, all leading up to a large scale opening on June 5. All the warnings signs were there, massive bursts of sun noise, short wave fade-outs, magnetometers reacting violently, bulletins on the packet network, WWV

reports, announcements on the DX Clusters, alerts on DKOWCY, messages on the telephone warning chain, you simply couldn't fail to know that something big was going to happen. The clincher for me was hearing the 144MHz band fully auroral at 0630UTC on June 5. For the next hour I made c.w. contacts with LA1T/P (J037), OZ, SM and GM. This is very rare and as I had not heard anything the previous night, I guessed it was the precursor to a good opening rather than the aftermath of a previous event.

At the time of writing this, I have received no 50MHz reports and only one report, from Jerry Russell G4SEU (1092), concerning the 70MHz band. Between 1652-1830UTC he worked, on s.s.b. G1RKF (1080), G18AYZ (1064), GM4CXP (1085), GM4DIJ (1085) and GW4HBK (1081).

As soon as Vince GOORC turned on his 144MHz receiver and checked the beacons, he knew that he was in for a good event, especially as the 5W e.r.p. beacon DLOUB (JO62) was quite audible. Using an Icom IC251E, 180W amplifier and a 16-element Yagi, he worked 10 countries between 1526-1820UTC, the pick of the bunch being HB9DK (JN37), HG3GR (JN86), I1KTC (JN45), OK3TNZ (JN97), SP5EFO (KO02) and YU2EZA (JN86). Vince reports that beam headings of 40° were required for HB9 and F, whereas he had to beam at 60° for HG, I and YU. He also found the concept of being called by five SPs at once quite 'mind blowing' but very frustrating as he couldn't work all of

Packet Warning

lan McCabe G0FYD, (1083) was forewarned of the event by packet radio bulletins and the Jim Bacon Sp-E hot-line. During the morning, the recorded message gave details of the three hourly K index, reporting an 0600UTC K index of seven and an 0900UTC Kindex of eight. Normally, a K index of five or over, in the afternoon, should set the alarm bells ringing, let alone in the early morning! With a Trio TS780, 100W and a 15-element Cushcraft Yagi, he worked 10 countries between 1345-1845UTC, the notables being HG0H0 (KN07) at 1836km, I1KTC, OE3JPC (JN88) for a new country, OK1FFD (JO60), OK1HA (JN79), OL7VYT (JN99), YU2CCY (JN85), YU3ES (JN65), YU3ZV (JN76) and YU3ZW (JN86). Gotaways included HA2RD, HA4XT, RB5PA and UB5WBG

John Regnault G4SWX, (J002) resisted the temptation of swinging the beams around to the east to work the stations in southern Europe, and concentrated on a northerly beam heading to work the elusive Finnish and Russian operators. He was rewarded with a number of quality contacts including UA1AFA (K059) at 2070km, UV1AS also in K059, UC2CBZ (K034), ESSRE (K038), OH2AV,

OH2BAP, OH2TI and OH5LK.

I commenced operation at 1330UTC, the 50MHz beacon GB3RMK being 55A at this time. Moving up to 144MHz, I worked a handful of GM stations but found very little else at this time. At 1440UTC, the SK6SIX beacon on 50.080MHz suddenly became audible at 55A, and within minutes the 144MHz band opened up into central Europe. For the next five hours, from 1445-1945UTC, it was bedlam, but fortunately I was able to hold my c.w. frequency for the entire session. In total, I made 150 QSOs in 73 locator squares and 18 countries, DL, F, G, GI, GM, HB9, HG, I, LA, OE, OK, OZ, PA, SM, SP, UB, Y and YU. The chart, Fig. 2, shows the extent of the opening from my QTH in 1081. I won't bother detailing all the DX but some of the highlights were 14 YUs, the best being YU1LA (KN04) at 1900km, 10 HG's, 14 OK's, 4 SP's, 2 OE, 7 Is and UB5WBG (KN19) at 1875km. The strength of some of the YU, HG and I stations were unbelievable. Beam headings during this event, found Poland at 40°, Czechoslovakia at 50°, Hungary at 60°, Yugoslavia at 70° and Italy at 80°. In the last 25 minutes of the opening, from 1920-1945UTC, I was working stations in southern France on a beam heading of 90°

Another operator to catch the early morning opening was Andy Cook G4PIQ, (J001) who found GM3P0I (1088) on 144MHz at 0715UTC. During the previous evening, at 2030UTC, he worked OZ9EDR/Pinthe Scandinavian Activity Contest. Suitably forewarned, Andy was able to prepare for the afternoon session. From 1500-2030UTC he made 190 QSOs including 16 YUs and 15 HGs. Other DX included ES5RE (KO38) on a beam heading of 25° and UB5WBG at 70°. At 1917UTC, Andy was called by YO2IS (KN05) but the QSO was incomplete. By 1930UTC. activity had started to die down, with only a few stations being worked on a restricted beam heading of 75-80°, moving slowly back to around 50-60° by 2015UTC. Andy stayed up for the later phase, around 2240UTC, but didn't hear very much. It started off with GM, LA, OZ and SM, then moved south to encompass PA and DL, fading out around 0015UTC.

Exciting Reports

Reports from continental Europe were equally exciting. Johan PE1NMP, (J032) running only 10W into a 10-element Yagi first heard signals at 1400UTC, working GW4VEQ, SM5MIX and SM7BYB. By 1530UTC, the opening had spread to southern Europe with stations in HB9, HG, I, UA, UB and YU being heard but Johan found it very difficult to break the pile ups with his low power. However he did manage to work HB9QQ, HB9RDE, HB9SNR, HE7STY, IK1HWG and FC10PA.

Marcel FD1DQK, (JN18) first noticed the aurora at 1550UTC, on arriving home from work. He worked DD1BR, EI5FK (I051), G0GTM (I094)

and G8GXP (1093) and heard many other stations including E14DQ, OK2SBL, OL7VYT, RB5PA and SP5EFO. The event faded out with him around

1945UTC.

Fig. 2.

Further to the south, **Didier FC1MXE** (JN05) was also fortunate to catch the event. From his QTH, auroras are quite rare, so he was very pleased to work a number of stations between 1629-1845UTC. Running an ICZ71, 80W and a 17-element Yagi he made s.s.b. QSOs with GW4VVX, GW4ZQV, GW6TEO, GW8ELR, GOCRT, GONNF, GOPCF, G1AAR, G1AWF, G1EMJ, G1GYI, G1SSL, G1TWS, G2CZS, G4FCD, G6CJW, G6HKM, ON1KNP, ON1KVL, OT4KHG, ON4VT and ON5NY.

Joachim Kraft DL8HCZ, was another station to notice the early morning opening, hearing the 144MHz beacons SK4MPI and GB3LER 59A at 0700UTC. Hereports that from northern Germany it was possible for many operators to work about 100 stations and 40 squares on 50MHz, and about 150-200 stations and 100 squares on 144MHz.

Raimund DG9MAQ, (JN58) running with an IC251, 75W and a 9-element crossed Yagi contacted a number of stations, between 1545-1800UTC, in DL, F, G, ON and PA. He heard, on s.s.b. G6IJM, G8FEO, G8XVJ, GW4ZQV and worked G8LHT. Between 1820-1940UTC, he could only hear c.w. stations.

Robert HB9BZA, (JN36) located in Geneva made most of his contacts between 1600-1700UTC, although he continued to hear signals through to 1940UTC. He made nine contacts with the UK, the stations being located in 1072, 1082, 1083, J001 and J002. Robert reports that he does not detect many auroras, normally only one every two years or so.

Tropo

Conditions via the tropo propagation mode were quite good during May. Many contacts were made from the UK into central Europe on both the 144 and 430MHz bands.



Fig. 3.



On May 5, Vince GOORC worked DFORW/P (JO31) on 144MHz and PE0MAR/P(J022) on 430MHz but found very little else. He had a good s.s.b. contact with GM0NTW (1085) on May 14, but the best period for long distance working appeared to be during the evening of May 31 when s.s.b. QSOs were made with DLOWAE (J042), DL2NY (J032), DL3YB (J032) and Y23SB (J053). The European field day, on June 1, gave many contacts with portable stations in France and Belgium, a contact with FF1PBI/P (IN87) providing a new square. Later on in the day, LX/ F4YAT was heard at good strength but language difficulties meant that the contact could not be completed. Vince reports that he is going to brush up on his French!

Gary Nicholas GW7EVG, (1083) found that conditions during the RSGB 144MHz contest, on May 18-19, were quite good. With 3W into an 8-element Yagi he worked EI3GE/P, GI4KSO/P, GM00GC/P, GM80RG and GM4ZUK/P. Garymentionsthat his father, GW30IN, has just bought him a 25W amplifier and GaAs f.e.t. low noise amplifier, so he is hopeful of some better results and maybe some DX in the log soon.

At my QTH there were a number of days during May, when the tropo conditions were enhanced into central Europe. The best of these was during the period May 31 to June 1. During the evening of May 31, I worked OZ1KYM, OZ2ST, Y23SB and a number of German stations, the best being DC7MH (J062) in Berlin. The next morning was even better and between 0730-0900UTC I worked OK1KYY/P (JN69), OL7BVJ/P (J060) and many German stations as far as JN59, J050 and J051.

Meteor Scatter

The SM7 Six Metre Group have organised a six hour meteor scatter contest which is to run between 2200UTC on August 11 to 0400UTC on August 12. The frequency band to be used must be between 50.150-50.300MHz and contacts can only be made on c.w. or s.s.b. The contest exchange will consist of callsigns and the standard IARU Region 1 m.s. report. No locators need to be given. Only contacts made via m.s. over a distance of greater than 500km will count. The score is calculated by multiplying the number of QSOs by the number of prefixes worked. Members of the SM7 Six Metre Group count as extra multipliers. The SMs will be found on the following frequencies: SM7AED 50.170, SM7CMV 50.180, SM7FJE 50.190, SM7JUQ 50.210, SM7FMX 50.220, SM7LXV 50.230 and SM7SCJ on 50.240MHz. There will also be activity on 50.152, 50.157 and 50.162MHz. Log entries, postmarked no later than August 31, should be sent to Bo Nilsson SM7FJE, V Grevie 22, 235 94 Vellinge, Sweden. The log must contain your callsign, name and




Fig. 4: The e.m.e. antenna at JL1ZCG.

address, locator, date, time, station worked, reports, points, total score and a declaration of fair play. The results will be published in the countries participating, with the three top entries in each country receiving an award.

The following data, concerning meteorshowers occurring during July-August, will help you determine in which direction to beam at specific times and when the shower is below the horizon.

The Delta Aquarids occur between July 12 to August 18, with the best activity being on Sunday July 28. Unfortunately it is below the horizon from 0600 to 2300UTC, but does produce very good results on the eastwest path between 0100 to 0400UTC.

The bigest event of the year, but not necessarily the best, is the Perseids shower encountered between July 20 to August 23. Most activity will occur during the period August 8-13, the theoretical peak being on Monday 12th. The shower is circumpolar, which means that it does not set and is therefore usable, in particular directions, throughout the 24 hours. Between 1000 to 1400 UTC beam northeast or south-west, 1400 to 2200UTC beam east or west, 2200 to 0200UTC heam south-east or north-west. There is no well defined peak for the northsouth path, it generally being good at all times except between 0500-0900UTC and 1700-2100UTC.

Moonbounce

The recent changes in licence conditions, bringing c.w. powers into line with p.e.p. levels, has enabled a number stations to experiment with e.m.e. communications without the necessity of applying for a special research permit. Mark Holloway G4YRY, (1090) has recently completed a number of c.w. contacts using only 200W into a pair of 14-element Parabeams. Admittedly, all QSOs have been with stations with large antenna systems, but nevertheless the results are very encouraging and show what can be worked with a good tropo

system. As Mark has no elevation facility, all contacts have been made either at moonrise or moonset, with recent QSOs including I2FAK, N1BUG, K2GAL, W5UN and KB8RQ. The contact with W5UN was completed in one minute and was also Mark's third random QSO with that station. The strength of some of the 'mega' e.m.e. stations can be quite enormous, and at times it can be easier to work W stations than working G's around the UK!

Ian McCabe GOFYD reports that thanks to the tracking information given in a recent issue of *PW*, he was able to copy, on May 18, 144MHz signals from SM5FRH and W5UN.

M. Yokoyama JO1BMV, has written from Tokyo, giving details of his 430MHz activities. He recently participated in the REF e.m.e. contest from JL1ZCG, his local club station, making over 30 QSOs during the event. He also mentions that many DXers in Japan are now using a new antenna. the Create 2x727, shown in Fig. 3. The antenna assembly consists of two 27element long Yagis and associated power splitter. The 430MHz e.m.e. system at JL 17CG consists of four such antenna assemblies combined to create(!) the 216-element array shown in Fig. 4.

DXpedition Update

Further information regarding the scientific expedition to Greenland has been obtained from REF, the French amateur radio society. A member of the scientific team, Laurent Beugnet F6GOX will operate as OX/F6GOX, during July and August, on the 50, 144 and 430MHz bands from HQ83. Preferred frequencies will be 50.210MHz for c.w. and 51.150MHz for s.s.b. operation. That's what the press release said anyway! A beacon OX3BCN will be in operation on 50.025MHz, 144.850 and 432.850MHz. The RSGB DX News Sheet however gives conflicting details. It states that Laurent FJ5BL will operate as OX91REF on the h.f. bands and that he will run a beacon signing OX91BCN on 50.100MHz. You pay your money and take your choice!

Reg Woolley GW8VHI, plans to operate from J071 between July 13-14. He will use the callsign DA4RG/P and may be found on 144MHz and 432.185MHz.

There is still time to work Johannes LA6HL during his annual trip to Iceland. He will be staying in a camp site near Reykjavik (HP93) until July 19, during which time he will be using a twin Yagi system, working e.m.e. on 144.039MHz. Between July 20-25, Johannes will operate from IP03 and IP13, concentrating on meteor scatter operation. He will operate on 144.183MHz, transmitting during the first 2.5 minute period. As has been the practice in past years, he will spend more time listening than transmitting, the best time to make random calls being from 2000UTC. He will also be active on 50MHz, but his permit only allows transmissions between 2300-1800UTC. After leaving Iceland, Johannes will be QRV from the Farge Islands, operating on both 50MHz and 144MHz. His equipment consists of an FT726 into a 5-element Yagi on 50MHz, and the same transciever on 144MHz into a 160W amplifier into a 15-element Cue Dee antenna.

Active Squares

Bo OZ1DJJ, will be active on 50MHz from various squares in Greenland during 1991. Using the callsign OX3LX, he will operate from GQ12 between July 8-20, HP15 between August 21-September 3 and GP52 from September 17-26. He will be running 50W into a 5-element Yagi whilst in HP15 but only a dipole from the other locations.

Monitor 50.150MHz, 144.260MHz and 432.220MHz, if you want to catch the Island Hoppers DX Group activating the Great Blasket Island between July 20-27. The island, located off the coast of Ireland, will be of great interest to 10TA hunters, as it has not been activated for a number of years.

Lasse SM5DCX/3 will be active from JP81 between July 22-28. He is especially looking for 144MHz auroral and meteor scatter contacts.

ES2WX, formerly UR1RWX, will be active on 144MHz from Saaremaa Island (K008) from August 8-18. The possible callsigns will be ES2WX/0, ES2W/0 and ES0/SM0KAK. Skeds will be taken via the v.h.f. net when on site. QSL cards should be sent via ES2WX, Box 13, Viimsi, 203 006 USSR.

Every August, Clive O'Hennessy GW4VVX is active from Lairg (1078) and this year is no exception. Between 10-25th he will be using the callsign GB2XS, primarily on the 144MHz band.

I've also heard that GOISW will be in Cyprus during August and expects authorisation to allow 50MHz operation. Further details in next month's column.

QRZ.Contest!

According to CQ's contest editor, K1AR, the annual CQ World-Widev.h.f. WPX contest, scheduled for July, has been cancelled. The magazine was unable to find a volunteer administrator for this event

Low power contests, no more than 25W p.e.p. output from the transmitter, are being run during the weekend of July 27-28. The 144MHz section will be held between 1500-2300UTC on the 27th and the 430MHz section will be held between 0900-1500UTC on the 28th

Cumulative contests, for all bands between 3.4GHz and 24GHz, will be held between 0900-2100UTC on July 14, August 18, September 15 and October 20.

Scandinavian activity contests will be held on the following dates. The

50MHz activity on July 23, 144MHz on August 6, 430MHz on August 13 and microwaves on July 16. All sections run between 1700-2100UTC. You can obtain a full set of rules by sending me a stamped addressed envelope.

Deadlines

Please send your letters to reach me by the end of the month. I always write up the column in the first few days of the following month. Don't forgetthat I can also receive messages via packet radio at my mailbox GB7TCM.

Photographs of your shack, antennas or any v.h.f. activity are especially welcome. Other pictorial items such as QSL cards, awards, certificates, etc., are also required. These can all be returned if necessary.

World Administrative Radio Conference

Of interest to listeners and broadcasters is that the International Telecommunication Union's Administrative Council, meeting during June, decided to postpone the World Administrative Radio Conference 1993.

This WARC was to have discussed the Improved HFBC Planning System which, in theory, is designed to ensure equitable access to the short wave broadcast bands by all countries. In practice the system is a shambles, failing to offer any guarantee of decent reception in a target area or continuity of frequency from quarterhour to quarter-hour. Whilst it would have affected large broadcasters such as BBC World Service and Deutsche Welle extremely badly, countries such as Brazil and Senegal, which use short wave for domestic transmissions, would have been unable to maintain their operations successfully. The WARC to examine the planning system will now take place no earlier than

The WARC 92, which will cover frequency reallocation across the radio spectrum, will be held in Spain during February. There will be some expansion of the short wave broadcast bands and a decision on an allocation for radio direct broadcasting satellite operations will be taken. More details will appear both in Back-Scatter and in the 'Band Scan' sections of Short Wave Magazine in the run up to the Conference.

Interesting Changes

Moscow came up with some interesting changes to its output on June 1, with the closure of Radio Station Peace and Progress. This station opened in 1964, claimed to be the voice of Soviet public opinion, although there was little to distinguish it from Radio Moscow. As a result there has been some tinkering with Radio Moscow's programme line-up. Arabic, for example, is now continuous from 1200 until 2100GMT, having taken over the hourlong Arabic from Peace and Progress. Other services have been trimmed, Turkish output reduces from seventeen and a half hours to fourteen hours weekly and some Indian language services have been slightly reduced, with some minority languages such as



Broadcast Round-up

Reports to Peter Shore via the PW Editorial Office

Marathi disappearing altogether. The Soviets have begun to realise that international broadcasting is an expensive business, particularly when transmitting such an extensive range of languages.

In last month's column, I reported that Israel Radio was to be cut back on June 1. This date came and went, but, the cuts did not occur. It seems that the level of protest from listeners across the world, was sufficient to alter the minds of the hierarchy in Jerusalem, and programmes continue as before. The Voice of America started a daily 30-minute European German service on US Independence Day, July 4. At the time of writing, mid-June, no times and frequencies are available. The VoA is to relinquish some of its use of the BBC Woofferton transmitting site in 1992 when the BBC restarts fulltime operations from the station on four 300kW transmitters. At the same time, the Daventry site will close, with the relatively new transmitters re-deployed to other sites in the UK or overseas. Presumably the Radio



Fig. 1.

Canada International relays at present via Daventry will be allocated to other BBC sites in the UK.

Radio RSA has plans to start an Arabic service to supplement its present coverage of Africa. No firm details have been decided yet. Meanwhile the station has spare capacity on its transmitters following the cessation of transmissions outside the African continent last year, and is inviting other international broadcasters to bid for time to serve Africa and neighbouring regions.

The AWR-Latin America operation plans to re-locate to improve and expand its service to Central and South America. The station has purchased a new transmitting site, from the now defunct Radio Impacto near Cahuita in Costa Rica. The site is 48 hectares with a transmitter building, four senders and two quad antennas. At present, AWR-Latin America transmits from the Central American Adventist University near San Jose, the capital of Costa Rica. One 50kW and one 5kW transmitter are used for transmitting programmes in Spanish and English to Central America, Mexico, the northern Caribbean, Colombia and Venezuela, with special programmes on Saturday in Dutch and Papiamento to the southern Caribbean. The new site will allow the installation of new log periodic antennas to cover Central and northern South America. Two medium wave transmitters on the new site are being re-built to operate with 50kW on the h.f. bands. Full operations from the new site will begin during 1992. This year is the twentieth anniversary of Adventist World Radio, which began operations on 1 October 1971. There will be special programmes and QSL cards to mark the anniversary.

Publications Of Interest

Some publications of interest have

arrived in my post bag recently. The 19th edition of the Tropical Bands Survey, published by the Danish Shortwave Clubs International, is a complete survey of all stations operating between 2.0 and 5.90MHz from all parts of the world. Each station has full details of times of operation, how often it has been noted and parallel frequencies. This comprehensive and very useful guide is available for 7 IRCs or DKr 30 for surface mail delivery or 9 IRCs or DKr 35 for airmail postage from DSWCI, c/o Bent Nielsen, Betty Nansens Alle 49, I tv., DK-2000 Fredriksberg, Denmark.

Meanwhile Radio Sweden has released the latest edition of Communications in Space - The DXers Guide to the Galaxy. Released in May, it offers a complete guide of what is on which satellite, together with frequencies and how to monitor such things as the Space Shuttle and MIR. This useful booklet is available for £1.00 from 'Sweden Calling DXers', 'Radio Sweden, S-10510 Stockholm, Sweden.

I'm indebted to regular correspondent Roy Merrall in Dunstable and to newcomer Cari Jensen in Delft, The Netherlands, for some of the information in this month's tour around the airwaves.

Europe All times GMT(=UTC)

Radio Budapest's DX programme has been noted on Sunday at 0900 for fifteen minutes on 9.835MHz. Radio Prague's Interprogramme continues with English noted at 0948 on 9.48 and 7.345MHz. Deutschlandfunk is to launch a new German language course in the autumn. Called Deutsch - Warum nicht?or German - Why Not?, it is set in a small hotel called 'Hotel Europa'. The course deals with all important aspects of the language you would need when visiting Germany, or meeting Germans in your own country. The dialogues are written in simple, practical German. There is a new course book to accompany the radio lessons which is available free-of-charge from DLF - English Service, PO Box 51 06 40, W-5000 Cologne 50, Germany. Mark your order 'German - Why Not?'

The Voice of Greece has English news 0840 on 15.65MHz.

Radio Romania International's summer English schedule has European broadcasts:

1300-1400 on 17.85, 17.72, 15.365 and 11.94MHz 1930-2030 on 11.94, 9.75, 9.69 and 7.145MHz 2100-2130 on 11,94, 11.81, 9.75, 9.69 and 7.145MHz to North America:

0200-0300, 0400-0430 on 11.94, 11.83, 9.57, 9.51, 6.155 and 5.99MHz

to Asia and the Pacific:

0645-0715 on 21.665, 17.805, 17.72, 15.325 and 11 94MHz

1200-1230 on 17.72, 15.39 and 15.365MHz

1500-1530 on 17,775, 17,745, 17,72, 15,325, 15,25 and 11.94MHz

to Africa

0530-0600 on 21.665, 17.79, 17.745, 17.72, 15.38 and 15.34MHz

1730-1800 on 17.845, 17.745, 15.365, 15.34 and

Radio Exterior de Espana's English to Europe service is at 1900-2000 on 15.395, 15.375, 11.79 and 9.875MHz with a further placing at 2100 on 9.875MHz only. The service for North America runs from 0000-0200 on 11.88 and 9.63 and at 0455-0552 on 9.63MHz.

Radio Yugoslavia has English at 1830-1900 on 5.96 and 15.14MHz, although both tend to be rather cluttered, with the 15MHz channel most variable. suffering co-channel QRM from Moscow on 15.135. At 2100 the English service on 5.96MHz is badly affected by Radio Kiev in English, running for the full hour on the same channel. However the parallel channel of 11.735 is well received at 2100.

Radio Kiev has English at 0000-0100 to North America on 17.645, 15.525, 15.485 and 15.18MHz.

Radio Alma Ata's English service at 2130 daily has been noted on 17.73, 17.715 17.605 15.385 15.315 15.215 9.505, 5.97, 5.96, 5.26, 5.035, 4.40 and 3.955MHz. This seems to be the frequency usage of the second programme from Kazakh Radio, which precedes and follows the English broadcast

Radio Vilnius in English is on the air to Europe at 2130 on 666kHz, 1.557, 9.675 and 9.71 MHz all from Lithuanian-hased transmitters. At 2300 the frequencies used are 15.485, 15.455, 15.18, 13.645, 11.79 and 9.71MHz. According to the station's DX Programme, some of these transmitters for the European service may be in Bulgaria, whilst others for Australasia are in the Soviet Far East. The DX Programme can be heard on alternate Mondays and the Listeners' Club programme is on the last Sunday in the month.

Vatican Radio's current schedule was passed on to me by Francis Rose and Paul Essery. It lists English transmissions to Europe:

0500 on 7.25, 6.248 and 1.53MHz 1345 on 11.74, 9.645, 6.248 and 1.53MHz 1950 on 7 25 6 248 and 1 53MHz

There is a half-hour Concert transmitted daily except Friday and Sunday at 1430 on 9.645, 7.25, 6.248 and 1.53MHz

Africa and the Middle East

Could Radio Mogadishu he about to return to the air? Rumours abound with Radio Havana Cuba's DXers Unlimited programme suggesting 9.62MHz as the likely frequency.

A schedule of Radio Jordan's English programmes has been passed on by Roy Merral who observes that one page indicates one set of frequencies, whilst another shows different usage! Actual usage confirms the listing of 1100-1200 and 1400-1600 on 9.56.

Radio Zanzihar has heen unheard by Roy since Thursday May 9, although he is uncertain whether this is as a result of a frequency change from variable 11.7342MHz or transmitter problems. Has anyone traced the station which is usually audible from around 1700?

Asia and the Pacific

The AWR Asia service is due to introduce Swahili language broadcasts during the summer. These will be heard on 13.72 at 1800 on Saturday and Sunday only. This slot is used by English transmissions at present. Russian programmes began at the end of March heard at 1000 and 1900 on 13.72 at weekends only.

All India Radio did not say a great deal after the assassination of Rajiv Ghandi during an election rally near Madras in June, but at least it was possible to hear the news from the horse's mouth. The present schedule for English from Delhi is:

0000-0115 on 17.83, 15.135, 15.11, 11.745 and

1000-1100 on 21.735, 17.895, 17.387, 15.335 and 15.05MHz

1330-1500 on 15.42, 11.76 and 9.565MHz

1800-1845 on 15.36 and 11.935MHz

1830-1845 on 11.86 and 9.95MHz

1845-1945 on 11.935, 11.86, 11.62, 9.95, 9.665 and 7.412MHz

1945-2000 on 15.36 and 11.935MHz

2045-2230 on 15.265, 11.715, 11.62, 9.95, 9.91 and 7.412MHz

2315-0000 on 17.83, 15.135, 15.11, 11.865 and 11.715MHz

Hindi programmes are beamed to Europe daily at 1945 on 11.62, 9.95, 9.665 and 7.412MHz

Fig. 2.

Russian to Europe puts in good signals on 15.14 at 1615 although there is some QRM from Moscow and Lisbon but the AIR signal, rating up to 433, has frequent identifications "Govorit Delhi". Content includes songs and interviews in Hindi and Russian with male and female announcers.

Trying to untangle a schedule from Radio Korea proves difficult because of its confusing layout, but I hope that this is a true reflection of current times and frequencies:

0000-0100 on 15.575MHz 0600-0700 on 15.17, 11.81 and 7.275MHz 0800-0900 on 13.67° and 7.55MHz° 1030-1100 on 11 715MHz# 1100-1200 on 15 575MHz 1215-1315 on 9.75MHz 1600-1700 on 9.87 and 5.975MHz 1800-1900 on 15.575MHz 1930-2000 on 6,135MHz 2030-2130 on 15.575°, 7.55 and 6.48MHz°

Frequencies marked # are from RCI's Sackville relay and those marked * are European beams

Radio New Zealand can now be heard on 13.785MHz from 1800 until 2200 except Saturday with a fairly strong but watery signal. However it does suffer from sideband splatter from Deutsche Welle on 13.78 and 13.79 which reduces \$10 to around 322.

Radio Veritas Asia was noted on 15.14MHz although rarely identifiable before 1500. Short English newscasts noted at 1505, 1524 or 1537. The station has been logged as late as 1600 in English on Sunday.

KFBS Saipan's recent tests on 9.475 have now been followed by regular programming to East Africa at 1900-2000 in Shona and Yoruba languages. It can be heard clearly, if weakly, on most nights. Roy Merrall's recent QSL from the original tests is pictured here.

Last month I mentioned that Radio Canada's Ian MacFarland was now working at Radio Japan, presenting the News Round programme on Thursday and Friday at 0700 and 1100. I failed however, to include frequencies for these transmissions, so to make amends:

0700-0800 on 21.575#, 17.89, 17.81, 17.765 and 15.325MHz

1100-1200 on 11.84, 11.815 and 6.12MHzs 1600-1700 on 21.70#, 15.23, 11.865, 11.815, 9.58, 7.21 and 7.14MHz

KFBS-SAIPAN

1700-1800 on 15.345c, 11.865, 11.815 and 7.14MHz 1900-1930 on 11.865, 11.85, 9.64 and 7.14MHz# 2100-2200 on 17.89 17.81, 15.34, 11.84 and 11.815MHz 2300-2400 on 17.81, 15.34, 15.195, 11.815 and 11.735MHz#

Frequencies marked # are relayed from Gabon, c from Sri Lanka and s from Canada

The Americas

Radio Havana Cuba now uses. 17.815 for French and English between 1900 and 2100. This channel replaces 17.835 and offers reasonable reception. The DXers Unlimited programme can be heard on Saturday at 2015.

Radio For Peace International now has a variable channel of 21,465 and appears to be experimenting with u.s.b./l.s.b./d.s.b. with partial carrier insertion. The schedule is 1900 at weekends and 2000-0300 but interference from co-channel Radio Moscow until 2200, coupled with very variable propagation means only infrequent reception. Roy reports World of Radio edition 594 on May 11 at 1940, but says this is the exception rather than the rule. The other outlets on 7.375, 13.6306 and 15.03 have all been noted at various times throughout the night and early morning. None have rated above SID232 at best.

Kim Elliot, the VoA's Audience Research expert, faxed through the latest VoA schedule which includes English for Europe, North Africa and the Middle East:

0300-0330 on 17.865, 17.81, 15.195, 15.16 and 6.095MHz

0400-0430 on 15.205, 11.825, 7.20, 7.17, 6.14, 6.04 and 5 995MHz

0430-0530 on 15.205, 11.825, 7.20, 7.17, 6.14, 6.04, 5.995 and 3.98MHz 0530-0600 on 15.205, 11.825, 7.20, 7.17, 6.14, 6.06,

6.04, 5.995 and 3.98MHz 0600-0700 on 11.825, 11.805, 7.325, 7.17, 6.14, 6.095,

6.06, 6.04, 5.995 and 3.989MHz 1000-1100 on 21.615, 21.57, 15.195, 15.16 and

11.74MHz 1500-1600 on 15.26, 15.205 and 9.70MHz

1600-1630 on 15.26, 15.205, 9.70 and 3.98MHz 1630-1700 on 15.26, 15.245, 15.205, 11.74, 9.70, 6.04

and 3.98MHz 1700-2200 on 15.26, 15.245, 15.205, 11.76, 9.76, 9.70, 6.04 and 3.98MHz

2200-2400 on 17.885, 17.81, 15.255, 15.215 and

6.095MHz

SRW KILOWATT LOUDENBOOMER

400 Watts output on all 9 H.F. bands. Internal mains P.S.U. Total Weight 6Kg. Only 14" wide, 10"deep and 5"high. Fits on MFI deskl Matches FT747 etc. Drive with any 50 to 100 watt outpu rig. RF or hardwire switching. The power gain of a beam, on all the bands. At least 2 's' points!

NOW ONLY £549 + VAT. For more details contact Steve Webb. G3TPW at:

S. R. W. COMMUNICATIONS Ltd.

S.R.W. COMMUNICATIONS Ltd.,

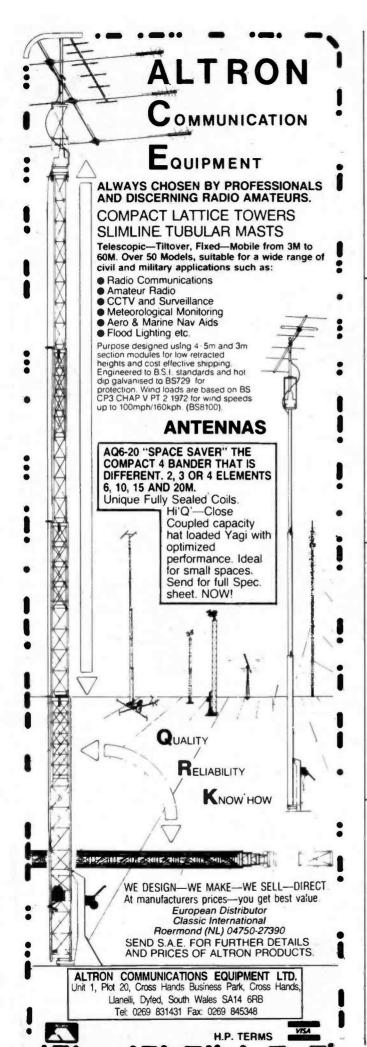
Astrid House, The Green, Swinton, MALTON, North Yorkshire YO17 0SY Tel: (0653) 697513.





Raycom are pleased to announce they are sole UK Distributors for the RAMSEY range of kits. Please send large SAE for your info-pack.

TEL: 021-544-6767


International House, 963 Wolverhampton Rd. Oldbury, Warley, West Midlands B69 4RJ












PW SUBSCRIBERS' CLUB

If you have a subscription then you will know all about the *Practical Wireless* Subscribers' Club. If you do not have a subscription then doubtless you will be wondering just what this page is all about. Membership of the *PW* Subscriber's Club is free and automatic for all Subscribers, and is our way of saying thank you to all those who have enough faith in their favourite magazine to pay for it 'up front'. Each month there will be Special Offers and occasional competitions with some really useful prizes to be won.



his month we've another special offer for Practical Wireless Subscribers' Club members and it's W1FB's book Help For New Hams. Doug DeMaw W1FB's book, although specifically aimed at the newly-licensed amateur, includes useful information for more experienced operators.

The book covers everything from getting acquainted with new equipment to constructing antennas, station layout, interference, operating problems, on-the-air conduct and procedures. There's also a section giving advice on buying used equipment. It's a useful book for any radio amateur, let alone the newly-licensed operator.

As a member of the *Practical Wireless*Subscribers' Club, you can obtain your own copy of Doug DeMaw's *Help For New Hams* for only £5.95 including P&P. This is a saving of £1.85 off the normal PW Book Service price.

The closing date for this special offer is 7 August 1991. Please send your order to: PW Subscribers' Club (August), PW Publishing Ltd., FREEPOST, Enefco House, The Quay, Poole, Dorset BH15 1PP.

This offer is limited to one copy of *Help For New Hams* per subscriber. Your order must be accompanied by your Subscriber number or a subscription order using the form printed below. We regret that only PW Subscribers' Club members can apply.

SUBSCRIPTIONS TO PRACTICAL WIRELESS MAGAZINE

Be sure of your copy every month and qualify for the Subscribers' Club as well. Special offers and discounts normally available to all members, including those abroad.

PRACTICAL WIRELESS 1YEAR

☐ £19.00(UK)
☐ £21.00 (Europe)
☐ £22.00(Rest of World)

SHORT WAVE MAGAZINE 1 YEAR
☐ £19.00 (UK)
☐ £21.00 (Europe)
☐ £22.00 (Rest of World)

SPECIAL JOINT SUBSCRIPTION 1 YEAR ONLY
☐ £35.00 (Europe)
☐ £37.00 (Rest of World)

Please indicate the type of subscription required:

Prices current at July 1991
Subscription to commence with issue dated......

☐ Please send me Help For New Hams at the special PW Subscribers' Club price of £5.95inc. P&P.

If you do not want to deface your PW a photocopy of this coupon will be accepted.



BOOK SERVICE



The books listed have been selected as being of special interest to our readers. They are supplied from our editorial address direct to your door. Some titles are overseas in origin.

HOW TO ORDER

POST AND PACKING; add 85p for one book, £1.50 for two or more books, orders over £30 post and packing free, (overseas readers add £1.50 for one book, £3.00 for two or more for surface mail postage) and send a postal order, cheque or international money with your order (quoting book titles and quantities) to PW Publishing Limited, FREEPOST, Enefco House, The Quay, Poole, Dorset BH15 1PP. Please make your cheques payable to Short Wave Magazine, payment by Access, Mastercard, Eurocard or Visa also accepted on telephone orders to Poole (0202) 665524. Books are normally despatched by return of post but please allow 28 days for delivery. Prices correct at time of going to press. Please note: all payments must be made in Sterling.

* A recent addition to our Book Service.

O/P = Out of print. O/S = Out of stock.

RADIO

AIR & METEO CODE MANUAL

AIR & METEC CODE MANUAL
10th Edition. Joerg Klingenluss
Detailed descriptions of the World Meteorological Organisation Global
Telecommunication System operating FAX and RTTY meteo stations, and its
message format with decoding examples. Also detailed description of the
Aeronautical Fixed Telecommunication Network amongst others. 289 pages £15.00

HIGH POWER WIRELESS EQUIPMENT

THUS INVEST. WHELESS EQUIPMENT
Articles from Practical Electricity 1910-11
Edited by Henry Walter Young
A reprint of interesting practical articles from the very early days of radio.
99 pages 66.9

PASSPORT TO WORLD BAND RADID 1991

This book gives you the information to explore and enjoy the world of broadcast band listening. It includes features on different international radio stations, receiver reviews and advice as well as the hours and languages of broadcast stations by frequency. 398 pages 13.95

RADIOTELETYPE CODE MANUAL

This book gives detailed descriptions of the characteristics of telegraph transmission on short waves, with all commercial modulation types including voice frequency telegraphy and comprehensive information on all RTTY systems and c.w. alphabets. 96 pages £8.00

RESCUE
Paul Beaver & Paul Berriff
This book follows the life and conditions of rescue helicopter crews. This is not drama, this is real life and it makes a true impression of the rescuervices for the reader. There are transcriptions of air/ground and between crew dialogues, a summaray of the main distress and resuce radio frequencies and helicopter base

SCANNERS (Third Edition) Peter Rouse GU1DKD

Aguide for users of scanning receivers; covering hardware, antennas, accessories, frequency allocations and operating prodedures. 245 pages. £8.95

SCANNERS 2

rever nouse by TIRU
The companion to Scanners, this provides even more information on the use of the Vh.f. and u.h.f. communications band and gives constructional details for accessories to improve the performance of scanning equipment, 216 pages, 19,95

SHDRT WAVE RADIO LISTENERS' HANDBOOK
Arthur Miller
In easy-to-read and non-technical language, the author guides the reader through
the mysteries of amateur, broadcast and CB transmissions. 207 pages. £7.99

1934 OFFICIAL SHORT WAVE RADIO MANUAL

1939 OFFICIAL SHORT WAVE RADIO MANUAL Edited by Hugo Geraback.

A fascinating reprint from a bygone age with a directory of all the 1934 s.w. receivers, servicing information, constructional projects, circuits and ideas on building vintage radio sets with modern parts. 260 pages. £10.15

TELEVISION

A TV-DXERS HANDBOOK (BP176)

R. Bunney
Information on transmission standards, propagation, receivers including multi-standard, colour, satellites, antennas, photography, station identification, interference etc. Revised and updated 1986. 87 pages. £5.95

GUIDE TO WORLD-WIDE TELEVISION TEST CARDS
Edition 3. Keith Hamer & Gerry Smith
Completely revised and expanded, this is a very handy and useful reference book
for the DXTV enthusiast. Over 200 photographs of Test Cards, logos, etc., world
wide. 60pages. £4.95

THE ATV COMPENDIUM

THE ATY COMPENDIUM Mike Wooding GeIQM
This book is for those interested in amateur television, particularly the home construction aspect. There is not a 70cm section as the author felt this is covered in other books. Other fields, such as 3cm TV, are covered in depth. A must for the practical ATV enthusiast. 104 pages. £3.00

SATELLITES

AN INTRODUCTION TO SATELLITE TELEVISION (BP195)
F. A. Wilson
Answers all kinds of questions about satellite television. For the beginner thinking about himing or purchasing a satellite TV system there are details to help you along. For the engineer there are technical details including calculations, formulae and tables. 104 pages 55.95

SATELLITE TELEVISION A tayman's guide

SATELLITE TELESCORE
Peter Pearing
Peter Peter

SATELLITE TELEVISION INSTALLATION GUIDE

2016 Edition. John Breeds
A practical guide to satellite television. Detailed guidlines on installing and aligning dishes based on practical experience. 56pages. £11.95

THE SATELLITE BOOK (A complete guide to setellite TV theory and practice) John Breeds

John Breeds
This book deals almost exclusively with television broadcast satellites and is a comprehensive collection of chapters on topics, each written by a expert in that field. It appears to be aimed at the professional satellite system installer, for whom it is invaluable, but it will be appreciated by a much wider audience-anyone interested in satellite technology. 280pages: £27.00

THE SATELLITE EXPERIMENTER'S HANDBOOK (USA)
A guide to understanding and using amateur radio, weather and TV broadcast A guide to understanding and using a satellites. 207 pages. £7.50

WEATHER SATELLITE HANDROOK 4th edition

WEATHER SATELLITE HANDBOOK 4th edition Or Ralph E. Taggart WB800T This book explains all about weather satellites, how they work and how you can receive and decode their signals to provide the fascinating pictures of the world's weather. There are plenty of circuit diagrams and satellite predicting programs, 192pages. £13.50

THEORY

A BEGINNERS GUIDE TO MODERN ELECTRONIC COMPONENTS

n.A. rentold

This book covers a wide range of modern components. The basic functions of the components are described, but this is not a book on electronic theory and does not assume the reader has an in-depth knowledge of electronics. It is concerned with practical aspects such as colour codes, deciphering code numbers and the suitability. 164 pages 163.95

AUDID (Elements of electronics - book 6)

AUDID (Elements or electromas— 1999).

This book studies sound and hearing, and examines the operation of microphones, book studies sound and hearing, and both disk and magnetic recording, Intended to give the reader a good understanding of the subject without getting involved in the more complicated theory and mathmatics. 320 pages 23.56

COMMUNICATION (BP89) Elements of Electronics Book 5

Elements of Electronius Busines.

F. A. Wilson
Fundamentals of line, microwave, submarine, satellite, digital multiplex, radio and telegraphy systems are covered, without the more complicated theory or mathematics. 256 pages. £2.95

EVERYDAY ELECTRONICS DATA BOOK
Mike Tooley BA
This book is an invaluable source of information of everyday relevance in the world
of electronics. It contains not only sections which deal with the essential theory of
electronic circuits, but it also deal with a wide range of practical electronic
applications. 250 pages. E8.95

FILTER HANDBDOK A practical design guide
Stefan Niewiadomski
A practical book, describing the design process as applied to filters of all types.
Includes practical examples and BASIC programs. 195 pages. E25.00

FROM ATOMS TO AMPERES

F.A.Wilson
Explains In simple terms the absolute fundamentals behind electricity and electronics. 244pages £3.50

PRACTICAL ELECTRONICS CALCULATIONS AND FORMULAE (BP53) F. A. Wilson
This has been written as a workshop manual for the electronics enthusiast. There is a strong practical bias and higher mathematics have been avoided where possible. 249 pages. £3.95

SOLIO STATE DESIGN FOR THE RADIO AMATEUR Les Hayward W7201 and Ooug OaMaw W1FB Back in print by popular demand! A revised and corrected edition of this useful reference book covering all aspects of solid-state design. 256 pages . £10.95

THE ARRI ELECTRONICS OATA BOOK

Oug DeMaw W1FB

Back by popular demand, completely revised and expanded, this is a handy reference book for the r.f. designer, technician, amateur and experimenter. 260 pages: £8.95

TRANSMISSION LINE TRANSFORMERS
Jerry Sevick W2FM1
This is the second edition of this book, which covers a most inriguing and confusing area of the hobby. It should enable anyone with a modicum of skill to make a balun, etc. 270 pages £13.50

BEGINNERS

AN INTRODUCTION TO RADIO DXING (BP91) R. A. Penfold

How to find a particular station, country or type of broadcast and to receive it as clearly as possible 112 pages, £1.95

9th Edition. Gordon J. King
Radio signals, transmitters, receivers, antennas, components, valves and semiconductors, CB and amateur radio are all dealt with here. 266 pages. £1.95

ELECTRONICS SIMPLIFIÉD - CRYSTAL SET CONSTRUCTION (BPS2), F. A. Wilson Especially written for those who wish to take part in basic radio building. All the sets In the book are old designs updated with modern components. 72 pages. £1.75

THE SIMPLE ELECTRONICS CIRCUIT AND COMPONENTS Book One (BPS2) The aim of this book is to modern electronics. 209 pages. £3.50

LISTENING GUIDES

AIR BAND RADIO HANDBOOK (3rd Edition) David J. Smith

User to Conversations between aircraft and ground control. The author, an air traffic controller, explains more about this listening hobby. 174 pages £6.99

OHAL SEARCH 6th Edition With Updates: George Wilcox

The listener's check fist and guide to European broadcasting Covers m.w., 1.w., v.h.f. and s.w., including two special maps. 54 pages. £3.95

FLIGHT BOUTINGS 1991

T.T.Williams Identifies the flights of airlines, schedule, charter, cargo and mail, to and from the UK and Eire and overflights between Europe and America. 104 pages. £5.25

GUIDE TO BROADCASTING STATIONS

20th Edition 1989/90. Philip Darrington Frequency and station data, receivers, antennas, Latin American DXing, reporting,

GUIDE TO FACSIMILE STATIONS 10th Edition

Joerg Klingenfuss: This manual is the basic reference book for everyone Interested in FAX. Frequency, callsign, name of the station, ITU country/geographical symbol, technical parameters of the emission are all listed. All frequencies have been measured to the nearest 100Hz. 31B pages 214.00

GUIDE TO FORMER UTILITY TRANSMISSIONS
3rd Edition. Joorg Klingenfuss
Built on continuous monitoring of the radio spectrum from the sixtles until the
recent past. A useful summary of the former activities of utility stations providing
information for the classification and identification of radio signals. 126 pages.

GUIDE TO UTILITY STATIONS

GUIDE TO UTILITY STATIONS
9th Edition. Joerg Klingenfluss
This book covers the complete short wave range from 3 to 30MHz together with
the adjacent requency bands from 0 to 150kHz and from 1.5 to 3MHz. It includes
details on all types of utility stations including FAX and RTTY. There are 15802
entitles in the frequency list and 3123 in the allphabetical callsign list plus press
services and meteorological stations. 502 pages. 219.00

HF OCEANIC AIRBAND COMMUNICATIONS

Ard Edition. Bill Laver
Hf aircraft channels by Irequency and band, main ground radio stations, European
R/T networks and North Atlantic control frequencies. 29 pages. £3.50

MARINE UK RADIO FREQUENCY GUIDE

A complete guide to the UK s.w. and v.h.f. manne radio networks. Useful information, frequency listings and the World Marine Coastal Phone Stations. 62 pages. £4.95

NEWMES SHORT WAVE LISTENING HAND BOOK
Joe Pritchard G100W
A technical guide for all short wave listeners. Covers construction and use of sets
for the s.w.J. who wants to explore the bands up to 30MHz. 288pages £12.95

BARIN LISTEMER'S GILINE 1991

Clive Woodyear

This is the third edition of the essential gulde of all radio listeners. Simple-to-use maps and charts show the frequencies for all the radio stations in the UK. When travelling or a thone, the guie gives you all the frequencies you'll ever need. 50 pages. £2.95

THE COMPLETE VHF/UHF FREQUENCY GUIDE
Revised 1990 - 1991 Edition.
This book gives details of frequencies from 26-2250MHz with no gaps and who uses what. Recently updated, there are chapters on equipment requirements as well as antennas, etc. 88 pages. \$5.95

THE POCKET GUIDE TO RTTY AND FAX STATIONS
Bill Laver
A handy reference book listing RTTY and FAX stations, together with modes and other essential information. The listing is in ascending frequency lorder, from 1.6 to 27.1MHz. 60 pages. £3.95

SHORT WAVE LISTENERS CONFIDENTIAL FREQUENCY LIST Bill Laver

Covering the services and transmission modes that can be heard on the bands between 1.635 and 29.7MHz. £8.95

WORLD RADID TV HANOBDDK 1991
Country-by-country listings of l.w.,m.w.& s.w. broadcast and TV stations.
Receiver test reports. English language broadcasts. The s.w.l.'s 'bible'. 576 pages.
£17.95

INTERFERENCE

INTERFERENCE HANDBOOK (USA)

William R. Nolson WASFQG

How to locate and cure r.f.i. for radio amateurs, CBers and TV and stereo owners.
253 pages. £6.75

RADIO FREQUENCY INTERFERENCE (USA)
What causes r.f.i? Are all r.f.i. problems difficult, expensive and time-consuming to cure? These questions and many more are answered in this book, 84 pages. £4.30

AMATEUR RADIO

ALL ABOUT VHF AMATEUR RADIO (USA) W. I. Orr W6SAI

ALL ADUST **II WHSAI
W.I. Orr WSSAI
VHF/J/HF propagation, including moonbounce and safellites, equipment and antennas. 172 pages. £7.95.

AMATEUR RADIO CALL BOOK (RSGB)

Now incorporates a 122-page section of useful information for amateur radio enthusiasts. 429 pages, £7.20

AMATEUR RADIO SATELLITES the first 25 years
Arthur C. Gee G2UK
This souvenir publication is mainly a pictorial account of the pattern of developments
which have occurred over the last 25 years in amateur radio satellite operations,
34 pages. 12.25

AN INTRODUCTION TO AMATEUR COMMUNICATIONS SATELLITES BP290
A. Pickard
This book describes several currently available systems, their connection to an appropriate computer and how they can be operated with suitable software. 102 pages £3.95

AN INTRODUCTION TO AMATEUR RADIO (BP257)

I. v. Poute
 This book gives the newcomer a comprehensive and easy to understand guide through amateur radio. Topics include operating procedures, jargon, propagation and setting up a station. 150 pages. £3.50

HINTS AND KINKS FOR THE RADIO AMATEUR

Edited by Charles L. Hutchinson and Devid Newkirk

A collection of practical ideas gleaned from the pages of *QST* magazine.

152 pages. £4.95

HOW TO PASS THE RADID AMATEURS' EXAMINATION (RSGB)

Clive Smith G4FZH and George Benbow G3HB

The background to multiple choice exams and how to study for them with sample RAE papers for practice plus maths revision. 88 pages. £6.70

PASSPORT TO AMATEUR RADIO

Reprinted from PW 1981-1982
The famous series by GW3UGA, used by thousands of successful RAE candidates in their studies. Plus other useful articles for RAE students.

PRACTICAL GUIDE TO PACKET OPERATION IN THE UK

Mike Manafield (SAWD)
Introduces the concept of packet radio to the beginner. Problem areas are discussed Introduces the concept of packet radio to the beginner. Problems are discussed and suggestions made for solutions to minimise the problems. Deals with the technical aspects of packet taking the reader through setting up and provides a comprehensive guide to essential reference material. 3/pages. £6.95

PRACTICAL IDEAS FOR RADIO AMATEURS
Ian Poole G3YWX
Offers a wealth of hints, tips and general practical advice for all transmitting
amateurs and short wave listeners. 128 pages 53.95

RADIO AMATEUR CALLBOOK INTERNATIONAL LISTINGS 1991

69th Edition
The only publication listing licenced radio amateurs throughout the world. Also includes DXCC Countries list, standard time chart, beacon lists and much more. Over 1500 pages> £19.50

RADID AMATEUR CALLBOOK NORTH AMERICAN LISTINGS 1991

69th Edition Listings of US amateurs (including Hawaii), Also contains standard time chart, census of amateur licences of the world, world-wide OSL bureau and much more. Over 1400 pages» £19.50

RADIO AMATEUR'S GUIDE TO RADIO WAVE PROPAGATION (HF Bands), F. C. Judd G2BCX

The how and why of the mechanism and variations of propagation in the h.f. bands. 144 pages. £10.95

THE 1991 ARRL HANDBOOK FOR THE RADIO AMATEUR

This is the 66th edition of this very useful hardback reference book. Updated throughout it has several new sections covering oscilloscopes, spectrum analysers, digital frequency synthesis, phase-noise measurement and new constructional projects. 1200 pages. £16.95

*THE ARRL OPERATING MANUAL
Another very useful book from the ARRL Although writen for the American radio amateur, this book will also be of use and interest to the UK amateur.

849 pages 112.95

THE ARRL SATELLITE ANTHOLOGY
The best from the Amateur Satellite News column and articles out of 31 issues of OST have been gathered together in this book. The latest information on OSCARs 9 through 13 as well asd the RS satellites is included. Operation on Phase 3 satellites (OSCAR 10 and 13) Is covered in detail. 97 pages. E4.95

THE ARRL UHF/MICROWAVE EXPERIMENTER'S MANUAL Various Authors

THE ARRL UNI/MICHAUTAVE EAR MINISTRY Various Authors
A truly excellent manual for the keen microwave enthusiast and for the budding microwaver. With contributions from over 20 specialist authors. Chapters covering techniques, theory, projects, methods and mathematics. 446 pages £13.50

THE COMPLETE DY'ER

Bob Locher WSKNI

Now back in print, this book covers equipment and operating techniques for the DX chaser, from beginner to advanced. 187 pages £7.95

THE RADIO AMATEUR'S OX GUIDE (USA)

15th Edition
The guide contains information not easily obtained elsewhere and is intended as an aid and quick reference for all radio amateurs interested in DX.
36 pages: £2.55

THE RADIO AMATEUR'S QUESTIONS & ANSWER REFERENCE MANUAL 4th Edition. R. E. G. Petri GBCC.J This book has been compiled especially for students of the City and Guilds of London Institute R&E. It Is structured with carefully selected multiple choice questions, to progress with any recognised course of instruction, although is is not intended as a text book. 280 pages. £7.95

THE RAE MANUAL (RSGB)
G.L Benbow G3HB
The latest edition of the standard aid to studying for the Radio Amateurs'
Examination. Updated to cover the latest revisions to the syllabus.
132 pages £6.70

YOUR GATEWAY TO PACKET RADIO
Sten Horzepa WAILDU
What is packet radiogood for and what uses does it have for the 'average' amateur?
What are protocols? whre, why, when? Lots of the most asked questions are answered in this useful book. It included details of networking and space comunications using packet. 278 pages. E7.95

MAPS

IARU LOCATOR MAP OF EUROPE

DAKC
This multi-coloured, plastics laminated, map of Europe shows the AIRU
("Maidenhead") Locator System, Indispensible for the v.h.f. and u.h.f. DXer,
692 x 872mm. £5.25

NORTH ATLANTIC ROUTE CHART
This is a five-colour chart designed for the use of ATC in monitoring transatlantic flights. Supplied folded. 740 x 520mm. £4.50

RADIO AMATEUR'S MAP OF NORTH AMERICA (USA) orafiv boundaries, continental boundaries and zone

Shows radio amateur prefix boundaries, cont boundaries. 760 x 636mm. £2.95

RADIO AMATEUR'S PREFIX MAP OF THE WORLD (USA) Showing prefixes and countries, plus listings by order of country and of prefix. Showing prefixes and countries, plu 1014 x 711mm. £2.95

RADIO AMATEUR'S WORLD ATLAS (USA)
Seventeen pages of maps, including the world-polar projection. Also includes the table of allocation of international callsign series. £3.50

DATA REFERENCE

DIGITAL IC EQUIVALENTS AND PIN CONNECTIONS (BP140)

A. Michaels
Equivalents and pin connections of a popular selection of European, American and
Japanese digital i.c.s. 256 pages 65.95

INTERNATIONAL TRANSISTOR EQUIVALENTS GUIDE (BP85)

A. MICROEIS
Possible substitutes for a popular selection of European, American and Japanese translstors. 320 pages. £3.95

NEWNES AUDIO & HI-FI ENGINEER'S POCKET BOOK

Vivian Capel
This is a concise collection of practical and relevant data for anyone working on sound systems. The topics covered include microphones, gramaphones, CDs to name a few. 190 pages. Hardback £10.95

NEWNES COMPUTER ENGINEER'S POCKET BOOK
This is an invaluable compendium of facts, figures, circuits and data and is
indispensable to the designer, student, service engineer and all those interested
in computer and microprocessor systems. 200 pages, Hardback £10.95

NEWNES ELECTRONICS POCKET BOOK

5th EditionPresenting all aspects of electronics in a readable and largely non-mathematical form for both the enthusiast and the professional engineer.

315 pages. Hardback £10.95

NEWNES RADIO AMATEUR AND LISTENER'S POCKET BOOK

NEWNES RADIO AMALEUR AND LOSSIVE Money GAFZX
This book is a collection of useful and intriguing data for the traditional and modern amateur s well as the s.w.l. Topics such as AMTOR, packet radio, SSTV, computer communications and maritime communications are all covered. 160 pages. £9.95

NEWNES RADIO AND ELECTRONICS ENGINEER'S POCKET BOOK

TRETTIES O RAUTU AND ELECTRUNICS ENGINEER'S POCKET BOOK
18th Edition. Neith Brindley
Useful data covering math, abbreviations, codes, symbols, frequency bands/
allocations, UK broadcasting stations, semi-conductors, components, etc.
325 pages. Hardback 23.95

POWER SELECTOR GUIDE (BP235)

J. C. J. Van de Ven

This guide has the information on all kinds of power devices in useful categories (other than the usual alpha numeric sort) such as voltage and power properties making selection of replacements easier. 160 pages. £4,95

CONSTRUCTION

HOW TO DESIGN AND MAKE YOUR OWN PCBs (BP121)

R. A. Penfold

Designing or copying printed circuit board designs from magazines, including photographic methods. 80 pages. £2.50

INTRODUCING ORP
Collected articles from PW 1983-1985
An introduction to low-power transmission (ORP). This book includes full constructional details of a variety of designs by Rev. George Dobbs G3RJV for transmitters and transceivers covering Top Band to 14MHz, together with test equipment by Tony Smith G4FAI. 64 pages. £1.50

MORE ADVANCED POWER SUPPLY PROJECTS (RP192)

R. A. Perfold
The practical and theoretical aspects of the circuits are covered in some detail.
Topics include switched mode power supplies, precision regulators, dual tracking regulators and computer controlled power supplies, etc. 92 pages 52.95

POWER SUPPLY PROJECTS (RP76)

K. A. Panfold This book gives a number of power supply designs including simple unstabilised types, fixed voltage regulated types and variable voltage stabilised designs. 91 pages. 22.50

PRACTICAL POWER SUPPLIES

PRACTICAL POWER SUPPLIES
Collected articles from PW 1978-1985
Characteristics of batteries, transformers, rectifiers, fuses and heatslinks, plus
designs for a variety ofmainsdriven power supplies, including the PW "Marchwood"
giving a fully stabilised and protected 12V 30A d.c. 48 pages. £1.25

QRP NOTEBOOK
Doug DeMaw WIFB
This book deals with the building and operating of a successful QRP station. Lots
of advice is given by the author who has spent years as an ardent QRPer. All the
text is easy-to-read and the drawings large and clear. 77 pages. £4.95

TEST EQUIPMENT CONSTRUCTION (BP248)

n.A.Pentora
Describes, in detail, how to construct some simple and inexpensive, but extremely useful, pieces of test equipment. 104 pages. £2.95

50 (FET) FIELD EFFECT TRANSISTOR PROJECTS (BP39)
F.G. Rayer
50 circuits for the s.w.l., radio amateur, experimenter or audio enthusiast using f.e.t.s. 104 pages. 82.95

ANTENNAS (AERIALS)

AERIAL PROJECTS (BP105)

AERIAL PROJECTS (BP105)

AERIAL PROJECTS (BP105)

Control of Aerians including active, loop and ferrite antennas plus accessory units. 96 pages. **0/P**

ALL ABOUT VERTICAL ANTENNAS (USA) W. I. Orr W6SAI & S. D. Cowan W2LX

Theory, design, construction, operation, the secrets of making vertical work. 191 pages. \$7.50

AN INTRODUCTION TO ANTENNA THEORY (BP198)
H. C. Wright
This book deals with the basic concepts relevant to receiving and transmitting
antennas. Lots of diagrams reduce the amount of mathematics involved.
86 pages. £2.95

ANTENNA IMPEDANCE MATCHING Wilfred N. Caron Proper impedance matching of an antenna to a transmission line Is of concern to antenna engineers and to every radio amateur, a properly matched antenna as the termination for a line minimises feed-line losses. Power can be fed to such a line without the need for a matching network at the line input. There is no mystique involved in designing even the most complex multi-element metworks for broadband coverage. Logical stept-by-step procedure is followed in this book to help the radio amateur with this task. 192 pages. £11,95

BEAM ANTENNA HANDBOOK (USA)
W. I. Orr WESAI & S. D. Cowan WZLX
Oesign, construction, adjustment and installation of h.f. beam antennas.
198 pages. £6.75

*NOVICE ANTENNA NOTEBOOK

Doug DeMaw WIFB

Another book from the pen of WIFB, this time offering "new ideas for
beginning hams". All the drawings are large and clear and each chapter ends
with a glossary of terms. 130 pages. £5.95

OUT OF THIN AIR
Collected Antenna Articles from PW 1977-1980
Including such favourities as the ZL Special and "2BCX 16-element beams for 2m, and the famous "Slim, im", designed by fred Judd GZBCX. Also features systems for Top Band, medium wave/long wave loop designs and a v.h.f. direction finding loop. Plus Items on propagation, accessories and antenna design. 80 pages. £1.80

SIMPLE, LOW-COST WIRE ANTENNAS FOR RADIO AMATEURS (USA) W. I. DIT W65AI & S. D. Cowan W2LX Efficient antennas for Tog Band to Zm. including "invisible" antennas for difficult station locations. 191 pages. £6.75

THE ARRL ANTENNA BOOK (USA) 15th Edition
A station is only as affective as its antenna system. This book covers propagation, practical constructional details of almost every type of antenna, test equipment and formulas and programs for beam heading calculations. E12.55

THE ARRL ANTENNA COMPENDIUM (USA)

Volume One Fascinating and hitherto unpublished material. Among the topics discussed are quads and loops, log periodic arrays, beam and multi-band antennas, verticals and reduced size antennas. 175 pages £7.50 THE ARRI ANTENNA COMPENDIUM (USA)

Volume Two
Because antennas are a topic of great interest among radio amateurs, ARRL HQ
continues to receive many more papers on the subject than can possibly be
published in *QST*. Those papers are collected in this volume. *208 pages* £7.50

THE RADIO AMATEUR ANTENNA HANDBOOK William I. Orr W6SAI & Stuart, D. Cowan W2LX Yagi, quad, quagi, I-p, vertical. horizontal and "sloper" antennas are all covered. Also towers, grounds and ordators. 190 pages. £6.75

WIER'S ANTENNA NOTEROOK

WITE S ANTENNA NOTEBOOK
Doug DeMaw WITB
This book provides lots of designs, in simple and easy to read terms, for simple
wire and tubing antennas. All drawings are large and clear making construction
much easier. 124 pages: 65.95

WIRES & WAVES
Collected Antenna Articles from PW 1980-1984
Antenna and propagation theory, including NBS Yagi design data. Practical
designs for antennas from medium waves to microwaves, plus accessories such
as a Lus. s.w.r. and power meters and a noise bridge. Dealing with TVI.
160 pages. E3.00

25 SIMPLE AMATEUR RAND AFRIALS (RP125)

E. M. Not!
How to build 25 simple and inexpensive aerials, from a simple dipole through beam and triangle designs to a mini-rhombic. Dimensions for specific spot frequencies including the WARC bands. 80 pages. £1.95

25 SIMPLE INDOOR AND WINDOW AERIALS (BP136) E. M. Noll

Designs for people who live in flats or have no gardens, etc., giving surprisingly good results considering their limited dimensions. 64 pages. £1.75

25 SIMPLE SHORT WAVE BROADCAST BAND AERIALS (BP132)

23 SIMPLE STUDY WAVE BROADLAST PARTIES (2) THE BROADLAST PARTIES (2) T

25 SIMPLE TROPICAL AND MW BAND AERIALS (BP145)

E. M. Notl Simple and inexpensive aerials for the proadcast bands from medium wave to 49m. 64 pages. £1.75

FAULT FINDING

ARE THE VOLTAGES CORRECT?

Ane the Vollades Connect?

Reprinted from PW 1902-1901.

How to use a multimeter to fault-find on electronic and radio equipment, from simple resistive dividers through circuits using diodes, transistors, i.c.s and valves. 44 pages. £1.50

GETTING THE MOST FROM YOUR MULTIMETER (BP239)

R. A. Penfold
This book is primarily aimed at beginners. It covers both analogue and digital
multimeters and their respective limitations. All kinds of testing is explained too.
No previous knowledge is required or assumed. 102 pages. £2.95 MORE ADVANCED USES OF THE MULTIMETER (BP265)

R.A. Penfold

This book is primarily intended as a follow-up to BP239, Getting the most from your Multimeter. By using the techniques described in this book you can test and analyse the performance of a range of components with just a multimeter (plus a very few inexpensive components in some cases). The simple add-ons described extend the capabilities of a multimeter to make it even more useful. 85 pages. £2.95.

OSCILLOSCOPES, HOW TO USE THEM, HOW THEY WORK 3rd Edition

lan Hickman
This book describes oscilloscopes ranging from basic to advanced models and the accessories to go with them. £14.95

TRANSISTOR RADIO FAULT FINDING CHART (BP70)

C. E. Miller
Used properly, should enable most common faults to be traced reasonably quickly. Selecting the appropriate fault description at the head of the chart, the reader is led through a sequence of suggested checks until the fault is cleared. 635 x 455mm (approxx). 20.95

COMPUTING

AN INTRODUCTION TO COMPUTER COMMUNICATIONS (BP177)

R. A. Pentold

Details of various types of modern and their applications, plus how to interconnect computers, moderns and the telephone system. Also networking systems and RTTY. 96 pages. £2.95

NEWNES AMATEUR RADIO COMPUTING HANDBOOK
Joe Pritchard 61UUW
Shows how radio amateurs and short wave listeners can 'listen' to signals by reading text on a computer screen. This book also covers the aplication of computers to radio 'housekeeping' jobs such as log-keeping, OSL cards, satellite predictions and antenna design as well as showing how to control a radio with the computer. 368pages. £14.95

MORSE

INTRODUCING MORSE
Collected Articles from PW 1982-1985
Ways of learning the Morse Code, followed by constructional details of a variety of keys including lambic, Triambic, and an Electronic Bug with a 528-bit memory.

48 pages. £1.25

THE SECRET OF LEARNING MORSE CODE

Mark Francis
Designed to make you proficient in Morse code in the shortest possible time, this book points out many of the pitfalls that beset the student.

87 pages: £4.95

69

The prepaid rate for classified advertisements is 42 pence per word (minimum 12 words), box number 60p extra. Semi-display setting £13.90 per single column centimetre (minimum 2.5cm). Please add 17.5% VAT to the total. All cheques, postal orders, etc., to be made payable to Practical Wireless. Treasury notes should always be sent by registered post. Advertisements, together with remittance should be sent to the Classified Advertisement Dept., Practical Wireless, Enefco House, The Quay, Poole, Dorset BH15 1PP. Telephone (0202) 676033.

Whilst prices of goods shown in advertisements are correct at the time of going to press, readers are advised to check both prices and availability of goods with the advertiser before ordering from noncurrent issues of the magazine

Receivers

B.F.O. KITS, resolves single side-band on almost any radio, £14.95. CORRIGAN RADIOWATCH, 7 York Street, Avr KA8 8AR.

G3LLL for ICOM & YAESU - BUT Holidays? Phone first! Also CW Filters FT101ZD, 902, 707 & 102 £40 P.P. - Valves & Mod kits 101E, etc. - P.X. Commission sales. HOLDINGS AMATEUR ELECTRONICS, 45 Johnson Street, Blackburn BB2 1EF, Tel: (0254) 59595

OSCILLOSCOPE EX-MOD Double Beam with manual £60.00. AVO8, multimeter with case. Very good condition £50. AVO Mk 5 with case £75. Send SAE for components and electronic surplus lists All prices include P&P. Tel: Wolverhampton (0902) 20315. COLLECTORS PARADISE, 56a Worcester St. Wolverhampton. WV2 4LL

YAESU FRG 9600 SCANNER, plus PAL video unit, brand new, £465, (0582) 419368.

Antennas

HANDHELD ACTIVE AERIAL tunable 150kHz to 30MHz. Details S.A.E. PERINS, 76c Whitehill Road, GRAVESEND, Kent DA12 5PH.

Valves

HIGH POWER TRANSMITTER VALVES, Klystrons, Magnetrons, 4CX350A, 4CX1000A, 4CX250B, etc. One million valves in stock. Phone or fax for quote, discounts for large value inquiries. Orders from manufacturers, Govt. Depts., overseas etc. welcome. BILLINGTON VALVES, Oakendene Industrial Estate, Near Horsham RH13 8AZ. Callers by appointment only. FAX: (0403) 86510. Telex: 87271. Phone: (0403) 865105. Minimum order £20 + VAT.

Service Sheets and Servicing

TECHNICAL INFORMATION SERVICES (PW)

76 CHURCH STREET, LARKHALL, LANARKSHIRE ML9 IHE
Phone: (0698) 884585, Mon-Fri, 9am-5pm. OR. Phone: (0698) 883334 any other time.
IMMEDIATE dispatch on all ACCESS & VISA orders
PHONE OR WRITE NOW FOR FREE QUOTE & FREE CATALOGUE with every S.A.E.

SERVICE MANUALS & SERVICE SHEETS

Remember, not only do we have EVERY Service Sheet ever made, but we also have ONE OF THE WORLDS LARGEST SELECTION OF SERVICE MANUALS NOTE:- Over 200 separate Titles of Technical books are always in stock, over 1/2 are exclusive to TISI CTV SERVICING by KING - £14.96, VCR SERVICING by BEECHINGS - £25.00, Ku-BAND SATELLITE TV - £26.00

Available for most Video Recorders, Colour & Mono relevisions, Cameras, Test Equipment, Amateur Radio, Vintage Valve Wireless, Any Audio, Music Systems, Computers, Kitchen Appliances, etc.
Equipment from the 1930s to the present and beyond.
Over 100 000 models stocked, orignals and photostats.
FREE catalogue Repair and Data Guides with all orders.

AURITRON TECHNICAL SERVICES (PW), 8 CHERRY TREE ROAD, CHINNOR, OXON, 0X9 4QY Tel: (0844) 51694 FAX: (0844) 52554

TECHNICAL MANUALS, AR88, CR100, R210, HRO, £4 each. Circuits only 150 pence, plus SAE, lists thousands. BENTLEY, 27 De Vere Gardens, Ilford, Essex IG1 3EB. Phone: 081-554 6631.

SERVICE INFORMATION, SHEETS ETC. available, For full list send large (6" x 5") SAE to: PWP Limited, Box No 21, Enefco House, The Quay, POOLE, Dorset BH15 1PP.

Wanted

BARKER 88 VINTAGE RADIO, Good contition only.

TEST GEAR, Computers, Computer Surplus, Amateur. Bought for cash. (0425) 274274

MOST VALVES WANTED: for cash. Large or small quantites must be unused and boxed. CBS, 157 Dickson Road, Blackpool FY1 2EU (0253) 751858.

WANTED VALVES ESP. KT66, KT88, PX4, PX25, Klystrons, Magnetrons, Transistors, I.C.s, Plugs, Sockets. If possible send written list - we reply same day. Cash waiting. BILLINGTON VALVES, Oakendene Industrial Estate, Near Horsham RH13 8AZ. Callers please phone for appointment. Tel: (0403) 865105. FAX: (0403) 865106. Telex: 87271.

Are you a radio club that would like to tell everybody about your Rally?

If the answer is YES then contact Marcia on (0202) 676033 for our special rates for clubs.

ORDER FORM PLEASE WRITE	IN BLOCK CA	APITALS		
Please insert this advertisement in the next available I enclose Cheque/P.O. for £(42p per wor (Cheques and Postal Orders should be made payable to Practical Win	d, 12 minimum, please a			ss at top of page.
	CATEGORY HE	ADING		
Name various manager of control o	-	-	-	
Address				
Address				
aporte other device destruction dispersion and approximation of				
10000000000000000000000000000000000000				

Veteran & Vintage

THE VINTAGE WIRELESS BOOK LISTING. Published regularly containing 100s of out of print, old and collectable wireless and TV books, magazines etc. Send four first class stamps for next copy or £2.25 for next four issues. SCOOP PURCHASES EARLY WIRELESS. By Anthony Constable. This excellent book retraces the paths of history which culminated in the final appearance of the wireless set as a tangable article. Many early sets are illustrated. Much information is provided for the wireless historian. 167 illustrations including many half tones. Laminated boards. Brand new £6.50 pap £1.50. CLANDESTINE WARFARE James Ladd and Keith Melton. This interesting and informative book studies the weapons and equipment employed by the S.O.E. and O.S.S. during WW2. Includes a chapter on collecting military and industrial intelligence, selection, training and sabotage. Large format. Limited number of copies. Brand new. Published£14.95 our price£9.95p&p£1.25. VINTAGE VALVE LISTING A listing of new/unused valves, of all types 1925-1975. SAE for list with your requirements. WANTED Pre 1975 wireless books, magazines, catalogues, any printed material ophemar relating to wireless. DEPT PW, CHEVET BOOKS, 157 DICKSON ROAD, BLACKPOOL, FY1 2EU. Tel: (0253)751858.

WANTED BY COLLECTOR. Old/unusual wireless or television especially Baird mechanical disk television. (0484) 651408.

Educational

RAE TUITION in N.W. Kent. Evening course. September to May. Phone: GODLR (0732) 823483.

COURSES AT MAIDSTONE YMCA. RAE (0634) 831504, Novice (0622) 744545. RSGB Morse Testing September 7th. Dummy Morse Tests and coaching on August 20th & 27th, 8-10pm, (0622) 676776. CW Tuition 8pm every Friday (2 & 1/2 hr sessions). First 2 weeks free, then £5.50 per annum and £1 per week.

COURSE FOR CITY & GUILDS, Radio Amateurs Examination. Pass this important examination and obtain your licence, with an RRC Home Study Course. For details of this and other courses (GCSE, career and professional examinations, etc) write or phone - THE RAPID RESULTS COLLEGE, DEPT JX106, Tuition House, London SW19 4DS. Tel: 081-947 7272 (9am-5am) or use our 24hr Recordacall service 081-946 1102 Quoting JX106.

For Sale

RCS VARIABLE VOLTAGE D.C. BENCH POWER SUPPLY 10 24 volts up to 0.5 emp., 1 to 20 volts up to 1 amp. 1 to 16 volts up to 1.5 amps, D.C. Fully stabilised. Twin panel meters for instant voltage and current readings. Overload protection. Fully variable. Operates from 240V A.C. Compact Unit. size 9 x 5.5 x 3ins.

£45 Incl. VAT + Post EZ

NEW MDDEL. Up to 38 volts DC at 6amp. 10 amp peak. Fully variable. Twin Pan Meters. Size 14.5 x 11 x 4.5in. £96 inc VAT, Carr £6

RADIO COMPONENT SPECIALISTS
337 Whitehorse Road, Croydon SURREY, U.K. Tel: 061-684 1665

Please mention
Practical Wireless
when replying to
advertisements.

Miscellaneous

HEATHKIT U.K. Spares and Service Centre. Cedar Electronics. 12 Isbourne Way, Broadway Road, Winchcombe, Cheltenham. Glos. GL54 5NS. Tel: 0242 602402.

Computer Soft/w & Hard/w

COMMODORE COMPUTERS (+4, C16, 64, 128). "MICROCOM" CW/RTTY TX/RX with superb Morse tutor. "TURBO LOG" ultimate high speed station log. "MICROCOM INTERFACE" ready built. S.A.E. to:- Moray Micro Computing, Enzie Slackhead, Buckie, Moray AB5 2BR. (Telephone: 0542 7384).

IBM/COMPATIBLE SHAREWARE 10,000+ FILES. Send £1.50 for comprehensive catalogue on disk. Cheapest prices! AK SHAREWARE, 54 Sheldrake Road, Mudeford, Dorset BH23 4BP.

ATARI 520/1040/STE MORSE MASTER. All resolutions. Highly commended, this feature packed. TRAINER/SIMULATOR is ideal for use by novices and professionals. Send/receive under REALISTIC on-air conditions (QRM, QRN, QRG,QSB). Cable included. £29.99 from BOSCAD LTD. 16 Aytoun Grove, Baldridgeburn, Dunfermiline, Fife KY12 9TA. Write for information pack, or Telephone: (0383) 729584, evenings.

PC SOFTWARE BY G4BMK

RTTY, AMTOR, CW (TX and RX) SSTV, FAX, Audio Analyser (RX only). See review PW June 1990 Page 66. A high performance multimode program for IBM PC compatibles £99 complete. Any mix of modes to your choice - send SAE for details and prices. Use with ST5 Versaterm etc, or our matching T.U., built, boxed: £69. State callsign, if any, with order.

GROSVENOR SOFTWARE (PW) 2 Beacon Close, SEAFORD, East Sussex BN25 2JZ Tel: (0323) 893378.

Components

J. A. B. Electronic and RF Components. (Toko now available). Callers:-1180 Aldridge Road, Rear of Queslett Motors, Great Barr, Birmingham. Tel: 021-366-6928 For opening times. MAIL ORDER Catalogue & Discount Vouchers send 75p.

CUSTOM TRANSFORMERS Wound to your specification. From:-£30 inc. VAT & delivery. Tel: (0277)

INDEX TO ADVERTISERS

AH Supplies	40
AKD	52
AOR UK	7
ARE Communications	7
Aerial Techniques	
Altron Communication Equip	66
Arrow Radio	
Birkett, J	40
Bredhurst Electronics	
CB Sales Devon	57
Castle Electronics	
Cirkit	
Colomor	40
Datong	39
Dewsbury	
Dressler Communications	
ERA	47
Elliott Electronics	

Howes C.M Communications)/
ICS Intertext	
Johns Radio	57
KW Communications	34
Lake Electronics	39
Maplin ElectronicsCover Martin Lynch	
PWT Electronics	57
R & D Electronics	40 39
Radio Shack	12

Raycom29,	65
SEM	40
SRW Communications	
Siskin	47
South Midlands Communi-	
cationsCover ii, 4	
Spectrum Communications	
Stephens James	58
Suredata	
Tandy	.9
Technical Software	
Ward Reg & Co	39
Waters & Stanton	
Western Electrical	

YOUR LOCAL DEALERS

SOUTH WALES

ELECTRO MART

Receivers, Scanners, Howes, ERA, CB, Marine radio etc. part exchange welcome. Full Service & Repair Facilities 96 High St, Clydach, Swansea Tel: 0792 842135

WEST MIDLANDS

BADGER BOARDS

MULTIPLE or SINGLES & KITS

Please send S.A.E. for information or write for quotation to BADGER BOARDS 1180 Aldridge Road

Great Barr, Birmingham B44 BPE 021 353 9326

OXFORDSHIRE

PROCOMM (UK)

Cash paid for used Amateur Equipment. Part exchange welcome SAE for

stocklist. 9 a.m.-9 p.m. Mon-Sat

Callers by appointment please. 102 Larkhill Road, Abingdon 0X14 1BJ 0235 532653 &

0860 593052

VZ\$4

RILEY'S T.V. SERVICES LTD.

SCANNERS — C.B. 27-934 MHZ — AFRIALS - TEST METERS - TOOLS -TELEPHONES KITS AND CABLES

> 125 LANGWITH ROAD HILL STOWN CHESTERFIELD S44 6LX PHONE 0246 826578

> > CLOSED WEDNESDAY

HERNE BAY

СОМ

ICOM (UK) LIMITED

The Official Icom Importer Unit 8, Sea Street Herne Bay, Kent CT6 8LD Tel: 0227 741741

Fax: 0227 360 155 Open Mon-Fri 9 am-5.30 pm (Lunch 1-2.00 pm)

SOUTHAMPTON

South Midlands Communications

Official Yaesu Importer

S.M. House, School Close, Chandlers Ford Industrial Estate, Eastleigh Hants SO5 3BY. Tel: 0703 255111

PORTSMOUTH

Nevada Communications

Visit our showrooms for Icom, Kenwood, amateur radio products & a large range of scanning receivers. New & part-ex welcome.

189, London Road, North End, Portsmouth, Hants, PO2 9AE Tel: 0705 662145

DEVON

Reg. Ward & Co. Ltd.

The South-West's largest amateur radio stockist. Approved dealer for Kenwood, Yaesu and Icom

1 Western Parade, West Street, Axminster, Devon, EX13 5NY Tel: 0297 34918

(Closed 1:00-2:00 and all day Monday)

BUCKINGHAMSHIRE

Photo-Acoustics Ltd.

Approved Kenwood, Yaesu and Icom dealer (part exchange always welcome)

58 High Street, Newport Pagnell, Buckinghamshire MK16 8AQ Tel: 0908 610625

(Mon-Fri 9:30-5:30. Sat 9:30-4:30)

SCOTLAND

JAYCEE ELECTRONICS LTD

20 Woodside Way, Glenrothes Fife KY7 5DF Tel: 0592 756962 (Day or Night) Open: Tues.-Friday 9-5; Sat. 9-4;

Sunday by appointment KENWOOD, YAESU & ICOM APPROVED DEALERS A good stock of new and secondhand equipment always in stock

PLEASE MENTION

PRACTICAL WIRELESS

WHEN REPLYING TO **ADVERTISEMENTS**

YORKSHIRE

YAESU COM Kenwood

Alan Hooker **Radio Communications**

42, Netherhall Road, Doncaster. Tel: 0302 325690

Open Mon-Sat 10-5pm Closed Thursdays

CORNWALL

24hrs, 7 Days a Week

SKYWAVE

RADIO AMATEUR & MARINE COMMUNICATIONS SERVICES ICOM, YAESU, NAVICO JAYBEAM, Etc.

Slades Road, St. Austell, Comwall PL25 4HG Tel: 0726 70220

Voice Bank: 0426 961909

Contact Marcia

on the

Advertising Hotline (0202) 676033

for our special rates for advertising in this section.

WEST SUSSEX

MAIL ORDER RETAIL



BREDHURST ELECTRONICS LTD.

High St, Handcross, West Sussex Tel: (0444) 400786

Situated at the Southern end of M23. Easy access to M25 and South London.

Open Mon-Fri Sam-Spm except Wed 9am-12.30pm.

Sat 10am-4pm.

RADIO SHACK



KENWOOD TS-850S

The latest transceiver from this famous stable

TS-850S SUPERB SPECIFICATIONS

Creating a new era in Amateur Radio! Call us for the latest details and stock position, also for any other model from

KENWOOD ICOM YAESU

Scanners by AOR, Fairmate, Jupiter, Icom, Realistic, Bearcat to name but a few. Competitive service and prices.

We will be pleased to quote you for anything you require in the communications or computer field. In order to avoid a great deal of time wasting on both our parts, we now deal with callers by appointment. We are pleased to hear from you and see you, and we aim to give you the attention you deserve, so please call us first.

Terry Edwards G3STS

VISA

RADIO SHACK LTD

188 BROADHURST GARDENS. **LONDON NW6 3AY**

(Just around the corner from West Hampstead Station on the Jubilee Line) Giro Account No. 588 7151 Fax: 071-328 5066 Telephone: 071-624 7174



MEGA MULTIBAND

IC-970E, 144/430MHz BASE STATION



Designed for the serious operator on the 144, 430 and 1200 MHz bands, Icom's new IC-970E has up-to-date technology for DX, digital and satellite communications. The IC-970E is supplied as an all mode dual-bander for 144MHz and 430MHz bands. Optional units expand its capabilities to 1200MHz or wideband receiving from 50-905MHz.

Communications via satellite has never been easier, the IC-970E automatically tracks uplink and downlink frequencies as the tuning control is rotated. There are also ten specific memory channels for satellite frequencies.

The dual-band watch allows you to receive both MAIN and SUB band audio simultaneously. There are multiple scanning systems on MAIN and SUB bands plus 99 memories, an easy to read central display and Icom's DDS system. Features that go together to make the 970E one of the most comprehensive multi-band transceivers available.

For	more	info	rmai	lion	and	your	local	Icom	dealer	post	to:
Icor	n (UK)	Ltd.	De	pt P\	N S	ea Stre	et Ho	erne Bo	ay Keni	CT6	8BR
Tele	phone	e: 02	227	741	741	(24hr)	. Fa	csimil	e: 0227	360	155
			-								







HIGH DEMAND

Because of high demand for our security products and our increased buying power. Maplin Electronics can now offer this exclusive lamp at Britain's lowest price, guaranteed!

GUARANTEE

We guarantee you can't find better value, or all your money back. Absolutely no risk to you.

QUALITY CONFIDENCE

Every detector purchased comes with a FULL MONEY-BACK, NO QUIBBLE GUARANTEE.

YOUR TOP TEN FEATURES

- ★ Automatic infra-red sensor, lights up '500 watt tube, when people approach your property
- * Adjustable on time * Easy installation
- ★ Full 15m detection range
- * Fireproof ultraviolet material
- ★ Water resistant and weatherproof
- * Approved to international standards * Automatic on/off and manual override
- * Heavy duty zinc alloy body
- ★ 110 degree detection angle

The Detector Security Floodlight has the latest infra-red technology that detects movement over your chosen area and illuminates it with a 500 Watt Halogen lamp for up to approx 12 minutes which gives you time to park your car, unload the shopping, find your keys, greet your quests or

With 500 watts of halogen lighting beaming down on them, any potential burglar becomes clearly visible - so visible it could well be daylight!

 $Feel \, safer, more \, confident \, with \, the \, Maplin \, security \, floodlight. \, Economical-the \, system$ automatically switches off in the daytime to save power

For your enjoyment the Detector can be permanently switched on, for EVENING BARBEQUES etc., by turning the main light switch on, off and on again within 2 seconds.


The range of the Detector is such that it is ideal for both residential and commercial use.

COMPARISON WITH SIMILAR SECURITY SYSTEMS

HOME AND

YOUR FAMILY!

SE Essex Branch	Heavy Duty	500 Watt Power	Weather- proof	Automatic Infra-red	Adjustable Timer	Complete with Halogen Tube	Cost of 500W Halogen Tube	Cost of Security System
DO-IT-ALL	•	•	•	•	•	•	£4.15	£69.99
HOMEBASE	•	•	•	•	•		£7.99	£69.95
TEXAS	•	•	•	•	•	•	£5.99	£59.99
ARGOS	•	•	•		•	•	Not supplied	£46.99
PAYLESS	•	•	•	•	•	•	£7.59	£74.99
B&Q	•	•	•	•	•	•	£3.95	£79.99
MAPLIN	•	•	•	•	•		£3.75	£29.95



OPS NATIO



Expiry date of Credit Card . Credit Card No.

Although this unit may deter intruders, no warranty is given or implied that the unit will provide security or prevent illegal entry

