actica

55p

Australia New Zealand South Africa Malaysia

MAR 1980



QUARTZ LCD 5 Function

Hours, mins, secs., month, date, auto calender, back-light, quality metal bracelet.

£6.65

Guaranteed same day despatch. Very slim, only 6mm thick.



10, 10 ad

9.025

M1

SOLAR QUARTZ LCD 5 Function

Genuine solar panel with battery back-up. Hours, mins., secs., day, date. Fully adjustable bracelet, Back-light. Only 7mm thick.

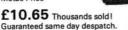
£8.65

Guaranteed same day despatch.

M2



6 digit, 11 functions. Hours, mins., secs., day, date, day of week. 1/100th, 1/10th, secs., 10X secs., mins., Split and lap modes. Back-light, auto calendar Only 8mm thick. Stainless steel bracelet and back. Adjustable bracelet. Metac Price



M3

QUARTZ LCD **ALARM 7 Function**

Hours, mins., secs,. month, date, day. 6 digits, 3 flags plus continuous display of day and date or seconds. Back-light Only 9mm thick.

£12.65



10.10 od

Guaranteed same day dispatch.

M4

MULTI ALARM 6 Digits 10 **Functions**

- · Hours, mins., secs.
- · Months, date, day.
- Basic alarm.
- Memory date alarm.
- * Timer alarm with dual. Time and 10 country
- zone. Back-light.

* 8mm thick.

£18.65

M5

M9

FRONT-BUTTON Alarm Chrono **Dual Time**

6 digits, 5 flags, 22 functions. Constant display of hours and mins., plus optional seconds or date display. AM/PM indication, month, date. Continuous display of day. Stop-watch to 12 hours 59.9 secs., in 1/10 second steps

Split and lap timing modes. Dual time zones. Only 8mm thick open bracelet. Guaranteed same day dispatch

£22.65 M6

SOLAR QUARTZ LCD Chronograph with Alarm **Dual Time Zone**

Facility 6 digits, 5 flags, 22 functions. Solar panel with battery back-up. 6 basic functions Stop-watch to 12 hours 59-9 secs., in 1/10 sec.,

Split and lap timing modes. Dual time zones.
Alarm, 9mm thick. Back-light. £27.95
Fully adjustable bracelet. ALARM CHRONO with 9 world time zones 6 digits, 5 flags.

- 6 basic functions. 8 further time zones.
- Count-down alarm Stop-watch to 12 hours
- 59.9 secs. in 1/10 sec. steps
- Split and timing modes.
- Alarm
- 9 mm thick.
- Back-light.
 Fully adjustable bracelet.

£29.65

M8

10.10 ad

SOLAR QUARTZ LCD

Chronograph Powered from solar panel with battery back-up. 6 digit, 11 functions. Hours, mins., secs., day, date, day of week. 1/100th, 1/10th, secs., 10X secs., mins Split and lap modes. Back-light, auto calendar. Only 8mm thick. Stainless steel bracelet and back.
Adjustable bracelet.

Metac Price £12.65

Guaranteed same day despatch.

SEIKO Alarm Chrono LCD, hours, mins.

secs., day of week, month, day and date, 24 hour Alarm, 12 hour chronograph, 1/10th secs., and lap time. Back light, stainless steel. HARDLEX glass. List Price £130.00 METAC PRICE

£105.00



M10

SEIKO MEMORY BANK

Calendar watch M354 Hours, mins., secs Month, day, date in 12 or 24 hour format all indicated continuously. Monthly calendar display month, year and all dates for any selected month or 80 year period. Memory bank function.
Any desired dates up to 11 can be stored in advanced. 2 year battery life.

List Price £130 Metac Price £79.50

QUARTZ LCD

Ladies 5 Function

M11

10:0842

SEIKO-STYLE **Dual time-alarm** Chronograph

Mineral glass Battery hatch for DIY battery replacement. Top quality finish with fully adjustable bracelet.

£35.00

10:0842

M12

HANIMEX Electronic **LED Alarm Clock**



Features and Specification Features and Specification:

Hour/minute display. Large LED display with
p.m. and alarm on indicator. 24 Hours alarm with
n/off control. Display flashing for power loss
indication. Repeatable 9-minute snooze. Display
brightididm modes control. Size: 5.15" x 3.93" x
2.36" (131mm x 11mm x 60mm).

Weight: 1.43 lbs (0.65 kg). AC power 220V.

£9.65 Thousands sold!

Mains operated.

Guaranteed same day despatch.

M13

HANIMEX portable LCD clock radio



- Time set & alarm controls.
- Snooze & sleep controls.
- AM/PM indicator.
- Drawstring carrying case included.
- Back-light.



- Wake to music or alarm.
- Battery operated. No plug required.
 Receives all standard AM radio
- broadcasts.
- Batteries supplied free. £17.95 M14 · Quartz crystal controlled.

Only 25 x 20mm and 6mm thick

5 function. Hours, mins., secs., day, date and back light and auto calendar Elegant metal bracelet in silver or gold. State preference.

£9.95

Guaranteed same day despatch.

M15



HOW TO ORDER

Payment can be made by sending cheque, postal order, Barclay, Access or American Express card numbers. Write your name, address and the order details clearly, enclose 30p for post and packing or the amount stated. We do not wait to clear your cheque before sending the goods so this will not delay delivery. All products carry 1 year guaranteee and full money back 10 day reassurance, Battery fitting service is available at our shops. All prices include VAT.

ries: Send for a complete list of trade prices - minimum order value £100 Telephone Orders: Credit card customers can telephone orders direct to Daventry or Edgware Rd., 24 hour phone service at both shops: 01-723 4753 03272-76545.





CALLERS WELCOME Shops open 9.30 - 6.00. only £18.95

Price breakthrough

OUTSTANDING FEATURES DUAL TIME. Local time always visible and you can set and recall any other time zone (such as GMT). Also has a light for night viewing.

CALENDAR FUNCTIONS include the date and day in each time zone.

CHRONOGRAPH/STOPWATCH displays up to 12 hours, 59 minutes, and 59.9 seconds.

On command, stopwatch display freezes to show intermediate (split/lap) time while stopwatch continues to run. Can also switch to and from timekeeping and stopwatch modes without affecting either's operation.

ALARM can be set to anytime within a 24 hour period. At the designated time, a pleasant, but effective buzzer sounds to remind or awaken you!

Guaranteed same day dispatch. M16

Metal ELECTRONICS & TIME CENTRES

North & Midlands

67 High Street, DAVENTRY Northamptonshire

South of England 327 Edgware Road LONDON W.2

Telephone: (01) 723 4753 Telephone: 03272 76545

Practical WIRELESS

MARCH 1980 VOLUME 56 NUMBER 3 ISSUE 877

BRITAINS LEADING JOURNAL FOR THE RADIO & ELECTRONIC CONSTRUCTOR

Published by IPC Magazines Ltd., Westover House, West Quay Rd., POOLE, Dorset BH151JG

QUERIES

While we will always try to assist readers in difficulties with a *Practical Wireless* project, we cannot offer advice on modifications to our designs, nor on commercial radio, TV or electronic equipment. Please address your letters to the Editor, *Practical Wireless*, at the above address, giving a clear description of the problem and enclosing a stamped self-addressed envelope. Only one project per letter please.

Components for our projects are usually available from advertisers. A source will be suggested for difficult items.

SUBSCRIPTIONS

Subscriptions are available to both home and overseas addresses at £10.60 per annum, from "Practical Wireless" Subscription Department, Oakfield House, Perrymount Road, Haywards Heath, West Sussex RH16 3DH.

BACK NUMBERS AND BINDERS

Limited stocks of some recent issues of *PW* are available at 85p each, including post and packing to addresses at home and overseas.

Binders are available (Price £4.10 to UK addresses and overseas, including post and packing) each accommodating one volume of *PW*. Please state the year and volume number for which the binder is required.

Send your orders to Post Sales Department, IPC Magazines Ltd., Lavington House, 25 Lavington Street, London SE1 0PF.

All prices include VAT where appropriate. Please make cheques, postal orders, etc., payable to IPC Magazines Limited.

COPYRIGHT

© IPC Magazines Limited 1980. Copyright in all drawings, photographs and articles published in *Practical Wireless* is fully protected and reproduction or imitation in whole or in part is expressly forbidden.

All reasonable precautions are taken by *Practical Wireless* to ensure that the advice and data given to readers are reliable. We cannot however guarantee it and we cannot accept legal responsibility for it. Prices are those current as we go to press.

	NEWS & VIEWS
20	NewsNewsNews
30	PW QSL Card Announcement
31	Hotlines
31	Recent Developments in Electronics
25	
35	Kindly Note Burglar Alarms—3, January 1980
36	Special Product Report
- 50	Fluke 8022A Digital Multimeter
41	Letters
7.	Comments from PW readers
48	Production Lines
10	Information on the latest products
56	Radio Special Product Report
00	Yaesu FT-7B h.f. mobile transceiver—1
	FOR OUR CONCERNICEORS
	FOR OUR CONSTRUCTORS
22	PW "Nimbus"—1 M. Tooley & D. Whitfield
O magne	A modular 2-metre transceiver system
38	Model Radio Control—4 J. Burchell & W. S. Poel
	Electronic speed controller
42	Dual Trace Unit—2
ATTERIOR ST	Extend the facilities of your PW Purbeck Oscilloscope
52	Ideas Department
	Logic Lamp Dimmer. Signal Injector. Sound Effects Generator. Automatic Clock Dimmer
55	Tweeter Attenuator
~d.	Balance your home-built hi-fi speakers
68 V	A Battery Eliminator
22.25	
	GENERAL INTEREST
32	Hi-Fi Glossary—5
	All you wanted to know about hi-fi jargon
50	The Vintage Years of Radio
	A nostalgic look at the early days
63	IC of the Month
	The TL496 dual regulator
66	On the Air
	Amateur Bands
	Medium Wave DX
1	Short Wave Broadcasts
☆	FREE THIS MONTH
	PW Datacard—Resistors & Capacitors

Our April issue will be published on 7 March

(for details see page 37)

ELECTROVALUE CATALOGUE 10 HAD YOURS YET?

Our computer has already selected thousands of our customers to whom our new catalogue has automatically been sent. If you would like a copy too, simply send us your name and address. It's

FREE

(You don't even have to pay postage in U.K.)

IT'S A GOOD DEAL BETTER FROM ELECTROVALUE

We give discounts

on C.W.O. orders, except for a few items market Net or N in our price lists.

5% on orders, list value £10 or more

10% on orders list value £25 or more.

Not applicable on Access or Barclaycard purchase orders.

We pay postage in U.K.

on C.W.O. orders list value £5 or over. If under, add 30p handling charge.

We stabilise prices.

by keeping to our printed price lists which appear but three or four times a year.

We guarantee

all products brand new, clean and maker's spec. No seconds, no surplus.

 Appointed distributors for SIEMENS, VERO, ISKRA, NASCOM and many others.

OUR NEW CATALOGUE No 10

Full 128 pages. Thousands of items. Improved classification for easier selection. Valuable working information. Illustraations. Separate quick-ref price list.

ELECTROVALUE LTD

HEAD OFFICE (Mail Orders)

28(A) St. Judes Road, Englefield Green, Egham, Surrey TW20 0HB. Phone: 33603 (London prefix 87. STD 0784) Telex 264475.

NORTHERN BRANCH (Personal Shoppers Only) 680 Burnage Lane, Burnage, Manchester M19 1NA Phone: (061) 432 4945.

CHORDGATE LTD. SWINDON

SILICON TRANSISTORS FULL SPEC

TIP31B 25p comp. TIP32B 25p, 5 pairs £2.00 or 10 either type £2.00. 2N3707 gen. pur. NPN 10 for 50p. 2N5293 NPN 75V 4A TAB collector 20p 10 for £1.75. TIP34A PNP 60V 10A 40p 10 for £3. 1N914 25p 10 for 60p. BD525 30p comp. BD526 30p useful up to 50MHz. 5 pairs £2.50 10 either type £2.50.

Fairchild FND10 7 seg. displays 0.15" red common cathode 60p.

Pye dynamics thick film 1MHz clocking oscillator, 5 volt supply, drives 1 TTL loade 60p.

368.640KHz XTAL PCB MTG HCU÷ 2^{10} = 360HZ 75p.

444-8KHz XTAL wire end £1.95.

Beehive trimmer 3-30PF 10 for **50p.** 1-5-2-5PF min trimmer 5mm × 5mm HOR MTG **12p** 10 for £1.

Stettner 3-15PF CER trimmer 10mm dia. vert. MTG 15p 10 for £1.20.

Denco transistor 1FTs interstage 1FT13 60p. 1FT14 Det. output 60p 470KHz.

10 MFD 6.3V tantalum caps bead type 7p. 10 for 60p.

1 MFD 15V tantalum min caps 4mm \times 1·5mm 8p. 10 for 70p.

As above $2.2 \text{ MFD } 5\text{mm} \times 1.5\text{mm}$ 8p. 10 for 70p.

Colvern 1 watt wire wound pots 25R, 100R, 1K, 2K, 2.5K, 10K, 30K, 40p. 10 for £3. State value.

Electrolytic caps single end tag. 680 MFD 63V 60p. 4700 MFD 16V 60p. 6800 MFD 10V 60p. 15000 MFD 10V 60p. Screw terminal 4700 MFD 40V 60p.

6F10 stud rect. 100V P.I.V. 6A 25p. 4 for 80p.

LA4245 mullard core 15p.

Mullard pot cores. All supplied with data sheet. LA1 50p. LA2 60P. LA4 70p. LA7 80p.

28 PIN I/C holder 20p.

30 turret tags 50p.

500 OHM multi-turn PCB MTG pot 20p. 10 for £1.50.

Airflow Developments snail blower 110V 50Hz £4.50.

Citenco 48V motor with right angle drive geared for 4 R.P.M. torque 24 oz-ins. $\frac{1}{8}$ " round or for 5/32" square shaft £9.50.

Honeywell plastic snap panel MTG push button DP/CO switch, latch or non latch 15p. 10 for £1.25. State type.

Alma push button reed switch ideal for keyboard 30p. 10 for £2.50.

Min. glass reed switches 20mm length 10 for 60p.

Mercury battery 1.35V 1000 MA/H 16mm dia. 16mm high 15p. 10 for £1.20.

LM324N quad op-amp I/C **60p.** LM1303N sterio pre-amp I/C **60p.** SN76110 P.L.L. FM stereo mul-

tiplex decoder I/C 75p.

0.2" red LEDs 12p. 10 for £1.00. 0.125" red LED 12p. 10 for £1.00. 4.7V 400 MW zener 6p. 10 for 50p. 13V 400 MW zener 6p. 10 for 50p. Min cermet trimmers HOR MTG 220R and 10K 15p. 10 for £1.20. State value.

½W carbon resistors, 100 packed in manufacturers cartons. 15R, 39R, 47R, 150R, 560R, 2·K, 22K, 68K, 100K, 50p per carton. State value.

Resistor pack 200 assorted 70p.

Min electrolytic pack approx. 100 assorted values, few types unmarked 75p.

Waveform generator kit. PCB and all components to build 20Hz-20KHz generator with sine square and triangle outputs. 10-30V supply, complete with data sheet £9.95. (8038 Based).

For all above supplies add 35p post and packing. Orders over £4.00 post and packing inclusive.

Printed circuits detailed below add 35p post and packing 1-3 boards. Larger quantities post and packing inclusive.

PCB contains 2 IP 10W wafer switches. 2 \times 7440 I/C 2 \times 74141 I/C. Various logic I/Cs 1N4148s and over 50 components **70p.**

PCB with GEC G424 triac control I/C. 2 SGS transistors. Three 9 watt WW resistors and 12 other components supplied now with G424 data and application sheet £1.00.

PCB with 4×0.1 MFD 1000V caps 2 pre-sets, 1 bridge rect., $4 \times 1N4007$, 9 resistors 70p.

PCB with $2 \times 741.2N4921$ and over 40 other components and multiturn 20K pot **70p.**

PCB with 8 × BC107 8 × BCY70 4 pre-set pots and over 70 other components 80p.

PCB with 4 BD253A or 2N5838 (500V VCB 6A HFE 15) 5 wire wounds. Zeners diodes and 2 wound pot cores £1.00.

PCB with LM309 5 volt reg. 7 reed relays 45 logic I/Cs 8 voltage comparators $2 \times MJ410\ 200V\ NPN\ .2 \times 7490,\ 2 \times 7442\ SCRs,\ 4$ multiturn pots. Total of over 200 items £1.75.

Parcel of 1 each of above 7 PCBs £5.95. Post and packing inclusive.

Audio amp PCB with 2 × BFY50 1 BFX29 and output pair of 2N5293. 2N5293 rated at 36 watt max dissipation. Circ. dia. supplied £1.75 or 2 for £3.00. Post and packing inclusive.

Special bargain 10 Kilo inclusive of packing parcel of PCBs, resistors, capacitors, etc. etc. and items not listed above £5.50.

Avo in circuit transistor tester type TT169 complete in case with instructions for testing transistors diodes and SCRs £17.50. Excellent condition fully tested.

(Dept B.) 194 A DROVE ROAD, SWINDON, WILTS.

ALL OUR PRICES INCLUDE VAT

MORE BIG VALUE FROM YOUR TANDY STORE

1000 OHMS/VOLTS AC/DC 8 RANGES

Handy multitester for home and work-shop. Easy-to-read two colour 5cm meter, pin jacks for all 8 ranges. Reads AC and DC volts: 0-15-150 1000 DC current; 0-150 mA Resistance 0-100,000 ohms Accuracy: ± 3% full scale on DC ranges, ± 4% on AC ranges Complete battery. 22-027. REG. PRICE



6-DIGIT FREQUENCY COUNTER

Counts frequencies from 100 Hz to over 45 MHz with 100 mS gate time. Accuracy is 3 ppm at 25°C or less then ± 30 Mkz on 10 MHz! Overloadprotected 1-meg input. Sensitivity, 30 mV up to 30 MHz. 9V battery. 22-351. REG. PRICE

MULTITESTER

Dual FET imput for accuracy and minimum loading. 11.5cm mirrored scale. DC volts, 0-1-3-10-30-100-300-1000. DC current 0-100 a. 0-3-30-300 milliamp. Resistance 0-30-300-3k-301C-1 megaohm. 0-100-1k-10 IC-100K-3 megaohms. Req. 9V battery. 22-209



£29.95

TRANSISTORIZED. SIGNAL TRACER

Spot circuit troubles and check RF, IF and audio signals from aerial to speaker on all audio equipment. With 9V battery instructions 22-010.



DIGITAL IC LOGIC PROBE



Unique circuitry makes it a combined level detector, pulse detector and pulse stretcher. Hi-LED indicates logic "1". Lo-LED is logic "0". Pulse LED displays pulse transitions to 300 nanoseconds, blinks at 3 Hz for high frequency signals (up to 1.5 MHz). Input impedence: 300K ohms. With 36" power cables.

REG. PRICE £19.95

SIGNAL INJECTOR

For RF, IF, AF circuits. Maximum accuracy. Easy pushbutton operation. Needs two "AA" hatteries. 22-4033.

REG. PRICE £2.7

AC/DC CIRCUIT TESTER

Accuracy in 1-300 volts ranges. Safe in live/dead circuits. Needs two "AA" batteries. 22-4034.

REG. PRICE £1.99

REALISTIC DX 300


General coverage receiver. Quartz-synthesised tuning, digital frequency readout. 3-step RF Attenuator. 6-range preselector with LED indicators. SSb and CW demodulation. Speaker. Code oscillator. Batteries (not included) or 12V DC. 20-204.



DYNAMIC TRANSISTOR CHECKER

Shows current gain and electrode open and short circuit. Tests low, medium or high power PNP or NPN types. Go/no-Go test from 50mA on power types 22-024.

REG PRICE £9.95



VARIABLE POWER SUPPLY

Power project boards. IC's, other low-voltage DC equipment. Load regulation: less than 450mV at 1 amp at 24V DC. Ripple: less then 25mV. Maximum output current: 1.25 amps. Switchable colour-coded meter reads 0-25V. DC and 0-1.25 amps. Three-way binding posts take wires, banana plugs or dual banana plugs with 0.75" centres. For 220/240V AC.

REG. PRICE **£35.95**



specifically for or by Tandy at 16 factories around the world. The quality of our products has been achieved by over 60 years of continuous technological advancement

The largest electronics retailer in the world. Offers subject to availability. Instant credit available in most cases

OVER 170 STORES AND DEALERSHIPS NATIONWIDE.



at Tandy Dealers. Look for this sign in your area.



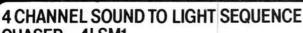
Access, Barclaycard and Trustcard welcome

STARCHASER 4000

THE NEW FOUR CHANNEL LIGHTING CONTROLLER

● 4 channels 750W each ● over 1000 different sequence patterns and effects ● 3 alternative sound triggers

A.G.C. ● simulated strobing ● zero reference triac £99.00 inc.VAT.



CHASER - 4LSM1 £22.95

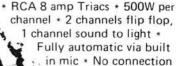
· RCA 8A Triacs · 1000W per channel . Switched master control for sound operation from 1/2W to 125W . Speed control for fixed rate sequence from 8 per minute to 50 per second • Full logic integrated circuitry with optical isolation for amplifier protection.

Front panel, size: 61/2"x 41/2". £7.75.



3 CHANNEL AUTO SOUND TO LIGHT

- AFL 6



to amplifier necessary.

£17.50

SEND FOR OUR FREE 28 PAGE CATALOGUE. PLEASE ENC LOSE A STAMP





TUAC Ltd., 119 Charlmont Road, SW17 Tel: 01-672 3137/9080 PRICE INCLUDES VAT. P+P FREE

TO ORDER BY POST, Make cheques/P.O.s payable to TUAC LTD. or quote Access/Barclaycard No. and post to TUAC LTD. 119 Charlmont Road, London SW17 9AB. We accept telephone orders from Access/Barclaycard Holders. Phone 01-672 9080.

TUAC MAIN DISTRIBUTORS (Callers Only)

Birmingham, George Matthews, 85/87 Hurst Street, (Tel: 622 1941).

London, Garland Bros., Deptford Broadway, (Tel: 01-692 4412). London, Session Music, 163 Mitcham Road, Tooting, (Tel: 01-672 3413) Mon-Sat 10am to 5,30pm. Closed Wed. Luton, Luton Disco Centre, 88 Wellington Street, (Tel: 411733). Manchester, A1 Music, 88 Oxford Street, (Tel: 236 0340). Middlesborough, Salcoglen, 43 Borough Road, (Tel: 242851). Watford, Component Centre, 7 Langley Road, (Tel: 45335)

SUPERSOUND 13 HI-FI MONO AMPLIFIER

A superb solid state audio ampli-fier. Brand new components throughout. 5 silicon tran-sistors plus 2 power output transistors in push-pull. Full wave rectification. Output approx. 13 Output approx. 13
watts r.m.s. into 8
ohms. Frequency response 12Hz 30KHz ±
3db. Fully integrated
pre-amplifier stage with

pre-amplifier stage with separate Volume. Bass boost and Treble cut controls. Suitable for 8-15 ohm speakers. Input for ceramic or crystal cartridge. Sensitivity approx. 40mV for full output. Supplied ready built and tested, with knobs, escutcheon panel, input and output plugs. Overall size 3" high > 6" wide > 71" deep. AC 200 250V. PRICE £18-40, P. & P. £1-35.



200 240V Mains oper-ated Solid State FM AM Stereo Tuner, Covering M.W. A.M. 540-1605 KHz VHF/FM 88-108 MHz.

91"d approx. LIMITED NUMBER ONLY at £29.00 + £1.65 P. & P.

HARVERSONIC MODEL P.A. TWO ZERO

An advanced solid state general purpose mono amplifier suitable

An advanced solid state general purpose mono amplifier suitable for Public Address system, Disco, Guitar, Gram, etc. Features 3 individually controlled inputs (each input has a separate 2 stage pre-amp.). Input 1, 15mV into 47k. Input 2, 15mV into 47k (suitable for use with mic. or guitar etc.). Input 3, 200mV into 1 meg. suitable for gram, tuner, or tape etc. Full mixing facilities with full range bass & treble controls. All inputs plug into standard jack sockets on front panel. Output socket on rear of chassis for an 8 ohm or 16 ohm speaker. Output in excess of 30 watts music power. Very attractively finished purpose built cabinet made from black vinyl covered steel, with a brushed anodised aluminium front escutcheon. For ac mains operation 200/240 volts. Size approx. 124in wide x 5in high x 7½in deep.

Special introductory price £29.00 + £2.75 carriage and

Special introductory price £29.00 + £2.75 carriage and

"POLY PLANAR" WAFER-TYPE, WIDE RANGE ELECTRO-DYNAMIC SPEAKER
Size 113" 14½" 1½" deep. Weight 190z. Power handling 20W r.m.s. (40W peak). Impedance 8 ohm only. Response 40Hz-20kHz. Can be mounted on ceilings, walls, doors, under tables, etc., and used with or without baffle, Send S.A.E. for full details. Only £8-80 each + p. & p. (one £1, two £1-25). Now available in 8" round version. 10 watts RMS 60Hz 20kHz £6.10

20K Hz £6-30.

P. & P. (one 72p, two 82p).

STEREO MAGNETIC PRE-AMP. Sens. 3mV in for 100mV out. 15 to 35V neg. earth. Equ. \pm 1dB from 20Hz to 20KHz. Input impedance 47K. Size 12° $2\frac{\pi}{2}$ ° \times $\frac{\pi}{2}$ ° H. £3-20 + 22p P. & P.

MAINS OPERATED SOLID STATE AM/FM STEREO TUNER



MHL.

Built-in Ferrite rod aerial for M.W. Full AFC and AGC on AM and FM.

Stereo Beacon Lamp Indicator. Built in Pre-amps with variable output voltage adjustable by pre-set control. Max o p Voltage 600m v RMS into 20K. Simulated Teak finish cabinet. Will match almost any amplifier. Size 8½ w + 4"h + 94" filampox

10/14 WATT HI-FI AMPLIFIER KIT

A stylishly finished monaural amplifier with an output of 14 watts from 2 EL84s in push-pull. Super reproduction of both music and speech with negligible hum. Separate inputs for mike and gram allow records and announcements to follow each other. Fully shrouded section, wanted output furnishment.

each other. Fully shrouded sec-tion wound output transform 2 independent volume controls, and separate bass and treble controls are provided giving good lift and cut. Valve line-up 2 EL84s, ECC83, EF86 and EZ80 rectifier. Simple intruction booklet 50p + SAE [Free with parts), All parts sold separately. ONLY 118-40, P. & P. £1-55. Also available ready built and tested £22-50, P. & P. £1-55.

STEREO DECODER MK.II

SIZE 1½" × 2.5/16" × ½" ready built. Pre-aligned and tested for 10-16V neg. earth operation. Can be fitted to almost any FM VHF radio or tuner. Stereo beacon light can be fitted if required. Full details and ns supplied £7-00 plus 22p P. & P. Stereo beacon light if

Mullard LP1159 RF IF module 470kHz £2-50 +P. & P. 22p. Full specification and connection details supplied.
Pye VHF FM Tuner Head covering 88-108MHz 10-7 MHz LF, output, 7.8V + earth, Supplied pre-aligned, with full circuit diagram with precision geard F.M. gang and 323PF + 323PF A.M. Tuning gang only £3-40 + P. & P. 40p.

VYNAIR & REXINE SPEAKERS & CABINET FABRICS app. 54 in. wide. Our price £2.30 yd. length. P. & P. 55p per yd. (min. 1 yd). S.A.E. for samples.

HARVERSONIC SUPERSOUND 10 10 STEREO AMPLIFIER KIT

A really first-class Hi-Fi Stereo Amplifler Kit. Uses 14 transistors including Silicon Transistors in the first five stages on each channel resulting in even lower noise level with improved sensitivity. Integral pre-amp with Bass, Treble and two Volume Controls. Suitable for use with Ceramic or Crystal cartridges. Very simple to modify to suit magnetic cartridge—instructions included. Output stage for any speakers from 8 to 15 ohms. Compact design, all parts supplied including drilled metalwork, high quality ready drilled printed circuit board with component identification clearly marked, smart brushed anodised aluminium front panel with matching knobs, wire, solder, nuts, bolts—no extras to buy. Simple step by step instructions enable any constructor to build an amplifler to be proud of. Brief specification: Power output: 14 watts r.m.s. per channel into 5 ohms. Frequency response: 43dB 12-15,000 Hz. Bass boost approx. to ±12dB. Treble cut approx. to —16dB. Negative feedback 18dB over main amp. Power requirements 35v. at 1-0 amp. Overall Size 12*w. 8*d. 24*h. Fully detailed 7 page construction manual and parts list free with kit or send 25p plus large S.A.E. AMPLIFIER KIT £6-20 P. & P. & P. & & SPECIAL OFFER—only £25-80 if all 3 items.

£6-20 P. & P. £1-05 £6-20 P. & P. £1-05

SPECIAL OFFER—only £25-80 if all 3 items ordered at one time plus £1-40 p. & p.

Full after sales service
Also avail. ready built and tested £32-20, P. & P. £1-65.

HARVERSONIC STEREO 44

HARVERSONIC STEREO 44
A solid state stereo amplifier chassis, with an output of 3-4 watts per channel into 8 ohm speakers. Using the latest high technology integrated circuit amplifiers with built in short term thermal overload protection. All components including rectifier smoothing capacitor, fuse, tone control, volume controls, 2 pin din speaker sockets & 5 pin din tape rec. play socket are mounted on printed circuit panel, size approx. 94" 24" 1" max. depth. Supplied brand new & tested, with knobs, brushed anodised aluminium 2 way escutcheon (to allow the amplifier to be mounted horizontally or vertically) at the amplifier to be mounted horizontally or vertically at only £10.40 plus 55p P. & P. Mains transformer with an output of 17v a/c at 500m/a can be supplied at £2.15 + 44p P. & P. if required. Full connection details supplied.

All prices and specifications correct at time of press and subject to alteration without notice.

PLEASE NOTE: P. & P. CHARGES QUOTED APPLY TO U.K. ONLY. SEND SAE WITH ALL ENQUIRIES.

HARVERSON SURPLUS CO. LTD. (Dept. P.W.) 170 MERTON HIGH ST.,

LONDON, S.W.19. Tel.: 01-540 3985 Open 9.30-5.30 Mon. to Fri. 9.30-5 Sat. Closed Wed. MON-SAT 9.30-6.00

C.T. ELECTRONICS (ACTON) LTD. Registered in England 1179820

267 & 270 ACTON LANE, LONDON W4 5DG 01-994-6275

TRANS	ISTO	RS	
AC128	30p	BFY51	24p
AC128/187		BU208	200p
Matched	60p	MJ2955	95p
AC187	30p	MPSA12	26p
AC188	30p	TIP29C	42p
AD149	-	TIP30C	48p
AD161/2	75p	TIP31C	49p
AF124	50p	TIP32C	53p ·
AF139	70p	TIP41C	88p
BC107	12p	TIP42C	90p
BC108	11p	ZTX300	15p
BC109	11p	ZTX500	15p
BC143	24p	2N2219	26p
BC147/8	9p	2N2222	18p
BC157/8	11p	2N2904	26p
BC182/4	11p	2N2906	21p
BC212/4	11p	2N3053	30p
BC547	11p	2N3054	65p
BC557	11p	2N3055	65p
BD131	42p	2N3702	100
BD132	44p	2N3704	
BD139	42p	2N3772	160p
BD140	44p	2N3773	180p
BFR39	28p	2N3820	39p
BED70	20-	2012821	550

VEROBOARD	
0-1 inch copper 2 \(\frac{1}{2} \times 3.75 \\ 2 \(\frac{1}{2} \times 5 \\ 3.75 \times 3.75 \\ 3.75 \times 5 \\ 17 \times 2 \\ 17 \times 3.75 \\ 17 \times 3.75	53p 62p 62p 69p 186p 240p
0-1 inch plain 2 \frac{1}{2} \times 3.75 3.75 \times 5 3.75 \times 17 0-15 inch copper	38p 59p 157p
2 \frac{1}{2} \times 3.5 2 \frac{1}{2} \times 5 3.75 \times 5 3.75 \times 17	47p 56p 78p 208p
VQ dip board Veropins for 0·1 or 0·15	117p 38p/100 69p
Small Vero plastic box $(5 \times 3\frac{1}{4} \times 1\frac{1}{2})$ Large Vero plastic box $(7 \times 4\frac{1}{2} \times 2\frac{1}{4})$ Verocases $(7\frac{1}{2} \times 5 \times 2\frac{3}{4})$	126p 351p
Veropins (0·1 pitch) Vero dip breadboard (3μ)	39p/100p 291p

TRANSFO	RMERS
6V 250mA 6-0-6 100mA 9-0-9 175mA 12V 130mA 12V 1A 12-0-12 300mA 15-0-15 400mA 17V 300mA 18V 2A 20-0-20V 1A 0-2-4-6-8-10V 5A 30-25-0-25-30 1-7A Small audio transformers	110p 120p 120p 75p 200p 140p 110p 150p 280p 250p 600p 500p
D.C. resistance ratios 150R:150R 120R:120R 8R:2R 500R:150R	R.S. 500VA isolating transformers 240V primary 110, 240V out. £15 each

BFR79		28p	2N38		55p
DIC	ODE	S			
AA21	7	10p	5A	100V	80p
BB20	5	35p	30A	50V	225p
BY10		12p	THY	RISTORS	
BY12	7	14p	TIC44	1	40p
BY23	8	40p	2N50	60	40p
BY18	2	110p	2N50	61	45p
IN40	01	7p	C106	В	35p
IN40	04	8p	C106	D	60p
IN40	06	8p	2N44	44	120p
IN40		9p	10A	400V Stud	1115p
IN54		14p	*BT1	06	100p
IN54		18p	TRIA		200
IN54		20p	6A	400V	70p
6A-20	2000	25p	8A	400V	80p
	200V	30p	10A	400V Stud	
	400V	45p	LED	2	ACCOUNT OF THE PARTY OF THE PAR
	GES		0.2 F	The second secon	13p
1A	100V	25p		Green	16p
1A	200V	30p		'ellow	23p
1A	600V	45p		5 Red	15p
214	100V	50p		5 Green	18p

8 - 8 500V	40p
32 · 16 350V	50p
32 - 32 450V	55p
50uF 450V	45p
600uF 300V	125p
400yF 350V	125p
1000/25 ax	30p
2200/25 ax	40p
4700/25 can	45p

COMPUTER GRADE

Large range higher values, ring for details

RESISTORS

100p 120p

2200/100

4700/75

CAPACITORS

		,,,_,		
ALUMINII (Ins) AB7 AB8 AB9 AB10 AB11 AB12 AB13 AB14 AB15 AB16 AB17 AB18 AB19	JM L 5 4 4 4 4 4 4 4 4 3 6 6 7 7 8 10 112 112	W124 1414 255 2 4 5 6 7 4 5 8	H1977221223333333	Each .70 .70 .70 .70 .85 .70 1.00 1.55 1.75 1.75 2.40
BLUE REX RB1 RB2 RB3 RB4 RB5	61/2 8 9 11	4½ 5 5 6 7½	2 ½ 3 3 ½ 4 4 ½	1.45 1.70 1.80 2.40 2.70
	(Ins) AB7 AB8 AB9 AB10 AB11 AB12 AB13 AB14 AB15 AB16 AB17 AB18 AB19 BLUE REX RB2 RB3 RB4	AB7 5½ AB8 4 AB9 4 AB10 4 AB11 4 AB12 3 AB13 6 AB14 7 AB15 8 AB16 10 AB17 10 AB17 10 AB17 10 AB18 12 AB19 12 BLUE REXINE COVEF RB1 6½ RB2 8 RB3 9 RB4 11	(Ins) L W AB7 5½ 2½ AB8 4 4 AB9 4 2½ AB10 4 5½ AB11 4 2½ AB11 4 2½ AB13 6 4 AB13 6 4 AB14 7 5 AB15 8 6 AB16 10 7 AB17 10 4½ AB18 12 8 BLUE REXINE COVERED RB1 6½ AB1 AB1 6½ AB1	(Ins) L W H AB7 5½ 2½ 1½ AB8 4 2½ 1½ AB9 4 2½ 1½ AB10 4 5½ 1½ AB11 4 2½ 2 AB12 3 2 1 AB13 6 4 2 AB13 6 4 2 AB15 8 6 3 AB16 10 7 3 AB17 10 4½ 3 AB18 12 5 3 AB19 12 8 3 BLUE REXINE COVERED B1 6½ 4½ 2½ BB2 8 5 3 BB3 9 5 3½ BB4 11 6 4

BOXES

4A	100V	70p	0-125 Green 0-125 Yellow	25p	
LIN	IEAF	RS			
CA30	20	200p	TBA810	110p	
CA31	30	95p	TBA820	90p	
CA31	40	45p	•741	18p	
LM30	1	30p	*725	200p	
LM30	8	60p	*555	25p	
LM32	24	53p	•747	86p	
LM380		100p	REGS		
LM39		70p	7805	85p	
MC1		120p	7905	95p	
MC1		140p	7812	85p	
MC1		140p	7812	95p	
MC1		40p	LM309	150p	
	5013N	140p	LM326	150p	
	6110	100p	LM723	40p	
	6660	60p		406	
SN7		100p	ZENERS		
TAAS	550	40p	400mW		
TAAE	321	200p	(BZY88 etc)	10p	
TAAT	700	275p	1-3W (BZX61)	16p	

Metal Oxide 2% 4p TRA (¼W) 4p TRS (½W) 4p TRB (1W) 12p Discount on 100's/1000's PT10/15 horiz/vert presets 10p PT10 cermets 15p Plessey MPD moulded track presets 15p Bourns trimpots, all values 50p Midget pots log/lin 30p Double gang pots 65p Switched pots 50p Double gang switched 95p 1W wirewound pots 40p 3W wirewound pots 60p 5W wirewound pots 80p		
TR5 (\(\frac{3}{2}\W\) TR6 (\(\frac{1}{2}\W\) TR6 (\(\frac{1}{2}\W\) TR8 (\(\frac{1}{2}\W\) TR8 (\(\frac{1}{2}\W\) 12p	A D B D D D D D D D D D D D D D D D D D	4
TR6 (1W)		
TR8 (2W) Discount on 100's/1000's		
Discount on 100's/1000's		
PT10/15 horiz/vert presets 10p	TR8 (2W)	12p
PT10 cermets 15p	Discount on 100's/1000's	
Plessey MPD moulded track presets 15p	PT10/15 horiz/vert presets	10p
Bourns trimpots, all values SOp	PT10 cermets	15p
Midget pots log/lin 30p Double gang pots 65p Switched pots 50p Double gang switched 95p 1W wirewound pots 40p 3W wirewound pots 60p 1 Q to 100K	Plessey MPD moulded track presets	15p
Double gang pots Switched pots Double gang switched 1W wirewound pots 3W wirewound pots W wirewound pots To 100K	Bourns trimpots, all values	50p
Double gang pots Switched pots Double gang switched 1W wirewound pots 3W wirewound pots 40p 60p 1 \(\) to 100K	Midget pots log/lin	30p
Switched pots Double gang switched 1W wirewound pots 3W wirewound pots 40p 60p 1 \(\int \) to 100K	Double gang pots	65p
Double gang switched 1W wirewound pots 3W wirewound pots 60p 1 Q to 100K		50p
3W wirewound pots 60p 1 12 to 100K		95p
	1W wirewound pots 40p	
	3W wirewound pots 60p 1 () to 1	00K
	SVV Wirewoulid pots	

Switch cleaner 702	80p
Electrotube plus 2X	45p
Dolo etching pens	100p
Solda mop	60p
Anti static (702)	45p
500g Ersin Multicore 60/40	600p
Antex 25W, 15W CCN Irons	415p
Antex bits for above	60p

SERVICE AIDS AND CONNECTORS

I.C. SC	OCKE.	ГS		
8 pin	13p	Linears		
14 pin	14p	741	15p	
16 pin	15p	555	25p	
18 pin	28p	LM301	30p	
22 pin	30p	LM380	100p	
28 pin	40p	LM3900	100p	
40 pin	50p	CA3140	50p	
. о р	000	78 regs	85p	
Integrated (Circuits	79 regs	95p	
All standard		TBA800	100p	
in stock.		TBA810	110p	

TBA800

10W Studs

ı						
١	4000UB	0.17	40278	0.44	4075B	0.20
١	4001UB/B	0.17	40288	0.77	4076B	1.17
١	4002UB/B	0.17	40298	1.03	4077B	0.39
4	4006B	1.04	40328	0.89	4078B	0.20
I	4007UB	0.18	40348	1.71	4081B	0.20
I	40088	0.87	40408	0.97	4082B	0.20
١	4011UB/8	0.18	40438	0.88	40938	0.80
I	4012UB/B	0.20	40448	0.84	40160B	1.19
١	4013B	0.43	4049UB	0.50	401618	1.19
I	4014B	0.83	40508	0.43	401628	1.19
ı	4015B	0.83	4051B	0.82	40163B	1.19
1	4016B	0.48	40528	0.82	401748	0.85
ı	40178	0.79	4053B	0.82	40175B	0.86
ı	40188	0.83	40668	0.55	401948	1.19
ı	4020B	1.11	40688	0.20	4510B	1.01
I	40218	0.90	4069UB	0.20	4511B	1.25
I	40228	0.82	40708	0.46	4512B	0.91
I	4023UB/B	0.18	40718	0.20	45168	1.01
1	40248	0.70	40728	0.20	45188	0.97
1	4025UB/B	0.20	4073B	0.20	45288	0.80

CMOS

SPECIAL **PURCHASES**

D25 multiway connectors, brand new, with shells £1.50p each 3y Veroracks with guides and connectors £6 each 5y Veroracks with guides and connectors £15 each 5V 6A switched mode PSU's by Zirkon, brand new and bored 4-16 volt switched mode variable PSU's by Zircon, brand new with manual £18 Lambda 5V 3 1 A min. spec. PSU's, the best, brand £15 each

new with manuals

All prices NET - Add VAT at 15% MAIL ORDER minimum goods £5.00 + postage & add VAT on total

Prices may be revised without notice - Please phone for confirmation, stocks & postage.



Build the World Famous
CHROMA~CHIME



This kit has been carefully prepared so that practically anyone capable of neat soldering will have complete success in building it. The kit manual contains step by step constructional details together with a fault finding guide, circuit description, installation

details and operational instructions all well illustrated with numerous figures and diagrams.

Handsome purpose built ABS cabinet

Easy to build and install

- Uses Texas Instruments TMS1000 microcomputer
- Absolutely all parts supplied including I.C. socket
 Ready drilled and legended PCB included
- Comprehensive kit manual with full circuit details
- No previous microcomputer experience necessary
- All programming permanently retained is on chip ROM
- Can be built in about 3 hours!
 Runs off 2 PP3 type batteries
- Fully Guaranteed
- * Save pounds on normal retail price by building yourself.

TMS 1000N

 MP0027A Micro-computer chip available separately if required. Full 24 tune spec device fully guaranteed.

This unique chip can be used not only for electronic door chimes but for other projects requiring musical output: Newlow price only

Car Horns Musical Boxes Amusement Machines Alarms

Public Address etc

£4.95

and data supplied with device! (Or 30p separately)

ALL CHROMATRONICS PRODUCTS SUPPLIED WITH MONEY BACK GUARANTEE PLEASE ALLOW 7-21 DAYS FOR DELIVERY

Please send				EI .		-
TO: CHROM	ATRONICS	, RIVER	VVAY, HA	RLOV	V, ESSE	Χ.
NAME						_
ADDRESS_						
					-	-
l enclose ch or debit my		The second second	CARD a	ccoun	it no.	
		The second second	CARD a	ccoun	it no.	

CHROMATRONICS



STYLING DESIGN * ALL NEW
UNUSED COMPONENTS
WAS WATT OUTPUT **READY
ETCHED & PUNCHED P.C.B.
**INCORPORATES
SUPPORT SIGN COMPONENTS PRESSION CIRCUITS

L 200 LW 1200 1300 1500 1900 m

The pack contains all the electronic components to build the radio, you supply only the wire and solder as featured in the Practical Electronics March issue.

The P.E. Traveller features pre-set tuning with five push button options, black illuminated tuning scale, with matching rotary control knobs, one, combining on/off volume and tone-control, the other for manual tuning, each set on wood simulated fascia.

The P.E. Traveller has a 6 watts output, negative ground and incorporates an integrated circuit output stage, a Mullard IF module LP1181 ceramic filter type, pre-aligned and assembled and a Bird pre-aligned push button tuning unit. The P.E. Traveller fits easily in or under dashboards. Complete with instructions

CONSTRUCTORS PACK 7A Suitable stainless steel fully retractable locking aerial and speaker (approx 6" x 4") is

available as a kit complete. £1.95 Per Pack, p & p£1.00 Pack 7A may only be purchased at the same time as Pack 7.



323 EDGWARE ROAD, LONDON W2. For Personal Shoppers Only. 21B HIGH STREET, ACTON W3 6NG. Mail Order Only. No Callers.

Mon-Sat 9.30am-5.30pm Closed Thursday



An opportunity to buy a 10 watts per channel stereo amplifier kit which is suitable for use with a ceramic cartridge. The amplifier utilises proven Mullard modules and is available at a very competitive price. The amplifier kit comes complete with instructions and includes: a Mullard LP1183 stereo preamplifier module, two LP1173 power amplifiers with integral heatsinks, a power supply, 20bel networks, front and back mounting panels, a finished fascia panel, all contol potentiometers (bass, treble, volume and balance) switches, input, output and headphone sockets, wire, and an easily assembled wrap around cabinet to house the limished unit.

Size approximately 914" x 814" x 4" p&p £225 £12.2

p&p £2.25 £12.25

50 WATT MONO DISCO AMP £30.60



Size approx 13%" x 5%" x 6%" 50 watts rms. 100 watts peak output. Big features include two disc inputs, both for ceramic cartridges, tape input and microphone input. Level mixing controls fitted with integral push-pull switches. Independent bass and treble controls and master volume



20 x 20 WATT STEREO AMPLIFIER

Viscount IV unit in teak simulate cabinet Silver finish rotary controls an pushbuttons with matching fascia, red mains indicator and stero jack socket pushbuttons with matching fascia, red mains indicator and stero jack socket Functions switch for mr. magnetic and crystal pickups, fage tuner and auxiliary Rear panel features fuse holder. DIN speaker and input sockets 20 × 20 watts RMS 40 × 40 watts peak for use with 8 to 15 ohm speakers \$20 × 20 watts \$20 × 24 \times \frac{1}{2} \times 10 \times aport \times \times \times \frac{1}{2} \times \frac{1}{2}



PACK 1 2 x LP1173 10w RMS output power aúdio amp modules. - 1 LP1182/2 Stereo pre amp for ceramic and auxiliary imput OUR PRICE p+p £1 00

PACK 2 2 x LP1173 10w RMS output power audio amp modules + 1 LP1184/2 Stereo pre amp for magnetic, ceramine and auxiliary illus. DUR PRICE £7.65 p-p £1.00

ACCESSORIES Suitable mains power supply parts, consisting of mains transformer, bridge rectifier, smoothing capacitor and set of rotary mains transformer, bridge rectifier, smooth stereo controls for treble, bass, volume and balance £3.00 plus £1.50 p&p

Two Way Speaker Kit Comprising of two 8" x 5" approx. 4 ohm bass and two 3%" 15 ohm mid-range tweeter with two cross-over capacitors AVAILABLE ALSO TO PURCHASERS OF THE 10 + 10 AMPLIFIER KIT Per stereo pair £4.05



323 EDGWARE ROAD, LONDON W2 21 HIGH STREET, ACTON W3 6NG

ACTON: Mail Order only, No callers
ALL PRICES INCLUDE VAT AT 15%
All items subject to availability. Price correct at
and subject to change without notice.
All enquires Stamped Addressed Envelope NOTE: Persons under 16 years not served without parent's au

30x30 WATT AMPLIFIER IN KIT FORM

For the experienced constructor complete in every detail, same facilities as Viscount IV. but with 30x30 output 60x60 watts peak for use with 4 to 15

ohms speakers £31.50 p&p

EMI SPEAKER BARGAIN Stereo pair 350 kir System consists of 13" x 8" approx woofer with rolled surround, 2";" approx Audax invecter, crossover, components and circuit diagram. Frequency response 20 Hz to 20 KHz. Power handling 15 watts All 20 watts All 20 watts max 8 ohm impedance

£18.25 Per stereo pair £3.65 p&p

Belt drive chassis turntable £25.50 unit semi-automatic cueing device p&p £2.60 Shure M75 6 Magnetic Cartridge



BSR Manual single play record deck with auto

return and cueing lever fitted with steres ceramic cartridge 2 speeds with 45 i p m OUR PRICE £12.25 p&p



Ariston pick-up arm manufactured in Japan.

Complete with headshell. Listed price over £30.00

OUR PRICE

Personal Shoppers EDGWARE ROAD LONDON W2 Tel: 01-723 8432. 9.30am-5.30pm. Closed all day Thursday ACTON: Mail Order only. No callers GOODS DESPATCHED TO MAINLAND AND N. IMELAND ONLY.



MAIL ORDER DEPT.

CRESCENT RADIO LTD

1 ST. MICHAELS TERRACE, WOOD GREEN. LONDON N22 4SJ. 01-888 3206



"FLIP" PUSH BUTTON HEADS OR TAILS
Complete kit and full instructions supplied A pocket game, easy to build and great to play KIT PRICE = £5 .25 + 15% VAT. Post free.

75 OHM 21" (57mm) LOUDSPEAKER BARGAIN This ever popular many project loudspeaker Only while stocks last. 90p + 15% VAT each.



U.S.A. COAXIAL CONNECTOR Standard coaxial male plug PL259

Price 50p + 15% VAT

PSI STABILIZED



240v AC input: Outputs:- 3, 6, 7.5 and 9 volts DC at maximum 400 ma. Three switches:- On-Off. Polarity Reversing and Voltage Change. Regulated to supply exact marked voltages from no load up to maximum current. Dimensions:- $5 \times 3 \times 2_2^4$ in-

Only £7 + 15% VAT.

MOBILE PA. MICROPHONE



For all outdoor P.A. Work. **50K ohms.** On-off switch and volume control. Complete with curly lead. Incorporates unique built-in unwanted noise rejection mechanism. Price = **£9** + 15% VAT.

3 KILOWATT PSYCHEDELIC
LIGHT CONTROL UNIT
1000W lighting per channel, max.
A schannel sound to light unit housed in a
3 channel sound to light unit housed in a
4 channel Le. Bass, middle and treble.
Full instructions make this unit easy to connect to your present amplifier.
S.A.E. for spec sheet.
Still only £20.00 + 15% VAT.

CR. 4110. DESOLDERING PUMP ONLY ES

4

15% VAT High suction pump with automatic ejection. Knurled, anti corrosive casing. Teflon

nozzle. CR. LV1. 12v DRILL £12-00p.



15% VAT

BRITISH MADE "Versadrill", 12 volts DC. Compact battery operated power tool, suf-ficiently powerful to perform all the operations associated with 240v drills. Dimensions:- 150 x 50mm (dia.)

· C.180-'KEYNECTOR' MAINS CONNECTOR

Essential equipment for the showroom, workshop, factory, laboratory, home and hobby bench, the 'Keynector' provides quick, efficient and safe temporary mains connection.



FOOTSWITCH C.338 5 amp. Non-slip

250v, 5 anp. Non-slip base. Lead with 2-5mm plug. Body dims:- 88 x 66 x 25mm. × 25mm. £3-75 · 15% VAT




P & P. Orders up to £5, add 30p. Orders £5-£10, add 50p. All orders over £10 post free! Please add V.A.T. as shown. S.A.E. with all enquiries please.



Personal callers welcome at: 21 Green Lanes, Palmers Green N13. Also 13 South Mall, Edmonton Green, Edmonton.

OHIO SCIENTIFIC SUPERBOARD 2



* * * * * * * * * 50Hz model for British TV sets. Full key board and cassette interface and uses your TV as a VDU. 8k basic. 4K ram. Fully assembled £188 - 15% VAT, post free.

assembled £188 - 15½ VAT, post free.

SINCLAIR PRODUCTS

FMZ00 E51.95, case £3.40, adaptor £3.40, connector kit £11.27. Microvision TU-91.44, mains adaptor £6.88. PDM35 £29.76, mains adaptor £3.40, case £3.40, DM350 £71.82, DM350 £102.17, DM235 £51.95. Accessories for all 3 models-rechargeable batteries £7.99, mains adaptor/charger £3.94, case £8.90, Enterprise prog calculator £19.95. New SC110 10MHz oscilloscope £144.95.

COMPUTER GAMES COMPUTER GAMES
Chess champion 6 £49.95. Chess challenger
7 £84. Voice chess challenger £227.95.
Chocker challenger 2 £46. Checker
challenger 4 £84. Star chess £62. Grandstand video entertainment computer £79.95.
Videocarts £12.60. Philips G7000 Videopak
home computer £149. Videopaks £12.95.
Atari Videocomputer £147. Cartridges
£14.85 (except chess £43.95 and backgammon £33.95).

TV GAMES
Tank battles kit £8.34, AY-3-8500 chip £3.00 kit £4.26. Stunt cycle AY-3-8760 chip £13.71, kit £4.95. 10 game paddle 2 AY-3-8600 chip £10.25, kit £7.03. Racing car chip AY-3-8603 £13.63. Modified shoot kit £5.28. Bitle kit £5.27. Colour generator

kit £9.05.
MAINS TRANSFORMERS 6-0-6V 13a £2.60, 9-0-9V 75ma 76p, 1a £2.22, 2a £3.13, 12-0-12V 100ma 92p, 1a £2.80, 15-0-15V 1a £3.15. JC12 AND JC20 AMPLIFIERS

JC12 AND JC20 AMPLIFIERS
Integrated circuit audio amplifier chips with data and printed circuits. JC12 6 Watts E2.08. JC20 10 Watts E3. 4.:
CONTINENTAL SPECIALITIES
EXP300 16.61 EXP350 C3.62. EXP325
E842 EXP650 E4.14. EXP4B E2.64. LP2

£20.70. PRINTED CIRCUIT MATERIALS PC etching kits:- economy £2.42, standard £4.46, 40 sq ins pcb 45p. 1 lb FeC1 £1.30. Etch resist pens:- economy 50p, dalo 84p. Drill bits 1/32" or 1mm 30p. Etching dish 92p, Laminate cutter 90p.

S-DECS AND T-DECS S-Dec £3.79. T-Dec £4.59. u-DecA £4.69. u-DecB £7.16. BATTERY ELIMINATORS

BATTERY ELIMINATORS
3-way types with switched output and 4 way multi-jack: 3/43/6V 100ma £2.39. 6/73/9V 300ma £3.14. 100ma radio types with press stud connectors 9V £3.57. 6V £3.57. 4½V £3.57. 9-9V £4.79. 6-6 £4.79. 4½-4½V 100ma with 5-pin din plug £3.57. 100ma with 5-pin din plug £3.57. 200 \$1.50 \$

Stabilized type (2-9)-35 convertors 12 vd. et al. (2-9)-36 convertors 12 vd. (2-9)-36 convertors 43 vd. (2-9)-36 convertors 12 vd

SWANLEY ELECTRONICS DEPT PW, 32 Goldsel Rd., Swanley, Kent BR8 8EZ.

Callers by appointment only. Please add 30p to the total cost of your order for postage. Prices include VAT unless stated. Lists 24p post free. Overseas customers deduct 13%. Official credit orders welcome.



atronics SPECIAL ~~~~ COMPONENT PRICES 7400 TTL and LS LS 19p 19p 21p 21p 14p 15p 15p 16p 32p 18p 15p 23p 26p 59p 17p 33p 40p LS #td N 64p 35p 30p 56p 59p 101p 73p 64p 85p LS 7400 7402 7403 7404 7406 7408 7410 7411 7412 7414 7420 7421 7427 7428 7430 7432 7440 7442 7447 7473 7474 7475 7485 7486 7490 17p 29p 19p 62p 62p 34p 37p 83p 105p 35p 35p 33p 106p 74121 74123 74126 74132 74145 74153 74157 74161 74163 74164 74165 85p 23p 21p 74p 74180 74188 74192 74193 74195 74196 74221 43p 21p 101p 106p 64p 85p 85p 21p 117p 112p All our i.c.s are brand new, fully guaranteed, mostly National s Quantity discounts: £10 less 10%, £20 less 20%. RINTEGRA TAD100 TBA120 1DA440 UL914 555 Timer 710 Op Amp 741 Op Amp 78L08 7805 7812 CA3046 CA3046 LM309K LM342/6 LM380 LM1889 LM3900 SL301 SL439 SL610C SL611C SL611C SL612C £3.86 £4.60 £11.05 £8.15 £4.15 £3.15 £4.80 £1.00 £1.60 £1.60 £2.50 £2.35 £2.95 £2.93 £1.60 £2.40 £2.27 £5.12 £2.02 65p £1.16 £3.05 93p £2.35 £2.50 £3.10 £3.10 SL623C SL624C SL630C SL640C SL641C SL1496 SL1610 PECIAL FUNCTION I.C.s ICM 7208 7 digit 2MHz Frequency Counter ICM 72160 8 digit 10MHz Frequency Counter ICM 7226A 8 digit 10MHz Frequency Counter ICM 7226A 8 digit 10MHz Frequency Counter SF96364E VDU 16 Lines, 64 characters/line AY5-1013-UART 2102/26028-1024 Bit Memory 2102-18 500nS version of 2102 2112-2-4×256 Bit Memory ALL PRICES INCLUDE VAT but please add 30p min. postage. Access and Barclaycards welcome CATRONICS LTD. (Dept. 83) COMMUNICATIONS HOUSE, 20 WALLINGTON SQUARE, WALLINGTON, SURREY SM6 8RG Phone: 01-669 6700. Mon.-Fri. 9 a.m.-5.30 p.m. Sats. 1 p.m.

WAVEMETER Adm pattern LF wavemeter covers 10 to 30Kc in two ranges uses two plug in coils with direct calibration, absorption type with lamp ind. Also contains Tx 1100pf tuning cond this can be rebuilt for other capacities and spacings, the two coils contain large amount of silk covered copper wire all contained in polished wood case size $12 \times 7 \times 9\frac{1}{2}$ " £10.50.

AMPLIFIER MODULE self contained plug in unit provides var gain up to 500 DC coupled, contains mains trans providing stab +20 & -20v supplies, good selection of 1% res, trim pots, transistors etc standard 230vI/P £5.50.

U.H.F. RX ASS single chan crystal controlled with crystal for 243Mc/s dual conversion IFs 20.5 & 2Mc/s 11 min valves low imp O/P reqs 200v HT & 6.3 size $9\times4\frac{1}{2}\times4''$ new cond £16.50.

POWER UNIT INVERTOR special purpose unit for 115v I/P contains 6 pot cores FX2240/42/43 types, 2x HV TO-3 power transis, 4x 400v 3 amp diodes, 8x BC107, 2x BFY52 (types may vary) 2x Thyristors inc 4 amp type, 3x 20mm panel fuse holders, elec conds, res, swt & zener diodes etc all in screened case size $9 \times 3\frac{1}{2} \times 4''$ with circ £4.50 or 2 for £8.

RECORDING TAPE 1" by Ampex 3600 ft on 101" spools new £7.50.

RECEIVER UNIT small high performance Rx uses 7 min valves covers 2.5 to 20 Mc/s in 3 bands as RF stage, BFO, Volt Stab. with O/P for HR or Crystal phones direct feq cal with gearded drive size $5 \times 3\frac{3}{4} \times 3\frac{1}{2}$ " these req ext supplies of 180v DC HT 40Ma & 6.3v AC 1 amp supplied tested with circ & notes no ext case £25.

TRANSMITTER ASS 2/8Mc/s low power contains 500Ua meter, tuning cond, coils, swts, terminals etc complete in case with circ less valves £5.50.

MAINS TRANS 200/250v Pria Sec 340-250-0-250-340v at 210Ma LTs 6.3v at 5 amps twice & 5v Ct at 5 amps size inc term $5\frac{1}{4} \times 4\frac{3}{4} \times 6$ " these will do 700v DC at 250Ma with no LT load new boxed £9.50.

RECEIVER UNIT small battery operated covers 2 to 8Mc/s in two band 4 valve superhet plus BFO in case direct freq cal O/P for low or high res phones with circ regs 135v HT & 1.5v DC LT £13.50.

AUDIO TEST SET CT373 bench test set comprises AF Osc 17C/S to 170Kc, AF VTVM & Distortion meter new cond further spec on request f65.

CRYSTAL UNIT dual 1 Mc/s & 100Kc with suggested circ £2.80.

STANDARD CELLS by Muirhead 1.01859 volts tested £5.75 H.F. RX R4187 & CONTROL BOX crystal controlled 24 chan Rx covers 2.8 to 18Mc/s intended for remote control dual conversion Rx with 2 RF stages, BFO, ML etc 15 miniature valves regs ext supplies of 19 & 24v DC supplied with circs notes & suggested mods £25.

TAPE RECORDERS ex American services for 115v 50c/s supply 19" rack mounting uses $\frac{1}{4}$ " tape as 3 heads, 3 motors with servo controlled capstan drive speed $3\frac{3}{4}$ " takes $7\frac{1}{2}$ " spools, level meter, all controls on front panel weight about 30Kg valve amps 8 or 600 ohm 0/P 600 ohm I/P £36.

HEAVY DUTY SLIDE RESISTORS 1 ohm 12 amps £5.75.

METERS 2" dia 0 to 40 amps DC with shunt £3.

AUDIBLE WARNING UNIT small warning unit for use on 12v DC size $1\frac{1}{2}$ " dia about 8000c/s new £1 ea or 2 for £1.70.

HELIPOT DIALS two types 10tr to fit 3/8th bush $\frac{1}{4}$ " shaft £1.50 also 15tr type with lock by Beckman £2.50 Helipots 100K & 30K £1 ea or 50p ea if ordered with Dials.

METERS panel mounting type all moving coil 2 & 3" types 4 different for £4.

IND UNIT 100 special test set contains meter 5-0-5 Ua with linear scale 3" dia in deluxe carrying case size $10 \times 8 \times 7\frac{1}{2}$ " with terminals etc £8.50.

BLOWER UNITS heavy duty single ended outlet $2\frac{1}{2} \times 3\frac{1}{2}$ for 240v supply req ext cond new £11.50.

MAINS TRANS general purpose type 240v pria sec tapped 0, 12, 15, 20, 24 & 30v at 1 amp £3.50 or 2 amp type £4.60. Miniature types 9+9 or 15+15 or 20+20v all 3 Va per winding £2.40 ea all new.

FANS EXTRACTOR 230v 6" dia mount flange 7×8 " new ex Adm 67.50.

ARMY RECTIFIER UNITS 200/250v I/P gives O/Ps of 12v DC at 3 amps twice complete in metal case okay for battery charger £13.

TRANSISTOR INVERTORS 12v DC I/P O/P 180v at 40 Ma or 425v at 120Ma DC also 6.3v DC 2.5 amps in case size $5\times4\times3''$ tested with circ £10.50.

Above prices include VAT & Carriage Goods ex equip unless stated new.

S.A.E. for enquiry or List 24.

A. H. SUPPLIES

122 HANDSWORTH RD, SHEFFIELD S9 4AE Phone 444278 (0742)

CASIO WATCHES THE NEXT STEP FORWARD IN TIME. NEW LITHIUM BATTERIES LASTING UP TO 5 YEARS

LATEST MODEL 83QS-27B

Displays hours, minutes, seconds, date AM/PM or Hrs, mins, secs Alpha day date AM/PM with automatic 28-30-31 day calendar, 4 year battery, 1/10th sec chronograph to 12 hrs with net, lap and 1st and 2nd place times. 24 hour alarm, stainless steel encased, mineral glass, water resistant to 68tt, optional hourly chime facility. Illustrated.



ONLY £26.95

810S-33B as above with 5 year battery, plated case, water resistant to 66ft, 1/100th second chronograph 12 or 24 hour display, 24 hour alarm with chime facility

26.95

81CS-33B as above two models with all stainless steel case. Water resistant to 100ft, mineral glass, accuracy ± 10 seconds per month.

ONLY £33.95

OTHER MODELS FROM THE CASIO RANGE

F8C time in 6 digits hour, mins, secs, with date and day AM/PM display, three year battery. Illustrated.

F200 similar to F8C with month and date display. Stopwartch. 1/100th second net and lap times, 1st. 2nd places only f14.95 950S328 hours, mins, secs. chrono £21.95 950S318 hours, mins, secs. chrono £21.95 95CS318 hours, mins, secs. chrono £21.95 95CS318 hours, mins, secs. chrono £21.95 95CS318 hours, mins, secs. chrono £28.95



ALL OTHER CASIO WATCHES P.O.A.

SEIKO WATCHES CURRENT MODELS minimum 25% discount

TERMS OF BUSINESS: please note all Casio products price includes VAT, P&P and insurance. Please send cheque/P.O. made payable, 8. Bamber Electronics. C.O.D. by phoning (0353) 860185. Callers welcome Tues-Sat 9am-5pm.

CASIO POCKET AND CLOCK CALCULATORS

AQ2000 calculator with clock in hours, minutes, seconds, stopwatch calander alarm, also countdown alarm. 1 year battery life. £23.95

MELODY 80 calculator with clock. Hours, minutes, seconds, calander, stoowatch, alarm buzzer and musical alarm. 1 year battery life, £22.95

CQ82 executive desk calculator, clock with multi function alarm.
Battery life 1 year continuous.

FX80 scientific 39 functions 8 digit 4000 hour battery life. £14.95

FX68 scientific card 39 functions with 500 hours battery life. £18.95

FX2600 ultra slim scientific 6 + 2 LCD 43 functions, latest model, non volatile memory. £18.9!

FX3200 ultra slim scientific 10 digit 43 functions, latest model, nonvolatile memory. £20.95

FX310 ultra slim scientific 6+2 LCD 50 functions, latest model. £16.95

FX510 ultra slim scientific 10 digit 50 functions, latest model. £18.95

CASIO SCIENTIFIC PROGRAMMABLES

FX501P Worlds first LCD pocket sized complete programmables. Uses algebraic computer language, has 128 steps with 11 memories. Optional FAI program adaptor available, Permits programs to be recorded on standard tape cassette recorder and stored for re-entry when required. FAI adaptor also contains a music switch which converts calculator into musical synthesizer. Keys 1-8 contain pre-programming for a full musical octave. Calculator has automatic power off after 14 minutes non-use. With the program stored in 11 non-volatile registers. Complete with wallet:

FX502P as above with 256 steps and 22 memories.

PRICES FX501P £52.95 FX502P £72.95 FA1 Adaptor £18.95

BUMPER 1980 CATALOGUE

A selection of items below from our 1980 catalogue. The products we stock are by:

EAGLE, WELLER, DRAPER, SPIRALUX, KNIPEX, SERVISOL, BARNARD'S & BABANI, NEWNES, JAYBEAM, VERO AND MANY OTHERS

SEND £1.35 and you will receive our catalogue plus five bi-monthly shortform catalogues to keep you up to date with prices and special offers. A FREE PACK OF BLOB BOARD COMES WITH THIS MONTHS ISSUE.

MONTHS ISSUE.

EAGLE MA780T electric fully automatic 6 section retractable caraerial with built-in voltage sensor. Remote drive system makes fitting easier. Aerial length 1,000mm, below wing 200mm, lead length: 9,000mm, flexible drive link 700mm £16.95 + VAT

| EAGLE DD7 paging microphone, impedance 600 ohm or 50 Kohms, sensitivity 2.25mV at 50 Kohms. Frequency response 300-9000Hz. Desk or wall mounted.

EAGLE MULTIMETER EM50 50,000 DPV DC volts 0-1200 volts. AC volts: 0-1200 volts, DC current 0-6A, resistance 0-10 meg ohms £19.95 + VAT

DRAPER SUPER CHROME $\frac{1}{4}$ sq drive socket sets. 38 piece 9A.F. hexagon, 3 A.F. bi-sq sockets, 11mm hexagon sockets, 9 B.A. hexagon sockets and 6 accessories £12.75 + VAT

SPIRALUX metric nut spinner sets. Contains 8 nut spinners 4, 4.5, 5, 5.5, 6, 7, 8, 9, 10mm. Packeted in plastic wallet

£7.35 + VAT

WELLER TCP3 irons. 24 volt series, 3 wire power units. For application requiring earthed tip. Also PU3D power units

TCP3 £13.84 + VAT PU3D £24.12 + VAT

WELLER INSTANT HEAT GUNS model no 8100D

WELLER CORDLESS model no WC100 SUPA servisol switch cleaner

£13.21 + VAT £25.47 + VAT £0.72 + VAT

SUPA servisol switch cleaner E0.72 + VAT MARYPLASS storage boxes SP2 combination draw pack (contains $1\times600, 2\times201, 5\times10$) interlocking storage boxes Per Pack £4.40 + VAT

JAYBEAM 'Stereobeam' VHF/FM antennas model SBM2 folded dipole and reflector with universal mast clamp. Full range ex stock£8.00 + VAT

TERMS OF BUSINESS: CHEQUE OR P.O. WITH ORDER. REMEMBER PLEASE ADD 15% VAT FOR ABOVE GOODS.
CARRIAGE: PACKING AND CARRIAGE CHARGES FOR ORDERS UNDER £5.00

NETT INVOICE VALUE 75p.
ORDERS OVER £5.00 BUT LESS THAN £20.00 50p.
ORDERS OF £20.00 CARRIAGE PAID.

B. BAMBER ELECTRONICS DEPT: P.W. 5 STATION ROAD LITTLEPORT CAMBS CB6 1QE



P.C.B'S FOR PRACTICAL WIRELESS PROJECTS Darrhaster R033 Price £11 00 & 30 nen

Jan. 79.	Dorchester	R033	Price £11.00 & 30 pence p & p.
Jan. 79.	Sandbank Met. Det.	R035	Price £3.41 & 20 pence p & p.
Feb. 79.	Hythe Receiver	WR037	Price £6.34 & 20 pence p & p.
March 79.	Hythe Receiver	WR038	Price £2.98 & 20 pence p & p.
March 79.	Soudlite Converter	WK001	Price £6.33 & 20 pence p & p.
March 79.	Tone Burst Generator	R023	Price £1.71 & 15 pence p & p.
March 79.	Wide Band Noise Source	WR036	Price £0.74 & 12 pence p & p.
April 79.	FM Multitester	WR040	Price £3.05 & 15 pence p & p.
May 79.	Car Test Probe	WR042	Price £0.96 & 15 pence p & p.
May 79.	Follow up to PW Gillingham	WR044	Price £1.45 & 15 pence p & p.
May 79.	PW Imp	WR043	Price £1.52 & 15 pence p & p.
May 79.	Inline Crystal Calibrator	WR041	Price £1.68 & 15 pence p & p.
June 79.	Jumbo Clock		Price £9.52 & 30 pence p & p.
June 79.	Logical O's + X's	WR046/	11. Sector - 11. Communication (1. 1. 1. 1. 1. 1. 1. 1. 1. 1. 1. 1. 1. 1
		7/8/9	Price £12.84 & 30 pence p & p
June 79.	Trent	WR050	Price £4.06 & 20 pence p & p.
July 79.	AAM/FM Frenquency		
July 7 J.	Readout	WR052	Price £3.66 & 20 pence p & p.
	V.MOS Top Band		
	Transmitter	WR056	Price £4.08 & 20 pence p & p.
	Sound Operated Switch	WK005/6	Price £3.74 & 20 pence p & p.
	Inexpensive A/F Voltmeter	WR055	Price £1.15 & 15 pence p & p.
August 79.		WR053	Price £1.15 & 15 pence p & p.
August 79		WR043	Price £6.20 & 20 pence p & p.
Sept. 79.	Automatic Intercom Part 2	WR058	Price £0.60 & 12 pence p & p.
Sept. 79.	Noise Blanker	WR057	Price £1.24 & 12 pence p & p.
Oct. 79.	Burglar Alarms	WR059	Price £1.23 & 15 pence p & p.
Oct. 79.	Burglar Alarms	WR060	Price £1.91 & 20 pence p & p.
	Radio Control Receiver	WR064	Price £2.92 & 20 pence p & p
Jan. 80.	A.F. Speech Processor	WR068	Price £2.28 & 20 pence p & p.
Jan. 80	P.W. Parkhurst Burglar Alarm	WR063	Price £2.51 & 20 pence p & p.
Jan. 80	Wide band R.F. Pre Amp	WR067	Price £0.70 & 15 pence p & p.
Jan. 80	Radio Control Encoder	WR061	Price £2.28 & 20 pence p & p.
Jan. 80	Radio Control T.X.	WR062	Price £2.26 & 20 pence p & p.
Send	FULL RANGE OF R.S. O P.W. JUMBO CLOCK KIT £3		

C. BOWES & CO. LTD.,
4, Wood Street, Cheadle, Cheshire SK8 1AQ.
Tel. 061-428-4497.

Please state type number and enclose cheque or postal order.



Sound Advice Nationwide

NEW FOR 1980 MAGNUM 100

ANOTHER DISCO WINNER FROM THE SPECIALISTS RSC PROUDLY PRESENT THE MAGNUM 100 FEATURES GALORE AT A PRICE YOU CAN AFFORD

- Full 100 watts output
- Mike Input with Separate Treble/ Bass
- Full Headphone Monitor Facilities
- Autofade
- Master Volume

- 11" Turntables with Independent Illuminated Mains Switches
- Twin Speaker Sockets
- Slave and Sound to **Light Outputs**



MAGNUM 100 SUPER VALUE AT ONLY £225.00
OR DEPOSIT £45.00 and 18 monthly payments of £13.10 (Total Credit Price £280.80) (Carr £5)

Titan Disco 80C Speakers each unit incorporating 12" Full range 80 watt Speakers £50.00 each

Exclusive to R.S.C. **AS-1 FOLK ACOUSTIC GUITAR Just £17.95**

AKIN ARI

OR £5 DEPOSIT & 8 MONTHLY PAYMENTS OF £2 (TOTAL CREDIT PRICE £21)

399 Phantom 50 Combo Amplifier

- Full 50 watts RMS
- 12" Heavy Duty Fane Speaker
- ★ Separate Treble. Bass and Presence Controls
- 3 Separate Inputs
- Master Volume Control
- ★ Full 12 Month Guarantee

Top Value at £99.95

or Deposit £20.00 and 12 Monthly Payments at £8.07

(Total Credit £116.84)

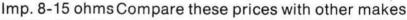
Also available 15 watt Practice Amp FAL Super Minstrel £39.95

MORE PEOPLE ARE DEMANDING TITAN SPEAKERS!

MORE POWER MORE RELIABILITY MORE VALUE FOR MONEY

Titan Group Disco Speakers

All Ratings RMS



T15/70 70 Watts £24.95 T15/85 15" 85 Watts £28.95

T15/100 15" 100 Watts £35.95

T12/50R 12" 50 Watts £16.95 Deposit £4.95 & 8 Months at £2.00 (Total Credit £20.95) T12/100A 12" 100 Watts £26.95 Deposit £6.95 & 8 Months at £3.12 (Total Credit £31.91) Deposit £5.95 & 8 Months at £3.00 (Total Credit £29.95) Deposit £7.95 & 8 Months at £3.25 (Total Credit £31.95)

Deposit £8.95 & 8 Months at £4.00 (Total Credit £40.95) 18" 100 Watts £47.95 Deposit £8.95 & 8 Months at £5.80 (Total Credit £55.35)

FUZZ LIGHTS £27.95 Each

RED OR BLUE (a

Post 75p or 2 FOR £50.00 (Post FREE) **TERMS FOR 2** DEPOSIT £10.00 12 MONTHLY PAYMENTS OF £4.03 (TOTAL £58.36)



ed to be standard 19 (48.3 cm

(Closed Thurs)

Deposit £40.00 & 18 monthly payments of £11.20 (Total £241.60) (Carriage Free).

Sound Advice Nationwide All Branches open all day Saturday

BRADFORD 10 North Parade Tel 25349

(Closed Wed)

(Closed Wed)

BIRMINGHAM 30/31 Great Western Arcade (Closed Wed) Tel 021-236 1279 CARLISLE 8 English Street

Tel 38744 (Closed Thurs) COVENTRY 17 Shelton Square, The Precinct Tel 25983 (Closed (Closed Thurs)

DERBY 97 St Peter's Street Tel 41361

DEWSBURY 9/11 Kingsway Tel 468058 (Closed Tues) DONCASTER 3 Queensgate, Waterdale Centre Tel 63069 (Closed T (Closed Thurs)

EDINBURGH 101 Lothian Road Tel 229 9501 (Closed Wed) GLASGOW Unit 13, Anderston Shopp Tel 041-248 4158 ing Precinct (Closed Tues)

HULL 7 Whitefriargate Tel 20505 (Closed Thurs) LEICESTER 32 High Street Tel 56420

LONDON 238 Edgeware Road W2

Tel 723-1629

* LEEDS 16-18 County (Mecca) Arcade, Briggate Tel 449609 (Closed Wed)

**LIVERPOOL St John's Precinct
(Temp. closed due to fire, all enquiries to Leeds or Manchester)

MANCHESTER 60A Oldham Street Tel 236-2778 (Closed Wed)

MIDDLESBROUGH 103 Linthorpe Road Tel 247096 (Closed Wed) * NEWCASTLE UPON TYNE 59 Grainger St Tel 21469 (Closed Wed)

NOTTINGHAM 19/19A Market Street Tel 48068 (Closed Thurs) SHEFFIELD 13 Exchange Street (Castle Mkt Blds) Tel 20716 (Closed Thurs)

WOLVERHAMPTON 6 Wulfrun Way Tel 26612

*** MUSICAL INSTRUMENTS &** (Closed Thurs) ACCESSORIES in stock at these branches (Closed Thurs)

S.A.E. for FREE illustrated brochures. Please state main interest/s

DEPT. GC AUDIO HOUSE. **HENCONNER LANE, LEEDS 13** Tel: 0532 577631





Barclaycard, Access & Trustcard Phone orders quoting card number accepted

MAIL ORDERS MUST NOT BE SENT TO SHOPS

E & OE prices correct at 20:12:79

UNBEATEN SIX BAND ANTE

THE JOYSTICK VFA

(Variable Freq.Antenna 0.5 – 30 MHz). SUPER RESULTS - EVEN FROM A BASEMENT!

(From a user's report)

* Only 7'6" long * 3 easily assembled sections * 0.5 - 30 MHz., no gaps * Matching Antenna Tuner * No harmonic resonances, highest efficiency power transfer from TX to ether. This ensures TVI and other spurious emissions are just not substantially present * Low angle radiation, operates as a ground plane on all bands, less skips, greater power deployment! * Gives your RX extra front end selectivity, reduces cross-mod and out of band blocking * Tailor your installation to space available. Install VFA on mast or chimney or in roof space with long or short feeder – OR SIMPLY STAND IN THE SHACK * WOKFF used it in BASE-MENT, excellent results (Reported World Radio, USA) * "If you are high enough the antenna will operate as well as the wellknown 3-element beam with which we compared it. The tests were operational, not theoretical. We find that if we can hear them we can work them!" (CQ Mag, USA) * In QRP contest scored unbeaten IM Miles per watt.

IOYSTICK ANTENNA SYSTEMS

SYSTEM "A"

150 w.p.e.p. OR for the SWL

£48.55

SYSTEM "J"

500 w.p.e.p. Improved "Q" receive.

£54.00

PARTRIDGE SUPER PACKAGES

COMPLETE RADIO STATIONS FOR ANY LOCATION

All cables, matching cables Communications Headphones, JOYSTICK System "A" Ant.
ON THE AIR IN SECONDS! SAVE (21.45!

FRG7 Rx.

(And all accessories) (Rx. only (210.00)

£240.80

FRG7000 Rx.

(And all accessories) (Rx. only £372.60)

£409.00

YAESU PRODUCTS

Now available on a larger scale via us. As an INTRODUCTORY OFFER FOR LIMITED PERIOD ONLY – the following REDUCTIONS., incl. carr., VAT., deliv. Securicor our risk. SAVE ADDITIONAL £13.50 if you order a JOYSTICK "J" same time.

FT-901DM£920.00	FT-207R
FT-901D	FT101S
FT-901DE	FT-7
FT-101Z£560.65	FT-227R
FT-101ZD	FR-101D £588.65
FT-107M£740.00	FT-7B(420.45
FT-107M£837.55	FT-301£577.45
(Incl.Mem.)	FL-1016487.75
FT-225R	FT-200B6393.55
FT-225RD	FT-620B



BARCLAYCARD

JUST TELEPHONE YOUR CARD NUMBER

0843 62535 (Ext. 5) After office hours 0843 62839 or send 10p stamp for free literature. Prices correct as at press. NOTE our prices are always INCLUSIVE. Prompt service too, goods usually despatched WITHIN 48 HOURS!

5, Partridge House, Prospect Road, Broadstairs, Kent, CT10 ILD (Callers by appointment)





			- 10 - F	21112 2.45	CHOCK DOE	1 000000
MAL	VES	TT21 11.80	1R5 0.65	6AV6 0.60	6V6GT 0.95	(see PCF805)
VA	VES	TY2-125	154 0.45	6AX4GT 0.95	6X4 0.70	30F5 1.15
	PCF801 1.05	52.80	155 0.45	6AX5GT 1.15	6X5GT 0.65	30FL2 1.70
EL81 1.20		U25 1.15	114 0.45	687 0.85	6Y6G 1.10	30FL12 1.45
EL82 0.70	PCF802 0.75	U26 1.00	104 0.80	6BA6 0.50	624 0.75	30FL14 2.05
EL84 0.90	PCF805 2.10			68E6 0.60	6-30L2 2.05	30L15 1.15
EL86 1.05	PCF806 0.95			6BG6G 1.15	787 0.90	30L17 1.15
EL90 0.90	PCF808 2.05	U191 0.85	2D21 0.80	6BH6 0.95	7V4 0.90	30P12 1.15
EL91 3.25	PCH200 0.95	U281 0.65	2K25 12.40	6BJ6 1.25	902 0.70	30PL1 1.15
EL95 0.80	PCL81 0.70	U301 0.65	2X2 0.90	6807A 0.70	906 0.85	30PL13 1,25
EL500 1.85	PCL82 0.75	U600 11.50	3A4 0.70	6BR7 2.70	1002 0.70	30PL14 1.25
EL504 1.85	PCL84 0.80	U801 0.90	306 0.50	6BW6 5.18	10F18 0.70	35L6GT 1.15
EL802 1.70	PCL86 0.80	UBC41 1.20	3D21 23.00	6BW7 1.15	10P13 1.20	35W4 0.80
EL822 7.50	PCL805/85	UABC80 0.90	3E29 6.60	6C4 0.70	11E2 12.40	35Z4GT 0.85
EM31 1.60	0.85	UAF42 0.85	354 0.60	6C6 0.70	12A6 0.70	50C5 1.35
EM80 0.70	PD500 4.35	UBF80 0.70	4PR60B	6CH6 7.50	12AT6 0.55	50CD66 1.45
EM81 0.70	PFL200 2.80	UFB89 0.60	106.80	6CL6 1.70	12AT7 0.65	75 1.25
EM84 0.70	PL36 0.95	UBL1 1.15	58/254M	6CY5 1.15	12AU7 0.60	
	PL81 0.85	UBL21 2.50	8.80	606 0.85	12AV6 0.80	
	PL82 0.60	UCC84 0.75	5B/255M		12AX7 0.65	76 0.95
EY51 0.55		UCC85 0.80	8.80			78 0.95
EY81 0.65		UCF80 0.90	5B/258M	6F6G8 0.85	12BA6 0.60	80 0.90
EY86/87 0.65	PL84 0.75	UCH81 0.70	8.80	6F8G 0.85	12866 1.25	85A2 1.45
EY88 0.65	PL504 1.60	UCL82 0.85	5R4GY 1.30	6F12 0.90	128H7 1.10	723A/B12.8
EZ80 0.65	PL508 1.50	UF41 0.90	5046 1.10	6F14 0.90	1208 0.65	803 6.9
EZ81 0.70	PL519 5.50	0.50	3040 1.10	6F15 1.30	12E1 4.95	805 20.7
GY501 1.05	PL509 3.65			8F17 1.15	12J5GT 0.55	807 1.1
GZ32 0.75	PL802 3.15	V.A.T. IN	CLUDED	6F24 4.75	12K7GT 0.70	813 13.3
GZ33 3.95	PLL80 3.45			6F33 4.75	12K8GT 0.80	829B 16.00
GZ34 2.30	PY33 0.70	Torres and		6H6 1.90	1207GT 0.65	832A 5.21
GZ37 2.80	PY80 0.70	UF80 0.60	5V4G 0.80	6J4 1.60	12SC7 0.65	866A 3.20
KT66 6.30	PY81/800	UF85 0.70	5Y3GT 0.80	6J4WA -2.00	12SH7 0.85	931A 12.00
KT88 8.95	0.70	UL41 1.20	5Z3 1.15	6J5GT 1.35	12SJ7 0.65	954 0.60
MH4 1.15	PY82 0.60	UL84 0.85	5Z4G 0.85	6J6 0.85	12507 0.85	955 0.70
ML6 1.15	PY83 0.60	UM80 0.70	5Z4GT 0.90	6J7 0.90	12Y4 0.55	956 0.60
N78 10.45	PY88 0.80	UM84 0.70	6AB4	6J7G 0.60	1306 0.70	957 1.05
0A2 0.65	PY500 1.55	UY82 0.65	see EC92	6K7 0.80	1487 1.15	1625 1.15
OB2 0.70	PY809 6.45	UY85 0.60	6AB7 0.70	6K7G 0.50	19A05 0.90	1629 0.85
PABC80 0.60	PY801 0.70	VR105/30	6AC7 0.70	6K8GT 0.65	1963 11.50	2051 1.20
PC85 0.60	00003/10	2.15	6AH6 1.15	6L6M 2.15	1966 6.90	
PC86 0.95	2.85	VR150/30	6AK5 0.95	6L6GT 1.75	19H5 19.55	
PC88 0.85	00003/12	1.45	6AK8 0.60	6L7GT 0.75	2001 0.75	5842 7.50
ruo0 U.65	2.85	X66 1.05	6AL5 0.50	6L18 0.70	20F2 0.75	5933 3.50
pronn ter			6AL5W 0.80	6LD20	20F2 0.75	6057 1.05
	200/20/20/2	X61M 1.7B				6060 105
PCC84 0.75	00V03/20A	X61M 1.70 X81-8400A				
PCC84 0.75 PCC85 1.05	14.40	XR1-8400A	6AM5 3.25	607G 0.95	20P1 0.65	
PCC84 0.75 PCC85 1.05 PCC89 0.65	14.40 00V03/25A	XR1-8400A 82.90	6AM5 3.25 6AM6 1.30	607G 0.95 6SA7 0.65	20P1 0.65 20P3 0.80	6065 1.40
PCC84 0.75 PCC85 1.05 PCC89 0.65 PCC189 0.75	14.40 00V03/25A 21.20	XR1-6400A 82.90 Z759 9.00	6AM5 3.25 6AM6 1.30 6AN8 3.60	607G 0.95 6SA7 0.65 6SG7 0.90	20P1 0.65 20P3 0.80 20P4 1.30	6065 1.40 6067 1.15
PCC84 0.75 PCC85 1.05 PCC89 0.65 PCC189 0.75 PCF80 0.95	14.40 00V03/25A 21.20 00V06/40A	XR1-6400A 82.90 Z759 9.00 Z800U 3.45	6AM5 3.25 6AM6 1.30 6AN8 3.60 6AQ4 6.20	607G 0.95 6SA7 0.65 6SG7 0.90 6SJ7 0.80	20P1 0.65 20P3 0.80 20P4 1.30 20P5 1.30	6065 1.40 6067 1.15 6080 4.90
PCC84 0.75 PCC85 1.05 PCC89 0.65 PCC189 0.75 PCF80 0.95 PCF82 0.70	14.40 00V03/25A 21.20 00V06/40A 16.10	XR1-8400A 82.90 Z759 9.00 Z800U 3.45 Z801U 4.00	6AM5 3.25 6AM6 1.30 6AN8 3.60 6A04 6.20 6A05 0.90	607G 0.95 6SA7 0.65 6SG7 0.90 6SJ7 0.80 6SJ7GT 0.60	20P1 0.65 20P3 0.80 20P4 1.30 20P5 1.30 25L6GT 0.95	6065 1.40 6067 1.15 6080 4.90
PCC84 0.75 PCC85 1.05 PCC89 0.65 PCC189 0.75 PCF80 0.95	14.40 00V03/25A 21.20 00V06/40A 16.10 0V03-12 2.80	XR1-8400A 82.90 2759 9.00 2800U 3.45 2801U 4.00 2803V 3.90	6AM5 3.25 6AM6 1.30 6AN8 3.60 6A04 6.20 6A05 0.90 6A05W 1.45	607G 0.95 6SA7 0.65 6SG7 0.90 6SJ7 0.80 6SJ7GT 0.60 6SK7 1.05	20P1 0.65 20P3 0.80 20P4 1.30 20P5 1.30 25L6GT 0.95 25Z4G 0.85	6065 1.40 6067 1.15 6080 4.90 6146 4.95
PCC84 0.75 PCC85 1.05 PCC89 0.65 PCC189 0.75 PCF80 0.95 PCF82 0.70 PCF84 0.75 PCF86 0.80	14.40 00V03/25A 21.20 00V06/40A 16.10 0V03-12 2.80 SCL/400 4.50	XR1-8400A 82.90 Z759 9.00 Z800U 3.45 Z801U 4.00 Z803V 3.90 Z900T 2.55	6AM5 3.25 6AM6 1.30 6AN8 3.60 6A04 6.20 6A05 0.90 6A05W 1.45 6AS6 0.90	607G 0.95 6SA7 0.65 6SG7 0.90 6SJ7 0.80 6SJ7GT 0.60 6SK7 1.05 6SL7GT 0.85	20P1 0.65 20P3 0.80 20P4 1.30 20P5 1.30 25L6GT 0.95 25Z4G 0.85 30C15 1.15	6065 1.40 6067 1.15 6080 4.90 6146 4.95 61468 5.20 6360 2.30
PCC84 0.75 PCC85 1.05 PCC89 0.65 PCC189 0.75 PCF80 0.95 PCF82 0.70 PCF84 0.75	14.40 00V03/25A 21.20 00V06/40A 16.10 0V03-12 2.80	XR1-8400A 82.90 2759 9.00 2800U 3.45 2801U 4.00 2803V 3.90	6AM5 3.25 6AM6 1.30 6AN8 3.60 6A04 6.20 6A05 0.90 6A05W 1.45	607G 0.95 6SA7 0.65 6SG7 0.90 6SJ7 0.80 6SJ7GT 0.60 6SK7 1.05	20P1 0.65 20P3 0.80 20P4 1.30 20P5 1.30 25L6GT 0.95 25Z4G 0.85	6065 1.40 6067 1.15 6080 4.90 6146 4.95 61468 5.20

POSTAGE: £1-£2 20p; £2-£3 30p; £3-£5 £5-£10 60p; over £10 free, minimum order £4 A lot of these valves are VALVES AND imported and prices vary for each delivery, VALVES AND TRANSISTORS

Telephone enquiries for valves, transis-tors, etc.; retail 749 3934, trade and export 743 0899. ve reserve the right to change prices for new stock when unvoldable

COLOMOR 907353/ London (ELECTRONICS) LTD. 170 Goldhawk Rd., London W.12

Tel. 01-743 0899 Open Monday to Friday 9-12.30, 1.30-5.30 p.m.

PROGRESSIVE RADIO

ALL ORDERS DESPATCHED BY RETURN POST

SEMICONDUCTORS. 2N5062 (100V 800mA) SCR 18p. BX504 opto isolator 25p. CA3130

95p. TBA800 50p. C106D 400V 2-5A SCR Cropped Heatsink 20p. TDA1151 25p.

SWITCHES. Min. toggles. SPST 8x5x7mm 52p. DPDT 8x7x7mm 62p. DPDT c/off

12x11x9mm 77p. HEAVY DUTY-DPDT 240VAC 10 Amp 35p. PUSH TYPE, push on 16x6mm

15p. nulsh to break version 17p. 16 null. switch 40p.

12x11x9mm 77p. HEAVY DUTY-DPDT 240VAC 10 Amp 35p. PUSH 1YPE, push on 16x6mm 15p, push to break version 17p. 16 pin D.LL. switch 40p.

DISPLAYS, 0.5" Led displays, com. cath. green 95p. 4 digit LED clock displays with message veentre, 0.6" figures, com. cath. with data £3.25p. NSA1198 8½ digit multiplexed displays, com. leath. with data sheet £1.45p.

LIGHT DIMMER, Wall mounting 250VAC 800 watts max. has built in photo cell for automatic

switch on when dark £4.50p.

RECORDING TAPE. Low noise Mylar, supplied spooled unboxed, 7" 1200' £1.00, 7" 1800' £1.45p, 10\frac{1}{2}" 3,600' £5.00. BLANK CASSETTES C60 10 for £2.75p, C90 10 for £3.85p.

£1.49b, 10½ 3,60° £5.00 BLANK CASSETTES C60 10 for £2.75p, C90 10 for £3.85p EDGE CONNECTOR 48 way 0.1, double contact type 70p each.

ELECTRONIC IGNITION CAPACITOR, 0.5mfd 440VAC 1½×½ wire ended 35p each. 'AA' size nicads, 1.2v 500MaH £1.10p each or 4 for £3.75.

TOOLS. 5 piece precision screwdriver sets, individual handles only £1.05 set.


JUMPER TEST LEAD SETS. 10 pairs of leads with insulated crocs each end 90p.

MURATA 40KHZ TRANSDUCERS, RX/TX £3-50 pair.
TELEPHONE PICK UP COIL suction type with lead and plug 62p.

MINIATURE SOLID STATE BUZZERS. 33×17×15mm, output at 3 feet 70db., 15ma drain, 4 type, 6-9-12 or 24 volts 80p. LOUD 12 volt buzzer 63p.

Cash with order please, official orders welcome from schools etc., please add 30p postage and packing. VAT inclusive. SAE for latest illustrated stock list.

31, CHEAPSIDE, LIVERPOOL L2 2DY



Model 1405

- 5MHz oscilloscope
- Single beam
- 10mV sensitivity
- #Int/ext. sync.
- ★ Timebase 10Hz-110kHz cont. variable
- ★ £175.00 inc. VAT Post free

Barclaycard and Access taken Large SAE for complete catalogue.

HAVANT INSTRUMENTS LTD

20 Portsmouth Rd, Horndean, Hants. Tel: Horndean (0705) 596020

Conquer Help. Conquer Help. Be it career, hobby or interest, like it or not.

Be it career, hobby or interest, like it or not the Silicon Chip will revolutionise every human

activity over the next ten years.


Knowledge of its operation and its use is vital.

Knowledge you can attain, through us, in simple, easy to understand stages.

Learn the technology of the future today in

your own home.

ELECTRONICS



Build your own oscilliscope.

Learn to draw and understand circuits.

Carry out over 40 experiments.

DIGITAL TECHNIQUES

From watches to sophisticated instrumentation, Digital Electronics adds scope to hobby or career.



COMPUTER TECHNOLOGY

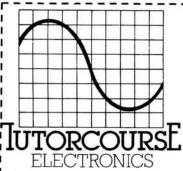
Learn to operate and programme your own home computer.



SPSS BROCHURES

No previous knowledge is necessary.

— Just clip the coupon for a brochure



Please rush me details of your ELECTRONICS COURSE

Name			

Address _____


WR3

Block Caps. Please Post now, without obligation to:

British National Radio & Electronics School.

P.O.Box 156, Jersey, Channel Isles

HAPPY BIRTHDAY



It is exactly one year since we launched the WINTON on an unsuspecting public, and in that year we seem to have caused something of a revolution in the attitudes of HI-FI buffs not only in the U.K. but World Wide.

Our flabbers have become quite ghasted at the response we have achieved from an amazing number of countries, and most gratifying of all is the number of very complimentary letters we have received from people who have built the WINTON and have been so delighted with the results that they have felt compelled to put pen to paper to tell us of their delight.

Our advertising over the last 12 months has at times been a little flippant, but what the hell? The World is a serious enough place at the best of times without having gloom thrust at you from adverts as well. But in all seriousness any Manufacturer (if he is honest!) will admit that most people only correspond when they have something to moan about, and it is this accepted fact of Manufacturing life that makes us so pleased to receive your letters.

So! To all our many customers over the past year we say a sincere Thank You for helping the WINTON to become the runaway success it has, and to all of our prospective customers what the devil are you waiting for, another price rise? Send your order off NOW for the incomparable WINTON, and when you have built it we won't mind at all if you write to tell us how marvellous it is.

The Superlative WINTON is available for your convenience packed as follows:

Pack (A) All Capacitors and Fixed Value Resistors, (Inc. 7 Amp ripple Res. Caps.) £21.93

Pack (B) Switch Bank, Switches, Potentiometers, Pre-Sets & all Knobs £15.93

Pack (C) Printed Circuit Board (Tinned, Drilled, & Overlay Printed) & Pins £8.28

Pack (D) Hardware Pack, consisting of precision formed & punched Chassis, Black Epoxy finish Heat Sinks, Teak Veneered Cabinet, all screws, wire, fuseholders, etc., and a super Brushed Silver Aluminium Fascia Panel. £40.25

Pack (E) All Semiconductors, (Including HITACHI POWER MOS-FETS) £31.21

Pack (F) Special LOW HUM FIELD Toroidal Transformer £23.55

COMPLETE KIT, of all parts necessary to build the P.W. WINTON £133.50

Order with complete confidence (C.W.O. only please) from:

T. & T. ELECTRONICS

Green Hayes, Surlingham Lane, Rockland St. Mary, Norwich, NR14 7HH. Telephone 05088 632
ALL PRICES INCLUSIVE OF V.A.T. & CARRIAGE. Callers by appointment only.

FAN =

STILL TOP VALUE and

LIFETIME GUARANTEE

INTRODUCING THE 'CLASSIC 55' 12" 55 WATT MULTI-PURPOSE BASS – LEAD GUITAR – P.A. – DISCO

A HIGH PERFORMANCE SPEAKER AT A REMARKABLY LOW PRICE

FULL CLASSIC RANGE
Classic 45 12" 45 Watts
Classic 55 12" 55 Watts
Classic 80 12" 80 Watts
Classic 85 15" 85 Watts
Classic 150 15" 150 Watts
Classic 125 18" 125 Watts
Classic 175 18" 175 Watts

Impedances 8 ohms or 15 ohms as required.

£19.94
Rec. Retail Price (inc. V.A.T.)

LOOK AT THESE TYPICAL PERFORMANCE FIGURES and it's a BUDGET SPEAKER

Total distortion at rated output 3% Sensitivity 98d.b. Frequency range 50-5000Hz

Also Available
HIGH FREQUENCY HORN UNITS
SPECIALIST RANGE SPEAKERS
CRESCENDO 'E' SERIES SPEAKERS

ohms as required.

if in difficulty post free direct from

Available from YOUR LOCAL DEALER or

BRITAINS LARGEST PRODUCERS OF HIGH POWER CHASSIS SPEAKERS

FANE ACOUSTICS LTD, HICK LANE, BATLEY, YORKS. Telephone: (0924) 476431 Telex: 556498 FANE G

SUPER SOUND SAVING! DINDVIOW NOISE CASSETTES

		OH HOIDE CHOOL	IILO
SJ30	10 C30	15 min per side	£2.00
SJ55	10 C46	23 min per side (LP)	£2.50
SJ31	10 C90	45 min per side	£3.50
SJ32		40 min per side	£4.50

ALL REDUCED! **CAPACITOR PAKS**

16201	18 electrolytics	4.7uf-10uf
16202	18 electrolytics	10uf-100uf
16203	18 electrolytics	100uf-680uf
A	LL 3 at SPECIAL	PRICE of £1.30
16160	24 ceramic caps	
16161	24 ceramic caps	100pf-390pf
16162	24 ceramic caps	470pf-3300pf
16163	24 ceramic caps	
A	LL 4 at SPECIAL	PRICE of £1.80

RESISTOR PAKS

16213	60	w resistors	100ohm-820ohm
16214	60	w resistors	1K-8.2K
16215		w resistors	
16216	60	w resistors	100K-820K
A	LL4	at SPECIAL	PRICE of £1.80
16217	40	w resistors	100ohm-82Uohm
16218	40	w resistors	1K-8.2K
16219	40	w resistors	
16220	40	w resistors	100K-820K
A			PRICE of £1 00

IC S	OCKE	T PAKS	F.E.1	Г. 's		
SJ36	14	8 pin	2N3819	£0.17		
SJ37	12	14 pin	2N5458	£0.18		
SJ38	11	16 pin	2N4220	£0.28		
SJ39	8	18 pin	2N4860	£0.25		
SJ40	7	20 pin		100000000		
SJ41	6	22 pin	IDDOCDA			
SJ42	5	24 pin	(PROGRA			
SJ43	4	28 pin	UNIJUN	CTION)		
SJ44	3	40 pin	2N6027	£0.25		
ALL	t ONLY £	1.00 EACH	BRY56	£0.25		

VOLTAGE REGULATORS

P	ositive	Case TO2	20	Negative	
uA7805	£	0.65 u	A7905		£0.70
uA7812	£	0.65 u	A7912		£0.70
uA7815	£	0.65 u	A7915		£0.70
uA7818	£	0.65 u	A7918		£0.70
uA7824	£	0.65 u	A7924		£0.70
UA723 14 p	in DIL £	0.35			
LM309K TO:	3 £	1.10			

OPTOELECTRONICS DISPLAYS

1510 707 LED Display	Price each	£0.70
1511 747 LED Display	Price each	£1.50
1512 727 LED Display	Price each (dual)	£1.55

L.E.D.'s

				Price each
SJ78	.125 LED	Diffused	RED	£0.08
SJ79	.2 LED	Diffused	RED	£0.08
\$120	.125 LED	Bright	RED	£0.09
5121	2 LED	Bright	RED	£0.09
1502	.125 LED	Diffused	GREEN	£0.11
1505	.2 LED	Diffused	GREEN	£0.11
1503	.125 LED	Diffused	YELLOW	£0.11
1506	.2 LED	Diffused	YELLOW	£0.11
SJ80	.2 LED	Bright	YELLOW	£0.14
SJ82	.2 LED	Clear illu	minating RED	£0.10
SJ83	.125 LED	Clear illu	minating RED	£0.10

2nd QUALITY LED PAKS

\$123	10	.2	RED	£0.50
5122			RED	£0.50
		assorted	colours & size	£0.65

LED CLIPS

	1508/.125 1508/.2		.125	5 for £0.10 5 for £0.12
١	SJ81	1	Infra RED emitter - Fairchild FP100	£0.25
	SJ98	5	Photo Detector MEL11 + Data	£1.00
	ORP12		NORP12 Cad Cell	£0.45
	SJ99	4	ITT 5870 ST Nixie Tubes	£1.00

Texas NPN silicon transistors 2S503=BC108 T0-18 metal can - perfect & coded 50 off £2.50 - 100 off £4.00 - 1000 off £35.00

SPECIAL OFFER

12v Electric Drill 7,500 RPM for all your PCB drilling complete with 2 drills -1 & -15

SUPER DUPER COMPONENT BOX

Min. 3 lbs in weight consisting of a fantastic assortment of Electronic Components - Pots, Resistors, Condensers, Switches Relays

This is a large box and is sent separate to your order
\$140 £2.50 including p&p

CALCULATOR CHIP

GOM2-C500 24 pin MOS

IC INSERTION/EXTRACTION TOOL

BI-KITS AUDIO MODULES AT PRE-INCREASE PRICES! **AMPLIFIERS**

3 watt Audio Amplifier Module 22-32v supply 5 watt Audio Amplifier Module 22-32v supply 7-10 watt Audio Amplifier Module 22-32v AL20 AL30A supply 15-25 watt Audio Amplifier Module 30-50v AL 60 supply 35 watt Audio Amplifier Module 40-60v supply 125 watt Audio Amplifier Module 50-70v supply 125 watt Audio Amplifier Module 50-80v supply 120-49 40-60v supply 120-49 40-60v supply 120-49 40-60v supply 120-49 40-60v supply 120-40v supply 120

STEREO PRE-AMPLIFIERS

PA12	Supply voltage 22-32v input sensitivity 300mv	125,000
	suit: AL10/AL20/AL30	£7.78
PA100	Supply voltage 24-36v inputs:- Tape, Tuner,	
	Mag P.U., Suit: AL60/AL80	£16.05
PS200	Supply voltage 35-70v inputs:- Tape, Tuner,	
	Mag P.U., Suit: AL80/AL120/AL250	£16.59

MONO PRE-AMPLIFIERS

MM100	Supply voltage 40-65v inputs: Mag. P.U.	
	Microphone Max. output 500mv	£11.30
MM100G		
	Microphones Max. output 500mv	£11.30

POWER SUPPLIES

PS12	24v Supply suit 2 · AL10, 2 · AL20,	100000000000000000000000000000000000000
	2 - AL30 & PA12/S.450	£1.50
SPM80	33v Stabilised supply - suit 2 · AL60.	
	PA100 to 15 watts	£4.40
SPM120/45	45v Stabilised supply - suit 2 · AL60.	
	PA100 to 25 watts	£5.80
SPM 120/55	55v Stabilised supply - suit 2 · AL80.	
	PA200	£5.80
SPM120/65	65v Stabilised supply - suit 2 · AL120.	
	PA200, 1 - AL250, PA200	£5.80
SG30	15-0-15 Stabilised power supply for	20.00
	2 - GE100MKII	£3.80

MISCELLANEOUS

MPA30	Stereo Magnetic Cartridge Pre-Amplifier-	Let University
	input 3.5mv Output 100mv	£2.98
S.450	Stereo FM Tuner Supply Voltage 20-30v -	
	Varicap tuned	£23.24
STEREO30	Complete 7 watt per Channel Stereo	
	Amplifier Board - includes amps, pre-	
	amp, power supply, front panel, knobs	
	etc - requires 2050 Transformer	£19.18
BP124	5 watt 12v max Siren Alarm Module	£3.50
GE100MKII	10 channel mono-graphic equaliser	20.00
OL TOOMICH	complete with sliders and knobs	£23.00
VPS30	Variable regulated stabilised power supply	L23.00
VI 330		£7.60
nonro	2-30v 0-2 amps	1.7.60
PS250	Consists – 1 capacitor & 4 diodes for	
	constructing unstabilised power supply for	
	At 250 to 125 watte	£2 78

TRANSFORMERS

			P&P
	1.7 amp 35v suit SPM80	£5.40	£1.21
2035	2 amp 55v	£6.35	£1.47
2036	750mA 17v suit PS12	£3,20	
2040	1.5 amp 0-45v-55v suit SPM 120/45.	723733	
	SPM120/55v	£5.20	£1.21
2041	2 amp 0-55v-65v suit SPM120/55.		F. 1.186.1
	SPM120/65v	£6.80	£1.47
2050	1 amp 0-20v suit Stereo 30		£0.75
1725	150mA 15-0-15v suit SG30	£1.77	10.70

ACCESSORIES

139	Teak Cabinet suit Stereo 30, 320 - 235 - 81mm	£5.45
140	Teak Cabinet suit STA15 425 - 290 - 95mm	£7.50
FP100	Front Panel for PA100 & PA200	£1.80
BP100	Back Panel for PA100 & PA200	£1.60
GE 100FP	Front Panel for one GE100MKII	£1.75
2240	Kit of parts including Teak Cabinet, chassis sockets, knobs to build 15 watt stereo	0,000,000,00
	amplifier	£19.95

DIODES

and the same			material little		
Type	Price	Type	Price	Type	Price
AA119	£0.06	OA70	£0.06	IN4004	£0.06
BA100	£0.08	OA79	£0.08	IN4005	£0.07
BA148	£0.13	OA81	£0.08	IN4006	£0.08
BA173	£0.13	OA90	£0.08	IN4007	£0.09
BAX13	£0.05	OA91	£0.08	IN5400	£0.12
BAX16	£0.06	OA95	£0.08	IN5401	£0.13
OA200	£0.06	IN34	£0.06	IN5402	£0.14
OA202	£0.07	IN60	£0.07	IN5404	£0.15
BY100	£0.18	IN4148	£0.05	IN5406	£0.19
BY126	£0.12	IN4001	£0.04	IN5407	£0.23
BY127	£0.14	IN4002	£0.04	IN5408	£0.28
OA47	£0.06	IN4003	£0.05	1544	£0.03

LINEAR

Type	Price	Type	Price	Type	Price
CA270	£0.95	SL414A	£1.75	TBA810	£0.85
CA3089	£1.70	SN76013N	£1.65	TBA820	£0.65
CA3090	£3.00	SN76023N	£1.60	uA703	£0.20
LM380	£0.80	SN76115	£1.60	uA709C	£0.25
LM381	£1.35	TAA550	£0.30	uA710	£0.25
LM3900	£0.50	TAA621A	£1.80	uA711	£0.26
MC1310P	£0.85	TBA120B	£0.60	741P	£0.16
NE555	£0.18	TBA641A	£1.10	TAA661	£1.25
NE556	£0.55	TRABOO	€0.75	TAA661B	£1.25

SPECIAL OFFER! **COMPONENT PAKS**

O/NO SJ1	Quantity 200 Resistors mixed values	£ p 0.50
SJ2	200 Carbon resistors 4-4 watt preformed	0.50
SJ3 SJ4	100 watt miniature resistors mixed values 60 watt resistors mixed values 50 1-2 watt resistors mixed pot values	0.50
SJ5	50 1-2 watt resistors mixed pot values	0.50
SJ6	50 Precision resistors 1-2° tol. mixed	0.50
SJ7 SJ11	30 5-10 watt wirewound resistors mixed 150 Capacitors mixed types & values	0.50
SJ12	60 Electrolytics all sorts mixed	0.50
SJ13	50 Polyester/polystyrene capacitors mixed	0.50
SJ14 SJ15	50 C280 type capacitors mixed 40 High Quality electrolytics 100-470mf	1.00
SJ16	40 Low Vts Electrolytics mixed up to 10v	0.50
SJ17	20 Electrolytics transistor types mixed	0.50
SJ18	20 Tantalum bead capacitors mixed	0.50
SJ20	2 large croc clips 25A rated Large 73" "Mains Neon Tester' screwdriver	0.30
SJ21 SJ22	Small pocket size 'Mains Neon Tester'	0.55
SJ23	Siemens 220v AC Relay DPDT contacts	0.000.000
C 124	10amp rating – housed in plastic case	1.00
SJ24	Black PVC tape (*) 15mm - 25m – strong tape for electrical & household use	
	0.35 per roll 1.50	5 rolls
SJ25	100 Silicon NPN transistors all perfect & coded	
SJ26	mixed types with data & equivalent sheet 100 Silicon PNP transistors all perfect & coded -	2.50
5520	mixed types and cases data and equivalent	2.50
SJ27	50 Assorted pieces of SCR's diodes & rectifiers	
	incl. stud types all perfect - no rejects fully	
SJ28	coded – data incl. 20 TTL 74 series gates – assorted 7401 – 7460	2.50
SJ33	PC Board – mixed bundle PCB fibreglass/	
	paper single & double sided - super value!	0.75
SJ34 SJ35	200 sq. ins. (approx) copper clad paper board 100 sq. ins. (approx) copper clad fibre glass	0.80
SJ49	8 dual gang carbon pots log & lin mixed values	
SJ50	20 assorted slider knobs - chrome/black	1.00
SJ51 SJ52	 Switchbank 5 way incl. silver knobs pak of vero board approx 50 sq. ins mixed 	0.50
SJ52	1 Mammoth I.C. Pack approx 200pcs	1.00
0000	assorted fall-out integrated circuits	
	including logic 74 series, linear-audio and	
	D.T.L. many coded devices but some unmarked – you to identify	1.00
SJ54	20 slider pots mixed values & sizes	1.00
SJ56	6 100K lin 40mm slider pots	0.50
SJ57 SJ58	6 100K log 40mm slider pots 6 1K lin 40mm slider pots	0.50
SJ59	6 5K lin 40mm slider pots	0.50
SJ60	4 5K log 60mm single	0.50
SJ61 SJ62	4 100K log 60mm single 5 15mm chrome knobs standard push fit	0.50
SJ63	1 Instrument knob – black winged (29 - 20m	
	with pointer 1 standard screw fit	0.15
SJ64	1 Instrument knob – black/silver aluminium	
METAL	top (17 - 15mm) 1" standard screw fit CASE DUAL SLIDER POTS: 45mm travel	0.12
SJ65	10K log 0.25	5 each
SJ66	100K lin 0.25	5 each
SJ67 SJ68	Chrome slider knobs to fit 0.10 30 ZTX300 type transistor NPN pre-formed for) each
5500	P/C Board colour coded blue - all perfect	1.00
SJ69	30 ZTX500 type transistor PNP pre-formed for	
SJ70	P/C Board colour coded white – all perfect 25 BC107 NPN TO106 case perfect transistors	1.00
	code C1359	1.00
SJ71	25 BC177 PNP TO106 case perfect transistors	
SJ72	code C1395 4 2N3055 silicon power NPN transistors TO3	1.00
SJ73	6 TO64 SCRs 5Amp assorted 50v – 400v	with craims
	all coded	1.00
SJ74	8 way ribbon cable – colour coded individually	PVC
	insulated solid tinned copper conduction 0.20	meter
SJ75	FM coax cable - plain copper conduction cel	lular
	polythene insulated and plain copper braided	1
SJ76	PVC sheath – impedance 75 ohms 0.10 i 1 Board containing 2 * 5 pin DIN sockets 180	neter
	0 2-2 pin DIN loudspeaker sockets	0.30
SJ77	A 5 pin DIN 180° chassis/normal socket incl.	0.20
SJ83	DPDT switch 5 Germ. OCP71 type photo transistors	1.00
SJ84	10 BD131 NPN transistors low HIe rejects	0.50
SJ85	6 PNP Darlington Power Transistors TO-126	0.50
SJ86	5 PNP TO-3 germ, power transistors at VLTS10-20VCB	0.50
SJ87	20 Asst. heat sinks T01/5/18/92	0.50
SJ88	2 Post Office relays	0.50
SJ89 SJ90	20 Mixed values 400mW zener diodes 3-10v 20 Mixed values 400mW zener diodes 11-33v	1.00
SJ91	10 Mixed values 1W zener diodes 3-10v	0.50
SJ92	10 Mixed values 1W zener diodes 11-33v	0.50
SJ95	8 Silicon Bridge Rectifiers up to 4Amp 200v - Data	C1 E0
SJ96		£1.50 £0.10
16168	5 assorted ferrite rods	0.50
16169	2 tuning gangs MW/LW	0.50
16170 16171	50 meters asst. colours single strand wire 10 Reed switches	0.50
16172	3 Micro switches	0.50
16173	15 assorted pots	0.50
16177	1 pack assorted hardware 5 Main slider switches assorted	0.50
16179	1 pack assorted tag strips	0.50
16180	15 assorted control knobs	0.50
16181	3 Rotary wave change switches	0.50

Send your orders to: DEPT. PW3, BI-PAK PO BOX 6 WARE HERTS.
SHOP AT: 3 BALDOCK ST. WARE HERTS.
TERMS: CASH WITH ORDER, SAME DAY DESPATCH, ACCESS,
BARCLAYCARD ALSO ACCEPTED. TEL: (0920) 3182. GIRO 388 7006
ADD 15% VAT AND 50p PER ORDER POSTAGE AND PACKING
*APPX. COUNT BY WEIGHT.

Technical Training in Radio, **Television and Electronics**

ICS have helped thousands of ambitious people to move up into higher paid, more secure jobs in the field of electronics—now it can be your turn. Whether you are a newcomer to the field or are already working in the industry, ICS can provide you with the specialised training so essential to success.

Personal Tuition and Guaranteed Success

The expert and personal guidance by fully qualified tutors, backed by the ICS guarantee of tuition until successful is the key to our outstanding record in the technical training field. You study at the time and pace that suits you best and in your own home. In the words of one of our many successful students: "Since starting my course, my salary has trebled and I am expecting a further increase when my course is completed."

City and Guilds Certificates

Excellent job prospects await those who hold one of these recognised certificates. ICS can coach you for: Telecommunications Technicians Radio, TV Electronics Technicians Technical Communications

Radio Servicing Theory

Radio Amateurs

Electrical Installation Work
Also MPT Radio Communications Certificate

Diploma Courses

Colour TV Servicing Electronic Engineering and Maintenance Computer Engineering and Programming
Radio, TV and Audio, Engineering and Servicing Electrical Engineering, Installations and Contracting

Qualify for a New Career

Home study courses for leading professional examinations and diploma courses for business and technical subjects:

G.C.E. 60 subjects at "O" & "A" levels

Engineering Farming Heating Industrial

Purchasing Sales Storekeeping Work Study

Accountancy

Management Mechanical

Conditioning Building

DOCTO	D DUA	NE TOD	AVEOD	EDEE	ROOKLET

ICS	To: International Correspondence Schools	e
SINCE 1890	Donous	
Dept. S276	Intertext House, London	
	telephone 622 9911	
Subject of	Interest	

Telephone Number 188171101100111111111012013015015112015200171**0**02116

J. BIRKETT

(Partners: J. H. Birkett. J. L. Birkett) Radio Component Suppliers 25 The Strait, Lincoln, LN2 1JF

SPECIAL 5 NPN DARLINGTON PAIRS in 14 Pin Dil Packages HFE 5000 500mA 10 volt

SEMI-AIRSPACED DAU TRIMMERS 2 To 9pf, 7 To 35pf, 6 To 45pf, 8 To 125pf, 8 To

SEMI-AIRSPACED DAU TRIMMERS 2 To 9pf, 7 To 35pf, 6 To 45pf, 8 To 125pf, 8 To 140pf, All at 15p each.

MIDGET 20pf AIRSPACED TRIMMERS at 15p each.

MINIATURE DIFFERENTIAL AIR SPACED TRIMMERS 10×10pf * 22p.

EDDYSTONE TRANSMITTING VARIABLE 30-30pf (60pf) Wide Spaced * £2.20.

COMMON ANODE 7 SEGMENT RED DISPLAY FND 507 with data * 70p.

VHF MINIATURE WIRE ENDED PIN DIODES For Transit-Receive Aerial Switching with circuits at 40p, 3 for £1. UHF TYPE * 60p each.

SOLDER-IN FEED THRU'S 6.8pf, 300pf, 1000pf All 20p doz.

3/16* COLI FORMERS with core at 6 for 25p.

VERNITRON FM 4 10.7MHz FILTERS 50p each. 3 for £1.

ERIE RED CAP JUI 1100v. w., DISC CERAMICS at 5p each.

QUAD COMPARATOR LM 339 with data * 50p.

12 WAY MINIATURE CERAMIC TAG STRIPS * 15p.

VHF MINIATURE CERAMIC TAG STRIPS * 15p.

100 - 200pf - 60p, 200 - 200 - 20 - 20 pf - 60p, 250 - 250 - 20 + 20 + 20 pf - 75p, 25 - 25 pf - 75p, 800 MHz STRIPLINE TRANSISTOR NPN BF 362 - 25p, PNP BF 679 - 25p. THYRISTORS 10 amp type. 100 PIV + 28p, 400 PIV - 55p, 800 PIV - 65p. DUAL GATE MOS FETS LIKE 40673 - 33p, 4 for £1.10. VHF FETS BF 256C - 4 for 75p, £304 - 4 for £1.

OP-TO ISOLATORS 11.-74 with data at 50p each.
MULLARD POLYESTER CAPACITORS. 1uf 16v.w., at 20p doz.
300 To 75 ohm BALUM TRANSFORMERS at 20p.
50 2 WATT ZENER DIODES assorted untested for 60p.
50 BC 107-8-9 TRANSISTORS assorted untested for 60p.
PAPER CAPACITORS 10uf 370 v.Ac. 5 ½ ~ ½ ½ * £1.50 each.
CRYSTAL FILTERS 10.7 MHz B.W. .z / 5. KHz + £5 each.
200 ASSORTED ½ + WATT RESISTORS for 75p.
50 DISC CERAMICS assorted for 60p.
10 AMP TOGGEL SWITCHES 2 Pole Make for 50p.
CRYSTALS 10X TYPE 8010 KHz, 7090 KHz All 40p each.
GUNN DIODES X BAND with data + £1.65, Type CYX11A + £3.
HIGH SPEED CMOS HEF 4518BF - \$5p, 5 for £2.
DIE CAST ALLOY BOXES 6" × 3.3/16" × 2" + £1.15, 3 for £2.85.
ELECTRET MICROPHONE INSERTS with Fet Pre-Amp + £1.85.
400mW Z EMER unmarked good. 3.6v, 6.8v, 10v, 11v, 12v, 13v, 16v, 18v, 24v, 30v, 33v, 36v, All at 10 for 40p.
WIRE WOUND POTENTIOMETERS 2 Watt 2K 5K, 10k, 100k 4 watt All 30p.

366. All at 10 for 40p.
WIRE WOUND POTENTIOMETERS 2 Watt 2K, 5K, 10K, 100K 4 watt All 30p.
CLOSE TOLERANCE CAPACITORS 1288pf, 1670pf, 5979pf, 19869pf All 1% at 5p each,

CLOSE TOLERANCE CAPACITORS 1288pf, 1670pf, 5979pf, 19569pf All 1% at 5p each, 100,000pf 1% at 12p.

ASSORTED PACKS OF CRYSTALS 10XAJ 30 for £1.20, FT 241A 20 for £1.20, FT 243 20 for £1.50, 10X Type 25 for £1.25.

SUB-MINIATURE LOUISPEAKERS 8 ohm 1½ Dia. ≠ 75p.

MAINS TRANSFORMERS 240 volt input. Type 1. 24 volt Tapped at 14 volt 1 amp ≠ £1.30 (P&P 25p), Type 2. 30-0-30 volt 500 mA ≠ £1.30 (P&P 25p).

TTL.I.C* 3 7400, 74100, 7410, 7430, 7453, All at 10p each, 6 for 50p.

Please add 20p for post and packing, unless otherwise stated, on U.K. orders under £2.

Overseas postage charged a parter of the parter at 120.

Overseas postage charged at cost.

RADIO CONTROL

P.W. F.M. SYSTEM

TELERADIO R/C ELECTRONICS ARE STOCKING ALL PARTS

Send S.A.E. for leaflets to

TELERADIO R/C

325 Fore St., London N9 OPE

01-807 3719

Closed Thursdays



AS SUPPLIED: TO POST OFFICE & GOVT DEPTS

Newest, neatest system ever devised for storing small parts and components: resistors, capacitors, diodes, transistors, etc. Rigid plastic units in-terlock together in vertical and horizontal combinations. and horizontal combinations.
Transparent plastic drawers
have label slots. 10 and 2D
have space dividers. Build up
any size cabinet for wall,
bench or table top.

As supplied to Post Office, Industry and Government

Depts.

SINGLE UNITS (1D) (5in ×2 ½in ×2 ½in) £3.70 DOZEN DOUBLE UNITS (2D) (5in ×2 ½in ×2 ½in) £5.90 DOZEN TREBLE (3D) £5.90 for 8.

DOUBLE TREBLE 2 drawers, in one outer case (6D2) £8.90 for 8.

£8.90 for 8. EXTRA LARGE SIZE (6D1) £7.90 for 8.

EXTRA LARGE SIZE (6D1) £7.90 for 8.

PLUS QUANTITY DISCOUNTS
Orders over £20, less 5%. Orders over £60, less 7½%.
PACKING/POSTAGE/CARRIAGE: Add £1.00 to all orders under £10. Orders £10 and over, please add 10% carriage.

QUOTATIONS FOR LARGER QUANTITIES.
Please add 15% V.A.T. to total remittance.
All prices correct at time of going to press.

124 Cricklewood Broadway, London N.W.2 Telephone 01-450 4844

THREE FOR FREE Electronics by Numbers 6 Projects No 4, No 5, No 6

Available from selected stockists ELECTRONICS BY NUMBERS RAIN ALARM You need never be caught out by the weather again. The rain alarm will emit a warning sound whenever

EXPERIMENTOR BREADBOARDS

No soldering modular breadboards, simply plug components in and out of letter number identified nickel-silver contact holes. Start small and simply snap-lock boards together to build a breadboard of any size

All EXP Breadboards have two bus-bars as an integral part of the board, if you need more than 2 buses simply snap on 4 more bus-bars with the aid of an EXP

EXP 325 £1.60 The ideal breadboard for 1 chip circuits. Accepts 8, 14, 16 and up to 22 pin ICs. Has 130 contact points including two 10 point bus-bars.



EXP 350 £3.15 Specially designed for working with up to 40 pin ICs perfect for 3 & 14 pin ICs. Has 270 contact points including two 20 point bus-bars.



EXP 300 £5.75 The

most widely bought bread-board in the UK. With 550 contact points, two 40 point bus-bars, the EXP 300



will accept any size IC and up to 6 x 14 pin DIPS.

EXP 600 f6.30 Most MICROPROCESSOR projects in magazines and educational books are built on the EXP 600



EXP 650 £3.60 Has -6"centre spacing so is perfect for MICROPROCESSOR applications



EXP 4B £2.30 Four

more bus-bars in "snap-on" unit.



The above prices are exclusive of P&P and 15% VAT.

THE CSC 24 HOUR SERVICE TELEPHONE (0799) 21682

With your Access, American Express, Barclaycard number and your order will be in the post immediately

CONTINENTAL SPECIALTIES CORPORATION



CSC (UK) LTD. EUROPE, AFRICA, MIDEAST Dept 6EE Shire Hill Industrial Estate Units 1 and 2 Saffron Walden, Essex CB11 3AQ Tel: Saffron Walden (0799) 21682. Telex: 817477

there's rain or moisture in the atmosphere. The current drawn from the battery is negligable so it can be left switched on for up to a year!

WOBBLY WIRE GAME

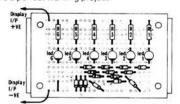
All the fun of the fair, in your own home! Test your skill at building and playing this version of the popular game, where a 'wand' has to be moved from one end of a wire to the other, without the loop at the end of the wand ever touching the wire.

HIGH QUALITY CONTINUITY TESTER

An invaluable piece of test gear for testing and fault finding circuits and wiring. Pure continuity checks can be carried out without being affected by adjoining circuitry

Want to get started on building exciting projects but don't know how? Now using EXPERIMENTOR BREADBOARDS and following the instruction in our FREE "Electronics by Numbers" leaflets, ANYBODY can build electronic projects.

Look at the diagram, select RI, plug it in to the letter numbered holes on the EXPERIMENTOR BREADBOARD, do the same with the other components, connect to battery and ANYBODY can build a perfect working project.



YOU WILL NEED


e.g. LED Bar Graph (a previous project) components EXP300 or EXP350 D1 to D15 - Silicon Diodes R1 to R6 Resistors LED 1 to LED 6 Light emitting diodes

For the full detailed instructions, including 'Electronics by Numbers'' circuit diagrams, simply take the coupon to your nearest CSC stockist or send direct to us and you will receive "THREE FREE PROJECTS FROM CSC"

If you missed Free project No's 1, 2 and 3, please tick the appropriate box in the coupon.


PROTO-BOARDS

The ultimate in breadboards for the minimum of cost. Two easily assembled kits.



PB6 Kit, 630 contacts, four 5-way binding posts accepts up to six 14-pin Dips.

PROTO-BOARD 6 KIT £9.20



PB 100 Kit complete with 760 contacts accepts up to ten 14-pin Dips, with two binding posts and sturdy base. Large capacity with Kit economy

PROTO-BOARD 100 KIT £11.80

- - - TIT'S EASY WITH C.S.C. TO RECEIVE YOUR FREE COPY OF PROJECTS 4, 5 and 6. For immediate action

Just clip the coupon

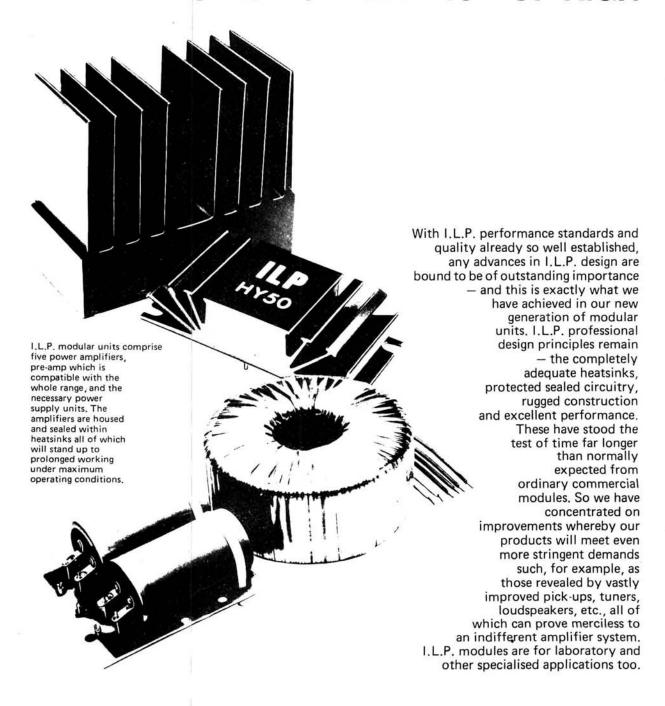
date, indicating	ng in the approp	card Telep riate Ameri	hone can Ex	4 hour, 5 day a week service. 0799 21682 and give us your Access, spress or Barclaycard number and your in the post immediatley
CONTACT	IC CAPACITY 14 PIN DIP	UNIT PRICE INC P&P & 15% VAT	Oty req.	NAME
130	1	£ 2.70		ADDRESS
270	3	£ 4.48		
550	6	£ 7.76		***********
		£ 8.39		
270	use with 0.6 pitch Dip's Strip Bus Bar	£ 5.00		l enclose cheque/P.O. for f
our 40 Point		£ 3.50		If you missed project No's 1, 2 and 3.
	date, indicatilizard(s) you rec CONTACT 130 270 550	date, indicating in the appropriated by a require. CONTACT IC. CAPACITY 14 PIN DIP 130 1 270 3 550 6 use with 0.6 pitch Dip's Strip Bus Bar our 40 Point 1 to the appropriate bus Bar our 40 Point 2 to the appropriate bus Bar our 40 Point 2	Americand Amer	American Expand(s) you require. CAPACITY UNIT PRICE INC Oty

PB6 630 £11.73 PB100 760 £14.72

If you missed project No's 1, 2 and 3. Project 1: Two-Transistor Radio. Project 2: Fish'n'Clicks. Project 3: Led Bar Graph tick box For Free catalogue tick box C.S.C.(UK)LTD. Dept 6EE Shire Hill Industrial Estate Units 1 and 2 Saffron Walden, Essex CB113AQ Tel: Saffron Walden (0799) 21682. Telex: 817477

Simply ahead..

ILP'S NEW GENERATION OF HIGH



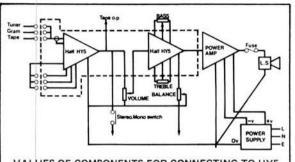
PRODUCTS OF THE WORLD'S FOREMOST SPECIALISTS IN ELECTRONIC MODULAR DESIGN

and staying there

PERFORMANCE MODULAR UNITS

HY5 PRE-AMPLIFIER






VALUES OF COMPONENTS FOR CONNECTING TO HYS Volume - 10K ∩ log. Bass/Treble - 100K ← linear. Balance - 5K ← linear.

The HY5 pre-amp is compatible with all I.L.P. amplifiers and P.S.U.'s, It is contained within a single pack 50 x 40 x 15 mm, and provides multifunction equalisation for Magnetic/ Ceramic/Tuner/Mic and Aux (Tape) inputs, all with high overload margins. Active tone control circuits; 500 mV out. Distortion at 1KHz-0.01%. Special strips are provided for connecting external pots and switching systems as required. Two HY5's connect easily in stereo. With easy to follow instructions.

£4.64 + 74p VAT

THE POWER AMPLIFIERS

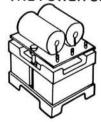


m	

Model	Output Power R.M.S.	Dis- tortion Typical at 1KHz	Minimum Signal/ Noise Ratio	Power Supply Voltage	Size in mm	Weight in gms	Price + V.A.T.
HY30	15 W into 8 Ω	0.02%	80dB	-20 -0- +20	105×50×25	155	£6.34 + 95p
HY50	30 W into 8 Ω	0.02%	90dB	-25 -0- +25	105×50×25	155	£7.24 + £1.09
HY120	60 W into 8 Ω	0.01%	100dB	-35 -0- +35	114×50×85	575	£15.20 + £2.28
HY200	120 W into 8 Ω	0.01%	100dB	-45 -0- +45	114×50×85	575	£18.44 + £2.77
HY400	240 W into 4 Ω	0.01%	100dB	-45 -0- +45	114×100×85	1,15Kg	£27.68 + £4.15

Load impedance - all models 4 - 16 € Input sensitivity - all models 500 mV Input impedance - all models 100K ↑ Frequency response - all models 10Hz - 45Hz - 3dB

THE POWER SUPPLY UNITS



I.L.P. Power Supply Units are designed specifically for use with our power amplifiers and are in two basic forms - one with circuit panel mounted on conventionally styled transformer, the other with toroidal transformer, having half the weight and height of conventional laminated types.

PSU 30 ±15V at 100ma to drive up to five HY5 pre-amps for 1 or 2 HY30's £4.50 + £0.68 VAT £8.10 + £1.22 VAT **PSU 36** for 1 or 2 HY50's **PSU 50** £8.10 + £1.22 VAT **PSU 70** with toroidal transformer for 1 or

£13.61 + £2.04 VAT 2 HY120's **PSU 90** with toroidal transformer for

£13.61 + £2.04 VAT 1 HY200 **PSU180** with toroidal transformer for 1 HY400 or 2 x HY200

£23.02 + £3.45 VAT

NO QUIBBLE **5 YEAR GUARANTEE** 7-DAY DESPATCH ON ALL ORDERS

INTEGRAL HEATSINKS

BRITISH DESIGN AND MANUFACTURE

FREEPOST SERVICE -see below

★ ALL U.K. ORDERS DESPATCHED POST PAID

HOW TO ORDER, USING FREEPOST SYSTEM

Simply fill in order coupon with payment or credit card instructions. Post to address as below but do not stamp envelope - we pay postage on all letters sent to us by readers of this journal.



ECTRONICS LTD.

Graham Bell House, Roper Close, FREEPOST 1 Canterbury, Kent CT2 7EP. Telephone (0227) 54778

Telex 965780

Please supply			
1	Total purchase	price £	
I enclose Cheque P	ostal Orders 🗆	International	Money Order 🗆
Please debit my Accou	unt/Barclaycard	Account No.	
NAME			
ADDRESS			
I Signature			



EDITOR

Geoffrey C. Arnold

ASSISTANT EDITOR
Dick Ganderton C. Eng., MIERE

ART EDITOR

Peter Metalli

TECHNICAL EDITOR
Malcolm Cummings G8KPN

NEWS & PRODUCTION EDITOR
Alan Martin

TECHNICAL SUB-EDITOR

Joe Bishop

TECHNICAL ARTIST

Rob Mackie

ASSISTANT ART EDITOR

Keith Woodruff

SECRETARIAL

Sylvia Barrett Sharron Breeze

EDITORIAL OFFICES

Westover House, West Quay Road, POOLE, Dorset BH15 1JG Telephone: Poole 71191

ADVERTISEMENT MANAGER Telephone: 01-261 6636

Dennis Brough

AD. SALES EXECUTIVE Telephone: 01-261 6807

Roger Hall G8TNT (Sam)

CLASSIFIED ADVERTISEMENTS Telephone: 01-261 5762

Colin R. Brown

MAKE UP & COPY DEPARTMENT Telephone: 01-261 6570

Dave Kerindi

ADVERTISEMENT OFFICES

King's Reach Tower, Stamford St., London, SE1 9LS TELEX: 915748 MAGDIV-G

NEWS...

NEWS...

The 1979 Girl Technician Engineer of the Year

The 1979 Girl Technician Engineer of the Year is Mrs Anne Cox-Horton, age 26, an Electrical Contracts Engineer from Chertsey, Surrey. At a recent ceremony in London she was presented with the prize of £250 and an inscribed rose bowl by Sir Montague Finniston, FRS, Chairman of the Committee of Inquiry into the Engineering Profession.

The Runner-up, Mrs Barbara Needham, 27, a Senior Research Engineer from Harlow, Essex, received a special award of £150.

Sponsored by The Caroline Haslett Memorial Trust and the IEETE, this Award aims to focus attention on electrical and electronic engineering as a worthwhile professional career for women.

Ann Cox-Horton is a Contracts Engineer with T. Clarke & Co. Limited, a London firm of electrical contractors. She is responsible for contracts valued at up to £ $1\frac{1}{2}$ million, including the work of up to 50 people. Ann served her



apprenticeship on building sites, and was actually the first girl apprentice ever registered with the Joint Industry Board.

The Institution of Electrical and Electronics Technician Engineers, 2 Savoy Hill, London WC2R OBS. Tel: 01-836 3357.

Ron Ham in Video

During August 1979, BBC TV-South Today visited Chalk Pits Museum at Amberley, West Sussex.

The purpose of the visit was to record a programme commemorating the 40th anniversary of the outbreak of the second world war.

The programme centred around the Radio Workshop—a collection of antique and wartime radio equipment—run by none other than Ron Ham BRS15744, who writes the

"VHF Bands" column in *Practical Wireless*.

Our photograph shows the BBC camera crew filming at the Radio Workshop, and Ron Ham can be seen at the extreme right of the picture. The $7\frac{1}{2}$ minute programme was shown on 3 September 1979.

The museum re-opens on 2 April 1980, for information on opening times contact: Chalk Pits Museum, Houghton Bridge, Amberley, West Sussex. Tel: Bury (079 881) 370.





NEWS...

NEWS...

NEWS...

Versatile Chips

Plessey Semiconductors has won an order for over half a million remote control chips from Joustra, a leading French toy manufacturer.

The i.c.s have been designed into Joustra's latest remote controlled model car which is being sold in French toy shops now.

The remote control i.c.s are the SL490 transmitter and the ML928 receiver. Low current consumption on the transmitter chip ensures a long battery life. The car is controlled easily by

a miniature steering wheel on the hand-held transmitter.

Although the Joustra car is radio controlled, the same chips are versatile enough to be used for ultrasonic, infrared or cable transmission systems.

Originally developed for TV applications, Plessey Semiconductors is currently designing these remote control chips into other systems such as moving toys, TV games and domestic appliances.

Plessey Semiconductors Ltd., Cheney Manor, Swindon, Wiltshire. Tel: (0793) 36251.



Teletext/Viewdata in Japan

Mullard Ltd. was one of four companies who took part in a two-day series of presentations of the British Teletext/Viewdata systems in Tokyo during December.

The other participants were General Instruments, Texas Instruments and VG Electronics. The Department of Industry and the Electronic Component Industry Federation were also represented.

The presentations were organised by the British Overseas Trade Board and were held at the British Export Marketing Centre. Audiences consisted of leading Japanese setmakers and broadcasting authorities.

The objective of the presentation was to underline the advantages of the Mullard Teletext/Viewdata systems, components and sub-assemblies to those Japanese setmakers who

undertake—or plan to undertake—manufacture of suitably-adapted TV receivers in the UK or Europe.

Mullard Limited, Mullard House, Torrington Place, London WC1E 7HD. Tel: 01-580 6633.

SERT has moved

Since Monday, 12 November 1979, the Society of Electronic and Radio Technicians have been established in their new premises.

The new address is: 57-61 Newington Causeway, London SE1 6BL. Tel: 01-403 2351.

Ring Their B.E.L.

Barrie Electronics Ltd. inform us that they now stock the complete range of Vero Products. The products are on display at: 3 The Minories, London EC3N 1BJ, Tel: 01-488 3316/7/8.

SWLs & DXers get-together

A "get-together", supported by the European DX Council and organised by Northern DXers and short-wave listeners, is to take place on Saturday, 8 March 1980, starting at 2.00pm.

The venue will be the Conference Centre at the heart of the city of Durham.

Attendance is expected to be quite large and various receiver manufacturers have been invited, along with guest speakers who will give talks. The EDXC and the Handicapped Aid Programme UK will also be represented, as will certain international broadcasting stations.

A number of receivers will be on show (including the Trio R-1000) and programme schedules for the new frequency period will be available.

For further details, a "get-together" agenda and a map, contact: The Organiser, John Shaw, 10 Poplar Lea, Brandon, Durham, Co Durham. Tel: (0385) 780743.

Catalogues

Ace Mailtronix Ltd., the Wakefield based component supplier have recently published their latest catalogue.

The catalogue costs 30p and is supplied with a 30p voucher which is redeemable with orders over £5.00.

Available from: Ace Mailtronix Ltd., Tootal Street, Wakefield, West Yorkshire WF1 5JR. Tel: (0924) 250375.

Sigma Technical Press publish their latest catalogue of books, which should be of particular interest to the personal and professional computer user.

Available from: Sigma Technical Press, 23 Dippons Mill Close, Tettenhall, Wolverhampton WV6 8HH. Tel: (0902) 763152.

Transam Components Ltd. have recently published a new computer products catalogue containing details of their products and specialist services offered to micro-computer users in the LIK

For further information contact: Transam Components Ltd., 12 Chapel Street, London NW1 5DH. Tel: 01-402 8137

BEGINNING THE



NIMBUS

Modular 2m Transceiver

Michael TOOLEY BA G8CKT & David WHITFIELD BA MSc G8FTB


The 2 metre amateur band is popular with both class A and B licence holders and covers the frequency range from .144MHz to 146MHz. While many operators make use of high power f.m. and s.s.b. fixed station equipment in pursuit of long distance contacts, excellent results can be achieved using a low-power portable transceiver. For the energetic, operation from a mountain peak or other local "high spot" will bring considerable rewards; even under normal conditions contacts can readily be made over paths of more than 200km. The advent of 2 metre repeaters, of which there are currently a large number in service, has greatly improved the working range of portable and mobile equipment from many otherwise less than favourable sites.

The PW "Nimbus" has been developed to meet the need for a compact and versatile portable 2 metre f.m. transceiver. The basic circuit module comprises a single printed circuit board measuring only 160mm × 90mm. The single-sided board incorporates a high performance dual-conversion superhet receiver and a matching lowpower transmitter. In order to allow the constructor the choice of a wide range of possible equipment configurations, the controls, changeover switching, modulator and power supplies are all external to the basic circuit module. A range of add-on modules designed to extend the performance of the basic unit will be described in later articles. These will include an alternative speech processor/modulator, a 10W power amplifier, a mains power unit, battery charger, repeater tone-burst with timeout facility and an extended multi-channel facility. The "Nimbus" can thus form the basis of a comprehensive 2 metre station which can change and grow to adapt to the individual needs of the constructor.

The design underwent many changes in the course of its evolution from rather speculative beginnings (sketches on used envelopes, beer mats, etc.), to the first QSO on the air using the prototype. Between these two extremes are hidden long periods (often well into the small hours) of paper design and bench testing. The immense satisfaction to be derived from operating a piece of equipment which has been built entirely by one's own efforts is hard to describe.

Whilst it is realised that the diecast box into which the transceiver boards fit is rather larger, to say the least, than the normal hand-held size, the dimensions were thought appropriate for two reasons. Sufficient room has been left

System (Part 1)



in the box for later additions and modifications of the basic circuitry, also the box used in the prototype is a readily obtainable item.

The constructor may, of course, feel free to use any convenient metal box provided it is rigid in construction, (no tobacco tins please!) and has sufficient internal space for the mounting of the units.

Design Philosophy

The basic transceiver module represents a compromise between cost and circuit complexity, while providing a standard of performance which should satisfy the demands of all but the most discerning amateur. The design is straightforward and conventional, using well-proven devices and techniques. It should, however, be clearly stated at the outset that this is not a project for the novice, nor is it suitable for the newcomer to r.f. constructional practice.

A great deal of consideration was given to the ultimate flexibility of the overall design. Indeed, from the outset it was envisaged that the basic circuit module would form the heart of a number of possible transceiver configurations. The transmitter and receiver circuits have consequently been kept entirely independent (permitting "full duplex" operation if required), and all controls and changeover switching may then be arranged to suit the particular application. The main aim was to produce a portable transceiver which could be built for about half the cost of a comparable ready-made unit. Even so, constructors should be wary of too much economy; "junk box" components should be avoided, and only new full-specification devices should be used.

System Description

The basic system comprises a number of functional modules (transmitter, modulator, etc.) which may be connected in a variety of different configurations to suit particular applications. Figure 1 shows a simple arrangement of the three basic modules in the form of a portable transceiver. This particular arrangement produces a compact unit of good performance, yet which features a current consumption which is low enough to allow portable operation from a modest battery supply (e.g., 225mAh 12.5V NiCad pack measuring approximately 25mm diameter by 70mm long).

The three basic circuit modules are arranged physically as two single-sided p.c.b.s, the main board containing the

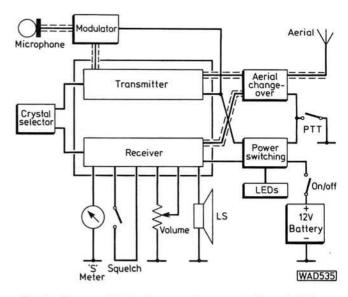
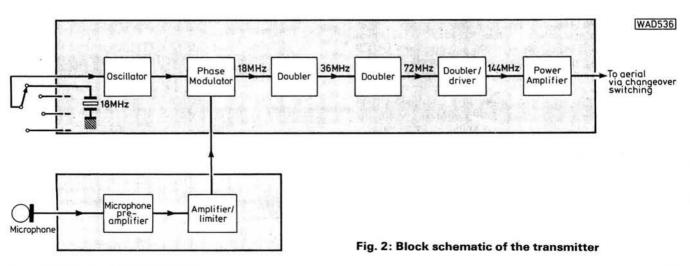


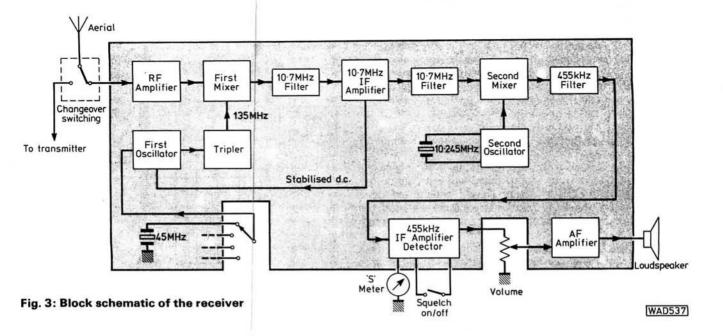
Fig. 1: System block diagram for a portable v.h.f. f.m. transceiver

transmitter and receiver modules. Although these are on the same board, they are totally isolated functionally, but for the use of a common earth plane. The second board contains the modulator and this arrangement will be seen in future articles as capable of providing the maximum flexibility without undue proliferation of boards.

A functional block diagram for the transmitter module is shown in Figure 2. A low frequency (18MHz) fundamental crystal oscillator is used to define the transmitter output frequency. The fundamental signal is then passed to the phase modulator circuit before being successively applied to three cascaded frequency doubler stages. The output from the final doubler is thus at eight times the fundamental frequency, and this is used to drive the output amplifier stage. The overall design features bandpass coupling throughout which achieves a low harmonic content in the output. The alignment procedure is simple with test points provided for each stage; the only test equipment necessary for alignment of the transmitter being a simple d.c. voltmeter.

The receiver module features a conventional high performance dual-conversion superhet arrangement as shown in Figure 3. The signal frequency is applied via the r.f. amplifier stage to the input of the first mixer. The local oscillator drive is derived, by way of a frequency tripler,





from the first oscillator working at 45MHz. The 10·7MHz output from the first mixer is filtered to remove the unwanted mixer products, and then amplified before being applied to the second mixer. The output from the second mixer is at 455kHz and this signal is further amplified before being demodulated. The combined second i.f. amplifier and demodulator stage also provides the 'S' meter and audio squelch facilities. Final audio amplification is provided by an i.c. power amplifier. The use of high gain i.c. amplifiers, with their associated i.f. filters, ensures that the alignment of the receiver is a very straightforward task, with a minimum of preset adjustments.

The modulator is arranged as a separate unit to allow the user a choice of speech processing and other associated facilities (e.g., vox, ALC, toneburst, etc.). The basic modulator features a variable gain microphone preamplifier to allow a variety of microphones to be used. After amplification, the signal is subject to peak limiting to prevent over-deviation on speech peaks, the output being adjusted in level to set the maximum transmitter deviation.

Transmitter

The transmitter is shown in Figure 4. Transistor Tr1 operates as a conventional Colpitts oscillator with frequency determining crystals and trimmers selected by S1b. The d.c. supply to the oscillator stage is stabilised against supply variations by means of a simple Zener diode regulator, D1. Phase modulation is provided by Tr2 which acts as a variable reactance element. Components L1/C9 and L2/C12 form a bandpass coupled tuned circuit at 18MHz. The coupling capacitor, C10, is kept small so as to ensure purity of the input to the first doubler stage, Tr3 output of which is similarly passed to a bandpass circuit with the selected frequency now being 36MHz. Again, the value of coupling capacitor, C17, is kept to a small value.

Transistor Tr4 is the second doubler with an output at 72MHz which is selected by L5/C21 and L6/C24, the final doubler, Tr5, providing an output collector of Tr5 is tapped into the tuned circuit, L7/C35, in order to ensure a good impedance match and also to maintain a relatively high 'Q' factor in the bandpass coupled circuit.

The final stage is a low-power amplifier operating with both input and output at 144MHz. The emitter of Tr6 is

returned directly to the earth rail rather than via the resistor and capacitor arrangement associated with the earlier doubler stages; this helps to reduce the impedance of the emitter connection and facilitates heat sinking. The combination of L10/TC6/TC7 tunes to 144MHz, TC6/TC7 being adjustable in order to provide correct matching of the antenna load impedance. The r.f. output level is detected by D2 and a d.c. output is available at TP6 for alignment purposes and for continuous r.f. output indication where desired.

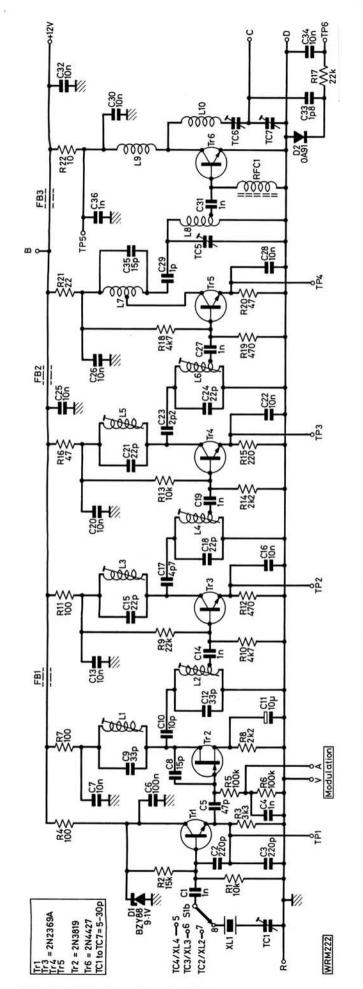
Alignment of the multiplier stages is facilitated by means of test points TP1 to TP4 where the emitter current of successive stages may be monitored and TP5, which allows for measurement of the collector current (either directly or by calculation involving the voltage drop across R22), and hence d.c. input power to the final stage.

Receiver

The receiver circuit is shown in Figures 5(a) and 5(b). The double superhet receiver necessitates the use of two mixers and associated crystal-controlled first and second oscillators. The high first intermediate frequency (10·7MHz) ensures good image channel rejection whilst the low second intermediate frequency (455kHz) permits the use of low cost ceramic filters in order to achieve the desired selectivity (approximately 12kHz at the -6dB points). Integrated circuits are used in both the 10·7MHz and 455kHz i.f. stages.

A low noise dual-gate f.e.t. (Tr100) is used for the first stage of r.f. amplification at 144MHz, giving about 20dB of gain coupled with excellent cross-modulation performance. A second dual-gate device is used for the first mixer stage with injection at approximately 135MHz. Transistor Tr102 is connected in the familiar Colpitts configuration with frequency determining crystals and their associated trimmers selected by S1a (this is ganged with the transmitter crystal switch S1b). Tuned circuit L102, C108 and associated stray capacitance tune the collector circuit of Tr102 to 45MHz. Transistor Tr103 operates in common base mode as a tripler with L103/TC106 tuned to 135MHz.

To improve efficiency, a small amount of forward bias is applied to the stage by means of the potential divider formed by R112 and R113. The 7.8V regulated supply for



* specifications

GENERAL Frequency range: 144-146MHz Number of channels: Modulation: F3 (phase modulation) Supply: 12V nominal (8 x U7 cells or equivalent) **Supply current:** 75mA (receive) 150mA (transmit) **Battery life:** approx. 10 hrs (intermittent usage, 2:1 receive/transmit ratio) Dimensions: 220 × 145 × 55mm Weight: 1kg with batteries TRANSMITTER 800mW (d.c. into final Input power: stage) **Output power:** 500mW (r.f.) **Output impedance:** 50Ω **Deviation sensitivity:** 4.5kHz for 150mV 1kHz test-tone (measured at final output) Frequency stability: +0.001% or better Spurious radiation: less than 10µW or better than -50dB relative to 144MHz output Crystal frequency: 18MHz Frequency multiplication: **Crystal trimming range:** +10kHz (measured at final output) RECEIVER Intermediate frequencies: 10.7MHz and 455kHz Sensitivity: 1.5µV for 20dB quieting Selectivity: ±6kHz (-6dB) ±15kHz (-40dB) 1W into 8Ω at 1kHz Audio output power: Frequency stability: ±0.002% or better Crystal frequency: 44MHz (overtone) Crystal trimming range: ±15kHz at 144MHz Input impedance: 50Ω MODULATOR Sensitivity: 2mV r.m.s. at 1kHz for onset of clipping (mic. gain set to max.) Input impedance: 10kΩ Frequency response: 120Hz to 3.5kHz (-3dB)Maximum output: 400mV r.m.s. (for 11.5kHz frequency deviation at 144MHz)

Fig. 4: Transmitter module circuit diagram

4.5kHz nominal

11.5kHz)

(adjustable from 0 to

Deviation:

★ components

TRANSMITTER

Resistors			Capacitors Ceramic		
10Ω	1	R22	1pF	1	C29
22Ω	1	R21	1.8pF	1	C33
47Ω	2	R16, 20	2.2pF	1	C23
100Ω	3	R4, 7, 11	4.7pF	1	C17
220Ω	1	R15	10pF	1	C10
470Ω	2	R12, 19	15pF	2	C8, 35
2·2kΩ	2	R8, 14	22pF	4	C15, 18, 21, 24
3-3kΩ	1	R3	33pF	2	C9, 12
4.7kΩ	2	R10, 18	47pF	1	C5
10kΩ	2	R1, 13	220pF	2 7	C2, 3
15kΩ	1	R2	1nF	7	C1, 4, 14, 19, 27, 31,
22kΩ	2	R9, 17			36
100kΩ	2	R5, 6	10nF	11	C7, 13, 16, 20, 22, 25, 26, 28, 30, 32, 34
Semiconducto Transistors	rs		100nF	1	C6
2N2369A	4	Tr1, 3, 4, 5	Tantalum bead	125V	
2N3819	1	Tr2	10μF	1	C11
2N4427	1	Tr6			
			Ceramic trimm	ers, miniate	ure
Diodes		· · · · · · · · · · · · · · · · · · ·	5-30pF	7	TC1, 2, 3, 4, 5, 6, 7
BZY88C9V1	1	D1			
OA91	1	D2			

Miscellaneous

4.8mm coil formers Type 722/1 (8); tuning slugs Type 4 (6); coil former bases (8); screening cans Type 10 (8); anti-parasitic beads (3); HC25/U crystal sockets (4); RFC1 see text.

MODULATOR		G	ENERA	LASSEMBLY	
Resistors			Resistors		
4W 5% carbon	7		½W 5% carbon		
220Ω	1	R205	1kΩ	2	R300, 301
1kΩ	1	R207		<u> </u>	
3-3kΩ	2	R201, 202	Potentiometers	8	
10kΩ	3	R200, 203, 204	47kΩ log.	1	VR102/S2 (d.p. switch)
22kΩ	1	R206			
			Semiconductor	rs	
Potentiomet	OF GREEKE SWILL LIMITED BY ALL		Light emitting die	odes	
Min. preset (ve	ertical mou	inting) 0.1 W	0.2in red	1	D300
10kΩ lin.	1	VR201	0.2in green	1	D301
1MΩ lin.	1	VR200			
			Switches		
Capacitors			Rotary 3p4w	1	S1
Ceramic		连门上,从 是他的数据处理	Min. s.p.s.t.	2	\$100,300
10nF	1	C205			
47nF	1	C204	Sockets		
100nF	1	C200	DIN 5 pin 270°	1	SK1
Electrolytic 16	V		SO239 u.h.f.	1	SK2
1μF	1	C203			
2.2µF	1	C202	Relay		
47μF	1	C201	2p changeove min. p.c.b.	r 1	RL1 (RS349-658)
Semiconduct	tors		Miscellaneous		
Diodes			HP7 cells (8):	battery I	holder, 4-cell, press stud con-
1N914	2	D200, 201	nections (2);	10kΩ dy	namic microphone with p.t.t. 6 x 55mm diecast box (1)
Integrated circ	cuits				modulator p.c.b. (1); knobs
741	2	IC200, 201	(2).		

RECEIVER

Resistors		
1W 5% carbon		
47Ω	1	R124
100Ω	1	R114
- 220Ω	4	R100, 103, 109, 111
390Ω	1	R115
470Ω	3	R107, 121, 129
680Ω	1	R122
1kΩ	1	R106
1.5kΩ	1	R133
2-2kΩ	2	R117, 120
3-3kΩ	1	R116
4.7kΩ	3	R128, 131, 132
10kΩ	1 2	R113, 123
12kΩ	3	R125, 126, 127
47kΩ	4	R101, 102, 108, 130
100kΩ	5	R104, 105, 112, 118,

Potentiometers

Miniature preset (vertica	I mounting) 0-1 W
10kΩ 1	VR101
47kΩ 1	VR100

Capacitors

Ceramic	Akon Joseph	
10pF	2	C108, 109
22pF	1	C106
47pF	4	C102, 107, 117, 141
100pF	2	C118, 127
220pF	1	C119
1nF	2	C105, 137
2.2nF	1	C136
4-7nF	1	C133
10nF	21	C100, 101, 103, 104,
		110, 111, 112, 113,
		114, 115, 116, 121,
		122, 123, 124, 125,
		126, 128, 131, 134,
		138

Electrolytic 16V

1μF 1	C135
2·2μF 1	C130
10µF 2	C132, 139
47µF 1	C129
470µF 1	C140

Ceramic trimmers, miniature

5-30pF 8	TC100, 101, 102, 103,
	104, 105, 106, 107

Semiconductors

ransistors		
40673	2	Tr100, 101
2N2369A	2	Tr102, 103
2N3819	1	Tr104
BC458	1	Tr105

Integrated circuits

μΑ753	1	IC100
CA3189E	1	IC101
LM380N		IC102

		300		
Cr	/sta	ш	'nи	ers

CFU455H or CFU455F	1.	FL102 (see text)	
CFS10-7	2	FL100, 101	
(150) (NB. These to	wo items m	ust be ordered together.)	

Crystal


i yotai		
10-245MHz	1	X104
wire ended		

Coils

YRCS 11098	1	L105
AC2 (Toko)		
RFC 100	11.00	see text

Miscellaneous

4.8mm coil formers Type 722/1 (3); coil former bases (2); tuning slugs Type 4 (2); screening cans Type 10 (2); anti-parasitic ferrite beads (3); HC25U crystal sockets (4); 8Ω loudspeaker (1); 500μA signal strength meter (for test purposes) (1).



The completed printed circuit board for the Nimbus transceiver

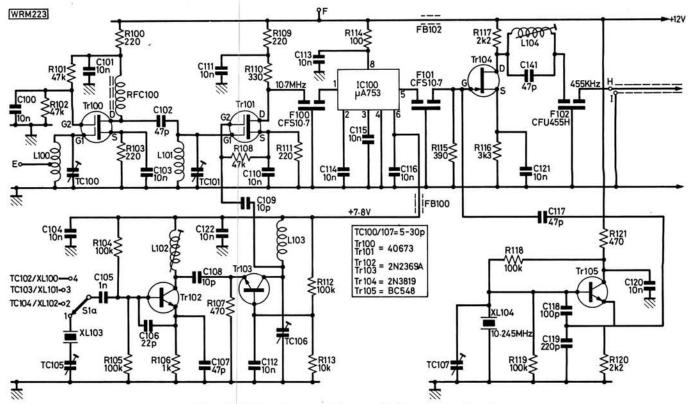


Fig. 5(a): Receiver module circuit diagram Section 1

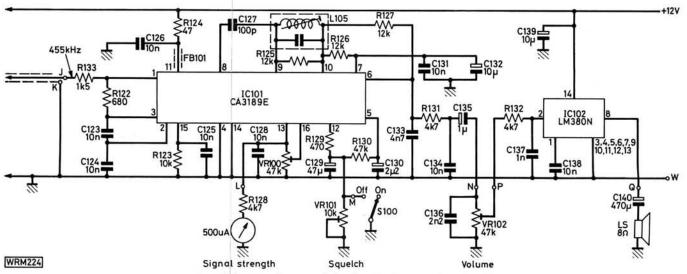


Fig. 5(b): Receiver module circuit diagram Section 2

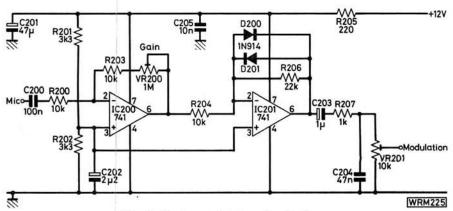


Fig. 6: Basic modulator circuit diagram

AMATEUR RADIO EXCHANGE

As one of London's leading retailers of amateur radio equipment, we know that YAESU offer about the finest range on the market. But as enthusiast retailers rather than importers or distributors, we are also able to recognise and recommend great products, whoever makes them. So, when we saw and tried the new TRIO R-1000 receiver, we knew that we - and our customers - must have it. It's good . . . every bit as good as TRIO say it is . . . so we bought in substantial stocks. That way we can offer it to you just a little cheaper!



£289 R-1000

Only from us, a specially developed hightensile receiving antenna giving superb results. Use it indoors or out - from wallto-wall, from point-to-point, or from pillar-to-post!

INTRODUCTORY £15 inc. VAT

ALSO AVAILABLE A MUST for the serious FRG-7 owner



External digital display giving accurate frequency readout while still retaining the analogue tuning facility.

£49 PRICE inc. VAT

TANGULAN TO THE TANGULAN THE TA . and this is the HELISCAN

at that price you can't do better than the YAESU FRG-7. We like to summarise its specification and performance by saying that the FRG-7 hears things that other receivers don't even know exist! So, come and try it, and see for yourself why it still represents the finest value-formoney in the communications reveiver market today.

If your budget is nearer £200 than £300, don't worry, because



FRG-7 £210 inc. VAT and Heliscan Aerial

AMATEUR RADIO EXCHANGE

2 Northfield Road, Ealing, London, W13.

Easy terms up to 2 years

Credit Card sales by telephone

Closed all day Wednesday

Phone 01 579 5311 for details of current stocks, new and secondhand

WIRELESS QSL CARDS



(Sample sent on receipt of s.a.e.).

For the radio amateur or short wave listener, an attractive card incorporating a world map and the initials of your favourite radio magazine, printed in blue and green.

Your callsign, name and address will be overprinted in black, at the top of the card. The reverse of the card will have the usual form for reception report, etc., and address space.

The cards measure 102×152 mm (4 × 6in) and are available in the following quantities:

250 off— £6.25 500 off—£10.00 1000 off—£16.00

These prices include VAT and packing and postage to any United Kingdom address. Please send your order with a cheque or postal order for the appropriate amount to: Practical Wireless, Westover House, West Quay Road, Poole, Dorset BH15 1JG, giving full details on the coupon provided, or on plain paper if you do not want to cut your copy of Practical Wireless. Please make your remittance payable to IPC Magazines Ltd.

Please supply: 250/500/1000* PW QSL CARD	S
Information to be printed on card (p	olease print):
Callsign:	
NAME	
ADDRESS	
Post Code	
enclose remittance for £	made payable to
IPC MAGAZINES LTD. Please circle number required.	

the first oscillator and tripler is derived from IC100, which also acts as a fixed "gain block" at 10.7MHz. Ceramic filters provide "roofing" selectivity (150kHz bandwidth) and are used as the coupling elements at the input and output of IC100. A JUGFET is used as the second mixer with injection at 10.245MHz derived from the second crystal oscillator, Tr105. Tuned circuit L104/C141 is a parallel resonant trap which helps to reduce the leakage of the 10.245MHz signal into the second i.f. amplifier which operates at 455kHz. The four pole ceramic block filter, FL102, defines the overall selectivity characteristic of the receiver.

Integrated circuit IC 101 provides the multiple functions associated with an f.m. i.f. strip. These include signal amplification, detection, squelch and signal strength meter drive circuits. Inductor L105, with its internally mounted capacitor, forms the quadrature tuned circuit, damping being provided by R125 and C127 setting the quadrature drive. Audio output from the demodulator system is applied to a simple low-pass de-emphasis circuit, R151/C134. The a.f. amplifier stage is provided by IC102 which operates with a fixed voltage gain of 50 and produces an output of about 1W from a 12V supply.

Readers who intend to operate the PW Nimbus should be in possession of the appropriate licence issued by the Home Office to those who have passed the City and Guilds Radio Amateurs' Examination. Details may be obtained from: The Home Office, Radio Regulatory Department, Amateur Licensing Section, Waterloo Bridge House, Waterloo Road, London SE1 8UA.

Modulator

Figure 6 shows the modulator circuit; the basic module employs two operational amplifier stages. The first amplifier, IC200, is a 741 used as a conventional voltage amplifier, the voltage gain being adjustable between 1 and 101 by the preset potentiometer, VR200. This allows a wide variety of different microphones to be used; that selected should have an output impedance of around $10k\Omega$, however.

The second amplifier, IC201, is another 741 used as a fixed gain stage, producing a gain of 2·2, with a limiting characteristic to remove peaks from the signal; diodes D200 and D201 serve to restrict the maximum amplitude of the signal at the output of IC201. Thus, it can be seen that VR201 provides adjustment of the frequency deviation of the transmitter by setting the proportion of the maximum output level (as determined by the action of IC201) which is applied to the phase modulator stage. Resistor R207 and C204 act as a low-pass filter network to provide the necessary wave-shaping after the clipping action of D200 and D201.

It is important that the action of the microphone gain control (VR200) prior to the limiting stage is not confused with the frequency deviation control (VR201). The adjustment of these two controls will be fully covered in Part 3, which will be mainly devoted to a description of the overall alignment procedure of the *PW* "Nimbus".

Next Instalment

In Part 2, we will be dealing with the fabrication of the printed circuit board and the complete constructional details of the transceiver, including all coil winding information, etc.

-OTLINES

A REVIEW OF RECENT DEVELOPMENTS

In general, the author does not have any more information on products than appears in the article.

Modules Rule-OK

The modular concept has been popular for some time in many areas of electronics. A major advantage, particularly in instrumentation, is that servicing is much easier; each module is tested until the "baddie" is found and subsequently unplugged and replaced. This approach seems to have been really taken to heart by a television manufacturer in Germany whose latest colour telly has been modularised throughout. To make the service engineer's job even easier, each module has its own private red and green l.e.d.s that inform immediately which module is working properly and which one isn't. Apart from easy servicing, the manufacturers have really gone for state of the art. Screen size of 27in is available and all peripheral items like Teletext and electronic games can be connected. This also extends to home computers, and TV cameras both colour and black-and-white. Phaselocked loop synthesisers are also included and the set has a memory that can store 30 station numbers and up to 100 different channel frequencies. A very gratifying advantage is the care given to screening which gives protection against r.f. sources such as electrical interference, and QRM from Radio Hams and Citizens' Band users.

Beer Meters

Most motorists work out the petrol consumption of their cherished chariots by filling the tank up, driving till it's almost empty, repeating this and then averaging things out over a period of time. While this method does work it is rather approximate. One possibility might be to use a new photosensor turbine that can be employed to give you, instantaneously, the vehicle's petrol flow-rate. This information, fed to the dashboard, could help a driver regulate his driving to ensure economical fuel consumption. Basically, the idea is simple. The unit is connected into the fuel supply line and comprises a turbine blade that rotates as fuel flows past it. Careful design ensures that turbulence is not set up in the sensor chamber. The turbine blades have a transparent housing and on either side of this is a

light source and photo-transistor. As the tiny blades of the turbine rotate, the light is chopped forming a series of pulses. The faster the flow the faster the pulses. A small computer converts the pulse rate to the practical information needed for the dashboard display. Perhaps beer supplies to Rugby clubs might be monitored in this way, and the bill settled once every quarter when the man comes to read the beer meter?

Lipreading Spectacles

Perhaps the most impressive application of electronics this month is in lipreading. The device, just short of pure genius, uses a microprocessor and analyses spoken words. It then displays these as symbols on two dot matrices of light emitting diodes. Tests so far appear promising. The prototypes have improved the identification of syllables from the normal 25 per cent to around 75 per cent. Note too that a 25 per cent score was for a trained lipreader. The ultimate aim is to have the entire system in the frame of a pair of ordinary glasses. The symbol image would be caused by l.e.d.s in the bowed frame. Their illuminated symbols would then be directed into the lens of the glasses, and these would project an image so that it appeared to the user to be in focus some 1200mm away close to the lips of the speaker. It is thought that the new system could help improve comprehension up to 90 per cent in favourable conditions. The device is only just at the laboratory/ experimental stage and is not likely to be available for some time.

Speech Synthesisers

Medical applications of electronics are always nice to report on because it means that circuit ingenuity is serving a very worthwhile purpose. One company has launched two l.s.i. chips to form a programmable digital processor that can be used in a speech synthesiser circuit. This is aimed at the manufacture of a text-to-speech system that should be able to offer blind people a vocabulary of some 200 English words.

Sonic Sinbad

The area of underwater electronics is fascinating. Clearly a field where, to get to the top one must go to the bottom! A French company has developed an underwater ultrasonic flaw detecting system that looks interesting. The system uses an array of transducers arranged as 32 elements in a row, with a total of 5 rows. By special programming of the phasing of coherent energy bursts fed to the transducers, some 32 different focal planes are achieved. The net result is an image in three dimensions with 5120 points. Individual welded joints can be inspected under water, quite a feat. The system is also inspecting the inside of metals at various depths in the metal itself. Could be worth thinking about if you're an underwater treasure hunter, a sort of sonic Sinbad.

Wow!


While home computing continues to boom the professionals are racing ahead to bigger and better-or maybe smaller and better things. In Germany, for example, there's a very interesting single board beastie that can perform 32 million operations in one second. It's quite a clever approach. The idea is to fill the board with microprocessors and memories (plus attendant bits and pieces). The result is a single board with the equivalent computing power of a large mainframe. Organisation of the tasks on the board work out well. Each little module on the board handles one part of a mathematical problem. It can also interact with the others giving up its answers that they need, and taking in their answers in order to continue with its own tasks in the computation. In the original, currently on test, some 128 "microcomputer" modules are employed. The designers believe that a ten times increase in capability is easily possible. Makes you think, doesn't it? But not at 32 million operations a second.



HI-FIGLOSSARY

5

Gordon J KING



OFFSET ANGLE (PICKUP)

When a gramophone record is being cut the cutter head follows a true radial path across the disc as shown by the full line in Fig. 21. However, when a record is played using a conventional pivoted arm the stylus follows a curved path as shown by the broken line. The difference between these two paths results in *lateral tracking error*.

The amount of error is a function of by how much the angle between a line along the axis of the pickup cartridge and a line of disc radius deviates from 90 degrees. For example, in Fig. 22 at (a) the angle is exactly 90 degrees so there is no error. At (b), though, the angle is less than 90 degrees by the amount of the error angle (\$\phi\$) as shown. It will be apparent that the accuracy at (a) is achieved by shifting the axis of the cartridge off the axis of the arm. This is called the offset angle, which is defined at (a). At (b) it is assumed that the axis of the cartridge lies along the axis of the arm. This is not the whole story, however (see below).

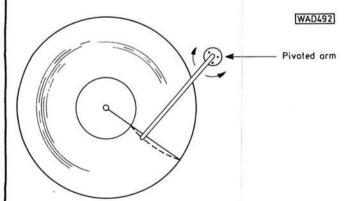
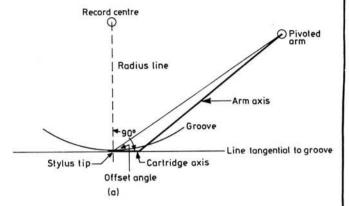


Fig. 21: When a gramophone record is cut, the cutter head traverses a true radial path across the disc as shown by the full line. When played with the pivoted arm, however, the stylus traverses an arc as shown by the broken line. The deviation from the true radial path is a function of lateral tracking error

OVERHANG (PICKUP)

While an offset angle can be arranged to eliminate lateral tracking error at one groove diameter, the error will start to show again at different groove diameters. This is countered by arranging for the stylus to overhang the turntable spindle by a calculated amount when a conven-



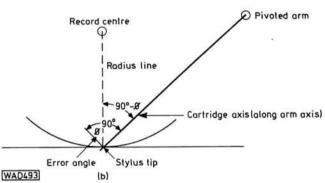


Fig. 22: Lateral tracking error is zero when the angle between a radial line and a line along the axis of the cartridge is 90 degrees, as shown at (a). At (b) is shown significant error since the required angle falls short of 90 degrees by the "error angle" () (see text)

tional pivoted arm is moved to the centre of the record. This is shown in Fig. 23, which also indicates that the least lateral tracking error obtains at all groove diameters when the overhang is carefully combined with the offset.

Overhang and offset are related to the length of the arm, and an alignment protractor of some kind is often used to establish the best value of overhang to use for the least lateral tracking error at the inner groove diameters, where the distortion can be highest owing to the reducing stylus/groove interface velocity and hence the reducing wavelengths of recorded signal.

Lateral tracking error can cause a significant rise in distortion (essentially even-order), particularly on high recorded velocities, so it is highly desirable to ensure the least error by careful adjustment to the cartridge in the headshell. With some arms the offset is provided by a carefully calculated geometric curve.

Other rather special arms are engineered for so-called parallel tracking, which means that the cartridge moves on a path which is exactly parallel to the recording radius. The artifices just described are not then required. Neither is side-thrust correction (see later).

HI#FI GLOSSARY

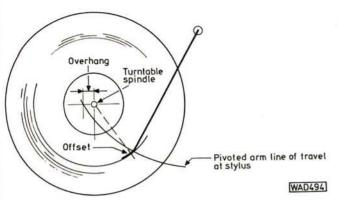



Fig. 23: In Fig. 22(a) the required angle is provided by the offset angle obtained by suitably angling the axis of the cartridge with respect to the effective axis of the arm. To help retain the required 90-degree angle at all groove diameters, the cartridge is positioned in the headshell so that the stylus overhangs the turntable spindle by a specified amount when the arm is brought to the centre of the record, which is usually established by an alignment protractor



PHASING

With hi-fi this applies mostly to the correct phasing of the stereo signals through the left and right channels, all the way from source to the speakers. On a mono source applied simultaneously to the two channels the signals should remain in step over the entire audio spectrum to the two speakers so that their cones also move in and out together. If the signal in one of the channels somehow gets reversed in phase (e.g., the cone of one speaker moving inwards while that of the other is moving outwards on the same signal), then sounds of progressively decreasing frequency will tend towards cancellation, resulting in a bass output deficiency.

Moreover, on a stereo signal the stereo image will fail to resolve precisely; there will appear to be a spread of the sound stage either side of the two speakers and "diffused" stereo will result. Special test records are available to assist with phasing tests. If an out-of-phase condition is detected this is easily cured merely by reversing the connections to one of the speakers, it matters not which one. Another good test is to place the two stereo speakers side by side and to play a record rich in very low bass notes, such as a large organ rendering, with the amplifier switched to mono mode. With one of the speakers connected one way round the bass output will be very weak. That would be the out-of-phase incorrect condition. By reversing the connections of one speaker the bass will be reproduced far more dramatically. That would be the correct condition.

PHON

This is the unit of *loudness* (see Part 4) which at 1kHz is equal in value to a dB scale; but the unit takes account of the variations in the sensitivity of the human ear at different frequencies and sound intensities.

PHONO PLUG

This type of plug is commonly used on hi-fi equipment to connect the programme sources to the amplifier, which is equipped with corresponding *phono sockets*. There is a centre connector which is connected to the "live" signal circuit and an outer connector surrounding it which is connected to the "earthy" side of the signal circuit and hence the outer braid of the signal lead.

PILOT TONE

This is the 19kHz part of the f.m. multiplex (MPX) stereo signal responsible for synchronously reclaiming or synchronising the 38kHz subcarrier generator in a stereo decoder, which is required for the re-constitution of the separate left and right channels. This signal, along with the residual subcarrier (most of the latter being suppressed at the transmitter), uses up ± 7.5 kHz of the total ± 75 kHz full modulation deviation, thereby leaving a deviation of ± 67.5 kHz available for the audio information.

The pilot tone is also used to activate the stereo decoder and to switch on the stereo indicator or "beacon" as it is sometimes called. Also see under *Multiplex decoder* in Part 4.

PINCH EFFECT

As the stylus of a pickup cartridge traces a recorded record groove it undergoes a vertical motion at twice the frequency of the lateral modulation owing to the groove walls becoming closer together with increasing modulation depth. This, of course, gives rise to 2nd-harmonic distortion, which can be regarded as a kind of *tracing distortion*. The effect is common to both mono and stereo recordings.

PLAYING WEIGHT (ALSO TRACKING WEIGHT)

The correct term is *playing force* since it refers to the downward force applied to the pickup stylus to yield optimum tracking within the capabilities of the cartridge at high amplitudes (low frequencies), and at high velocities and accelerations. The force is that effected by the pull of gravity on a mass and is commonly expressed in grams (e.g., the attraction of gravity on a mass of 1g effects a force of about 980 dynes at latitude 45 degrees and sea level). The SI unit of force is the newton (N), which is equivalent to 10⁵ dynes. An approximate conversion is to multiply the gram value by ten and call the result millinewtons (mN). Thus a playing weight of 1g becomes a playing force of 10mN. SI units are **just** beginning to percolate into the hi-fi literature!

High-flight cartridges in a suitable arm will track as low as 10mN, but it is best to track a shade higher than necessary than too low, for the resulting mistracking of the latter is not only subjectively disconcerting but more damaging to the record than the use of slightly more force. Side-thrust correction (see later) also helps to reduce the tracking force for a given tracking performance.

PRE-EMPHASIS

Pre-emphasis refers to the controlled "boosting" of high frequencies with respect to the lower frequencies when transmitting or recording, as shown by curve (a) in Fig. 24. Here the response is +3dB at just over 3kHz (actually 3184Hz) and the ultimate rate of rise close to 6dB/octave. This, in fact, corresponds to the UK and European preemphasis of f.m.

It is defined by a time-constant, which in the above example is 50µs. The frequency corresponding to the 3dB

point is equal to

$$\frac{1}{50 \times 10^{-6} \times 6.28}$$

or 3184Hz. In American countries the f.m. time-constant is 75µs, corresponding to

$$\frac{1}{75\times10^{-6}\times6\cdot28}$$

or 2123Hz. With a simple time-constant like this the response ultimately reaches a rate of change of 6dB/ octave (e.g., as per a single-pole filter).

To restore the response integrity it is necessary to apply the converse type of filtering at the receiver or in the replay amplifier. This is called *de-emphasis*, shown by curve (b).

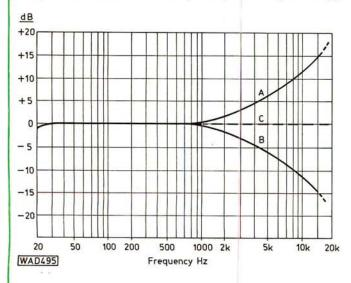


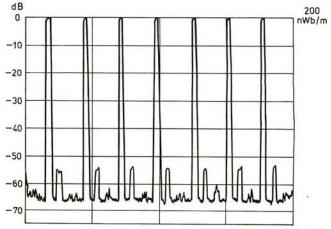
Fig. 24: Pre-emphasis (a) is equalised by de-emphasis (b) to yield a "flat" response (c). Upper-frequency noise is reduced by the attenuation of the deemphasis. The curves correspond to a time-constant of 50µs, which is the UK and European f.m. timeconstant

The net result is then a "flat" response shown by curve (c).

What is the point of all this, one might ask! Well, it is one way of improving the signal/noise (S/N) ratio because a fair amount of noise is composed of high-frequency components which are attenuated when the response is

equalised by the de-emphasis.

Pre-emphasis (a part of the RIAA recording characteristic-see under Equalisation in Part 3) is also used for disc recording, for low-speed reel-to-reel tape recording and for cassette recording. The time-constant is established by the specific recording characteristic, and in the case of the tape (see also under *De-emphasis* in Part 3).



WAD496

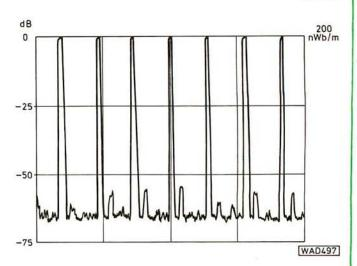


Fig. 25: Print-through characteristics of Maxell UDXLII cassette tape after 48 hours storage at 20°C. (a) first play, and (b) showing how the average printthrough ratio is increased by rewinding the tape before playing. The tape was recorded with 1s 1kHz pulses at a recording level corresponding to 200nWb/m with approximately 10s intervals between the pulses. Replay was through a 1kHz bandpass filter to the pen-chart recorder to decrease the swamping tape noise. The signal before the main pulse is preecho and that after the main pulse post-echo. The overall length of each recording is about 100 seconds

HI-FIGLOSSARY

PRINT-THROUGH

Owing to the intimacy of adjacent layers of spooled magnetic tape, information print-through can occur which, in severe cases, manifests as pre- and post-echo effects during replay, particularly related to heavily-recorded passages of music and high-amplitude transients.

Chromium dioxide (Cr) tape seems to be more prone to the effect than lower coercivity ferric (Fe) or modified Fe formulations. Measurements that I have made in my own lab also indicate that the metal particle tapes are less prone to the effect than Cr brands. However, environmental storage of a recorded spool of tape can have a marked effect on the print-through, which becomes worse as the storage temperature is increased. Humidity, too, would also appear to play a rôle.

It is also possible to reduce the print-through by rewinding a recorded tape before playing, as can be seen by comparing pen-chart recording (b) in Fig. 25 with that at (a). See caption for details. In general, I have not personally found cassette tape print-through particularly troublesome when the ratio is around 50dB or more. However, incorrect storage of Cr tape (in the rear window of a car, for example!) can lead to lower print-through ratios which are subjectively apparent.



QUIETING

With f.m. receivers, the level of background noise decreases as the aerial signal level increases. Starting at very low input signal level, the noise decrease is at first very swift, after which it slows down, ultimately reaching

the mono *noise floor* with an input of 1 or 2mV, depending on the receiver's sensitivity. The amount in dB by which the noise falls when the receiver is fed with a v.h.f. signal of given voltage is the quieting. For a quieting of 50dB, the aerial input signal usually needs to be about ten times (20dB) stronger in stereo than mono mode.



RECORDING CHARACTERISTIC

This refers to the nature of signal boost or cut applied during recording, usually to an agreed standard (see under RIAA). When replaying, an inverse characteristic is used to achieve a "flat" frequency response (see also under Equalisation in Part 3).

Index of Partly Defined Jargon

Coercivity
De-emphasis
Equalisation
Lateral tracking error
Loudness
Multiplex decoder
Noise floor
Parallel tracking
Phono socket
Playing force
Side-thrust correction
Sound stage
Tracing distortion

TO BE CONTINUED

HAVE YOU SEEN THE NEW PW QSL CARD?

Then turn to page 30

KINDLY NOTE!

Burglar Alarms Part 3, Dec. 1979

Readers should note that the GDHM microwave module and antenna are available from the author P. J. Wales, PO Box 88, Aylesbury, Bucks. under a special arrangement with the manufacturer. Orders and queries should *not* be directly addressed to Plessey Ltd.

AF Speech Processor, Jan. 1980

In the circuit diagram, Fig. 6, the junction of C3 and R6 should be connected to the emitter of Tr1. The p.c.b. (Fig. 9) is correct.

SPECIAL PRODUCT REPORT




MULTIMETER

Not very many years ago, digital measuring instruments came in 19 inch, rack-mounting, steel cases, and consumed considerable quantities of power. Since then, in common with calculators, they have got smaller, cheaper, more versatile and more reliable, and the day of the "personal" digital multimeter is with us.

The Fluke 8022A is such an instrument, pocket-sized and offering a comprehensive range of measurements at a standard of accuracy far surpassing that of an analogue multimeter. The shape and size, and the arrangement of the push-button range selectors, make possible one-handed operation of the instrument, even by someone with quite small hands. The case moulding is ribbed around the centre section to provide a firmer grip.

The display is a $3\frac{1}{2}$ -digit liquid crystal type with digits approximately 11mm high and good contrast even in low light levels, though it is a pity that a non-reflective material could not have been used for the display window, to obviate irritating glare from overhead lighting when the instrument is used on the bench top. In this position, the display is tilted about 10° up from the horizontal. The glare problem can be largely overcome by using the tilt-bail built into the back of



continued on page 47▶▶▶

* specification

DC Volts:

Ranges: 200mV, 2, 20, 200, 1000V Accuracy: ±(0.25% of reading + 1 digit)

Input Impedance: $10M\Omega$

Overload Protection: 1000V d.c. or peak a.c.

AC Volts:

Ranges: 200mV, 2, 20, 200, 750V Frequency Range: 45-450Hz Accuracy: ±(1% of reading + 3 digits)

Input Impedance: $10M\Omega$ in parallel with <100pFOverload Protection: 750V r.m.s. or 1000V peak

DC Current:

Ranges: 2, 20, 200, 2000mA

Accuracy: $\pm (0.75\% \text{ of reading} + 1 \text{ digit})$

Burden Voltage: 250mV r.m.s. max (700mV r.m.s.

on 200mA range)

Overload Protection: 2A/250V

AC Current:

Ranges: 2, 20, 200, 2000mA Frequency Range: 45-450Hz

Accuracy: ±(2% of reading + 3 digits)

Burden Voltage: 250mV r.m.s. max (700mV r.m.s.

on 200mA range)

Resistance:

Ranges: 200, 2k, 20k, 200k, 2000k, 20MΩ Accuracy: $\pm (0.2\% \text{ of reading} + 1 \text{ digit})$

 $\pm (0.3\%$ of reading + 3 digits) on 200 Ω

 \pm (2% of reading + 1 digit) on 20M Ω

range

Overload Protection: 500V d.c. or r.m.s. a.c.

Size: 1800 × 860 × 450mm


Weight: 0.37kg

NEXT MONTH IN...

ractical

ON SALE TTH. MAR.

PULL-OUT 8-PAGE SUPPLEMENT N SERVICI



Written by an autho with years of experience in servicing, and o teaching it to others, thi special supplement tell you how the profes sionals do it-logically swiftly and accurately

LOW FREQUENCY SIGNALGENER



Based on the ubiquitous Intersil 8038 waveform generator, this unit provides sine, square or triangular waves from 10Hz to 70kHz, with an output of up to 4V peak-to-peak

Add automatic "ducking" to your disco ar tape recording system. This handy gadget fades the music down when you speak, and restores normal volume when the announcement or commentary is over



Although a standard servo mechanism such as that described last month can be used to operate a variable resistance motor controller this is very wasteful both of a servo and also of power.

A simple electronic speed and direction controller can be built using a Signetics NE544 servo amplifier chip which will give good speed control with forward and

reverse direction as well.

The unit described in this article is suitable for use in electric boats and cars and gives excellent control over the speed of the model from full ahead to full astern with a distinct centre-off position.

The block diagram of the speed controller is shown in Figure 1 and this shows it to be essentially the standard servo system with the mechanical part of the feedback loop broken and extra output drive capability added to cope with the high motor currents encountered in electric boats and cars.

The internal pulse width is set up to be 1.5ms wide as long as the input signal pulses are also 1.5ms wide. In this condition there is no output from the circuit hence the voltage across the motor is zero.

As the input signal is increased in length the resultant error signal is amplified by the pulse stretcher and the resulting pulses applied to the output stage.

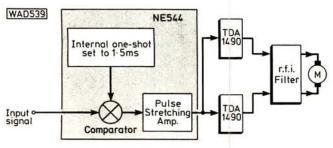


Fig. 1: Block diagram

The gain of the pulse stretcher is such that when the error pulse is 1ms wide the output is continuous in nature and the motor is driven as hard as possible.

For input signals with a width of less than 1.5ms the output signals are in the opposite phase and the motor direction is reversed.

A licence is required to operate radio control equipment. This costs £2.80 for five years. Application forms are available from: The Home Office, Radio Regulatory Dept., Waterloo Bridge House, Waterloo Road, London SE1 8UA

Circuit

Figure 2 shows the circuit of the speed controller. Component values around the NE544 have been altered from the standard servo circuit to give the correct pulse stretcher gain and a definite off position. The output drive is provided by two TDA 1490 quasi-complimentary dual darlington devices, as it is beyond the capability of the NE544 to sink these sort of currents. The power supply is adequately decoupled by the 100μF capacitors (C9, 10) and the output of the TDA 1490 devices decoupled to 0V by the 47nF capacitors (C11, 12). The NE544 receives its power from the receiver NiCad batteries keeping the high current motor supply separate.

Output currents larger than 5A can be accommodated by using output bridges built from discrete transistors, but this requires the use of special low saturation voltage devices and as these are rather expensive no details of this sort of output bridge are provided here.

One potential trouble with this sort of controller is the production of r.f.i. noise, but this has been kept under control by the inclusion of a special π filter across the motor.

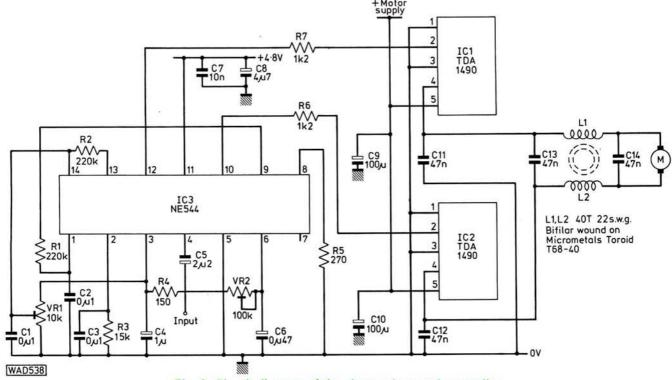


Fig. 2: Circuit diagram of the electronic speed controller

Construction and testing

The p.c.b. and component overlay are shown in Figure 3. Construction is straight-forward and simple. The TDA1490 i.c.s must be insulated from the metal heatsink.

The toroidal choke (L1, L2) consists of 40 turns biflar wound on a Micrometals toroid, and should be located,

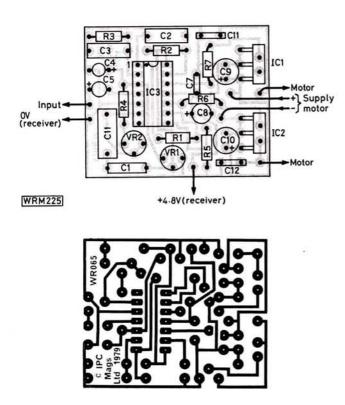






Fig. 3: (Top) component layout of the p.c.b. shown full size above







The finished speed controller showing the aluminium heat sink covering the components. The output transistors must be insulated from the heat sink



The component side of the finished p.c.b. without the heat sink. Compare this with the photographs of the prototype unit shown on the previous page



The radio frequency interference (r.f.i.) filter showing the bifilar wound toriodal inductors and the way in which the unit can be built on a small piece of Veroboard

* components

Resistors		
¼W 5%		
150Ω	1	R4
270Ω	1	R5
1-2kΩ	2	R6,7
15kΩ	1 2 1 2	R3
220kΩ	2	R1,2
Potentiometer	'S	
Cermet trimmer	s top adju	usting
10kΩ	1	VR1
100kΩ	1	VR2
Capacitors		
Tantalum		
1μF 25V	1	C4
2.2µF 35V	1	C5
4.7µF 35V	1	C8
100μF 10V	2	C9,10
Ceramic		
10nF	1	C7
47nF	4	C11,12,13,14
Polyester		
0·1μF	3	C1,2,3
0·47μF	1	C6
Semiconducto	rs	
Integrated Circu		
NE544	1	IC3
TDA1490	2	IC1,2
Inductors	L.M.	and as Missessatele total
L1, L2. 401	Diffiar W	ound on Micrometals toroid

L1, L2. 40T biflar wound on Micrometals toroic type T68–40.

Miscellaneous

Printed circuit board; 22 s.w.g. aluminium 40 \times 80mm for heat sink; power transistor mounting kit (2).

together with two 47nF capacitors (which must be disc ceramic types) as close as possible to the motor and not on the main p.c.b. A heatsink for the output devices is easily made from thin sheet aluminium folded so as to cover the p.c.b. Two small holes will need to be drilled in the heat sink to allow VR1 and VR2 to be adjusted.

Setting up

The only setting up needed is of the set centre (VR1) and set full power (VR2) presets. With the transmitter joystick at the centre of its travel adjust the set centre potentiometer so that the motor is stationary. Now move the joystick fully one way at which point the motor should start to revolve. The set full power preset should now be adjusted until the point at which the motor speed no longer increases is reached.

Next month we will cover the installation of the FM-80 system in different types of models including aircraft, boats and electric cars.



PRACTICAL WIRELESS, Westover House, West Quay Road, Poole, Dorset BHIS IJG

The Australian Scene

The Editor,

Sir: I thought your readers might be interested in the licensing requirements for radio amateurs in this country, since I understand that the UK does not have a "Novice" amateur certificate of proficiency.

Amateur radio here in Australia has seen a tremendous boost since the advent of CB (Citizens' Band) radio, which uses a slot between 27-015 and 27-225MHz. Most amateur operators licensed within the last two years have experienced CB radio-indeed it was probably CB which gave them their first experience of two-way communications. I was involved for around a year in CB, which taught me a few basic principles about antennae, propagation of radio waves, v.s.w.r. and so on. So, the next logical step for me was the Novice certificate.

The Novice certificate of proficiency entails three exams, these being: 1. THEORY—a basic test of transmitting and receiving principles; valves; transistors and their operation; propagation and antennae. 2. REGULATIONS—a written (multiple choice) test on current rules and regulations governing the safe and legal operation of an amateur radio station. 3. MORSE CODE (CW)—the candidate must satisfy the examiner that he/she is proficient in the sending and receiving of numerals and plain language at a speed of five words per minute.

On passing these exams, the candidate is then given a callsign with the prefix VK (Australia) followed by a number which signifies the State of residence:

VK1—Australian Capital Territory (Canberra)

VK2—New South Wales

VK3-Victoria

VK4—Queensland

VK5—South Australia

VK6-West Australia

My callsign is VK3NAY. The "N" signifies a Novice station, "VK3" signifies that I reside and operate in the State of Victoria, in the Melbourne area. If your short-wave listeners or amateurs have heard calls having a suffix starting with "V", e.g. VK3VAA, these are also Novice stations, it's just that we've run out of "N--" suffixes. The series will be VAA-VZZ, but what will be used next I do not know. YAA-YZZ and ZAA-ZZZ are Limited licence holders, limited to 6 metres and above.

Our full licence holders, who must achieve 10 w.p.m. c.w. proficiency and pass a much stiffer theory exam, have suffixes AA-ZZ, AAA-AZZ, BAA-BZZ and DAA-DZZ. We're about halfway through the "D" calls at present. A "VK-C--" callsign indicates a station that moves around Australia a lot, and uses the area or State number with his

Bands, modes and powers for the various classes of operator are as follows:

Novice: Phone — 10W mean a.m., 30W p.e.p. s.s.b.

CW -10W

3.525-3.625MHz, 21.125-21.200MHz, 28-100-28-600MHz.

Limited: RTTY, SSTV, ATV, f.s.k., f.m., a.m., p.m. s.s.b.

150W mean, 400W p.e.p.

No c.w.

52-54MHz, 144-148MHz, 1215-1300MHz, 2300-2450MHz, 3300-3500MHz, 5650-5850MHz,

10 000-10 500MHz, 24 000-24 250MHz.

Full: As for Limited, plus c.w. and the following bands: 1800-1860kHz, 3.500-3.700MHz, 7.000-7.150MHz, 14.000-14.350MHz, 21.000-21.450MHz, 28-000-29-700MHz.

I have had the good fortune to work 3 "G" stations on 15m, one contact lasting 30 minutes. The rig used was a TS120V, feeding simple dipoles only eight feet above ground level, and without baluns.

We now have a second CB service which uses 40 channels in the 50cm band, 476-477MHz with F3 (f.m.) modulation. If the UK ever looks to a CB service, this is where to put it. There is no DX QRM, but contacts up to 200 miles have been achieved with 5W into a vertical gain antenna.

> Phil Perry VK3NAY, Wantirna South, Victoria, Australia



It's so easy and tidy with the Easibind binder to file your copies away. Each binder is designed to hold approximately 12 issues and is attractively bound and blocked with the PRACTICAL WIRELESS logo. Gold Letraset supplied for self blocking of volume numbers and years.

Price £4.10 including postage, packing and VAT. Why not place your order now and send the completed coupon below with remittance to: IPC Magazines Ltd., Post Sales Dept., Lavington House, 25 Lavington Street, London SE1 OPF.

it's easy With

Order	form PRACTICAL WIRELESS
	e P.O./cheque value .binders
	quired LETTERS PLEASE)
Name .	
Address	
Date	



Construction

The unit is mounted in a standard Bazelli case. Drilling details can be taken from the front panel markings as detailed in Fig. 8. Four holes are also needed in the base of the box for the stand-offs which support the p.c.b. These can be marked through using the board as a template, remembering that the rear of the finished board should fit 4.5mm forward from the back of the case to clear the grommets. If fitted too far forward, the p.c.b. will foul the front panel controls, see photographs. Three grommets are fitted in the rear panel, 3mm higher than the p.c.b. and placed to take the three flying leads, i.e., the coaxial output lead to the Purbeck Y input, the lead to the EXT TRIG socket and the lead from the ALT GATE socket. The 180° 5 pin DIN supplies socket is also mounted on the back panel, but higher up, clear of the p.c.b. The exact position is not important. Note that one pin is not used, and ensure that the metal shell of the socket makes good contact to the metal case. A short jumper lead with a 180° 5-way DIN plug at each end connects the Dual Trace Unit to the Purbeck.

Although only four pins are used (the Dual Trace Unit does not use the +150V STAB supply), all five should be wired to match the socket on the Purbeck front panel.

A sixth wire connects the metal shells of the two plugs

together and should on no account be omitted.

Having completed all the drilling and prepared the metalwork generally, check that the controls, p.c.b. and power sockets all fit; much better find out now if they don't, rather than later on! All being well, it is time to load the p.c.b. Before fitting any components, fit the board pins, of which there are 28. As in the Purbeck, the 733 video amplifier chips must mount direct on the board to keep lead lengths to a minimum. The four c.m.o.s. chips however can be accommodated in i.c. sockets; on balance this is well worth doing, even though the sockets cost nearly as much as some of the i.c.s! As the design does include c.m.o.s. devices, make sure before you start that you

have a soldering iron with a three core mains lead and that the earth lead is in good order and properly earthed. The small amount of point to point wiring should be completed

after all the components have been fitted.

With the p.c.b. complete and carefully checked, it is time to turn to the attenuators. The two input attenuator switches S501 and S502 are constructed similarly to that of the Purbeck, but with one less position. The Y2 channel attenuator S502 is mounted rotated 180° relative to S501, to bring the trimmers to the right hand side where they can be easily reached for adjustment. With the attenuators complete and visually checked, the loading of the front panel components can begin. A transparent film overlay is available for this unit marked in a matching style to the Purbeck.

Fit the p.c.b. stand-offs in the base of the case and the grommets in the rear panel. Then fit all front panel controls and sockets except the four rotary switches. The two 400V working 0·1μF capacitors C501, 502 should now be mounted on the a.c./d.c. coupling switches S501, 502. Also wire R501, 502 between these switches and the input

Fit the printed circuit board onto the four stand-offs, feed the coaxial lead through the grommets and connect them to the appropriate board pins. Wire the Variable gain controls R517, 518 and the SHIFT controls R519, 520 to the appropriate pins on the p.c.b. as in Fig. 11 noting carefully which wires cross over.

Next fit the front panel rotary switches, having prewired them as far as possible—e.g., R523 and C522 ready mounted on S505, using spare contacts as anchoring points for the other ends of these components. C522 is grounded to the p.c.b. ground plane via the outer of the short length of coaxial cable whose inner connects R523 to R648 and C621. R521 and 522 mount between the board and S505a as in the photographs. Wiring up the mode switch S506, the two input attenuators, and the supplies from the rear panel socket to the p.c.b., concludes the constructional work. Do not fit the cover at this stage, but carefully centre all the pre-set potentiometers.

★ components

Resistors			Capacitors		
½W 5%			Ceramic		
4			47pF	2	C509,510
10Ω	4	R607,608,611,612		2	C601,602
			330pF	2	
47Ω	3	R633,644,648	470pF	2	C515,516
68Ω	2	R501,502	1nF	1	C630
330Ω	4	R605,606,609,610			
510Ω	1	R642	Ceramic Disc		
680Ω	1	R662	10nF	3	C625,627,628
1kΩ	10	R515*,516*,603,604, 619,620,639,640, 641,656	0·1μF	10	C603,604,605,606,611, 612,615,616,619, 620
1.2kΩ	4	R623,624,625,626			
1.3kΩ	1	R643	Polyester		
1.8kΩ	5	R613,614,615,616,	4.7nF	2	C521,522
		654	0·1μF (400V)	3	C501,502,626
2kΩ	1	R647	Tantalum		
2·2kΩ	3	R521,522,523		1	C629
2.4kΩ	1	R655	4·7μF (10V)	1	
2.7kΩ	4	R645,657,663,665	17μF (16V)	12	C607,608,609,613,
3.6kΩ	1	R652			614,617,618,621,
3.9kΩ	1	R638			622,623,624
4.7kΩ	1	R666			
5.6kΩ	1	R646	Min. Trimmer		
7·5kΩ	1	R660	22pF	14	C503,504,505,506,507,
		0.0000000000000000000000000000000000000	•		508,511,512,513,
8·2kΩ	1	R653			514,517,518,519,520
10kΩ	4	R511*,512*,627,628			014,017,010,019,020
15kΩ	1	R636	Semiconductors		
18kΩ	1	R651	Transistors		
22kΩ	4	R631,632,650,657	E421	2	Tr 601,602
$27k\Omega$	1	R649 (select on test)	BC107	4	Tr 607,608,609,610
47kΩ	2	R635,644	BSV81	4	Tr 603,604,605,606
100kΩ	5	R507*,508*,658,661,		17.50	11 000,004,000,000
		664	Integrated Circuits	•	
470kΩ	2	R601,602	CD4001	1	IC606
910kΩ	2	R505*,506*			
1MΩ	6		CD4047	1	IC604
110122	0	R503,504*,509*,	CD4052	1	IC607
****		510*,513*,514*	CD4081	1	IC605
*1% tolerar	ice		CA3018	1	IC603
			LM733	2	IC601,602
			Switches	-1- 0	CEO1 FO2
			Min. s.p.s.t. togg		S501,502
Potentiometers			Rotary 2p4w	1	S505
r otentiometers	•		Rotary 3p4w	1	S506
Min. horizontal s	keleton p		Rotary 2p4w	2	S503,504 (see text)
100Ω	2	R617,618	Miscellaneous		
470Ω	2	R621,622		6: Prin	nted Circuit Board; 50Ω b.n.c.
2.2kΩ	1	R637	sockets LIG100	4/11/2)	; 5 pin 180° DIN socket (1);
10kΩ	2	R629,630	5 pin 1900 DII	V pluc	/2): Sifem collet keeks with
	-		5 pm 180° Dm	v plug	(2); Sifam collet knobs with
Min. 1/4 inch shaft	notentio	meters	nut covers, 15n	nm wir	ng (4), 15mm plain (4); p.c.b.
$1k\Omega$ (lin.)	2		mounts (4); 50	b.n.c	. plug (1); Min. coaxial cable
10kΩ (lin.)	2	R517,518 R519,520			panel overlay (1). Sockets 14
		BDIMBALL	pin d.i.l. (3), 16	- i 1 1 1	(1)

Purbeck modifications

Whilst construction of the Dual Trace Unit is now complete, there are some necessary modifications to be performed on the Purbeck itself. These are shown in Fig. 10. The reason for changing S6's circuitry lies in the nature of the signal in the 'scope's Y amplifier when the Dual Trace Unit is in the Chopped mode. The Y signal switches rapidly between the two traces displayed, at approximately a 100kHz rate. The two traces may be displaying no

waveform at all—just two straight lines—but the Y signal in the Purbeck is still a 100kHz square-wave with a peak-to-peak amplitude equal to the separation between the traces, which could be up to full screen. With the original/single pole INT/EXT trigger select switch, the fast edges of this square-wave are partially coupled via the small capacitance of the open contacts into the trigger circuit. Although much attenuated, they are still sufficient to

upset the trigger signal fed in via the external trigger socket from the Dual Trace Unit, tending to make the trace synchronise to the chopping frequency. The modified arrangement with the double pole switch entirely avoids this problem. In fact, it is a worthwhile modification for any Purbeck owner who has experienced problems when using external trigger, even if they have no intention of building the Dual Trace Unit. Note also the changed components associated with the external trigger input sockets.

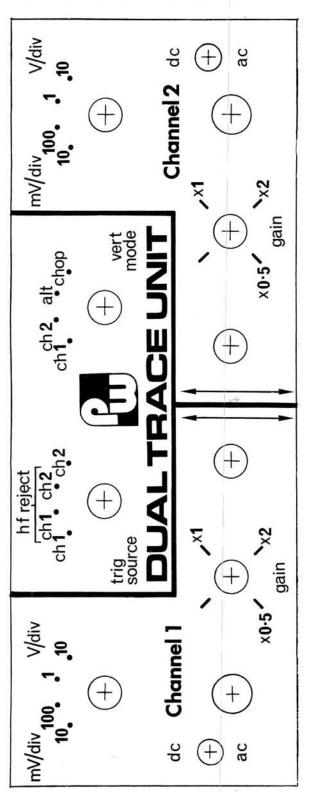


Fig. 8: The front panel of the Dual Trace Unit shown full size


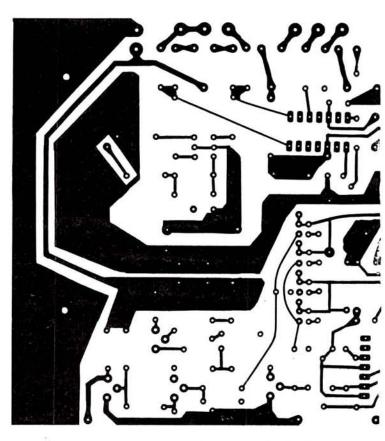



Fig. 9: The double-sided printed circuit board is used for the C shown full size above with the track pattern





ual Trace Unit. The ground plane pattern (component side) is for the opposite side shown full size below



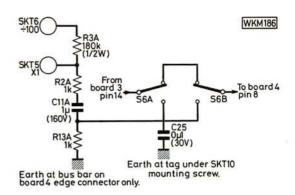


Fig. 10: Modifications needed to the PW Purbeck oscilloscope to enable the Dual Trace Unit to be used with it

Testing

Check with a multimeter that the shell of the 5 pin DIN socket and the p.c.b. ground plane are both connected to the metalwork (ground) and that none of the supply pins of the DIN socket is short-circuit to ground. The unit should now be connected to the Purbeck oscilloscope, which should be set to 100mV/div, ×1, a.c. coupled, and the 'scope switched on. Check straight away that the +12V, +5V, -6V and -12V supplies at the pins of the Dual Trace Unit's supplies socket are present and correct. (If not, switch off immediately and investigate.) Set the trigger selector S505 and the mode switch S506 to Y1, the Y1 input attenuator S503 to 100mV/div and the Y1 gain control to maximum, i.e., fully clockwise. The Y1 shift control should be centred, and the d.c. conditions set up as follows.

1. Centre the trace on the screen of the Purbeck, then switch the Purbeck's input to d.c. coupled.

2. The trace will almost certainly move off centre and possibly off screen. If this happens set the Purbeck to 1V/div. Using the Y1 shift control of the Dual Trace Unit R519, re-centre the trace, switching back to 100mV/div to enable this to be completed exactly. If the trace cannot be completely centred leave the Y1 shift control at the end of its travel where the trace is nearest centred and complete centring with SET ZERO control R637 on the board.

3. Y1 balance control is now set up as follows: Rotate the gain control RV1, and it will, almost certainly, be found that the trace moves up and down. Adjusting R617 one way or the other will increase or decrease the amount of movement and R617 should be carefully set so that rotating the gain control over its whole travel results in no vertical movement of the trace. Note that the setting of R617 to achieve this will of course result in the trace not

4. Having set R617 the Y1 balance control, the SET ZERO control R637 should now be set such that the Y1 shift control R519 produces, at the extremes of its travel, an equal shift in the upwards and downwards directions relative to the centre of the screen. R629, the pre-set SHIFT CAL control should then be adjusted so that the full range of the front panel shift control just shifts the trace from the top to the bottom of the graticule.

5. Set the mode switch to select Y2 only and set up the Y2 balance pre-set R618 so that varying the Y2 gain control R518 does not change the vertical position of the trace. This is carried out as in 3 (above). Also adjust the Y2 preset SHIFT CAL control R630 to set the range of the Y2 front panel shift control R520 to eight vertical divisions. This range may not be centred equally above and below the graticule centre line; this is due to differing offsets in

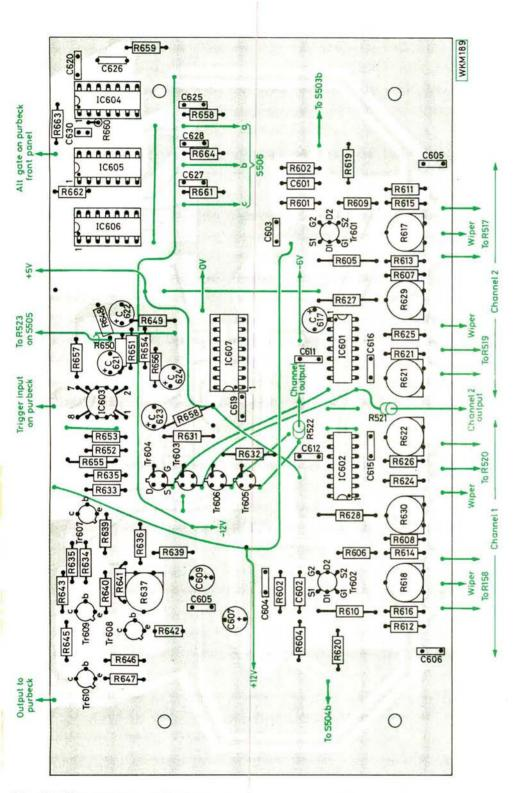
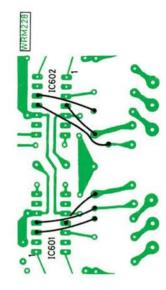


Fig. 11: The component placement diagram for the Dual Trace Unit. Note that the components are fitted to the ground plane side of the p.c.b. taking great care to ensure that connections are only made to the ground plane where indicated. The components are numbered odd for Channel 1 and even for Channel 2






Fig. 12: These links must be made using insulated wire, on the opposite side of the p.c.b. to the components

the 733 video amplifiers IC601 and 602. Any off-centring of the Y2 shift range can be halved by slightly re-adjusting the SET ZERO pre-set control R627. This splits the difference between the Y1 and Y2 shift controls. It also completes the setting up of the d.c. conditions.

Input attenuators

The next step is to set up the input attenuators for correct frequency response, and this requires a square-wave generator at say 5kHz, with adjustable output. The calibrator described in "Passive 10:1 divider probe for the PW Purbeck" in the June 1979 issue is very suitable, but arrangements will need to be made to "tee" it into the +12V STAB supply as you can't plug both it and the Dual Trace Unit into the Purbeck's accessory power socket at once!

It is assumed in the following that the 10:1 divider probe, which is currently used with the Purbeck, is correctly set up for use with that instrument, and that it will also be used with the Dual Trace Unit. This being so, it would clearly be inconvenient to have to re-adjust the probe every time it is changed over from the scope to the Dual Trace Unit and vice-versa, and the following procedure is designed to avoid this.

Probes

Check using the calibrator that the 10:1 divider probe really is correctly set up for use with the Purbeck. Now unplug the probe from the latter and connect up with the Dual Trace Unit.

Always switch the 'scope off whilst plugging in or disconnecting anything from the accessory power socket.

Connect the probe to the Y1 input of the Dual Trace Unit which should be set to Y1 only, Y1 trigger source. Set the Y1 VAR GAIN control to maximum, the Y1 input attenuator to 10mV/div, and the calibrator to 20mV output.

The resultant square-wave on the screen will probably not have square leading edges (see Fig. 3 of the June 1979 article on the 10:1 passive probe). Adjust C503 to obtain the correctly compensated waveform of Fig. 3a.

Now remove the probe and with the square-wave generator connected directly to the Y1 input set up C507, 513 and 519 in turn at the 100mV/div, 1V/div and 10V/div settings of S503, using an appropriate output from the calibrator and setting of Y1 VAR GAIN for each range. Now re-connect the 10:1 probe between the calibrator and the Y1 input socket and adjust C505, 511 and 517 in turn similarly.

This completes the setting up of the Y1 input attenuator, and the whole procedure should now be repeated to set up the Y2 input attenuator. With the Y1 gain control at maximum (counter clockwise) set the gain by adjusting GAIN CAL preset R621. Similarly set the Y2 gain with R622, and mark the ×0.5, ×1 and ×2 settings on the panel. This finally completes the setting up of the unit, which is now ready for use.

The final part will cover using the Dual Trace Unit with the Purbeck oscilloscope.

A transparent front panel overlay is available to fit the case recommended. This overlay can be obtained from the editorial offices, price £1.60 including postage. It is understood that Watford Electronics will be supplying ready punched and printed cases for this project.


FLUKE 8022A DMM REVIEW

▶▶▶continued from page 36

the case. This raises the display to around 45° to the bench. Automatic polarity indication is included in the display, as is overrange.

The manufacturers claim a battery life on continuous operation of typically 200 hours for an alkaline battery, or 100 hours for a zinc carbon, the type used being a standard 9V, NEDA 1604 ("PP3" size). A "battery low" indication is given on the display when approximately 20 per cent of the battery life remains. A battery eliminator is available for mains operation.

Of the six resistance ranges provided, three have a full-scale voltage of less than 250mV, and therefore will not turn on a silicon diode junction, while the remainder have a terminal voltage of at least 700mV (1V on the $2k\Omega$ range) and will turn silicon diodes on. By the selection of an appropriate range, it is therefore possible to ignore the effect of diodes on in-circuit measurements, or not, as desired.



Internal view of the multimeter. The tlexible p.c.b. material acts as a screen

The test leads provided are 1-2m long, terminated in special safety-shrouded 4mm connectors, but standard 4mm banana plugs will also fit the meter sockets. Only test prods are included, but other clips with a 4mm socket could be substituted for these.

Handbook

The measurement ranges of the instrument are summarised in the specification table, but full details are given in the handbook, which is among the most comprehensive seen for an instrument of this type. Subjects covered include full specification, operating instructions, check-out list, and measurement techniques (including conversion tables for various input waveforms). A detailed description of the theory of operation (the dual-slope integration technique is used, with a quartz crystal clock running at a multiple of the mains supply frequency) is given, plus maintenance, calibration, and trouble-shooting procedures, with circuits, component layouts, etc., provided.

The handbook is rounded off with a list of optional accessories available. These include carrying case, temperature probe, high voltate probe, two r.f. probes, current transformer, current shunt and battery eliminator.

The 8022A is covered by a full two year Warranty, and is available, price £102.35 including VAT, plus £2.50 p. and p., direct from Fluke International Corporation, Colonial Way, Watford, Herts WD2 4TT, telephone (0923) 40511, or from their distributors.

PRODUCTION LINES alan martin

New Bench/Portable d.m.m.

Microprocessor techniques have allowed Fluke to incorporate some very useful features in their latest low cost $4\frac{1}{2}$ digit 8050A d.m.m. For, apart from being a very compact and highly accurate bench/portable model with 39 measurement ranges and nine functions, the 8050A also provides unique dB computing and offset modes in addition to a high performance true r.m.s. capability.

In the dB mode, the 8050A d.m.m. allows the user to call up any of the 16 reference impedance levels from 8 to 1200 ohms and to display the readings directly in dBs.

Additionally, a reference/offset mode allows any input signals to be stored either as a reference value for relative dB readings or as an offset against any reading. In offset mode, the user can zero-out any lead resistances for really high resolution impedance measurements or set up a reference offset and display only the variance from that reading.

These absolute and relative dB modes with offset greatly simplify measurements in audio, amplifiers and telecommunications circuits as well as in production testing where only the variance from the stored value may be required. The offset facility is available on all functions such as a.c./d.c. Volts or Amps, Resistance or Conductance.

The high resolution $4\frac{1}{2}$ digit l.c.d. display is matched by a basic d.c. accuracy of 0.03% specified over a full year. Measurements can be made down to $10\mu V$, 10nV, $10m\Omega$ with Fluke's true r.m.s. hybrid circuit providing excellent spectral response

If you please

Would readers kindly mention "Production Lines", when applying to manufacturers or suppliers featured or, this page. on a.c. In addition to its comprehensive volts, ohms and amp ranges, the 8050A also has two conductance ranges for really high impedance measurements to $100\,000M\Omega$, as well as low power ranges for in-circuit measuring of diodes and resistors.

An additional safety feature is an h.v. display whenever a dangerous voltage over 40V is present on the probes. This is especially useful in the dB or relative modes where the displayed reading does not show the actual input value. Further safeguards protect against overloads or misuse and the instrument is conservatively rated to withstand transients to 6kV.

A wide range of accessories such as high voltage probes, current transformers, shunts, temperature and r.f. probes, remote hold probe, battery pack, and safety leads make the 8050A a complete measurement system for the bench of field.

The 8050A is available as a mains only version costing £199 plus VAT and a mains/battery version which incorporates a built-in rechargable battery pack and costs £239 plus VAT.

Further details from: Fluke International Corporation, Colonial Way, Watford, Herts WD2 4TT. Tel: (0923) 40511.

600MHz Mini Counter

From Sota Communication Systems Ltd., comes the Davis 7208 v.h.f.-u.h.f. Frequency Counter which incorporates the latest l.s.i. technology in a wide range portable instrument at a reasonable price.

Among the outstanding features of the 7208 are, an all metal case for r.f. shielding, large 10mm 8-digit l.e.d. display, built-in prescaler, gate light, proportional control crystal oven (optional), automatic decimal point, and with the built-in v.h.f.-u.h.f. preamp the 7208 can directly measure low level r.f. signals from r.f. generators. The 7208 can be operated completely portable with the NiCad battery option.

Priced at £145.00 plus VAT, the 7208 is available from the exclusive UK distributor: Sota Communication Systems Ltd., 26 Childwall Lane, Bowring Park, Liverpool L14 6TX. Tel: 051-480 5770.

More Bits/Tips

Adcola Products has announced the extension of their range of iron plated soldering bits/tips to include soldering tips suitable for the Weller Magnastat tools. Available in ten different profiles and three different temperatures rated 316°C, 370°C and 426°C.

Adcola has formed a Plated Products Division whose aim is to solely concentrate on the production of iron plated bits, at realistic prices, with an ever widening range of profiles and types to suit every requirement of the user of electrically heated soldering tools.

Further information from: Adcola Products Limited, Gauden Road, London SW4 6LH. Tel: 01-622 0291/3.



New Radio I.C.s

Two new circuits which will considerably increase the level of integration possible in professional radio equipment have been introduced by Plessey Semiconductors. Both products, the SL6270 and SL6310, are additions to the recently introduced SL6000 series of radio linear circuits.


The SL6270 is a microphone amplifier with integral gain control. The circuit provides a constant output level whether the speech into the microphone is very loud or soft and therefore applications are anticipated in the tape recording and public address systems fields.

One of the limitations of battery life in hand-portable receivers is the high quiescent power consumption of the audio amplifier. The SL6310 is designed to avoid this excessive consumption by means of a novel feature which allows the circuit to be switched off in weak or noisy signal conditions by application of a 'mute' signal. Even when operating normally, the standby current is only 5mA, half that of comparable products, but the SL6310 is still capable of 500mW output power.

Plessey Semiconductors Ltd., Cheney Manor, Swindon, Wiltshire. Tel: (0793) 36251.

Look in

Augmenting their existing Bim 2000 range of Bimboxes, Boss Industrial Mouldings Limited have now introduced a new, 2 part, deep profile version, available with base and lid colours in black, grey, orange, or blue plus the added attraction of optional clear lid.



Manufactured in ABS with optional clear lid in SAN, as with all Bimboxes, 5.08mm spaced slots are incorporated on all sides of the base section capable of supporting 1.5mm thick p.c.b.s.

Both the coloured and the transparent versions of the lid are

Power Supply/Charger

The PS1200 is a power supply designed primarily for use with Trio TR2200G, TR2200GX, TR3200, TR2300 and Icom IC-202S and IC402 transceivers. The unit provides a 13·8V regulated d.c. output at 750mA and also a constant current charging supply (45mA) for the optional battery pack. This enables the operator to use the transceiver as a base station whilst at the same time charging the transceiver battery pack for portable use.

Powered by the a.c. mains supply, the unit is protected by inbuilt circuitry against short-circuit and thermal overload. The antisurge fuse is rated at 1 amp.



The PS1200 is housed in an attractive metal case which measures $150 \times 75 \times 97$ mm deep, and weighs 1.35kg.

Obtainable either direct or through dealers, the VAT inclusive price is £29.50, postage and packing £1.25.

LAR Modules Ltd., 27 Cookridge Street, Leeds LS2 3AG. Tel: (0532) 452657.

Sommerkamp 2m Transceiver

The Sommerkamp TS280 FM 2-metre VHF mobile transceiver is probably the world's most compact 80 channel 50 watt 2-metre FM transceiver. The high output power (quoted in the manufacturer's literature as 75 watt input) is achieved by adding the high power amplifier section at the back of the transceiver unit, thereby achieving a total depth of 290mm excluding controls, enabling the unit to be fitted under dash in most vehicles.

Of course, the high power capability means that the unit provides an excellent base station when used with a good high current regulated supply. The high power transistor output switch is fully protected against adverse load conditions, the p.a. shutting down immediately in the case of excessive s.w.r., etc.

80 channels at 25kHz spacing from 144–146MHz are achieved by using a pull switch on the squelch control to select lower end of the band. Repeater

selection is automatic thereby making this unit extremely easy to operate in mobile conditions. The bright green digital display directly reads the channel in use with the exception that RO reads as 40.

The receiver sensitivity is quoted $0.4\mu\text{V}$ for 12dB sinad with a squelch threshold less than $0.1\mu\text{V}$. The total current drain of the unit on full power transmit is 8 amps at 13.8V d.c.

Also available for the TS280 is a variety of microphone options such as telephone handset with p.t.t. switch, a selective tone calling microphone, a loudspeaker microphone and a mobile hand microphone with built-in volume control.

Attractively finished in metallic blue with a dark green front panel, the transceiver is economically priced at £203.55 including VAT and delivery charge.

The TS280 is available from: Arrow Electronics Ltd., Leader House, Coptfold Road, Brentwood, Essex CM14 4BN. Tel: (0277) 219435 and 226470.



secured by 4 screws running into base corner bosses, and, with the lid incorporating a small flange which sits recessed into the base, these boxes exhibit excellent water repellent properties.

Ideal for use in a wide variety of timer/control type applications, the

clear lid version in particular of this $150 \times 80 \times 76 \text{mm}$ deep Bimbox is eminently suitable where viewing of, but not necessarily access to, internal components is required.

Boss Industrial Mouldings Ltd., 2 Herne Hill Road, London SE24 OAU. Tel: 01-737 2383.

THE VINTAGE YEARS OF RADIO





For the domestic radio receiver, the '30s stand out as the vintage years. When the decade opened, the "wireless" was still emerging from the mahogany and ebonite cabinet plus separate horn loudspeaker stage; when it closed, very sophisticated sets with such features as motor-driven tuning, a.f.c., variable-selectivity i.f. amplifiers and high quality push-pull output stages were widely available. They were housed in cabinets with plastic and chrome fittings which emphasised the upsurge in the new technology.

This article examines the general development of receivers and the circumstances which helped to bring it about.

Evolution

The evolution of the radio receiver was phenomenally rapid. To draw a parallel, it's rather as if the sixty year interval between the World War One biplane and the Concorde had been compressed into less than a fifth of that time! That it should have been accomplished at a time of chronic economic recession makes it all the more astonishing. But in spite of, or perhaps because of, the Depression there was a huge demand for the latest form of home entertainment and hundreds of firms sprang up to fulfil it.

Many of these early manufacturers are still household

*The "Melody Maker", from A. C. Cossor Ltd., was a popular domestic receiver in the '30s and was available ready-assembled or in kit form, powered either from the mains or batteries. Our heading is reproduced from an advertisement in the "Practical Wireless" of 3rd December, 1932. "Volume is enormous, quality is excellent," wrote one Yorkshire user—his aerial consisted of 25ft of wire tastefully arranged around the picture rail!

names today (although they have been swallowed up by large groups and exist only by virtue of "badge engineering"), but in the early '30s there were only two major examples of this practice—the "His Master's Voice" and "Marconiphone" trademarks of the giant EMI concern. Later, Philips marketed an almost identical range, both under their own name and under that of Mullard. But the rest of the multitude of brand names were largely independent and individualistic. Some were offshoots of firms longestablished in the electrical or entertainment fields (such as GEC, Ferranti and Decca) while others were set up by pioneers like Frank Murphy, E. K. Cole and Leslie McMichael.

This vast array of firms, large and small, were served by appropriately extensive component and valve industries. In this favourable climate, competition flourished and bore fruit: one of the first advances was that the town-dweller, at least, was freed from the drudgery of carrying accumulators to be charged as the new range of all-mains sets appeared. For the country folk, who as yet had no electricity supply, it was common for similar battery-operated versions to be supplied; these had the virtue of looking as modern, even if they didn't perform as well! Indeed, it was not unusual for three variants of a basic chassis to be produced as the mains types had to be further sub-divided to suit either a.c. or d.c. supplies. The development of the universal a.c./d.c. sets came somewhat later.

Superhets

Another early advance was the widespread adoption of the superheterodyne receiver. True, some t.r.f.s continued in production (notably by A. C. Cossor, with their loftilynamed "Super-Ferrodynes"), but the superiority of the superhet was soon clearly established—particularly as the number of radio stations and the power radiated by them increased. Good selectivity became an essential selling point.

For a number of years, the favoured i.f. lay in the 110–130kHz band and the amplification possible at these comparitively low frequencies with even the earliest h.f. pentodes and tetrodes can be an eye-opener to anyone lucky enough to be able to find a working set of the period. With this increased gain, however, came the need for some form of automatic gain control, then termed "automatic volume control". It didn't take long for simple a.v.c. to develop into delayed and squelch versions.

Sometimes, the two would be combined and the characteristic could be adjusted according to the listener's requirements. The Ekco "Silent Tuning" models, for example, had a small knob which could be set for either "all stations" (minimum delay), through to a point where only the strongest signals would be received; in between, there would be complete silence in place of the usual jumble of music and speech.

Selectivity Problems

Improved selectivity brought with it extra problems for the designers, one of which was the need for accurate tuning if the harsh reception resulting from working on the edge of the acceptance band was to be avoided. Improved dials were a partial answer and, from having simple markings of 0–100, they advanced to having wavelengths and station names displayed; still something more was needed, however. Thus, tuning indicators were introduced which sensed the drop in h.t. current drawn by the i.f. amplifier valves when the correct tuning point, and therefore the point of maximum a.v.c. bias was attained. The indicator might take the form of a small meter or, more commonly, a long neon lamp mounted beside the dial. In due course, that famous gimmick the "magic eye" (a miniature c.r.t.) displaced both types.


Another line of thought was that it would be better to take the tuning out of the hands of the listener altogether and make it entirely automatic. There were three main approaches to this proposition: (a) electrical; (b) mechanical; and (c), a combination of both. Bush and EMI preferred method (a) and used a bank of push switches to select one of a number of pre-tuned groups of tuning coils. If the system was not to become too elaborate, however, it had to be restricted to "simple" superhets which did not

possess r.f. amplifiers.


This was quite a drawback at a time when this feature was popular and did not apply to the mechanical method (b) favoured by, amongst others, GEC and Decca. Here, the push-buttons operated on cams which turned the gang capacitor to the correct position thus requiring no extra sets of coils; a small clutch meant that manual tuning could be instantly selected if desired. It must have been a good design, because it survives 40 years later in many of today's car radios!

Ekco and Plessey went for method (c)—the electromechanical solution. These two concerns (who made the "Defiant" range for the Co-op) came up with what is perhaps the ultimate method using light-action push switches to control a small electric motor which did the actual work of turning the capacitor. To ensure accuracy, an a.f.c. system was incorporated and, once again, the basic design is still in use today.

Another problem was the attenuation of the upper audio frequencies caused by the narrow-bandwidth i.f. amplifiers. To alleviate this, some high quality designs (such as the RGD, for example) had a switch which broadened



The informative tuning scales of the Murphy Type A92



A Murphy Type A92 a.c. mains receiver (1939), still going strong!

the i.f. response curve when reception conditions allowed. RGD (Radiogram Development Company) and EMI were probably the market leaders in this field, with concerns producing massive multi-valve sets with ponderous autochange record-players which gave the impression of having been built in a shipyard!

Wide Range

Nevertheless, not all radios in the '30s were on such a large scale. As the decade drew to its close a wide range of types was available, right down to semi-miniature sets which, having regard to the big valves that they used, were masterpieces of design.

Portable sets were, at last, becoming really *portable* thanks to the advent of 1.4V filament valves; before this, there was little difference in size and weight between a

"portable" and a normal domestic model!

Thus, in 1939, there was an enormous range of radios on offer to the public and every taste and pocket was catered for. There were, however, two clouds on the horizon—one small, the other very large. The small cloud was television, by now well out of the experimental stage but still very much the poor relation of sound broadcasting—the second cloud was, of course, the prospect of war. With the outbreak of the Second World War the British radio industry was reduced to making just two standardised domestic models; one for mains use and the other powered by batteries.

Thus, the vintage years of radio came to an end, in the words of T. S. Eliot, "not with a bang, but a whimper".

continued on page 65▶▶▶



publication elsewhere.

+5V Full-wave rectified A.C.

(unsmoothed)

500

1/4 7400

LOGIC LAMP DIMMER

This circuit is for adding a dimming facility to "sound-tolight" disco lighting systems. With coloured lamps of a given wattage, yellow and red usually seem to be brighter than blue and green, but conventional triac light dimmers cannot be readily interfaced with disco lighting equipment.

The circuit shown in Fig. 1 is that of a logic lamp dimmer which can be included in the final stage of many of the

recently published lighting circuits.

The quadruple NAND gate IC1 is fed at one input with a full-wave rectified signal of 5V amplitude (see Fig. 2(a)) and the disco lighting control signal is fed to the other input. The full-wave signal (unsmoothed) may be taken from a suitable point in the lighting system p.s.u. When enabled by the control signal, the output of the gate gives a series of short positive pulses synchronised to the 50Hz mains. These pulses are integrated by the RC network (R1 VR1 and C1), resulting in a waveform having some resemblance to a sawtooth. This signal is then converted into a square-wave via the Schmitt trigger IC2. As VR1 is varied the slope of the sawtooth waveform is altered, and consequently the point in the cycle at which the Schmitt trigger will operate; thus the pulse width at the output is increased or reduced.

Up to four channels can be simultaneously controlled simply by using all four NAND gates of IC1, and the time-constants of the RC networks can be varied until the desired effect is achieved. With the values shown, the output pulse width may be adjusted to have a duration of up to 8ms—it should never exceed 10ms however.

Tigger pulses

Control i/p

Fig. 1

(a) Waveform at input

(b) Output from IC1

(c) Intergrated waveform (input of IC2)

(d) Output of IC2

Pulse width varied by VR1

Fig. 2

R. C. Baker, West Ewell, Surrey. IC2 1/6 7414 The NEW Marshall's 79/80 catalogue is just full of components

and that's not all . . .

. our new catalogue is bigger and better than ever. Within its 60 pages are details and prices of the complete range of components and accessories available from Marshall's.

These include Audio Amps, Connectors, Boxes, Cases, Bridge Rectifiers, Cables, Capacitors, Crystals, Diacs, Diodes, Displays, Heatsinks, I.Cs, Knobs, LEDs, Multimeters, Plugs, Sockets, Pots, Publications, Relays, Resistors, Soldering Equipment, Thyristors, Transistors, Transformers, Voltage Regulators, etc., etc.

Plus details of the NEW Marshall's 'budget' Credit Card. We are the first UK component retailer to offer our customers our own credit card facility.

Plus - Twin postage paid order forms to facilitate speedy ordering.

Plus - Many new products and data.

Plus 100s of prices cut on our popular lines including I.Cs. Transistors, Resistors and many more.

If you need components you need the new Marshall's Catalogue

Available by post 65p post paid from Marshall's, Kingsgate House, Kingsgate Place, London NW6 4TA. Also available from any branch to callers 50p.



Retail Sales: London: 40 Cricklewood Broadway, NW2 3ET. Tel: 01-452 0161/2. Also 325 Edgware Road, W2. Tel: 01-723 4242. Glasgow: 85 West Regent Street, G2 2QD. Tel: 041-332 4133. And Bristol: 108A Stokes Croft, Bristol. Tel: 0272 426801/2.

TOTAL AMPLIFICATION FROM CRIMSON ELEKTRIK

WE NOW OFFER THE WIDEST RANGE OF SOUND PRODUCTS-

STEREO PRE-AMPLIFIER POWER AMPLIFIER





MC I

CPR 1-THE ADVANCED PRE-AMPLIFIER

CPR 1—THE ADVANCED PRE-AMPLIFIER

The best pre-amplifier in the U.K. The superiority of the CPR 1 is probably in the disc stage. The overload inargin is a superb 40dB, this together with the high slewing rate ensures clean top, even with high outout cartridges tracking heavily modulated records. Common-mode distortion is eliminated by an unusual design. R.I.A.A. is accurate to 1dB; signal to noise ratio is 70dB relative to 3-5mV; distortion <-005% at 3ddB overload 20kHz.
Following this stage is the flat gain/balance stage to bring tape, tuner, etc. up to power amp. signal levels. Signal to noise ration 85db; slew-rate 3V/uS; T.H.D. 20Hz—20kHz <-008% at any level. F.E.T. mutting. No controls are fitted. There is no provision for tone controls. CPR 1 size is 138 × 80 × 20mm. Supply to be ±15 volts.

MC 1-PRE-PRE-AMPLIFIER

Suitable for nearly all moving-coil cartridges. Send for details.

X02: X03 - ACTIVE CROSSOVERS

X02 – two way, X03 – three way. Slope 24dB/octave. Crossover points set to order within 10%.

REG 1-POWER SUPPLY

The regulator module, REG 1 provides 15-0-15v to power the CPR 1 and MC 1. It can be used with any of our power amp supplies or our small transformer TR 6. The power amp kit will accommodate it.

POWER AMPLIFIERS

It would be pointless to list in so small a space the number of recording studios, educational and government establishments, etc. who have been using CRIMSON amps satisfactorily for quite some time. We have a reputation for the highest quality at the lowest prices. The power amp is available in five types, they all have the same specification: T.H.D. typically -01% any power tkHz 8 ohms; T.I.D. inspinificant; slew rate limit 25/Us2; signal to noise ratio 110dB; frequency response 10Hz-35kHz, -3dB; stability unconditional; protection—drives any load safely; sensitivity 775mV [250mV or 100mV on request); size 120 / 80 · 25mm.

POWER SUPPLIES

We produce suitable power supplies which use our superb TOROIDAL transformers only 50mm high with a 120—240 primary and single bolt fixing (includes capacitors/bridge rectifier).

PRE-AMPLIFIER KIT

This includes all metalwork, pots, knobs etc. to make a complete pre-amp with the CPR 1 (S) module and the MC 1 (S) if required.





ACTIVE CROSSOVERS X02£15-16 X03	£23.58
POWER AMPLIFIER MODUL	FE
CE 608 60W/8 ohms 35-0-35v	£19.52
CE 1004 100W/4 ohms 35-0-35v	£23.02
CE 1008 100W/8 ohms 45-0-45v	£25-96
CE 1704 170W/4 ohms 45-0-45v	£31-00
CE 1708 170W/8 ohms 60-0-60v	£33.97
TOROIDAL POWER SUPPLI	
CPS1 for 2 . CE 608 or 1 x CE 1004	£16-56
CPS2 for 2 × CE 1004 or 2/4 ×	
CE 608	£18-80
CE 608 CPS3 for 2 × CE 1008 or 1 ×	
CE 1704 CPS4 for 1 × CE 1008	£19.75
CPS4 for 1 × CE 1008	£17-12
CPS5 for 1 × CE 1708	£24-15
CPS6 for 2 x CE 1704 or 2 x CE	
CE 1708	£25.53
HEATSINKS	
Light duty, 50mm, 2°C/W	£1.44
Medium power, 100mm,	
1-4°C/W	£2.35
Disco/group, 150mm, 1-1°C/W	£3.04
	£19.70
Fan mounted on two drilled	
100mm heatsinks, 2 x '4°C/W,	
65°C max, with two 170W	
modules	£31.05
modules. THERMAL CUT-OUT, 70°C.	£1.54

PRE-AMP KIT POWER AMP KIT £35-03

POWER SUPPLY REGI ... £6-90 TR6 £1-97

BRIDGE
DRIVER, BDI
Obtain up to 340W
using 2 × 170W
amps and this
module BDI £5-75

CRIMSON ELEKTRIK

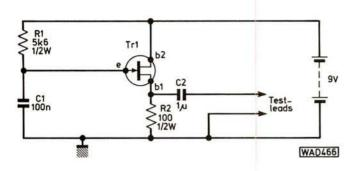
1A STAMFORD STREET. LEICESTER, LE1 6NL Tel: (0533) 553508

U.K.—please allow up to 21 days for delivery.

All prices shown are UK only and include VAT and post. COD 90p extra, £100 limit. Export is no problem, please write for specific quote. Send large SAE or 3 International Reply Coupons for detailed information.

Distributors:—
BADGER SOUND SERVICES LTD. 46 WOOD STREET, LYTHAM ST. ANNES, LANCS FY8 1QG. "MINIC TELEPRODUKTER BOX 12035: S-750 12 UPPSALA12, SWEDEN"

SIGNAL INJECTOR



This simple signal injector can be used to test radios, amplifiers, loudspeakers, etc. Capacitor C1 charges up through R1 until the uni-junction transistor conducts: the capacitor is immediately discharged and, of course, the cycle starts again.

This results in a series of positive-going spikes at the output, possessing energy at both a.f. and r.f. The components can be mounted to correspond with the layout of the circuit diagram—capacitor C2 may be fairly bulky as it is a non-electrolytic type, but this is to isolate the circuit from high bias voltages which may be present on the equipment under test.

If a 220Ω resistor is connected between the test-leads, and the resulting wire loop is held near a working radio,

the tone should easily be heard (not on f.m.).

A. P. Cooper, Wimborne, Dorset.

SOUND EFFECTS GENERATOR

Although the "programmable uni-junction transistor" (p.u.t.) is a generally available device, there are relatively few circuits around which use it despite its similarity to the u.j.t.

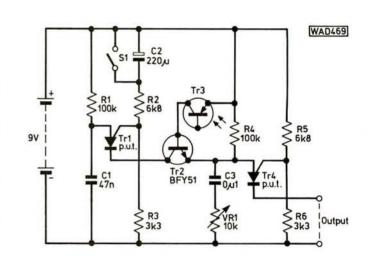
In this circuit, two relaxation oscillators have been coupled together via a transistor biased by a phototransistor. The frequency of the oscillations associated with Tr4 is varied by VR1, while those associated with Tr1 progressively decay due to the discharge of C2 (recharged by closing S1).

The p.u.t's can be either MEU21 or 2N6027 devices,

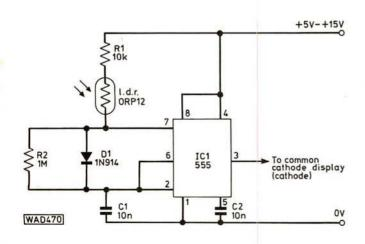
and the photo-transistor was an OCP71.

By varying the values of the components, a wide range of eerie and interesting audio effects can be produced.

P. Gatehouse, Stowe, Bucks.



AUTOMATIC CLOCK DIMMER



This circuit consists of a 555 timer connected as a variable duty cycle oscillator. Capacitor C1 charges via R1, D1 and the l.d.r. and subsequently discharges through IC1 pin 7 via R2. As the ambient light level increases, the resistance of the l.d.r. falls and thus the length of the charge cycle decreases. Since the output of the i.c. at pin 3 is positive during the charge cycle, the display is switched on for a proportionately longer part of the charge-discharge cycle as the ambient light level increases. Similarly, the display dims as the light fades.

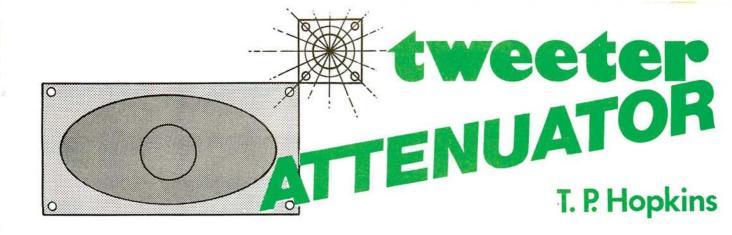
To drive common anode displays, replace R2 with the l.d.r. and a diode connected in series, and increase the value of R1 to 1M. The anode of the new diode should be

connected to C1.

The supply voltage can range between 5 and 15V, and the output of the i.c. can drive 200mA. The l.d.r. should be positioned adjacent to the clock display.

D. A. Akerman, Dagenham, Essex.

Practical Wireless, March 1980



It is useful to be able to adjust the level fed to the tweeter unit of a home-built loudspeaker system without affecting the main driver units. Some expensive commercial systems have a switched attenuator network to control the tweeter level; the unit described here allows the home constructor to add such an attenuator to his speakers.

No constructional details are given as this will obviously depend on the design of the speakers themselves.

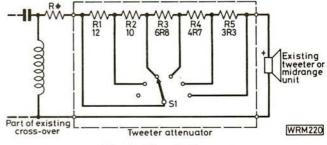


Fig. 1: Circuit diagram

Table 1

	1.5d	B step	s	3	3dB st	eps	į	5dB st	eps
	4Ω	8Ω	16Ω	4Ω	8Ω	16Ω	4Ω	8Ω	16Ω
R1	1.5	3.3	6.8	6.8	12	27	33	68	120
R2	1.2	2.7	4.7	4.7	10	18	18	33	68
R3	1.0	2.2	3.9	3.9	6.8	12	10	18	39
R4	1.0	1.8	3.3	2.2	4.7	10	5.6	10	22
R5	1.0	1.5	3.3	1.5	3.3	6.8	3.3	6.8	12

All values in ohms R1 to R5 are 2.5W wirewound resistors

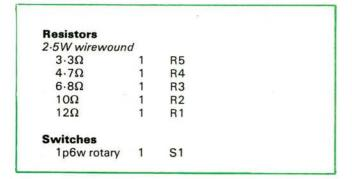
Alternative Steps

The resistor values shown on the circuit diagram are for 3dB steps with an 8Ω speaker system but alternative values for other steps are given in Table 1.

Many cross-over networks have a resistor in series with the tweeter. If this is reduced in value, or removed, boost as well as cut is produced.

Resistors R1-R5 may be fixed to the rear of the switch. If this is mounted on a recessed plate (such as is normally used for a jack) and fitted with a matching knob, a neat finish suitable for baffle mounting is obtained.

★ components



PLEASE MENTION
PRACTICAL WIRELESS
WHEN REPLYING
TO ADVERTISEMENTS









The Yaesu Musen Company of Japan introduced a mobile rig some years ago—the FT-75. Limited in its applications in fixed station use, it has been replaced by similarly sized, all-solid-state transceivers—first the FT-7 with ten watts output, and now the FT-7B, rated at 100 watts d.c. input. Although designed primarily for mobile use, the addition of c.w. facilities suggests that some thought was given in the design to possible portable use. The transceiver runs off a nominal 12 volt d.c. supply, and, as is usual with h.f. solid-state p.a. stages, is a wideband device. The only front panel tuning control is for the preselector, marked on the front panel as TUNE.

The bands covered are 80–10 metres, and provision is made for the coverage of the whole of the 10m band, although the crystal provided is for the 28·5–29·0MHz segment. Modes of operation are u.s.b., l.s.b. and a.m. on telephony, and c.w. A noise blanker is fitted, and provision is made for crystal controlled operation. A 100kHz crystal marker is provided, as is an aerial attenuator, and a clarifier, or independent receiver tuning control.

Construction of the equipment is very compact. Most of the circuitry is contained on "daughter" boards, which plug in to a "mother" p.c.b. There are two of these mother boards, and maintenance is almost impossible without a suitable set of extender cards. Although the average amateur has probably not got sufficient test equipment to be able to maintain the transceiver, nevertheless, reducing the maintainability to almost zero by the lack of extender cards is not a particularly good feature.

Generally, the standard of construction is reasonably good—slightly better than the usual middle quality range domestic equipment, except for the p.a. stage. This was very poorly built, and comments from professional radio designers on it were surprising—the writer didn't realise that some of his colleagues knew words like that!! Especially poor here was the method of thermal coupling between the

p.a. transistors and the temperature compensating diodes in the bias network. These diodes are attached to the p.c.b. over the transistors in such a way as to get some sort of thermal coupling, and suitably coated in heatsink "goo" to help. During measurements of the transmitter, it was noticed that the power setting tended to drift slightly, which is probably caused by this poor thermal coupling. The wiring to the p.a. stage was very poorly done, with several of the connecting leads suffering from soldering iron burns. Certainly the standard was not that which the writer would expect of prototype equipment, let alone production.

Technical Description

The transceiver is of the single conversion type, using a 9MHz intermediate frequency. The injection to the main mixer is derived from a pre-mixer system, in which the v.f.o. is mixed with a crystal oscillator, and the desired output is filtered and fed to the signal mixer, via a wide-band amplifier. The v.f.o. covers 5·0–5·5MHz, and so no mixing occurs on 80 metres.

The signal input is fed via the switchable r.f. attenuator unit to a tuned circuit, controlled by the front panel TUNE control. A dual-gate MOSFET amplifier acts as the r.f. amplifier, and this is followed by a coupled pair of tuned circuits. This coupled pair acts as a bandpass filter, and requires no tuning by the operator. An emitter follower provides a step down in impedance to drive a diode ring mixer using Schottky diodes, followed by a monolithic crystal filter, which provides some narrowing of the bandwidth and also delays impulse interference, allowing the noise blanker time to act. The monolithic filter is followed by an f.e.t. amplifier, a single diode as the noise gate, and an f.e.t. source follower driving the main crystal filter, which is a 6-pole filter. This is followed by the i.f. stages and detectors, all of which are built from discrete transistors—mainly MOSFETS. The noise

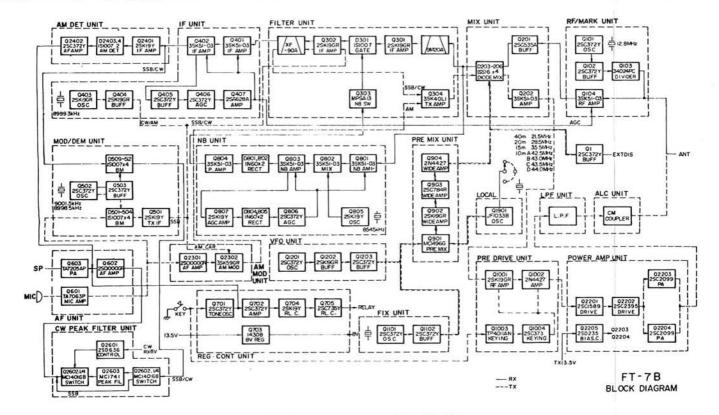


Fig. 1: Block diagram of the FT-7B

blanker is fed from the output of the Schottky mixer, and consists of an amplifier—mixer—amplifier—detector—d.c. amplifier chain, all of which, excluding the detector, use dual-gate MOSFETS. An a.g.c. loop is built into the amplifier chain, and the mixer converts the 9MHz input to 455kHz. The output from the detectors in the main signal path is fed to the audio stages, one of which is an active filter on c.w., with a bandwidth of some 80Hz. The a.f. output stage uses an i.c.—one of the relatively few in the set.

The transmitter is conventional, with an i.c. microphone amplifier feeding either a MOSFET a.m. modulator, or a diode balanced modulator for s.s.b. The signal is then amplified and filtered to produce s.s.b., amplified, mixed in the Schottky mixer with the local injection, and then via the bandpass pair referred to in the receiver description, fed to the pre-driver stage. This stage has a tuned circuit controlled from the front panel TUNE control to select the required signal, which is then amplified in various stages up to the 50 watt output level. Quite complex a.l.c. and s.w.r protection is provided, and a set of low-pass filters reduces the harmonic output of the p.a. stage.

Capability is provided for crystal controlled operation, with a different crystal for each band. The rest of the circuitry is concerned with power distribution, regulation, and switching, except for the crystal calibrator. This uses a 12.8MHz crystal, and a divide-by-128 cmos divider. Automatic switching between transmit and receive, with a delay circuit, is used on c.w. transmission, but VOX is not provided. Fig. 1 is the block diagram from the handbook.

Measurement Techniques

Measurements can be split into two basic groups—transmitter and receiver. Receiver measurements are made with the system set up as in Fig. 2, while transmitter measurements are made as in Fig. 3. A somewhat sobering thought arises when it is realised that the cost of the test equipment to make these measurements to the accuracy

desired is about £35 000! Even then, the answers obtained on the air were required to complete the picture.

transmitter measurements were fairly straightforward, and in general have been based on the applicable clauses and methods used for marine radio transmitters, which are probably the nearest thing commercially to the amateur equipment. Two audio frequency tones were fed into the microphone socket, and the output from the transmitter fed via the attenuator to the spectrum analyser. The following were then measured: power output; 3rd order intermodulation products; 5th order i.p.s; harmonics, and spurious. This was done for each band, and the results are in Table 1. The transmitter was then set up on 14.2MHz, and carrier suppression, hum and noise measured. As usual, there was a change in the level of carrier suppression with sideband, being -73.9dB on l.s.b. and -76.4dB on u.s.b, and also a slight change with power level. Hum and noise were better than -55dB. Application of a single tone 6dB down from p.e.p allowed measurement of transmitter passband, and the unwanted sideband suppression, while the final test is based upon the commercial tests aimed at limiting adjacent channel interference.

In general, it seems that the higher order sidebands in a solid-state transmitter tend to be slightly worse than those in a valve linear, and certainly at full output, the sidebands extend some way from the signal. The test for this is to apply two audio tones to the transmitter of such frequencies that the intermodulation products fall (for u.s.b) above +3.1kHz and below -200Hz relative to the suppressed carrier. The marine specification requires that products between +2.7 and +6.2kHz, and between -200Hz and -3.4kHz be at -31dB or lower relative to peak envelope power. From +6.2 to +9.4kHz, and from -3.4 to -6.6kHz, the requirement is -38dB, and beyond these limits it is 43dB, without exceeding 50mW. It is a particularly valid specification limit (reproduced graphically in Fig. 4) with transmitters that have appreciable higher order products; for Sunday mornings on 80m, however, a more stringent one could be considered

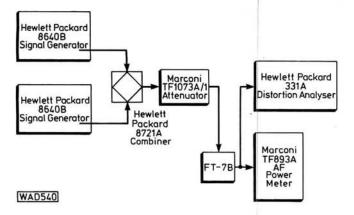


Fig. 2: The receiver measuring system used by the author

necessary if anti-social emissions are to be avoided!

The final transmitter tests are of the c.w. keying. Again, the marine specifications are taken as a guide, and the transmitter is keyed by a 50% duty cycle signal derived from a pulse generator. The spectrum resulting, and the envelope distortion were measured with an oscilloscope and the spectrum analyser. The marine limits are for 30 baud keying (about 40 w.p.m.), and the bandwidth is limited to $-24 \mathrm{dB}$ at $\pm 100 \mathrm{Hz}$, $-37 \mathrm{dB}$ at $\pm 200 \mathrm{Hz}$, and $-47 \mathrm{dB}$ beyond $\pm 400 \mathrm{Hz}$. Again, this is not a particularly tight specification, but does put limits on the anti-social behaviour of the transmitter (see Fig. 5).

Receiver Measurements

Receiver measurements are a much more lengthy process. To start with, it is necessary to ensure the method of coupling the signal generators to the equipment under test is satisfactory on the following points:

(a) Isolation of the generators from each other. This requires a suitable combining network, and a good matched load for the combiner, so an attenuator is used. Since the loss in the combiner is 6dB, it is convenient to use a 14dB attenuator after the combiner, thus giving a total loss of 20dB.

(b) Limiting the external attenuation of the signal to the practicable minimum thus reducing the amount of cable carrying high level signals and restricting the effects of leakage.

(c) Keeping the cable length from the final attenuator as short as possible to prevent inaccuracy caused by any s.w.r. on the cable—this s.w.r, of course, being caused by the receiver input not being exactly 50 ohms.

The measurements fall into three categories, viz: **Sensitivity-based checks.** These include signal-to-noise, S meter sensitivity, signal to noise improvement, ultimate signal to noise, a.g.c., and audio power output.

Two Signal Tests. These cover intermodulation, cross modulation, blocking and reciprocal mixing.

Spurious Responses. These cover internal whistles, and external spurious responses.

The sensitivity series of tests are easy to carry out. They measure the ability of the receiver to distinguish weak signals, and its ability to apply gain control correctly. Obviously, an attenuator in front of the receiver would give gain control by making all signals equally weak, but would also cause the signals to have an equally poor signal-to-noise ratio. The SINAD measurement measures distortion as well—SINAD stands for the ratio of Signal plus Noise plus Distortion to Noise plus Distortion only. For mobile use, an

	utput Pov	ver, Intermo	dulation a	nd Spurious Outputs
Frequency	Output	3rd IMP	5th IMP	Spurious Level
2 724411-	Power		(rel. p.e.p.)	
3-72MHz	45W	-31dB	-46dB	1.45MHz -72.5dB
				2·08MHz —64·7dB 5·32MHz —60·5dB
				5-85MHz —74-6dB
				7-44MHz —66-5dB
				11-16MHz -75-6dB
				14-88MHz -75-6dB
7-20MHz	66W	-30·3dB	-43-7dB	5-4MHz —74-2dB
				7-092MHz —65-6dB
				7·308MHz — 67·0dB 9·0MHz — 68·2dB
				10-8MHz —74-6dB
				14-4MHz -72-5dB
				21-6MHz -62-5dB
4-2MHz	45W	-29·9dB	-38dB	28-4MHz -64-6dB
				42.6MHz -62.5dB
1-2MHz	45W	-29·1dB	-40-8dB	30-3MHz -59-7dB
				42-4MHz —60-4dB 62-6MHz —57-8dB
				94-8MHz —58-9dB
8-7MHz	42W	-30·3dB	-41-8dB	19-63MHz -65-3dB
				23-41MHz -51-1dB
				25-02MHz -64-6dB
				27-18MHz -59-1dB
				30-91MHz -63-2dB
				32-47MHz -63-5dB
				34-19MHz —65-0dB 37-81MHz —62-1dB
				57-4MHz —59-9dB
				86-1MHz -59-3dB
	-1000 -700			below —70dB below —70dB
	-400			below -65dB
	-300			below —65dB
	300 400			-11-5dB -2-67dB
	700			-0.42dB
	1000			-0.45dB
	1300			0
	1900			—1-87dB
	2400			-2.72dB
	2700			-5·70dB
	3200 3500			-35·1dB -53·0dB
	4000			-74-7dB
	8000			below —88dB
	10 000			below —88dB
	Table	3. Out of Cl	nannel Rad	liation
	14-2MHz a	t 45W p.e.;	., modulate	ed by tones of 700 an
400Hz requency relat		er frequency	Lev	vel relative p.e.p.
400Hz requency relat	-7-75kHz	er frequency	Lev	-42·9dB
400Hz requency relat	–7·75kHz –6·15kHz	er frequency	Lev	-42-9dB -44-8dB
400Hz requency relat	—7·75kHz —6·15kHz —4·4kHz	er frequency	Lev	42-9dB 44-8dB 38-2dB
400Hz requency relat	–7·75kHz –6·15kHz	er frequency	Le	-42-9dB -44-8dB
400Hz requency relat	-7·75kHz -6·15kHz -4·4kHz -2·7kHz -1·05kHz 4·1kHz	er frequency	Let	42-9dB 44-8dB 38-2dB 42-6dB 29-3dB 28-4dB
400Hz requency relat	-7.75kHz -6.15kHz -4.4kHz -2.7kHz -1.05kHz 4.1kHz 5.85kHz	er frequency	Let	-42-9dB -44-8dB -38-2dB -42-6dB -29-3dB -28-4dB -45-1dB
400Hz requency relat	-7·75kHz -6·15kHz -4·4kHz -2·7kHz -1·05kHz 4·1kHz 5·85kHz 7·45kHz	er frequency	Let	-42-9dB -44-8dB -38-2dB -42-6dB -29-3dB -28-4dB -45-1dB -38-6dB
requency relat	-7.75kHz -6.15kHz -4.4kHz -2.7kHz -1.05kHz 4.1kHz 5.85kHz		Let	-42-9dB -44-8dB -38-2dB -42-6dB -29-3dB -28-4dB -45-1dB




Electronics

LONDON'S LEADING STOCKISTS OF YAESU @ ICOM @ STANDARD • SWAN •ATLAS • LUNAR • MICROWAVE MODULES • HI-MOUND • SST • JAYBEAM • ASP • SHURE • LEADER • CDE • HY-GAIN • ETC

Now under new management. Come in and see NORMAN G8 THJ.



SWR25: This ever-popular twin SWR and Power meter covers 3-5-150MHz at £10.50 plus VAT. P&P 50p.



T-435: VHF/UHF swr and power meter with 2/20/120 watt through line power measurement £29.95 plus VAT. P&P 50p.



DL-30 Dummy load 25W DC-150 MHz £5.50 plus VAT. P&P 25p. T-80 80W Dummy load DC-500 MHz £19.95 plus VAT. P&P 25p. T-150 150W Dummy load DC-500 MHz £28.50 plus VAT. P&P 25p.



CT-1 Coax Toggle 3 SO239's £5.75 plus VAT. P&P 25p. CT-2 Coax Toggle 2 SO239's 1 PL259 £5.95 plus VAT. P&P 25p.

OSKER BLOCK RANGE



SWR200B swr/power meter covering 3-200MHz 50/75 0hm power range 3-30MHz, 20/200/2kW, VHF 2/20/200 watt **£34.95** plus VAT. P&P 50p.



SWR300 swr/power meter 3-30MHz (2m and 70cm with adaptors) power range 20/200/2kW with SPC-2B 20/200W at 2m with SPC07A 2/20W at 70cm. Respective prices £39.95, £14.95, £18.95 plus VAT. P&P 50p.



SWRVVV meter body only, covers 144/432MHz with adaptors SPC-2B and SPC 07A, £19.95 plus VAT. P&P 30p. Adaptors as SWR300.

HI-MOULD KEYERS

BK100 HK702 MK702 MK704

HK707 Straight Up/Down keyer BK100 Semi auto mechanical bug HK702 Up/Down keyer on marble base

£8.75 £15.55 £19.50 £19.50



PX402 13-8V DC 3amp continuous 4amp max fully stabilized power supply with overload pro-tection £19.95 plus VAT. P&P 50p.

Base VHF/UHF antennas. These antennas are made to very high standards from the finest quality anodised aluminium; colapsible and ideal for portable or fixed use. Power handling 350W: JVL144 6dB gain 2m colinear £32.00 plus VAT. P&P £1.50; JVL433 6dB gain 70cm colinear £32.00 plus VAT. P&P £1.50.

C7800 70cm FM Mobile



The C7800 is one of the most advanced mobile 70cm transceivers available, covering 430-439-975MHz in 25kHz steps. Tuning is accomplished either by the main tuning control or with the up/down control on the mic. A MHz button is provided to step the frequency up by 1MHz at a time to save hours of knob twiddling. SU20 is available at the touch of a button; two repeater offsets are supplied—1-6MHz and 4-6MHz for European use.

two repeater offsets are supplied—1-bMHz and 4-bMHz for European use. Just look at the features: *Digital readout *Easy to read display *Five programmable memories *Scanning of the band in one MHz or memories stopping on in-use or vacant channels *Two speed scan rate *Tone burst *LED power and S-meter, 10 watts RF output *Back-up for memories *Spare button on front for user's use.

£239.50 + VAT, carriage free. (C8800 2m FM Mobile version also available).

The C8800 is the matching unit, with the same features, covering the 2m band in 5kHz or 25kHz steps.

£219.00

ELECTRONIC KEYERS



EK-150

A semi- or fully-automatic squeeze keyer producing dots and dashes in the precise ratio required for perfect code. The speed is adjustable from 0-60wpm. Power inputs 110/240VAC or 9-14VDC. £65 plus VAT.



MK-1024

As EK-150 but with four memories As EX-150 but with four memories each capable of storing 256 bits making a total of 1,024 bits. This can be recalled separately or in sequence for one long message. £117.50 plus VAT.



£57.95 + 15% VAT Extra channels available at £2.50 +VAT

POCKET MONITOR This small receiver has

12 xtal-controlled channels. Fitted with 9-S0, S20, S22, S23, S24, R4, R5, R6 and R7, and comes complete with ni-cads, charger and carry case, etc.





ART3000C

This rotator delivers the highest performance that can be expected of the standard size rotator. The unit has disc brakes to ensure excellent stopping and handles maximum load of 250kg/550lbs. £79.95 + 15% VAT.



Nearest Tube: Edgware Road or Paddington main line. HP ★ art exchanges welcome





NEW!TRIO R1000

UNBEATABLE PERFORMANCE AT AN UNBEATABLE PRICE

24 hour delivery available

"It beats anything under £1000!"



LOWE SRX 30

COMMUNICATIONS RECEIVER

24 hour Securicor delivery £178 inc. vat.



0.5MHz-30MHz 30 Bands

FRG7

£214



0.5MHz-30MHz 30 bands

WHY BUY FROM US?

Its pretty well known amongst short wave listeners around the World that we specialise in communications receivers. Our workshops are staffed by enthusiasts and licensed radio amateurs, and each receiver is given a thorough pre-delivery check before despatch (yes a few do fail). Once we are satisfied, your receiver is carefully packed and despatched by Securicor for direct delivery to your door the following day. Mail order customers need simply quote us their Barclaycard or Access numbers or alternatively send us a cheque or postal order.

WATERS & STANTON ELECTRONICS

18-20 MAIN ROAD, HOCKLEY ESSEX Tel: HOCKLEY (03704) 6835.

Callers welcome Mon-Sat 9-5.30 E.C. Wed. 1pm.





IF YOU ARE INTERESTED IN

AMATEUR RADIO

AND LIVE IN OR NEAR KENT

WHY NOT COME AND VISIT US (or Phone us for a copy of our Catalogue)

WE STOCK

TRANSCEIVERS

POCKET RECEIVERS RECEIVERS

POWER SUPPLIES

ROTATORS

AERIALS

FOR

AMATEUR, MARINE & PRIVATE MOBILE RADIO

THANET ELECTRONICS

143 RECULVER ROAD, HERNE BAY, KENT

Tel: (02273) 63859

TRAP DIPOLES (3 types)

BOOKS

Telex: 965179

THE COMMUNICATIONS SPECIALISTS EVERYTHING FOR THE RADIO AMATEUR

ANTENNAS

FOR THE HF BANDS

BRITISH MADE BY Western

TD1/10-80	10,	40 ar	nd 80	m				£25.30
TD1/15-80	15,	20,4	0 and	80r	n			£25.30
TD-P	Por	table	type v	vith	win	ding	spools	£30.48
(TD1 are of 1	4 ga	uge c	opper	TD-	P is	cop	per/terylene b	raid)
VERTICAL								
DX-5V	10-	80 m	etres;	app	rox :	26ft	high; slimline	£60.32
BEAM ANTEN	INAS	(and	Rota	ry D	ipol	e)		
DX-31	Rot	ary di	pole f	or 10	0, 1	5, 20	0m	£46.00
DX-32	2-е	lemer	it bea	m fo	r 10	, 15	, 20m	£80.50
DX-33	3-	"		**	**	**	•	£121.90
DX-34	4-		1.55	27		**		£161.00
DX-103	3-е	lemer	nt mor	noba	nd b	ean	n for 10m	£74.75
DX-105	5-			••		**		£97.75

★ Other Antenna Accessories available - see our Price List ★ ALL PRICES INCLUDE VAT (15%) AND FREE DELIVERY UK.

Send large SAE for further details of this and other equipment - or use our Answerphone after hours.

Western Electronics (UH) Ltd

HEAD OFFICE (All Mail/Enquiries) FAIRFIELD ESTATE LOUTH, LINCS, LN11 0JH

ACCESS VISA H.P.

Tel: Louth (0507) 604955/6/7

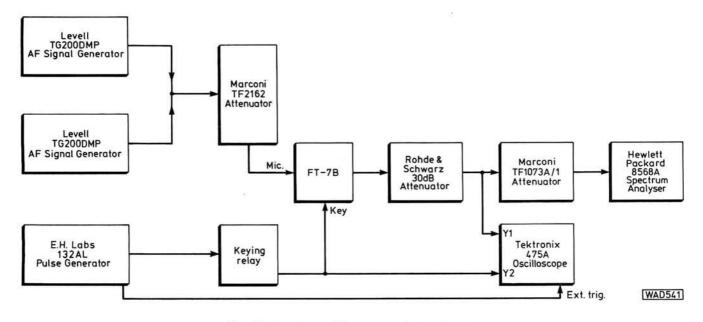


Fig. 3: The transmitter measuring system

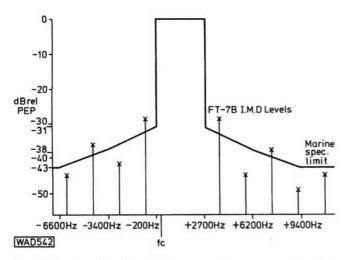


Fig. 4: Out-of-band radiation on s.s.b., compared with the UK Marine Transmitter Specification limit

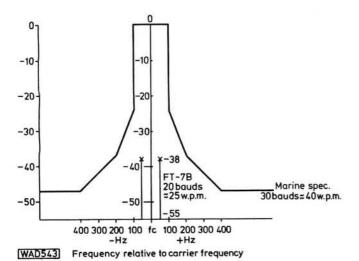


Fig. 5: Out-of-band radiation on c.w., compared with the UK Marine Transmitter Specification limit

Γable 4. I	Receiver		y, Ultim d S mete		D, Outp	ut Powe	
Frequency MHz	AF o/p @ 10dB SINAD		20dB	Ultimate SINAD at 1W output	3W o/p	Input for S9	
3.7	200mW	0.075μV	0-23µV	27dB	0-3μV	14μV	
7.2		0-1 µV		29dB	0-55μV	20µV	
14-2	250mW	0-15μV			0.5μV	20μV	
21.2			0-6μV	29dB	0-8μV	30µV	
28-7	35mW	0-23μV	0.7μV	27dB	2-2µV	90µV	
		Table 5. A	AGC Perf	ormance			
Input	Level	AF o	/p @ 3.7N	MHz A	F o/p @ 2	8-7MHz	
1	OmV		1W		0.93W		
1 mV			0-93W			W	
10	100μV		0-88W			W	
10μV			0-72W		0.45W		
	3μV		0.51W		0-15		
	1μV		0-2W		15m	W	
0	-3μV		30mW			1-5mW	

important point is audio power output, and this is measured at the same time. The results of these tests are shown in Table 4.

The idea of a.g.c. is to keep the audio output of the receiver constant with changing input signal, and the results of this test are given in Table 5. The measurements were made on 3.7 and 28.7MHz.

The remainder of the receiver measurements will be described next month, together with comments on the measurement results and on tests "on the air"

Battery Eliminator

"Old Timers" will remember the "Eliminator" from the good old battery-valve days. With the ever increasing cost of dry batteries coupled with a seemingly ever shortening life of the things, it seems that now is the right time to build a modern version of the "Eliminator".

The unit described in this article was evolved as a project for a group of secondary school teachers attending a basic electronics course at Brunel Technical College. During this course the elements of components, circuitry, colour-coding, and the Safety at Work Act as it affects school workrooms were made known.

The cuts in spending on educational matters made it imperative to "count the pennies" and make each part of the

project cost effective.

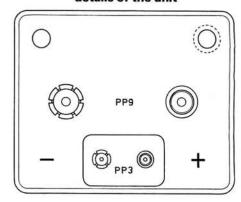
Almost every project needs a battery or similar power supply, and the PP9 variety is one of the more popular types. The case of the PP9 makes a convenient cabinet for the "Eliminator", after the old spent cells have been

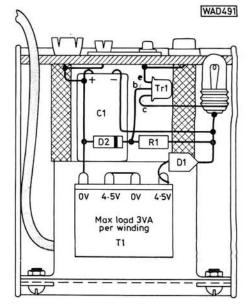
The circuit of the "Eliminator" is shown in Figure 1 and consists of a simple half-wave rectifier circuit coupled to a Zener diode stabiliser. The transistor Tr1 serves to amplify the current handling capability of the stabiliser.

continued on page 65▶▶▶

WAD490 1000A Tr1 2N696 BZY88C9 D2 BZY88C9 8-5-9V d.c. Stabilised Fig. 1: (Above) Circuit diagram of the battery eliminator

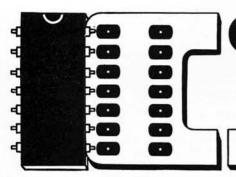
Fig. 2: (Below) The constructional details of the unit





★ components

Resistors				
1W 5%				
470Ω	1	R1		
Capacitors				
1000μF 16V	1	C1		
Semiconductors	1			
Diodes				
BZY88C9V1	1	D2	STATE OF	
1N4001 or BY126	1	D1		
Transistors				
BFY50 or 2N696	1	Tr1		
Miscellaneous				
Transformer 9V 6VA	PPS	battery (s	pent), PP3	con



OF THE MONTH

Brian DANCE M.Sc

TEXAS INSTRUMENTS TL496 REGULATOR

Voltage regulator integrated circuits are commonplace nowadays (indeed, the TL497 from Texas Instruments was the subject of this series in December's PW) but the TL496 is unique, for it contains two separate regulator circuits within a compact 8-pin d.i.l. package. One circuit is a switching regulator accepting an input from either one or two NiCad rechargeable cells which it then converts into a regulated output of 7-9V at a maximum current of 80mA. The other circuit, which is a series regulator, provides an output of 8.6-10V when a mains supply is available—thus both regulator and charging circuit are conveniently accommodated within a single i.c!

Calculators and battery-powered toys for which one requires a 9V supply without going to the expense of seven or eight rechargeable cells, are just two obvious applications for the TL496. It is naturally much cheaper to employ one or two cells and to convert the voltage upwards to 9V, than it is to connect NiCads in series until the same e.m.f. is achieved. The TL496 can also be used to "step up" the output voltage of conventional "dry" (Leclanche) or alkaline cells; both of these types are not, of course,

rechargeable.

The device could also be used to power a *small* radio receiver from one or two cells. Remember, however, that the small maximum output current (voltage up = current down!) means that there is insufficient power to drive the radio unless the volume is kept low. Any attempt to gain a high audio output will merely result in distortion. Despite this, the device certainly has interesting applications for small receivers of the hand-held variety.

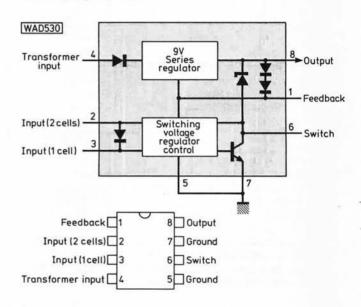
Internal Circuit

The internal circuit of the TL496 and the external pin connections are shown in Fig. 1. It should be noted that although pins 5 and 7 are connected internally, both must be connected to the zero voltage line in order to ensure correct operation. If only one cell is to be used, it should be connected with its positive side to pin 3 and its negative side to ground, while pins 2 and 3 should be connected together in order to short-circuit the internal diode (Fig. 3). Similarly, pins 1 and 8 should also be connected together for the same reason; when used with a single cell, note that the cell used should provide an e.m.f. of $1 \cdot 1 - 1 \cdot 5V$.

When used in the two-cell configuration (Fig. 3), the total input voltage should be 2·3-3V; note that the internal diodes should not be short-circuited for two cell

The circuits are simple but do involve the use of an inductor; optimum efficiency (power output divided by

power input) is achieved when this inductor has a value of $40-50\mu H$. The Fig. 2 circuit provides a maximum output of 40mA at 7.2V, and 80mA at 8.6V can be obtained from the Fig. 3 circuit.



Decoupling

The importance of adequate decoupling cannot be overemphasised. The author, for example, tried fairly long leads to the cells and found that the circuit would simply not operate when the decoupling capacitor between pin 2 and ground was removed. Both capacitor negative returns (pins 5 and 7) should be connected together with quite short lengths of wire.

As the switching frequency is approximately 10kHz and peak currents of about 1A occur, the filter capacitors should be of reasonable quality and should not have an unusually high equivalent series resistance; this comment applies equally to all of the circuits to be discussed.

Battery Operation

The circuits shown in Figs. 2 and 3 operate purely as a boost circuit switching regulator. The cycle commences when the potential at pin 1 falls below a certain threshold value, namely about 7.2V. In the circuit of Fig. 2, this will occur when the output is about 7.2V but, in the Fig. 3 circuit, the cycle will begin when the output is greater than

this by the voltage developed across the two internal forward-biased diodes shown in Fig. 1. Thus the threshold for "turn on" in the Fig. 3 circuit is about 6.8V.

As the output voltage falls below one of these values, the output transistor is turned off and the energy stored in the inductor is delivered to the output reservoir capacitor.

The output transistor remains in the non-conducting state until the output voltage sensed by the feedback input (pin 1) again falls below the threshold value for the circuit concerned.

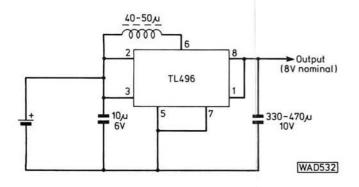


Fig. 2: Single cell battery operation

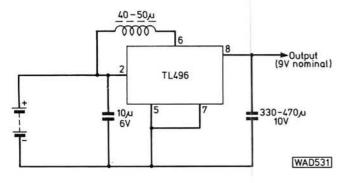


Fig. 3: Battery operation with two cells

Mains Operation

The circuits of Figs. 4 and 5 show how a small transformer with its input connected to the mains supply can be used to power the TL496, and charge the cells connected in the circuit. If the mains fails or the equipment is disconnected from the mains, the cell or cells will automatically and instantly maintain the output voltage without even a

momentary interruption of the power output.

The series regulator of the TL496 device accepts its power input from the mains transformer during the half cycle when the lower end of the transformer secondary winding (as it appears in the circuit diagrams) is positive with respect to the upper end. The output voltage from the series regulator circuit is slightly higher than that from the switching circuit; thus, when mains voltage is present, the output voltage always exceeds the threshold level at pin 1, and the output transistor is kept in a non-conducting state. When mains power is being used, the output voltage is typically 10V for the two-cell circuit of Fig. 5 and about 8-6V for the one-cell circuit of Fig. 4.

During the succeeding half cycle of the mains input, the series regulator will not operate because the applied polarity is such that no current can pass through the internal diode connected in the pin 4 circuit (Fig. 1). However, diode D1 clamps the negative-going side of the transfor-

mer secondary winding to ground so that the positivegoing side can supply current to the positive terminal of the cell or cells; thus charging takes place.

There is an absolute peak voltage rating at pin 4 of 20V, therefore the output r.m.s. voltage of the transformer secondary winding should not be in excess of 12V. In practice, a transformer with a 6.8V r.m.s. secondary output voltage and a secondary resistance of 11Ω was found to be quite satisfactory.

The secondary resistance is not critical but does affect the charging current which can flow; an excessive charging current will, of course, ruin any cells that are subjected to it!

Performance

The TL496 has *not* been designed for applications which require the highest possible voltage stability. There is some change of output voltage as the swap from battery to mains operation occurs (an increase of approximately 1.4V), but this is unimportant in the type of application for which this device has been designed.

Care should be taken to ensure that the absolute maximum voltage ratings of 3.5V at pin 2 and 2.5V at pin 3 are not exceeded, and that the switching current at pins 6 and 8 does not exceed 1.2A. The TL496 is designed for use at temperatures in the range 0-70°C.

A noteworthy feature of this device is the low supply current drawn during stand-by operation—typically 125µA. In most circuits, this allows the battery to be

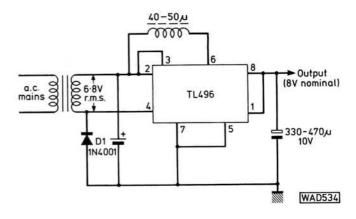


Fig. 4: Single cell mains operation

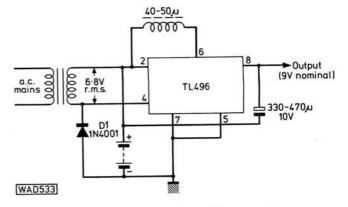


Fig. 5: Mains operation with two cells

connected at all times as, at this rate of discharge, the estimated period between charges is 60 days for the single-cell configuration and 166 days for the two-cell arrangement!

When an output current is drawn, the input current in the case of battery operation must obviously exceed the output current since the output voltage exceeds the input voltage—one, after all, cannot create energy from nothing! The typical efficiency for battery-powered operation is 66% in all cases. With a 120Ω load connected across the output, the current drawn from a single cell is approximately 525mA, and that from two cells approximately 405mA.

Table 1. Performance of TL496 circuit used by the author. In all cases the input voltage was 2.5V

V _{out}	Load (Ω)	I _{in} (mA)	I _{out} (mA)	Power I/P (mW)	Power O/P (mW)	Effi- ciency %
9.72	-	0.17	_	0.425	_	
9.72	2-2M	0.27	0.004	0.675	0.039	5.8
9.72	100k	1.3	0.097	3.25	0.94	28.9
9.71	39k	3.05	0.248	7.62	2.41	31.6
9.70	10k	10.2	0.97	25.5	9.41	36.9
9.65	2.2k	31	4.39	77.5	42.3	54.6
9.52	1 · Ok	75	9.52	187.5	90.6	48.3
9.0	200	370	45	925	405	43.8

The Inductor

Unlike other passive components, inductors can be difficult to wind to a definite specification as one has to consider not only the value of inductance but several other factors as well: the resistance and thickness of the wire to be used; the core material; Q factor and its variation with change in frequency, etc. No particular inductor is stipulated by Texas, but it is recommended that the resistance of the inductor winding should not exceed 0.15Ω for high efficiency in the battery-operated mode.

The author chose a Mullard RM6 ferrite core which has an inductance factor (known as A_L) of 250nH/(turns)²—a single turn of wire on this type of core therefore has an inductance of 250nH. Because the inductance increases as the square of the number of turns, it is easy to calculate that 13½ turns of wire are required in order to achieve the required value of about 45µH. The part number of the RM6 ferrite core is LA4146; you will also require a DT2467 coil former and two DT2398 retaining clips (alternatively, the DT2498 retaining clips with an earthing tag may be used). The copper wire used must, of course, be of the enamelled variety.

The tables in the Mullard Technical Handbook (Book 3, Part 4) indicate that $13\frac{1}{2}$ turns of 0.85mm diameter wire could be accommodated on this former, but 0.56mm diameter (24 s.w.g.) was used in practice. The coil former was supported during the winding operation; it was then necessary only to mount the ferrite parts onto the former and fix the retaining clips in order to complete the inductor.

The performance that resulted from using two cells and this inductor is shown in Table 1.

Availability

The TL496 and the above-specified inductor components are available from Arrow Electronics Ltd., Leader House, Coptfold Road, Brentwood, Essex CM14 4BN.

The Vintage Years of Radio

▶▶▶continued from page 51

Peacetime

When peace returned, the lessons of miniaturisation that had been learned in wartime, were applied to the new domestic radios—"small is beautiful" became the order of the day. A few attempts were made to revive the luxury radiogram, but the writing was on the wall; the giant strides made by television would soon relegate sound to second place as a home entertainment medium.

In the '50s the mergers and take-overs started to shrink the numbers of the actual manufacturers—perhaps the most symbolic withdrawal was that of EMI and RGD. Some good-looking sets of excellent performance continued to be made but somehow they lacked the character which, in another field, makes the modern mass-produced car far less interesting to an enthusiast than the older hand-built job.

An incident recalled from a few years ago might serve as an example. The author used to carry out trade service work for a well known radio store in Stoke-on-Trent when one day a pre-war radio (by then about 35 years old!) was brought in for repair. It still possessed its original valves, the fault was minor and, although it hadn't been a particularly notable model in its day, it brought murmurs of approval from the people in the shop when it triumphantly burst into life. One of the half dozen or so customers had been listening to a modern transistor radio—by com-

sadly and placed the set back onto the counter.

It was perhaps the best tribute he could have made to the long-defunct maker of that truly vintage receiver!

parison, it sounded strangely "tinny". He shook his head

A BATTERY ELIMINATOR

▶▶▶continued from page 62

Construction

The top edges of the metal PP9 case were squeezed using large pliers until the bottom could be pushed up to expose the layered cells, the connectors and the moulded plastics base. The spent cells were carefully removed and discarded and the base drilled to allow the transformer to be secured with two 6BA nuts and bolts. The reservoir capacitor C1 was mounted on a blob of Araldite which both insulated and fastened it on top of the transformer.

Blocks of wood were used to support the connector board at the correct height and also to reform the PP9 shaped outline. Two holes in the back corners of the connector board allow the three-core mains cable to exit and the overload bulb to be seen. If desired a PP3 connector can be fitted to the top, while, for teaching purposes, the sides could be cut away and clear plastics sheet fitted to allow the components to be seen.

The performance of the supply is comparable to a PP9 giving 8.4V at up to 100mA while the ripple is about 10mV peak-to-peak. Short-circuit conditions cause the bulb to light and this also gives a measure of protection against overload.

The prototype models have easily earned their keep and should be able to pay their way in about three or four battery lives.



AWATEUR BANDS

by Eric Dowdeswell G4AR

I get rather het up, as they say, when I hear from a reader who has bought an XYZ receiver on which to listen to the amateur bands and, please, what do I think of it? Generally it is a cheap and almost nasty contraption that performs moderately well on the mediumand long-wave bands with its ferrite rod aerial but is a bit of a failure on the s.w. bands with only its telescopic aerial.

I get angry not because it's a lousy receiver but because the writer has not bothered to get some advice before spending his money. At the very least the receiver should

have been tried out before buying.

One of the advantages of belonging to a radio club is the vast amount of practical knowledge that exists there waiting to be tapped just for the asking. Mention almost any receiver and someone is bound to be an expert on it, just waiting to pour forth at the slightest pretext, and all for free.

The newcomer may very well be able to get a suitable receiver from a member of the club, secondhand, and maybe even valved although that is by no means a disadvantage, especially when one considers the performance of some of the solid-state sets of today. What is more, advice on operating the set will be forthcoming and should it go wrong the answers will be readily available, which is more than one can say about some suppliers of receivers.

The lone buyer of a s.w. receiver does have to rely to some extent upon the blurb in the ads but it shouldn't take much common sense to realise that a cheap set that professes to cover all bands from v.h.f. to the long-wave band must be something of a compromise as far as performance is concerned. None of the ads tell us outright lies these days but the copywriters certainly have a vivid imagination in some cases! If you just want the amateur bands don't go for a set that promises the trawler, police and air bands (as well as all the s.w. broadcast bands), because, for one thing, it is illegal to listen to them and they rapidly become rather boring, which the amateur bands never do.

Having been lumbered with a poor set a writer will often ask how he can improve it and how does he go about connecting up an outside aerial to make reception better. Firstly, its almost impossible to do anything to the set to make matters better and the cost of the necessary parts to do it would be prohibitive considering the price of the set

in the first place. Give it away to some small friend! Adding an aerial just compounds the problems by causing severe cross-modulation on any strong signal because of the cheap and poor transistors being used and the fact that there is certainly no r.f. stage fitted.

So, what to do? Look at the ads and see what the more popular receivers are, compare the prices although these won't vary much between reputable suppliers. Make every effort to locate someone already using the set you fancy and ask them for their views on it. Ask a supplier for the address of someone in your area who has bought that particular set and arrange to visit them after dropping them a line.

As a last resort there are always nutcases like myself willing to stick their necks out and give advice!

In General

By the time that this appears in print there may be some definite news of the three new bands which are to be allocated to the amateur service, according to two very reputable sources. However, don't let's get all excited because by the time any such allocation has been ratified by all the countries concerned and existing occupants have moved out, presuming the allocations are exclusive, it could be a matter of three years or so.

It's good luck and good DX to Bill Kerr of Aldershot, Hants, who has become G8UNV, at least until he has taken the code exam. For the time being Bill is using a Storno valve rig with seven channels, run from a car battery. It's a start, anyway. In West Wickham, Kent, John Dainty is busy swotting for the RAE which he hopes to take this year, so he has not been listening around too much. He did shorten his aerial to around 130ft which enabled his a.t.u. to work properly and give better results generally.

An appeal from **Chris Mousley** of 6 Queens Road, Aldershot, Hants, for any info on a power supply for the R1155B that he has recently acquired, or even a manual if anyone can help. A more specialised appeal from **Alex McLennan**, 6 Christie Street, Dunfermline, Fife, for a wavechange switch for his Hallicrafters S38 receiver.

Using an SRX-30 in Leeds, Basil Woodcock is only just finding the amateur bands but he has made up an a.t.u. for the couple of aerials so far erected. He's on a hill 400ft a.s.l. so the DX outlook is good. Another listener to write in for the first time is Arthur White living in Grantham, Lincs, who sports an Eddystone 888 receiver with a 66ft wire and a.t.u., with an inverted "V" aerial for the 40m band where he found ZL4BO after a lot of patience. Dick Barker (Canterbury, Kent) has a "warm glow of confidence" after taking the RAE and hopes the examiner is in a good mood when marking the paper. Well, let's hope the multiple choice system will eliminate any such bias in the



YAESU MUSEN

U.K. MAIN DISTRIBUTOR FOR ALL YOUR RADIO NEEDS

FRG7

0.5-30MHz Coverage with 10kHz Readout



- RF Attenuator: The three-position RF attenuator is effective when confronted by local or very strong stations.
- Automatic Noise Suppression Circuit: minimises impulse noise during AM reception.
- Three Position Tone Selector: limits the audio spectrum to increase signal readability: LOW (high cut), NORMAL and NARROW (low and high cut).
- Built-in Power Supply: Ready to go for 234V AC and 12V DC operation, also available is an internal battery holder.

The FRG7 is a precision-built all-purpose communications receiver, featuring solid state construction for long life and high performance. It utilizes a Wadley Loop drift cancellation system, in conjunction with a triple conversion superheterodyne circuit, for high sensitivity, image rejection and excellent stability.

FRG7 £212.00 Ex-stock (including VAT)

TWO YEAR GUARANTEE AND FREE SECURICOR DELIVERY FRG7D Fitted SMC Digital Readout £304.00 inc.

- * Versatility: listen to shortwave broadcasts, commercial mediumwave stations, amateur radio, CB operators, and a variety of other communications services.
- High-performance engineering: the Wadley Loop System, (triple conversion superheterodyne) provides high sensitivity with stability. Set the dial to your favourite programme, and start up your tape recorder-confident that your FRG7 will stay on frequency.
- 10kHz Direct Dial Readout: The extremely stable VFO is equipped with a precision held mechanism.

FRG7000

0.25-30MHz Coverage with 1kHz Readout



- Digital frequency display gives resolution to 1kHz, using large, bright LED's for maximum readability.
- The built-in digital clock can be set to your local time plus GMT. Just flick a switch for selection.
- If you want to record a programme, but have to be away from your station, the FRG7000 will do it for you! The clock contains a timing feature that activates the receiver and internal relay contacts. Set the time you want to start and stop recording, hook up your tape recorder, and the FRG7000 will do the rest!

Computer technology and convenience features are combined in the FRG7000, a digital-display general coverage receiver for the discriminating SWL.

Improved SSB selectivity, ease of operation, and rugged construction, plus a digital clock-timer controlled by a CPU chip, that reads local and GMT, and controls peripheral station equipment such as a tape recorder.

FRG7000 £375.00 Ex-stock (including VAT) TWO YEAR GUARANTEE AND FREE SECURICOR DELIVERY YH55 deluxe padded headphones £10.00 inc.

- * An FET front end provides excellent sensitivity, and the "Wadley Loop" heterodyne oscillator yields rock-solid stability. Separate SSB and AM filters allow selection of the optimum selectivity for your application.
- The built-in AC power supply allows operation from 100/110/117/200/220/234 volts AC, 50/60Hz. The front panel lamps and digital display may be turned off, for energy conservation. A 12V DC supply is an option.
- Ease of operation is ensured by careful selection and positions of controls and switches.

SOUTH MIDLANDS COMMUNICATIONS LIMITED

S. M. HOUSE, OSBORNE ROAD, TOTTON, SOUTHAMPTON, SO4 4DN, ENGLAND Tel: Totton (0703) 867333, Telex: 477351 SMCOMM G, Telegram: "Aerial" Southampton



Roger Baines, G3YBO 79 Chatsworth Road, Chesterfield, Derbyshire Chesterfield (0246) 34982 9-6: Tuesday-Saturday **NORTHERN (Leeds) BRANCH**

Colin Thomas, G3PSM 257 Otley Road, Leeds 16, Yorkshire. 9-5: Mon-Wed & Fri-Sat. S.M.C. (Jack Tweedy) LTD

Jack Tweedy, G 3ZY 150 Hornecastle Road, Woodhall Spa, Lincolnshire Woodhall Spa (0526) 52793 9-5: Tuesday-Sat (+ app



(0762) 84056

G3ZUL GW4GSW

Brian

Swansea

Stourbridge (03843) 5917 (0792) 24140 **GW3TMP** GI3KDR

Bangor

Howarth Pontybodkin (035287) 846/324

GMRGEC GI3WWY

Mervyn

Jack Edinburah Tandragee

(031665) 2420

BREDHURST

AT ELECTRONICS

0444 THE HIGH STREET **ELECTRONICS**

400786 **HANDCROSS SUSSEX**

BARCLAYCARD ACCESS PART EXCHANGE ALL PRICES INCLUDE VAT CARRIAGE - INSURANCE

H.F. RECEIVERS

Lowe SRX 30	£178.00
Yaesu FRG 7	£213.00
Trio R1000	£298.00
Yaesu FRG 7000	£372.00
Trio R 820	£790.00

2 METRE FM RECEIVERS

Search 9	£59.00
FDK TM56B + scan	£106.00

MARINE VHF RECEIVERS

Search 9	£59.00	
FDK TM 56B + scan	£115.00	
SR 11 + scan	£87.00	

AIR BAND RECEIVERS

Lowe AP 12	£120.00		
SCC R517	£50.00		
Waltham W144	£29.95		

POPULAR ACCESORIES

Jaybeam Antennas	P.O.A.
ASP Mobile Antenna	P.O.A.
Hygain H.F. Antenna	P.O.A.
G. Whip Mobile H.F. Antenna	P.O.A.
Microwave Modules	P.O.A.

SPECIAL OFFER

12v 3A cont. power supply	
5A surge fully protected	£19.50
12v 750mA cont.	£11.90

THIS MONTH'S FEATURE

This superb general coverage communications

receiver offers high stability, high sensitivity and a general performance which has caused it to become the 'STANDARD' receiver for amateur and

Powered by 240v A.C. or 12v d.c. and excellent control layout make this receiver versatile and easy

Supplied fully tested and guaranteed, complete

with comprehensive handbook and accessories it

represents excellent value for money at only £215. To order your FRG7 please send cheque or phone your credit card number to the above

To order any of the above items simply write to the above ad-

dress or telephone 0444 400786, giving your address or

Barclaycard number to ensure same day despatch. REMEMBER 0444 400786



short wave enthusiasts.

to use.

address.

THE YAESU

inc VAT

H.F. TRANSCEIVERS

Denton HF 200A	£399.00
Trio TS 120V	£408.00
Yaesu FT 7B	£430.00
Trio TS 120S	£495.00
Trio TS 520SE	£485.00
Yaesu FT 101Z	£574.00
Yaesu FT 101ZD	£661.00
Trio TS 180S	£825.00
Trio TS 820S	£832.00

2 METRE F.M. MOBILES

3.00 5.00
7.25
3.70 5.00

2 METRE F.M. HANDHELDS

Yaesu FT 202 R	£119.00
FDK Palm II	£99.00
FDK Palmsizer	£149.00
Yaesu FT 207R Trio TR 2300	£199.00
AOR AR 240	£165
TRIO TR 2400	£235.00

2 METRE MULTIMODES

ICOM IC 260E	£369.00
Trio TS 770 + 70cm	£775.00
ICOM IC 211E	£549.00
Yaesu FT 225RD	575.00

2 METRE SSB

Mizuho SB 2M	£165.00
Trio TR 7010	£193.00
ICOM IC 202S	£199.00

Ģuart\$Lab MARKETING LTD



QSL can supply crystals suitable for any commercial or amateur application. This advertise ment will serve as a guide to the crystal service we are able to supply but for further details please write or telephone.

MADE TO ORDER CRYSTALS SINGLE UNIT PRICING

	Price					
		Tolerance	Frequency		Delivery	
	Group	ppm	Ra	nges	Α .	- В
Fundamentals	1	200 (total)	10 to	19.999 kHz	_	£23.00
	2	200 (total)	20 to	29.999 kHz	-	£16.50
	3	200 (total)	30 to	99.999 kHz		£10.50
	4	200 (total)	100 to	999.999 kHz	-	£6.00
	5	50	1.00 to	1.499 MHz	£9.00	£6.00
	6	10	1.50 to	1.999 MHz	£4.75	£4.20
	7	10	2.00 to	2.599 MHz	£4.75	£4.00
	8	10	2.60 to	3.999 MHz	£4.55	£3.70
	9	10	4.00 to	20.999 MHz	£4.55	£3.60
	10	10	21.00 to	24.000 MHz	£6.00	£5.40
3rd OVT	11	10	21.00 to	59.999 MHz	£4.55	£3.60
5th OVT	12	10	60.00 to	99.999 MHz	£5.00	£4.00
	13	10	100.00 to	124.999 MHz	£6.15	€5.20
5th, 7th &	14	20	125.00 to	149.999 MHz	_	£6.00
9th OVT	15	20	150.00 to	225.00 MHz	_	£7.50

Unless otherwise requested fundamentals will be supplied with 30pF load capacity and overtones for series resonance operation.

HOLDERS - Please specify when ordering - 10 to 200kHz HC13/U, 170 kHz to 170 MHz HC6 or HC33/U, 4 to 225 MHz, HC18 and HC 25.

DELIVERY. Column A 3 to 4 weeks (this service is subject to availability), Column B 6 to 8

2 METRE STOCK CRYSTALS. Price £1.83 for one crystal. £1.74/crystal when two or more

Channels RO to R7, S8 to S23.

TX Crystals: 4 & 8 MHz in HC6/U, 12 & 18 MHz in HC25/U RX Crystals: 44 MHz in HC6/U, 14 & 44 MHz in HC25/U

Also available from stock: 70cm crystals (ALL popular repeater channels for Pye PF1, PF2, PF70 and Wood & Douglas (£4.50 pr.), Converter crystals, frequency standards (Inc. 100 kHz, 1000 kHz, 10.7 MHz & etc.). Send SAE for list.

TERMS: Cash with order, cheques and postal orders payable to QSL LTD. PRICES include postage but are EX VAT, PLEASE ADD 15%

QuartSLab

MARKETINGLTD Summit House (Dept. C) London SE183LR

Telephone: 01-690 4889 24Hr Ansafone: Erith (03224) 30830 Telex: 912881 CWUKTX-G (Attention QUARTSLAB) Cables: QUARTSLAB London SE18

CONSULT US FOR YOUR

CRYSTAL

REQUIREMENTS

P.W. "NIMBUS" CRYSTALS FROM STOCK

RØ to R7, SØ, S8, S18, to S24 & S32 @ £4.91 per pair 10.245MHz second I.F. crystal @ £2.66

HC25/U crystal sockets for above crystals @ 20p each or £1.50 for 10

Crystals for other channels can be made to order @ £4.53 each

We hold stocks of crystals for most of the popular amateur equipments.

Crystals can be supplied to most commercial specifications for marine, PMR etc. and for industrial applications e.g. microprocessor control.

ALL PRICES INCLUDE VAT & P&P

Please enclose S.A.E. with all enquiries.

P. M. ELECTRONIC SERVICES

2B, ALEXANDER DRIVE, HESWALL, WIRRAL MERSEYSIDE, L61 6XT. Telex: 627371 (PMES G)

future! Space for aerials is Dick's problem, without even enough for a 10m dipole but I doubt if it is really as bad as that! Even a wire round the room will be effective on several bands given an a.t.u. to bring it to resonance.

DXers' Corner

Dave Coggins (Knutsford, Cheshire) keeps going strong on his DX160, covering all the h.f. bands on s.s.b., although the set seems to be suffering from modulation hum on the 10m band. He comments: "I reckon listening is one half of the hobby, and building gear the other half" and how true that is! The satisfaction of building a bit of equipment and then going on the air with it takes a lot of beating. The 10m band provided FK8CK, FR7BE, HM0OO, TA2AS. XT2AW with AP2KS, VP2VFO (Tortola, QSL AA6RX) and YB0ADW. 40m came up with HH2BM for quite a rare country, VK7BC, 5N0AAS while 160m meant UA3ACE.

Collecting books and manuals for the RAE is keeping Bill Rendell of Truro, Cornwall, busy at the moment and he has mentioned the May RAE as his target. The lure of the VK/ZL gang has been too much for Bill and he continues to collect them daily; for nearly 200 days now. His valved AR3 plus lots of gadgets found CM1RH, VK3XI and ZL4BO on 7MHz with 14MHz supplying C5ABK, FG7TD, FK8DH, M1D, VP2SAX, VP8SI on Argentine Is., and XT2AU. Also heard were ZL1, 2, 3 and 4 in a space of 20 minutes, 8Z4A (also found on the 15m band) with HK3LT on c.w., a change of mode for Bill.

Dennis Sheppard (Sheerness, Kent) is getting famous! He got a letter from another reader sent to just that address, which shows the power of PW! Dennis has prepared some notes on getting started on RTTY which I'll be covering next month. A new receiver in the shape of a Layfayette HA350 now graces Dennis's shack, the narrower i.f. filter proving a big advantage. On 20m Dennis had copy from JA3RBG, OD5AO, OX3FG, VE1WG and ZS6AEC, with just JA1JDD and W1MX on 15m. The 10m band came up trumps this month with JA1JRK, many US stations, several VEs plus VK8HA (a fine catch on any mode), YO2IS, YV1DG, ZS6AKO, 3B9RS, 4X4MR, 5Z4RT and 9H79ET.

A long letter from Graham Mutton of Tasmania, Australia, editor of DX Panorama, a bulletin of the Australian Radio DX Club, comments on the popularity of the Yaesu FRG-7 receiver there as well as the Panasonic DR49 with its digital readout. He has a laugh at the YJ8 and H44 type of DX which we get excited over, being fairly commonplace in VK land. Some DX news includes P29JS going to C21 (Nauru) shortly and VK0KH replacing VKOPK on Macquarrie Is., by the time this appears in print. Mellish Reef could also be activated again by VK2BJL, while Heard Is. may also be back with us this coming summer. Thanks Graham and let's hope they all come off. Among DX logged by Graham was T3KC on Kiribati, YJ8NGR, both on 10m, with FK8BT, FK8DE, LU3ZY (South Sandwich Is.), P29BS, P29DJ, S79NLB, S79RD, VR3AR on Christmas Is., VK9CGR on the Cocos Is., ZK2VE, 3C0AB (Annobon), 8Z4A and 9N1MM.

Allan Stevens also comments from Crowthorne, Berks, on the strength of VK3MO on 20m who was still 57 when a short whip aerial was substituted for the long wire. Allan went on to log all VK areas except VK0 with others including HI1JE and TR8DX (QSL F6ESH + 3 IRCs). On 10m South Americans LU6DZG and HR3JR came up, with 15m revealing 3B8CF, 5Z4CW and 8Z4A.

Another letter from John Dainty shows how 80m is now brightening up with logging of KP4AAO, VU2DPK,

WA2IUO, YA2CDO and YV3AZC. An unusual one on 20m was HP6KY. From Stourbridge, W. Mids. **Peter Hawkes** has done a good job on all bands from 10 to 80m s.s.b., his main listening period being around 0330 onwards when on early shift. Anyway he found VS6BF, VP2AZG, and C6ACY on 10m QSL to K4ZGB. Goodies on 21MHz included YB0ADW, 8Z4A, VU2TF 8P6KB, and P29KK in Port Moresby. On 14MHz it was HP3JAT, 8Z4A again, ZD8AI (QSL N3WM) and 3C1AC. CM1RH cropped up again on 7MHz as did G2ACK/VP2 on Montserrat, with 80m coming good with 5B4IJ (QSL via OE8HFL), HH2V a nice rarity, FM7WS and HI8JLB. All this on a 55ft wire plus DX160 and a.t.u.

Clubbing

David G2FKS had sent me info on the **Cambridge & District ARC** only to tell me in a later letter that the club had lost access to its meeting spot. So no more meetings until something in the area turns up.

Events in February for the West Kent ARS include G4BOO comparing receiver performances on the 15th and Terry Sadler talking on modern radio control equipment on the 29th, both at the Adult Education Centre, Monson Road, Tunbridge Wells. Informal meetings take place at the Drill Hall, Victoria Road on alternate Tuesdays throughout the year. Contact: Brian Castle G4DYF, 6 Pinewood Avenue, Sevenoaks or try 0732 56708.

Stevenage & District ARS meets first and third Thursdays in Senior Staff Canteen, British Aerospace Site B, Gunnels Wood Road, Stevenage, Herts at 8.15pm or call in on the net Mondays 1930 on 144-550MHz. Otherwise Peter Byrne G8MCV will be glad to answer your questions at 21 High Plash, Stevenage, alternatively ring 0438 64624.

February looks like being a busy month for the Liverpool & District ARS according to Hon Sec Al Neilson G4CVZ of 78 Ackers Hall Avenue, Liverpool. February 5 has E. Birch G8HLQ giving forth on antique telephones (ideal s.s.b. communications quality?) while on the 12th there is an RSGB tape/slide lecture, with E. Grossmith discoursing on parabolic aerials on the 19th. Finally, on February 26 the secretary himself will talk on the annals of Liverpool's history. All this activity at 8pm, Conservative Rooms, Church Road, Wavertree, but it doesn't matter really what colour flag you wave! Just go along.

West of Scotland ARS every Friday evening at 22 Robertson, Glasgow with GM4AGG on v.h.f. and h.f. bands. Programmes of talks and the like alternate with chat-nights. More info from: Sec Ian McGarvie, 3 Kelso Avenue, Paisley. If you can get to the Bradshaw Tavern, Bradshaw, Halifax on a Wednesday at 8pm you'll find the Northern Heights ARS in session. On February 13 there is a demonstration of gear by Northern Communications/G3UGF while the 27th sees Jonathan Stockwell perform his dual fade slide show. The year's construction competition will be judged on March 12 next, so even if you are a newcomer there is time to make an entry. Sec is Marcus Topham G8NUC, 1200 Great Horton Road, Bradford or ring 73721.

The club room at 119 Green Lane, Derby sees the **Derby & District ARS** having a jolly "bring and buy" sale on February 6 with the 13th devoted to a night on the air with stations G3ERD, G2DJ and G8DBY! Back to normal on the 20th with a visit to the PO sorting office and, finally, a talk by a member of the Derbyshire Royal Infirmary "Flying Squad" on February 27. Incidentally, light

refreshments are available at all meetings so no need to go home first for your tea and crumpet. Hon Sec is Jenny

Shardlow G4EYM on Derby 56875.

Visitors and potential members of the **Torbay ARS** are welcome to meetings at Bath Lane, rear of 94 Belgrave Road, Torquay, especially on February 23 when Peter Wakeham talks on Dartmoor, and you might as well know the annual dinner is on March 8 which is as good a place as any to meet all the gang. However, the editor of *Tars Talk*, the society's magazine, can tell you more at 2 Lower Coombe Road, Blindwell Park, Kingsteignton, Newton Abbot, Devon and the name is F. Bolton G3VTQ.

Brief details of the Lincoln SW Club meetings at the Corporation Social Club, Waterside South at 8pm second and fourth Wednesdays. More info from: Sec Mike Wells G8PNU, 4 Horner Close, Brant Road, Lincoln or 0522 721277. North Londoners ought to be interested in the old-established Edgware & District RS, meeting second and fourth Thursdays at the Watling Community Centre, 145 Orange Hill Road, Burnt Oak, Edgware at 2000. Local net Mondays 2150 on 1875kHz. Write to: Hon Sec Dennis Lisney G3MNO, 119 Draycott Avenue, Kenton, Middx or try 01-907 1237.

The newsletter of the **Irish Radio Transmitters Society** is an immensely interesting journal and very well produced and full of information for the EI fraternity and others. Readers in Eire might like to contact the Society at PO Box 462, Dublin. One snippet is that our DM friends will be using calls in the series Y2 to Y9 in future.

One last note: if anyone else wants a copy of the G3IMI notes on the replacement filter for the FRG-7 then please send a decent sized envelope; there are three A4 sheets and you should have seen me trying to get them into 4 x 3in envelopes sent by some readers!

Late News

The World Administrative Radio Conference has agreed to amateur bands at 10·10 to 10·15MHz, 18·068 to 18·168MHz and 24·890 to 24·990MHz, the first being a secondary allocation, the other two exclusive amateur allocations.

Bands 3.5 to 28MHz remain the same with 3.5MHz now being a shared primary service. On Top Band 1.810 to 1.850 will be exclusive amateur with national administrations able to allocate another 200kHz if they so wish.

It has also been agreed that the requirement for a c.w. qualification will apply only to bands above 30MHz. This would apply to the 70MHz band if it is re-allocated by the UK, and to a proposed 50MHz allocation.

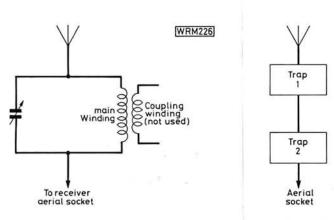


Fig. 1. Circuit arrangement of a wavetrap

Fig. 2. Cascading wavetraps



MEDIUM WAVE DX

by Charles Molloy G8BUS

When I referred to the Piccadilly Radio transmitter at Ashton-under-Lyne in the November issue I little realised that we had a reader living only a few hundred yards away from it. He is **Roy Haynes** who is struggling away trying to DX under really adverse conditions. The problem is that the strong signal from the IBA transmitter overloads the early stages in the receiver causing spurious responses to be generated, and Piccadilly Radio to appear at a number of points on the dial.

Normally I would say, use a loop with the null pointing towards the offending signal. Unfortunately this is not possible as the receiver is a Realistic DX300 which has an internal aerial for the medium waves. Consequently a loop cannot be used with it, so for m.w. DXing Roy has to use a long wire.

Another solution is to fit an attenuator between the aerial and receiver. A simple attenuator can be made with a $1k\Omega$ potentiometer, as described in this column in the December PW. The trouble with attenuators is that they attenuate everything, DX and QRM but they can be of value none-the-less.

Wavetraps

A better solution is to use a frequency-selective attenuator such as a wavetrap. The trap is simply a parallel tuned circuit which has a high impedance at its resonant frequency and a low impedance at other frequencies. You connect the wavetrap between the aerial and the receiver aerial socket, preferably fitting it into a small box. The lead from the trap to the receiver should be as short as possible otherwise it may act as an aerial and pick up the station you are trying to suppress. If there is room inside then fit the trap behind the aerial socket.

The circuit of a parallel tuned wavetrap is shown in Fig. 1. Any medium-wave tuning coil will do, for example the Denco Maxi Q range 2 Blue. Ignore the coupling winding as it is not required. The tuning capacitor should have the value specified by the coil manufacturer and it can consist of a trimmer and fixed capacitor in parallel if you do not want to use a variable capacitor. The Denco coil requires a 350pF variable to cover the medium waves. Connect the tuning capacitor across the main winding, e.g. with the Denco, tag 2 goes to one side of the capacitor and tag 3 to the other.

It is very easy to use the trap. Rotate the tuning capacitor until the spurii disappear. The wavetrap is now set and should not be adjusted any more.

If you have trouble from two strong stations then two wavetraps can be used in series (Fig. 2). One is tuned to one of the offending stations and the second trap to the other. Wavetraps were in general use in the early days of radio as they were of value with the unselective receivers of the day, but they can still be of service to the DXer who has trouble with strong local QRM.

THE SMALL PRINT STILL MAKES GOOD READING

Despite the increase in Bank Rate we're still able to save you a bomb - Still able to offer you a short sharp H.P. deal costing you no more than the cash price ... Want to buy a FT 101ZD? Try borrowing £670 from your bank and work out your charges ... PAINFUL? Trythe average finance company - EVEN MORE PAINFUL! Well above 20% per annum no less! ENOUGH TO MAKE YOU CRY is nt it? ... Right - get your hankie out, wipe away those tears and focus your eyes down page to the deals we have listed - ENOUGH TO MAKE YOU SMILE is'nt it? ... You've probably noticed the down payment is higher than last month - not our fault - the Chancellor again! ENOUGH TO MAKE YOU CRY is nt it? ... Never mind we've balanced this out by making your monthly repayments quite a bit lower - Go on work it out for yourself. ENOUGH TO MAKE YOU SMILE is nt it . . . Of course if you're really clever you'll very quickly work out how to save even more money buying the AMCOMM WAY! If you can't see it - call us, we'll explain it! . . . If this lot hasn't wiped the tears from your face we have one more thing that will. With the deals listed below and for a short period only we'll offer ABSOLUTELY FREE one only pure Irish linen hankie !!!!!

Incidentally, we're happy to consider trade-ins (regret no free hankie) and still offer our absolutely no quibble guarantee. "Any goods purchased from this company which do not meet the manufacturer's published specification will be immediately rectified or replaced".

Yaesu FT901DM Cash Price £920.80 Deposit £352.00 12 monthly repayments of £47.40	Yaesu FT 101ZD Cash Price £670.20 Deposit £240.00 12 monthly repayments of £35.85	Yaesu FT 225RD Cash Price £557.76 Deposit £216.00 12 monthly repayments of £28.48	Yaesu FT 7B Cash Price £432.12 Deposit £168.00 12 monthly repayments of £22.01	Yaesu FT 101Z Cash Price £575.76 Deposit £234.00 12 monthly repayments of £28.48
Yaesu FT 107M/107E Cash Price £862.04 Deposit £335.00	Yaesu FRG 7000 Cash Price £377.04 Deposit £150.00	Yaesu FT 207R Cash Price £199.60 Deposit £91.00	Standard 8800 Cash Price £252.00 Deposit £99.00	Standard 8700 Cash Price £275.08 Deposit £109.00
12 monthly repayments of £43.92	12 monthly repayments of £18.92	12 monthly repayments of £9.05	12 monthly repayments of £12.75	12 monthly repayments of £13.84

TRADE-INS WELCOME

Above offers subject to status report and MLR.

OPENING HOURS Mon-Sat 9.30-5.00 Sunday 11.00-4.00



AMCOMM SERVICES

194A NORTHOLT ROAD, SOUTH HARROW, MIDDX. Tels: 01-864 1166 & 01-422 9585

REGENCY

BURNS ELECTRONICS NEW EQUIPMENT FOR 1980

CRYSTAL CALIBRATOR CC-11

A battery operated, crystal controlled, portable instrument, the CC-11 uses CMOS and schottky integrated circuits for low power consumption and high harmonic output. Frequency stability is better than \pm 10ppm over -10 to +60°C.

Designed to meet the UK amateur radio licence requirements, the CC-11 generates 1MHz 500, 100, 50, 25, 12.5, 10 and 5KHz with harmonics to above 600MHz for receiver and transmitter frequency measurements. Modulation facility to identify output spectrum. Sampling bridge for heterodyne wavemeter function to above 500MHz Supplied with battery and manual. Carriage free in UK.

Price £55.00 + VAT

FM DETECTOR MODULE FMD-7

(Reviewed in July 1979 Practical Wireless)

Designed for use with the Yaesu FRG-7/7000, Lowe SRX-30, Drake SSr-1 or any general purpose receiver with a 455KHz IF, the FMD-7 provides channel selectivity, high gain and limiting, quadrature detection, squelch and audio filtering. A buffer is included to isolate the receiver filters from those in the FMD-7.

The module uses a low power, multifunction, linear integrated circuit for reliability and ease of assembly and is available in kit or made and tested form. Full assembly and test instructions are provided.

Price: KIT £18.63 + VAT M & T £23.20 + VAT

Absorption Wavemeter TC-101 with probe £45.50 + VAT Frequency Standard SD-12 T.B.A

APPLICATIONS MANUAL No.1 – RESONANT CIRCUITS

Theory and applications of tuned circuits covering 85KHz-200MHz £0.74 (zero VAT) ISSUE 10 COMPONENT CATALOGUE £0.25 (zero VAT) Data sheets available on all of our kit and manufactured products, send large SAE All equipment and kit prices include carriage within the UK but exclude VAT which must be added at the rate of 15%. Exports are free of VAT.

> 43a Chipstead Valley Road Coulsdon, Surrey, CR3 2RB Tel: 01 668 7766 (Ansafone)

LOWE

TRIO R820 The ultimate receiver for the professional or

advanced listener. £790 inc. VAT. Carriage £4.50. TRIO R1000 200kHz-30MHz, Digital all mode receiver. The

latest from the TRIO Company and the best. £298 inc. VAT. Carriage £4.50

LOWE SRX30 Receiver, modest price and mighty performance 500kHz-30MHz, AM, CW, SSB. £178 inc. VAT.

Carriage £4.50. The top digital synthesised Air Band receiver. Full

FLIGHT SCAN band coverage, 16 channel scanning. £230 inc. VAT. Carriage £4.50.

REGENCY K100 F.M. Digital Scanner, 30-50, 144-174, 440-512MHz, programmeable, 10 channel scanning. £180 inc. VAT. Carriage £4.50.

SIGNAL R512 Air band Scanner, crystal controlled, 8 channel capability, fitted 5 channels. £138 inc. VAT.

Carriage £1.50.

SIGNAL R517 Air band portable, tuneable and 3 fixed channel capability. £49.45. Carriage £1.50.

RELCOM F.M. Scanner, Marine or 2 metres, mains/battery AMR217B operation. Fitted 8 channels. £120.75. Carriage £1.50.

DAIWA SR9 F.M. Receiver, Marine or 2 metres, tuneable or crystal controlled. £46 inc. VAT. Carriage £1.50.

LOWE FS-10 10 channel F.M. Pocket Scanning receiver, crystal controlled, marine or 2 metres, Fitted 10 channels.

£109.25. Cariage £1.50. **LOWE AP12** 12 channel aircraft band pocket receiver. Fitted 12 channels. £118.45. Carriage £1.50.

For all thats good in Amateur Radio, contact:

LOWE ELECTRONICS LTD. Bentley Bridge, Chesterfield Road, Matlock, Derbyshire DE4 5LE. Tel: 0629 2430 or 2817.

For full catalogue simply send 50p in stamps and request catalogue CPW.

A. S. Cooper RADIO REPAIRS

15, Sandhurst Road, Kingsholm, Gloucester GL1 2FE

Tel: Gloucs 27223

"We stock the full range of Vero products"



1. 19" CARD FRAME/CASE inc. Guides

2. NEW V-Q DIP BOARD

3. S100 SYSTEM

S100 Main Frame (inc. 6 connectors)

4. "G" RANGE CASES LARGE

£268-18 inc. VAT £12.57 inc. VAT We also stock Philips audio and components products.

Radios, Cassettes, Music Centres, Hi-Fi, Car Radios, Accessories inc. the new 890 Car Radio Cassette with Digital LED Frequency Display. LW-MW-FM Stereo £214.57 inc. VAT

MAIL ORDERS AND TELEPHONE ORDERS WELCOME



P&P Orders up to £5-00 add 30p Orders up to £5-£10 add 50p
Orders over £10 post free
U.K. ONLY. Overseas P&P will be quoted with order SAE WITH ALL ENQUIRIES PLEASE



Price

£27.93 inc. VAT

£1.35 inc. VAT



SRX30 SWL RECEIVER £178.00

TRIO F	QUIPMENT	inc. VAT
	PLL Receiver 200KHz to 30MHz	298.00
R820	The ultimate SWL receiver	790.00
YG455C	CW filter 500Hz	61.50
YG455CN	CW filter 250Hz	69.00
SP820	Speaker	39.00
HS5	Communications headphones, tailored response	23.50
HS4	Communications headphones, tailored response	10.75
	EUR RECEIVERS	10.70
SR9	Tuneable/crystal 2m FM receiver 144-146MHz	46.00
AMR217B	Scanner with 8 crystals. Mains/battery	120.75
	TUNERS & SWITCHES	120.70
AR40	(5 core cable required)	54.63
FU200	For lightweight 2m beams	40.39
CL22	SWL Antenna Tuner 1-8 to 30m Hz	16.10
CX3	SWL 3-way Antenna Switch	7.20
DAIWA	CS201, 2-way Antenna Switch	11.98
KWSWL	3-way Antenna Switch	14.80
	RECEIVERS	14.00
SHARP	Air Bands Portable Receiver	16.00
FX-213-AU		10.00
	2 Crystal Controlled air band portable receiver c/w ni-cad	
LOWE AFT		118.45
	batteries, charger and fitted 12 crystals	12.95
	COPAL-24 Hour Digital Clock Mains Operated	12.95
	All prices include new VAT rate	

(Securicor carriage available if required)

Buy by post or phone your Barclay Card or Access number. Alternatively, call in for a chat. The shop is just 10 minutes from Leeds City Station, and there's easy parking if you travel by car * Instant H.P. for licenced Amateurs * Extended Credit Terms Available * Send 50p for Catalogue and Price List.



LOWE TRIO DISTRIBUTOR



distributors for Jay Beams, Antenna Specialists, Hilomast ICOM and Microwave Modules Products.

STEPHENS-JAMES LIMITED

COMMUNICATION ENGINEERS

47 WARRINGTON ROAD, LEIGH WN7 3EA

ENGLAND Telephone (0942) 676790

Everything for the Short Wave Listener.

We stock receivers and listening aids by most of the world's leading manufacturers. Full range of VHF receivers—transceivers. Mobile equipment preselectors—filters—antennas. Stabilised power supplies from 2 to 20 Amp.

Antenna switches—converters. Aluminium masts—clamps. Antenna rotators.

Trio R1000 Receiver
Digital readout general coverage receiver
covering 200KHz to 30MHz with a P.L.L.
synthesiser. Also incorporating quartz digital
clock. £298.00.

Trio R820

Amateur Band Receiver £790 00

Amateur batin beteiver £ 790.00.

Send for full specifications of our full range of receivers covering from 200KHz to 520MHz. Our secondhand equipment changes daily. Send SAE for up to date lists. Part exchange welcome. Good clean Equipment bought for cash.

Antenna Multituner MK2
Designed and manufactured by ourselves. Frequency coverage 500KHz to 30MHz. Will match any antenna over 5m in length to practically all receivers, in production for over four years and now used in over 55 countries.

Multifilter MK2

This unit incorporates Peak and Notch filter, and Band Pass filters. No internal connections to your receiver. Essential for users of FRG7, SRX30, SSR-1 etc.

Send for details including our Preselector and Crystal Calibrator.

H.A.C. SHORT-WAVE KITS

WORLD-WIDE RECEPTION



'H.A.C.' well known by amateur constructors for its Short Wave receivers, now offers a complete range of kits and accessories which have been up-dated to suit the novice and the expert. £12-00 INCLUSIVE—the ever popular and easy to construct DX receiver Mark III; containing all genuine short wave components, drilled chassis, valve, accessories and full instructions.

instructions.
T TWIN TRANSISTOR RECEIVER, selective, sensitive and with fantastic reception, yet needing only a single PP3 battery, at £14-50 this receiver is outstanding value, and will give you hours of in-

is outstanding value, and will give you not as a interest and entertainment.

NEW – TRIPLE-T RECEIVER, available early March. A more advanced receiver which gives remarkable performance.

Introductory offer £20-00.
All orders despatched within 7 days. Send stamped and addressed envelope now for free descriptions available to the red acceptation.

descriptive catalogue of kits and accessories.

SORRY, NO CATALOGUES WITHOUT S.A.E.

"H.A.C." SHORT-WAVE PRODUCTS P.O. Box No. 16, 10 Windmill Lane Lewes Road, East Grinstead, West Sussex RHI9 3SZ

FIT A DIGITAL DISPLAY TO YOUR FRG7 OR SRX30.

These units come complete, with only three wires to connect. The FDU7 for the Yeasu FRG7 can be fitted in place of the KHz dial, or can be supplied for external use. (Please state when ordering) The FDU3 for the SRX30 is supplied for top of the set use only.

(Full Fitting Instructions are supplied.)

(FDU7) for FRG7 (FDU3) for SRX30 @ £44.77

We also manufacture an R.T.T.Y. Converter,
The MBGR (Receive only) and the MBGR/T (Receive/Transmit).
We supply these units with single or double current loops for connection to teleprinter To Order.
T.T.L./C-MOS Logic Levels and Oscilloscope Outputs are provided. Dimensions (84X304X210).

(MB6R Double or single current) @ 77.96 (MB6R/T Double or single current) @ £83.25

(All Units are fully Guaranteed, and come complete)
(No extras needed)

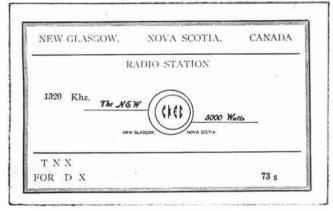
(All prices inclusive of postage and V.A.T.)
(Payment by P.O., Cheque or Access)

B. BROOKES ELECTRONICS, 69 Leicester Street, NORWICH NR2 2DZ, ENGLAND. Tel: 0603-24573.

Beginners' Corner

The 1000kW transmitter on 1323kHz at Nauen in East Germany usually goes off the air just before 2300. If you stay on the channel for a few minutes until the carrier is switched off you should be able to hear the BBC World Service in English. The programme comes from the BBC Eastern Mediterranean Relay at Zyyi in Cyprus and continues until 2315 when the station gives its identification and signs off. If you want a QSL, no need to write to Cyprus, just send your report to BBC External Services, Bush House, London WC2B 4PH.

When Cyprus has gone off, tune down slightly to 1320kHz and if you are lucky you may hear CKEC which is in New Glasgow, Nova Scotia on the western seaboard of Canada. At this time of year as the days are lengthening it may be a little late in appearing so if you are unsuccessful at 2315 then try again at midnight but remember, reception of North American DX is variable and what you hear one night may be inaudible the next. CKEC does QSL and reports should go to Box 519, New Glasgow, NS, BZH 5E7, Canada.



QSL card of CKEC, New Glasgow, Nova Scotia

Long Waves

"I have been experimenting with l.w. loops and have found that 500pF and 25 turns work well", writes **David Hyams** from Finchley who is referring to the "40 inch" box loop. When used with a Realistic DX160 it pulled in ten long wave stations including Tipaza in Algeria. The date was November 14 and the time 1320 which prompted David to ask if reception could have been by ground wave.

Long wave signals do travel a long way as the ground wave is not attenuated as much as medium-wave signals. The range of the ground wave is inversely proportional to frequency and you can observe the effect by tuning across the medium waves during daylight, starting at the l.f. end. As you progress across the band, stations become fewer and fewer, and by the time you pass 1200kHz only locals will be heard.

During the winter, the D layer of the ionosphere, which absorbs both medium- and long-wave signals, does not always re-form completely at sunrise, and when this occurs semi night-time conditions can persist for most of the day. North American DX has been heard as late as 1000 in mid-winter. The short answer to David's question is that there was probably a mixture of ground and sky wave when listening to Algeria.

North American DX

In spite of the expected sunspot maximum, North American DX was quite good during the autumn with

some interesting DX reported during September and October. John Faulkner writes from Mansfield to say that among his best catches during October were: KMOX St Louis on 1120kHz at 0140, WOAI San Antonio Texas on 1200 at 0210, WERE (5kW) in Cleveland at 0048, WCSC Charleston South Carolina on 1390 at 0021 and CFCY Charlottetown, Prince Edward Island on 630 at 0138. Details of receiver and aerial were not given.

"What is the sunspot minimum like, as I have only been DXing since 1978?" asks David Hyams who has just succeeded in hearing his first two North Americans; CJYQ on 930 and WINS on 1010. They were logged on a Realistic DX160 and m.w. loop. Since David's version of the DX160 has an internal aerial for the medium waves, the loop was placed close to the receiver so that the signal could be transferred by induction. You can boost a signal this way but the loop's null will be masked by the receiver's aerial and you will not be able to null-out QRM, which is the main purpose of using a loop.

At sunspot minimum, North American DXing is a lot easier, some signals being conspicuous on the band nearly every night and a few being strong enough to be picked up occasionally on a portable with internal aerial. At the moment, reception of NA can really be classed as DX and it requires a good receiver, persistence and some luck to pull in your first transatlantic station. The situation will gradually improve though, as we pull away from the sunspot maximum and solar activity declines. I hope this answers **Bradley Wilson** who is a Canadian living in Bristol.



SHORT-WAVE BROADCASTS

by Charles Molloy G8BUS

There are two good reasons for using an outdoor aerial. The first is to obtain maximum signal pick-up, which means erecting the aerial as high as possible above the ground and nearby buildings. The second reason is to avoid or reduce electrical noise from electrical equipment within the house, or from elsewhere via the mains wiring. Where there is insufficient space to erect a long wire then a vertical aerial attached to the outside of the house should be considered.

Vertical Aerials

One hears occasionally of a wire with a weight on the end being lowered from a window, or of a vertical wire suspended between insulators fixed to the eaves and some point near the ground, but these are not the type of verticals I have in mind. They do not meet the criteria mentioned above, though they are probably a shade better than an indoor aerial.

A mast, fixed to but insulated from the roof would be ideal, a whip with insulated base, fixed to a chimney or to a window ledge if access to the roof is not available, is what will be used in practice. The construction of a homemade vertical rod antenna some 3 to 4m long is shown in

the Aerial Data Chart presented with the November 1979 issue of PW.

It is essential to use screened feeder such as coaxial cable to connect the whip to the receiver, as an unscreened lead will act as an aerial and pick up interference on the way down. Earth the feeder screen at the receiver end; i.e. join it to the receiver earth socket which should be connected to earth. Connect the inner conductor to the whip and to the receiver aerial socket. An a.t.u. between the coaxial cable and receiver may be found useful, see the Aerial Data Chart for details.

TV Aerials

If you have an outdoor TV aerial then you have a ready-made vertical. The directional effect of the aerial is only apparent at TV frequencies, and in the h.f. part of the spectrum it will act as a short vertical. All you have to do is to unplug the lead from the TV and connect it to the receiver or a.t.u.

It is a lot more convenient to use a switch so that the TV aerial can be switched for DXing or TV reception. The Antiference Aerial Switch will do; I use one to connect an aerial to either of two receivers. There is a coaxial socket at the top of the switch and the aerial is plugged in there. At the bottom of the switch there are a couple of holes leading to a saddle and two screw terminals. The new leads to the receiver and the TV come in at these points. The saddle secures and connects together the two screens, while each of the inner wires goes to a screw terminal. You will need another coaxial plug to join up to the TV and whatever plugs are required at the receiver or a.t.u. Do not get the cables crossed and join the TV to receiver-neither will like it!

A short vertical will not pick up as much signal as a long wire, especially on the lower frequencies, but signal pick-up is not everything. Signal-to-noise ratio is what matters, and this will be better for a whip with screened feeder than for an indoor aerial. A weak signal with a quiet background can be boosted with a preselector, but there is little that can be done with a weak signal and a noisy background.

DX Programme

This is the title of a weekly programme for DXers, broadcast from Madrid by the Spanish Foreign Radio. It starts with the interval signal of a broadcasting station and you are given to the end of the programme to identify it. In the meantime you will hear a talk on one of a wide range of subjects of interest to DXers, or excerpts from club magazines plus up-to-date tips on the state of the bands.

I have become a regular listener to DX Programme as I find it both refreshing and informative. It is compiled by Ambrosio Wang and is on the air every Sunday at 2100 on 7105, 9685 and 11840kHz with a repeat at 2150. The

station QSLs with a colourful pennant.

DX

Reports of Japan in the late evening come from several readers. George Smith (Liverpool) has an FRG-7 and 70ft long wire and he logged NHK on 15 270 at 2345 while K. H. Smith (Ross-on-Wye) picked it up at 2200 in the 25m band with a very strong signal. The Rev A. E. Whyatt (Walsham) was kind enough to send me an up-to-date schedule which shows 15 195kHz with programming in English in the Asian Service from 2200-2230 and 2300-2400. There is also a simultaneous broadcast to Europe on 9585kHz in the 31m band. A. Dodsworth (Liverpool) reports reception of Japan on 21 610kHz at



The QSL pennant of Spanish Foreign Radio

the more normal time of 0800 using a Vega 206 and a short length of wire wound round the picture rail.

There have been a number of requests for help with countries that are not conspicuous on the international bands. At the time of writing, Argentina can be heard on 11710kHz during the evenings and there is a programme in English at 2300 Mondays to Fridays. Brazil can be heard on 15265 around 2100. Try for Sri Lanka on 15 120, for R Uganda on 15 250, and for Bangladesh on 11 765 or 15 285, all between 1800 and 1900. Has anyone logged Saudi Arabia, Kenya, Zambia, Rhodesia, Libya, recently on the international bands?

A report of Africa No. 1 which is currently testing on a number of frequencies, comes from P. N. Kirkup of Burnley. The address for reception reports is Radio Africa No. 1, BP1, Libreville, Gabon. Reader H. L. Nyman refers to the report in the October PW of the simultaneous reception on the 16m band of the English and Hebrew transmissions from Israel. IBA broadcasts in Hebrew all day on 17 630kHz and in English on 17 685 at midday and on 17 645 at 2000 hours all of which are near to each other.

Readers' Letters

"Is it possible to use the umbrella-type clothes line as an aerial and what type of cable is used," asks A. B. Cooper of Plumstead. Use coaxial cable just as you would with a whip and make sure the metal parts are insulated from the

Reports on the various bands are welcome and should be sent direct, by the 15th of the month, to:

AMATEUR BANDS Eric Dowdeswell G4AR, Silver Firs, Leatherhead Road, Ashtead, Surrey KT21 2TW. Logs by bands, each in alphabetical order.

MEDIUM and SW BANDS Charles Molloy G8BUS, 132 Segars Lane, Southport PR8 3JG. Reports for both bands must be kept separate.

VHF BANDS Ron Ham BRS15744, Faraday, Greyfriars, Storrington, Sussex RH20 4HE.

ground. In reply to Mick Ballamy, the transmissions you heard on 8MHz are commercial stations not intended for

reception by the general public.

Sixteen-year-old Mark Godden is looking for spares for his ex-WD R107 communications receiver and he wonders if anyone has a scrap R107 for stripping down. He would also like to contact anyone of his own age in his area with an interest in radio. Replies to: 27 Southwell, Portland, Dorset DT5 2DP. Joseph Pritchard, who is a student at UMIST (Manchester), is constructing a 5-transistor t.r.f. for use on the tropical bands. Hope to have a log from you soon. In the meantime he is using his ITT CD108 and telescopic aerial and he mentions hearing Australia on 11 800 at 1849 and Pakistan on 11 672 with this rig.

Fourteen-year-old Richard Everitt has started DXing with a Vega 206, which he considers excellent value for money, but when he uses a 40ft long wire he finds that performance is only improved on the lower frequencies. Try a small capacitor between the aerial and receiver. Richard would like to contact other DXers in his area or to join a local DX club. Replies to: 15 St Mary's Road, Blun-

tisham, Huntingdon, Cambs PE17 3XA.



by Ron Ham BRS15744

In the world above 30MHz, we become familiar with the various disturbances which increase the range of signals and provide the DX, which, after all, is the thrill of the exercise. Periodically, however, up comes the big one, as it did in late November, and the enthusiasts are faced with relatively super DX on all bands from 3m to 3cm.

Tropospheric

The atmospheric pressure, measured in Sussex, rose from 30 lin on November 26 to a peak of 30 35 in during the afternoon of the 28th and was back to 30 15 in by midday on the 30th, Fig. 3. True to form, the real peak of the

exceptional tropospheric opening, on November 28 and 29, came as the high pressure began to fall. I first noticed a lift at 1400 on the 27th when signals from the Bristol Channel GB3BC, R6 and the Kent GB3KR, R4, repeaters were opening the squelch on my TM 56B receiver and pictures were appearing from the IBA transmitter at Lichfield on channel 8, 189MHz.

As both these receivers are fed with dipole aerials the strength of the signals, from east, west and the Midlands, suggested that an extensive opening was brewing up and by midday on the 28th, the big lift had begun. At 1319, I heard G5SD in nearby Littlehampton, work G8HYT, Weston-super-Mare, via the Bristol Channel repeater, pictures from Lichfield were very strong and about 12 f.m. broadcast stations (predominantly French), mixed with the BBC transmissions in Band II. Around this time, cochannel interference was beginning to effect Band V television and I received a 539 signal from the 70cm beacon at Emley Moor GB3EM. During the evening I heard several northern-G stations, including my old friend Jack Hum G5UM, working continental stations on 70cm and another old friend, Harry Gratton G6GN, Bristol, working into London.

My aerial for 70cm is a north/south horizontal dipole and to show how good u.h.f. conditions were, I heard a QSO between ON4HU and a G station in Devon, though both stations were well off direction for this tiny aerial. Conditions like this continued throughout the 29th and although some bands were beginning to clear before midnight, the last DX I heard was at 0059 on the 30th when DD3LN worked a PAO via GB3KR, and at 0105 DC5QH/A worked a PEI through the London repeater

GB3LO, R7.

Band II

While, during the evening of the 28th, Ken Smith BRS20001, Horsham, Sussex, was receiving full stereo from Dutch and German f.m. stations, Adrian Corbett, Bookham, Surrey, heard French and German stations taking turns to blot out LBC and Guy Stanbury, Chelmsford, received very strong signals from Belgian, Dutch and French stations, many from West Germany and said that all stereo programmes were of excellent quality with little or no noise. Harold Brodribb, St. Leonards-on-Sea, Sussex, using a Bush VHF 80 and a loft aerial heard one Dutch, 21 French, and BBC stations from many parts of the UK. At 0122 on the 29th Ian Rennison, Horsham, logged about eight Dutch and German stations in stereo, some of which he heard again during the evening.

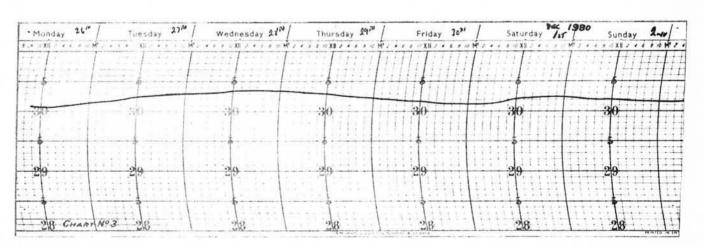


Fig. 3: Atmospheric pressure recorded by the author, 27-30 November 1979


DXTV

At 1800 on the 28th, Tony Skitt, Heslington, Yorks, heard a BBC1 weather man say that the high pressure was causing TV reception problems in the south east and, indeed, many of my local viewers were complaining bitterly as the co-channel interference built up and ruined their pictures. Very soon both the BBC and IBA were warning people about the disturbance, which was no surprise to Ken Smith because at 1800 he was watching a weather report and commercials from a French TV station around channel 21. Arthur White, Aisby, Grantham, writes: "I watched part of a John Wayne film in German, a news broadcast from Austria, and the film Rebecca apparently with Dutch sub-titles."

At 0045 on the 29th, Ian Rennison watched pictures from ZDF (Zweites Deutsches Fernsehen) on channel 45, his first u.h.f. TVDX and using only a set-top loop aerial. Around 0120, I received a test card from Oostvleteren, Belgium (RTB, network-2) on channel 55 and the end of the news, clock and test card from ZDF on channel 21. Between 0800 and 1000 I saw test cards from East Germany, DDR-F1, followed by a sports programme on European channel 11, Holland on channels E5 v.h.f. and 29 u.h.f., Fig. 4(a) and (b), and Dortmund on channel 25.

By 1313 the word Dortmund on the test card was changed to ZDF and the Nederlands test cards (also seen by Tony Skitt using a Labgear wide-band u.h.f. set-top aerial) were replaced by an Open University type of programme. The v.h.f. transmissions from Holland were received on my National Panasonic 5001G and the u.h.f. signal on my JVC 3060, both sets being fed from vertical dipole aerials. Periodically the Dutch educational programme was interrupted with a fixed caption and at 1313, PAOZE was seen. Guy Stanbury reported: "Very clear pictures obtained from all of the north European stations" and Adrian Corbett, using a Waltham W 154, with his aerial on an outside window-sill, did some home DXing and received pictures varying in strength from the BBC at Wenvoe, the IBA at Sutton Coldfield, and erratic signals on other channels, not easily identified. Parmjit Singh, Leicester, hopes to start TV DXing; good idea Parmjit, it is openings like this that make all the routine monitoring, that a DXer must do, worth while. Tony Skitt also picked up a strong test card marked (RTBF Tele 2 Liege Canal 45) and both BBC and IBA pictures from southern England.

At 0105 on the 29th, I watched the end of the ATV programme *Telespots* on channel 61, advertising for the Coventry and Nottingham areas followed by the station close-down announcement given by Mike Prince. Andy Martin G3UDR, was duty transmission controller during the evening of the 28th and said: "I have not experienced so much of a problem with co- and adjacent-channel interference before. The link from London on This is Your Life and London Night Out actually faded out on us." Although this tropospheric disturbance was the hot news, my readers have been keeping an eye on channel R1, 49.75MHz, for television pictures via the F2 layer of the ionosphere. A mixture of pictures were received on this channel during the early mornings of November 19, 20, 21, 23, 24, 27 and December 2, 3, 4, 8, 9, 11, 12 and 13, and although individual pictures are difficult to identify, I did make out a group of dancers or skaters at 0850 on December 2. John Branegan saw a blurred announcer on October 22, Fig. 5, and I received strong bursts of test card from TV1-Sverige at midday on November 23. This mixture of pictures on R1 was exceptionally strong on December 11; at 0900 a clock appeard but there were too many images to tell the time. This was also the case with a test card which followed.






Fig. 4: Dutch TV received by the author simultaneously on Ch.E5 (top) and Ch.E29 (bottom), on the morning of 29 November 1979

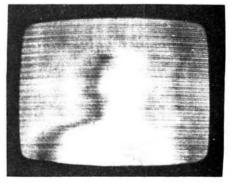


Fig. 5: Announcer on Ch.R1, received via F2

The 2m and 70cm Bands

During the big tropo event, John Cleaton G4GHA, Wareham, Dorset, made his first LX contact on 2m and filled over four sides of his log book with DX, among which he heard stations in EI, GI, HB and OZ, worked stations in D, EA, F, GJ, GU, GW, LX, ON and PA, and said that EA2HX, on the 28th, was 40dB over S9. George Grzebieniak RS41733, London, said: "Conditions were fantastic" and is very pleased because he heard G6GN, Bristol; G8DJW, Dorset; six PEs and DK3OL on 70cm

and has now heard a greater distance on 70cm than on 2m. Arthur White, Grantham, Lincs, heard many Dutch, French and German stations on 2m using only the

telescopic aerial attached to his set.

Between 1800 and 2100 on the 28th, Mike Rowe G8JVE, near Littlehampton, Sussex, worked nine Ds, 20 Fs, one HB, one LX, one ON and three PAs on 2m s.s.b. and Alan Baker G4GNX, Newhaven, Sussex, worked one EA and one F on 2m c.w. and one DB and two PEs on s.s.b. Like others, Alan said that all repeater channels, R0-9 were full of signals and some were three and four deep.

DJs were among the DX working through the Brighton repeater GB3SR, R3, and at one time Alan worked a GW, near Swansea, who was getting in to SR with only 1 watt. Keith Legett G8MLT, also worked an EA on 2m and at 0104 on the 29th, Alan worked DK8SG from home on 2m s.s.b. and while mobile, at 1100, he had a QSO with DC1BN via the Belgium repeater, ON0WR, R2. Between 1600 and 1640 he contacted stations in D, EA, F and PE via the French repeater FZ3VHF, R7 and while he worked DC5CW/M at 1745 via GB3SR, Roy Bannister G4GPX, in nearby Lancing, heard the German station direct on the repeater's input frequency. Alan said: "Early on the 29th it was difficult to decide which 2m channel or system to use because everything was packed with DX and the Leicester repeater GB3CF, R0, was heard and worked from the Sussex coast throughout the day." Ron Aitkenhead, G8DPP, London, worked six Dutch and 16 German stations on 2m s.s.b. between 2300 on the 28th and 0202 on the 30th. David Rennison, Horsham, using his NR56 receiver and ground-plane aerial, heard numerous PAs on the 29th and at 1742 he heard DC5CW/M through the Brighton repeater and from 2045 received signals from DC2BE, F1CUO, ON1OW, and OZ1ZB via unidentified French repeaters.

Between 1055 and 1240 on the 29th, Jack Brooker G3JMB, Hassocks, Sussex, worked DF, DK, F, G, ON and PA0, from his car, while stationary on Ditchling Beacon, a high spot near Brighton. During the afternoon he worked DF8JM and DG4EH, from home, via the Leicester repeater giving Jack his first German QSO from the home QTH. During the early hours of the 29th, Andy Martin G3UDR, Evesham, worked a PA0 direct, on 2m, while travelling home. Andy is also a member of the ATV Network Ltd Amateur Radio Club, Fig. 6, and says that they have many members among the presentation and

engineering staffs.

Another, but far less intense, tropospheric opening occurred on December 4 and 5 when I received strong signals from the Bristol Channel, Birmingham GB3BM, R5, and Kent repeaters. Watchable pictures were received from Lichfield on channel 8 and several foreign stations were predominant in Band II. G4GNX heard many repeater signals and worked a mobile station in Birmingham, via GB3BC, while he was driving through Uckfield in Sussex.

The 10m Band

Signals, averaging 539, were heard daily between November 19 and December 13 from the International Beacon Project stations A9XC, DK0TE, DL0IGI, and from 5B4CY and VP9BA around midday on most of the days. Although conditions were generally good throughout the period, with strong signals from Canada, Japan, Russia and the USA, I noted an echo on two DJ signals at 0915 on November 21, on some Russian signals at 0851 on December 5, on DL0IGI at 0815 on the 8th and on G4AYW as he worked SM4DNK around 0930 on the 13th.



G4ATV

ATV Centre Bridge Street Birmingham B1 2JP QRA ZM41j ATV Network Limited Amateur Radio Club

Fig. 6: ATV Network Ltd. QSL card



Fig. 7: Picture via Leonids MS on 16 November 1979

The 6m Band

John Branegan GM4IHJ, Saline, Fife, has worked more than 45 VEs and Ws in crossband, 6m to 10m, QSOs and has regular contacts with K5EFW, Albuquerque, New Mexico and W5VY, San Antonio, Texas. John has built a 50MHz, high-Q, MOSFET pre-amplifier for his Eddystone 770R receiver and is delighted with its performance. "I have also tried it on E2 and R1 on the TV, it really pulls in the meteor scatter," writes John on November 22 (Fig. 7), "As a result I am now enjoying a new breakfast treat nearly every day, Meteor Scatter TV with my cornflakes".

I am still using my R216 and vertical dipole on 6m and received strong s.s.b. signals from WB1FVS and W2UTH at 1345 on November 19, K8NSS and VE1AVX at 1350 on the 20th, a QSO between VE1AVX and W2UTH at 1427 on the 21st, and the same Canadian again, around the same times on the 22nd, 23rd, 29th and December 7 and 8, and around 1400 on the 10th. I also heard KA4GCM and WB4HJF around 1400 on the 11th, K8EFS working John Branegan, WA8OGS, W8BJY and W8ULC and several weaker ones around 1500 on the 12th.

News Items

I hope to hear more in the future from **Jonathan Rose**, Ashtead, Surrey, a newcomer to amateur radio who is at present repairing a CR 100 receiver and intends joining the RSGB.

Congratulations to five Sussex amateurs; G8MIM, G8OUK, G8TMX, G8TTT and Charles Ormerod, who, on November 30, all passed their Morse tests at North Foreland and will soon be sporting those G4 calls.

RSGB Council member Robin Bellerby G3ZYE, has been elected president of the Brighton and District Radio Society for 1980, and Nigel Hewitt was given the Bill Pitfield Memorial Award by the BDRS, for outstanding services to amateur radio, especially for teaching the RAE.

Britain's first comp

A <u>complete</u> personal computer for a third of the price of a bare board.

Also available ready assembled for £9995

The Sinclair ZX80.

Until now, building your own computer could easily cost around £300 – and still leave you with only a bare board for your trouble.

The Sinclair ZX80 changes all that. For just £79.95 you get everything you need to build a personal computer at home... PCB, with IC sockets for all ICs; case; leads for direct connection to your own cassette recorder and television; everything!

And yet the ZX80 really is a complete, powerful, full-facility computer, matching or surpassing other personal computers on the market at several times the price. The ZX80 is programmed in BASIC, and you could use it to do quite literally anything from playing chess to running a power station.

The ZX80 is pleasantly straightforward to assemble, using a fine-tipped soldering iron. Once assembled, it immediately proves what a good job you've done. Connect it to your TV set...link it to an appropriate power source "... and you're ready to go.

Your ZX80 kit contains...

- Printed circuit board, with IC sockets for all ICs.
- Complete components set, including all ICs – all manufactured by selected worldleading suppliers.
- New rugged Sinclair keyboard, touchsensitive, wipe-clean.
- Ready-moulded case.
- Leads and plugs for connection to any portable cassette recorder (to store programs) and domestic TV (to act as VDU).
- FREE course in BASIC programming and user manual.

Optional extras

- Mains adaptor of 600 mA at 9 V DC nominal unregulated (available separately – see coupon).
- Additional memory expansion board plugs in to take up to 3K bytes extra RAM chips. (Chips also available see coupon.)

*Use a 600 mA at 9 V DC nominal unregulated mains adaptor. Available from Sinclair if desired (see coupon

Two unique and valuable components of the Sinclair ZX80.

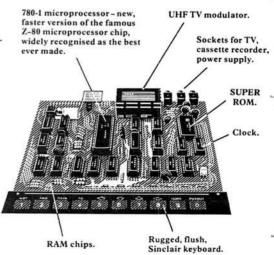
The Sinclair ZX80 is not just another personal computer. Quite apart from its exceptionally low price, the ZX80 has two uniquely advanced components: the Sinclair BASIC interpreter; and the Sinclair teach-yourself BASIC manual.

The unique Sinclair BASIC interpreter... offers these remarkable programming advantages

- Unique 'one-touch' key word entry: the ZX80 eliminates a great deal of tiresome typing. Key words (RUN, PRINT, LIST, etc.) have their own single-key entry.
- Unique syntax check. Only lines with correct syntax are accepted into programs. A cursor identifies errors immediately. This prevents entry of long and complicated programs with faults only discovered when you run them.
- Excellent string-handling capability takes up to 26 string variables of any length. All strings can undergo all relational tests (e.g. comparison). The ZX80 also has string inputto request a line of text when necessary. Strings do not need to be dimensioned.
- Up to 26 single dimension arrays.
- FOR/NEXT loops nested up 26.
- Integer names of any length.
- BASIC language also handles full Boolean arithmetic, conditional expressions, etc.
- Exceptionally powerful edit facilities, allows modification of existing program lines.
- Randomise function, useful for games and secret codes, as well as more serious applications.
- Timer under program control.
- PEEK and POKE enable entry of machine code instructions, USR causes jump to a user's machine language sub-routine.
- High-resolution graphics with 22 standard graphic symbols.
- All characters printable in reverse under program control.

...and the Sinclair teach-yourself BASIC manual.

If the features of the Sinclair interpreter listed alongside mean little to you-don't worry. They're all explained in the specially-written 96-page book free with every kit! The book makes learning easy, exciting and enjoyable, and represents a complete course in BASIC programming-from first principles to complex programs. (Available separately-purchase price refunded if you buy a ZX80 later.)





Fewer chips, compact design, volume production – more power per pound!

The ZX80 owes its remarkable low price to its remarkable design: the whole system is packed onto fewer, newer, more powerful and advanced LSI chips. A single SUPER ROM, for instance, contains the BASIC interpreter, the character set, operating system, and monitor. And the ZX80's lK byte RAM is roughly equivalent to 4K bytes in a conventional computer, because the ZX80's brilliant design packs the RAM so much more tightly. (Key words, for instance, occupy just a single byte.)

To all that, add volume production – and you've that rare thing: a price breakthrough that really is a breakthrough.

The Sinclair ZX80. Kit: £79.95. Assembled: £99.95. Complete!

The ZX80 kit costs a mere £79.95. Can't wait to have a ZX80 up and running? No problem! It's also available, ready assembled, for only £99.95.

Whether you choose the kit or the readymade, you can be sure of world-famous Sinclair technology—and years of satisfying use. (Science of Cambridge Ltd is one of the Sinclair companies owned and run by Clive Sinclair.)

To order, complete the coupon, and post to Science of Cambridge for delivery within 28 days. Return as received within 14 days for full money refund if not completely satisfied.

SINCIZIC ZX80

Science of Cambridge Ltd

6 Kings Parade, Cambridge, Cambs., CB2 ISN. Tel: 0223 211488.

Order Form

To: Science of Cambridge Ltd, 6 Kings Parade, Cambridge, Cambs., CB2 1SN. Remember: all prices shown include VAT, postage and packing. No hidden extras.

and components

Please send me:

Quantity	Item	Item price	Total
	Sinclair ZX80 Personal Computer kit(s). Price includes ZX80 BASIC manual, excludes mains adaptor.	79.95	
	Ready-assembled Sinclair ZX80 Personal Computer(s). Price includes ZX80 BASIC manual, excludes mains adaptor.	99.95	
	Mains Adaptor(s) (600 mA at 9 V DC nominal unregulated).	8.95	
	Memory Expansion Board(s) (takes up to 3K bytes).	12.00	
	RAM Memory chips - standard 1K bytes capacity.	16.00	
	Sinclair ZX80 Manual(s) (manual free with every ZX80 kit or ready-made computer).	5.00	
NB. Your Si	nclair ZX80 may qualify as a business expense.	TOTAL	\mathcal{L}

I enclose a cheque/postal order payable to Science of Cambridge Ltd, for $\mathcal L$ Please print

Name: Mr/Mrs/Miss

PW

MASONIC electronics

your soundest connection in the world of components

Dept PW1, 56 FORTIS GREEN ROAD, MUSWELL HILL, LONDON, N10 3HN

The items shown in this advert are just a small selection taken from our 1979 Catalogue containing everything from Resistors to the latest in Microprocessors. Order your copy today FREE with all orders upon request or S.A.E.

TEL: 01 883 3705 01 883 2289

VOLTAGE REGULATORS	DENCO COILS	QUARTZ CRYSTALS	RESISTORS	VEROBOARD	LINEAR IC's	IC SOCKETS
Positive 71L SERIES 100mA 5v. 5v. 8v. 12v. 8. 15v All 32p each 72M SERIES 500mA 5v. 6v. 8v. 12v. 15v. 20v. 8. 24v. All 64p 7800 SERIES 1A 5v. 8v. 12v. 15v. 18v. 5 24v All 78p 78M SERIES 500mA 5v. 6v. 8v. 12v. 15v. 20v. 6 24v All 78p 7900 SERIES 1A 5v. 8v. 12v. 15v. 18v. 8 24v All 78p 7900 SERIES 1A 5v. 8v. 12v. 15v.	ROD AERIALS FRA1 L & MW (300pt) 1.17 FRA2 L & MW (500pt) 1.17 IF. TRANSFORMERS 1FT 13 465KH. 87 1FT 14 455KH. 87 1FT 15 10 7MHr 97 1FT 16 1.6MHz 197 1FT 18 1.6MHz 197 1FT 18 1.6MHz 1.14 TRANSISTOR RANGE 11 1 BLUE 17 1 YELLOW 31 RD 61.06 17 WHITE DUAL PURPOSE RANGE DP1 SLUE DP2 YELLOW DP3 GREEN DP4 ARD DP5 AND DP6 WHITE DP7 J	100KHz 3.95 10MHz 3.45 2 0MHz 3.45 2 17 680MHz 3.45 1 10 0MHz 3.45 1 10 0MHz 3.45 1 10 7MHz 3.45 2 10 7MHz 3.45 2 10 7MHz 3.45 2 10 7MHz 3.45 3 1	Wart HISTAB 5% 270-10M Wart HISTAB 5% 100-1M Mart HISTAB 5% 100-1M Mart 29 each 100 - £1.75	Size inches 0.1 c/clad 2.5 × 1 2.5 × 3.75 2.5 × 5 2.5 × 5 3.75 × 5.0 3.75 × 5	741 8 Pin 23 748 8 Pin 38 LM301 28 LM301 28 LM307 51 LM308 75 LM324 55 LM380 85 LM381 1.75 LM3900 55 LM390 1.26 LM390 85	TEXAS DIL 14 PIN 13 16 PIN 14 128 PIN 32 140 PIN 32 140 PIN 37 109 PIN 47 109 PIN 47 109 PIN 10 PIN
VARIABLES µA723 (DIU 43 L200 1.95 LM304H 2.55 LM322K 6.66 LM322K 6.66 LM325N 2.77 LM345K 8.91 ZENERS BZY88 400MW Range BZX61 1.3 W4TT Range 15p rach 15p rach	SOLDERING 1.80 5	Size PC115 .74	Company Comp	2520X 3.85 SERIES 2 CASE BOX 2037C 3.93 2058B 5.21 2073K 7.08 RESISTOR NETWORKS 1500, 2700, 1K, 4 7K, 10K, 47K, 100K, 81p, each	10 × 111209 1.00 10 × 2 Red LED 1.00 1 TCA730 8.50 TCA740 8.50 DIN	SE214



V.A.T. Inclusive prices 15%. Export Customers deduct V.A.T. 3/23. Postage and Packing 25p. Trade and Export Inquiries most Welcome. Hours 9.00am — 5.00pm.

Now available our ORDER-RING line, just phone your order through with your Access or Barclaycard number and providing the order is received by 3.00pm the components will be despatched the same day (min tel order £5.00).

BARRIAWCARD

OSMABET LTD We make transform amongst other thin

LOW VOLTAGE TRANSFORMERS: Prim 240V ac. 6 3V 1 5A 23-00; 3A 24-15; 5A CT 27-90; 12V 1 5A 23-00; 3A 24-15; 5A CT 27-90; 12V 1 5A 23-75; 3A CT 27-90; 6A CT 29-75; 5A CT 28-00; 8A CT 29-75; 5A CT 28-00; 8A CT 29-75; 51 CT 28-00; 8A CT 29-75; 51 CT 28-00; 8A CT 29-75; 5A CT 29-75; 5A CT 28-00; 8A CT 29-75; 5A CT 29-75; 5A CT 28-00; 8A CT 29-75; 5A CT 29-75;

20V 1 5A - 20V 1 5A 69-75; 12V 4A - 12V 4A £12-00; 25V 2A - 25V 2A £12-00. MIDGET RECTIFIER TRANSFORMERS: Prim 240V ac. 6-0-5V 1 5A or 9-0-9V 1A £3-40 each; 12-0-12V 1A or 20-0-20V 0 75A £4-15 each; 9-0-9V 0 3A or 12V-0-12V 0 25A or 20V-0-20V 0 15A £3-00 each; LT RANSFORMERS TAPPED SEC: Prim 240V ac. 0-10-12-14-16-18V 2A £7-50; 4A £9-40; 0-12-15-20-24-30V 2A £8-25; 4A £12-00; 20-0-30-60V 1A £9-00; 2A £12-00; 0-40-50-60-80-100-110V 1A £12-00. AUTO & ISOLATION TRANSFORMERS 240/110V a.c. 30 to 4000 watts, many types ex stock, Lists. 30 to 4000 watts, many types ex stock, Lists.

MAINS TRANSFORMERS, SPECIAL OFFER: Prim 2400 ac.
250-0-250V 60 Ma, 6 3V 1A £2-50; 250V 100Ma, 6 3V 2A £3-50; 9V 3A £2-50; 250V 300 Ma 90p.

LOUDSPEAKERS
1½ 1½" 2½" 2½" 2½" 8u £1.25 each; 3" 35u, 3½" 3, 8, 16, 80u, 52-44 38.16 or 25u £1.50 each; 7 4" 3" or 80u £1.75; 8 x 5" 25u £2.50.

£1.75; 8×5" 25u £2.50.
"INSTANT" BULK CASSETTE/TAPE ERASER

"INSTANT" BULK CASSETTE/TAPE ERASER
Instant erasure of cassettes, and any diameter of tape spools,
demangnetises tape heads, 200;240 vac. leaflet 27:50.
EDGWISE LEVEL METER FSD 200/JAS
Size 19x 19x 20mm 8000 £1:50.

TA or 3A £1.25 seach 51 of 10 A£1:50 each
SINGLE STRANDED WIRE PVC COVERED
32/0.2mm (10A) black or blue, £6.50 100m, 0.5mm £2.50
100m special prices per 1000m and over.

O/P TRANSFORMERS FOR VALUE AMPLIFIERS
P. Jese traggies 100 A2 6K0, 300 V £17:50; AA 3K0
50W £26-00; 100W (£13), KT88 etc) £35-00.
G.E.C. MANUAL OF POWER AMPLIFIERS
Covers valve amplifiers 30W to 400W £1-25.
MULTIWAY SCREENED CABLE, PVC COVERED
36 way £1-00; 25 way 75p; 14 way 50p; 6 way 25p; 4
way 20p; 2 way 10p; 1 way 8p; 4 way indiv screened 30p.
CONDENSERS

CONDENSERS
Electrolytic 400 * 400V 75p; 2000/30V 30p; 2200/40V 40p; 8 - 8mfd 450V 40p; Paper tubular, W/E, 4/160V: 6/160V 30p each, 2mfd 150V 25p, 0.1mfd 300V a.c. 25p.

CARRIAGE EXTRA ON ALL ORDERS ALL PRICES INCLUDE V.A.T.

Callers by appointment only. S.A.E. Enquiries, Lista

46, Kenilworth Road, Edgware, Middsx. HA8 8YG. Tel: 01-958 9314

MAIL ORDER PROTECTION SCHEME

INTRODUCTION

The Office of Fair Trading have agreed that the notice of the Mail Order Protection Scheme to appear in periodicals carrying mail order advertising should appear as follows:-

"MAIL ORDER ADVERTISING

British Code of Advertising Practice

Advertisements in this publication are required to conform to the British Code of Advertising Practice. In respect of mail order advertisements where money is paid in advance, the code requires advertisers to fulfil orders within 28 days, unless a longer delivery period is stated. Where goods are returned undamaged within seven days, the purchaser's money must be refunded. Please retain proof of postage/despatch, as this may be needed.

Mail Order Protection Scheme

If you order goods from Mail Order advertisements in this magazine and pay by post in advance of delivery, Practical Wireless will consider you for compensation if the Advertiser should become inwent or bankrupt, provided:

- (i) You have not received the goods or had your money returned; and
- (2) You write to the Publisher of Practical Wireless summarising the situation not earlier than 28 days from the day you sent your order and not later than two months from that day.

Please do not wait until the last moment to inform us. When you write, we will tell you how to make your claim and what evidence of payment is required.

We guarantee to meet claims from readers made in accordance with the above procedure as soon as possible after the Advertiser has been declared bankrupt or insolvent.

This guarantee covers only advance payment sent in direct response to an advertisement in this magazine not, for example, payment made in response to catalogues etc, received as a result of answering such advertisements. Classified advertisements are excluded.

Codespeed Electronics

P.O. BOX 23, 34 SEAFIELD ROAD, COPNOR, PORTSMOUTH, HANTS., PO35BJ

8 DIGIT 0.1" LED DISPLAY multiplexed, common cathode. 99p each. DIGITAL ALARM CLOCK MODULE with 0.7" display. With data £5.99 each. 4 DIGIT CLOCK L.C.D. 0.5" digits, supplied with data, £4.99 each. MM5316 digital alarm clock chip, with data £2.29 each. REJECT CALCULATORS Untested, but good value for spares, £2,50 each, LED Untested, but good value for spares. £2.50 each. LED WRISTWATCH LC. Mostek MK5030, with data 95p each. LED WRISTWATCH DISPLAY type DIS501, 0.1" digits. With data 95p each, SUPER SAVER Purchase an MK5030 and a DIS501 for only £1.50 the pair. NOTE the MK5030 and DIS501 are housed the pair. NOTE the MXSUSS and DISSOT are housed in a Tegless flatpack style package and require some fairly fine soldering. 20 KEY KEYBOARDS calculator keyboards. 2 for 99p inot for use with NORTEC4204 calc. chip). 4 DIGIT 0.8* LED DISPLAY common cathode, with data £3.75 each. DIGITAL MULTI-METER CHIP MM5330 LC, to build a 44 meter. With data 63.49 each. SUPER QUALITY
JACK SOCKETS 1 6.35mm) jack sockets, mono
23p each. stereo 25p each. SLIDE POT KNOBS
please state colour required, 11p each. ROTARY
VOLUME CONTROL KNOBS nice style, 18mm
teach Black with solecuted see 2 leace, state colour diam. Black with coloured cap. Please state colour required, 18p each, 10 LED DISPLAYS Untested material, 0.1" digits, common cathode, 95p, 6 DIGIT 0.1" LED DISPLAY multiplexed, common cathode, 99p. 555 TIMER I.C. with data and applications booklet, 23p. POLARIZING FILM max. 19" wide any length. Only 2p per sq. inch. Any size cut. SLIDER SWITCHES 2 pole change over. 15p each. PUSH BUTTON SWITCHES spring loaded (momentary) with one n.o. contact 14p each CALCULATOR CHIP Nortec 4204, 4 function and constant. With data 80p. 2102 MEMORIES Dynamic memories for your micro's. With data 95p each. MM5314 digital clock chip, with data £1.99 each. WRISTWATCH L.C.D. supplied with polarizers and data sheet, 99p each.


NEW CATALOGUE AVAILABLE FROM JANUARY. SEND S.A.E. FOR YOUR FREE COPY. POST & PACKING PLEASE ADD 35p (OVERSEAS ORDERS ADD 90p)

V.A.T. ADD 15% TO THE TOTAL OF Full SATISFACTION GUARANTEE on all items.

PART THREE CATALOGUE IS PUBL & WE HAVE MOVED TO BIGGER P

Yes, it's here at last - the all new Part Three Catalogue. Fun for all the family, and the usual update on all that is new, worthwhile and exciting in the world of Radio and Communications. A big section on frequency synthesis techniques covering broadcast tuners, to communication quality transmitter systems. More new products than ever - RADIO CONTROL parts, crystal filters, ceramic filters for 455kHz and the new range of TOKO CFSH low temperature coefficient types for 10.7MHz. Details on new radio ICs, including the new HA11225, the CA3189E lookalike with 84dB signal to noise, and adjustable muting threshold. Radio control ICs - and an updated version of the RCM&E 8 channel FM receiver now with an Ambit designed screened front end, with 27MHz ceramic bandpass filter. LCD panel clock timer modules - the neatest and best LCD panel DVM yet (only £19.45 each + VAT), the new 5 decade resolution DFM3 for LW HF VHF with LCD readout. The DFM6 with fluorescent display to 10kHz resolution on VHF. IkHz on SW. A IkHz HF synthesiser with five ICs - the list is endless. Get your copy of the catalogue now. Post publication price is 60p time PP etc. The previous two sections are also required for a complete picture: Parts 1 & 2 Cl the pair, All 3 Cl.50 And don't miss our spot the gibbon contest, together with a quiz to see if you can spot the differences between a neolithic cave drawing and a circuit diagram of one of our competitor's tuners.


FM radio control BX kit



- 8 Channel RC receiver (FM)
- Single IC RF/IF/Detector Single IC decoder
- 27MHz ceramic filter input FET RF stage with double
- tuned bandpass filter Dual ceramic filter IF
- Best quality SLM servo
- connector block * ONLY £16.10 inc VAT (kit) (includes new SLM case)

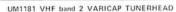
DOES YOUR ONE GLOW GREEN IN THE DARK ??

Our DFM4 does, since it uses a vacuum fluorescent display for direct readout of MW/LW/FM. Basically the same as the DFM2, (LCD Version). £24.45 kit (inc VAT) Transformer with all necessary windings for DFM4 + £2.50 inc VAT.



Not illustrated here - but also now available is the DFM6. This is a vacuum fluorescent display version of our immensely popular DFM3 (LCD). Resolution is 100Hz to 3.9999MHz, 1kHz to 39.999MHz, and 10kHz to 200.00MHz+; all standard IF offsets (inc. 10.7MHz on shortwave) are available via diode programming.

New series of radio modules in fully screened cans



5 tuned circuit, with image/spuris better than -80dB, buffered LO output, MOSFET RF stage, FET IF preamp, tunes with only 15 to 8v. -9dBm 3rd order intercept. 1off price £12.00 inc VAT, (100off/ OA)

911225 FM IF strip with all mod cons for the HiFi tuner:
All types use 80-d8 5/N Hisachi IC, with muting, AFC, AGC, meter
outputs for signal level and centre zero, IF preamp stage

'A' Dual linear phase ceramic filters, with MOSFET IAGC(d) IF
preamp and a 3rd narrow filter with DC filter selection. Dual
tuned FM detector stage, £23.95 inc VAT libuit()

'B' Dual ceramic filters, single tuned detector stage £14.95 inc VAT
[All 'A' series units are set up with a spectrum analyzer for best THD)

91072 AM RADIO TUNER MODULES - DC TUNED and DC SWITCHED Available February '80
All include buffered LO output, mechanical IF filter (TOKO CEMQ)
1-10v tuning bias, switching by a single pole to earth AMVILW (150 to 350kHz LW range) with ferrite rod antenna
B As 'A' but also including SW1 or SW2 (specify.)
SW1 = 1.8 to 4MHz SW2 = 5 to 10MHz
C With both SW ranges
Rices are set INC VAT.

Prices one off INC VAT
'A' £14.43 'B' £15.90 'C' £17.50 (Custom types OA)

There is a danger - when advertizing in some that because we do not find space to list everything we sell in every ad., that some readers forget about half the ranges

we stock. So to summarize the general ranges: Chokes, coils for AM/FM/SW/ MPX, Audio filters etc Filters: Ceramic for AM/FM, LC for FM, MPX etc. Polyvaricons ICs for radio, clock LSI, radio control, MPX decoders etc

Dust iron cores for toroids Micrometals for resonant and EMI filters

Toroid mounts Hitachi Radio/audio/mpx linear ICs 100W MOSFETs, small signal FETs, MOSFETs and bipolar And the following groups of products from a broad range of sources:

Semiconductors —specializing in radio devices, Plessey SL1600, EUROPE's best selection of AM/FM and communications devices. Power MOSFETs, WORLD'S LOWEST NOISE AUDIO small signal transistors, BAR graph LED drivers for linear and log.

CD4000 series CMOS, TTL/LPSNTTL, standard linears (741, 301, 3080 etc). MPUs, memories. Small signal transistors from AEG BC237/8/9 families etc. (1000 off BC239C : 5.2p ea) LEDs: AEG 3mm/5mm round, 2.5x5mm flat, red, greem, orange, yellow. The best prices you will find for quality products.

MOSFETs for RF signal processing, including the BF960 UHF device, and 3SK51 for VHF. Varicap diodes for 17:1 capacity ratio tuning

FREQUENCY READOUT LSI from OKL with a one-chip answer to most digital frequency display needs (and various modules). Crystal and ceramic ladder filters from leading manufacturers, ferrite rods, various ferrite beads and a range of crystals for 'standard' frequencies and both AM and FM radio control at 27MHz. Trimmer capacitors.

METERS - a new range of linear movement types, plus many 'indicator' types for VU, all types of tuning indicators etc.

SOCKETS - a new range that are better quality than Texas low profile, yet better priced.

Modules for AM/FM/STEREQ, complete kits for tuners, audio amplifiers from Larsholt. SWITCHES - complete low cost DIY systems for push button arrays, keyboard switches.

DOUBLE BALANCED MIXERS MCL SBL1, replacement for MD108 etc. And cheaper.

OUR LATEST MOVING EXPERIENCE :: At last, we have moved to the address below. There is car parking for customers approaching via North Service Road (an extension of North Road Avenue, entrance opposite the Brentwood Fire Station.) Pedestrian access from the High Street (alongside 117 High Street). The new building is six times bigger than our Gresham Road offices, and we will be installing a much expanded sales counter in the fullness of time. NEW TELEPHONE NUMBER (0277) 230909, TELEX NUMBER (as before) 995194 AMBIT G. See you there!

200 North Service Road, Brentwood, Essex.

TOKO



Receivers and Components

Southern Valve Co., 2nd Floor, 6 Potters Road, New Barnet, Herts.

Tel: 01-440 8641 for current prices & availability, all popular valves stocked. NO CALLERS, SAE Lists. Cash with order. Same Day Postal Despatch.

Valves, Tubes, Aerials etc by LEADING-MAKERS. Send SAE Lists or Phone for current prices. Counter or MAIL ORDER, NO COD. Speedy Despatch assured. No order under £1.

Philip Bearman, 6 Potters Road, New Barnet, Herts. Tel: 01-449 1934/5 (1934 Recording Machine).

10 LEDS. Mixed colours-sizes £1.15. Lists 15p. Sole Electronics. (P.W.) 37 Stanley Street, Ormskirk, Lancs.

SURPLUS TO INDUSTRIAL REQUIREMENTS

100 mixed Min. Electrolytics	£3.00
300 pack 220mfd 10V	£1.50
25 mixed Large Can	£3.00
10 4700mfd 40V Tag 3 × 11/4	£1.20
10 200mfd 70V Tag 13 × 23	£1.20
10 200mfd 450V Tag 4\frac{1}{3} \times 1\frac{3}{4}	£1.20
100 mixed Preset Spindle Pots.	£3.00
10 100K Dual 1 watt Lin. Pots.	£2.00
24 mixed Voltage S/pole Relays	£3.00

Add 30p per item P&P. All prices inc. VAT.

BLORE-BARTON Reedham House, Burnham, Bucks.

TUNBRIDGE WELLS COMPONENTS, BALLARD'S. 108 Camden Road, Tunbridge Wells, Tel: 31803. No Lists. Enquiries S.A.E.

BRAND NEW COMPONENTS BY RETURN BRAND NEW COMPONENTS BY RETURN Electrolytic Capacitors 160, 25V, 50V. 047, 10, 22, 47, & 10 mfds. 5p, 22, 47 − 5 p, (50V − 6p.), 100 − 7p. (50V − 8p.) 220 − 8p. (50V − 10p), 470 − 11p. (40V − 16p.) 1000/15V − 15p. 1000/25V − 18p. 1000/40V − 35p. Subministure bead tantalum electrolytics. 0-1, 0-22, 0-47, 1-0 * 35V 4.7 * 6-3V − 14p. 22/35V 4.7/25V − 15p. 10/25V, 15/16V − 20p. 22/16V, 33/10V, 47/6, 68/3V & 100/3V − 30p. 15/25V, 22/25V, 47/10V − 35p. 47/16V − 60p. Mullard Miniature Ceramic E12 Series 63V 2%. 10 pt. 10 47 pt. −3p. 56 pt. 10 330 pt. −4p. Vertical Mounting Ceramic Plate Caps 50V. E12 22 pt. −47000 pt. −2p. Polystyrene E12 Series 63V. Hor. Mounting. 50V. Polystyrene E12 Series 63V. Hor. Mounting. 10 pf. to 820 pf.—3p. 1000 pf. to 10000 pf. 4p. Miniature Polyester 250V. Vert. Mtg. E6 Series. 01—068—4p. .1—5p. .15, 22—6p. 33, 47—10p. 68—12p. 1.0—15p. 1.5—22p. 2.2—24p.

127, Chesterfield Road, Sheffield S8 ORN

VHF TUNERS. 45-220MHz. 30MHz IF. Ideal feed HF receiver. £6.00 60p post. 50-80. 100-175. 160-300MHz tuner £11.50. 60p post. SAE data & lists. H. Cocks. Bre Cottage, Staplecross. Robertsbridge. E. Sussex. Tel: 058083-317.

SMALL ADS

The prepaid rate for classified advertisements is 24 pence per word (minimum 12 words), box number 60p extra. Semi-display setting £8.00 per single column centimetre (minimum 2.5 cms). All cheques, postal orders etc., to be made payable to Practical Wireless and crossed "Lloyds Bank Ltd". Treasury notes should always be sent registered post. Advertisements, together with remittance should be sent to the Classified Advertisement Manager, Practical Wireless, Room 2337, IPC Magazines Limited, King's Reach Tower, Stamford St., London, SE1 9LS. (Telephone 01-261 58461

NOTICE TO READERS

Whilst prices of goods shown in classified advertisements are correct at the time of closing for press, readers are advised to check with the advertiser both prices and availability of goods before ordering from non-current issues of the magazine.

VALVES

Radio - T.V. - Industrial - Transmitting Projector Lamps and Semiconductors

We Dispatch Valves to all parts of the world by return of post. Air or Sea mail, 4000 Types in stock, 1930 to 1976. Ubsolete types a speciality, List 50p. Quotationan S.A.E. Open to callers Monday to Saturday 9.30 to 5.00 closed Wednesday 1.00. We wish to purchase all types of new and boxed Valves, Projector Lamps and Semiconductors.

COX RADIO (SUSSEX) LTD. Dept. P.W. The Parade, East Wittering, Sussex PO20 8BN West Wittering 2023 (STD Code 024366)

ELECTRONIC COMPONENTS. Quick delivery, wide range from stock catalogue on request. J. R. Hartley Electronic Components, 78B High Street, Bridgnorth, Salop WV16 4DY.

AM/CW/SSB COMMUNICATION RECEIVER and preselector modules. The cheapest way to good amateur

CHYSTALS Brand new high-precision. You benefit from very large stocks held for industrial supplies. All normal freg standards baud rates. MPU and all magazine projects inc: HC33/U: 1.0, 1.008, 2.5625 MHz, £3-50, 1.280 MHz, E4.15, HC18/U: 4.0, 5.0, 6.0, 7.0, 8.0, 9.0, 10.0, 10.7, MHz £3-00, 12.0, 15.0, 16.0, 18.0, 20.0, 6.9375, 38-6667. MHz, £3-25. Selected frees, stocked in Gilder, Marine and 27 MHz bands. Any freq made to order in 6 weeks from £3-90.

weeks from £3-90.

FILTERS Your best source for 6 and 8 pole and monolithics for AM, CW, SSB, FM, on 455 kHz, 1-6, 9-0, 10-7, 21-4 MHz, etc. Prices inc. VAT and UK post. SAE lists.

P. R. GOLLEDGE ELECTRONICS G3EDW, Merriott, Somerset, TA16 5NS. Tel: 0460 73718

Aerials

AERIAL BOOSTERS

Improves weak VHF Radio and Television reception.

B45-UHF TV, BII-VHF Radio, B11A-2 metres For next to the set fitting. Price £6.

SIGNALINJECTOR

A complete range of AF and RF frequencies up to the UHF Band. Price £5.00. S.A.E. for Leaflets. ACCESS

ELECTRONIC MAILORDER LTD,

62 Bridge Street,

Ramsbotton, Bury, Lancs, BLO 9AG.

COPPER AERIALS WIRE 14swg hard drawn 70' £3.50. 140' £7-00 inc. VAT. Postage £1-15. T.M.P. Electronics, Supplies, Britannia Stores, Leeswood, Nr. Mold, N. Wales.

KILL THAT INTERFERENCE G2DYM ANTI-T.V.I. TRAP DIPOLES:

S.W.L. Indoor models £14.50 & £27.50

S.W.L. Outdoor models £30.00 & £34.50 Tx-ing models £36.00, £46.00 & £54.75 Lists 10 x 8in SAE, Aerial Guide 50p. Indoor and invisible aerials for S.W.L's £3.50.

G2DYM, Uplowman, Tiverton, Devon.

Situations Vacant

TESTERS Test Technicians. Test Engineers - Earn what you're really worth in London working for a World Leader in Radio & Telecommunications. Phone Len Porter on 01 REDIFON 874 7281 or write - REDIFON TELECOM-MUNICATIONS LTD., Broomhill Road, Wandsworth, London SW18.

Educational

COLOUR TV SERVICING

Learn the techniques of servicing Colour TV sets through new homestudy course approved by leading manufacturers. Covers principles, practice and alignment with numerous illustrations and diagrams. Other courses for radio and audio servicing. Full details from:

ICS SCHOOL OF ELECTRONICS
Dept. S277 Intertext House, London SW8 4UJ

Tel. 01-622 9911 (all hours) State if under 18

TECHNICAL TRAINING

Get the training you need to move up into a higher paid job. Take the first step now—write or phone ICS for details of ICS specialist homestudy courses on Radio, TV, Audio Eng. and Servicing, Electronics, Computers, also self-build radio kits. Full details from:

ICS SCHOOL OF ELECTRONICS Dept. S277 Intertext House, London SW8 4UJ

Tel. 01-622 9911 (all hours) State if under 18

CITY & GUILDS EXAMS

Study for success with ICS. An ICS homestudy course will ensure that you pass your C. & G. exams. Special courses for: Telecoms, Technicians, Electrical Installations, Radio, TV & Electronics Technicians, Radio Amateurs, Full details from:

ICS SCHOOL OF ELECTRONICS Dept. S277 Intertext House, London SW8 4UJ

Tel. 01-622 9911 (all hours)

State if under 18

GO TO SEA as a Radio Officer. Write: Principal, Nautical College, Broadwater, Fleetwood, FY7 8JZ.

Courses

COURSES-RADIO AMATEURS EXAMINATION. City & Guilds. Pass this important examination and obtain your G8 licence, with an RRC Home Study Course. For details of this, and other courses (GCE, professional examinations etc) write or phone – THE RAPID RESULTS
COLLEGE, DEPT JX 1, Tuition House, London SW19
4DS. Tel: 01-947 7272 (Careers Advisory Service) or for prospectus requests ring 01-946 1102 (24hr Recordacall).

For Sale

NEW BACK ISSUES of "PRACTICAL WIRELESS" available at 80p each, post free. Open P.O. Cheque returned if not in stock – BELL'S TELEVISION SERVICE, 190 Kings Road, Harrogate, N. Yorks. Tel: (0423)55885.

LOUDSPEAKERS COMPONENTS Manufacturers surplus S.A.E. List. TENNEX LTD., Stock Road, Industrial Estate, Southend, Essex.

BACK COPIES Practical Wireless and Practical Television 1955 to 1979 540 issues. Offers: Park Street 72356.

SERVICE SHEETS Radio TV 1945 onwards. Offers per 50 Sheets. Folkestone 58265.

PRACTICAL WIRELESS 1969 to 1977 Approx. 100 copies. Offers Manchester 773-3965.

PRACTICAL WIRELESS, Practical Television. Radio Constructor. 102 copies 1943-1968. Offers. Aylesbury 81563 After 6 P.M. PRACTICAL WIRELESS/ELECTRONICS, Radio Constructor, 150 issues 1963-1976. Offers? Colne 866823.

Wanted

ELECTRONIC COMPONENTS PURCHASED. All Types Considered - Must be new. Send detailed list - Offer return -. WALTONS, 55A Worcester Street, Wolverhampton.

WANTED. Information on Lafayette HE-80 receiver, to buy or copy. Tel: Rochdale 50690.

Books and Publications

Build your own

P.A., GROUP & DISCO SPEAKERS
by R. F. C. Stephens
Save money with this practical guide. Plans for 17 different
designs, line source, I.B., Horn and Reflex types, for 8"-18"
drive units. £3-95 post free (S8 overseas).

THE INFRA-BASS LOUDSPEAKER

(full constructional details for versions using 15°, 12" and 10° drive units.) £2-95 post free (\$6 overseas)

THE DALESFORD SPEAKER BOOK

by R. F. C. Stephens
This book is a must for the keen home constructor. Latest technology DIY designs. Plans for I.B., and Reflex designs for 10-100 watts. Also unusual centre-bass system. £2-20 post free (\$5 overseas).

VAN KAREN PUBLISHING 5 SWAN STREET, WILMSLOW, CHESHIRE

FULL REPAIR data any named T.V. £5.30, with circuits. layouts, etc., £7. (AUSW) 76 Church Street, Larkhall, Lanarks ML9 1HE.

WORLD RADIO TV HANDBOOK 1980 Edition £9-25 Radio Statons Guide £1-35 Long distance Felevision Reception for the Enthusiatt £1-35 Felectronic Projects for Beginners £1-36 How to make Walkie-Talkies £1-35 Radio Antenna H'book for Long Distance Reception £0-95 How to make Walkie-Talkies £1-35 How to balk your own Metal & Treasure Locators £1-10 How to build Advanced Short Wave Receivers £1-10

PRICES INCLUDE POSTAGE & PACKING. 4 CHILCHESTER COURT, WICKHAM RD, BECKENHAM KENT BR3 2QW

Withington, Manchester 20, Dept. PW.

WHY NOT START YOUR OWN BUSINESS REWINDING ELECTRIC MOTORS. A genuine opportunity to success. LARGE PROFITS. You can't help but make money if you follow the easy, step by step, instruc-tions in our fully illustrated manual showing how to rewind Electric Motors, Armatures and Field coils as used in Vacuum Cleaners, Electric Drills and Power Tools. NO PREVIOUS KNOWLEDGE IS REQUIRED, as the manual covers in 13 chapters, where to obtain all the work you need, materials required, all instructions, rewind charts and how to take data etc. A gold mine of information. How to set up your home workshop and how to cost each job to your customer. £4.50 inclusive of P&P. UK. CWO, to INDUSTRIAL SUPPLIES, 102, Parrswood Rd.,

Record Accessories

STYLI, Cartridges For MUSIC CENTRES, etc. FREE List No. 29 For S.A.E. includes Leads, Mikes, Phones etc. FELSTEAD ELECTRONICS, (PW), Longley Lane, Gatley, Cheadle, Ches. SK8 4EE.

Service Sheets

SERVICE SHEETS from 50p and S.A.E. Catalogue 25p and S.A.E. Hamilton Radio, 47 Bohemia Road, St. Leonards, Sussex.

BELL'S TELEVISION SERVICES for Service Sheets on Radio, TV etc., £1.00 plus S.A.E. Colour TV Service Manuals on request, S.A.E., with enquiries to B.T.S., 190 King's Road, Harrogate, N. Yorkshire. Tel: (0423) 55885.

SERVICE SHEETS, Radio, TV etc., 10,000 models. Catalogue 24p, plus S.A.E. with orders, enquiries. TELRAY, 154 Brook Street, Preston PR1 7HP.

Service Sheets

T THE TECHNICAL INFORMATION SERVICE 176 CHURCH ST., LARKHALL, LANARKS ML9 1HE

Any single service sheet for £1 and large S.A.E.

1000's of different service sheets, service manuals and repair manuals always kept in stock for immediate despatch. S.A.E. brings newsletter; pricelist; bargain offers such as service sheets under 40p; quotations for any requested service sheets/manuals without obligation.

Save time and money - 2 giant catalogues listing thousands of service sheets/manuals plus £4 worth of vouchers free - send £2 + large S.A.E.

LARGE SUPPLIER OF

and Colour Manuals. TV Mono Radios, Tuners, Tape Recorders, Record Players, Transistors, Stereograms, all at 75p each + S.A.E. except colour TV from £1.00 and Car Radios £1.25. State if Circuit will do, if sheets are not in stock. All TV Sheets are full lengths 24 × 12, not in Bits & Pieces. Free Fault Finding Chart of

lengths 24 × 12, not in bits & Pieces, Free Fault Finding Chart of TV Catalogue with order, All crossed PO's returned if service sheets are not in stock. C. CARANNA 71, Beaufort Perk, London, NW11 6BX 01-458 4882 (Mail Order)

Miscellaneous

MIXED BARGAINS

300 Mixed Carbon Film Resistors, Well mixed £1.20 post

45p.
100 Mixed Ceramic Capacitors 1.5 to 82 pf £1.00 post 20p.
In line fuse connectors for 1½" fuses 20p Each post 10p any

qV.
PL259 Plugs . . . 55p each post 20p any qty.
PL259 Plugs . . . 55p each post 20p any qty.
100 Mixed PCBs for breakdown for £3.00 post 55p.
100 M Single Equipment Wire 5 colours for £1.00 post 30p.
100 M Stranded Equipment Wire . . . 20 colours for £1.00 post 40p.

Particular Miles for £3.50 post 60p.

post 400.

100 M Evin Transparent Mains Wire for £3.50 post 60p.

100 M Evin Transparent Mains Wire for £3.50 post 60p.

100 M Evin Transparent Mains Wire for £3.50 post 60p.

100 M Evin M Ev

W. H. WESTLAKE, CLAWTON, HOLSWORTHY, DEVON.

SEEN MY CAT? 5000 Odds and ends. Mechanical. Elec-

trical. Cat free. Whiston Dept. PW, New Mills, Stockport.

QUALITY **ELECTRONIC COMPONENTS** AT LOW PRICES

Write or Telephone for free pamphlet to: HARRISON BROS, Dept. P.W. P.O. Box 55, Westcliffe-on-Sea, Essex SSO 7LQ. Telephone:- Southend-on-Sea 32338

TRANSCEIVERS., TX'S., RX'S ANTENNAS. For BARGAIN deal see PARTRIDGE JOYSTICK advert.

REEL RECORDERS, Ferrograth, Tandberg, UHER, Vortexion, etc. From £36. SAE details. A. E. Wright, Sunningdale, Broadheath, Worcester.

144MHz MHz CONVERTER, 28MHz IF, 26dB Gain, 3-5dB Noise Figure. Ready built £18-00, Board & parts kit £9.00. Local Oscillator output version £19.00. Board & parts £9.30.

C SPECTRUM COMMUNICATIONS

12 Weatherbury Way, Dorchester, **Dorset DT1 2EF**

TOP QUALITY FIBRE Glass S/S + D/S Circuit Board approx 150 sq ins. £1.50 + 30p P.&P. C.W.O. To: Paul Collins 12 Mill Meadow, Ivybridge, Devon, PL21 0AN.

MSF CLOCK

NOW Get ABSOLUTE TIME, always correct, never gains or loses, 8 digits show Date, Hours, Minutes and Seconds, also parallel BCD output for alarm etc. receives Rugby 60KHz time signals, 1000Km range, built-in antenna, EXACT TIME for £48.80.

LOSING DX7 RARE ONES UNDER GNM7 Dig them out with a Tunable Audio Notch Filter, between your receiver and speaker, BOOST your DX/QRM ratio, 40dB notch, a DX INVESTMENT, £8.90.

V.L.F.7 EXPLORE 10-150KHz, Receiver £10.70.

LONG WAVE DX7 Exciting 100-600KHz Converter to 4.1-4.6MHz, built-in tuner, ideal FRG7 etc, £10.90.

Each fun-to-build bit includes all parts rapined circuits case.

Each fun-to-build kit includes all parts, printed circuits, case, postage etc, money back assurance so SEND off NOW.

CAMBRIDGE KITS 45 (PC) Old School Lane, Milton, Cambridge. SUBERB INSTRUMENT CASES by Bazelli, manufactured from P.V.C. Faced steel. Hundreds of people and industrial users are choosing the cases they require from our vast range. Competitive prices start at a low 90p. Chassis punching facilities at very competitive prices. 400 models to choose from. Suppliers only to Industry and the Trade, BAZELLI. (Dept No. 25) St. Wilfrids, Foundry Lane, Halton, Lancaster. LA 6LT.

GUITAR/PA/

MUSIC AMPLIFIERS

100 watt superb treble/bass overdrive. 12 month guarantee.
Unbeatable at £44; 60 watt £38; 200 watt £60; 100 watt
twin channel sep. treble/bass per channel £58; 60 watt
£48; 200 watt £72; 100 watt four channel sep. treble/bass
per channel £75; 200 watt £92; slaves 100 watt £32; 200
watt £50; fuzz boxes, great sound £10; bass fuzz £10.90;
overdriver fuzz with trable and bass boosters £18; 100 watt
combo superb sound overdrive, sturdy construction, castors,
unbeatable £90; twin channel £100; bass combo £105;
speakers £15in. 100 watt £35; 12in. 100 watt £3; 60 watt
£16; microphones Shure Unidyne B £28.

Send cheque or P.O. to:

WILLIAMSON AMPLIFICATION

62 Thorncliffe Avenue, Dukinfield, Cheshire. or 061-308 2064.

YOU SIMPLY cannot buy a more sophisticated intruder alarm system for any less. Prices from £45 to £125 for complete systems. Details from KRAM ELECTRONICS, 30 Hazlehead Road, Anstey, Leicester.

RECHARGEABLE **BATTERIES**

TRADE ENQUIRIES WELCOME

FULL RANGE AVAILABLE. SAE FOR LISTS. £1.25 for Booklet "Nickel Cadmium Power" plus Catalogue. Write or call. Sandwell Plant Ltd. 2 Union Drive. BOLDMERE, SUTTON COLDFIELD. WEST MIDLANDS. 021 354 9764 or see them at LC, 32 Craven Street, Charing Cross, London WC2.

MORSE CODE TUITION AIDS

Cassette A: 1-12 w.p.m. for amateur radio examination.
Cassette B: 12-24 w.p.m. for professional examination
preparation. Each Cassette are type C90.
Morse Key and Buzzer unit for sending practice.

Price each Cassette (including booklets) £4-75. Morse Key and Buzzer £4-75.

Prices include postage etc. Overseas Airmail £1-50 extra. MHEL ELECTRONICS (Dept P.W.), 12 Longshore Way, Milton, Portsmouth PO4 8LS.

PRACTICAL WIRELESS CIRCUIT BOARDS. December 78 Doorchimes £2.90. January 79 Sandbanks Metal Detector £2.90. February Hythe Receiver £4.60. March Hythe P.S.U. £2.40. Soundlite Converter £4.60. April F.M. Multitester £1.70. July V.M.O.S. TX £3.20. August Telebell Repeater £0.90. Auto Intercom £4.76. September Noise Blanker £0.90. Door Unit £0.40. October Burglar Alarm WR060 £0.90, WR059 £0.90, Dec. Radio Receiver WR064 £1.50. January 1980 Radio Control Encoder £2. Transmitter Board £1.50, A.F. Speech Processor £1.50. All Boards of top quality glass fibre tinned and drill-ed to BS.4584. Prices include postage etc. We can also supply P.C.B's and Fascia Panels to your design, S.A.E. for full details and complete list of P.C.B's. H.T.E. Electronics, Dept P.W., 50 Milnefield Avenue, Elgin IV30 3EL.

NICKEL CADMIUM BATTERIES

Rechargeable and suitable for fast charge HP7 (AA) £1.05. SUB C £1.36, HP II (C) £1.98, HP 2 (D) £3.02, PP 3 £3.79, PP 3 charger £5.40. All the above nickel cadmium batteries are brand new and are guaranteed full spec. devices. All cells are supplied complete with solder tags (except PP

3), Brand new full spec. RECHARGABLE SEALED LEAD ACID

Brand new full spec. RECHARGABLE SEALED LEAD ACID maintenance free batteries suitable for burglar alarms etc. 1.2 amp hr. 6v £4.07 2.6 amp hr. 6v £5.23. Cuantity prices available on request. Data and charging circuits free on request with orders over £10, otherwise 30p post and handling (specify battery type). Please add 10% P&P on orders under £10 – 5% over £10. VAT at the current rate should be added to total order. Cheques, Postal Orders, Mail order to:

SOLID STATE SECURITY DEPT. (PW), 10 Bradahaw Lane, Parbold, Wigan Lanca. Tel: 02575 4726.

THE SCIENTIFIC WIRE COMPANY

PO Box 30, London E.4 Reg. Office 22 Coningsby Gdns

ENAMELLED COPPER WIRE

SWG	1 lb	8 oz	4 oz	2 oz
10 to 29	3.10	1.86	1.10	.80
30 to 34	3.50	2.00	1.15	.80
35 to 39	3.95	2.36	1.34	.98
40 to 43	5.10	2.97	2.28	1.42
44 to 46	6.00	3.60	2.50	1.91
47	8.37	5.32	3.19	2.50
48 to 49	15.96	9.58	6.38	3.69

SILVER PLATED COPPER WIRE

0.2.2.				
14 to 22 24 to 30	5.30	3.03	1.85	1.20
24 to 30	6.50	3.75	2.20	1.40

Prices include P&P and VAT. Orders under £2 please add 20p. SAE for list. Dealer enquiries welcome.

COMPONENTS FOR P.W. – F.M./RADIO CONTROL

Receiver complete £18.00 Components RX & TX 2N 4477 BA 102 IN 5866A	£2.00 .35 .45	LMC CFW 455AT 33mH RFC Receiver P.C.B. Case PT309	.36 3.50 .25 2.00 .45
BC 224 BC 238 CD 4017 CD 4068 CD 4069	.40 .20 1.25 .33	Control Sticks, Standard Control Sticks, Open Gimble 7 - 3 Block Plugs for same Auxiliary Controls	4.70 5.95 1.50 .20 1.65
5/60 Trimmer FX 1115 Bead LLC 4828 CFU 455H CFM 455D 113CN2	.25 .05 .50 3.00 1.00 .36	Aerial & Socket Servo Kits Servo & Ready made Amp. UK TAX EXTRA 15% P. P. from 35p.	1.80 11.00 12.25

S.A.E. FOR LISTS AND DETAILS OF 8 CHANNEL SYSTEM.

TELERADIO R/C,

325 FORE STREET, EDMONTON, LONDON N9 OPE. Closed Thursdays. 01 807 3719. Counter Sales and Telephone Enquiries a.m. only, Mail Order as usual.

PLEASE MENTION PRACTICAL WIRELESS WHEN REPLYING T0 **ADVERTISEMENTS**

RDER FORM P	LEASE WRITE IN BLOC	K CAPITALS	
lease insert the adverti	sement below in the nex	t available issue of Practical Wire	eless for insertions
enclose Cheque/P.O. fo	or £		
Cheques and Postal Or	ders should be crossed I	loyds Bank Ltd. and made payab	ale to Practical Wireless)
cheques and rostal Of	della silicata de crossea E	noyas bank Eta. ana maac payas	victorractical vineless).
		1	
AME			Send to: Classified Advertisement Manager
			PRACTICAL WIRELESS,
DDRESS			GMG, Classified Advertisement Dept., Rm. 2337, King's Reach Tower, Stamford Street,
			London SE1 9LS Telephone 01-261 5846
			Rate
			24p per word, minimum 12 words. Box No. 60p extra.

TTLs BY TEXAS	74221 160p	74LS192 140p 74C157 74LS193 140p 74C160	250p LIN 155p AY	EAR I.C.s	Function saves	TRANSISTO	RS	TIP41C 78p TIP42A 70p	2N3866 90p 2N3903/4 18p	DIODES
7412 20p 74121 7413 30p 74122 7414 60p 74.123 7416 27p 74125 7417 27p 74125 7417 27p 74125 7420 17p 74126 7420 17p 74126 7421 34p 74132 7422 22p 74136 7423 34p 74146 7425 30p 74152 7426 40p 7415 7427 34p 74145 7428 36p 74180 7433 40p 74153 7433 40p 74151 7433 30p 74153 7433 35p 74153 7434 70p 74155 7441 70p 74155 7441 70p 74155 7442 50p 74159 7443 112p 74161 7444 12p 74161 7445 100p 74162 7446 9p 74169 7446 9p 74169 7446 9p 74169 7446 9p 74169	180p 74251 140p 74251 140p 74251 7426 7426 74278 74278 290p 74279 74279 7429 7429 7429 7429 7429 7429	74LS195 144p 74C161 74LS195 74LS195 74LS21 100p 74C162 74LS221 100p 74C163 74LS221 105p 74C163 74LS241 175p 74C174 74LS243 175p 74C174 74LS243 175p 74C174 74LS243 175p 74C174 74LS243 175p 74C192 74LS243 200p 74C193 74LS245 200p 74C194 74LS257 200p 74C194 74LS257 200p 74C194 74LS298 249p 2400	155p AY 155p CA 150p C	1-0212 600p 1-1-0313 648p 1-1-0313 648p 1-1-0305 212p 1-1224A 225p 5-1315 600p 5-1316 000p 10046 70p 30486 225p 3080E 72p 3090E 72p 3110 50p 3140E 72p 3180E	MC1496 100p MC3340 120p MC3350 120p MC3350 120p MC3350 120p MC3398 750p MC5331 100p NE531 100p NE5431 225p NE555 25p NE556 70p NE5561 425p NE568 425p NE568 135p NE603N 175p SN7603N 175p SN760	AC127/8 200 AD149 310 AD149 450 BC107/8 110 BC107/8 110 BC1419 100 BC157/8 100 BC157/8 100 BC159 170 BC112	BFY551/2 22p BFY950 33p BFY950 33p BFY950 34p BFY950 34p BRY39 45p BRY39 45p BU105 250p BU108 250p BU208 240p BU208 240p MJ2955 100p MPF103/4 40p MPSA06 30p MPSA06 30p MPSA06 31p MPSU56 3130p MPSU56 3130p R2008B 200p R2008B 200p	TIP42Ā 70p TIP42Ā 82p TIP2955 78p TIP3055 70p TIS43 34p TIS93 30p ZTX108 12p ZTX300 11p ZTX500 18p ZTX502 18p ZTX502 18p ZTX504 30p ZHN57A 250p ZHN57A	2N3903/4 18p 2N3905/6 20p 2N3905/6 20p 2N4036 12p 2N4050 12p 2N4050 12p 2N4123/6 22p 2N4239 20p 2N425/6 22p 2N4239 20p 2N4427 20p 2N5137 27p 2N5137 27p 2N5137 27p 2N5137 27p 2N5137 27p 2N5191 20p 2N545/6 20p	BY127 12 OA47 9 OA81 15 OA90 9 OA91 9 OA91 9 OA90 9 OA202 10 IN914 4 IN4001/2 5 IN4003/4 6 IN4005/6 IN4005/7 7 IN5401/3 14 IN5401/3 14 IN5401/3 15 IN5401/3 14 IN5401/3 14 IN5401/3 14 IN5401/3 14 IN5401/3 14 IN5401/3 14
7451 17p 74170 7453 17p 74170 7454 17p 74170 7454 17p 74173 7470 38p 74174 7472 30p 74175 7473 34p 74176 7474 30p 74176 7474 30p 74178 7476 35p 74178 7476 35p 74181 7480 50p 7482 7481 100p 7482 7483 90p 74185 7483 90p 74185	200p 74LS90 60p 240p 74LS93 60p 220p 74LS107 45p 220p 74LS112 100p 93p 74LS123 75p 85p 74LS133 60p 90p 74LS133 60p 90p 74LS136 60p 90p 74LS139 60p 90p 74LS151 100p 90p 74LS151 60p 90p 74LS151 60p 90p 74LS157 60p	75182 230p 4029 75451/2 72p 4031 75451/2 72p 4031 75451/2 72p 4031 75451/2 72p 4031 74C00 25p 4035 74C02 25p 4040 74C08 27p 4041 74C08 27p 4041 74C08 27p 4044 74C09 27p 4044 74C00 27p 4044 74C00 27p 4044 74C00 27p 4046 74C30 37p 4047 74C30 37p 4047 74C30 37p 4048 74C30 37p 4049 74C48 250p 4050 74C73 75p 4051 74C74 70p 4052 74C74 70p 4052 74C86 65p 4055 74C86 65p 4055	55p MC 200p VOI 180p 1A 100p 5V 80p 12V 80p 12V 80p 15V 90p 24V 110p 100n 100p 5V 100p 5V 40p 15V	78L05 35p 78L12 35p 78L15 35p 4ER REGUL 09K 135p 17T 200p 23K 625p	0-220 1A — ve 5V 7905 90p 12V 7912 90p 15V 7915 90p 18V 7918 90p 24V 7924 90p 100mA TO-92 5V 79L02 80p 12V 79L12 80p 15V 79L15 80p	BFR81 279 BFX29 309 BFX30 349 BFX84/5 309 BFX84/5 309 BFX86/7 309 BFX83 309 BFY50 229 RED LEDS 0.125" 12 0.2" 12 Please add p&p and V Govt., Coll orders acc Callers we	i 30p 'AT at 15% leges, etc. epted.	our full E.T.I., Wi		ments in P.E

TRANSFORMERS 12 OR 24V OR 12-0-12V Pri 220-240 volts SCREENED MINIATURES BRIDGE RECTIFIERS 24 /ri 22 Amps 24V 0 25 0 5 Ref mA Volts £ P&P 238 200 3-0-3 2-83 0-83 ... 212 1A, 1A 0-6, 0-6 3.14 0-90 4.235 30, 33 0-9 9.9 2.19 0-44 9.207 500, 500 0-8.9 0-8.9 3.05 0-85 208 1A 1A 0-8.9 0-8.9 3.88 0-90 9.236 200, 200 0-15, 0-15 2.19 0-44 9.214 300, 300 0-20 0-20 3.08 0-90 9.21 700 (DC) 20-12-0-12-20 3.75 0-90 206 1A, 1A 0-15-20-0-15-20 5.09 1-10 203 500, 500 0-15-27-0-15-27 Ref mA Volts 238 200 3-0-3 212 1A, 1A 0-6, 0-6 13 100 9-0-9 207 500, 1A 0-8, 9 208 500, 1 12V 05 10 2 4 05 6 30 VOLT RANGE 40 sec 0-12-15-20-24-30V available 3, 4, 5, 6, 8, 9, 10, 8, 20, 24, 30V or 12V-0-12V P& P17pVAT 15% P&P17pVAT15% SOLID STATE CHRONO DIGITAL QUARTZ WATCH 12 or 24 hour display also alarm. Hour, minute, second, day, AM/PM on constant display. Month data day backlight lighting at the press of a button, 24 hour mode reading if required (useful for travel) Chronograph to 1/10th sec laptime with attractive stainless steel adjustable bracelet and case £13.48. P&P 50p + VAT 15%. Continuous Ratings + VAT 15% Amps 0 5 1 0 2 0 3 0 4 0 5 0 6 0 8 0 10 0 12 0 15 0 2 0 2.90 3.93 6.35 6.82 8.79 10.86 12.29 16.45 18.98 21.09 60 VOLT RANGE 5 6 8 10 15 30 Pri 220/240V sec 0-24-30-40-48-60V. Voltages available 6, 8, 10, 12, 16, 18, 20, 24, 30, 36, 40, 48, 60 or 204 1A 1A 0-15-27-0-15-27 239 50 12-0-12 2.88 0-37 8.7. 10.8t 10.29 10.6t 10.0 18.98 12.0 21.09 15.0 24.18 2.0 32.40 50 VOLT RANGE Pri 220/240V Sec 0.20.25.33 50V Voltages available 5, 7, 8, 10, 15, 17, 20, 33, 40 or 20V-0.20V & 25V-0.25V. Ref 102 05 3.75 103 1 0 4.57 104 2 0 7.7 105 3 0 106 4 0 107 6 0 118 8 119 109 24V-0-24V or 30V-0-30V. SPECIAL OFFER Multimeter 20KQ BV — with combined audio/l.F. test oscillator at 1 KHz and 465 KHz AC/DC to 1000 volts DC current to 500mA resistance to 1KQ. Size 160x97x40mm £8.50 P. & P. £1-00 VAT 15%. AVO TEST METERS AVO 8 MK5 AVO 71 AVO MM5 minor Wee Megger T1169 in circuit transistor tester EM272 3165KQ – Volts DA116 Digital BM/ Megger Clamp Meter to 300A I Avos Meggers and accessories as 4·27 6·50 8·36 12·10 13·77 17·42 19·87 27·92 32·51 05 10 20 30 40 50 60 80 1 10 1 31 1 31 2 12 1 89 2 12 O.A. **Split Bobbin Type** 0-12-15-20-24-30V Ref 009 1 Amp **£2-98** P & P £1-10 Ref 010 2 Amp **£4-62** P & P £1-10 15V RANGE (7 5-0-7 5V) 0-CT 15V | Ref | P. 8 | P **END OF LINE OFFERS** All Avos Meggers and accessories available. P & P £1-32 VAT 15% 20,000 ohm/V Multimeter, mirror scale Ranges AC DC to 1000V DC current to 250mA Resistance to 3 Mohms 5" × 3\frac{1}{2}" x 1\frac{1}{4}" £14-36 P&P £1.00 VAT 15% 240V:240V 200VA £1-10 30-Isolator £ 4.62 240V:240V 250VA £5.72 £1-10 62-Isolator M616 - 0-240V: Screen 1) 13-0-13 1A. 2) 12V 150ma Mains Eliminator:- fits into 13A Skt 3-6-9-12V multiplug out-let 300ma £4-60 P & P 55p VAT 15% £2.10 60p U4315 Budget Meter. 20K Ω /V Ranges to 1000V, 2-5A AC/DC 500K Ω Res. In steel case £15-85, PP £1-15 VAT 15% M489 - 0-240V: 1400V + 150ma, 6 3V + 4A Electronic Construction Kit Home electronic starter. Start £5-50 £1-04 P & P 0-91 1-10 1-31 1-73 2-12 2-47 0.A. 0.A. 0.A. 0.A. 240V. M708 - 6K to 3KΩ matching trans. 5 watt 90p 40p Home electronic starter. Start simply and progress to a TRF radio or electronic organ Ne soldering All parts included in presentation box. Full instructions. £8-29. P& P£1-10VAT 15% NEW RANGE TRANSFORMERS 2 windings 0-36V-48V/36V-0-36V 48V-0-48V 72V or 96V. £3.00 78p M679 - 0-120V - 2:36V 1-6A £1.90 60p M865 - 100V Line to 4Ω 10 watts P & P 0 76 0 99 1 31 1 40 2 11 2 47 O.A. M973 - 100V Line to 8Ω 40 watts £2.90 60p Amps M1015 - Choke 8A + 5mH 150A Surge £1.50 45p M1020 - 0-240V 12-0-12V = 50ma M1126 - 120/240V: 9-0-9V = 1A 75p 30p £1.79 71p AUTO TRANSFORMERS - 0-240 4500V a 10ma £4-86 £1 08 M1130 - 0-115-240V: 14V 50ma **75p** 30p Metal Oxide Resistors 1W 5% TR4 (Electrosil) 43mm · 43mm 0 50MA 6·20 0 500MA 5·95 0 1mA 5·95 0 30V 5·95 VU ind Panel 48mm CASED AUTO TRANSFORMERS 240V cable in 115V USA flat pin outlet VA Price P & P Ref 20 6-55 1-03 56V 75 8-50 1-31 64V 150 11-00 1-31 44V 200 12-02 1-67 65V 500 20-13 1-89 67V 1K 30-67 2-65 84V 390Ω/470Ω/510Ω/560Ω/820Ω/1K/1K1/1K2/1K6 1K8/2K/2K4/3K/16K/20K/22K/24K/47K/82K/100K 110K/120K/130K/180K/220K/270K/300K Price 6.55 8.50 11.00 12.02 13.39 20.13 30.67 42.82 54.97 £1.50/100 + VAT. 67 67 689 VU Ind Edge 54 - 14mm 250µA F S D 2.60 Barrie Electronics Ltd. Antex Soldering Irons 15W & 25W Safety Stand £4-58 each £1-75 P & P 52p each Carriage 76p VAT 15% 3, THE MINORIES, LONDON EC3N 1BJ TELEPHONE: 01-488 3316/7/8 P.W. Purbeck osciloscope transformer 250-0-250; 6-3V: 12-9V £7.51 £1.04 Send 15n for Catalogue

PLEASE MENTION **PRACTICAL** WIRELESS

WHEN REPLYING TO **ADVERTISEMENTS**

BURGLAR ALARMS

WE HAYE STOCKS OF EVERYTHING YOU NEED. CALLERS WELCOME. OPEN 6 DAYS EXPRESS POSTAL SERVICE FREE CATALOGUE SEND S.A.E.

MAXIG SPECIAL OFFER

18 SWG steel plastic coated bell box with FREE ADE sticker

Mains Battery Control Unit with full test facilities

£5.00

£23.00

incl. VAT & P. & P. Inc. VAT and postage



A. D. E. (SECURITY) CO., 217 WARBRECK MOOR AINTREE, LIVERPOOL TEL: 051-525-3440

STOP PRESS! Trade Price List Available Applications on Official Stationery only



SOME THINGS YOU CAN DO WITHOUT ... HOME RADIO CATALOGUE is TopPriority for every constructor

NEAREST TUBE STATIONS ALDGATE & LIVERPOOL ST

- About 2,500 items clearly listed and indexed.
- · Profusely illustrated throughout.
- 128 A-4 size pages, bound in full-colour cover.
- Bargain list of unrepeatable offers included free.
- Catalogue contains details of simple Credit Scheme.

HOME RADIO (Components) LTD., Dept. PW., 234-240 London Road, Mitcham, Surrey CR4 3HD

_	Phone 01-648 8422.	
× 05.	r	
19C	Please write your Name and Address in block capitals	
. 50	NAME	1RC
0.0	ADDRESS	
IIS	l	_
TH and		
ST h che	HOME RADIO (Components) LTD., Dept. PW 234-240 London Road, Mitcham, Surrey, CR4 3HD	Regd No 912966 London
0 5	20 1 2 10 Condon Hood, Millendin, Daney, Ch4 3115	315300 Fougou

TRANSISTORS AC125 20 1 AC126 20 1 AC126 20 1 AC127 20 1 AC128 20 1 <u>Ford electronics</u> 18 18 74LS398 276 74LS399 230 22 45 95 90 20 18 18 17 52 17 17 50 50 70 74LS447 144 74LS490 180 74LS668 182 74LS670 248 CARDIFF ROAD, WATFORD, HERTS, ENGLAND ORDER, CALLERS WELCOME. Tel. Watford 40588/9 70 74LS673 1050 74LS674 1450 71X300 71X302 71X302 71X303 71X303 71X303 71X303 71X501 71X503 71X503 71X503 71X503 71X503 71X503 71X503 40311 40315 40311 40315 40315 40315 40315 40315 40315 40315 40315 40317 403 60 60 95 55 2N4058 2N4061 2N4062 2N4427 2N4427 2N4859 2N5172 2N5172 2N5457 2N5457 2N5458 2N5457 2N5458 2N56427 2N56427 2N56427 2N56427 2N56027 3N128 VOLTAGE REGULATORS 1A - ve 5V 12V 15 18 24V 65p 1A ve 85p 96 76 96 75 65 50 25 60 70 40 32 35 750 45 40 112 Export orders no VAT. Applicable to U.K. Customers only. Unless stated otherwise, all prices are exclusive of VAT. Please add 15% to the total cost. We stock many more items. It pays to visit us. We are situated behind Watford Football Ground. Nearest Underground/Br. Rail Station: Watford High Street. Open Monday to Saturday 9 s.m.-6 p.m. Ample Free Car Parking space available. 55 96 100mA ve 5\(\) 57 76 8 8 12 15\(\) 35 8 96 100mA ve 5\(\) 58 96 100mA ve 6\(\) 60 128 \(\) 1309 \(\) 1309 \(\) 1309 \(\) 1309 \(\) 1309 \(\) 1309 \(\) 1309 \(\) 1309 \(\) 1309 \(\) 1309 \(\) 1309 \(\) 1309 \(\) 1309 \(\) 1309 \(\) 1309 \(\) 1309 \(\) 1309 \(\) 13109 \(\) 13109 \(\) 13109 \(\) 13109 \(\) 13109 \(\) 13109 \(\) 100mA ve 5V 6.8 12 15V 30p 100mA ve 65p LM309K 135p LM317K 350p LM323K 635p LM723 38p POLYESTER RADIAL LEAD CAPACITORS: 250V; 10n, 15n, 22n, 27n, 5p; 33n, 47n, 68n, 100n, 7p; 150n, 10p; 220n, 330n, 13p; 470n, 17p; 680n, 19p; 1\(\nu\), 22p; 1\(\nu\)5 30p; 2\(\nu\)2 34p. 595 350n top, 4 ton 17p; 600n top; 1p 22p; 1p 22p; 2p 24p. 349. 350p per pair ELECTROLYTIC CAPACITORS: Axial lead type (Values are in pF) 500v: 10 40p; 47 68p; 250v: 100 65p; 63V: 0 47. 1 0 1 5, 2 2 2 5, 3 3, 4 7, 6 8, 8 10, 15, 22 8p; 32, 47, 50 12p; 53, 100, 27p; 550v: 1 0 7p; 50, 100, 220 25p; 470, 32p; 1000 50p; 40v: 22, 33p; 8p; 100 12p; 2200, 3300 85p; 4700 88p; 350v: 10, 33 7p; 330, 470 32p; 1000 50p; 250v: 10, 22, 47 6p; 80, 100, 160 8p; 220, 250 13p; 470, 640 25p; 1000 27p; 1500 30p; 2200 45p; 3300 62p; 4700 74p; 16v: 10, 40, 47, 68 7p; 100, 125 8p; 220, 330 14p; 470 16p; 1000, 1500 20p; 2200 34p; 10v: 100 8p. 74G-470 16p; 1700 165p; 644v: 3300 130p; 2500 98p; 50v: 3300 105p; 2200 45p; 2000 20p; 40v: 15,000 399p; 4700 120p; 4000 92p; 3300 93p; 2500 85p; 2200 85p; 2000 20p; 2000 20p; 30v: 4700 90p; 25v: 6400 105p; 4700 85p; 3300 80p; 2200 60p. 20 22 29 34 35 44 48 53 65 72 J 105 4 106 5 110 74LS 295 95 468 60,954 90,959 98,950 98,950 98,950 98,950 98,950 98,950 98,950 98,950 98,950 99,95 2A 600V 4A 100V 166 136 100 140 348 4A 100V 4A 800V 6A 100V 6A 400V BY164 VM18 DIL 120 73 90 58 48 TANTALUM BEAD CAPACITORS 35V: 0 1μ F. 0 22. 0 33. 0 47. 0 68. 1 0. 2 2μ F. 3 3. 47. 6 8. 25V: 1 5. 10. 20V: 15μ 1.6V: 15μ 1.6V: 15μ 1.6V: 15μ 1.6V: 15μ 2.2 25p; 47. 100. 220 40p. 10V: 15μ 22. 33. 20p; 100. 35p; 6V: 47μ , 68. 100. 30p; 3V: 100. 20p. POTENTIOMETERS (AB or EGEN) Carbon Track, O. 25W Log & O. 5W Linear Values, Rotary Type. 470G, 5800 Tk., 2K (Lin only) Single 5KO to 2MO Single gang 5KO to 2MO Single with D/P switch 5KO to 2MO Single with D/P switch 0 20 1 22 2 23 3 38 4 75 5 30 0 20 1 22 2 22 6 48 7 28 8 48 232 155 270 134 142 110 160 450 52 244 66 250 192 SCRs THYRISTORS 35 32 39 43 48 85 59 150 POLYESTER (MYLAR) CAPACITORS 100V: 0 001. 0 002. 0 005. 0 01μF 6p 0 015. 0 02. 0 03. 0 04. 0 05. 0 056μF 7p 0 1μF 8p, 0 2 10p. 50V: 0 47μF 12p SLIDER POTENTIOMETERS 0.25W log and linear values 60mr 5KΩ 500KΩ Single garig 10KΩ 500KΩ Dual garig Self-Stick graduated Alum. Bezels 5A 600V 8A 300V 8A 600V 12A 300V 12A 800V 15 700V BT106 C106D TIC44 2N44444 LS30 22 LS32 27 CERAMIC CAPACITORS 50V Range: 0.5pf to 10nf 15nf, 22nf, 33nf, 47nf 5p 100nf 7p 65 52 65 58 75 85 105 85 110 PRESET POTENTIOMETERS 0 1W 50Ω-2 2M Minl. Vert. & Horiz. 0 25W 100Ω-3 3MΩ Horiz. 0 25W 250Ω-4 7MΩ Vert. 195 150 POLYSTYRENE CAPACITORS: 10pF to 1nF, 6p. 1 5nF to 47nF 10p. RESISTORS-5% carbon, High Stab. 38 22 140 10p 10p | OPTO ELECTRONICS | 31 LCD | LEDs plus clip | 13 | OCP71 | TIL.2018 Red | 13 | OCP71 | OFTO 63 24 28 30 LS47 LS51 LS54 2N4444 S295 185 TRIACS 3A 100V 3A 400V 8A 100V 8A 400V 8A 800V 12A 100V 12A 400V 12A 800V 185 220 255 66 73 50 82 72 90 125 65 65 34 45 46 41 48 40 40 50 54 64 5323 468 TIL212 Yel 18 2" Red 15 2" Gri. Yel 18 Square LED, Red Gri. Yel 36 7 Seg. Displays Red 3" C Cath 39 3" C Anod 99 4" C Cath 120 4" C Cath 15 5" C Cath 180 65 65 66 180 160 155 212 184 215 86 230 230 108 108 70 130 95 105 160 Detector SFH205 TIL78 98 70 16A 100V 16A 400V 25A/400V 25A 800V T2800D 31p 24p — 31p CRYSTALS 100KHz 455KHz 1MHz 1 008M 1 6MHz 104 89 89 116 250 120 DIAC 90 39 25p LM301A LM308T LM311H LM318H LM324A LM339 LM349 LM349 LM379 LM380 LM381N LM381AN LM382 LM386 LM387 SAD1024 1350 SG3402 295 SN76003N 210 SN76013N 170 SN76013ND 130 SN76018 148 SN76023ND 170 SN76023ND 130 2114 2708 4116 16K 4047 6502 745288 LINEAR IC's 702 709C 8 pin 23 SAD1024 1 20 SG3402 20 SG3402 20 SG3402 205 SN76013N 205 SN76013N 205 SN76013N 205 SN76013N 205 SN76013N 215 SN76013N 216 SN76013N 2 03 04 05 06 07 12 18 28 38 17 17 11 20 17 95 95 75 35 18 20 24 12 148 75 12 15 14 7 7 8 9 8 AA119 BA102 BY100 BY127 CR033 0A9 0A70 0A70 0A79 0A81 0A85 0A90 0A91 720 720 720 720 958 4035 COPPER CLAD BOARDS SRBP 9-5" 4036 4409 100 108 320 105 995 210 4410 5" × 8⋅5 80p 08 09 10 105 4038 441 74500 74504 745132 745138 60 73 00 250 4415 4415 4415 4039 1380 4040 130 195 215 110 95 200 120 299 250 155 320 159 70 220 330 270 795 795 80 75 94 95 128 87 58 48 48 48 72 73 72 110 128 135 1950 480 FERRIC CHLORIDE EURO BREAD-BOARD 530p 280 545 995 825 1275 1231146712012223567833333380441443445673345670777756818234888889919234 4419 00 185 158 00 00 195 745158 745188 745189 745194 132 204 204 240 204 125 63 320 220 119 185 442 1lb 95p - 35p p&p 443 DALO ETCH RESIST PEN 75p 4435 0A95 0A200 0A202 1N914 SOLDERCON PINS 100 pins 50p; 500 pins £2.00 4440 74S194 74S195 74S241 74S262 74S287 74S470 74S472 74S475 VERO WIRING PEN + spaol 325p 4450 295 295 445 895 325 325 1150 445 695 525 19 120 4490F 4490V 1N4001/2 1N4003/4 1N4005/6 1N4007 1N4148 4501 4503 4503 4506 4507 4506 4506 4510 DIL SOCKETS EDGE CONNECTORS 748475 825 81LS96 125 81LS96 125 81LS96 137 81LS96 137 137 071610 920 MC1488 1650 TMS2716 1650 TMS4035 250 MC1489 90 MC169 590 825 125 125 137 Low 2 10 way 2 15 way 2 18 way 2 22 way 2 25 way 2 30 way 2 36 way 2 40 way 2 43 way 75108 75150 75491 75492 75450 75451 75454 175 92 92 120 50 225 85p 99p 120p 135p 160p 18 20 27 30 3A 100V 1250 190 95 70 260 120 310 575 320 575 159 45 120 1750 150 115p 130p 149p 170p 194p 210p 232p 298 99 3A/1000V 4060 4061 4062 4066 4066 4067 4070 4071 4073 4075 4076 4077 4078 4081 4082 4086 115 1425 995 110 NOISE DIODE 150 98 206 265 299 120 382 102 55 108 228 CMOS= 4000 138 4001 188 4001 188 4002 892 4009 388 4010 288 4011 887 4014 80 4015 82 4016 45 4017 82 4018 87 4019 48 4022 85 4024 66 4027 45 4028 81 4029 99 4026 180 4027 45 4028 55 4031 205 2V7 to 33V 400mW 3V3 to 33V 1 3W 380 22 20 32 21 21 21 21 23 85 40 20 21 74 73 150 372 105 372 105 105 109 109 109 8p 120 120 150 97 635 1275 620 850 210 185 255 325 325 410 425 120 170 395 410 DENCO COILS Dual Purpose 'DP VALVE TYPE B9A Valve Base 25p 98p 15p RDT2 RFC 5 chokes 1 RFC 7(19mH) 1 1FT 13/14/15/16 280 CTC 595 VDU IC'S AY-3-1015 550 AY-5-1013 550 AY-5-1013 450 SFP96384E 1050 SFP96384E 1050 SFS80102 205 SN74265 63 SN74265 63 SN744S163 118 SN745262 895 SN75251 70 SN75251 70 SN75252 70 SN75254 225 TMS6011 355 Ranges: 1-5 BI YI. Rd. Wht. 92p 6-7 B. Y. R 82p 1-5 Green 100p T-type (Transistor 92p 82p 100p 149 149 152 25 40 40 40 110p 104p 114p 1FT 18/1 6 1FT 18/465 99 145 85 135 115 575 365 142 105 135 155 375 Tuning). TOC1 92p SUPER-1-5 BL MW 5FR Rd. Wht BOARDII 105p MW/LW 5FR Micro-computer ILE CAPS. 0 2 365pF with slow motion Drive 345p 00 208 176 285p with slow motion drive 345p C804; 5pF; 10; 15; 25pF 50pF 195p 100:150pF 235p 100:150pF 235p 00:3-25pF 430p 4093 now only Dielectric 100/300pF 500pF 6:1 Ball Drive 4511/DAF 80 130 415 £188.00

For demo call

in at our shop

Dial Drive 4103 6:1/36:1

rum 54m -1-365pF

2 365pF -2-500pF

115p

650p 30p 245p 275p 525p

200 685

225 195

110

TTL 74

(TEXAS)

7400

7401

COMPUTER IC'S 2102-2 22 2111 19

2112 2112-2N

RC4136D

350

LM10

U.K. RETURN OF POST MAIL-ORDER SERVICE ALSO WORLD WIDE EXPORT SERVICE

R.C.S. LOW VOLTAGE STABILISED POWER PACK KITS

Post 45p £2.95

All parts and instructions with Zener diode printed circuit, rectifiers and double wound mains transformer input 200-240 a.e. Output voltages available 6 or 7.5 or 9 or 12V d.c. up to 100mA or less. Size 3 × 24 × 14in. Please state voltage required.

THE "INSTANT" BULK TAPE ERASER
Suitable for cassettes, and all sizes of tape reels
A.C. mains 200/249V.
Leaflet S.A.E.

£7.50
P. £7.50 Post



HEAD DEMAGNETISER PROBE £5-00

A.C. ELECTRIC MOTORS
2 Pole, 240V, -2 Amp. Spindle – 1-43 ×
0-212in. £1-75. 2 pole, 240V, -15 Amp. Double spindle – 1-75 × 0-16in. Each £1-50. 2 Pole, 120V, -5 Amp. Spindle – 0-75 × 0-2in. Two in series=240V, -75 × each. Brush Motor. From a Food Mixer 240V, -3 Amp. High Speed and Powerful. Spindle – 0-5 × 0.25in. £2-95



BLANK ALUMINIUM CHASSIS, 18 s.w.g. 2½in, sides, 6 × 4in. 95p; 8 × 6in. £1-40; 10 × 7in. £1-55; 14 × 9in. £1-90; 16 × 6in. £1-85; 12 × 3in. £1-20; 16 × 10in. £2-20; 12 × 8in. £1-70.

ALUMINIUM PANELS, 18 s.w.g. 6 x 4in, 24p; 8 x 6in, 38p; 10 x 7in, 54p; 12 x 5in, 44p; 12 x 8in, 70p; 16 x 6in, 70p; 14 x 9in, 94p; 12 x 12in, £1: 16 x 10in, £1: 16.

ALUMINIUM ANGLE BRACKET 6 x ½ x ½in, 20p.

ALUMINIUM BOXES, MANY SIZES IN STOCK.

4 x 2 x 2in, £1; 8 x 4 x 2in, £1; 8 x 6 x 3in, £1: 90; 12 x 5 x 3in, £2; 6 x 4 x 4in, £1-30, 10 x 7 x 3in, £2.20.

DETTIVE DED UT EL ATITOCUANCED

DE LOYE ROR HI-LI MOTOR	HANGER
Plays 12in., 10in., or 7in records Auto or Manual. A high quality unit backed by BSR reliability with 12 months guarantee. A.C. 200/250V. Size 13\footnote{\psi} x 11\footnote{\psi} in. Below motor board 3\footnote{\psi} in. Below motor board 2\footnote{\psi} in.	F20 Post on All Decks £1-60
BSR Single Record Player P207	£15
Garrard Minichanger. Plays all size records. Ceramic cartridge. Stereo.	£8-95
BSR. P182. Snake arm, flared Aluminium Tu Stereo ceramic cartridge. Latest model.	rntable £24
BSR. Disco Single Player Cueing Device I lin. Turntable. Budget price.	£21
RSC Disco Deck 3 speed Stereo	£9.95 _{or} £18 pair

BAKER 50 WATT **AMPLIFIER**

£65



Superior quality ideal for Halls/PA systems. Disco's and Groups. Two inputs with Mixer Volume Controls. Master Bass, Treble and Gain Controls. 50 watts RMS. Three loudspeaker outlets 4, 8, 16 ohm. AC 240V (120V available). Blue wording on black cabinet.

BAKER 150 Watt AMPLIFIER 4 Inputs

DRILL SPEED CONTROLLER/LIGHT DIMMER KIT, Easy to build kit. Controls up to 480 watts AC mains. Post 35p £3-25 Printed circuit and components

STEREO PRE-AMP KIT. All parts to build this pre-amp. 3 inputs for high medium or low gain per channel, with volume control and P.C. Board. Can be ganged to make multi-way stereo mixers.

R.C.S. SOUND TO LIGHT DISPLAY MK 2

Complete kit of parts with R.C.S. printed circuit. Three channels. Up to 1,000 watts each. Will operate from 200MV 100 watts signal source. Suitable for home Hi-Fi £1 £18 200 Watt Rear Reflecting White Light Bulbs. Ideal for Disco Lights. Edison Screw 75 peach or 6 for £4, or 12 for £7.50.

MAINS TRANSFORMERS Prin	nary 240V A.C. ALL POST 75p
250-0-250V 70mA, 6-5V, 2A 250-0-250V 80mA, 6-3V 3-5A, 6-	2V1A 64.60
200 0 200V 100 A 6 2V 2 5	5 Y 1 /
300-0-300V 100mA 6-3V 3-5 amp 300-0-300V 120mA, 2×6-3V 2A	CT. SV24 69.50
220V 45mA, 6-3V 2A	£2.50
HEATER TRANSFORMER, 6-	2V I amp 62 00 2 amp 62 20
GENERAL PURPOSE LOW VC	17 7 Ct
Tapped outputs available	ILIAGE,
2 amp 3, 4, 5, 6, 8, 9, 10, 12, 15, 18,	25 and 20V 66.00
Lamp 5, 4, 3, 6, 6, 9, 10, 12, 13, 16,	0, 36, 40, 48, 60£6.00
2 amp 6, 8, 10, 12, 16, 18, 20, 24, 30	0.36.40.48.60
3 amp 6, 8, 10, 12, 16, 18, 20, 24, 30	0.36.40.48.60 £12.50
5 amp 6, 8, 10, 12, 16, 18, 20, 24, 30	0 36 40 48 60 £16.00
12V 100m A 61.30	20V, 40V, 60V, 1 amp £4-00
12V 750mA £1.75	12V 3 amn £3-50
12V, 750mA£1.75 10·0·10V 2 amp£3.00	10V 30V 40V 2 amn £3-56
30V, 5 amp and 17V-0-17V,	40V, 2 amp£3-50
2 amp£4-00	20V, 1 amp£3-00
0-5, 8, 10, 16V, 1 amp £2-50	20-0-20V, 1 amp£3-50
9V lamp 63.50	30V-0-30V, 2 amp £8-06
9V, 3 amp£3-50 25-0-25V 2 amp£3-50	2 of 18V, 6 amp, each £11-00
30V, 2 amp£3-50	12-0-12V, 2 amp£3-50
30V, 11 amp£3-30	9V. 1 amp£1.50
ATTECH ANDEONATED	
AUTOTRANSFORMERS	0.00
115 V to 230 V or 230 V to 115 V 15	OW£7-00
250W18:00 400W19	.00 500W£10.00
FULL WAVE BRIDGE CHARG	
6 or 12V outputs, 2 amp75p.	4 amp £1.75

BAKER LOUDSPEAKERS

		Post.	£1-50 each		
Model	Ohms	Size in.	Power Watts	Type	Our
Major	4, 8, 16	12	30	Hi-Fi	£12
Deluxe Mk II	8, 16	12	15	Hi-Fi	£14
Superb	8, 16	12	30	Hi-Fi	£22
Auditorium	8.16	12	45	Hi-Fi	£20
Auditorium	8, 16	15	60	Hi-Fi	£30
Group 35	4, 8, 16	12	40	PA	£12
Group 45	4,8,16	12	45	PA	£15
Group 50	8, 16	12	60	PA	£20
Group 50	4,8,16	15	75	PA	£30
Group 75	8, 16	12	75	PA	£24
Group 100	8, 16	12	100	PA	£29
Group 100	8, 16	15	100	PA	£35
Disco 100	8, 16	12	100	Disco	£29
Disco 100	8, 16	15	100	Disco	£35

R.C.S. LOUDSPEAKER BARGAINS

n.t.s., LUUUDPEAREN BARGAINS 3 ohm. 6 × 4in, £1-50, 7 × 4in. £1-50, 8 × 5in. £2-50, 6‡in. £1-80, 8in. £2-60, 10in. £3, 12in. £4, 8 ohm. 2‡in. £1-50, 3in. £1-50, 5in. £1-50, 10in. £3, 12in. £4, 16 ohm. 6 × 4in. £1-50, 7 × 4in. £1-50, 5in. £1-50, 8in. £2-60, 10 in. £3, 12in. £4, 10 × 6in. £3-50,

£10.95

Post 75p

E.M.I. 131 × 8in. SPEAKER SALE! With tweeter. And crossover. £9.95 10W. State 3 or 8 ohm. Post 75p

15W model with tweeter 8 ohms only

GOODMANS 20 Watt Woofer Size 12 × 10in. 4 ohms. Rubber cone surround

Hi-Fi Rassunit Post 65p **GOODMANS TWIN AXIOM 8-15 Watt** £9.95 8in. 8 ohm Hi-Fi Twin Cone

R.C.S. MINI MODULE HI-FI KIT $15 \times 8\frac{1}{4}$ in. 3-way Loudspeaker System, EMI 5 in, Bass 5in., Middle 3in. Tweeter with 3-way Crossover and Ready Cut Baffle. Full assembly instructions supplied. Response = 60 to 20 000cps

12 watt RMS. 8 ohm. £10-95 per kit. Two kits £20. Postage 75p. One or two kits.



RADIO COMPONENT SPECIALISTS 337 WHITEHORSE ROAD, CROYDON Tel. 01-684 1665

Cash price include VAT. Minimum post 30p. List 20p. Phone Access Barclay VISA. Open 9-6 Sat. 9-5 (Closed all day Wednesday)

INDEX TO ADVERTISERS

A. D. Security Syste	ms	***		85	Electronic Design As	sociates		***	6	Partridge Electronics	***		12
A. H. Supplies	***	444		9	Electronic Mail Orde	r Ltd.			82	Progressive Radio	***	619	12
Amateur Radio Exch	ange	10000		29	Electrovalue	***			2				
Ambit International			***	81						Quartslab	***	100	68
Amcomm Services	***			71	Fane Accoustics		Departure -		14				
Antex	22.2	1117	Cove	er III	Fidelity Fastenings	1000	***		9	Radio Book Services	144		83
Arrow Electronics	***			88	Flairline	***			16	Radio Component Speciali	sts		87
					7.000000		25550	* * * *		R.S.C. (Realistic Sound Ce	ntres Ltd.)		11
Bamber Electronics		CHOICE:	commence	10	Golledge Electronics	0.0			82	R. & T.V. Components	* * *		7
Barrie Electronics	***	20000	000000	85	G.T. Information Ser		2.55	1.5.1		A 14 C AND THE RECEIVED SHOUTH OF THE SECTION OF			
Bearman, Phillip	***	***	200	82		01000	3.55	*.5.5	83	Sandwell Plant Ltd	***		83
Bi-Pak Limited	777	744	***	15	G2DYM Aerials	***	* * *	* 6 *	82	Science of Cambridge	***		8.79
Birkett, J	144	10000		16	gravenes to the					Scientific Wire Company	17.2		84
Blore Barton	274	1000	4	82	HAC Shortwave			***	72	Solid State Security		1442	83
Bowes, C	89	(1222)		10	Harrison Bros.			***	83	Sonic Discount			88
Bredhurst		1222	17.2	68	Harvesons Surplus (o	***	2.5.7	4	Sonic Sound Audio	200	0.00	8
	adio &	Electro		-	Havant Instruments	252	2.2.2	***	12	South Midlands Communication	cations Ltd		67
School		2		13	Home Radio	111	1404040	***	85	Spectrum Communication		7400	83
Brooks, B				72						Stephen-James Ltd			72
Burns Electronics	***	10000	00000	71	I.L.P. Electronics	3777		13	8, 19	Swanley Electronics	200	10000	8
	111	10000	1111	(5)(5)	Intertext I.C.S.			10	6, 82		7,00	1000	-
Caranna, C	747		200	83						Tandy Corporation Ltd.		- 200	3
Cambridge Kits	***	1000	***	83	Leeds Amateur Radi	0			72	Technomatic Ltd	555		84
Catronics Ltd.	***	***	***	9	Lee Electronics	***		10000	59	Teleradio	77.0		6.84
Chordgate			****	2	Lowe Electronics	***	3000	***	71	Thanet Electronics	444		60
Chromasonics Electr				80						T.T. Electronics	***		14
Chromatronics	Omes	01110		6	Maplin Electronics S	unnlies		Cov	er IV	TUAC			4
Codespeed	260	771		80	Marshall A. (London		200		53	10.10	***		
Colormor	200	96493		12	Metac	Ltd.	497		ver II	Van Karen Publishing			83
Cooper, A. S.	225			72	Mhel Electronics			-	83	van Karen i abiisiinig			03
Continental Speciali			***	17	Monolith Electronics			***	10	Waters & Stanton Electron	vice		60
Cox Radio (Sussex)		***	***	82		SO. LIU.		* * *	10	Watford Electronics			86
Crimson Electrik		***	7.57	53	Osmabet				80	111	***	***	83
	555	2.77	27770	82	Osmabet	***	***		80	가는 전하기 있습니다. 그리고 있다면	15.7	***	60
C.R. Supply Compan C.T. Electronics		***	1.4.4		D M Cl	*40000					2.05		83
C. I. Electronics	1205	***/	* * *	5	P. M. Electronic Serv	rices	4.4.4	+ + +	68	Williamson Amplification		***	83



GIVE US SPACE

YES WE'VE DONE IT AGAIN—ANOTHER HUGE PURCHASE OF COMPONENTS HAS ARRIVED AND OUR STORES ARE OVERFLOWING WITH BARGAINS. SO HERE'S YOUR CHANCE:— CUT OUT WHOLE COUPON—ADD MONEY, MARK NUMBER OF PACKS REQUIREDINBOX

1.	TELEVISION GAMES CHIP (colour) AY3-8600 by General Instruments—ball & paddle, tennis, hockey, soccer, squash, practice, grid ball, basket ball, Includes data	£1.00
2.	TELEVISION GAMES CHIP (colour) AY3-8550 ball & paddle, tennis, soccer, squash. Includes data	£1.00
3.	ZENER DIODE PACK—15 assorted high & low wattage zeners—mixed voltages	£1.00 [

4.	20	ASSORTED lastic and meta	TRANSISTORS-	-no	junk—all	working	branded	£1.00	

5.	plodes- rectifiers	-20	assorted.	May	include	signal,	planar	germanium	£1.00	

6.	RESISTORS—our resistors—all types	giant	pack,	minimum	quarter	kilo,	of	assorted	£1.00		
----	-----------------------------------	-------	-------	---------	---------	-------	----	----------	-------	--	--

 TERRIFIC VALUE—our capacitor packs (100 approx.) may include discs, mylars, electrolytics, polyester 	£1.00	Г
--	-------	---

8.	6 ASSORTED	POTENTIOMETERS inear, etc	AND	PRESETS—carbon.	£1.00	Г
	wirewound, rectil	mear, etc.				_

9. 25 WIREWOUND RESISTORS 2-10 watt, many useful values.	£1.00	
--	-------	--

10.	70	WATT	AMPLIFIER	KITS	by	famous	maker,	includes	PCB	£6.50	
	hea	tsink—al	AMPLIFIER components, in	nstructi	on s	heet, fract	tion of or	iginal price	1.	TO.20	

11.	MULTIMETER BARGAIN—Essential to every experime 20,000 Ω/V -5-1000V AC/DC 50 uA5-500MA 10Ω 10K Plus un		
	built in 465kHz 1F alignment oscillator and 1kHz Signal Trac	er	

built in 465kHz robust protective of	oscillator	and	1kHz	Signal	Tracer-		
FOFF All and an array	retrian ha	222			21112	FDFF	

		(my or	der is over £1	0)	-
Arrow Electronics Ltd, L	eader House,	Coptfold Road,	Brentwood,	Essex CM14	4BN

_	_	_			_		_	_	_		-	_	_	_
										0.00				
01	NLYP	ACK	\$1-5	INCL	USIV	EAVA	ILAE	LEF	DREX	POR	т.			

Prices include V.A.T. POSTAGE 40p but free if you order £5 or over	
To:/Vournemented addressel	

Please print clearly and give your postcode and post with chaque, postal order or cash to:

ARROW ELECTRONICS LTD

LEADER HOUSE, COPTFOLD ROAD, BRENTWOOD, ESSEX CM144BN OR you may collect at our shop (open 9-5-Mon.-Sat. Closed PM Thursday)





DISCOUNT **SPEAKERS**

Imp 8 or 15 as app. Guarantees: TITAN 5 years **FANE LIFETIME** OTHERS 1 year **ALL PRICES** INC. VAT

Prices correct at 3.1.80

	Price
GENERAL PURPOSE	
5" FANE 501	£4.95
8" AF MODEL 80	£5.95
8" AF MODEL 83	£6.95
8" FANE 808T DUAL CONE	£3.95
10" ELAC 10RM 10 WATTS	£2.50

HI-FI KITS

AF FRI 8" + TWEETER	£14.95 pr
FANE MODE ONE 8" + TWEETER	£19.99 pt
WHARFEDALE DENTON KIT	£30.95 pe
WHARFEDALE SHELTON KIT	£38.95 pe
WHARFEDALE LINTON KIT	£52.95 pt
WHARFEDALE GLENDALE KIT	£65.95 pe

GROUP/DISCO TYPES

12" TITAN T12/50R	£16.95
12" TITAN T12/100A	£26.95
12" CELESTION G12H 30W	£14.95
12" CELESTION G12/50 50W	£12.95
12" GOODMANS PD	£22.95
12" GOODMANS PG	£21.95
12" FANE SPECIALIST PA85	£23.95
12" FANE SPECIALIST DISCO 80/2	£24.95
12" FANE SPECIALIST DISCO 100/2	£25.95
12" FANE SPECIALIST GUITAR 80L	£23.95
12" FANE SPECIALIST GUITAR	
808/2	£24.95
12" FANE CRESCENDO 80	£36.95
12" FANE CRESCENDO 80LT	£39.95
12" FANE CRESCENDO 12E	£51.95
15" TITAN T15/70 70W	£24.95
15" TITAN T15/85	£28.95
15" TITAN T15/100 100W	£35.95
15" FANE SPECIALIST BASS 100	£34.95
15" FANE CRES. COLOSSUS	The second of the
15E 200W	£89.95
18" GOODMANS 18P	£46.95
18" TITAN T18/100 100W	£46.95
18" CELESTION G18/200 std.	£48.95
18" FANE CRESCENDO 18E	£85.95
18" FANE CRES. COLOSSUS	
18F 200W	£96.95

HORN UNITS

CELESTION MH1000 25W	£14.95
FANE J44	£5.95
FANE J73	£8.95
FANE J104	£13.95

CROSSOVERS (FOR ABOVE)

FANE HPX1R OR HPX2R

Mail Orders/Export enquiries to address below. Add £1 zarr. on Hi-Fi spkrs, or kits. Otherwise add £1.25 (12" Spkr, £1.50 (15") £2.50 (18") (U.K. Only).

SPECIAL OFFER! **COLLARO RECORD DECKS**

* 'S' Shaped Arm * Auto or Manual * 11" Turntable * Ideal for Disco £15.95 ea. or 2 for £30.

Carr. £ 1.00 ea.

AMPS, TTABLES, JINGLE MACHINES, DISCO CONSOLES, LIGHTING, CABINETS, CREDIT TERMS AVAILABLE orders £20
MAIL ORDER ONLY







GREENTHORPE MILLS GREENTHORPE **LEEDS LS13 4LQ**



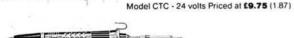
Model TCSU1

Micro-Soldering Station

Model CX 17watts - 230 volts

Model X25 25 watts 230 volts

Accurate pin point temperature control between 65° and 400°C. Heating element and sensor built in tip of the iron for fast response. Interchangeable slide-on bits from 4.7 mm (3/16°) down to 0.5mm. Zero voltage switching, no spikes. No magnetic field, no leakage. Supplied with miniature CTC (35-40watt) iron or XTC (50watt). TCSU1 soldering station with XTC or CTC iron £36 (6.44). Nett to industry.



Model XTC - 24 volts Priced at £9.75 (1.87)



A miniature iron with the element enclosed first in a ceramic shaft, then in stainless steel. Virtually leak-free. Only 7', long Fitted with a 3/32 bit £4.20 (98). Range of 5 other bits available from \(^1/4\) down to

3/64
Also available for 24volts





A general purpose iron also with a ceramic and steel shaft to give you toughness combined with near-perfect insulation Fitted with 1/8 bit and priced at £4.20 (98) Range of 4 other bits available Also available in 24 volts



Spare element Model X25, 240E

Model SK3 Kit

Model SK4 Kit

Model SK1

Model MLX 12volts

ST3 Stand.



Contains both the model CX230 soldering iron and the stand ST3. Priced at £5.70(1.49) It makes an excellent present for the radio amateur or hobbyist.



With the model X25/240 general purpose iron and the ST3 stand. this kit is a must for every toolkit in the home. Priced at £5.70(1.49)



This kit contains a .15 watt miniature soldering iron. complete with 2 spare bits, a coil of solder, a heat sink and a booklet. How to Solder Priced at £5.95 (1.53)



The soldering iron in this kit can be operated from any ordinary car battery. It is fitted with 15 feet flexible cable and battery clips Packed in a strong plastic envelope it can be left in a car, a boat or a caravan ready for soldering in the field Price £4.55 (114).



A strong chromium plated steel spring screwed into a plastic base of high grade insulating material provides a safe and handy receptacle for all ANTEX models soldering irons Priced at £1.50 (.57)

*VAT+P&P as shown in brackets ()



Stocked by many wholesalers and retailers or direct from us if you are desperate

lease	send me t	the Antex	colour brochu	e 🗆	enclose cheque/P.O./Gird	No.258 10	000

Antex Ltd., Freepost, Plymouth PL1 1BR Tel. 0752 67377



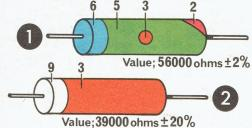



7

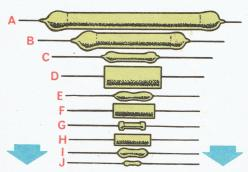
0

1

Resistors



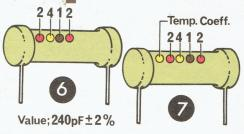


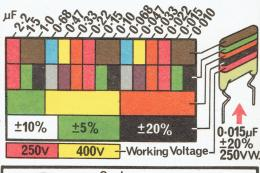


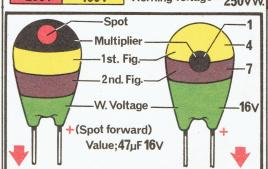
	Rating (W)	Length (mm)	Characteristics
ABCDEFGT-	7 3 1 1 1 N 1 N 0 1 N 1 N 1 N 1 N 1 N 1 N 1	48 29 16 16 9.5 10/11 6.5 9 7/7.5	Wirewound Wirewound Wirewound Carbon film. High stability. Low noise Metal oxide. Better stability than c. film Carbon film. High stability. Low noise Metal film Carbon film. High stability. Low noise

To assist in identification the resistor outline drawings are actual size.

(-		6	t			7	
24	112			_			







	Multiplier	Voltage		Multiplier	Voltage
	×1μF ×10μF	10	Blue Violet		20
Red Yellow	×100μF	6.3	Grey	×0.01 μF ×0.1 μF	25 3
Green		16	Pink		35

Green	110	FINK	-	35
TABLE 'A'		More th		s than OpF
Black Brown Red Green White		±20% ±1% ±2% ±5% +10%	±0. ±0. -	25pF

RESISTORS cont.

The colour code, given here at the sides of the card, represents the numbers 0 to 9 which can be used to mark a resistor (or capacitor) to indicate its value, plus such information as its temperature coefficient, tolerance and working voltage. The method is particularly useful on miniaturised components where space for marking is limited.

Older style resistors were marked with their nominal value by colours, on the body, at the tip and a coloured dot on the body. Sometimes a fourth coloured dot was used to indicate the tolerance on the marked value, Fig. 1. Where there is no apparent colour dot on the body of the resistor the dot is taken to be of the same colour as the body, Fig. 2.

READING THE VALUE The body colour of a resistor gives the first figure, the tip colour the second figure and the dot colour the multiplier, or number of zeros after the first two significant figures. In Fig. 1 the body is green (5), the tip is blue (6) and the spot is orange (3) hence the value in ohms is 56 plus 000 or 56000 ohms, generally written as $56k\Omega$, (k=kilo=1000). In Fig. 2 the spot is the same colour as the body so it is

In Fig. 2 the spot is the same colour as the body so it is decoded as orange (3), white (9) and dot orange (3) or 39000 ohms or $39k\Omega$.

Remember:- If the multiplier dot is black (0) then there are no zeros after the first two figures, see Fig. 3. For low value resistors multipliers of gold (X 0.1) and silver (X 0.01) are sometimes encountered.

TOLERANCE A fourth colour, usually a dot towards the end away from the tip colour, is frequently used to show the manufacturing tolerance on the marked value of a resistor. This means that a resistor marked $100 \mathrm{kO} \pm 5\%$ may have any value between 100000 + 5000 ohms or 105000 ohms and 100000 - 5000 ohms or 95000 ohms.

Brown= $\pm 1\%$ Red= $\pm 2\%$ Gold= $\pm 5\%$ Silver= $\pm 10\%$ None= $\pm 20\%$

Today many resistors are marked with the value by means of coloured bands, rather than by dots, on a neutral coloured body, Fig. 4. The same code applies in deciphering the value etc of a resistor.

Other resistors may be marked with a number/letter code to indicate their value and tolerance, instead of the colour code, Fig. 5. Here the letter represents both the multiplier and the position of the decimal point in the number on the resistor.

R=1 K=1000 M=1000000

EXAMPLES

0

4

A

non-po

ECT

William III

 $\begin{array}{lll} \mbox{Multiplier}{=}1 & \mbox{10R} \ (10\Omega) & \mbox{470R} \ (470\Omega) \\ \mbox{Multiplier}{=}1000 & \mbox{2K2} \ (2.2k\Omega) & \mbox{33K} \ (33k\Omega) \\ \mbox{Multiplier}{=}1000000 & \mbox{6M8} \ (6.8M\Omega) & \mbox{2M4} \ (2.4M\Omega) \end{array}$

The tolerance on this style of resistor is shown by a further letter, following the value, Fig. 5.

F=1% G=2% J=5% K=10% M=20%

EXAMPLES

PREFERRED VALUES Resistors are generally marked with values taken from the Preferred Numbers Series, the most popular ranges being the E12 and E24. Resistors in the E6 (6 values) and E96 (96 values) are also obtainable. Submultiples and multiples (decimal) of each number give a very wide range of values.

EXAMPLE 27 is the Preferred Number for resistors of 2.7 Ω , 27 Ω , 270 Ω , 2.7k Ω , 27k Ω , 270k Ω and 2.7M Ω .

E12	10	12 15	18	22 27	33 39	9 47 5	66 68 82
E24	10	11 12	13	15 16	18 20	22 2	4 27 30
	33	36 39	43	47 51	56 62	2 68 7	75 82 91

Moulded carbon composition resistors are the commonest type in use but they can change in value considerably if affected by heat or age. Carbon film resistors have better stability but they are not so reliable as composition types. Metal oxide resistors have excellent stability and reliability. Carbon film and metal oxide resistors can have appreciable self-inductance so care should be taken in using them at VHF or UHF.

An E12 number represents a 20% increment on the previous number in the series while in the E24 range the increment is 10%. If a ± 10% tolerance is calculated for the 12 values in the E12 range the result is as shown in the table from which it will be seen that the possible range of values is almost continuous implying that a precise value can be chosen from a range of cheap, low-tolerance resistors.

10	9.0 to 11.0	33	29.7 to 36.3
12	10.8 to 13.2	39	35.1 to 42.9
15	13.5 to 16.5	47	42.3 to 51.7
18	16.2 to 19.8	56	50.4 to 61.6
22	19.8 to 24.2	68	61.2 to 74.8
27	24.3 to 29.7	82	73.8 to 90.2

CAPACITORS cont.

The colour code for resistors is also used on some capacitors, mainly ceramic types, to indicate value in PICOFARADS, and the tolerance, Fig. 6. Occasionally the working voltage may be added, Fig. 7. The tolerance decoding for small capacitors is shown in the table. For other types of capacitor see the appropriate Table 'AP.

The working voltage, when indicated, is the value of the colour spot/band multiplied by 100. A red spot would indicate 200V although in the Mullard C280 range of capacitors red is used for 250V. A white multiplier spot/band is used to indicate a working voltage of 1000V.

The Preferred Values used for resistors are also employed for capacitors except for very high values of capacitor.

Where letters/numbers are used for marking capacitors then the multipliers are $p{=}10^{-12}$ $n{=}10^{-9}$ $\mu{=}10^{-6}$ and the value is in FARADS. In practice this means that 1×10^{-6} F=1 microfarad (1 μ F), 1×10^{-9} F=1 nanofarad (1nF) and 1×10^{-12} F=1 picofarad (1pF).

As with resistors the multiplier is used as a decimal point in marking capacitors.

EXAMPLES

CHARACTERISTICS OF CAPACITORS

Aluminium Electrolytics
Available in polarised and non-polarised forms. Values from less than $1\mu F$ to $50000\mu F$. Working voltages from 3 to about 500V. General decoupling in AF circuits and mains power supply units. Wide tolerance on values typically -20% to +50%. Polarised types have high leakage current until 'formed' by applied voltage. Applied voltage should be of same order as rated working voltage.

Ceramic Good for AF and RF up to VHF. Low natural inductance. Temperature coefficient generally not good but where known can be used to compensate for frequency changes in tuned circuits.

Paper Low frequency operation only, in mains power supplies and AF applications. High insulation resistance.

Polycarbonate As polyester. Tolerances to $\pm 1\%$.

Polystyrene High stability, good for RF and AF applications in tuned circuits, decoupling etc. High insulation resistance. Available to close tolerances, typically $\pm 2\frac{1}{2}\%$.

Polyester AF circuits. Reasonably high insulation resistance. Frequently of 'self-healing' type.

Silver Mica As polystyrene. Tolerances to $\pm 1\%$. Can be suitable for operation in pulse circuits.

Tantalum Bead General AF and LF use in decoupling and filtering. High capacity for size. Low working voltages only, typically between 3 and 35V. Polarised.

© Copyright IPC Magazines 1980















A 63-key ASCII keyboard with 625-line TV interface, 4-page memory and microprocessor interface. Details in our catalogue.



Our catalogue even includes some popular car accessories at marvellous prices.



A 10-channel stereo graphic equaliser with a quality specification at an unbeatable price when you build it yourself. Full specification in our catalogue.



These are just some of the metal cases we stock. There are dozens of plastic ones to choose from as well.

See pages 52 to 57 of our catalogue.



A massive new catalogue from Maplin that's even bigger and better than before. If you ever buy electronic components, this is the one catalogue you must not be without. Over 280 pages – some in full colour –it's a comprehensive guide to electronic components with hundreds of photographs and illustrations and page after page of invaluable data.

Our bi-monthly newsletter contains guaranteed prices, special offers and all the latest news from Maplin.



Mobile amateur radio, TV and FM aerials plus lots of accessories are described in our catalogue.



A digitally controlled stereo synthesiser the 5600S with more facilities than almost anything up to £3,000. Build it yourself for less than £750. Full specification in our catalogue.



A superb range of microphones and accessories at really low prices.

Take a look in our catalogue – send the coupon now!



An attractive mains alarm clock with radio switching function and battery back up! Complete kit with case only £18.38(incl.VAT & p & p) MA1023 module only £8.42 (incl.VAT).

ELECTRONIC SUPPLIES LTD

Post this coupon now for your copy of our 1979-80 catalogue price 70p.

Please send me a copy of your 280 page catalogue. I enclose 70p (plus 37p p&p).

If I am not completely satisfied I may return the catalogue to you and have my money refunded. If you live outside the U.K. send £1.35 or ten International Reply Coupons.

I enclose £1.07.

NAME

ADDRESS

PW380



A superb technical bookshop in your home! All you need is our catalogue. Post the coupon now!



A hi-fi stereo tuner with medium and long wave, FM stereo and UHF TV sound! Full construction details in our catalogue.



Add-on bass pedal unit for organs. Has excellent bass guitar stop for guitarists accompaniment. Specification in our catalogue.

All mail to:-

P.O. Box 3, Rayleigh, Essex SS6 8LR.

Telephone: Southend (0702) 554155. Shop: 284 London Road, Westcliff-on-Sea, Essex.

(Closed on Monday). Telephone: Southend (0702) 554000.