APRIL 1967

C12

C 10

START OF NEW SERVICING SERIES



**MULTIBAND** TRANSISTOR SUPERHET



# SOLDERING INSTRUMENTS AND EQUIPMENT



DESIGNED FOR THE AMATEUR'S RADIO STATION

ILLUSTRATED List No. 70 1 BIT IN **PROTECTIVE** SHIELD List No. 68

for catalogue apply direct to:-Sales and Service Dept. ADCOLA PRODUCTS LTD., ADCOLA HOUSE, GAUDEN ROAD, LONDON, S.W.4

Telephones MACaulay 0291/3

Telegrams SOLJOINT LONDON SW4

# JACKSON

the big name in PRECISION components

# MINIATURE TUNING CAPACITORS

The Jackson 'O' range contains six basic types of different air-dielectric tuning capacitors with a wide variation of capacities available in each type. In addition, there are optional extras such as concentricspindle slow-motion drives. built-in trimmers and plastic covers. The maximum capacitance per

TYPE "00"



section ranges from 12, 18 or 24 pF for FM types to 420 pF for AM types.

★ Type OO miniature twin capacitor at

12/6 each

★ Type OFM two-gang for FM at

12/9 each

★ Type O two-gang for AM at

12/9 each

Write for literature

JACKSON BROS. (LONDON) LTD. (Dept. P.W.) KINGSWAY-WADDON, CROYDON, CR9 4DG

Phone Croydon 2754-5 (01-688) Grams: Walfilco, Croydon

# NOMBREX INSTRUMENTATION



WIDE RANGE TRANSISTORISED SIGNAL GENERATOR MODEL 27

- Range 150Kc/s-350Mc/s
- Direct Calibration Mod. or Unmod. output
- Accuracy better than 2% £10.16.9.

#### ALSO AVAILABLE

C. R. Bridge 62 . £9.6.9 Inductance Bridge 66 £18.6.9 Power Supply Unit 61 £6.14.6

## WIDE RANGE TRANSISTORISED **AUDIO GENERATOR 63**

- ★ Range 10c/s-100Kc/s
- \* Sine or Square Wave
- ★ Accuracy & Low Dist.
- ★ Calibrated Output £17.1.9



All prices include battery, post and packing

S.A.E. for Leaflet

Trade & Export Enquiries Invited

Delivery

NOMBREX LTD INSTRUMENTS DIVISION

Estuary House, Camperdown Ter., Exmouth, Devon

# JASON \* TAPE

We offer you fully tensilised polyester/mylar and P.V.C. tapes of identical quality hi-fl. wide range recording characteristics as top grade tapes. Quality control manufacture. They are truly worth a few more coppers than acetate, sub-standard, jointed or cheap imports. TRY ONE AND PROVE IT YOURSELF.

Sta	ndard Pl	a⊽		ong Play		
3in.	150ft.	2/3	3in.	225ft.	2/9	
4in.	300ft.	4/6	4in.	450ft.	5/6	
5ln.	600ft.	7/6	5in.	900ft.	10/6	
5∦in.	900ft.	10/6	63in.	1,200ft.	13/-	
7in.	1.200ft.	12/6	7m.	1,800ft.	18/6	
D,	ouble Pla	17		riple Pla		
	300ft.		4in.	900ft.	13/-	
	600ft.		bin.	1,800ft.	25/-	
	1.200ft.		53in.	2,400ft.	34/-	
	1,800ft.		7in.	3,600ft.	44/-	
	2,400ft.		Qua	druple P	lay	
ciai.	2,40016.	211-	3in f	3100	8/8	

Postage 1/- reel. Post Free less 5% on three reels

Quantity and Trade enquiries invited. NOTE. Large tape stocks at all branches.

## BARGAIN PARCELS

Including variable condensers, i.f. coils, loud-speaker plugs/sockets, knobs, nots, condensers, resistors, nuts\_bolts, cabinet fittings, switches, transformer choke, rectifier, transistors at a small fraction of list value. Due to heavy demand we are now packing them in several sizes—TRY ONE.

31300 1111 0112.	
3 lbs. (post 3/-)	9/-
7 lbs. (post 5/-)	17/6
14 lbs. (post 6/-)	29/-

# Transistorised



This beautifully compact 6 transistor machine (size 6 x 4 x 2 in.) will give quiet-r, more interference free rem, more interference free reception. Months of use from a standard 9 volt battery or its small power requirements can be drawn from any amplifier. Low noise frequency changer with smooth 2 mang tuning feeding no less than three I.F. stages coupled to a doubled-tuned discriminator terminating in an L.F. stage giving ample output for all quality amplifiers quality amplifiers

avoid disappointment ORDER NOW £8-10

# Value in **VALVES**

**GUARANTEED 3 MONTHS** BY RETURN OF POST

Satisfaction or Money Back Guarantee on goods it returned unused within 14 days. ALL VALVES ARE NEW UNLESS OTHERWISE INFORMED. FREE TRANSIT INSURANCE. POSTAGE 1 valve 9d. 2-11 6d. per valve. Free over 12.

1L4	2/3	6K8GT 9	9/6	20P4	17/9	ECC88	9/6	GZ34	10/6	SP61	2/9	
1R5	4/9	6L1 9	1/6	25L6GT		ECF80	7/9	KT61	12/-	TDD4	7/-	
184	4/9		3/6	25Z4G	7/-	ECF82		KT63	5/9	U14/18		
185	4/6		7/9	30F5	9/-	ECH21	10/-	KT66	19/6	U25	9/6	
1T4	3/-		3/6	30FL1	9/9	ECH35	11/-	KT88	27/6	U26	9/6	
2D21	5/6	6P25 12	2/-	30L15	11/6	ECH42		KTW61		U35	12/6	
3A5	6/-		0/6	30P4	11/6	ECH81	6/9	KTW63		U37	11/-	
3Q4	5/3		7/-	30P12	9/-	ECH83	7/9	KTZ63	7/-	U107	12/6	
5U4G	6/-		1/9	30PL1	11/-	ECL80	5/9	MU14	71-		12/6	
5Y3GT	0/6		1/9	35A5	9/6	ECL82	7/6	N37	9/6	U281	9/6	
5Z49	6/9		3/9	35L6GT		ECL83	10/6	N78	13/-	U282	15/-	
5Z4GT	9/6	BU4GT 9	1/8	35W4	6/6	ECL86		N108	13/-	U329	8/8	
6/30L2	8/6	6V6G 4	1/9	35Z4GT		EF36	4/9		9/6	U801	19/-	
6A8G	7/8		3/9	30L6GT		EF39	7/-	PC97	7/6	UABC8		
6AE5	4/9		1/6	80	7/6	EF40	10/-		6/6	UAF42	7/9	
6AQ5	5/-		5/-	185BTA	19/6	EF41	9/-	PCC85	7/8	UB41	6/6	
6AT6	5/-		3/9	807	9/6	EF50	3/3	PCC88	11/9	UBC41	8/9	
6BA6	5/6		/6	955	3/6	EF80	4/3	PCC89	11/-	UBC81	6/9	
6BE6	5/6		7/6	956	3/-	EF85	6/3	PCC189	9/9	UBF80	7/6	
6BH6	6/6		1/6	AZ31	8/6	EF86	7/6	PCF80	6/9	UBF89	7/8	
6BJ6	7/-		7/6	CBL31	19/6	EF89	8/8	PCF82	6/9	UBL21		
6BR7	9/6		7/6	DAF96	7/3	EF91	318	PCF86	8/3	UC92	6/9	
6BW6	7/6		1/6	DF96	7/3	EF183	8/-	PCL82	7/9	UCC85	7/3	
6BW7	5/-		7/-	DK92	8/6	EF184		PCL83	9/6	UCF80	8/6	
6C4	3/-		i/-	DL96	7/3	EL32	5/-	PCL84	9/-	UCH21	10/9	
6C5	5/6		1/8	DL92	6/-	EL33	12/-	PCL85	9/6	UCH42	8/6	
6C8	4/-		/6	DL94	6/6			PCL86	9/6	UCH81	7/-	
6C9	11/-	10LD11 14	IB	DL96	7/3	EL35	8/-	PL33	8/6	UCL82	8/-	
6CD8G	17/-		1/6	EABCS		EL38	15/-	PL36	11/-	UCL83	10/6	
6D6	4/-	10P14 9	/6	EAF42	8/-	EL41			12/6	UF41	9/-	
6F1			/9	EB41	4/6	EL42	8/9	PLS1	7/9	UF42	6/9	
6F6G	5/-		/6	EB92	2/9	EL84	6/6	PL82	5/9	UF85	7/6	
6F13		12AX7 6	3/-	EBC33	7/6	EM80	7/-	PL83	6/-	UF89	6/9	
6F14	7/8		9/-	EBC41	9/6	EM81		PL84	7/-	UL41	10/-	
6F15	9/6		5/-	EBC91	6/9	EM84		PY31	7/6	UL44	14/-	
6F23	8/-		1/6	EBF80	7/9	EY51	7/8	PY32	9/6	UL 46	10/6	
6J5G	4/-		/6	EBF89	7/-	EY86	7/6	PY33	7/6	UL84	6/8	
6J5GT	8/6	1457 14	18	EBL21	11/-	EY88		PY80	5/9	UM80	9/6	
6J6	3/3		/6	ECC40	9/6	EZ40		PY81	5/9	UY21	8/9	
6J7G	5/6		/9	ECC81	4/9	EZ41		PY82	5/6	UY41	7/-	
6J7GT	9/6		18	ECC82	5/6	EZ80		PY83	5/9	UY85	5/6	
6K7G	2/8		3/-	ECC83	6/-	EZ81		PY88	8/6	VR105	5/-	
6K7GT			/6	ECC84	7/-	FC4		PY800	7/-	VR150	5/-	
6K3G				ECC85	5/9			PZ30	9/6		7/9	
ULSU	0/0	2010 9	141	T10000	0/01	U202	0101	1 200	5/0	2200	-70	

# STEREO PORTABLE

8d.

£9.19.0 £5.10.0 £6.5.0 £6.10.0

£9.19.0 £18.10.0

59/-85/-

89/-

16/-

29/-

25.10.0

TRANSISTORS GUARANTEED TOP QUALITY

GERMANIUM DIODES

SRP12 .....

AUTOSLIM Model 1,000 Mcdel 2,000

Model 3,000

LABSO

LATEST

*GARRARD* 

All Factory Fresh. All with cartridge, EV26 Ceramic Stereo cartridge filted to any deck for 15/- extra.

B.S.R. BARGAINS

CARTRIDGES G.C.2. Garrard Mono
EV26 Garrard Stereo Ceramic
EUPHONIC SUPER Ceramic
Diamond 100mV

TU14 GU7 UA14

UA25 SUPERSLIM

Output

Mullard Matched Output Kits OCS1D and 2-OCS1

General Purpose miniature detector A.V.C. etc. 6/6 doz.

2/9

7/6

R.F. Kits OC44, OC45 (2) 3 transistors

Gold Bonded highest quality. Individually tes-

Guaranteed performance. Top makes. Tested 250v. Top makes. Tested working. 120 mA (3 for 6/6) 500 mA

ted 9/6 doz.

SILICON H.T.

RECTIFIERS

(3 for 19/6)

CABINETS CABINETS

Latest black and silver metal finish.
Consisting of centre cabinet size
16 in. x 15in. x 8in. deep with lift up
ild together with two 10 x 6 speaker
cabinetse 4 in. x 15in. x 15in. x 15in.
High quality finish to 15in.
High quality finish to 15in.
High quality autochanger or
tape dec. Approx.

\$3.19.0

Ditto, but less chrome,
takes 7 x 4 speaker
MONO PORTABLE
ES.R. tape deck or single record
player, new, attractive
19/6
AUTOCHANGE PORTABLE
CABINETS.
AS used on 18 gns. record AUTOCHANGE PORTABLE CABI-NETS. As used on 18 gns. record player. Due to fortunate purchase we offer complete with motor board and all fittings at only PLEASE NOTE. A wide range of cabinets to callers at all branches. 100 HI-STABS 9/6 1% to 5% 100  $\Omega$  to 5 m  $\Omega$ . CO-AK, low loss, 6d, yd, 25 yds, 11/6; 50 yds, 22/-; 100 yds, 42/6. Plugs 1/3. 100 RESISTORS SIZES 1-3 watt.
MICROPHONE CABLE Highest
quality. black, grey, white. 9d, per 100 CONDENSERS 9/6 Miniature Ceramic, Silver, Mica etc., 3pF to 5µF. LIST VALUE OVER £4.

25 ELECTROLYTICS 

25 POTENTIOMETERS Including with switch, long and short spindle, pre-sets, log and lin. unused. 1k-2m Q. LIST VALUE APPROX. E4.

CONNECTING WIRE
P.V.C. Bright Colours. Five 4/-

ils only.
RS. A very wide range electronic components await you at all branches. Your enquiries welcomed.

Stockists of Leak, Quad, Chapman, Goodman, Armstrong, Tripletone Linear Rogers, Truvox, Ferrograph, Wharfedale, etc. Post: 1 lb. 1/5, 11 lb. 2/6, 2 lb. 2/9, 4 lb. 3/3, 6 lb. 4/-, 14 lb. 5/6, All Mail Orders to Brighton please



LONDON 10 Tottenham Court Road, W.1. BRIGHTON Park Crescent Place Tel. 680722 PORTSMOUTH 350-352 Fratton Road SOUTHAMPTON 72 East Street Tel. 25851 WORTHING 132 Montague Street

# AVOID AMPLITUDE DISTOR-TION WITH YOUR HI-FI AMP.

# STABILISED TRANSISTOR POWER SUPPLY

- VARIABLE 0-15V. AT 0-1 AMP.
- STABILISED FOR MAINS VAR. 210 - 250V.
- RIPPLE CORRECTED
- SHORT CIRCUIT **PROTECTION**
- HANDSOME STYLED CABINET

# \* PRICE ONLY 6gns.

# 10 WATT TRANSISTOR AMP

Consisting above stabilised power pack (can be used separately), with built-in pre-amp and controls driving two x OC26 main amp. in styled cabinet. New concept in value and design. 10 transistors, selection, vol. and tone controls equalisation.

PRICE 12gns.

# **ELPICO MONO PREAMPS**

DPA15. Latest black/satin chronic finish multiple input channels selector base and treble controls. Matches all pick-ups and mikes. Provision tape recording. 4 Gns. Normally 10 gns. our price

# HI-FI AMPLIFIERS — TUNERS — RECORD PLAYERS

20+20 STEREO AMP. AA22U



GARRARD PLAYER AT-60



TRANSISTOR MIXER. MODEL TM-1. A must for the tape enthusiast. Four channels. Battery operated. Similar styling to Model AA-22U Amplifier. Kit £11.16.6. Assembled £16.17.6

20+20W TRANSISTOR STEREO AMPLIFIER. Model AA-22U. Outstanding performance and appearance. 5 stereo inputs each channel, 20 transistor, 10 diode circuit. Kit £39.10.0 Assembled £57.10.0 (Cabinet £2.5.0 extra)

GARRARD AUTO/RECORD PLAYER. Model AT-60, less cartridge £13.1.7 With Decca Deram pick-up £17.16.1 incl. P.T. Many other Garrard models available, ask for Lists.

HI-FI MONO AMPLIFIER. Model MA-5. A general purpose 5W Amplifier with inputs for Gram., Radio. Modern functional Kit £11.9.6 Assembled £15.15.0 appearance.

10W POWER AMP. M A-12



9+9W STEREO AMP. S-99



HI-FI MONO AMPLIFIER. Model MA-12. 10W output, wide freq. range, low distortion. Use with control units. Models UMC-1 (Mono) or USC-1 (Stereo). Kit £12.18.0 Assembled £16.18.0

3+3W STEREO AMPLIFIER. Model S-33. An easy-to-build, low cost unit. 2 inputs per channel. Kit £13.7.6 Assembled £18.18.0

DE LUXE STEREO AMPLIFIER. Model S-33H. De luxe version of the S-33 with two-tone grey perspex panel, and high sensitivity necessary to accept the Decca Deram pick-up. Kit £15.17.6 Assembled £21.7.6

HI-FI STEREO AMPLIFIER. Model S-99. 9 + 9W output. Ganged controls, Stereo/Mono. gram, radio and tape inputs. Push-button selection. Printed circuit construction. Kit £28.9.6 Assembled £38.9.6

POWER SUPPLY UNIT. Model MGP-1. Input 100/120V, 200/250V, 40-60 c/s. Output 6-3V 2-5A A.C. 200, 250, 270V, 120mA max. D.C. Kit £5.12.6 Assembled £7.2.6

# SEE HEATHKIT

EXHIBITION, DEMONSTRATIONS OF HI-FI (Admission Free)

# Heathkit

NEW!

HIGH PERFORMANCE CAR RADIO, CR-1. Superb LW/MW entertainment, wherever you drive. For 12V pos. or neg. earth systems. Tastefully styled to match any car colour scheme. Many special features. Send for details. Can be built for a total price Kit (less spkr) £12.17.0 incl. P.T. (6 x 4 LS £1.4.5 extra)

#### RADIOS



Oxford



UXR-1

LUXURY PORTABLE "OXFORD" Model UXR-2. Specially designed for use as a domestic or personal portable receiver. Many features, including solid Kit £14.18.0 incl. P.T. leather case.

TRANSISTOR PORTABLE. Model UXR-1. Pre-aligned I.F. transformers, printed circuit. Covers L.W. and M.W. Has 7" x 4" loudspeaker. Real hide case. Kit £12.11.0 incl. P.T.

JUNIOR EXPERIMENTAL WORKSHOP Model EW-1. More than a toy! Will make over 20 exciting electronic devices, incl.: Radios, Burglar Alarms, etc. 72 page Manual. The ideal present!

Kit £7,13.6 incl. P.T.

TRANSISTOR STEREO FM TUNER. Elegantly designed to match the Stereo Amplifier, model AA-22U seen above. Many special features include built-in power supply. Available in two units sold separately, can be built for a TOTAL PRICE KIT (STER-EO) £24.18.0 incl. P.T. Cabinet £7.5.0 extra. (MONO) version £20.19.0 Kit.

# WELCOME TO OUR LONDON HEATHKIT CENTRE

233 Tottenham Court Road, W.1 Telephone No: MUSEUM 7349

WHEN YOU ARE IN TOWN, WE HOPE YOU WILL VISIT US THERE

# TEST INSTRUMENTS

Our wide range includes: 3" LOW-PRICED SERVICE OSCILLO-SCOPE. Model OS-2. Compact size 5" x 7\\\^2\)" x 12" deep. Wt. only 9\\\^3\)lb. "Y" bandwidth 7a X 2 dept. Wt. 601/9 310. Candown 2 c/s-3 Mc/s ± 3dB Sensitivity 100mV/cm. T/B 20 c/s-200 kc/s in four ranges, fitted mmetal CRT Shield. Modern functional styling. Kit £23.18.0 Assembled £31.18.0

GEN.-PURPOSE OSCILLOSCOPE. Model 10-12U. An outstanding model with professional specification and styling. "Y" band width 3c/s-4-5 Mc/s ± 3dB. T/B 10 c/s-500 kc/s. Kit £35.17.6. Assembled £45.15.0

DE LUXE LARGE-SCALE VALVE VOLT-METER, Model 1M-13U. Circuit and specification based on the well-known model V-7A but with many worth-while refinements, 6" Ernest Turner meter. Unique gimbal bracket allows operation of instrument in many positions. Modern styling.

Kit £18.18.0 Assembled £26.18.0



VVM, 1M-13U

AUDIO SIGNAL GENERATOR, Model AG-9U. 10 c/s to 100 kc/s, switch selected. Distortion less than 0.1%, 10V sine wave output metered in volts and dBs. Kit £23,15.0 Assembled £31.15.0

VALVE VOLTMETER. Model V-7A. 7 voltage ranges d.c. volts to 1,500 A.C. to 1,500 r.m.s. and 4,000 peak to peak. Resistance  $0.1\Omega$  to  $1,000M\Omega$  with internal battery. D.C. input resistance  $11M\Omega$ . dB measurement, has centre-zero scale. Complete with test prods, leads and standardising battery. Kit £13.18.6 Assembled £19.18.6

MULTIMETER. Model MM-1U. Ranges 0-1.5V to 1,500V a.c. and d.c; 150 $\mu$ A to 15A d.c.; 0·2 $\Omega$  to 20M $\Omega$  4½″ 50 $\mu$ A meter. Kit £12.18.0 Assembled £18.11.6

R.F. SIGNAL GENERATOR. Model RF-1U. Up to 100 Mc/s fundamental and 200 Mc/s on harmonics. Up to 100mV output. Kit £13.18.0 Assembled £20.8.0

SINE/SQUARE GENERATOR. 1G-82U. Freq. range 20 c/s-1 Mc/s in 5 bands less than 0.5% sine wave dist. less than 0·15µ sec. sq. wave rise time.

Kit £25.15.0 Assembled £37.15.0

TRANSISTOR POWER SUPPLY. Model IP-20U. Up to 50V, 1.5A output Ideal for Laboratory use. Compact size. Kit £35.8.0 Assembled £47.8.9





RF-1U



IG-82U

Prices and specifications subject to change without notice

# TUNERS — CONTROL UNITS



TUNERS EΛΛ AM/FM =



HI-FI FM TUNER, Model FM-4U, Available in two units, R.F. tuning unit (£2.15.0 incl. P.T.) with I.F. output of 10.7 Mc/s and I.F. amplifier unit, with power supply and valves (£13.13.0). For free standing or cabinet mounting. Total Kit £16.8.0 (Multiplex decoder available as extra).

HI-FI AM/FM TUNER. Model AFM-1. Available in two units which, for your convenience, are sold separately. Tuning heart (AFM-T1—£4.13.6 incl. P.T.) and I.F. amplifier (AFM-A1—£22.11.6). Printed circuit board, 8 valves. Covers L.W., M.W., S.W., and F.M. Built-in power supply Total Kit £27.5.0 (Multiplex decoder available as extra).


CONTROL UNITS (VALVE HI-FI)

MONO Designed to work with model MA-12 amplifier. 5 inputs. Baxandall type controls. Model UMC-1 Kit £9.2.6 STEREO 6 inputs. Push button selection. Ganged controls. Rumble and low pass filters. Model USC-J Kit £19.19.0

## LATEST MODELS



AMPLIFIER



SPEAKER

Low-priced 3 +3 watt TRANSISTOR AMPLIFIER, TS-23

Breaks the price barrier in quality stereo amplifier cost. Incorporates all the essential features for good quality reproduction from gram, radio and other sources. 3W rms (15 $\Omega$ ) each channel. Good frequency response. Modern, compact, slim-line styling. Ganged controls. 6 position selector switch. 16 transistor, 4 diode circuit. Walnut veneered cabinet, optional extra. Kit (Amplifier) £17.15.0 Cabinet £2.0.0 extra.

Good performance from a Mini speaker with the 'AVON' BOOKSHELF SPEAKER SYSTEM. Occupies the minimum space consistent with first class reproduction. Only  $7\frac{\pi}{4}$ " x  $13\frac{\pi}{4}$ " x  $8\frac{\pi}{4}$ " deep. Two special speakers  $6\frac{\pi}{4}$ " BASS, 33" HF unit and crossover network. Kit £4.18.0 incl. P.T. Walnut veneered, Fully finished cabinet, kit £8.18.0. TOTAL PRICE KIT £13.16.0 incl. P.T.

# HOTEL, LOND

Concurrent with the Audio Fair. MARCH 30th — APRIL 2nd. 11 a.m.—9 p.m.

SD-1

Vertical

SLIM-LINE

finished

fully



# **MULTIPLEX DECODER SD-1**

For receiving Stereo FM. Convert your existing FM Mono receiver to stereo with this low cost, self powered unit. Fully transistorised. Kit £8.10.0 Assembled £12.5.0

Styled to match British Heathkit models.

SPEAKER SVOTEWAIR

HI-FI SPEAKER SYSTEM.

'in the white". Two speakers.

without legs, Kit £11.17.6 incl. P.T.

SYSTEM,

SSU-1. Ducted-port bass reflex cabinet

horizontal models with legs, Kit £12.12.0

walnut veneered cabinet for faster construction. Special 12" bass unit and

"AMATEUR" EQUIPMENT 80-10m TRANSMITTER,

Power inputs 75W. C.W., 60W peak CC phone. Output 40W to aerial. Provision for VFO.

Kit £29.19.0 Assembled £41.8.0



Kit £39.6.6 Assembled £52.10.0



Kit £81:10:Q Assembled £106.15.0



DX-40U



RA-1

COMMUNICATIONS TYPE RECEIVER. Model RG-1. A high performance, low cost receiver for the discriminating listener. Frequency coverage: 600 kc/s-1·5 Mc/s and 1·7 Mc/s-32 Mc/s.

Kit £39.16.0 Assembled £53.0.0





HM-11U

TX is being transferred efficiently to radiating antenna. Kit £8.10.0 Assembled £10.15.0

OUTSTANDING "AMATEUR" EQUIPMENT A wide range of American Amateur SSB equipment is now available in the U.K. Why not send for full details of range, for example:

FILTER TYPE SSB TRANSCEIVERS Models for 80, 40 or 20 metre bands. Model HW-12 (80M) £62.10.0 kit.
Model HW-22 (40M) £61.0.0 each kit. Model HW-32 (20M) ∫ price inc. duty, etc.



80M Transceiver HW-12

# SPEAKER SYSTEMS





Berkeley

4" mid/high frequency unit. Range 30-17,000 c/s. Size 26" x 17" only 7% deep. Range Modern attractive styling. Excellent value. Kit £19.10.0 Assembled £24.0.0 COTSWOLD SPEAKER SYSTEMS.

Outstanding performance for price.

MFS: Size 36" x 16½" x 14" deep.

Kit £25.12.0 Assembled £33.17.0

STANDARD: Size 26" x 23" x 14½" deep.

Kit £25.12.0 Assembled £33.17.0

SEND FOR THE LATEST FREE CATALOGUE

Deferred terms available in UK over £10 Prices quoted are Mail Order prices, retail prices in general 5/- extra.

DAYSTROM LTD. Dept. P.W.—4
GLOUCESTER

To DAYSTROM LTD. Gloucester. Tel. Glos. 20217.
Please send me models
Please send me FREE HEATHKIT CATALOGUE.
NAME
ADDRESS VI.TIT. R
DEPT P.W.A



# ABSORBING EXCITING!

Unique and brilliantly simple. Hundreds of educational establishments—Universities, Technical Colleges, Schools, the Armed Forces—are already using Radionic for electronic instruction. Enthusiastic owners range from 9 to 82 years of age.

Selected by the Council of Industrial Design for all British Design

Centres. Featured in Sound and Television broadcasts.

The system is beautifully engineered from top quality British components. No The system is beautifully engineered from top quality British components. No soldering. No mains. No prior knowledge needed. Simply arrange components on perforated transparent panel, position brass connecting strip underneath fix with 6BA nuts and circuit works with full efficiency. You can then dismantle and build another circuit. Your results are guaranteed by our Technical Department and News Letter Service. All parts available separately for conversion or expansion of sets.

(Plus P.T. increases of 1/8; 1/11; 3/1; 4/2d respectively.)

Full details from:

# RADIONIC PRODUCTS LIMITED STEPHENSON WAY, THREE BRIDGES

CRAWLEY, SUSSEX


Tel. CRAWLEY 27028

# RADIO & ELECTRONIC CONSTRUCTION SYSTEM



A No. 4 SET and 6-TRANSISTOR SUPERHET






Theoretical Circuit


Practical Layout

(Trade Enquiries invited) Our 'E' Series of basic electronic circuits is available separately. Send for details of E/508 our do-it-yourself computer



# Eddystone HIGH PERFORMANCE RECEIVERS





# EC 10 ALL TRANSISTOR COMMUNICATIONS RECEIVER

Excellent reception on medium and shortwaves (545-10 metres) including marine coastal and six amateur bands. The Eddystone tuning mechanism, free from backlash, includes an accurate logging scale. Powered by U2 batteries. £48.0.0



# EB 35 ALL TRANSISTOR BROADCAST RECEIVER

A versatile all-band receiver covering long, medium and shortwaves and interference-free VHF programmes. Can be used as a radio tuner with a hi-fi system, as a record player amplifier or with a tape recorder. Powered by U2 batteries. £60.6.3

An internally fitted AC mains unit can be supplied for these receivers

# **Eddystone Radio Limited**

Eddystone Works, Alvechurch Road, Birmingham 31 · Telephone: Priory 2231 · Cables: Eddystone Birmingham · Telex: 33708

LTD/ED18

Perhaps you will be as surprised as the pundits when you hear the facts\* about the BSR C1 ceramic cartridge "... another milestone on the public right-of-way to high fidelity"—said *The Gramophone*.

You could even be surprised to know that the BSR UA70 manual/automatic turntable unit is fitted with such a splendid cartridge and that its all round performance is equal to such high standards. But maybe not . . . you could be one of those sensible people who knew all along that BSR don't just make a lot of autochangers but a lot of *very good* autochangers.

\*If you'd like to read the independent test reports write to Arthur Nicholls at:

BSR Limited, Monarch Works, Old Hill, Staffordshire.



for better sound reproduction

# BSR UA70 SPECIFICATION

Turntab

Wow Less than ·2% Flutter Less than ·06%

Long term speed variation

Less than -5% (mains voltage  $\pm 10\%$ )

Rumble (ref.1kHz) — 29 dB

Pick-up arm

Counterbalanced lightweight arm with calibrated tracking pressure control, integral cueing device and automatic lock.

Tracking pressure (depending on cartridge) 2 grams. min.

Cartridge

The now famous C1 ceramic

Compliance  $5.2 \times 10^{-6}$  cm/dynes

Frequency response 20-15,000 Hz ± 2dB

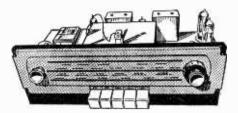
Standard UA70 player £12.18.3\*

C1 Ceramic Cartridge

sapphire stylus £2. 7.0\* diamond stylus £3. 1.9\*

\*Inc. P.T. surcharge

#### BRAND NEW AM/FM (V.H.F.) RADIOGRAM CHASSIS AT £15.15.0 (Carriage Paid)



Chassis size 15 x 6½ x 5½in. high. New manufacture. Dial 14½ x 4in. in 2 colours; predominantly cream. 200-280v. A.C. only. Pick-up Ext. Speaker. Ae., E. and Dipole Sockets. Five push-buttons—LW, MW, BV, FM and Gram. Aligned and tested. O.P. Transformer Tone control 1000-1900M; 300-550M; 88-98 Mc/g. 6-77 Mc/s. EZS6 rect.; ECRIS, EFS9, EABC80, ELS4, ECC85,

201-200m, 63-96 mc/s, 6-17 mc/s, Eggo text., ECRO1, Eres, EAD-60, ELCo, 3-ohm speaker required. 9 x 6im. ELLIPTICAL SPEAKER, 20/- to purchasers of this chassis. TERMS: (Chassis). 25.5.0 down and 5 monthly payments of 22.5.0. Total H.P. price, 216.10.0. Cheap Room Dipole for V.H.F., 12/6. Feeder 6d. per yard. Circuit diagram 2/6. Carriage to N. Ireland, 20/- extrs.

NEW 6 PUSH-BUTTON STEREOGRAM CHASSIS, M.W.; 8.W.1; S.W.2; V.H.F., Gram: Stereo Gram. Two separate channels for Stereogram with balance control. Also operates with two speakers on Radio. Chassis size: 15 x 7 x 461in. high. Dial cram and red. 15 x 3in. 190-550M; 18-51M; 50-187M; VHF 86-100 Mc/s. Valves: ECCS5, ECRIB., EFS9. 2 x ECLS6, EM94 and Rect. Price 213.18.0, carr. paid or 28.18.0 deposit and 5 monthly payments of 56/6. Total H.P. price 220.16.6. Cream moulded securcheon included.

#### TAPE AMPLIFIER FOR MAGNAVOX TAPE DECKS - 2 or 4 TRACK (4 TRACK 25/- EXTRA)

Chassis 12½ x 5½ x 4½ in. high. Pisstic front panel "gold" finish—12½ x 4½ in. 200-250
A.C. Record/Playback amp. switch; Off/On-Tone; Vol/Mic; Vol/Gram; Mic. Input;
Gram. Input; Monitor; Speaker Bockets. Valves 6BR7; 12AX7; EMS4; ELS4; 6X4
Separate power pack. Complete amp. and power pack, 58.17.6, 6f. P. & P.). Rexine
covered cabinet (tan) 15½ x 17 x 9½in. high with sloping front for amp; complete
with two tweeter speakers, and special adapting brackets for Magnavox Deck—
85f- (8/- carr.) 3 speed Magnavox 2 track tape deck £10.17.6; 4-track £12.15.0.
Complete Recorders (with speed compensation) 2-track £29; 4-track £32 (carr. 25/-).
Worth £10 more on normal retail prices.

# The SUPER LONG & MEDIUM WAVE TRANSISTOR RADIO



#### TRANSISTORS AND DIODES

OC26, 7/6; OC44, 3/6; OC45, 3/6; OC71, 3/-; OC72, 4/-; OC81, 3/6; OC81D, 3/6; OC82, 8/-; OC83, 3/6; OC169, 8/-; OC170, 7/-; OC171, 8/-; OC172, 8/6; AC127, 7/6; AF115, 8/6; AF116, 8/-; AF116, 8/-; AF116, 7/6; AF119, 7/6; WG4B, 9d.; OA81, 2/6; OA79, 2/6; OA85, 3/6; BY100, 4/-. Post 4d. any quantity.

#### STEREO-AMPLIFIER 2 x 4 WATT

Valves ECC83, 2 x EL84, on printed circuit approx. 4 x 4in. Neg. feed back. Controls (vol. or tone) on separate panel, 6† x 2in. Separate power pack with rect., double wound mains trans., connection socket, etc. Supplied fully wired and tested with two O.F. transformers for 3-ohm speakers, only \$5,10.0 (7/6 P. & P.). Two speakers, 8in., 3-ohm for 20/- each, post paid, if ordered with above Amp.

BATTERY ELIMINATOR.  $5\frac{1}{2} \times 4\frac{1}{2} \times 2\frac{1}{2}$ in. for 90 v. H.T. at 20mA and 1.5 v. at up to 250mA. Fully built, 55/- carriage paid.

# GLADSTONE RADIO

66 ELMS ROAD, ALDERSHOT, Hants.

(2 mins. from Station and Buses)
CLOSED WEDNESDAY AFTERNOON
CATALOGUE 6d.
Bulk enquiries invited for Export.

# For quick, easy faultless soldering





Easy to use and economical. Containing 5 cores of non-corrosive flux, instantly cleaning heavily oxidised surfaces. No extra flux required. Ersin Multicore Savbit Alloy reduces wear of copper soldering iron bits.



## SIZE 5 HANDY SOLDER **DISPENSER**

Contains 12 ft. of coil 18 s.w.g. Ersin Multicore Savbit Alloy. Quick and easy to use. 2/6 each



**NEW SIZE 15** 21 ft coil of 60/40 Alloy, 22 s.w.g. in

a dispenser, Ideal for small components, transistors. diodes, etc.

3/- each



# Ideal for home constructors.

Contains 102 ft. of 18 s.w.g. Ersin Multicore Savbit Alloy on a plastic reel. 15/- each (Also available in other sizes)



#### **BIB MODEL 8** WIRE STRIPPER AND CUTTER

Strips insulation without nicking the wire, cuts wire and splits plastic twin flex. Plastic cushionea handles. 8/6 each

From Electrical or Hardware shops. If unobtainable write to: MULTICORE SOLDERS LTD., Hemel Hempstead, Herts. M29 C

# VALVES SAME DAY SERVICE

# **NEW! TESTED! GUARANTEED!**

Aldershot 22240

SETS 1R5, 185, 1T4, 384, 3V4, DAF91, DF91, DK91, DL92, DL94. Set of 4 for 18/9, DAF96, DF96, DK96, DL96, 4 for 24/8

			0,01			
LA7GT	7/6	10C2 11/6	DH81 12/6	EF97 7/6	PEN383 9/6	UCH81 6/-
1H5GT	7/3	10F1 9/9	DK32 7/9	EF183 6/9	PFL20014/-	UCL82 7/-
1N5GT '	7/9	10P13 8/6	DK91 5/6	EF184 6/-	PL36 9/3	UCL83 8/9
1R5 5	5/6	12AT7 3/9	DK92 8/-		PL81 6/9	UF41 8/-
	4/9	12AU6 4/9	DK96 6/6	EL41 8/6	PL82 6/6	UF80 7/-
185 8	3/9	12AU7 4/9	DL33 6/9	EL42 7/9	PL83 6/-	UF89 5/9
1T4 2	2/9	12AX7 4/9	DL35 5/-	EL84 4/9	PL84 6/3	UL41 8/9
3A5 '	71-	12K7GT 3/6	DL92 4/9	EL95 5/-	PL500 13/6	UL44 20/-
3Q4 4	5/6	12K8GT 7/9	DL94 5/6	EM80 5/9	PL801 7/6	UL84 5/9
384 4	4/9	20F2 10/6	DL96 6/-	EM81 7/3	PX 25 7/9	UY21 8/9
3V4 4	5/6	20L1 14/-	DY86 6/6	EM84 5/9	PY31 6/6	UY41 4/9
5U4G 4	4/6	20P1 9/-	DY87 6/6	EM87 6/6	PY32 8/6	UY85 4/9
5V4G 7	7/9	20P3 9/-	EABC80 6/-	EY51 6/8	PY33 8/6	VP4B 11/-
	5/	20P4 13/6	EAF42 7/6	EY86 6/-	PY80 5/3	VP1321 21/-
5Z4G '	71-	25U4GT11/6	EB41 4/-	EZ40 6/3	PY81 5/3	W76 3/6
	9/6	30C15 10/6	EB91 2/3	EZ41 6/6	PY82 5/-	W77 2/9
6AL5 S	2/3	30C17 11/6	EBC33 7/-	EZ80 4/6	PY83 5/9	Z77 3/6
	3/8	30F5 9/9	EBC41 7/9	EZ81 4/6	PY88 7/3	Transistors
6AQ5 £	5/6	30FL1 10/6	EBF80 6/-		PY800 6/6	AC107 10/-
	41-	30L15 11/-	EBF89 5/9	KT61 6/6	P¥801 6/-	AC127 7/6
6BA6 4	4/B	30L17 12/-	ECC81 3/9	N18 5/6	R19 7/6	AD140 15/6
6BE6	4/3	30P4 11/8	ECC82 4/9	N78 14/9	R20 12/9	AF102 18/-
	B/9	30P12 9/9	ECC83 7/-	PC86 9/-	U25 9/-	AF115 6/9
6BW6 7	7/3	30P19 11/6	ECC84 6/3	PC88 9/-	U26 8/9	AF116 6/9
	7/9	30PL1 12/9	ECC85 5/6	PC97 5/9	U47 8/6	AF117 5/-
6F13 8	3/6	30PL1311/9	ECF80 7/6	PC900 8/9	U49 9/6	AF118 13/6
	9/-	35L6GT 6/8	ECF82 6/9	PCC84 5/6	U52 4/6	AF124 9/-
6F23 \$	9/9	35W4 4/6	ECF86 9/-	PCC89 9/9	U78 3/6	AF125 8/6
	1/6	35Z4GT 4/6	ECH35 6/-		U191 10/6	AF126 8/-
6K8G 4	4/3	85A2 5/9	ECH42 9/-	PCF80 6/6	U301 11/9	AF127 8/-
6K8GT 7	7/6	185BT 20/-	ECH81 5/-	PCF82 6/-	U801 16/3	OC22 17/6
6L18 7	7/6	6063 12/6	ECH84 8/6	PCF86 8/3	UABC80 5/9	OC25 9/6
6Q7G 5	5/8	AZ31 9/-	ECL80 6/-	PCF800 10/6	UAF42 7/9	OC26 6/9
6V6G 8	8/6	B36 4/6	ECL82 6/3	PCF801 8/9	UBC41 6/9	OC44 4/3
6V6GT 6	3/6	B729 10/-	ECL86 7/9	PCF802 9/6	UBF80 6/-	OC45 3/3
	3/6	DAC32 7/3	EF39 3/9		UBF89 5/9	OC71 3/6
	5/9	DAF91 3/9	EF41 6/8	PCL82 6/9	UBL21 9/-	OC72 4/9
	0/9	DAF96 6/-	EF80 4/9	PCL83 8/6	UC92 5/6	OC75 5/9
	71-	DCC90 7/-	EF85 5/-	PCL84 7/6	UCC84 7/9	OC81 3/6
	9/6	DF33 7/9	EF86 6/8	PCL85 8/3	UCC85 6/6	OC81D 3/6
	8/9	DF91 2/9	EF89 5/-	PCL86 8/6	UCF80 8/3	OC82 5/9
7H7 5	5/6	DF96 6/-	EF91 3/6		UCH21 9/3	OC82D 5/6
	8/8	DH77 4/-	EF92 2/9	PEN36C15/-	UCH42 8/9	OC170 5/8

# READERS RADIO

85 TORQUAY GARDENS, REDBRIDGE, ILFORD, ESSEX. **CRE 7441** 

Postage on 1 valve 9d. extra. On 2 valves or more, postage 6d. per valve extra. Any Parcel Insured against Damage in Transit 6d. extra.

# JOYSTICK VEAL TURNS PRO!

# History repeats itself!

Throughout the development of radio communication the keen private experimenter has contributed largely to the advance of our science. The amateurs of the thirties pioneered reliable shortwave transmission and reception. Basic theories and their practical application are to this day hatched in the fertile minds of ingenious men who are the leading amateurs of our time.

The Joystick Aerial System can now be regarded as the perfect example of a purely amateur development "turning professional". Thousands of Joystick variable frequency aerial systems have been sold. The enormous number of enthusiastic testimonials that have accumulated at the Joystick factory are now in themselves calling for a separate filing room! The continuing success of the VFA has not only spread right round the world but has finally penetrated the barrier of professional and official circles. Professional bodies in the USA, Europe, Africa and the Far East have ordered VFA systems for operational use and for experimental work. Security forbids the whispering of names but clearance has been given to mention the Nigerian Police and an Australian fire control organisation.

In the Scottish fishing boats which have installed the system, communication with other ships and shore stations has become considerably more reliable over difficult paths.

This VFA system is a remarkable invention and its unique quality of high performance at any selected frequency from 1 M/c to 30 M/cs—particularly from difficult locations—has radically changed the attitude of both the licensed amateur and the shortwave listener towards their aerial problems.

Each Joystick VFA system is complete with a Joymatch matching unit suitable for each type of operation.

Hundreds and Hundreds of terrific testimonials may be seen at the Joystick Office—the selection shown here will prove the point.

PAUL B. AUFENUST G10513—"Very satisfied—very FB antenna, the first call I heard on it was LA9MI/P Jan Mayen Islands!! R5S9."


C. W. BLAY, HULL—"Excellent results on all bands, when using A.T.U. Thank you for your prompt attention to my order."

F. G. MARSHALL, NEWCASTLE-ON-TYNE— "Satisfied—JOYSTICK is propped against wall in corner of room."

R. CHALMERS, G3SXO/A—"1 am satisfied with the performance of my JOYSTICK, ALL TRAN-SISTOR I.O.W. TOP BAND STATION."



Joymatch Type 2A—General medium wave coverage extending over short wave spectrum.



Joymatch Type 3A—General short wave coverage for SWL. Bandswitched for amateur bands. Joymatch Type 4—(similar to Type 3A). For transmission and reception. Bandswitched on 160—10 metres.



Joymatch Type 4RF—For transmission and reception on 160— 10 metres. Includes RF meter for peak efficiency.



Joymatch Type 3—General shortwave coverage SWL (Junior model).

You cannot afford to ignore the potential of the Joystick VFA. The system is simple to use—the Joystick VFA will clip to a chimney, tree or mast, can be laid upon a pelmet, stood in the corner of a room, will even give a good account of itself in a basement

Mobile Joystick systems are available and a new marine model has been introduced for the nautical types!

You are strongly recommended to contact the Joystick factory immediately (or one of our agents) for a brochure with full details.

U.K. Agents: G. W. Smith & Co. (Radio) Ltd., 3 Lisle Street, London, W.C.2. Stephens-James Ltd., 70 Priory Road, Liverpool, 4. Chas. H. Young, 170/172 Corporation Street, Birmingham, 4. R.S.C. (Manchester) Ltd., 326 Argyle Street, Glasgow, C.1 (and all branches) or ask your local dealer.

Overseas: France: Vareduc-Cominex, 2 Rue Joseph-Riviere, Paris, Courbevoie, France.

Scandinavia: Permo, Nygaardsgaten 42, Fredrikstad, Norway. West Germany: Ing. Hannes Bauer, 86, Bamberg, Hornthalstrasse, 8, Stotz & Goessl, 8 Munchen 15, Bayerstrasse 3, and World Wide Agencies.

ΡΑΙ	RTR	IDG	E FI	FC:	TRN	MIC	S I	Tn	1
Post	this	coup	on in	the	morn	ing—	-with	out	fail!
								_	

					-
Caister	House,	Prospect	Road,	Broadstairs,	Kent

NAME	 						С	а	11	Si	ig	n	١.			
ADDRESS																

 	_																		

.S. Patent No. 3274600. S. Africa Patent No. 63/4389. U.K. and World Patents applied

# Litesola

# SOLDERING INSTRUMENTS

With re-styled nylon moulded handles

SEVEN SIZES from 10 WATTS to 55 WATTS

REPLACEABLE BITS, COPPER & PERMATIP

EXCELLENT TEMPERATURE REGULATION.

COOL, UNBREAKABLE HANDLE

RAPID HEATING

SIMPLE SERVICING

ALL VOLTAGES

LOW COST

instruments are compact and nicely balanced. Bits are spring-collet mounted for firmness and easy removal. Copper bits are standard; in sizes from  $\frac{3}{32}$ " to  $\frac{13}{32}$ " dia. PERMATIP bits are slightly slower, but eliminate bit face wear. LITESOLD elements are encased in specially pre-oxidised wire for constant temperature regulation from new-less glamour but honest design, also apparent in the simple, unbreakable handle, with the element unit secured by two self-tapping screws (servicing couldn't be easier) and firm, spring-on clip. LITESOLD hollow-spindle construction prevents heat loss into the handle (which DOES stay cool) and improves performance. Useful LITESOLD accessories include HEAT GUARDS for elements, and BENCH STANDS. BITLOOS anti-seize compound really does prevent bits sticking. Available in 2-oz. tubes.

Free details of the whole wide range of LITESOLD and ADAMIN soldering equipment in brochure SP10.


# LIGHT SOLDERING DEVELOPMENTS LTD.

28, Sydenham Road, Croydon, Surrey

Telephone: CROydon 8589 and 4559

LITESOLD

## LATEST RADIOGRAM CABINETS £9.10.0

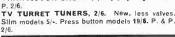


Superbly made and styled in Veneered English Walnut

Lift-up lid to changer and record storage compartment Position 8 x 5in, twin Speakers Dimensions: 40 x 16½ x 15½ in. Legs 1 gn. Carr. 30/-Other Models-Send for list

RECORD PLAYER CABINETS, 49/6. Latest designed covered cabinets. Takes any modern Auto-changer. P. & P. 7/6. TRANSISTOR CASES 19/6 91 x 61 x 31in. P. &

Slim models 5/+. Press button models 19/6. P. & P.



# 17in.—£11.10.0

3 Star Guarantee ★ Tube ★ Valves ★ Components Carr. 30/-

FREE ILLUSTRATED LIST OF TELEVISIONS 17"-19"-21"-23" WIDE RANGE OF MODELS SIZES AND PRICES DEMONSTRATIONS DAILY

TWO-YEAR GUARANTEED TUBES 100% REGUNNED 14In.-69/6 17in.-89/6 21in. and ALL SLIMLINE TUBES 99/6

Carr. 10/6
EX MAINTENANCE TESTED TUBES 17in.-35/- 14in.-15/-Carr. 5/- (not slimline)



TWO-YEAR GUARANTEE

**EX-RENTAL TELEVISIONS** 

DUKE & CO. (LONDON) LTD.

621/3 Romford Road. E.12 ILF 6001-2-3

	TRANS	ISTORS	
OC23	10/-	OC82	3/6
OC25	9/6	OC82D	3/6
OC26	9/6	OC84	5/6
OC28	11/-	OC169	4/6
O C35	12/6	OC170	4/6
O C36	12/6	OC171	6/-
OC38	12/6	OC200	7/6
OC44	3/6	A C126	3/6
OC45	3/6	AC127	3/6
OC46	4/-	A C100	2/6

OC70 3/6 AD170 15/-OC71 3/6 AF114 5/3 OC72 3/6 AF115 5/-OC75 3/6 OC76 AF116 5/-AF117 4/6 OC78D AF118 4/6

OC81 D O A 81 3/6 2/6 C.W.O., P.P. 2/- In £. Min. 1/-.

AF119

4/6

3/6

3In. Standard		150ft.	3/11
			4/11
3in. Standard		22511.	4/11
3≟In. Triple Play		600ft.	12/6
5in. Standard	-	600ft.	10/-
5In. Long Play		900ft	14/6
5in. Double Play		1200ft.	15/6
5∄in. Long Play		1200ft.	16/-
5%in. Double Play	٠	1800ft.	22/6
7in. Standard		1200ft.	17/6
7in. Long Play	60	1800ft	22/0
7In. Double Play		2400ft.	25/-
Four of the tapes of	or n	ore are po	st free
otherwise	pos	stage 1/6.	
SPO	0	LS	
3in. spool 1/-		5≩In. spool	2/-
31in. spool 2/3		4in. spool	2/3
5in. spool 2/6		7in. spool	1/6

## INTERCOM/BABY ALARM

Modernise your home or business with this new all transistor Intercom consisting of one master and one sub. Complete with all leads, battery and full instructions. Usually 5 gns.

Our Price 49/6. P.P. 2/-.


# listed are cash with order. TEST METERS

Pocket Test Meter D14 Specifications: DC voltage 0-15 -150-1,000 volts (1,000 R/V). AC voltage 0-15-150-1,000 volts (1,000 R/V) DC current 0-150 milliamperes. Resistance 0-100 K $\Omega$ . Size: 57 x 93 x 30mm. Net weight 108 g. Only 39/- Carr. 2/-

Send 3d. stamp for catalogue containing

Hi-Fi, Transistor Radios, Microphones, Autochangers, etc. to: MOORDOWN RADIO LTD., 941 WIMBOURNE RD., MOORDOWN, BOURNEMOUTH. Tel 59866

# QUALITY



# ANOTHER CODAR TRIUMPH!

THE CR.70A COMMUNICATION RECEIVER.

THE CR.70A COMMUNICATION RECEIVER.

This completely new receiver sets a new high standard for performance and finish unequalled at the price, and is a worthy addition to the outstanding range of CVDP AR quality communication of the price of the communication of

25mA at 200v. H.T. and 6.3v. 1 amp L.T. for other accessories 27.4.0. Cart. 4/6.

CODAR "Q" MULTIPLIER MODEL R.Q.10. For use with any superhet receiver with an 1.F. between 450 and 470 Kc/s. Provides considerable increase in selectivity for either peaking or rejecting a signal on AM, CW, or SSB, BFO. Size 8/4 x 5 x 4/m. Power requirements 180-250v. H.T. at 5mA 6.3v. .3 amp L.T. Ready built complete with cables, pluss and instructions. 26.15.0. Carr. 4/6. MODEL R.Q.10X. Self powered version for 200-250v. A.C. and also provides 25mA at 20v. H.T. and 6.3v. 1 amp. L.T. for other accessories 25.8.0. Carriage 4/6.

CODAR A.T.5, 12 WATT 2 BAND TRANSMITTER. The newest most compact transmitter for fixed or mobile use on 160-80 metres. "The tiny TX with the BIG voice". Size only 8/4 x 5 x 4/m. (Base area 1s less than two-thirds of this page!) High stability new type calibrated VFO, 18-20 Mc/s and 3.5-3.8 Mc/s (up to 4 Mc/s export). Air-spaced CODAR COIL Pi-net output, P.A. Plate current meter plus neon indicator. Plate-Screen modulator. AM/CW switch and Panel key jack, Plus change over for 6-2 UKR SEPET Supp. Keady built 26.10.0. Card 23v. Solid state for Mobile use, complete with all Transmit/Receive changeover switching available.

Receive changeover switching available.

CODAR-KIT CR.454K MAINS T.R.F. SHORT-WAVE RE-CEIVER. World wide reception—North and South America. Russia. India, Australia, Far East, Amateurs, Shipping, etc. \$5 sperate electrical bandspread. \$\psi\$ slow motion vernier drives \$\psi\$ LOY Ross Dolysbyrene 101-10. 1018, factory aligned rives \$\psi\$ LOY Ross Dolysbyrene 101-10. 1018, factory aligned \$\psi\$ to the loss Dolysbyrene 101-10. 1018, factory aligned \$\psi\$ to the loss Dolysbyrene 101-10. 1018, factory aligned \$\psi\$ to the loss Dolysbyrene 101-1018, factory aligned \$\psi\$ to the loss of th

Send 6d, in stamps for illustrated leaflets of the Coder range

H.P. terms available

World-Wide Mail Order Service



BANK HOUSE, SOUTHWICK SQUARE SOUTHWICK, SUSSEX. Tel. 3149


G3HGO

Canada: Codar Radio of Canada, Tweed, Ontario

# VIKING TRANSISTOR

# 40-50 WATT AMPLIFIER

OPERATING INSTRUCTIONS
GENERAL, An extremely reliable lightweight amplifier capable of giving 40-50 watts of
undistorted sound, made possible by the use of the latest
semi-conductors
of the latest
terminates which accurawhich ensure and techniques



semi-conductors (transistors) and techniques which ensure space-age reliability under the most rugged conditions. It is designed as a general purpose amplifier particularly suitable for use with musical instruments that require exceptionally high treble response (not recommended for Bass Guitar). Tremolo facilities are available on Channel 1 only. INPUTS—CONTROLS—CHANNEL 1 (Tremolo): this contains two high gain input jack sockets controlled by Volume Control 1 which is mounted directly above the two sockets marked tremolo. BASS 1: gives a controlled boost to the lower frequencies on Channel 1 only. TREBLI: gives a controlled boost to the high frequencies on Channel 1 only. TREBLI: gives a controlled boost to the high frequencies on Channel 1 only. TREBLO this operates on Channel 1 only and the variations of intensity and speed of the Tremolo beat is adjusted by the controls DEPTH and SPEED. A socket is provided in the rear of the amplifier so that the Tremolo may be switched on and off by the use of a footswitch plugged into the socket. If you wish the Tremolo to be used without the footswitch, this is possible as the footswitch is only used to short out the effect. INPUTS AND CONTROLS—CHANNEL 2 (Normal): this contains two high gain input jack sockets controlled by Volume Control 2 which is mounted directly above the sockets marked Normal. TREBLE: gives a controlled boost to the treble frequencies on Channel 2 only. MAINS VOLTAGE: fully adjustable, 200-250 volts, A.C. 50 cycles, POWER OUTPUT: 40-50 watts sine wave British rating. Very little distortion. OUTPUT IMPEDANCE: 3 ohms. Price 21 gns. plus f1 postage and packing.

WOLSEY U.H.F. AERIAL AMPLIFIER, two stage, gain 23 dB, noise factor 8 dB, power consumption 6 mA at 14 volts. Two AFI86 tran-

postage and packing.

WOLSEY U.H.F. AERIAL AMPLIFIER, two stage, gain 23 dB, noise factor 8 dB, power consumption 6 mA at 14 volts. Two AFI86 transistors, complete with built-in power supply in metal case, list price 9 gns., our price 4½ gns. plus 2/6 postage and packing.

MAINS TRANSFORMER, primary 200/250 volt, eccondary 425/425 volt. 250 mA, 6.3 volt 4 amp, 5 volt 3 amp; fully shrouded, chassis mounting. Price £2.5.0 plus 7/6 postage and packing. Auto transformer step-up-step-down, 240/110 volt 400 watt. Price £1.5.0 plus 7/6 postage and packing.

MAINS TRANSFORMER 200/250 volt, secondary 250/250 volt, 70 mA, 63 volt, 3 amp drop through. Price 12/6 plus 4/6 postage and packing. Elac 10 inch, 10,000 lines ceramic magnet, 3 or 15 ohms, 7 watt, £1.9.6 plus 4/6 postage and packing.



# POCKET MULTI-METER

Size  $3\frac{1}{4} \times 2\frac{1}{4} \times 1\frac{3}{4}$  in. Meter size  $2\frac{1}{4} \times 1\frac{3}{4}$  in. Sensitivity 1000 O.P.V. on both A.C. and D.C. voits. 0·15, 0·150 0·1000 D.C. current 0·150mA. Resistance 0·100k  $\Omega$ . Complete with test prode, battery and full instructions. 42/6. P. & P. 3/6. FREE GIPT for limited period only. 30 wat Electric Soldering Iron value 15/- to every purchaser of the Pocket Multi-Meter.

#### 40W FLUORESCENT LIGHT KIT



JORESCENI LIGIT. ... 12in. x 12in. Incorporating UEU Choke size of M. A 1111.

2 bi-pin holders, betarter and starter-holder. P. & P. 5/6.

Similar to above: 80W. Fluorescent Light Kitt incorporating GEO choke size 114n. X 14n. X 14n

# 3 to 4 Watt AMPLIFIER

3-4 watt Amplifier built and tested. Chaesis size 7 x 3½ x 1in. Separate bass, treble and volume control. Double wound mains transformer, metal rectifier and output transformer for 3 ohms speaker. Valves ECC81 and 6V6. \$2.5.0 plus 5/6 p. & p. The above in Kit Form, £1.14.6 plus 5/6 p. & p.



"MUSETTE" 6-Transistor Superhet Portable Radio

"MUSETTE" 6-Transistor S
★2½ Speaker. ★ 6 Transistor Superhet Output 200mW. ★ Plastic Cabinet
in red, size ½½ x 3′ x ½ and gold
speaker louvre. ★ Horizontal Tuning
Scale. ★ Ferrite Rod Internal Aerial.
★ IF 460 ke/s. ★ All components
Ferrite Rod and Tuning Assembly
mount on printed board. ★ Operated
from PP3 Battery. ★ Fully comprehensive instructions and point-to-point
wiring diagram. ★ Printed Circuit
Board. ★ Tunable over medium and
long waveband. ★ Car aerial and
earpiece socket. long waveband earpiece socket.



Price 39/6d. inc. carrying strap. Circuit Diagram 2/6 free with parts. P. & P. 3/6 carrying


# RADIO & TV COMPONENTS (Acton) LTD 21c High Street, Acton, London, W3

Shop Hours 9 a.m.—6 p.m. Early Closing Wednesday
Goods not despatched outside U.K. Terms C.W.O.
All enquiries Stamped Addressed Envelope

# MULTIPLEX DECODER

# For receiving Stereo FM

Now is your chance to benefit in full from the Now is your chance to benefit in full from the new B.B.C. stereo transmissions with our Multiplex Decoder. Design features: Highly efficient Mullard vinkor pot cores. Two semi-conductor diodes. Double purpose valve. Printed circuit type construction high input impedance. Specification: Cross talk minus 26 dB at 1 kg/s. Input requirements 0:5—1.5 RMS. Stability plus or minus 0:1%. Voltage requirements H.T. 190—250 volts. D.C. at 5 mA, heaters 6:3 volts. A.C. at 300 mA. Belf powered unit shortly available, price to be announced. Slze 5½" x 3½" x 1". Fully bullt and tested.



Price £4.4.0 P .& P. 3/-



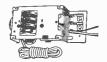
Type E MOTOR Small A.C. mains motor 230/250 volts complete with gearbox, 6 r.p.m. Price 15/- plus 4/- P. & P. Similar to above motor but without gearbox. Price 9/6 plus 3/- P. & P.

#### Silicon Rectifiers

250 v. P.I.V. 750 milliamps. Six for 7/6, Post paid.

#### TRANSISTORISED 13 WATT **AMPLIFIER**

comprising 2AC 128, 20C 75 and 2 AA129 separate bass and treble volume controls. Complete with Power Supply AC mains 240 v. Size  $7\frac{1}{2}'' \times 3\frac{3}{2}'' \times 2''$ . Price 50/- plus 2/6 P. & P.



#### POWER SUPPLY KIT A.C. MAINS 200-250 V

Incorporating "C" core type mains transformer, full wave metal rectification and smoothing condenser. Smooth output 250 v. 250mA and 6.3v. 4 amp. for Heaters. 25/-. P. & P. 9/6.



#### FIRST QUALITY P.V.C. TAPE

7 7								
*	53″	Std.	850ft.	9/-	5"	L.P.	850ft 10/6	
							600ft 10/6	
<b>%</b>	3"	L.P.	240ft.	4/-	5"	T.P.	1800ft 25/6	
<sup>*</sup>	517	L.P.	1200ft.	11/6	53"	T.P.	2400ft 32/6	
_	7"	L.P.	1800ft.	18/6	7"	T.P.	3600ft 42/6	
	54"	D.P.	1800ft.	18/6	4"	T.P.	900ft 15/-	
P	& P. o	n each	1/6, 4 0	r more po	st fr	ee.	•	

#### EXTRACTOR FAN



AC Mains 230/250 v. complete with pull switch. Size 6" x 6" x 4". Price 27/6 4" plus P. &

# **DODRBELL** Complete

with mains transformer 240 v. AC & illuminated bell push Price 12/6 plus P. & P. 5/6



## 8-watt 4-valve PUSH-PULL AMPLIFIER & METAL RECTIFIER

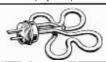
Size: 9" x 6" x 1½". A.C. Mains, 200-250V 4 valves. For use with Std. or L.P. records, musical instruments, all makes of pick-ups and mikes. Output 8 watts at 5 per cent of total distortion. Separate

bass and treble lift control. Two inputs, with controls for gram. and mike. Output transformer tapped for 3 and 15 ohm speech coils. Built and tested, £4.4.0. P. & P. 11/-, 8° x 5" speaker to suit price 14/6 plus 1/6 P. & P. Crystal mike to suit 12/6 plus 1/6 P. & P.



#### GEC KETTLE ELEMENT

3.000W WITH AUTOMATIC EJECTION 200/240 v. Size of hole required 1 ½". List Price 32/-, Our PRICE 15/-, P. & P. 1/6.



## **NEW TRANSISTORISED** SIGNAL GENERATOR

Size 5½" x 3½" x 1½". For IF and RF alignment and AF output 700 c/s frequency coverage 460 ke/s to 2 mc/s in switched frequencies. Ideal for alignment to our Elegant Seven and Musette. Built and tested. 39/6 pap 2.66 39/6 P. & P. 3/6

CYLDON U.H.F. TUNER



Complete with PC88 and PC86
Valves. Full variable tuning.
New and unused. Size 4½ x 5½ x
1½in. Complete with circuit
diagram.

35/- plus 3/6
P. & P.

Our new branch at 323 EDGWARE ROAD, LONDON, W.2 is now open Personal shoppers only. Early Closing Thursday. All orders by post to our Acton address.

# Elegant Seven Mk II A


# SPECIAL OFFER

7" x 4" P.M. Speaker at no extra charge

Buy yourself an easy to build 7 transistor radio and save at least £10.0.0. Now you can build this superb 7 transistor superhet radio for under £4.10.0. No one else can offer such a fantastic radio with so many de luxe star features.

- De luxe grey wooden size  $12\frac{1}{2}$ " x  $8\frac{1}{2}$ " x  $3\frac{1}{2}$ ".
- Horizontal easy to read tuning scale printed grey with black letters,
- High 'Q' ferrite rod aerial.
- I.F. neutralization on each separate stage. D.C. coupled push pull output stage with
- separate A.C. negative feedback.
- \* Room filling output 350 mW.
- Ready etched and drilled printed circuit board back printed for fool proof construction.
- \* Fully comprehensive instructions and point-to-point wiring diagrams.
- Car aerial socket.
- ★ Fully tunable over medium and long wave. 168-535 metres and 1250-2000 metres.
- All components ferrite rod and tuning assembly mount on printed boards.
- ★ Full after sales service.
- \* Parts list and circuit diagram 2s, 6d., free with parts.

**COMBINED PORTABLE** and CAR RADIO



Edaware Road branch: early closing Thursday

All priders by post must be sent to our Acton address.

ALL ENQUIRIES STAMPED ADDRESSED ENVELOPE OPEN 9 a.m.-6 p.m. INCLUDING SATS, EARLY CLOSING WED. GOODS NOT DESPATCHED OUTSIDE U.K. TERMS C.W.O.

## RADIO & TV COMPONENTS (ACTON) LTD LONDON 21C HIGH STREET · ACTON ·

circuit diagram 2/6 FREE with



To purchasers of 'Elegant

Seven' parts, incorporating

mains transformer, rectifier

and smoothing condenser,

A.C. mains 200/250 volts.

Output 9v 100mA. 7s. 6d.

The series will be of exceptional value in training mechanics and technicians in electricity, Radio and Electronics.

# WHAT THIS MONTH'S ENTHUSIASTIC

... I was very pleased with the set of Basic Electronics. Please send Basic Electricity . . . D.W., MARGATE

... I find them easy to follow because of their lucid and clear descriptive format ... M.V., EAST GRINSTEAD

POST NOW FOR THIS OFFER

#### TO SELRAY BOOK CO. 60 HAYES HILL, HAYES, BROMLEY, KENT

Please send me Without Obligation to Purchase, one of the above sets on 7 Days Please send me Without Obligation to Purchase, one of the above sets on 7 Days Free Trial. I will either return set, carriage paid, in good condition within 7 days or send the following amounts. Basic Electricity 70/-. Cash Price or Down Payment of 15/- followed by 4 fortnightly payments of 15/- each. Basic Electronics 82/-. Cash Price or Down Payment of 15/- followed by 5 fortnightly payments of 15/- each. This offer applies to UNITED KINGDOM ONLY. Overseas customers cash with order.

Tick set required longs ONE set allowed on free trial)

BASIC ELECTRICITY 70/-	BASIC	ELECTRONICS 82/-	
BASIC ELECTRONIC CIRC			_
BASIC INDUSTRIAL ELE		П	
BASIC SYNCHROS & SEI			
ALL PI	RICES INCLUDE PO	STAGE	
in atura			

	ALL PRICES	INCLUDE POSTAGE	
Signature		(If under 21, signature	of parent or guardian)
NAME	• • • • • • • • • • • • • • • • • • • •		BLOCK LETTERS BELOW
FULL POSTAL			BLOCK DETTERS BELOW

BRADFORD

Tel 25349 10 North Parade. (Half-day Wed.) BRISTOL 14 Lower Castle St. (Half-day Wed.) Tel. 22904

BIRMINGHAM 30/31 Gt. Western Arcade, opp. Snow Hill Station, CENtral 1279. No half-day

DERBY 26 Osmaston Rd., The Spot (Half-day Wed.) Tel. 41361

DARLINGTON 13 Post

House Wynd (Half-day Wednes day) Tel.: 68043

EDINBURGH 133 Leith Street (Half-day Wed.) Tel.: Waverley 5766

GLASGOW 326 Argyle St. (No half-day) Tel.: CITy 4158

HULL 91 Paragon Street (Half-day Thursday) Tel.: 20505

**AUDIOTRINE PLINTHS** 

for Record Playing units,
Teak finish cut for Garrard
1000, 2000, 3000, A76 Mk 2,
A760, SP25 or Goldring
GL68. Available with clear
66'- Perspex cover as illustrated
ECORD PLAYING UNITS

Ready for plugging in to Amplifier or Tape Recorder.

RP2 Consisting of Garrard SP25 fitted Goldring
CS90 high compliance ceramic Stereo/Mono
ctrge with dmnd stylus, above Only 19½ Gns.
RP3 As above but with Goldring Lenco GL68 Transcription unit and CS90 Cartridge. Normally
over £33. Terms available both units.

Carr. 15/- 26½ Gns.

SPRING CLEARANCE SALE Send S.A.E. for list of brand new lines which must be cleared. Includes Record Playing

Units, Amplifiers, Tape Decks, Cabinets etc.

AUDIOTRINE HI-FI 'SPEAKER SYSTEMS



MAIL ORDERS TO: 102 Henconner Lane, Bram-ley, Leeds 13, No C.O.D. under £1. Terms C.W.O. or C.O.D. Postage 4/6 extra under £2. 5/9 extra under £5. Trade supplied.

S.A.E. with enquiries please. HI-FI CATALOGUE NOW

AVAILABLE price 3/3 post paid. Personal shoppers welcome. Open all day Sats. except High Holborn branch

ALL LEADING MAKES OF HI-FI EQUIP. STOCKED Cash or Terms

HI-FI LOUDSPEAKER ENCLOSURES All types of pleasing modern design acoustically lined and ported and beautifully finished in light Teak or medium Walnut veneer. Credit torms

available. available.
SEC8, Size 16 x 11 x 8in. Gives pleasing results with 8in. Hi
3 Gns.



5E10. For 10in. H1-Fi speaker with provision for tweeter. Size 24 x 15 x 9in. **66.19.9**SE12. For outstanding performance with any 12in. H1-Fi speaker. Cut **8 Gns.** for tweeter. Size 24 x 20 x 10in.

FHE8. Folded Horn type. Size 27 x 16 x 10 in. Speaker with which exceptional quality can be obtained. Carr. 10/-

LEICESTER 32 High Street (Half-day Thurs.) Tel.: 56420

LEEDS 5-7 County (Mecca) Arcade, Briggate (No half-day) Tel.: 28252

LIVERPOOL 73 Date St. (No half-day) Tel.: CENtral 3573

LONDON 238 Edgware Road, W2 (Half-day Thurs.) Tel.: PAD 1629. 96 High Holborn, WC1 Tel.: HOL 9874 (Half-day Sat.) MANCHESTER (No halfday) 60A Oldham St. Tel.: CENtral 2778

MIDDLESBROUGH

106 Newport Road (Half-day Wednesday) Tel.: 47096

**NEWCASTLE UPON TYNE** 41 Blackett Street Opp Fenwicks Store (Half-day Wed.) Tel.: 21469 SHEFFIELD 13 Exchange

Street, Castle Market Bldgs. (Half-day Thursday) Tel.: 20716

HIGH FIDELITY LOUDSPEAKER UNITS

Cabinets of latest styling Satin Teak or Walnut. acoustically lined (and ported where appropriate). Credit Terms available on all units.

MINI 8 8 WATT rating. 3 or 15 ohm. Frequency response 50-13,000 o.p.s. Specially designed high flux 5in. speaker with low fundamental resonance. Teak veneered cabinet. 61 x 61 x 7in. Carr. 7/6 C479/11 The DORSET

The DORSET Size 16 x 11 x 8in. Response 45-18,000 c.p.s. Rating 10 watts. Fitted Audiotrine HF811D speaker. Impedance 3 or 15 ohms. Carr. 7/8 £7/15/0 The DORCHESTER The DORCHESTER Size 24 x 15 x 10 in. Fitted Audiotrine HF101D Speaker. Rating 12 watts. Impedance 3 or 15 ohms. Frequency Response 30-20,000 c.p.s. Carr. 15.

The BRONTE The GLOUCESTER

12 Gns.

Size 24 x 20 x 8in.

12in. High flux
12.000 line speaker.

Cross-over unit
and Tweeter.

Rating 10 watts.

Smooth response
40-20,000 c.p.s. Impedance 15 ohms.

Carr. 15/-.

Size 22 x 15 x 9in. Fitted Wharfedale Super 8 RSDD or Audiotrine HF 815D Speaker, with Roll surround and dual cone, Rating 6/10 watts. Impe-dance 3 or 15 ohms. Carr. 15/-. 12½ Gns.

Tweeters R.A. 3 ohm or 15 ohm 25/9

15 watt HI-FI TRANSISTORISED AMPLIFIER TYPE A15

with integral preamp tone control stages. Output for 3, 75, and 15 ohm spkrs. Kit includes Printed Circuit and all parts type semi-conductors. F4.12.9 Post Heat sink and full wiring instructions or with printed circuit fully wiredand tested 21/extra. Frequency Response: ±1dB 20-20.000 c.p.s. Harmonic Distortion: 0.1%. Hum and Noise: —80dB, Sensitivity: 2mV. Bass Control: +9dB to -14dB at 40 c.p.s. Treble Control: +8dB to -13dB at 10 Kc/s. Will operate from batteries giving 24v. Sultable Power Pack Kit 47/9 or ready built 69/9



R.S.C. STEREO/TEN HIGH QUALITY AMPLIFIER A complete set of parts for the construction of a unit giving 5 watts high quality output on each channel (total 10 watts). Sensitivity is 50 millivolts. Suitable all crystal or ceramic stereo heads. Ganged Bass and Treble Controls. Provision is made for use as straight (monaural) 10 watt amplifier. Valve line-up ECC83, ECC83, EL84, EL94, EL94, EL94. E

R.S.C. STEREO 20/HIGH FIDELITY AMPLIFIER

R.S.C. STEREO 20/HIGH FIDELITY AMPLIFIER
PROVIDING 10th WATT UITRA LINEAR PUSHI-PULL OUTPUT ON
EACH CHANNEL SUITABLE FOR "MIKE" GRAM, RADIO OR TAPE
Employing valves ECC83, ECC83, ECC83, ECC84, ECL86, ECR86, ECR86

R.S.C. TFM1 TRANSISTORISED VHF/FM RADIO TUNER

Total cost of parts with detailed wiring diagramsandinstruc- $\underset{\mathrm{Carr.}\ 10/\text{-}}{\text{tions}} \ \mathbf{12\frac{1}{2}} \ \mathbf{Gns}.$ Or factory built 15½ Gns. Or in Teak finished cabinet as finished cabinet as illustrated 191 Gns. Terms: Deposit \$5 and 9 monthly pay-



\* High-sensitivity \* 200-250v. A.C. Mains operation. \* Sharp A.M. Rejection. \* Drift-free reception. \* Output ample for any amplifier (approx. 500 m.v.). \* Shimple alignment instructions. \* Output available for feeding tuning meter. \* Output for feeding stereo Multiplexer. \* Tuner head using Silicon Planar Tran. Made to visually match our Super 15 and 30 amplifiers and of the same high standard of performance and reliability. The pre-wired tuning head facilitates speed and simplicity of construction. Printed circuitry. Only first grade transistors and components used. Our latest product giving you the best at half the cost of comparable units. Stereo Multiplexer available.

AUDIOTRINE HIGH FIDELITY LOUDSPEAKERS Heavy cast construction.

Latest high efficiency ceramic magnets.

Dual Cone for extended frequency range.
Plastic treated surround giving low fundamental resonance. Response 35-20,000 c.p.s. Impedance 3 or 15 ohms. Carr. 5/6.



HF8/1D 8in. 10 WATT 4 Gns. HF101D 10in. 12 WATT 5 Gns. HF100D 10in. 15 WATT 25.15.0 HF121D 12in. 20 WATT 26.15.0 HF127D 12in. 30 WATT 9 Gns.

FULLY TRANSISTORISED 200/250v. A.C. Mains.
OUTPUT 10 WATTS R.M.S. cont. Into 15 ohms.
IS WATTS R.M.S. cont. Into 3-4 ohms.
Maximum instantaneous Peak power output 28 watts.
Mamplefiers a Mamplefiers and Instantaneous Peak power output 28 watts.
Mamplefiers a Mamplefiers and Instantaneous Peak power output 28 watts.
Mamplefiers a Mamplefiers and Instantaneous Peak power output 28 watts.
Maximum instantaneous Peak power output 28 watts.
Mamplef



RECURIENT CONTROLS: 40 BB 20/000 C.p.s.

THERELE CONTROL: +15dB to -14dB at 10 Kc/s.

RECURIER SWIFFAMPUSER

TECHNICAL

RECURERSOSTERO AMPUSER

ADVAL CHANNEL VERSION OF THE SUPER THAN FAVOURABLY with SIMILAR AMPLIFIERS AT TWICE THE COST

TREGUE CONTROL: 5 POSITION 1 NPUT SELECTOR SWITCH
Coramic p U. 400 mV. Microphone 4.5 mV. Tape Head
2.5 mV. Radiolaux or Ceramic P.U. 10 mV.
TREGUENCY RESPONSE: +24B 20-20,000 c.p.s.
TREGUECOYTROL: +15dB to -14dB at 10 Kc/s.

THESE UNITS ARE EMINENTLY SOURCE AND SELECTOR SWITCH
Coramic p U. 400 mV. Microphone 4.5 mV. Tape Head
2.5 mV. Radiolaux or Ceramic P.U. 10 mV.
TREGUENCY RESPONSE: +24B 20-20,000 c.p.s.
TREGUECOYTROL: +15dB to -14dB at 10 Kc/s.

THESE UNITS ARE EMINENTLY SUMMARIAE FOR USE WITH

Ganging and Balance Control. apply also to Super 15.

THESE UNITS ARE EMINENTLY SUITABLE FOR USE WITH
ANY MAKE OF PICK-UP OR MICROPHONE (Crystal, Ceramic,
Magnetic, Moving Coil, Ribbon) CURRENTLY AVAILABLE,
SUPERR SOUND OUTPUT QUALITY CAN BE OBTAINED BY
USING WITH FIRST RATE ANCILLARY EQUIPMENT. All
required parts, point to point wiring diagrams and detailed 18½ Gns.
Carr. 13/9 Gar.

Unit factory built 25½ Gns. or deposit 83/9 and 9 monthly payments 56/9
(Total 224,14.6). Fitted cabinet as Super 16 29½ Gns. Carr. 15/7 or Deposit
24.14.9 and 9 mthly paymts 65/10 (Total 234.7.3). Send S.A.E. for leaflet.

892

AUDIOTRINE HI-FI TAPE RECORDER KIT

AUDIOIKINE MI-FI IAPE REGORDER & REALISM AT INCREDIBLY LOW COST:

CAN BE ASSEMBLED IN AN HOUR.

ONLY 4 PAIRS OF SOLDERED JOINTS PLUS MAINS. Incorporating the latest Magnavox Tapedeck. The Audiotrine High Quality Tape Amplifier with switched equalisation for each of 3 speeds. High Flux P. M. Speaker. empty Tape Spool. a Reel of Best Quality Tape and a handsome Portable Cabinet of latest styling finished dark grey leathercloth. Size 14x 17 x8 ilin. and circuit. Purchased separately would total approx. 234. Performance equal to units in the £50-£60 class. Deposit 26½ Gns. 4 Track Model 3 kns. extra.

Carr. 19/6



LINEAR TAPE PRE-AMPLIFIER. Type LP/1 Switched Equalisation. Positions for Recording at Ilm,  $3\sin$ ,  $7\sin$ , per sec, and Playback. EMSI Recording Level Indicator. Designed primarily as the link between a Magnavox Tape Decks and III-FI amplifier suitable most Tape Decks. Terms available.



# R.S.C. 4/5 watt A5 HIGH GAIN AMPLIFIER

A highly-sensitive 4-valve quality amplifier for the home, small a mgmy-sensurve 4-vaive quanty ampliner for the home, small club, etc. Sultable for all crystal or ceramic P.U. heads and practi-cally all "mikes". Separate Bass and Treble controls giving "lift" and "cut". Hum level 71dB down. Negative Feedback 15dB. Reserve

and "cut". Hum level 1/0B down, regarder recovers supply 300v 25 m.a., 6.3v 1.5 a. for Radio Timer or Tape Preamp. For A.C. mains 200-250v. Speaker output 3 ohms. Complete in every detail with fully punched enamelled chassis, point-to-point wiring diagrams and \$4.17.9 instructions. Or assembled ready for use 6 gns. plus 5/9 carr.

# R.S.C. A10 30 WATT ULTRA LINEAR HI-FI AMPLIFIER

R.S.C. A10 30 WATT ULTRA LINEAR HI-FI AMPLIFIER
Highly sensitive. Push-Pull high output, with Pre-amp./Tone Control
Stares. Performance figures equal to most expensive amplifiers
available. Hum level —70dB. Frequency response ±3dB 30-20,000 c/s.
Specially designed sectionally wound ultra linear output transformer
with 807 output valves. All first grade components. Valves EF86. EC683, 607, 807, 6234. Separate Bass and Treble Controls.
EF86. EC683, 607, 807, 6234. Separate Bass and Treble Controls.
Sensitivity 12 millivolts so that any kind of Microphone or
Pick-up is smitable. Designed for Clubs, Schools, Theatres.
Dance Halls or Outdoor Functions, etc. For use with Electronic Organ, Guitar, Siring Bass, etc. Gram. Radio or Tape.
Reserve L.T. and H.T. for Radio Tuner. Two inputs with associatred volume controls so that two separate inputs such as Gram and "Mike" can be mixed. 20
250v. 50c/s A.C. mains. For 3 and 15 ohm speakers. Complek kit of parts 12 Gns. Carr
Guilly punched chassis, point to point wires diagrams and guarantee for 15 gns. If required
Supplied factory built with EL49 output valves and guarantee for 15 gns. If required
EVMS: Deposit 48/- and 9 monthly payments of 33/7 (Total £17.16.3).

HASON VMF/FM TIINER MIMIATIER TRANSISTORISED VMF/FM TIMED

JASON VHF/FM TUNER MINIATURE TRANSISTORISED VHF/FM TUNER Complete kit £6.19.11 Battery operated. In plastic case complete the with Telescopic Aerial.

# R.S.C. A11 HIGH FIDELITY 12-14 WATT AMPLIFIER



HOTELE

R.S.C. A11 HIGH FIDELITY 12-14 WATT AMPLIFIER

PUSH-PULL ULTRA LINEAR OUTPUT "BUILT-IN"

TONE CONTROL PRE-AMP Two input sockets with associated controls allow mixing of "mike" and gram. etc., etc. High sensitivity. Valves ECC83, ECC83, ECC83, ELC84, EL84, EZ81. High quality sectionally wound output transformer specially designed for Ultra Linear operation and reliable small condensers of current manufacture. INDIVIDUAL CONTROLS FOR BASS AND TREBLE. Frequency response ±3dB 30-3000 cols. States and the feedback loops. Hum level —80dL STANDO Cols. States and the feedback loops. Hum level —80dL STANDO Cols. States and the feedback loops. Hum level —80dL STANDO Cols. States and the feedback loops. Hum level —80dL STANDO Cols. States and the feedback loops. Hum level —80dL STANDO Cols. States and the feedback loops. Hum level —80dL STANDO Cols. States and the feedback loops. Hum level —80dL STANDO Cols. States and the feedback loops. Hum level —80dL STANDO Cols. States and feedback loops. Hum level —80dL STANDO Cols. States and feedback loops. Hum level —80dL STANDO Cols. States and feedback loops. Hum level —80dL STANDO Cols. States and feedback loops. Hum level —80dL STANDO Cols. States and feedback loops. Hum level —80dL STANDO Cols. States and feedback loops. Hum level —80dL STANDO Cols. States and feedback loops. Hum level —80dL STANDO Cols. States and feedback loops. Hum level —80dL STANDO Cols. States and feedback loops. Hum level —80dL STANDO Cols. States and feedback loops. Hum level —80dL STANDO Cols. States and feedback loops. Hum level —80dL STANDO Cols. Hum level —80dL STANDO C

# R.S.C. BASS-REGENT 50 WATT AMPLIFIER AN EXCEPTIONALLY POWERFUL HIGH QUALITY ALL-PURPOSE UNIT For lead, rhythm, bass guitar and all other musical instruments.

For vocalists, gram, radio, tape, and general public address.

For vocalists, gram, radio, tape, and general public address.

UNUSUALLY POWERFUL LOUDSPEAKER COMBINATION
consisting of a FANE HIGH FLUX 15in 30 watt unit PLUS
a FANE 12in. 20 watt unit with extended frequency response. \* 4 Jack Inputs
and two Volume Controls for simultaneous use of up to 4 pick-ups or "mikes".

\* Cabinets covered in two-tone RexinelyVansir with gold trimming. Fitted carrying handles. \* Separate Bass and Treble Controls siving "litt" and "out".

49½ Gns. Send S.A.E. for leaflet. Or call at one of our many branches and
compare the Bass-Regent with units at three times the cost.

Carr. 30/- Or deposit 2:17-6 and 9 monthly payments of 25.10.10. (Total 55 gns.)

## **B20 MULTI-PURPOSE AMPLIFIER** especially suitable for Bass Guitar

Incorporating massive 15in. high flux loud-speaker. Rating 25 watts. Individual bass and treble controls. Two lack inputs separately controlled. Substantial cabinet attractively finished in Rexine and Vynair. Size approx. 24 x 21 x 11in. Send S.A.E. for leaflet. 29½ Gns. payments of 66/-, (Total £34.8.6). Carr. 17/6.

LINEARTREMOLO PRE-AMP UNIT Suitable for use with any of our Amplifiers. Controls are Speed (frequency of interruptions). Depth (for 4½ Gns. heavy or light effect). Volume and Switch. R.S.C. BATTERY/MAINS CONVERSION UNITS



Type BMI. An all-dry battery eliminator. Size 54 x 44 x 2in. approx. Completely replaces batteries supplying 1.5v. and 90v. where A.C. mains 200/250v. 50 c/s is available. Complete kit with diagram 47/9 or ready for use 59/11.

SELENIUM RECTIFIERS F.W. (Bridged) All 6/12 v. D.C. output. Max A.C. input 18 v. 1 a. 3/11, 2 a. 6/11, 3 a. 9/9, 4 a. 12/9, 6 a. 15/9. HEAVY DUTY SELENIUM RECTIFIERS 19/9 12v. 15 amps, F.W. (Bridged).

## G15 15 WATT AMPLIFIER for Lead or Rhythm Guitar, Vocal Groups, etc.

High-fidelity output. Separate bass and treble controls. Twin separately controlled inputs so that two instruments or "mike" and pick-ups can be used at the same time. Heavy Duty 12in. 20 watt Speaker. Cabinet covered in attractive Rexine/Vynair. Size 18 x 18 x 8in. Deposit 3 gns. 19½ Gns. Carr. and 9 monthly payments of 43/7. (Total 22: 1.5.3). S.A.E. for leaflet.

# **CLEARANCE SALE!**

WATKINS COPYCATECHO UNITS 191 Carr. 17/6 Listed £38 10.0. Brand new VOX and LINEAR GUITAR AMPLIFIERS. Various models at half list price.

POWER PACK KIT Consisting of Mains transformer. Metal Rectifier, Electrolytics, smoothing choke, chassis and circuit, 200/256v. A.C. 22/11 mains. Output 250v, 80m A 6.3v. 2a Supplied with case in lieu of chassis 26/11. Or assembled 39/11.

HEAVY DUTY BATTERY CHARGER KITS 6/12 v. Consisting of Mains Trans. 200-250 v., Rectifier. Ammeter. Variable Charge Rate Selector. Panels. Plugs. Fuses and Holders. Fully punched stove enamelled case 4a 49/11 6a 69/11 Or assembled ready for use 10/- extra.

# LONDON-NEWCASTLE

R.S.C. COLUMN SPEAKERS Covered in two-tone Rexine/Vynair, ideal for vocalists and Public Address. 15 ohm matching.

Type C58, 15-20 watts. Fitted five 8in. high flux speakers. Overall size approx. 42x10x5in. Or Deposit 44/-and 9mthiv pmts31/5(Total£16.6.9)

Type C412, 40 watts. Fitted four 12in. 12,000 line 10 watt speakers. Overall size 21 Gns. 56 x 14 x 9in. approx. Carr. 15/- 07 Deposit £3,11.0 and 9 monthly payments of 46/7 (Total £24.10.3).

# 30 WATT HI-FI AMPLIFIER

for Guitar, Vocal or Instrumental Group

A 4 Input. 2 volume control HI-Fi unit with Separate Bass and Treble controls. Latest valves. Strong Rexine covered handles. Attractive black/gold perspex facia, For 200-250v. A.C. mains. For Seaf S.A.E. 17 Gns. 12/6 for leafet. Bosh S.A.E. 3 and 9 monthly payments of 37/5 (Total 218.16.3).

12in. HIGH QUALITY L'SPEAKERS In teak veneered cabinets. 10 Watt Model. Gauss 12,000 £4.19.11 lines. 3 or 15 ohms. Carr. 7/6 20 Watt Model. 15 ohm. Size £7.19.11 18x18x10in.Gauss12,000 lines.

Terms available on both. Carr. 10/6

FANE HEAVY DUTY HI-FI SPEAKERS 5 Gns. Carr. 12in. 20 watt. Type 122/10.

LOUDSPEAKERS Limited number at fraction pedance. Brand new. guaranteed 12 Carr. 12/6 Normally \$12 approx. 15 in. EXTRA HEAVY DUTY 40-50 watts 1 Carr. 17/6 (Acr. 17/6 Carr. 17/6 Massive units with 3in, Diam. Pole Pieces. Terms available. (Normally appr. £19)

R.S.C. GRAM AMPLIFIER KIT. 3-4 watts output Negative feedback. Controls: Vol., Tone and Switch Mains operation 20-250v. A.C. Fully isolated chassis. Circuit. etc. supplied. Only 49/11.

# HIGH FIDELITY 12in. 10 WATT SPEAKERS 59/11

TRANSISTOR SALE Mullard OC71, OC72, OC81, 2/11 OC44, OC45, 3/11, OC75, 7/9, AF117 6/9, Post 6d, for 3.

## Strate & March INTEREST CHARGES REFUNDED

on H.P. and Credit, Sale Accounts settled in 3 months.

# R.S.C. MAINS TRANSFORMERS FULLY GUARANTEED, Interleaved and Impregnated. Primaries 200-250v. 50 c/s. Screened MIDGET CLAMPED TYPE $2\frac{1}{6} \times 2\frac{1}{6} \times 2\frac{1}{6}$ in.

250v., 60mA, 6.3v. 2a...... 250-0-250v., 60mA, 6.3v. 2a 15/11 FULLY SHROUDED UPRIGHT MOUNTING FULLY SHROUDED UPRIGHT MOUNTING 250-0-250+0-400A, 6.3v. 2a, 0.5-6.3v. 2a, 250-0-250v. 100mA, 6.3v. 4a, 0.5-6.3v. 3a, 300-0-300v. 100mA, 6.3v. 4a, 0.5-6.3v. 3a, 300-0-300v. 130mA, 6.3v. 4a, c.t., 6.3v. 1a, For Mullard 510 Amplifer 350-0-300v. 150mA, 6.3v. 4a, 0.5-6.3v. 3a, 350-0-300v. 150mA, 6.3v. 4a, 0.5-6.3v. 3a, 425-0-425v. 200mA, 6.3v. 4a, 0.5-6.3v. 3a, 425-0-425v. 200mA, 6.3v. 4a, c.t., 5v. 3a, 450-0-450v. 200mA, 6.3v. 4a, c.t., 5v. 3a, 450-0-450v. 200mA, 6.3v. 4a, c.t., 5v. 3a 19/9 33/9 33/9 41/9 33/9 42/9 67/9

450-0-450v. 250mA. 6.3v. 4a, c.t., 5v. 3a

TOP SHROUDED DROP-THROUGH TYPE
250-0-250v. 70mA. 6.3v. 2a., 0.5-5.3v. 2a.
250-0-250v. 100mA. 6.3v. 2a., 0.5-5.3v. 2a.
250-0-250v. 100mA. 6.3v. 2a., 6.5-6.3v. 1a.
350-0-350v. 100mA. 6.3v. 2a., 0.5-6.3v. 2a.
350-0-350v. 100mA. 6.3v. 4a., 0.5-6.3v. 3a.
300-0-300v. 100mA. 6.3v. 4a., 0.5-6.3v. 1a.

Suitable for Mullard 510 Amplifer
350-0-350v. 100mA. 6.3v. 4a., 0.5-6.3v. 3a.
350-0-350v. 100mA. 6.3v. 4a., 0.5-6.3v. 3a.
350-0-350v. Tom A. 6.3v. 4a., 0.5-6.3v. 3a. 23/8 32/9 39/9

530-0-50V. 100HA, 6.33V. 48., 0-6-5.9.7. 8. 539/1.1 FILAMENT or TRANSISTOR POWER PACK Types 6.3v. 1.5a 6/9.6.3v. 2a 7/9.6.3v. 3a 9/9.6.3v. 6a 19/9. 12v. 1a 8/9, 12v. 3a 07 24v. 1.5a 18/9. 0.9-18v. 1½a 15/9. 0-25-35-42v. 2a 27/9. CHARCER TRANSFORMERS 0-9-15v. 1½a. 12/11 2½a. 16/11, 3a. 18/11, 5a. 21/11, 6a. 25/11, 8a. 31/11

AUTO (Step UP/Step DOWN) TRANSFORMERS 0-110/120v.-200-230-250v. 50-80 watts, 14/9 150 watts, 29/11, 250 watts, 49/9, 500 watts, 99/9

150 watts, 29/11. 250 watts, 49/9, 500 watts, 50/11. 250 watts, 49/9, 500 watts, 50/11. 250 watts, 5 21/9 19/9 35/9 29/9

SMOOTHING CHOKES 550 mA, 7-10H, 250 Ω 12/ 100 mA, 10H, 200 Ω 9/11. 80 mA, 10H, 350 Ω 7/9. 60mA, 10H, 400 Ω 4/11. 12/9.



893

# NOT BUILD ONE OF OUR PORTABLE TRANSISTOR RADIOS...

FIRST FOR PERFORMANCE, QUALITY & PRICE!

BACKED BY OUR SUPER AFTER SALES SERVICE

"A wonderful range of transistor radios using first grade components guaranteed results."

# NEW ROAMER SEVEN MKIV

7 WAVEBAND PORTABLE OR CAR RADIO Amazing performance and specification • Now with PHILCO MICRO-ALLOY R.F. TRANSISTORS

FULLY TUNABLE ON ALL WAVEBANDS

Covers Medium and Long Waves. Trawler Band and three Short Waves to approx. 15 metres.

Push-pull output for room filling volume from rich toned 7 x 4in. speaker. Air spaced ganged tuning condenser.

Ferrite rod aerial for M. & L. Waves and telescopic aerial for S. Waves. Real leather-look case with gilt trim and shoulder and hand straps. Size 9 x 7 x 4in. approx.

The perfect portable and the ideal car radio. (Uses PP7 batteries, available anywhere.)

BEXTRA BAND FOR EASIER TUNING OF LUXEMBOURG, etc.

Total cost of parts now only

£5.19.6

P. & P.

Parts Price List and easy build plans 31- (Free with kit)



# **NEW MELODY MAKER SIX**



\*8 stages. Six transistors and two diodes. Covers Medium and Long Waves and Extra Band for EASIER tuning of LUXEMBOURG etc. Topgrade 3in. Loudspeaker for quality output. Two R. F. stages for extra boost. High 'Q' fin. Ferrite Rod Aerial. Approx. 350 Milliwatts push pull output. Handsome pocket size case with glit fittings. Size 6i x3i x 11. (Uses long-life PP6 battery). Carrying strap 1/6 extra.

This amazing receiver may be built for only **£3.9.6** P. & P. Parts price list and easy build plans 21-. (Free with kit).



QUICK CHECK TRANSISTOR TESTER. Checks gain of R.F. and Audio Transistors. Also checks for noise level and duds. All parts ready checks on hoise tever and duds. All parts ready to be assembled in attractive grey case with red grille, complete with Dial. Knobs, and Dynamic Speaker. Simple assembly instructions free with set of parts. 29/8. P. & P. 2/6.



THE SIG-GEN. A versatile Signal Injector. Something no constructor should be without. The ingenious device generates an audible signal through the Audio and R.F. ranges. With variable output. Telescople Probe. Pocket size slim line case measures  $4\lambda$  a 3  $\chi$   $\frac{3}{4}$  in. Complete set of parts with full instructions. 19/6, P. & P. 2/.

# **NEW TRANSONA FIVE**



Now with 3in. Speaker!
"Home, Light, A.F.N., Lux. all at good volume."
G.P., Durham.

7 stages—5 transistors and 2 diodes

Fully tunable over Medium and Long Waves and Trawler Band. Incorporates Ferrite rod aerial, tuning condenser volume control. new type fine tone super dynamic 3in. speaker, etc. Attractive case. Size 6; X 4; x 1in. with red speaker grille. (Uses 1289 battery, available anywhere.)

parts now only

42/6 P. & P.

Parts Price List and easy build plans 2/-

## POCKET FIVE Now with 3in. Speaker!



◆ 7 stages—b transistors £ 2 dio
Covers Medium and Long Waves and
Trawler Band, a feature usually found
in only the most expensive radios.
On test Home, Light, Luxembourg and
many Continental stations were received loud and clear. Designed round
supersensitive Ferrite Rod Aerial and
fine tone 3in. moving coil speaker.
built into attractive black and gold
case. Size 5½ x 1½ x 3in. (Uses 1289
battery available anywhere.)
Total cost of all
parts now only
P. & P. 3/Parts Price it and easy build plans 116 (Free

Parts Price List and easy build plans 1/6 (Free with kit)



Pocket 5 med. and long wave version with miniature speaker. P. & P.

29/6

# **NEW ROAMER SIX**



NOW, WITH PHILCO MICRO-ALLOY R.F. TRANSISTORS

• 6 WAVEBAND !

 8 stages—6 transistors and 2 diodes Listen to stations half a world away with this 6 waveband portable. Tunable on Medium and Long Waves. Trawler Band and two Short Waves. Sensitive Ferrite rod aerial and telescopic aerial for short waves. Sensitive Ferrite rod aerial and telescopic aerial for short waves. Top grade transistors, 3in. speaker, handsome case with silt fittings. Size 7½ x5½ x liin. (Carrying strap 1/6 extra.)

\*\*EXTRA BAND FOR EASIER TUNING OF LUXEMBOURG, ETC.\*

Total cost of all Ball 19.6 P. & P. Parts Price List and easy build parts now only 2.1 (Free with bill parts now only 2.1 (Free wit

parts now only

parts now only

£3.19.6 P. & P.

plans 2/-(Free with kit)

# TRANSONA SIX

#### 8 stages—6 transistors and 2 diodes

This is a top performance receiver covering full Medium and Long Waves and Trawler Band. High-grade 3in. speaker makes listening a pleasure. Push-pull output. Ferrite rod aerial. Many stations listed in one evening including Luxembourg loud and clear. Attractive case in grey with red grille. Size 6 ¥ 4 ¥ 1 tin. (USES PP4 battery available anywhere). Carrying strap 1/- extra.

59/6 P. & P.

Parts Price List and easy build plans 1/6 (Free with kit)







2 diodes

Covers Medium and Long Waves and Trawler Band. The ideal radio for home. car. or can be fitted with carrying tap for outdoor use. Completely portable of the completely portable of the completely portable. Special circuit incorporating 2 RF Stages, push-pull output. 3in. speaker (will drive large speaker). Size 1 x 5 1 x 1 hin. (Uses 9V battery, available anywhere.)

43.19.6 P. & P. Parts Price List and easy build plans 2!-

9 stages—7 transistors and

Total cost of all



# MELODY SIX

#### ■ 8 stages—6 transistors and 2 diodes

Q diodes

Our latest completely portable transistor radio covering Medium and Long Waves. Incorporates pre-tagged circuit board, sin heavy duty speaker, top grade transistors, volume control, tuning condenser, wave change silde switch, sensitive 6in. Ferrite rod aerial. Push-pull output. Wonderful reception of BBC, Home and Light. 208 and many Continental stations. Handsit speaker grille and supplied with hand and shoulder straps.

Total cost of all

Total cost of all £3.9.6 P.&P.

Parts Price List and easy build plans 2/-(Free with kit)

Callers side entrance Barratts Shoe Shop

Open 9-5 p.m. Saturday 9-12-30 p.m.

- 61 HIGH STREET, BEDFORD

Telephone: Bedford 52367

# 33 WITHY GROVE MANCHESTER 4. Telephone. DEAnsgate 7710

## FREE GIFT OFFER

OF A BRAND NEW WORLD FAMOU'S EMI FISK SOLARISCOPE VALUE £2.2.0, WITH EVERLY ORDER VALUE £5 AND OVER. THIS UNIQUE INSTRUMENT WHICH IS A BOON TO SHORT WAVE LISTENERS CLEARLY SHOWS THE AREAS OF DAYLIGHT AND DARKNESS ALL OVER THE EARTH AT ANY GIVEN HOUR.

MINI-MOTORS 3V to 4.5v operation. Ideal for mini-racing cars, models and toys. Clarge" (1 ½ x 7½ 0 x 12½ m); 3/14 Modium (1 x 3½ x 1½ m); 3/19 Modium (2 x 3½ x 1½ m); 3/19 Modium (3 x 3½ x 1½ m); 3/1

## GENUINE DIAMOND STYLUS

Price: 7/11d. plus 6d. P. & P. Available as replacements for the following popular types only at present: BBR.TCS.LP; BBR.TCS.LEP; Stereo; Colloro Studio "O" LP/Ronette: Garrard GCS.LP; Acos GP 65/67LP; Ronette BF40/LP; Garrard GC2LP All fully guaranteed.

SPEAKERS. A few items from our range: 12in. Round high quality British litted tweeter cone. 6 watts—available in 3\Omega or 15\Omega. Wonderful value at 29\fsd., P. & P. 3\fsd. 12in. Round & & A. 3\Omega & 2\fsd. 3\sqrt{d}. 1 \, 3\sqrt{d}

TWEETER, 24in. Black plastic cone, raund on Square Frame, E.M.I. 3  $\Omega$ , 12/8d, plus 1/6d, P. & P. P.A. HORN Speaker,  $\Omega$ , 15 watt, 9 x 9m. Swivel mounting brackets, 85.50. Carr. Pald. Many other sizes and types available from 3in. pracects, 25.30. Carr. Faid. Many other sizes and types available from 2in. REMOTE CONTROL TWO-IN-ONE EXTENSION SPEAKER. In addition to providing an extension speaker, two independent knots control volume in extension speaker and also in your radio, T.V., Hi-Pi, Gram, etc. Stereo effect if desired. Complete with 25tt, modularinsive calie and full instructions. Easily connected. Handsome cream finish—3] v 3 x 1/in. Complete 27/6d. P. & P. 2/6. MICROPHONES. LAPEL/HAND MIKE—1/in. dia. Lapel Clip, ideal for tape recording. With lead. Very Sensitive, 7/8, P. & P. 4. P. 1/s.

recording With lead. Very Sensitive 7/6, P. & P. 1/s.
CRYSTAL HAND MIKE—Robust and Sensitive Cream Plastic Case. Just the thing for tape recorders, 8/6, P. & P. 1/6.
ACOS MIC 49—World famous besk Mike
ACOS MIC 49—World famous besk Mike
ACOS MIC 49—World famous besk Mike
ACOS MIC 69—Steck\* Type Crystal Mike
ACOS MIC 60—Steck\* Type Crystal Mike
ACOS Romof Crystal Destructs, lin. dia. 6/6; 12 io. dia. 7/6, P. & P. on either, 6d.
DYNAMIC HAND/DESK TYPE. 50 KΩ with cable and plug to suit most recorders, etc. 18/9, P. & P. 1/3.
DYNAMIC HEAD. 50 KΩ for use with stand. Most attractive, used by many professionals and groups. 48/s. P. & P. 2/6.
TELESCOPIC FLOOR STAND. HEAVY BASE. Standard thread. Suits above or any other mike. 49/6, Carr. & Pkg. 2/6.
TELEPHONE PICE-UP COLL. For recording or amplifying both sides of telephone conversation. Suction copy fitting to telephone. With lead, 7/6, P. & P. 1/MANY OTHER TYPER AVAILABLE.

II... MANY OTHER TYPES AVAILABLE.

MYER-COMM. DE-LUXE 2 WAY. Ideal for offices, workshops, theatres, etc. Highly efficient, safe BABY ALARM. No mains—works off PP3 battery, which lasts for months, obtainable everywhere. Buzzer call system, complete with lead, plugs, battery, in bandsome carton. 63/-. P. & P. 2/6d.

PICK-UP ARM. Lightweight, with TrO crystal cartridge and stylii for L.P. and 78 R.P.M. records on base with rest 27/6d. P. & P. 2/6d.

78 R.P.M. records on base with rest 27/6d. P. & P. 2/6d.

4 TRANSISTOR 3W AMPLIFIER. Size 2/1 × 2/1 × 14, 3, 8 or 15 Ω output, 9 volt battery operated. Highly sensitive. Price (less battery) 52/6d. P. & P. 1/6d.

VERMIER DIALS—in standard in ... spindle—approx. 8:1 ratio. Marked 0/100 through 190° 8mail round 2in, dia.; 10/6d, Large 3in, dia.; 12/ε. Post on either 1/r-MAINS TRANSFORMERS. 35/0/35/8 80mA. 65 wan 6.5% at 2A Chassis MIC. 320y or 110 vlN 8ize 4 x 3/z × 2/in. 21/г ca. P. & P. 2/r. VOLTAGE DROPPING TRANSFORMER 230 vlN, 35.y sy and 17y on tat 4 amps. Many uses. Ideal for Battery Chargers etc. 3 x 2/z x 2/z, 22/6d. cach. P. & P. 2/6d.

4 DECEMBER 230 vlN pERES. 6 ARRARD.

All latest models. All

RECORD PLAYER DECKS. GARRARD.

SRP12 3 speed single-player 2.4 5.8

SRP5 De Luxe Aspeed single-player 29. 9.6

MODEL 1000 4 speed Auto-Change 25.19.6

MODEL 3000 4 speed Auto-Change 28.10.0

MODEL 3000 4 speed Auto-Change 28.10.0

MODEL 3000 4 speed Auto-Change 38.10.6

MODEL 3000 6 speed Auto-Change 38.10.6

MODEL 3000 6 speed Auto-Change 38.10.6

MODEL 3000 6 speed Auto-Change 38.10.6

PICK-UP CARTRIDGE REPLACEMENTS 

Ing tape is of infinitely superior quality and rat stronger them accetate "sees each full LTLT-EST METER. Pocket size— $41, 31 \times (31, \sin, 20,000 \Omega)$  p volt. D.C. Volts (20.000  $\Omega$  P.V.) 0/5/25/250/500/2500 D.C. Current 0-60 microamp. 2.5mA/250mA. A.C. Volts (10,000  $\Omega$  P.V.) 0/10/50/100/500/1000 Resistance: 0/6k  $\Omega$ -0/6 megohir Capacity:  $10\mu \text{LF}$  to .00  $1\mu \text{F}$ /.00  $1\mu \text{F}$  becibels: —20 to + 224B. Other types available from 37/6d. Details on request.

Other types available from 37/66. Details on request.

TRÂNSISTORS: Some popular types from our range:

OC44 & OC45 3/64. ea. OC71 2/9d. OC72 3/64. OC81 & OC81 D 3/-ea.

OC169 3/9d. OC176 3/64. AF117 4/-. OC26 7/6. GET 8 5/9. General purpose
(Approx. OC71) 1/-ea. Postage 6d., up to 3. Over 12 sent P. & P. paid.

R.F. FIELD INDICATOR. Ideal for use with radio controlled models. Checks radiation from existing antenna. Tunes 1 to 250 MC in 5 bands. Sensitive 200mA meter movement, 5 section plug-in aerial. Phone jack and crystal earpiece for monitoring. No battery required. Powerful magnet for attaching to metal surfaces. Complete with instructions. 47/6d. P. & P. 2/6d.

TERMS. Cash with order—No C. O. D. Orders totalling & and over sent carriage paid (excepting Record player decks and Transrectivers where carriage is shown). Guranteed money refunded it goods returned perfect within 7 days of despatch. Gallers welcome—Very many more lines to choose from. Open 9.30 a.m.-6 p.m. Mon.—Sat.

Callers welcome Mon.—Sat.

# TECHNICAL TRAINING in radio television and electronics

Whether you are a newcomer to radio and electronics, or are engaged in the industry and wish to prepare for a recognized examination, ICS can further your technical knowledge and provide the specialized training so essential to success. ICS have helped thousands of ambitious men to move up into higher paid jobs-they can help you too! Why not fill in the coupon below and find out how?

Many diploma and examination courses available, including expert coaching for:

- Institution of Electronics & Radio Engineers (Brit.I.R.E.)
- C. & G. Telecommunication Techns' Certs.
- C. & G. Supplementary Studies
- R.T.E.B. Radio/T.V. Servicing Certificate
- Radio Amateurs' Examination
- P.M.G. Certs in Radiotelegraphy
- General Certificate of Education, etc.

Examination Students coached until successful

# **NEW** SELF-BUILD RADIO COURSES

Learn as you build. You can learn both the theory and practice of valve and transistor circuits, and servicing work while building your own 5-valve receiver, transistor portable, signal generator and multimeter—all under expert tuition. Transistor Portable available as separate course.

# POST THIS COUPON TODAY

for full details of ICS courses in Radio, T.V. and Electronics.

INTERNATIONAL CORRESPONDENCE SCHOOLS
Dept. 171, Intertext House, Parkgate Road, London, S.W.11
Please send me the ICS prospectus—free and without obligation.
(state Subject or Exam.)
NAME
ADDRESS
4.67



# FINEST VALUE AND **HOME CONSTRUCTORS**

# TRANSISTOR PORTABLES



#### LONG WAVERAND COVERAGE IS NOW AVAIL-ABLE FOR THE SKYROVER

A simple additional circuit provides coverage of the 1100/1950M. band (including 1800M. Light programme). This is in addition to all existing Medium and Short wavebands. All necessary components with construction data.

Only 10/- extra Post Free. This conversion is suitable for receivers that have already been constructed. Data 2/6 extra: refunded if you purchase the parcel.
All components available separately.

THE SKYROVER De Luxe

7 transistor plus 2 diode superhet, 6 waveband portable receiver covering the full
Medium Waveband and Short Waveband
31-94M and also 4 separate switched bandspread ranges, 13M., 16M., 19M. and 25M.,
with Band Spread Tuning for accurate
Station Selection. The coil pack and tuning
heart is completely factory assembled,
wired and leated. The remaining assembly
can be completed in under three hours from
our easy to follow, stage by stage instructions. Superhet, 470 Ke/s. All Mullard
Transistors and Diodes. Uses 4 U2 batterles.
Sin. Ceranic Magnet P.M. Speaker. Easy to
read Dial Scale, 500 MW Output. Telescopic
Control in addition to Volume Control
That wood and the selection of the control of

THE SKYROVER De Luxe

Can now be built for £8.19.6 Post 5/- extra

H.P. Terms: 60/- deposit and 11 monthly payments of 12/9. Total H.P.P. £10.0.8. Four U2 batteries 3/4 extra.

# SINCLAIR SUPER MINIATURE KITS THE MICRO-6 miniature radio only 1<sup>1</sup>/<sub>b</sub> x 1<sup>3</sup>/<sub>10</sub> x 1<sup>3</sup>/<sub>10</sub> x 1<sup>3</sup>/<sub>10</sub> in. THE MICRO-FM (tuner/receiver) THE X-20 20 wath P. W. amplifier Available ready built, tested and guaranteed THE Z-12 12 watt amp, and pre-amp, fully built PZ-3 power pack for Z-12 STEREO SZ Pre-amplifier control unit, fully built Deals £2 19 £5 19 £7 19 £9 19 £4 9 £3 19 £9 19

# TAPE RECORDERS

#### **MAGNAVOX 363** TAPE DECKS

The very latest 3 speed model—11, 31, 71 ips, available with either 1 track or 1 track head. Features include: pause control: digital counter; fast forward and retroi: agital counter; last forward and re-wind; new 4 pole fully accreemed induction motor, interlocking keys. Size of top plate 13½ x 11m. x 5½m. deep below unit plate For 200/250 v A.C. mains, 50 cps operation. New, unused and fully guaranteed. Lasky's Price track model:

Lasky's Price track model f13.9.6 Carriage and Packing 7/6 extra.



# NEW MARTIN TAPE RECORD/REPLAY

Now available from stock-for use with the Magnavox 363 Tape Deck LASKY'S PRICE £14.19.6 Carriage and LASKY'S PRICE £15.19.6 Packing 4/6 extra. track model..... track model........... LASKY'S PRICE £15.19.6 Packing Optional extra: Control panel escutcheon to take deck and amplifier controls. LASKY'S PRICE 12/6 Post & Packing 2/6

INT	ERNATIONAL IA	14	E F	amou	s American Brand—Fully Guarante	eed
Sin.	Message tape, 150ft	2	6	5lin.	Long play, 1200ft. Acetate 12	6
3in.	Message tape, 225ft	3	9		Standard play, 850ft. PVC 11	6
Sin.	Message tape, 300ft	7	6	5 in.	Long play, 1200ft. Mylar 15	0
3lin.	Triple play, 600ft. Mylar	10	0	5≩in.	Triple play, 2400ft. Mylar 45	0
4in.	Triple play, 900ft. Mylar	17	6	7in.		6
5in.	Double play, 1200ft. Mylar	15	0	7tn.	Standard play, 1200ft. Mylar 12	
5in.	Long play, 900ft. Acetate	10	0		Long play, 1800ft. Mylar 19	6
5in.	Standard play, 600ft. PVC	8	6			0
5in.	Triple play, 1800ft. Mylar	35	0	7in.	Long play, 1800ft. Acetate 15	0
5#in.	Double play, 1800ft. Mylar	22	6	7in.	Triple play, 3600ft. Mylar 50	0
	P. & P. 1/- extra	per	reei. 4	reels	and over Post Free	

# MICROPHONES

#### **EXPORT FM WIRELESS MICROPHONES** THE TTC MODEL B4002

suitable for either static or mobile use. Signals Highly sensitive—suitable to returner scarc or mobile use. Signosa can be picked up by any FM radio or tuner which receives frequencies between 96—104 Mc/s over several hundred yards. Size only 3 x  $^2$  Hn. (in leather case). Operates on one PP3 type battery. Complete with neck cord, elip on dynamic extension mike  $(\frac{1}{4} \times \frac{1}{4} \times \frac{1}{4})$ , alm ) and battery. LASKY'S PRICE 10 Gns. Post Free anywhere in world.



# CONSTRUCTORS BARGAINS

# SPECIAL PURCHASE—UHF/VHF TV TUNERS

Well known British makers surplus stocks. Now available for the first time to the Home Constructor. Add 2/6 Post and Packing on each. TRANSISTORISED UHF MINIATURE MODEL 1 Shielded metal case only 3½ x 1½ x 31n. Fully tunable—complete with two AF139 transistors. LASKY'S PRICE 39/6

TRANSISTORISED UHF MODEL 2

Metal case size 31 (thus spindle) x21x 1½n. Fully tunable with slow motion drive. Complete with two AF186 translators. LASKY'S PRICE 25/6

VALVE UHF MODEL (illustrated) In metal case size 4 x 6 x 1\frac{1}{2}th. Fully tunable—complete with PC86 and PC88 valves. LASKY'S PRICE 29/6 Without valves 12/6 TRANSISTORISED VHF TUNER

Sub-Miniature turnet type fitted with 12 sets of coils and 3 Mullard AF102 transistors. In metal case size 3 x 1½ x 2½m. LASKY'S PRICE 37/6

TREMENDOUS BARGAIN!

## TV UHF TUNER AND IF AMPLIFIER PANEL

IF AMPLIFIER PANEL

Model No. 89384 made by famous manufacturer as standard conversion unit to 625 line reception (BBC 2) for 18° and 23° 405 line (convertible model) Cossor, Philips, Scott and Stella television receivers. The units are boxed, brand new and fully guaranteed, complete with detailed conversion and operating instructions. To effect conversion on the sets mentioned above you need only a pair of pliers and a screwdriver! The units are fitted with 7 Mullard valves—PCF80 x 2, EF185, EF184, ECC82, PC86, PC88. Size of units: tuner 7; x x 8 lin. Try panel on 9 x 4\$\frac{1}{2}\lin. printed circuit board x 2\$\frac{1}{2}\lin. deep. Complete with all leads, screws, washers etc. Original Price £10.10.0.

LASKY'S PRICE 49/6 Post 5/-

TREMENDOUS VALUE IF BOUGHT ONLY FOR THE VALVES AND COMPONENTS

#### NEW—LASKY'S MINIATURE TRANSISTOR AMPLIFIER MODULES

TYPE LRPC 4. 5 transistor, Input sens. 150mV, output 330mW, output imp t imp. 15Ω, size PRICE 22/6 2; x1; x1in. TYPE LRPC 5. 6 transistor. Input sens. 8mV, output 3W, output imp. 3\Omega, size PRICE 59/6 TYPE LRPC 6. Tape record/playback amp. (for use with self oscillating crase head).

Output 750mW, output imp. 8Ω. Size 4½ x 2 x lin. PRICE 39/6

FULLY ENCAPSULATED MODULES

Special function modules—all one size  $1\frac{1}{8} \times 1 \times 1\frac{1}{8}$  in. Complete with detailed function and installation instructions. Send S.A.E. for specification sheets.

TIPE PA-1, Public address amp. for use with exchon, crystal or Dynamic microphones, PRICE 30/-3Ω output imp.

3Ω output imp.

TYPE GR-1. Gramophone amp.—provides sufficient power to fill average room. 3Ω

PRICE 30/-TYPE CO-1. Morse code practice oscillator-for use with morse key and  $3\Omega$ nd 3Ω speaker. PRICE 20/-

TYPE MT-1. Metronome module—provides audible and visual beat from 30 to 240 beat res minute (for use with  $3\Omega$  speaker or indicator lamp). PRICE 22/6

#### GORLER UT 340 FM/VHF TUNING HEART

Permeability tuned—covering 87 to 108 Me/s. For use with one ECC93 valve. In metal case, size 3 x 2½ x 1½m. Circuit supplied.
LASKY'S PRICE 15/11 Post 2/-. EOO85 valve 9/- extra.

#### TRANSISTORS ALL BRAND NEW AND GUARANTEED

GET 81, GET 85, GET 86 2/6; 873A, 874P 3/6; OC45, OC71, OC81D 4/6; OC44, OC70, OC76, OC81 5/6; (match pair 10/6); AF117, OC200 6/6; OC42, OC43, OC73, OC82D 7/6; OC201, OC204 15/-; OC205, PC206 15/6; OC82 3/6; OC75 3/7

TRANSFILTERS by BRUSH CRYSTAL CO., Available from stock.

 $\begin{array}{c} {\rm TO-O2D~470~kc/s.~\pm~1~kc/s.} \\ {\rm TF-O1B~465~kc/s.~\pm~2~kc/s.} \\ {\rm TF-O1D~470~kc/s.~\pm~2~kc/s.} \end{array}$ TO-O1B 465 kc/s. ± 2 kc/s. TO-O1D 470 kc/s. ± 2 kc/s. 9/6 each TO O2B 465 kc/s. + 1 kc/s.

NOW AVAILABLE—OUR NEW BARGAIN BULLETIN. 24 foolscap pages packed with hundreds of bargins for the "ham" and service man—exclusive to Lasky's—plus full list of regular stock items. PRICE 6d. POST FREE.

# ASKY'S RADIO FOR FINEST VALUE and COURTEOUS SERVICE



# SERVICE IN GREAT BRITAIN HI-FI ENTHUSIASTS



# RECORD PLAYERS



# B.S.R. **AUTOCHANGERS**

AT LOWEST EVER PRICES NEW! — B.S.R. UA70 4 speed mains autochanger, superb modern styling at amazingly low price. LASKY'S PRICE £9.19.6 (ex cartridge). Add 5/- carriage and packing on each.

# GARRARD AUTOCHANGERS

				SINGLE PLAYERS	
AT6 Mk. II	£10	19	6	SP25 Light turntable ,	
3000LM with stereo cartridge	£8	19	6	SP25 Heavy turntable £10 19	
AT60	£10	19	ß	SRP12 with cartridge £4 7	
A70				SRP10 Mains, with cartridge . £4 19	
				SRP10 Battery with cartridge £4 19	б
A50				GARRARD BASES	
A1000				WB1 £3 16 8 Clearview cover £3 18	0
A2000	26	16	6	WB2 £5 5 0 Clearview cover £5 7	
Posta	ge an	nd I	ackin	g on all above 5/	

#### GREENCOAT RECORD PLAYER

331/3 and 45 r.p.m. 6v. Battery operated Comp. with pick-up and crystal cartridge. LASKY'S PRICE 49/6 Post 2/6

207 EDGWARE ROAD, LONDON, W.2	Tel. PAD 3271
118 EDGWARE ROAD, LONDON, W.2	Tel. PAD 9789
33 TOTTENHAM CT. RD., LONDON, W.1	Tel. MUS 2605
All the above branches open all day Saturday. Early	closing Thursday.

SPECIAL INTEREST ITEMS!

**NEW! LASKY'S CLEAR PLASTIC** PANEL METERS

Precision made in Japan by HIOKI. Each meter boxed and 
 Precision made in Japan by H10KI. Each meter boxed and fully Ruaranteed with all firing nuts and washers. Sizes are of front panel. Add. 1/6 Post on each.

 Type KR-52 3 ×2 ½in. Gillustrated)
 1 mA DC
 32/6
 300 V DC
 32/6

 5 mA DC
 32/6
 500 µA
 37/6

 1 mA 8 Meter
 38/6
 38/6



I HIM O MECCI	Selo
Type MK-38A 2in. square  1 mA DC. 2i 5 mA DC. 2i 5 mA DC. 2i 5 mA DC. 2i 5 mA DC. 2i 1 mA 8 Meter. 2i	2/6     1 mA DC     36/-       2/6     5 mA DC     35/-       2/6     360 V DC     35/-       7/6     500 MA     42/6
Type MK-45Å l in. square  I mA DC. 22  5 mA DC. 22  5 mA DC. 22  500 V DC 22  500 UA. 24  I mA 8 Meter 33	5/- 5 mA DC 35/- 5/- 360 V DC 35/- 5/- 500 µA 39/6

#### THE HARROW POWER PACK

Battery eliminator for portable radios, etc. Converts your Battery radio to A.C. mains. Replaces  $4\frac{1}{2}v$ . 6v. and 9v. batts. Size only  $3\times2\times2\frac{1}{2}$ in. State voltage required when

LASKY'S PRICE 29/6 Post 2/-.

42 TOTTENHAM CT. RD., LONDON, W.1 Tel IAN 2573 Tel. FLE 2833 152/3 FLEET STREET, LONDON, E.C.4

Both open all day Thursday. Early closing Saturday.

Mail Orders and correspondence to 3-15 Cavell Street, Tower Hamlets, London, E.1. Tel.: STEpney Green 4821/2

# THE

# **PEMBRIDGE**

COLLEGE

# OF ELECTRONICS

FOR TRAINING IN RADIO

AND TELEVISION

# **FULL-TIME COLLEGE COURSE** IN RADIO AND TELEVISION

Our Course, of sixteen months' duration, provides a fundamental training for radio and television engineers. It includes theoretical and practical instruction on transistor television receivers, U.H.F. television receivers and colour television.

Exactly half the time is spent on practical work and the course provides excellent practical experience on valve and transistor radio receivers and high-fidelity equipment and all well known makes of television receivers.

The Course is recognised by the Radio Trades Examination Board (R.T.E.B.) for the Radio and Television Servicing Certificate examinations.

Next Course commences 4th April, 1967.

The Pembridge College of Electronics (Dept. P11) 34a Hereford Road, London, W.2.	
Please send, without obligation, details of the	
Full-time Course in Radio and Television.	
Name	
Address	
	CME

# tern-civne

MAIL ORDER AND ALL ENQUIRIES TO STERN-CLYNE DEPT. PW., 3-5 EDEN GROVE, HOLLOWAY, LONDON N.7. Tel. 01 607 8161

LONDON: 18 Tottenham Court Rd., W.1 23 Tottenham Court Rd., W.1. 309 Edgware Road, W.2. 109 Fleet Street, E.C.4. 162 Holloway Road, N.7

MUSeum 0095 MUSeum 3451 PADdington 6963 FLEet Street 5812 NORth 7941 9 Camberwell Church St., S.E.5. 220 Edgware Road, W.2. CROYDON: 12 Suffolk House, George Street. BRISTOL: 26 Merchant Street, Bristol 1.

DESCRIPTIVE LEAFLET

RODney 2875 PADdington 5607 MUNicipal 3250 Bristol 20261

LIVERPOOL: 52 Lord Street. MANCHESTER: 20/22 Withy Grove, Manchester 4. Blackfriars 5379/5246 SHEFFIELD: 125 The Moor. Sheffield 29993 NOTTINGHAM: Eastown House, Lincoln Street.

Nottingham 45889

OF THE PANTIVA GROUP OF COMPANIES

the versatile **VERITONE** 30 high power amplifier

\* For discriminating Hi-Fi.

\* Brilliant guitar reproduction

★ Crystal clear P.A. for meetings, fetes all outdoor activities

A magnificent professional instru-

A magnificent professional instru-ment with a performance to satisfy the Hi-Fi enthusiast, plus superbly engineered construction and facilities that fulfil every amplifier need. Verifone 30 is packed with clean distortion-free power and a host of features found in amplifiers costing 3 times as much. It combines main amplifier giving a true 30 watts output, preamplifier with two separately controlled mixer inputs. Volume, Bass and Troble controls, speaker impedance selection (3 or 15 ohns), and extra power supply outputs of 300 volts at 40 mA, and 6, 3 volts at 2A to drive auxiliary equipment. Verifone 30 is both an excellent rigged service PA amplifier, and the heart of a superlative Hi-Fi system. It makes an ideal basis for a guitar amplifier with inputs for two guitar

£16,10.0

Carriage & Insurance 10/-. Optional top cover £1.15.0 extra.

Terms: Dep. £5.10.0. 12 monthly at £1.2.6. Total credit price £19.

# TRUMPET SPEAKER

\* Waterproof outdoor construction + Full 10 watts input

\* Adjustable mounting bracket

Superb, professional quality, re-entrant horn speaker for all outdoor P.A. work. 10in. diameter aluminium horn has rubber protected edge and diecast mounting litted with universal bracket. Rated at 10 watts. Impedance 16 ohms. Prequency range 350 to 5000 cycles. Cut-off 280 cycles. Beavily enamelled two-tone grey finish. Length overall 10in.



Carriage & Insurance 5/-

# **VERITONE 300 AMPLIFIER**

A small versatile Gram. Amplifier with an output of 3-4 watts suitable for Crystal Pickup or Radio Tuner. 3-4 watts suitable for Crystal Pickup or Radio Tuner, ideally suited for a small domestic installation requiring good quality low output, output impedance 3 ohms, volume control, treble control, bass control and middle control. Valve line-up EL84, BF86, EZ86. Smooth grey finished chassis, size 84 x 4 x 1 [in. this brushed aluminium front panel contrasting letters and knobs, front panel size 84 x 2 [in. Puly assembled and tested.

Carriage and Insurance 5/-



6 GNS.

#### The superb VERITONE VEGA STEREO AMPLIFIER



WITH CASE £44.2.0

Terms: Deposit £14.14.0. 12 monthly payments of £2.14.0. Total credit price £47.2.0. Carriage and Insurance. 10/-.

Veritone Vega means sound from the solid state. Great purity of sound comparable with that obtainable from the best valve state. Great purpy with the best valve amplifiers—plus all the advantages accruing from seni-cond ctor design employing the latest techniques. Important advantages such as improved reliability, absence of highworking temperatures, lack of valve noise, ellmination of the output transformers, and design freedom that permits spacious layout within an optimum overall size to suit modern installation requirements. And the Vega is installation requirements. And the Vega is styled and finished in impeccable taste—totally enclosed in a handsome teak case with comprehensive controls functionally arranged on a clear silver grey and black panel.

LESS CASE £40.19.0 Terms: Deposit £13.13.0, 12 monthly payments of £2.10.1. Total credit price £43.14.0.

stern-clyne's PRICE BREAKTHROUGH INNEW UNIVERSAL RECORDING TAPES: GUARANTEED FLAVING TIMES

· TENSILIZED, PRE-STRETCHED, EXTRA

FULL FREQUENCY
 SPECTRUM RESPONSE

STERN-CLYNE make huge bulk purchases of recording tapes from the world's biggest manufacturers—and hand on the enormous price advantage to their customers. The quality is unequalited: Tensilized to ensure the most permanent type of base. Highly resistant to breakage, moisture, heat, cold or humidity. Highly polished, splice-free finish. Smoothout entire audior range, ideal for your most treasured recordings, ocheap enough to use all the time. Double-wrapped—distinctively boxed. Available in both P.V.C. and Poliveste outsilities.

enough to use all the time. I am Polyester qualities and Polyester qualities. TENSILIZED P.V.C. 3in. 250ft. Long Play 5in. 600ft. Standard 5in. 900ft. Long Play 7in. 1.200ft. Long Play 7in. 1.200ft. Standard 7in. 1.800ft. Long Play TENSILIZED POLYESTER
3½in. 600tt. Double Play
5in. 1,200tt. Double Play
5½in. 1,300tt. Double Play
5½in. 2,400tt. Triple Play
7in. 2,400tt. Oruble Play
7in. 3,600tt. Triple Play
7in. 3,600tt. Triple Play
7in. 2,400tt. Oruble Play 5 6 8 6 10 0 12 6 12 6 15 0 22 37

TRIPLE BARCAIN OFFER 3-Reel packs of 3in. Professional quality tape in self mailing boxes with fill-in address label on reverse. Works on all tape 13/6

# A selection of our famous low cost, high quality speakers

Special Offer All-British 12in. Unit built-in weeter cone, and a high flux magnet for ride range reproduction.

Wide range Available Handles 6 watts. Available for 15 or 3 ohms impedance P. & P. 3/6

Standard 3 ohm Moving Coil Units, suitable for extension speakers, radio set replacements, car radios etc., up to 3 watts output. 18/6 64in. circular Sin, circular £1 14/6 P. & P. 3/6 P. & P. 3/6 7 x 4in, elliptical 8 x 5in, elliptical £1 10 x 6in. elliptical 30/-P. & P. 3/6

Miniature 8 ohm Impedance Units suitable Miniature 8 ohm Impedance units suivalence for most transistor sets. Extra powerful permanent magnets. Sizes available (circular only): 2, 21, 3, 31, 4 and 5in. dia. Any size P. & P. 2/6

Elac Extra Quality Units fitted high-flux Feroba II ceramic magnets. All sizes 3 ohm impedance.

8in. circular	30/-	P, & P. 2/6
8 x 5in, elliptical	30/-	P. & P. 2/6
9 x 5in. elliptical	32/6	P. & P. 2/6
10 x 6in, elliptical	39/6	P. & P. 2/6

# **Duvidal CROSSOVER NETWORKS**


Superb construction using selected high-grade components, each hand-somely finished and constructed in metal case with integral mounting feet. Inputs and speaker outputs are made to standard screw terminals. Full instructions supplied.

CV-1 Variable Crossover-Standard 2-way unit CV-1 Variable Crossover-Standard 2-way unit for use with low to medium power woofer and tweeter arrangement. Variable control permits adjustment of bass and treble output levels. In bronze finished case with black plastic panel size 4 x 2\frac{1}{2} 12/6 Add 2/-x 1\frac{1}{2} in. high.



CN-2 Crossover Network—Hi-Fi 2-way iron-cored choke and filter system offering in high frequency crossover at 2,500 or 3,500 cycles/sec. Totally enclosed in bronze insied case size 3½ x 1½in. high.

#### WHITEWOOD SPEAKER **ENCLOSURES**



Specially designed and constructed for Stern-Clyne. Construction is of high density, non-resonant 2-inch chip-board, including rear panel. Front panels already cut for speaker sizes, rear panels are slotted to obtain correct acoustical loading. Ready for finishing, complete with attractive Vynair front panel speaker cloth and moulding,

R1 Sin speakers 11 v 24 x 9ip, deen £4.15.6 R2 £6.10.0 10in. speaker 15% x 28 x 10in. deep

£7 15 0 12in. speakers 19 x 28 k x 12in. deep

Models R1 and R2 can also be supplied finished and polished in handsome walnut veneers. Qnote reference:

RV1 speakers £9.9.0 RV2 peakers £11.11.0 Add 10/- Carriage and Insurance when ordering any model

# Exceptional offer of RADIOGRAM CHASSIS



Modern 5-valve unit covers M/W (200-250 m.) L/W (1200-2000 m.) and S/W (15-50 m.) Superb sensitivity, built-in ferrite aerial external aerial unnecessary in most areas. Power output 3/4 watts. 3 ohms speaker. Attractive glass facia, concentric control knobs. Size 13 x 6 x 6in. deep. For 200/250 AC.

£10.19.6 Carriage & Ins. 7/6

Model RG/ML/FM. Covers AM and FM Bands.

Model Nu/ML/Fwi. Lovers Aw and rm bainds.

Superb, new 6-valve unit covering long and medium waves on AM and B.B.C. V.H.F. transmissions on FM. Highly sensitive AM circuit receives most stations through internal aerial; separate FM input with famous Gorler tuning heart. Uncluttered facia to whole frontial area simplified adaptation to existing cabinets or building into contemporary bookshelf units. Extra large illuminated dial, dual concentric controls for volume, tone, and tuning. Fowerful 4-wait output matches standard 3 ohm speaker. Inputs for external AM and FM aerisla, gram, plex-up. 200/250 volgs AC. Size Ib x 6\(\frac{1}{2}\) x 7\(\frac{1}{1}\). deeper.

£16.16.0 Carriage & Ins. 7/6

TERMS: Deposit £5.12.0, 12 monthly payments of £1.2.10. Total Credit price £19.6.0.

SEND FOR CATALOGUE

1/- P.O. brings new 100-page Sound and Science A 1/- P.O. brings new 100-page Sound and Science Catalogue packed with unique items; profusely illustrated.

# PRACTICAL WIRELESS

VOL 42 No 12

issue 722

**APRIL 1967** 

# TOPIC OF THE MONTH

# Repairers All

T is probably true to say that inside most radio enthusiasts is a service engineer trying to break out. Overlooking the whimsicality and remembering that some folk would prefer the terms "technician", "repair mechanic", "troubleshooter" or "bodger" to "engineer", there is no doubt that we all derive satisfaction from restoring a dead set or stimulating a sickly one to vigorous health.

Although relatively few readers are professional repairers, there can be even fewer who do not find themselves involved at some time or another in handling faulty equipment. Indeed, it is clear that many in our ranks obtained their introduction to the hobby purely in order to obtain sufficient grasp of the subject to be able to repair and look after their radio sets.

Once embarked on the hobby you cannot hope to escape. Apart from looking after faults which develop in equipment you have built, there is the occupational hazard we all know so well. Once having been seen with a copy of P.W. or caught with a soldering iron in his hand, the enthusiast, no matter how elementary his knowledge, immediately achieves the local reputation of being "a radio expert". He then becomes prey to all his neighbours, friends and relatives who produce a regular supply of broken-down radios, defunct tape recorders, ancient amplifiers and (probably) a miscellany of inoperative electric irons, heaters and other hardware. These pieces of equipment always have a common feature: there's nothing much wrong with them, probably just a loose wire!

To many people, however, repair work is the main interest in the hobby. There is a peculiar (some would say horrible) fascination in fault finding. A large proportion of jobs fall into general routine, but there sometimes occurs a "dog" which seems like a combination of a Chinese puzzle, *The Times* crossword and a Sherlock Holmes case. To the real service man these are the spice of life and success is sweet.

What we have been saying is that to some degree we are all repair men—some are born service engineers, some achieve skill in servicing and others have servicing thrust upon them! Although reading is no substitute for practical experience, we hope that in the months ahead our new series of articles will be of interest and help to anyone engaged in Repairing Radio Sets.

W. N. STEVENS—Editor

# **NEWS AND COMMENT**

Leader		899
News and Comment	900,	928
On the Short Waves  by John Guttridge and Dav Gibson, G3JDG	vid	908
Practically Wireless		300
by Henry		917
New Books		938
The MW Column by Alistair Woodland		945
Club Spot—Silverthorn Radio Club G3SRA	0	946
<del></del>		

# CONSTRUCTIONAL

Multiband Transistor Superhet by F. G. Rayer, G30GR	902
A Novel Transistor Preamp by K. T. Wilson	906
Dual Control Intercom by Mike Fisher	918
Crystal Calibration Marker by A. S. Carpenter, G3TYJ	921
Top Band Transceiver—Part 2 by T. Simon	933

# **GENERAL ARTICLES**

Idea for an Infinite Baffle by G. R. Fletcher	910
Improving Cheap Tape Recorders	
by W. S. Fowler, M.A.	913
Repairing Radio Sets by H. W. Hellyer and	
Gordon J. King	924
Modulated Light Transmission by H. L. Mason	941

MAY ISSUE WILL BE PUBLISHED OF APRIL 7th

All correspondence intended for the Editor should be addressed to: The Editor, "Practical Wireless", George Newnes Ltd., Tower House, Southampton Street, London, W.C.2. Phone: TEMple Bar 4383. Telegrams: Newnes Rand London. Subscription rates, including postage: 38s, per year to any part of the world. © George Newnes Ltd., 1967. Copyright in all drawlings, photographs and articles published in "Practical Wireless" is specifically reserved throughout the countries signatory to the Berne Convention and the U.S.A. Reproductions or imitations of any of these are therefore expressly forbidden.

# Frequency Allocation

Having read the March 1967 issue of Practical Wireless, I wish to comment on some of the future broadcasting plans. On the subject of local sound radio, the White Paper says "The only possibility for such a service lies in v.h.f. . . ." We are all aware of the crowding that is prevalent in the medium wave band: could not this band be internationally stretched in frequency and this extension used solely for low power local broadcasting? The extension of the m.w. band to 1655kc/s would allow 6 extra channels (8kc/s spacing). These 6 extra outlets should be sufficient for any local radio plans if low power transmitters are used to give short range coverage of about 15 miles. Surely with the coastal and maritime services moving to the v.h.f. bands, it should be possible to extend the m.w. band for much needed local

With reference to the "Pse QSL" article, I think an S-Meter calibration of 100µV in reads S9 would be correct. 1µV signals would hardly be readable on most Rx's never mind moving an S-Meter.

**Desmond Walsh.** Co. Tipperary, Republic of Ireland.

You have a point regarding the allocation of frequencies for broadcasting. We would go further and say there is an urgent need for revisions, and probably rethinking, in other parts of the radio spectrum. You missed the point, however, about the S-meter readings—the specimen report (as stated) was hypothetical and merely intended to give a general pattern, the callsigns, names and other details also existing only in imagination.—Editor.

# Ready-made v Kits

I have been a reader of P.W. and P.TV. for many years and I have recently made up some kits offered by your advertisers. Compared to the manufactured and tested units, these kits supplied are a flop and certainly do not prove economical. Advertised goods from Japan and Russia seem to be the best buys. Any comments from other readers?

S. Lenner.

Leytonstone,
London, E.11.

# **Transistor Terminology**

I too used to use valves but on account of the modest price and efficiency of transistors, have changed over. Many designs printed in this, and other journals employ Newmarket, Texas and Mullard transistors, to say nothing of Hitachi, Mazda, Sinclair, all of which use different notations. Also there does not seem to be any reliable equivalents data available.

Edwin King.

Cookham Rise, Berkshire.

# **NEWS AND..**

#### NEW VENUE FOR RSGB EXHIBITION

The Radio Communications Exhibition is now renamed the International Radio Engineering & Communications Exhibition and will be at a new venue, The Royal Horticultural New Hall.

#### VERSATILE DIE-CAST BOXES FOR THE CONSTRUCTOR

Electronic Services—STC, introduce a range of aluminium die-cast boxes in five sizes from  $4\frac{3}{4} \times 3\frac{3}{4} \times 1\frac{5}{32}$  in. to  $10\frac{3}{4} \times 6\frac{3}{4} \times 2\frac{5}{32}$  in. They feature internal slots for sliding screens and printed circuit boards. Ranges of Veroboard are available to provide a wide variation of component layout and interconnection arrangements.

#### **ROBERTS INTRODUCE THE R303**



Roberts' Radio Company Ltd., Molesey Avenue, West Molesey, Surrev recently released model R303 which employs a transformerless audio amplifier which has been designed to give extra clarity and good reproduction of the lower frequencies.

Model R303 incorporates 8 tran-

sistors and three diodes: an AF115 self oscillating mixer, two AF117 i.f. amplifiers, one BC108 audio preamplifier, one AC127 audio amplifier, one AC128 driver, one AC127 and one AC128 as complementary output pair and OA90, AA119, BA114 diodes. Medium and long waves are covered and the operating voltage is 9V. The speaker is a 7 x  $3\frac{1}{2}$  in. elliptical having a  $10\Omega$  impedance. A ball-bearing turntable is fitted to the receiver base and sockets are provided for a car aerial and earphones. Housed in a wooden case covered with Rexine leathercloth in a choice of scarlet, warrior blue and silver green, the complete receiver measures  $10 \times 5\frac{5}{8} \times 3\frac{3}{4}$  in. An alternative case has a black rexine covering with oiled natural teak end panels. Price is 15 gns. inc. battery and PT.

## FROM COMMUNICATIONS Rx TO PEA BULBS

dca Electronics announce the publication of their new catalogue of equipment and components. Items listed range from communications receivers to dial bulbs. The price of this catalogue is 1s. 6d. and copies may be obtained from dca Electronics Limited, 28 Uxbridge Road, Ealing, W.5.


#### TREASURE TROVE

Remember all those old radar sets which flooded the surplus market after the war. There are still a few about and one begins to wonder if they might prove an investment. Some of these units were literally crammed with EF50 valves and many excellent circuits were designed and built around them. The latest price list from Mullards shows that the price for these valves new is £1 15s. 0d. each. Quick—up into the loft and search the junk box, you may be harbouring a fortune!

(A spokesman for Mullards commented that these valves were now produced specially on short run production, hence the high manufacturing cost and in turn the high purchase price.)

# ... COMMENT

# SONIC STYLING FROM VAN DER MOLEN



Designed around the Philips compact cassette system, Van Der Molen have produced three units—the Sonic Range—housed in polished wood cabinets suitable for placing on a bookcase or room divider.

The *Sonic Eight* is claimed to be the first stereophonic tape recorder based on a cassette system to be designed and produced in England. Associated units are the *Sonic Six* (mono record/play) and the *Sonic Seven* (stereo play) both at 39 guineas. All these transistorised units may be used in conjunction with external pickup and turntable or an f.m. tuner. Sockets and amplifier controls are in a recessed side panel.

The Sonic Eight (shown above) is a 4-track machine and tapes will give either 2 x 30 mins. or 2 x 45 mins. playing time. Fast forward and rewind is 70 seconds. Playback frequency response is  $60-10,000c/s\pm3dB$  and record frequency response is  $100-10,000c/s\pm3dB$ . Amplifier output is 4W per channel and two meters indicate the recording level. The speakers are high flux 5in. round types, one of which is detachable so that a full stereo effect may be obtained. It operates from 110-205-225-245V a.c. 50/60c/s or 20-25V d.c. Power consumption is 15W. Dimensions are  $21 \times 7\frac{1}{2} \times 5in$ , weight is approximately 15lb. and the recommended list price is 49 guineas, complete with cassette, dynamic microphone and recording lead. Van Der Molen Ltd., 42 Mawney Road, Romford, Essex.

#### **TECHNICAL WRITING COURSE**

International Correspondence Schools now have a home-study course on technical writing which covers the syllabus of the City and Guilds of London Institute certificate examination (329). This course is geared to the special needs of technicians, technologists, engineers, scientists, technical journalists and others. It is designed to give practice in obtaining, sorting and using the information required for technical articles and report writing and as a part of the syllabus, the student is asked to complete five selected technical writing assignments.

Full details of the course are available from the Principal, ICS Ltd., Intertext House, Parkgate Road, London, S.W.11.

#### MAINS TESTER SCREWDRIVER



From Vitrex (Sales) Ltd., 457/463 Caledonian Road, London, N.7, comes the "Testmaster" mains tester embodying a cartridge fuse testing socket which also carries a spare fuse.

This instrument is moulded throughout in tough nylon, has a high intensity neon, high voltage insulation and a chrome vanadium blade. Suggested retail price is 7s. 6d.

# It Still Hertz!

Your leader (December, 1966) declaring the intention of Practical Wireless to continue use of the term "c/s" for cycles per second instead of following the recently-devised "Hz" was like a breath of fresh air to the mental asphyxia being caused in recent years in electronics by the rising generations, who might sometimes do better to pay a little regard for the simple wisdom left them by their forefathers.

The object of electronic abbreviations and symbols is to provide a shorthand that enables a circuit or data to be more readily understood than otherwise. In recent years, however, much time and thought have rather misguidedly been devoted towards devising obscure abbreviations and sub-dividing the originally sensible and moderate number of symbols into such a forest that the wood cannot now be seen for the trees. In fact, the prior equipping of oneself with a tome of symbols, of so appreciable a size that reference for a particular symbol may itself require some minutes, is becoming the accepted thing.

No one, without first having been specially taught, could possibly appreciate that "Hz" meant cycles per second. The abbreviations "c.p.s." or "c/s", are capable of ready comprehension, which is as it should be; this feature, surely, far outweighs the use of "Hz" because it may be used by foreigners, or is said to honour Hertz, or may be quicker to say?

With every respect for Hertz (1857-1894), to whom I am sure there must be better ways of paying due honour, I fully applaud and endorse the independent decision to continue "c.p.s..", or "c/s", in PRACTICAL WIRELESS and hope this outlook receives wider recognition.

Peter W. Feesey, M.R.S.G.B., Dip.C.A.Eng., A.R.Ae.S. London, S.W.20.

# Correction: The Explorer VHF Receiver

It has been brought to our attention, by the author, that four of the component values given in the circuit diagram and one of the items in the components list for The Explorer (January 1967 issue) are incorrect. To put matters right, the circuit diagram (page 646) should be amended as follows: R4 should read  $100\Omega$ , C4— $2\cdot2$ pf, TC2—3 to 8pf, and R9 should read  $4\cdot7$ k $\Omega$ . To correct the components list (page 649), the value of R9 should read  $4\cdot7$ k $\Omega$ .

More News and Comment on Page 928

MULTIBAND TRANSISTOR SUPERHET

F.G. RAYER G3OGR

HIS receiver is constructed in three sections—mixer, intermediate frequency amplifier, and audio amplifier, and covers approximately 10-550 metres. It is built in a 3in. deep chassis, which encloses all items except the plug-in coils, so a cabinet is not required. This also allows the coils to be reached easily.

Denco (Clacton) Ltd. "Blue" coils are used for aerial tuning, and VC1 is a panel mounted trimmer. This circuit can thus be easily trimmed for best results, with any aerial, and there is no need for the fixed trimmers which often have to be provided and adjusted. The "Red" oscillator coils have a fixed trimmer TC1, which is left at about half capacity. VC2/VC3 is the ganged tuning capacitor. Cp1, Cp2 and Cp3 are padder capacitors, wired to tags 2, 3 and 4 of the oscillator coil holder. The coils are so made that the correct padder is in circuit when a coil is inserted. There is no padder for the highest frequency range.

The mixer section is constructed on the chassis. Coils for any of the following bands may be inserted: Range 2, 580-194m., Range 3, 180-57m., Range 4, 60-20m., Range 5, 28-9.5m. For general s.w. listening, Range 4 is recommended. Range 3 includes Amateur 80m. and 160m. bands and many other transmissions of interest. Range 5 gives very good results on those bands under 20m.

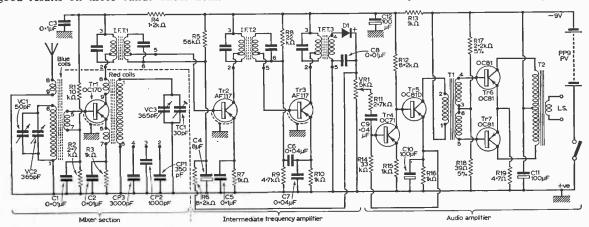
The intermediate frequency amplifier uses AF117 transistors, which give high gain and require no neutralising, and first and second i.f. transformers are double tuned. This allows five tuned i.f. circuits in all, with very good selectivity. Automatic volume control bias is obtained from the diode, and is applied to the first AF117 via R6. This operates the tuning meter, if required.

The audio amplifier has an OC71 and OC81D, directly coupled in a stabilised circuit, and driving two OC81's by means of T1. This is a very straightforward arrangement, with high gain and ample power output. Construction and testing are simplified by building i.f. and a.f. amplifiers as separate units. If necessary, the sections can be tested individually. Later, an aerial loading capacitor can be added, and helps secure best possible results on all bands, especially with a long aerial.

# Audio amplifier

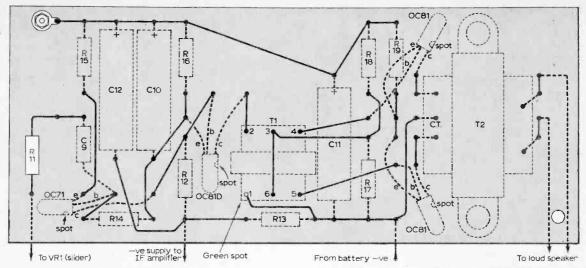
If this is built first, it can be tested with a pickup, audio generator, or any other source of audio signals. It is assembled on 1/16th in. paxolin 5½ x 2¼in. Fig. 2 shows the top of the panel. Drill ¼in. holes for the mounting bolts, and for T2. A 1/16th in. drill is suitable for the other holes.

T1 is secured by its wire ends, and a green dot



COVER SUBJECT

Fig. 1: Circuit diagram of the receiver showing the different sections.



marks tag 1. T2 is bolted in place.

The working of the output pair depends very much on the exact values of R17 and R18. Five per cent tolerance resistors should normally be satisfactory although ten per cent resistors do equally well if chosen for proper results. If the current drawn by the a.f. amplifier section exceeds 12mA, with no signal, R17 needs to be a trifle higher in value, or R18 a trifle lower. Should battery drain be low, and reproduction distorted, reduce the value of R17, or increase that of R18. Do not switch on with R18 disconnected. With an audio

signal taken to R11, the a.f. amplifier should draw roughly 10mA with no output, rising to 40mA peaks at high volume. For normal volume, current will be in the 40-20mA range.

One of the quite large 9V batteries is recommended. Be sure polarity is correct—positive to chassis (via on/off switch).

# I.F. amplifier

This is built on paxolin 4 x 2½in, and the layout is shown in Fig. 3. Drilling positions for the i.f.t. pins can be found by pressing paper on the pins, then marking through this on to the paxolin. Each i.f.t. must go in its correct circuit position, and must be placed so that the pins

come as in Fig. 3. Note that the screening can tags are connected to the earth (chassis) line. This section is assembled and wired as shown in Fig. 3. A soldering tag near C8 provides a connection with the chassis, when the amplifier is placed in position.

The leads of the transistors can be of such a length that the tops of the transistors are about

Fig. 2: Wiring diagram of the audio panel. Components shown dotted are on the other side.

level with the top of the i.f. transformer i.f.t.3, which is shorter than the other i.f.t.s. The completed amplifier occupies the position shown in Fig. 4, and is mounted in the same way as the a.f. amplifier. It may be tested first. The top i.f.t. cores can be reached with a small trimming tool when the amplifier is in place. Lower cores are reached through holes in the chassis side.

If a signal generator is available, provide a modulated output at 465kc/s. Inject this at pin 5 of i.f.t.2

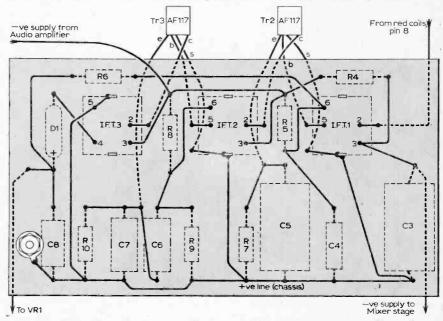


Fig. 3: Details of the i.f. panel. Frequency changer wiring shown in Figure 4.

and adjust the core of i.f.t.3 for best output. Move the generator input to pin 5 of i.f.t.1 and adjust both cores of i.f.t.2 for best results. Then inject at pin 2 on i.f.t.1, and adjust the cores of i.f.t.1. These adjustments are touched up after the amplifier is in position.

If no generator is available, leave alignment

until the mixer is completed. Then tune in a local transmission, preferably on medium waves. Rotate each i.f.t. core for best results. If the signal strength meter is included, this will correspond to maximum meter reading. Otherwise make adjustments by ear, or by observing readings on a meter placed in one battery lead. The programme should carry speech at uniform volume when aligning for

Fig. 4: Layout of first stage components. Note position of audio and i.f. panels.

maximum battery current to the output stages. At the same time VRI should be turned back as necessary to keep speech peaks down to 30-40mA or so. Later, either provide a small input from a signal generator, or repeat adjustments on a weak, stable signal. The latter can be a local m.w. station, received with no aerial, or with a very short wire.

# Mixer section

This is assembled under the chassis as in Fig. 4. Holes should be drilled before mounting i.f. and a.f. sections. A ¼in. dia. chassis punch is most suitable for the coil holder holes. Put tags under the securing nuts for chassis connections MC. VC2/3 has an internal 6:1 ratio slow motion drive. Its

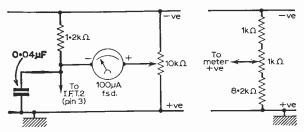


Fig. 5: Details for wiring in an "S" meter. The diagram on the right shows an alternative to the  $10k\Omega$  pot.

spindle passes through a clearance hole, and it is fixed to the front runner of the chassis by 4BA bolts. Washers or other spacers about  $\frac{1}{8}$  in. thick are required between the chassis and capacitor. The bolts must be short so as not to touch fixed or moving plates. The panel is held by the nuts on VRI and VCI. The tuning scale was a protractor with 2in. radius. A pointer can be bought, or made

from perspex, or a stout straight wire. The wire may be soldered to a piece (with grub screw hole) sawn from a shaft

coupler.

VC1 is best left off until the aerial coil holder is wired. VC1 is then connected to the chassis and Trimmer TC1 is supported by short, stiff connections. All leads can be 20s.w.g. with sleeving necessary, where should be short and direct. The OC170 is placed as in Fig. 4. In this circuit, padders Cp1, Cp2 and Cp3 are not very critical. VC1 can be Provided for maximum peaked volume, there is no loss of efficiency, so the padders need not have very close tolerance.

When wiring is completed, take the black lead from the i.f. strip along near the front of the chassis to R1.

The coils, as supplied, generally seem to have the cores screwed fully in, for packing purposes and they should be unscrewed to allow the slug to be positioned half way. Band coverage depends on the position of the oscillator core, so this should be locked with a 6BA nut, after any adjustment necessary. For best reception of weak signals an earth is required, and it can be attached to one of the chassis bolts. A long, high aerial will also improve signal strength and range.

Normally, VCI should peak for maximum signal strength or maximum background noise. On the higher frequencies, in particular, some signals may be heard which cannot be peaked by means of VCI. This is due to "image frequency" reception, which arises with any ordinary superhet, and which would probably not be identified as such if VCI

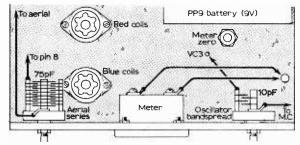


Fig. 6: Top-chassis view showing positioning of the coils and front panel components.

were not variable. It is caused by strong signals, not tuned in by VC2, nevertheless reaching the mixer. Placing a small capacitor between tag 8 of the aerial coil holder and the aerial lead will somewhat reduce this effect. A panel operated capacitor may be used, fitted above the chassis near the aerial coils. For general purposes, a 75pF or 100pF capacitor is suitable. Opening it reduces signal input, and also somewhat increases the selectivity of the aerial coil circuit. On some frequencies it will be found quite useful. The corner of one moving plate can be bent so that the capacitor shorts out when closed.

If listening is confined to a narrow band of frequencies, the addition of a bandspreading capacitor will be found useful. This can be about 10pF. It is mounted above the chassis, and is wired to the chassis and rear section of the ganged capacitor. This allows fine tuning over a narrow band of frequencies. With very weak signals, VC1 is adjusted slightly, to maintain alignment. Should a low value 2-gang capacitor be to hand, its sections could be wired in parallel with VC2 and VC3, to remove the need for adjusting VCI when using bandspread

# **Tuning Meter**

The collector current of the first AF117 depends on a.v.c. bias and is around 400 µA with no signal, falling to about  $200\mu A$  with strong signals. This can be arranged to operate a signal strength or tuning meter. Fig. 5 shows a bridge circuit in which the meter reads zero for low signal levels, rising with signal strength. Disconnect pin 3 of the 2nd i.f.t. from the negative line, and connect a  $0.04\mu F$ capacitor from pin 3 to earth line. Add the 1.2kΩ resistor and  $10k\Omega$  or similar potentiometer as shown. The latter is best on the chassis, and the spindle can be slotted or fitted with a knob. Initially place the slider near the negative end of the element. Careless adjustment will cause a quite heavy current in the meter. If preferred, this can be avoided by using a fixed resistor in series with the potentiometer, Fig. 5. A miniature type square meter can be accommodated above the tuning dial.

With the aerial disconnected, carefully adjust the potentiometer for zero reading. The reading should approach full-scale for a very strong signal. Adjusting VC1, improving alignment, or increasing the efficiency of the aerial or earth, will cause higher meter readings. There is no reading on weak signals which provide no a.v.c. voltage.

# components list

Resistors ½ w 10% unless stated.				
Resistors:	Capacitors:			
R1 10kΩ	C1 0·01μF 150V			
R2 2·7kΩ	C2 0·01μF 150V			
R3 1kΩ	C3 0·1µF 150V			
R4 1·2kΩ	C4 8µF 6V			
R5 56kΩ	C5 0·1μF 150V			
R6 8·2kΩ	C6 0·04μF 150V			
R7 1kΩ	C7 0·04μF 150V			
R8 22kΩ	C8 0·01μF 150V			
R9 4·7kΩ	C8 100µF 12V			
R10 1kΩ	C9 0·04μF 150V			
R11 2·7kΩ	C10 100µF 6V or 12V			
R12 8·2kΩ	C11 100µF 12V			
R13 1kΩ	C12 100µF 12V			
R14 33kΩ	CP1 350pF 5%			
R15 1kΩ	CP2 1000pF 5%			
R16 1kΩ	CP3 3000pF 5%			
R17 2·2kΩ 5%				
R18 39Ω 5%	VC1 50pF air spaced variable.			
R19 4·7Ω	VC2/3 Jackson 02 (2 x 365pF)			
VR1 5kΩ pot. with	slow motion variable.			
switch.	TC1 30pF air spaced trimmer.			
Semiconductors:	Inductors:			
Tr1 OC170	T1 Weyrad (Electronics) Ltd.			
Tr2 AF117	LFDT4			
Tr3 AF117	T2 ditto OPT1			
Tr4 OC71	IFT1 IFT18/465			
Tr5 OC81D	IFT2 IFT18/465 Denco			
Tr6 OC81	IFT3 IFT14/465 (Clacton)			
Tr7 OC81	Coils, Blue and Red, Ltd.			
D1 OA81	ranges 2, 3, 4 and 5. J			
Miscellaneous:				

4-sided chassis 7 x 5 x 3in. deep. Two B9A nonskirted holders. Panel 7 x 5½in. Paxolin 4 x 2¼in. and 5½ x 2½in. 9V battery (PP9), etc. Pointer and scale. Knobs.

A plug-in medium wave ferrite aerial can be used instead of the Blue m.w. coil. An aerial intended for 208pF tuning capacitor can be adjusted so that alignment over the band falls within the range of VC1. The aerial is supported a few inches clear of the metal chassis, and connected to a plug-in base to fit the B9A holder. Take the tuned winding to pins 1 and 6, and the base coupling coil to pins 5 and 7.


Dear Reader.

This is to invite you to join us at the Practical Wireless Film Show to be held at Caxton Hall, Carlon Street, London, S. W.1., on Friday, April 14th, at 7-30 p.m. sharp.

In conjunction with Mullard Ltd., we will be showing the Film "Electrons in Harness" followed by a topical talk "Transistors and Television". Refreshments will be provided in the interval.

Dickets are free and applications should be made to - Film Show, Practical Wireless, Tower House, Southampton Street, London, W.C.2. A stamped addressed envelope of adequate size must be included.

The Editor and Staff, Practical Wireless and Practical Television.



# A **NOVEL TRANSISTOR PREAMP**

HE amplifier described here was built to be used as a universal preamp, capable of handling audio or video signals when the gain of the a.f. amplifier, the oscilloscope or the video amplifier of the TV set was insufficient. For such a purpose the preamp had to have very good frequency response, several switched gain settings, and had to be easy to build.

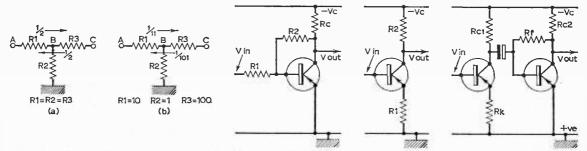
The answer was found in a new theory of transistor amplifiers developed by an Australian authority. Normally, the design of wide-band transistor amplifiers is an extremely difficult business, as anyone who has applied the formula for the gain of a single transistor stage to predict the gain of a complete amplifier will know. The whole trouble is that the gain and the input and output impedances of any stage of a transistor amplifier depends on what has gone before and on what follows. For example, if we make up a simple single-stage transistor amplifier and set up equipment to measure its gain and output impedance, we will find that the results we get from a  $75\Omega$  source are quite different from those obtained using a  $50k\Omega$  source. This effect is not found to any noticeable extent in valves and is due to the internal feedback in the common types of transistor. One method of getting round all this is to use the most modern types of silicon planar transistor, where the internal feed-back has been reduced to negligible proportions. Alas, these transistors are still very expensive in this country, and the manufacturers seem reluctant

to release details of circuits using such devices. Those of us who do not have rich aunts in the USA are therefore forced to use cheap and readily available germanium transistors, and to find circuits which will enable us to construct amplifiers of good performance.

# **New Approach**

This new approach is, like all good things, basically very simple. If the trouble with transistor amplifiers is interaction, we shall minimise the interaction by mis-matching between stages of the amplifier. Figure 1 illustrates the principle involved. In Fig. 1a, R1 represents the output impedance of one stage, and R2 and R3 represent the input and feedback impedances of the next stage. Suppose that all these impedances are equal. If now a voltage V appears at A, the voltage at B is V/2since R1 is equal to R2; and this is the voltage "gain" of the coupling stage. The same argument applies in the opposite direction, though, and the feedback "gain" must also be 1/2. Since the forward gain is equal to the feedback gain, feedback theory tells us that the overall stage gain of the transistor to which this network is coupled must be one. Therefore a pair of transistors coupled in this way would have the same gain as a single transistor. This is a vivid example of the difficulty of predicting the effect of cascading transistor stages.

Now consider the values given in Fig. 1b. Here the forward voltage gain is 1/11 and the feedback



Left to right. Fig. 1a, 1b: Principle involved in mismatching. Fig. 2: Shunt Feedback. Fig. 3: Series feedback. Fig. 4: A series feedback stage coupled to a stage with shunt feedback.

gain is 1/101. The ratio is a little more favourable this time, but the overall gain of the stage is still set by the feedback impedance, R3, whose precise value cannot be calculated, as it depends on the operating conditions of the transistor. The obvious method of stabilising the transistor impedances is by the use of feedback on each stage, and this indeed is the method used. There are two ways of applying local feedback to a transistor amplifier stage, shunt, illustrated in Fig. 2 and series, illustrated in Fig. 3. In either case the gain is very nearly equal to R2/R1. It is a remarkable thing about the design of transistor amplifiers that an approximation is usually better for practical purposes than the most carefully worked "exact" solution. I use the word exact in quotation marks here because such solutions are usually worked with little or no regard to the large spread of transistor parameters and to the effects of coupling stages referred to earlier.

We know from feedback theory that the series feedback amplifier has high input and output impedances and the shunt feedback amplifier has low input and output impedances. If, then, make the stages of a transistor amplifier of alternate series and shunt stages, we should be able to predict the gain of the amplifier accurately.

This turns out to be correct, and a further simplification can be made. In the circuit of Fig. 4, where biasing arrangements have been omitted in

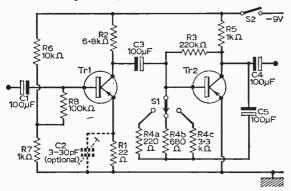


Fig. 5 (above): Circuit diagram of the preamp. Fig. 6 (right): Veroboard layout and wiring.

order to show the feedback components more clearly, a series feedback stage has been coupled to a shunt stage. If the feedback resistor for the shunt stage is very much less than the load resistor for the first stage then the feedback resistor will in fact be the a.c. load for the first stage. The overall gain of the two stages is therefore Rf/Rk.

The following are therefore the conditions for being able accurately to predict the gain of a transistor feedback amplifier:

 Use of alternate series and shunt stages. 2. Shunt feedback resistor must be small compared with the natural feedback of the transistor—the method may be inaccurate with some old types of power transistor.

3. Series feedback resistor (in the emitter lead) must be large compared with the emitter impedance of the transistor, which is usually about 6 ohms.

It is also necessary that for cascaded stages, the

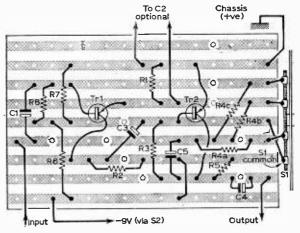
shunt feedback resistor should be much smaller than the d.c. load resistor of the series stage.

To illustrate the use of these rules, the design of the wide-band amplifier will be outlined. The basic circuit is shown in Fig. 5. We shall aim for switched gain positions of  $\times 10$ ,  $\times 30$  and  $\times 100$ , and a bandwidth of about 20Mc/s in the ×10 gain position; this implies a bandwidth of around 2Mc/s in the ×100 gain position.

The first limitation is the emitter resistance of the series transistor because the series feedback resistor must be greater. We can reduce the emitter resistance of the transistor by using a large standing current, but this in turn will make it difficult to use a high value of d.c. load resistor, unless a fairly high voltage line is used.

## Practical Values

For the series feedback resistor,  $22\Omega$  is a good compromise. This at once fixes the shunt feedback resistors as 220 $\Omega$ , 680 $\Omega$  and 2.2k $\Omega$ . For the d.c. load to be large compared to this last feedback resistor would require a load of at least  $22k\Omega$ , which in turn would need a battery voltage of at least 22V to bias the transistor to 1mA. We could, of course, use a 24V line; but with such a small handy amplifier it would seem a pity not to use a small 9V battery. We shall therefore bend the rules a bit;



we shall make the load large compared to the intermediate gain feedback resistor, of  $680\Omega$ . This settles the load at 6.8k0, and we now have to find a feedback resistor which gives us a value of 2.2kΩ when in parallel with  $6.8k\Omega$ . Using the usual formula for shunt resistors, this works out at just over  $3k\Omega$ , and we can use the nearest value of 3·3kΩ.

The d.c. shunt feedback resistor, R3 can now be specified, it must be much larger than the largest of the switched feedback resistors, and we can use  $220k\Omega$  here. The collector load of the second transistor will not be too critical due to the use of d.c. feedback through R3; we can make it  $1k\Omega$ . It only remains now to specify the coupling capacitors and the bias network for the first stage to complete.

Have we forgotten something? We have not so far specified the transistors, and this is the most

-continued on page 950

# ON THE SHORT WAVES

# MONTHLY NEWS FOR DX LISTENERS

# THE BROADCAST BANDS

# by JOHN GUTTRIDGE

OME readers have been confused recently between kilohertz and kilocycles. The difference is purely in name, the two terms being synonymous. The actual frequency is the same e.g. 15,000kc/s=15,000khz.

## **ASIA**

China (Taiwan): Broadcasting Corporation of China (53 Sec, Jen Ai Road, Taipei, Taiwan) has English at 0250—0350 on 7,130/11,825/15,125/15,345/17,720/17,780/17,890 and 1800—1900 on 9,685/9,765/11,725/11,825/15,125/17,890.

India: All India Radio (P.O. Box 500, New Delhi) now using 15,165/17,705 in English from 1000—1100 to Australia. To Europe 7,215 is used 1715—2200, 9,915 1915—2200, 11,905 1715—2000. The 1845—1930 French transmission is on 7,290.

Pakistan: Radio Pakistan (Broadcasting House, Bunder House, Karachi) now using 17,770 during its 1335—1350 English Tx.

#### **EUROPE**

Albania: Radio Tirana (Rue Ismail Quemal, Tirana) using the new frequencies of 6,155/1,214. English noted 0630—0700 6,155, 1200—1230 7,265 and 1500—1530 or 1,214. The 1,214 outlet blots out the BBC Light Programme in East Anglia during the 1500 Tx.

Denmark: Radio Denmark (Radio House, Copenhagen V) will from March 3 air its South American transmissions on 15,165 at new times. There are Danish 2000—2045 and Spanish 2045—2115.

Finland: Radio Finland Unioninkatu 16, Helsinki) now gives its Finlandia Mixture English programme at 1600—1630 Saturday and 1215—1245 Sunday over 9,555/11,805/15,185.

Germany: Deutsche Welle (Bruederstrasse 1, Postfach 344, Cologne) to have four 250kW transmitters by the summer of 1968.

Great Britain: BBC (C.E.X.B., Bush House, London, W.C.2) has stopped its 1730—1800 Albanian transmission and is to cut the Arabic service by two hours. The General Overseas service has been noted during the morning on 25,650/25,670. From 1415—1445 the BBC relays the Canadian Broadcasting Corporation's Russian service over 7,260.

Holland: Radio Nederland (P.O. Box 222, Hilversum) has free leaflets on the following: Aerials; a 13,16, 19 m.b. Converter; Selectivity improvement; a B.F.O. circuit; crystal calibrator; product detector for SSB; "This is Dxing"; and an English/Spanish DX vocabulary. Enrolment is now open for the station's propagation course to be aired from April—September.

**Hungary:** *Radio Budapest* (Brody-Sandor-S.O. 5-7, Budapest VIII) now uses 21,685/17,890/9,833/7,100/5,902/3,995 at 1930—2000 and 9,833/7,220/7,100 6,234/5,902/3,995 at 2200—2230 for English to Europe.

Monaco: Radio Monte Carlo (16 Boulevard Princesse Charlotte, Monte Carlo) has moved its 41 m.b. outlet 3AM4 to 7,140. The station is on the air from 0500—0100.

Portugal: Radio Lisbon (Rua do Quelhas 2, Lisbon) now transmits to Europe on 6,025/7,130/9,740 with English 2045—2130, French 1830—1915; Italian 1915—2000; German 2000—2045. The station is now understood to have two 250kW transmitters in service.

#### **AUSTRALASIA**

Australia: Radio Australia (Box 428G, Melbourne) reported in 11 m.b. on 25,750 in the morning. The 1214—1315 English transmission has moved to 11,710. Dxers calling programme for Europe is now being heard at 0845. Frequencies remain 11,710/9,560.

## **NORTH AMERICA**

Canada: Canadian Broadcasting Corporation (P.O. Box 6000, Montreal) is to have eight 250kW transmitters by 1970.

U.S.A.: Radio New York Worldwide (WNYW) (485 Madison Avenue, N.Y. 10022) now transmits in English 1145—1355 17,845/15,265/15,440, 1355—1900 21,530/15,440/17,845; 1900—2115 21,530/9,740/11,970/15,440; 2115—2315 15,440/9,740/6,145; 2315—0015 11,790/6,145/15,440; 0015—0045 11,790/15,440. There are slight differences on Sundays. Dxing Worldwide is now aired on Saturdays at 2307 and Sundays at 1607. Voice of America (U.S. Information Agency, 330 Independence Avenue, SW, Washington 25047, DC). Greenville has been heard in English at 1200 and 1500 on 26,040 and in Urdu at 1500 on 25,950.

#### **CENTRAL AMERICA**

Netherlands Antilles: Trans World Radio (5C Zoutpannenweg, Bonaire) now on 11,775 to Europe with Roumanian 2000, French 2015, German 2030 and English 2130—2200.

# **SOUTH AMERICA**

Brazil: Radio Dragao do Mar (Rua P. Pereira 383, Fortaleza, Ceara) reported with a fair signal at 2230 on ZYH29 4.775.

**Ecuador:** *La Voz de los Andes* (HCJB) (Casilla 691, Quito) now using 15,325/17,880 for English from 1845—2000. Then moves to 15,115/11,770.

Clandestine: Radio Revistanoted in Spanish at 2300 on 9,955. This station is thought to possibly be an outlet of Radio Pekin.

Contributors this month were Radio Nederland, E. Ashburner, Pathfinder Radio Group, A. E. Roxburgh, J. W. Smith, International Short Wave Club, Radio New York Worldwide, D. C. Oates, D. S. Abbot, Swiss Broadcasting Corporation, T. E. Rogers, M. C. Donnelly, B. Burling, S. J. Wisher.

THATEVER your poison it looks as though you're in luck if conditions continue the way they have this past few weeks. Whichever band you favour there's bound to be a lovely drop of genuine vintage DX to tickle your palate—if conditions continue. Twenty metres has come back into its own again and quite a large number of reports arrived which quoted a good assortment of stations liberally sprinkled between 14000 and 14350kc/s. Quite high activity on all bands although some seem to hear quite a batch of signals and others miss the boat completely. This is particularly true of 7Mc/s and sometimes 28Mc/s. In the case of 10 metres, this band is still a bit patchy so if it seems like an r.f. cemetery when you listen, try a different time.

The comments written by some s.w.l.'s are very interesting. One such report tells of a GW station who lives in a lighthouse with the antenna up the side. (Probably keys the lamp for local working!)

Alex Liggins (Fife), listened on eighty with the Beginners 5 Band t.r.f. as per Dec. '66 "P.W". He speaks very highly of both the band and the receiver. His log includes most of Europe raised on 100ft, of garden wire. From further afield Alex logged—CT3AV, K1NPA, K2RBT, VS9ARV, W1NQN, 3A2CP, 4U1ITU. While on 20 the best was VK3AD. How about it you superhet types? Chris Claydon advises that the time to listen on fearful forty is around 0130. All owls please note!

## TWENTY METRES

Very active now and certainly not dying out as

some of us thought earlier in the year.

Peter Elliott (East London, South Africa) has just finished the P.W. Progressive S.W. Superhet. Using an 89ft, piece of wire he logged this lot on phone CE6EQ, CR8AG, DU-1FH, 1HR, 9FB, EP-2AX, 2BQ, 3AM, HI8EFO, HL9KX VP2-AA, AQ, VP9SU, VQ9AA, VS6CJ, WA6EFB. numerous W6's and W7's, XW8-AX, BJ, BQ, BS, CA, YA1FV, YK1AA, YS-1HO, 2BB, ZL-1AH, 3AY, ZP5CF, 3W8D, 601AU, 9M2-NF, OV, 9M6JP, 9V1ND. If you don't hear the DX on twenty, then get yourself 89ft. of garden wire and the Feb. '66 issue of "P.W."

David Douglas usually keeps an ear on top band but lately the dial on the receiver has been tuned to 20. Best for the session-CX5AAM, K6RFW (a.m.), HV3SJ, TF2WHI, UF6KPA, LAIOK/MM. VK7CK, ZB2A, 4S7NE (Ceylon), 9M2DQ. David says that new callsigns are rampant again, 3B3= VO1, and 3C3=VE3. Wait till all G's become

AX27's! Israel is now 4X and 4Z too.

Henry Law (Belfast) "Sky Champion", 70ft. l.w. plus a.t.u. heard mostly EU's on phone but also managed—CTIKT, KJ6LKJ, SVØWL, SVØUF, TF2WJK, TF2WHI, VE-1AJO, 2BAZ, 3DFU, 3UR, 40X, VO11B, VK-2AVA, 3AUP, 5XK, 9FR, 9JV, ØOV, VR2DI, VU-2KX, 4OG, XEICCW, XF4RY. Martin Davies (Northumberland) writes: "The

VK signals were extremely strong, the S-meter reading for the VK3 station was 40dB over S9!'

# 40 AND DOWN

Down to 7Mc/s and lower once more, but don't worry, we're not alone. Those who do listen seriously on 40 swear by it for producing DX. The two virtues necessary are patience and persistence

(course—a receiver helps too!).

N. Henbry (Rye) EA12, 20 metre dipole at 25ft. captured these goodies on phone and that takes some doing on 40—EP2BU, H18XNO, K5OSH, PY7VON, PY8QQ, PZ1CF, UB5QG, VP6EW, VP6KL, W2SJH, WØ1PB, WALDBM, YV1PW. On eighty the same set-up raised—CN8AW, HI8XAL, K3UZE, K8YWG, MP4TBO, OD5EJ, UQ2KFT, VO1FX, W1FZJ/KP4, W2GO, W3BMS, W5KFD, 3B1FX (VO1FX) all s.s.b. Norman queries SV2HB heard on 80 at 2125 on 12.12.66,

C. Claydon (Fife), 84OC plus PR30, 12ft. vertical, tuned across 40 and heard-ET3RT, HI8XAL, HZ1AB, PY2-OTV, NE, PY6GN, PY7VON, PZICM, TF2WJX, TI2PZ, UL7IT, VE2TZ, VS9AJH, W8ZCK, WA9MJD, WB4CFN, XE1C, YV4NS, YV5BZH/6, 3C3BLU, 4Z4NAB, 7X2ED,

9Y4-AR, LE.

M. Smith (Shetland), PCR3, 35ft. vertical, claims he was heartbroken to read in February "P.W." "No DX on 20 and 15". His log for 21 reads— CT2AC, KIRPQ, LUIDAI, ST5SA, VEIGD, VK5KF (running 25 watts), VK6QL, VK6NA, W-1RF, 2PQG, 3LPN, 4POH, 8TUS, 9QHR, WA4UGB, WB2KWY, WØRWC, XE2SZ, ZC4DX, ZL2ACA, ZGAN, ZL2AOA, ZS4NL.

## 10 METRES

W. Nutt (Notts), says 28Mc/s is active in the early afternoons. His log reads—UA3VGN, UA3MOG, UT5KHT, VE3BVV, VP7NX, VQ8BJ, W1RFM, W2WQO, W9KAH, W9VUB.

David Douglas (see 20 metres), tuned in to ten metres and hooked—CR7CZ, CR7CI, CR7FM, FH8CD, VS9APW, ZC4MO, ZL1OD, 3C3AXF, 3C3BSM, 3C3DSL, 9J2MM.

N. Henbrey (see 80 metres) heard these on s.s.b. -K1LWI, W8HRS, WB2BEE, VK6CF, ZC4CI. ZEIJE. Norman writes to say that the VKØAA in his log printed in the Feb. issue should be DK ØAA, sri OM.

## NEWS AND CONTESTS

Contests and gatherings for this month include March 4-5th. 2 metre contest; 4-5th ARRL DX phone contest (should be a lively one to listen to, see if you can hear all States!); 11-12th BERU contest; 18-19th ARRL DX c.w. contest.

If you'd really like a challenge and you'd like to do something really useful then listen on April 2nd on eighty metres. It's the 3.5Mc/s QRP (low power) contest and all reports will be welcome.

Donald Wood writes from Nicosia and says that the "First Cyprus Amateur Radio Club will be on 160 and 80 by the end of March". He would like to hear from clubs or amateurs, his address is 9 Aetoles St., Nicosia.

# G.R.FLETCHER



# idea for... INFINITE BAFFLE

ITH the increasing installation of central heating systems in the older type of house, fireplaces and chimneys are becoming useless items. The unused fireplace is usually filled in and the space wasted.

This very nearly happened to the writer, but being a hi-fi enthusiast in the throes of rearrangement and in particular seeking a new location for the loudspeaker my thoughts drifted towards the type of "infinite baffle" in which the loudspeaker is built into a wall thereby taking advantage of the large effective baffle area.

It then registered that a good enclosure of this type was available—the now disused chimney and fireplace. There would be no need to knock holes in the wall and the chimney would have enough volume to load the small loudspeaker available.

This was all theorising, since I could find no account of anyone having tried it out. So it was decided to find out the hard way. As it turned out the practical work was easy and only a few tools and a little time necessary.

The first step was to ensure that the open tops of the chimney were covered, or as the builders term it "capped". Next, to prepare the fireplace by filling in with brickwork except for a hole just large enough to take the loudspeaker (Fig. 1).

A square-shaped recess was made on the face of the brickwork around the hole, to take the small wooden board on which the loudspeaker was

Front of fireplace See note Cement Board thickness Front view Cutaway side view Holes for fixing screws Fig. 1 (above): General details of sys-

Fig. 2 (below): Loudspeaker mounting.

mounted. This square-shaped recess was arranged by facing the brickwork with cement and leaving the recess the depth of the wooden board thickness. Possibly an expert mason could have prepared the hole so that the loudspeaker could be fixed directly on the wall.

The next step was to prepare the small wooden board from a hard wood, for mounting the loudspeaker, as in Fig. 2. This was made as small as possible, but stiff enough to secure the loudspeaker solidly to the wall. A small terminal block was fixed in a convenient position on the front of the board to take the loudspeaker connection.

Two small holes were drilled in the board for the wires from the loudspeaker to the terminals. These holes were just large enough to allow the wires to be drawn through under slight strain leaving no air gap in the hole.

When the loudspeaker had been fitted to the board and connections made to the terminals, it was only a matter of minutes to fix the board in position, with a screw in each corner (Fig. 2).

Before finally fixing the loudspeaker and board, I rolled up the pages of several newspapers into large wads and packed these up inside the chimney as far as I could reach. I wedged enough wads in position to ensure that soot and dust would not fall down the chimney. I found that this precaution did not affect the reproduction of the system.

A simulated log fire is normally placed on the fireplace surround, and this was most effective in screening the loudspeaker from view. This also reduced to the barest minimum the slight high frequency background hiss which is just perceptible on live radio transmissions, particularly when one is directly facing the loudspeaker cone. I did not place gauze or screening material over the board in front of the cone.

On testing, I did not quite expect such a revelation in sound. I had fitted a spare loudspeaker about 6 inches in diameter. Over the whole frequency range of a large orchestra, from the deepest bass to the highest scale of the violin, each instrument could be heard clear and distinct—the piano was certainly right in the room! The percussion instruments were clean and crisp even with the volume at a high level; no boom and the sound seemed to roll outit was not forced out. Speech was excellent and such difficult sounds as clapping hands were heard just as they really are. Most people who have listened have been most impressed.

Of course, I did check with the neighbour who shares the chimney stack if with the volume well up the sound level was noticeable. It was hardly perceptible in their room. This could have been the. objectionable point to this system!

Terminals

Board with speaker



# ...High Fidelity Amplifier by Wharfedale

Yes, designed by Wharfedale in their own laboratory to extremely high standards, to take its place in the professional studio yet handsomely styled to be equally at home in domestic surroundings.

Wharfedale Amplifier TYPE No. WHF-20 incorporates every refinement to ensure that the programmes fed into it from your tuner, pick up or tape recorder are amplified with precise accuracy at all volume levels.

Every necessary control is incorporated but there are no gimmicks. Whilst the technical expert will favour the flexibility of the controls and the reserves of power available, the layman will be delighted to find that here is a professional instrument that is easily controlled and handled.

To whet your appetite here is a brief specification:

Stereophonic high fidelity inte-grated control unit and power amplifier using silicon transistors throughout.

throughout.
20 watts (continuous) per channel
into 8 ohm load with total distortion of less than 0.2%.
Power response -3 db at 10 Hz
and 50 kHz (Ref 0 db = 20 watts)
Tone control range ± 17 db at

40 Hz and ± 12 db at 10 kHz. Filter slope variable from 0 db to 20 db per octave above 7 kHz. Switched loudness control gives up to 10 db of bass lift at low volume control settings. Discinput sensitivities of 3.5 mV or 50 mV (by switch) to match magnetic or ceramic cartridges. Switched rumble filter—3 db at 40 Hz. -18 db at 20 Hz. Tape input and output levels of 100 mV switched to allow tape monitoring.

monitoring.
Tuner and auxiliary inputs with
100 mV sensitivity.



For full details of this amplifier post this coupon now to:		
RANK WHARFEDALE		
IDLE BRADFORD YORKSHIRE		
NAME		
ADDRESS		
TOWN		
COUNTYPW.4		

YORKSHIRE RANK WHARFEDALE LTD IDLE BRADFORD

#### LAFAYETTE HA-63 COMMUNICATION RECEIVER



Outstanding value. High-class 4 band receiver covering 550kc/s—31 Mc/s. Seven valves plus rectifier. RF stage, illuminated "3" meter, 1.5 µV sensitivity. Electrical bandspread on 80/40/20/15 and 10 metre bands. Slide rule dial, aerial trimmer. B.F.O., ANL, Output for phones or speaker. 115/220/240V. A.C. Brand new, guaranteed. with manual. 24 Gns. Cart. 10/-

#### LAFAYETTE KT-340 COMMUNICA-TION RECEIVER SEMI-KIT

Build this wonderful receiver and save pounds. Supplied semi completed, main components ready mounted, R.F. section already wired and aligned. Full and precise instructions supplied. Specification:—8 valves+rectifier, 4 bands covering 550kc/s.-30 Mc/s. Incorporates 1 R.F. and 2 1.F. stages, 'Q' multiplier. B.P.O., A.N.L., 'S' meter, band-spread acrial trimmer etc. Operation 115/230V. A.C. Price 25 Gns. Carr. 104. Price 25 Gns. Carr. 10/-





HAM-1. 4 BAND COMMUNICATION RECEIVER COMMODICATION RECEIVER
4 wavebands covering 535 ke/s. to 30 Me/s.
5 valve superhet circuit. Incorporates 8 meter
B.F.O., BANDAPREAD TUNING, BUILLT-IN
4in. SPEAKER. FERRITE AERIAL AND
EXTERNAL TELESCOPIC AERIAL Operation
220/240 v. A.C. Supplied brand new ation 220/240 v. A.C. Supplied by with handbook. £16.16.0. Carr. 10/-.

#### GARRARD RECORD PLAYERS

SRP12 Player mono \$4,4.0; 1000 changer mono or sterce \$5,19.6; 2000 changer mono or sterce \$6,19.6; A50 Changer mono or sterce \$7,10.0; 3000 Changer sterce \$8,19.6; A76 Mk II \$2,91.96; SP25 Player mono or sterce \$9,19.6; A760 Changer mono or sterce \$10.10,6; A760 Changer mono or sterce \$10.10,6; A76 Changer mono or sterce \$25,0.0; 401 Transcription 26 gns. Brand new and gunranteed. All plus post and packing 57.

#### MAIN LONDON AGENTS FOR CODAR FOUIPMENT

Amplifier £9.19.6; Micro FM Radio Kits £5.19.6; Micro 6 Radio Kit 59/6; Micro Amp. Kit 28/6 Post Paid. All items available as advertised.

Super quality and guarante	. Brand new ed.
3 transistor	£6.15.0 pr.
4 transistor	£7.19.6 pr.
5 transistor	£8.4.0 pr.
6 transistor	£9.19.6 pr.

2-WAY RADIOS

6 transistor De Luxe £17.10.0 pr. 10 transistor 222.10.0 pr.
13 transistor 500MW 231.10.0 pr.
13 Trans. 1W 235.0.0 pr. Post extra.

These cannot be operated in U.K.



#### TRANSISTORISED TWO-WAY TELEPHONE INTERCOM.

Operative over amazingly long distances. Separate call and press to talk buttons, 2-wire connection. 1000's of applications. Beautifully finished in shony. Supplied comp. in ebony. Supplied com-plete with batteries and wall brackets. 26.10.0 pair. P. & P. 3/6

#### ZOM TRANSISTOR CHECKER

It has the full-est capacity for checking on A est capacity for checking on A, B and I co, Equally adaptable for checking diodes, etc. 8 p e c .: A: 0-7.0-9967, B: 5000 tec. 1.5 p. 1000 tec 5-200. Ico: 0-50



P.C.R.1. RECEIVERS

F.C.H.I. HECEIVERS
Brand New Condition—Pully Tested and
Checked before despatch. 3 Wavehand
with RF Stage—Wonderful value.
809-2980 metres 196-570 metres 5.6-18
Mc/s. with internal speaker 28.19.6.
Carr. 10/6 with circuit. Ping in extrana
power units. 230V A.C. 35/-, or 12V D.C.
19/6.

### MAGNAVOX 363 TAPE DECKS

New 3-speed tape deck, supersedes old Collaro studio deck. 2-track £10,10,0, 4-track £13,10,0. Carr. Paid.

#### AMERICAN TAPE

SINCLAIR TRANSISTOR AMPLIFIERS

ZP Amplifier 89/6; Z12 Power Pack 79/6; Stereo 25 Pre-

First grade quality American	tapes.
Brand new. Discounts for quantit	ies.
3in., 225ft. L.P. acetate	4/-
34 in. 600ft. T.P. mylar	10/-
5in., 600ft, std. plastic	8/6
5in., 900ft. L.P. acetate	10/-
5in., 1,200ft. D.P. mylar	15/-
5in., 1,800ft. T.P. mylar	35/-
5 jin., 1,200ft. L.P. acetate	12/6
53in., 1,800ft. D.P. mylar	22/6
5 in., 2,400ft. T.P. mylar	45/-
7in., 1,200ft. std. mylar	12/6
7in., 1,800ft. L.P. acetate	15/-
7in., 1,800ft, L.P. mylar	20/-
7in., 2,4000 D.P. mylar	25/-
7in., 3,600ft. T.P. mylar	58/6
Postage 2/ Over £3 post paid.	00/0

#### VARIABLE VOLTAGE TRANSFORMERS

Brand New-fully Shrouded, Input 230v.



00/00 c/o. Output 0-200
Volts.
1 Amp £4,10,0
2.5 Amp 25.17.6
5 Amp £9.0.0
8 Amp £13.10.0
10 Amp £17.0.0
12 Amp £19.10.0
20 Amp £32,10,0
2.5 Amp Portable—
Metal Case with Meter.
Fuses, etc. £9.17.6.

SILICON RECTIFIERS	
200v. PIV, 200mA	2/6
200v. PIV, 6 amp	5/6
400 v. PIV, 3 amp (SCR)	10/-
400v. PIV, 3 amp	7/6
1,000v. PIV, 650mA	6/6
800v. PIV, 500mA	5/6
800v. PIV, 5 amp	7/6
400v. PIV, 500mA	3/6
70v. PIV, 1 amp	3/6
150v. PIV, 165mA	1/-
150v. PIV, 25 amp	19/9
700v. PIV, 100 amp	49/6
Discounts for quantities. Post e	vtra

#### PORTABLE OSCILLOSCOPE CT-52

A compact (9in. v 8in. x 16½in.) general purpose 'scope T/B 10c/s-40 kc/s. Band width 1 Mc/s. Mullard DG 7/5 Zjin. CRT. For operation on 200/250v. A.C. Supplied complete with metal transit case, strap, test leads, and visor hood. Brand new. £22.10.0. Carr. 10/-. Supplied complete with instructions.



F.M. WIRELESS MICROPHONE 94-104 Mc/s. Transistorised. Operates from 9v. battery. Complete with additional secret tie clip micro-phone. List £12.10.0. ONLY £7,10.0. P. & P. 2/6. These cannot be operated in U.K.

### **ERSKINE TYPE 13 DOUBLE BEAM OSCILLOSCOPE**

Time base 2 c/s-750 kc/s, Calibrators at 100 kc/s and 1 Mc/s. Separate Y1 and Y2 amplifiers up to 5.5 Mc/s. Operation 110/230 volt A.C. Supplied in perfect working order. £22.10.0

#### LAFAYETTE TF-46 RESISTANCE CAPA-CITY ANALYSER

-2,000 MFD, 2 ohms-200 Megohms. Also checks impedance, turns ratio insulation 200-250 v. A.C. Brand New £15, Carr. 7/6.

# 0

TE-20 RF SIGNAL GENERATOR Accurate wide range signal generator covering 120 kc/s-260 Mc/s on 6 bands. Directly calibrated. Variable R.F. attenuator. Operation 200/240v. A.C. Brand new with instructions. £12.10.0. P. & P. 7/6 P. 7/6.

S.A.E. for details

#### TE-900 20,000Ω/VOLT GIANT MULTIMETER

6in. full view meter. 2 colour seale, 0/2.5/10/250/1.000/5.000V A.C. 1/25/12.5/10/50/250/1.000/ 5,000 V. D.C. 0/50 LA/110/100/ 500 mA/10 amp D.C. 0.2K/200K 20 Meg. Ohm. £12.19.6 P.P. 51-



#### TE22 SINE SQUARE WAVE **AUDIO GENERATORS**

20 eps to 200 kc/s, on 4 bands Square: 20 cps to



30 ke/s. Output ohms. 200/250v. A.C. operation 5 000 ohms, 200/250v. A.C. operation. Supplied Brand New and Guaran-teed with in-struction manual

#### TRANSISTORISED F.M. TUNER



6 transistor, high 6 transistor, high quality, size only 6 x 4 x 2½in. 3 I.F. stages. double tuned discriminator. Ample output to find the control output to find the control output to find the control output to the co feed most ampli fiers. Operates or

battery, Covers 88-108Mc/s, Ready built and leads. £15 ready to use. Fantastic value for money. Carr. 7/6. £6.19.6. P. & P. 2/6.

# CLEAR PLASTIC PANEL METERS First grade quality, Moving Coil panel meters, available ex-stock. S.A.E. for illustrated leaflet. Discounts for



- 18	100-0-100000	20110
0	500-0-500 LA	22/6
- 14	1-0-1mA	22/6
<b>#</b>	ImA	22/6
=	2mA	22/6
-	āmA	22/6
	10mA	22/6
32/6	20mA	22/6
29/6	50mA	22/6
27/6	100mA	22/6

quantity. A	vailable as follov	vs: Type MR,	38P. 1 21/	32in.
square front	s.			
00-0-100 LA 27	/6 200mA		D.C	22/6
00-0-500 jt A 22		22/6 150V	D.C	22/6
-0-1mA 22		22/6 300V	D.C	22/6
mA 22		22/6 500 V	D.C	22/6
mA 22,			D.C	22/6
mA 22			A.C	22/6
0mA 22		22/8 50 V	A.C	22/6
0mA 22		22/6 150V	A.C	22/6
0mA 22,		22/6 300V	A.C.,	22/6
00mA 22		22/6 500V	A.C.	22/6
50mA 22/		22/6 'N' M	eter 1mA	29/6
POST EXTRA	<ol> <li>Larger sizes</li> </ol>	available-s	end for li-	ts.

TE-51 NEW 20,000Ω/VOLT MULTIMETER 0 / 6 / 60 / 120\*/ 1,200V. A.C. 0 / 3 / 30 / 60 / 300 / 600/3,000V. D.C. 85/-, P. & P. 2/6.

100 µ.A 200 µ.A

500µA ...





MODEL U50D MUL-TIMETER with meter Protection. 20,000 o.p.v. 0/.1/.5/5/50/250/ 1000V D.C. 0/2.5/10/ 50/250/1000 V D.C 0/ 05/.5/5/50/250 mA. 0/5K/50K/500K/5 meg ohin. .0001— .2 mfd —20— + 22 db. £5.19,6. P. & P. 3/-.



MODEL TE-12 20,000 O.P.V. 0/.06/ 6/30/120/600/1,200/ 3,000/6,000v. D.C. 0/ 6/30/120/600/1,200 v. A.C. 0/60 LA/6/60/ A.C. 0/60µA/6/60/ 600 mA. 0/6K/600K/6 Meg./60 Meg.Ω. P.F. —.2 MFD. £5.19.6. P. & P. 3/6.



MODEL 500. 30,000 opv, 0/.5/1/2.5/10/25 / 100 / 250 / 500 / 1,000 v. D.C. 250 / 500 / 1.000v.

/ 250 / 500 . A.C. 0 / 50 μA / 5 / 50 / 500 mA. 12 amp. D.C. 0 / 60 K / 6 Meg. / 60 Meg. Ω. 28.17.6. 0 / 60 K / Meg. Ω. Post paid.

CALLERS WELCOME ! Open 9 a.m. to 6 p.m. every day Monday to Saturday. Trade supplied.

# Phone: GERRARD 8204/9155 Cables: SMITHEX LESOUARE LISLE STREET, LONDON, W.C.2

# IMPROVING CHEAP TAPE RECORDERS

W.S. FOWLER M.A

EVERAL types of inexpensive transistor tape recorder are at present on the market, at a price of four to five pounds. The general usefulness of these machines can be improved in a variety of ways.

Figure I shows the typical layout of such recorders. A simple single motor is almost invariably used to transport the tape past the record/playback head and on to the take-up spool. This motor is centrally pivoted and mechanically swung into contact with the rim drive mounting of the take-up spool. On rewind, the "rear" drive spindle of the motor is similarly swung to contact the rewind spool mounting.

In both operations, an electrical connection is made, at the same time, to a 3 volt or 6 volt cell unit which powers the motor. In the centre or rest position, when the recorder is "off", the two spindles of the motor provide slight pressure, thus acting as brakes and preventing tape spillage.

Conventional tape recorders employ a "capstan" system which regulates the speed of transport of the tape past the record/playback head (usually the speed is  $1\frac{7}{8}$ in. per sec., or  $3\frac{1}{2}$  and  $7\frac{1}{2}$ in. per sec. for music). The simple spool drive system under consideration does not employ a capstan, and the speed of the tape therefore varies, becoming faster as the spool gathers more tape, thus increasing its own working diameter.

#### PAUSE CONTROL

The single motor drive, however, renders it a simple matter to provide an electrical "pause" system for the machine. The advantages of an electrically operated pause are:

1. It can be remotely operated, using a length of flex with a press button at the end.

2. It saves valuable battery power.

3. It saves tape (an important feature with the standard small 3in. spool).

 It prevents awkward silences during pauses in speech when the tape normally continues to run.

5. It permits the machine to be used for dictation, and, on playback, allows the typist to keep in step with the dictation.

To fit the remote electric pause control, the positive battery connection to the motor should be broken at a convenient point. A miniature jack socket should then be fitted to the tape recorder. It is preferable to choose a non-metal part of the

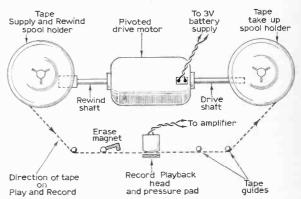


Fig. 1: Basic arrangement of tape transport system.

recorder as a fitting point, in order to avoid any accidental short-circuit through the metal chassis.

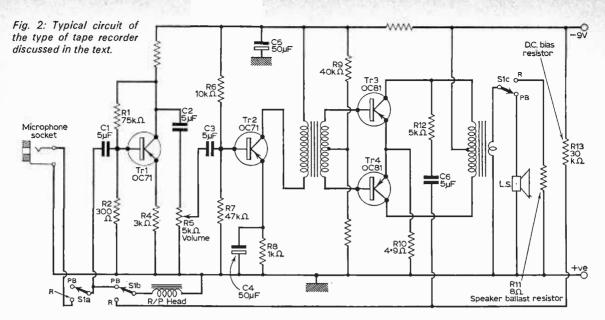
The broken lead should be connected with the battery side of the lead to one of the "make-break" contacts, and the motor side of the lead to the other contact. The battery lead is also joined to the "body" contact of the jack socket (the contact which is normally earth). To complete the pause control, a length of flex should be connected to a miniature jack plug. A small bell push, or similar press switch, is fitted to the other end of the flex.

When the jack plug is not inserted, the tape recorder functions normally. Inserting the jack disconnects the power supply from the drive motor, thus stopping the recorder. The reduction gearing effect of the drive system is such that stoppage is practically instantaneous. Pressing the push switch reconnects the power supply and the recorder resumes normal function, either on the record or the playback position.

# SPEED CONTROL

A typical 3in. spool on a spool drive recorder results in a speed variation of from below 3½ in. per second, at the start of the recording, to above 7in. per second at the end of the spool. Furthermore, the speed varies according to the initial centre diameter of the spool, which differs according to the make of spool. Further differences will result from the type of tape used, e.g., standard or long play tape. Different makes of machine also have different "basic" motor/drive speeds, which makes interchange of tapes impossible.

It is therefore desirable to have some means of



varying the tape speed on a spool driven recorder. This can be simply achieved by preparing a second jack plug for use in the "pause" jack socket. This second jack should have a small wirewound  $10\Omega$  variable resistor attached across it. Inserting the jack brings the resistance into the motor circuit and allows for control of speed for matching to a second recorder, or saving tape towards the end of a speech recording.

If desired the control resistance can be fitted permanently on to the tape recorder control panel. In this case, it is connected in series with the motor/battery positive lead. Some commercial spool driven recorders are now fitted with a speed control of this type.

# SUPPRESSION

When considering the motor circuit, it is worth checking to see if a suppressor capacitor is fitted across the motor leads. Absence of this component tends to result in interference in the amplifier circuit, especially at the higher volume levels. A small paper capacitor of  $0.05\mu F$  should be fitted if necessary.

A separate battery is usually employed to power the transistor amplifier (generally a 9 volt battery of the PP3 type). When the pause jack is inserted the motor drive batteries are disconnected, but the transistor amplifier circuit remains "on", and constitutes a useful 350mW amplifier in its own right.

## AMPLIFIER CIRCUIT

The circuit of a typical transistor tape recorder (of this type) is shown in Fig. 2. The circuit is fairly conventional in all aspects. In the "record" position, the amplifier acts as a straight through circuit feeding from the microphone input. Loud-speaker output is disconnected and switched across a ballast resistor R11 to avoid feedback and consequent "howling".

The amplified signal is tapped from the primary of the push-pull output transformer and fed via an R-C network (C6/R12) to the record head. Some signal bias is necessary in all tape recording and

this is normally provided by a valve oscillator circuit. Portable transistor recorders often employ d.c. bias as a substitute and this is provided from the battery negative supply via R13. Some experimenting with the value of this resistor may improve the quality of the recording, and the signal-to-noise ratio.

A valve oscillator is also normally used to provide an a.c. voltage to the erasing head which cleans off previous recordings. In portable transistor recorders, a small permanent magnet usually fulfils the erase function (see Fig. 1). The position of this permanent magnet should be checked to ensure that it is brought up to the tape surface when the recorder is in the "record" position. It is important to check that the magnet is only operating against one half of the track, otherwise both tracks of recording will be erased simultaneously.

Permanent magnet erasure is less efficient and more "noisy" than a.c. erase systems, and it is a good idea to transfer the tapes to a "mains" type recorder occasionally, to clean-up used tapes more thoroughly.

# USE OF THE AMPLIFIER SYSTEM

As has already been mentioned, the four-transistor circuit of the average portable transistor tape recorder constitutes a very useful small power amplifier in its own right. The inclusion of a miniature jack socket in series with the record/playback head enables this amplifier to be used independently of the recording function of the unit. This can then form the basis of a small radio receiver, by the use of a diode jack.

Alternatively a one-transistor r.f. reflex circuit, deriving its power requirements from the tape recorder itself, works well from a ferrite slab to form an acceptable portable radio. Programmes can of course be recorded while the machine is also being used as a receiver.

The portable transistor tape recorder also contains all the essential elements of a 45 r.p.m. transistor record player, and details of these adaptations may be given in a subsequent article.



SR.550. Professional Communications Receiver

# the complete range of




FMT.640. High Fidelity F.M. Tuner

When the "Eagle" Brand was launched 10 years ago it was impossible to foresee that in such a short time the range would grow to cover over 500 items, all carrying the "Eagle" name. Whether you are interested in Hi-Fi, Amateur Radio, Do-it-Yourself projects or any field of Electronics, "Eagle" offer you the widest choice of sensibly priced products and by the end of the year we plan to increase our range to cover the formidable total of 700 items.

If you would like to study our entire range in the leisure of your home we will be delighted to send you our catalogue free of charge or why not ask your local dealer (there are over 6,000 "Eagle" stockists) to show you the latest "Eagle" Products today!

# have you seen...



K.140. Professional Volt-Ohm-Milliammeter



# **EAGLE** products

		_		_	_	_			_		_	_			 _	_		_	_	 _	_	_	_	- 6	_	-	-
To:		GI Cop																				l	P	V	V	.4	l,
Please send me catalogue of the entire "Eagle" range.																											
Name	е							٠	1	٠					٠		٠			,	٠						
Addr	ess .									ě	į			٠													

## The Mountain climber needs a . . . .

# The Explorer needs a.

Without the guidance of a Home Radio Catalogue, the radio constructor might as well give up before he begins! The publication lists clearly some 6,000 components with over 1,000 of them illustrated; and as each catalogue contains 5 vouchers, each worth one shilling if used as directed, and is sold at the modest price of 7/6 (plus 1/6 P. & P.) it is almost a gift!



Grocer from Tooting (wishing heid studied radio a bit more)

Impenetrable Jungle

and the Radio Constructor needs the Home Radio Catalogue

\* Don't ask us, . . . we don't know how he penetrated the impenetrable!

Send the coupon with your cheque or P.O. for 9/-



Please write your Name and Address in block capitals

HOME RADIO LTD, Dept. PW, 187 London Rd, Mitcham, Surrey, CR4 2YO.

# This Martin Recordakit

is designed specially for the MAGNAVOX 363

3 WATTS OUTPUT

3 SPEEDS: 7" REELS **OUTLET FOR HI-FI AMP** 

SEPARATE RECORDING

LEVEL AND VOLUME

SOLDERING NOT NECESSARY

You need a MARTIN RECORDAKIT to do full justice to this excellent deck. With it, you will have a 2 or 4 track instrument of outstanding quality and dependability. MARTIN Instrument of outstanding quality and dependability. MARTIN RECORDAKITS consist of basic Martin units assembled and tested, making it necessary for you simply to fit and connect in accordance with the detailed instructions book supplied. When built, your 3 speed Martin Recorder appears as shown here. The lid is detachable. Case with speaker, and deck also available. Details on request. MARTIN RECORDAKITS have long been famous for their high performance standards, quality of materials, simplicity and dependability. The latest is the best yet.



KIT M2 less case and deck (two track) but incl. valves, wire, screws, etc. £14.19.6

# Martin Audiokits for Hi-Fi

The uniquely reliable kits with "Add-on-ability"

CONTROLS 6000

enlarge your installation stage by stage as Audiokits do. They comprise a wide range of very well made prefabricated transistorised units in which connections are standardised throughout and from which anything from a simple straight

No other system allows you to

amplifier to an elaborate hi-fi stereo amplifier with FM tuner can be built. The Recordakit described above can be combined with your Audiokit assembly if you wish.

THE UNITS THAT ENABLE YOU TO BUILD BY STAGES FROM PRE-AMP TO A HI-FI STEREO/FM ASSEMBLY

Martin Recordakits and Audiokits are obtainable from good stockists everywhere. In cases of difficulty please write direct. Trade enquiries invited.

MARTIN ELECTRONICS LTD 154/155 HIGH ST., BRENTFORD

Phone: ISLeworth 1161/2

•	5-Stage input Selector	£2.7.6
	Pre-amp/vol. control	£1.17.6
	Pre-amp/tone controls	£3.2.6
	10 watt amp. (3 ohms)	£5.12.6
	10 watt amp. (15 ohms)	£6.12.6
•	Mains power supply	£2.15.0
•	FM Tuner	£12.17.6

FM Tuner	£12.17.6
MARTIN ELECTRONION 154 High St., Brentford,	
Full details of ☐ Recordakit please NAME	s 🗌 Audiokits
ADDRESS	
(Block letters)	P.W.47

# practically wireless HENRY commentary by

Cybernetic Serendipity

OLLECTORS of electronic snippets will have been well rewarded during the past few months. This column has picked out the curious and the exotic from the swelling heap of scientific announcements and suffered for its pains by accusations that Henry occasionally stretches the pure white elastic of truth.

But truth is stranger than science-fiction in these days, when even a humble doorbell is re-christened an "electronic indicator". There is no need for literary invention when so much of the real stuff proliferates.

Our title, for instance. That is no pleasant fancy dreamed up in a Scrabble session. The Institute of Contemporary Arts is trying to raise thirty thousand quid to put on an exhibition of computer art. This dream-child was spawned when an Atlas computer went wrong and programmers found they could draw pretty pictures with the read-out symbols.

Now they compete for the honour of the most way-out design. We have had kinetic art and psychedelic art, so why not put some of our ageing electronic oddments to use in the furtherance of culture?

This would have been better than scrapping poor Humphrey, who, you may remember, was



Makes a change, doesn't it!

sold to a Liverpool scrap merchant for fifty pounds because he couldn't do his sums rapidly enough. Humphrey was a cool £47,000 only five years ago when the U.S. Navy handed him over to Belfast University. But a computer that takes a week to do sums (even though those sums would take the traditional ten men ten years with ten pens etc . . .) is sadly unwanted and Belfast handed him back. The Navy, in the best traditions of service, senior Humphrey on to the Air Force, and they say they made 200 in Britain enquiries shuffling him off to a willing "Steptoe".

We wonder if he couldn't have been better employed choosing the Rag Queen for Dudley College of Education last December. The Rag Committee tried to take the element of "bitchiness" from their search for an ideal woman. Old hands at the electronic game could have warned them that they would probably come up with a female gorilla, like the other students who used a computer for a matchmaking experiment.

No wonder the two computer matchmaking companies have been wrestling matters out in a court of law to decide who had the right to a trade mark. Serendipity indeed!

At the other end of the scale, the miniscule electronic oddment is claiming its share of the news. Little pumps that stimulate and regulate the heartbeat, transceivers that work their way around the body while "Dr. Kildare" and his cronies study screens in a control room instead of creeping around those other screens in the ward.

We heard the tale of the elderly gents in a south-western hospital who made a concerted beeline for the loo at odd times and puzzled the boffins. It was



Man the ---- boats

worked out that the electronic stimulators inserted to assist their bladders were being triggered off by the v.h.f. signals from the local lifeboat station.

As I write, there is a chappie waffling about "the Nirvana of on the BBC Home Science" Service. Soon, he says, when man thinks of God at all, he will think of him as a computer. Man, after all, is a biped whose activities are regulated by a computer that sits above his shoulders. He had better tell that to Dr. Taylor of University College, who has been slogging away at an analogue model of the electro-chemical processes of learning and has come up with a "brain' of 4,000 electronic neurons which is just able-after all their hard work, to differentiate between the sexes.

For the scoffers who imagine that Henry is trying to do a Fred Hoyle, another item of news from that prosaic body, the Electronic Engineering Association. They have drawn up a Code of Practice for laser systems. The day of the death ray is not only on us, it is passing us by. They warn against leaving the covers off equipment, citing an example of laser beams from quite modest apparatus that invisibly cuts a block of wood at forty feet. They advise, with deadpan humour, that ". . . great care should be taken to ensure that members of the public cannot stray into the beam".

# \* A DUAL CONTROL INTERCOM MIKE FISHER

NE of the advantages of this solid-state intercom system is that the amplifier is switched on only when communication takes place. This makes it possible to operate the unit from a small battery and does away with the need of a mains power supply. A block schematic diagram of the intercom is shown in Fig. 1. As you can see, the two relays (RLA and RLB) are used to switch the amplifier on and to determine the direction of communication. The speakers are, of course, also used as microphones to save space and keep the cost down. Each relay has three functions: A to supply nine volts to the amplifier; 2 to select which speaker unit

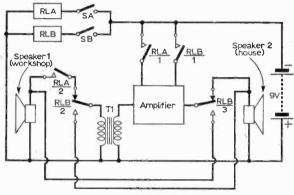


Fig. 1: Block schematic diagram of the complete intercom. Note how the relays are used to switch the speakers so that either one can be used as a microphone.

is to be used as the microphone; and 3 to connect the appropriate speaker to the input and output of the amplifier.

A circuit diagram of the amplifier is given in Fig. 2. For the purposes of explanation consider call button switch SA has been depressed. This energises relay RLA, which in turn causes the relay contacts RLA I and RLA 2 to change position. The first contact connects nine volts to the amplifier and the second connects the "workshop" speaker to the input transformer. As the other relay RLB is not in circuit (until call button SB is depressed), the "house" speaker is connected to the output of the amplifier, thus completing the communication path from the "workshop" to "house".

Should the "house" call button SB be depressed at the same time, relay RLB energises, and provides a secondary path for the nine volts to the amplifier. Also, contacts RLB 2 and RLB 3 change the speakers over so that the "home" speaker becomes a microphone and the "workshop" speaker is connected to the output of the amplifier.

With only the "house" call button depressed, the "house" speaker is connected (as a microphone) to the input transformer via RLB 2, the "workshop" speaker is connected to the output of the amplifier

### \* components list

Resistors: (All ½ watt, 10% carbon)

R1	$82k\Omega$	R5	$22k\Omega$	R9	$8.2k\Omega$
R2	$10k\Omega$	R6	$10k\Omega$	R10	$180\Omega$
R3	5·6kΩ	R7	$220\Omega$	R11	$22k\Omega$
R4	1kΩ	R8	1·2kΩ		

RV1  $10k\Omega$  pre-set skeleton miniature

Capacitors: (All 15VW sub-min electrolytics)
C1, C3, C4 16µF C2, C5, C6 50µF

#### Transistors:

Tr1, Tr2 OC75 (Mullard) Tr3, Tr4 OC72 (Mullard)

#### Transformers:

- T1 Step-up transformer, matching  $3\Omega$  to approx 1,000 $\Omega$ . This transformer *must* be fully screened
- T2 Radio Spares type TT1, ratio 1:1
- T3 Radio Spares type TT2, ratio 6-6:1

#### Relays:

- RLA 2 pole change-over, 6 to 9 volt coil, any coil resistance (prototype  $680\Omega$ )
- RLB 3 pole change-over, 6 to 9 volt coil, any coil resistance (prototype  $680\Omega$ )

#### Miscellaneous:

Two moving coil  $3\Omega$  speakers; two single-pole, two-way switches; a 9-volt battery; wire, insulated sleeving, Veroboard, etc.

via RLB 3, and power is applied to the amplifier via RLB 1. Operating the "workshop" call button with the "house" button depressed, has no effect on the path of communication.

Strict privacy is achieved with this system, since a call button has to be operated before communication can take place.

#### THE CIRCUIT

As loudspeakers are low impedance devices, it is necessary to step-up the impedance when they are used as microphones. This is done with T1, a microphone transformer having a primary of about  $3\Omega$  and a secondary of around  $1000\Omega$ . The ratio is not critical, but the transformer must be of the screened type. The wiper arm of the volume control, which is across the secondary of the microphone transformer, is coupled by C2 to the base of the first transistor Tr1. The output of this stage is also capacitively coupled to another common emitter amplifier Tr2, which functions as a driver.

Transformer T2 is used to split the audio signal so that Tr3 and Tr4 can operate as a push-pull

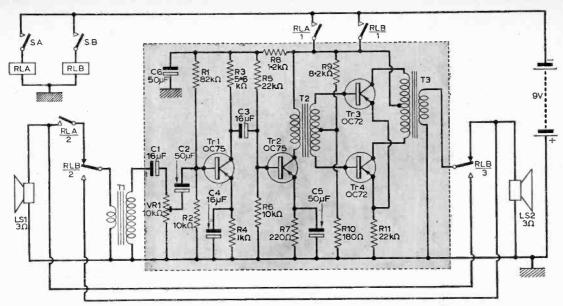


Fig. 2: Circuit diagram: the items within the dotted box are mounted on the Veroboard.

pair into the output transformer T3. This has the opposite function to the microphone transformer in as much as it has to step-down the impedance to match the  $3\Omega$  speakers. Most of the other components in the circuit are self-evident. For example, the potential dividers R1 and R2, R5 and R6, and R9 and R10 are incorporated to bias the transistors; R8 and C6 have been included to prevent instability.

This amplifier has been built for speech only and if one wishes to put music through it, a negative feedback loop should be fitted to improve the frequency response. Connections should be made from the secondary of T3 to the base of Tr2.

#### CONSTRUCTION

All the amplifier components are vertically mounted on a piece of Veroboard. Start construction by cutting the panel to size and breaking the copper strips as shown in Fig. 3. Now make the holes for mounting T2 and T3, using a fret-saw with a small

metal-cutting blade. These blades are quite cheap and are small enough in diameter to go through the holes in the Veroboard.

Start assembly by mounting T2 and T3 on the blank side of the Veroboard and soldering their mounting lugs to the copper strips on the other side, taking care to mount the two transformers the right way round. Next, wire up the transformer leads as shown in Fig. 3. Then take the 'skeleton' pre-set variable resistor, RV1, and carefully file down the mounting lugs, reducing their width until they will fit in the holes in the Veroboard. Again, mount RV1 on the blank side of the panel and solder the lugs to the copper strips on the other side.

Now, wire up the rest of the circuit as shown, remembering that all components are mounted vertically. Take care to mount the electrolytic capacitors with the polarities as shown, and make sure that you use heat shunts when soldering in the transistors; it is good practice to make sure that the transistor leads are tinned before any attempt is made to solder them to the Veroboard.

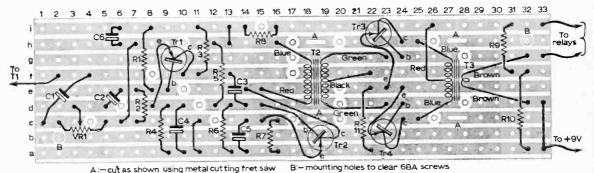



Fig. 3: Component layout diagram, showing theoretical components upon the Veroboard. In fact, all components are vertically mounted on the board to save space. One must be careful about the colour coding of the transformers T2 and T3, since the coding may only hold true for the types specified in the components list.

Two mounting holes can be drilled in the Veroboard so that the panel can then be screwed to a chassis, using small rubber grommets as insulators. The rest of the unit, i.e., the relays, switches, speakers and Tl, can be wired up to suit individual needs.



# MULTI-PURPOSE AUDIO SWITCH

Extremely sensitive 5-transistor unit assembled on Veroboard and designed so that normal voices operate the "switch" at a range of up to 30ft. May be used for (either to switch on or off) radio, TV, lighting, heating equipment, tape recorders, dictation machines, etc.

#### **BEGINNER'S 3-BAND MAINS RECEIVER**

2-valve reflex receiver for headphone reception, using plug-in coils. Instructions included for winding coils for medium and short-wave bands. Optional wave-change switch.

#### CONVERTER FOR 70cm BAND

3-valve design for "hams", using an E88CC in the front end and two 6060 valves for mixer and crystal-controlled oscillator; i.f. output 12–14Mc/s. "Open type" construction on sheet copper simplifies assembly.


#### SIMPLE ANALOGUE COMPUTER

This inexpensive unit, using a minimum of components, can be quickly and simply assembled and calibration of main controls easily carried out. A centre zero meter is used as indicator.

### MAY ISSUE ON SALE APRIL 7th

ORDER NOW! Hand this Form to your Newsagent

ТО
(Name of Newsagent)
Please reserve/deliver the May issue of PRACTICAL WIRELESS (2/6) on sale April 7th, and continue until further notice.
NAME
ADDRESS



# GIVSTAL CALIBRATION MARKER

A.S. CARPENTER G3TYJ

BUILT to provide accurate "marker pips" over the various amateur bands this compact and completely self-contained unit has proved invaluable for locating band edges and intermediate points. The output from the unit when fed to the aerial socket of a radio receiver may

be tuned in, amplified and detected in exactly the same way as any normal radio frequency signal. Lack of modulation is unimportant and may even be beneficial since, if the receiver used is of the "communications" type fitted with a signal strength meter, there will be visual indication of the presence of the marker signal, whilst the beat frequency oscillator may be used to facilitate aural recognition.

Although the frequency of operation chosen for the marker signal may be any that lies within the

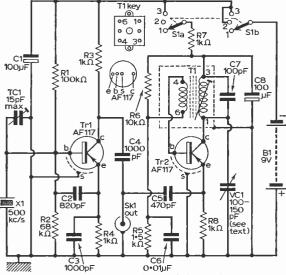


Fig. 1; Complete circuit of the marker.

tuneable range of the receiver it is generally convenient to generate it at a comparatively low frequency and use harmonics present to calibrate higher frequency points. For example, if the chosen fundamental operating frequency for the marker is f = 500 kc/s, harmonics will occur at 2f (1,000kc/s) 3f (1,500 kc/s) and so on, therefore when the associated receiver is tuned to,

say 1,500kc/s (3f), a marker "pip" will be heard as it will be again at 2,000kc/s. The marker signal becomes progressively weaker as the receiver is tuned higher in frequency but may still be found at 20Mc/s or so depending on the sensitivity of the receiver used. Tests made using the prototype marker in conjunction with a RA-1 Amateur bands receiver enabled easy recognition of the signal to over 30Mc/s and this may be considered adequate for most amateur purposes.

#### Dividing the main markers

Marker pips at 500kc/s intervals although useful do tend to leave rather large uncalibrated frequency gaps on a receiver scale. The popular 80-metre band for example extends from 3,500 kc/s to 3,800 kc/s and although a marker signal pip would permit location of one end of this band (3,500kc/s) no further indication would result until the receiver was tuned to 4,000kc/s, and similar conditions exist on other bands available to amateurs: because of this it is beneficial to have optional perhaps, available. The intermediate marker pips at 50kc/s points would make possible location of both 80-metre band edges for pips would be heard at 3,500, 3,550, 3,600kc/s, and so on every 50kc/s, with the band edge at 3,800kc/s indentifiable. A complete frequency marker may thus conveniently comprise two complementary sections, an oscillator providing main marker points with the other section sub-dividing them.

Generating the fundamental marker frequency with any degree of accuracy requires use of a crystal-controlled oscillator but it is beneficial to have a limited manual control over the frequency

of the dividing oscillator.

The complete circuit of the prototype crystal-controlled frequency marker is shown in Fig 1, the section around Tr1 functioning as the main crystal oscillator operative at a frequency of 500kc/s. No tuned circuit is employed and this is desirable for it is not uncommon for some such oscillators to "take off" at as spurious frequency; some in fact will oscillate freely with no crystal in circuit. In this particular section output is made available at socket Sk1 when Sl is rotated to position 2.

When S1 is further rotated to position 3 the circuitry associated with Tr2 commences to function, this being the dividing oscillator. Here, Tr2 is arranged conventionally as a feedback oscillator,

collector/base positive feedback occurring when the windings of TI are connected as shown. Unlike the 500kc/s oscillator this stage is tuneable over a restricted frequency band, panel-controlled VCI being included for the purpose. Variable tuning is desirable since in practice Tr2 (which is not allowed to function unless Trl is operative) may be made to fall in step with the crystal oscillator at a division frequency and although capacitors C4 and C5 are the respective output "blockers" the two in series connection, do enable the repetition frequency of the Tr2 circuit to be suitably "locked". Various "locks" depending mainly on the setting chosen for VC1 are possible in practice, hence the need for variability of tuning; this point will be mentioned later.

An alternative type of crystal oscillator circuit is given in Fig 2, and this may be substituted for the circuitry around Tr1 if preferred. Feedback is secured via transformer T1 which is a sub-miniature item of the type used as the final i.f. transformer in a conventional transistor superhet receiver; capacitor Cx is prefitted. In practice the onset of oscillation is sudden when the transformer dust core is rotated to the correct operating point, but excessive core rotation results in oscillation ceasing equally abruptly. Transistor types other than that specified may be used in this circuit and the OC44 and OC45 will function, however the original circuitry is preferred.

In the prototype, work is simplified by making use of a miniature 18-way tag board and this carries the bulk of the assembly. The tag board is eventually secured to the front panel—the inside of the lid of a metal box. When the lid is placed on the box itself all items including the battery, are suitably protected with the mass of the metal container assisting in maintaining a constant temperature to aid stability. Any small metal box approximately  $6\frac{1}{2} \times 5 \times 2\frac{1}{2}$  in. is suitable but if it is of tin the lid should be reinforced internally with a rectangle of aluminium.

Wiring of the tag board is shown in Fig. 3 with panel details indicated in Fig. 4. It is beneficial when fitting T1 to bend the lugs of the screening can

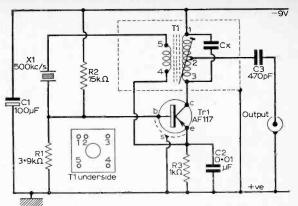


Fig. 2: Alternative circuit for the Crystal Oscillator.

outwards to coincide with holes and tags Nos. 2 and 35 on the board. Self-tapping screws hold the can securely yet permit its removal at any time without having to disturb the transformer wiring.

The on/off/function switch S1, together with VC1 (which may be any small variable capacitor of 100-150pF) and Sk1 are mounted on the lid of the box and the wiring for these items is given in Fig. 5. In the prototype a miniature 4-pole 3-way rotary switch is used for S1, the unrequired tags being left unconnected. Two stiff 'Stay' wires of 16s.w.g. copper wire are connected to the board as shown, bent to a convenient angle and soldered to the inside of the box lid to hold the whole assembly rigid; this is quite satisfactory since negligible weight is involved.

#### **Testing**

Test each oscillator separately to make sure functioning is correct. If an oscilloscope is available this is easily carried out by examining the outputs at capacitors C4 and C5. In other cases a receiver may be used when signals from the crystal oscillator should be tuneable at any multiple of 500kc/s. In cases of non-oscillation and assuming

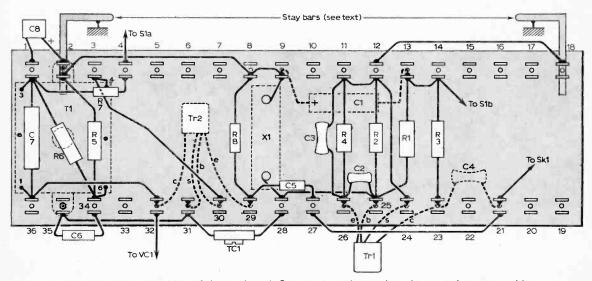


Fig. 3: Layout and wiring of the tag board. Components shown dotted are on the reserve side.

the crystal itself to be above suspicion, slight changes to component values in the section may be required—or trimmer TC1 may be excessively engaged. If the alternative crystal oscillator circuit of Fig. 2, is in use non-oscillation may well be due to the core of T1 being incorrectly set. During these tests the current drain should be monitored

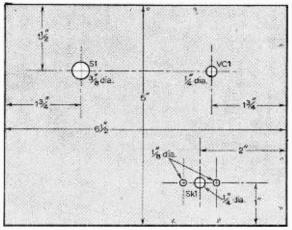


Fig. 4: Essential panel details.

and should be approximately 4mA when both oscillator and divider are funtioning simultaneously.

The accuracy of the crystal oscillator should be checked against a receiver tuned accurately to either MSF transmissions on 2.5 or 5.0Mc/s, or the Light programme on 200kc/s may be used, preferably when no modulation is present. The marker signal should be made to beat with the selected frequency standard precisely and trimmer TC1 may prove useful in this respect.

#### Adjusting the divider

With S1 set to position 2 the marker signal is tuned in accurately on a receiver switched to a comparatively low frequency band—say 80 metres. A marker pip should be heard at 3500kc/s and another at 4000kc/s. The 3500kc/s point is chosen and the b.f.o. switched in, and allowed to stabilize after which S1 is rotated to position 3. The signal may now suddenly sound "dirty" or unstable, indicating that Tr2 is not functioning at an exact division frequency relative to 500kc/s. By carefully adjusting VCI control knob however the note heard will suddenly seem to 'purify' or 'sweeten' itself as a lock is obtained. If the receiver is now tuned slowly towards the 4000kc/s marker point a number of additional equally spaced pips should be heard and these should be counted. Ignoring the original pips at 3500 and 4000kc/s a total of *nine* intermediate pips should be heard for correct functioning. At the first attempt however a different number may be heard—say four, or eight. When this occurs the original 3500kc/s marker should be re-sought and a fresh lock found by means of VC1 as already described. It may be found that a lock holds on over several degrees of tuner knob rotation before the signal becomes unstable again and before the next lock point is found; the correct position for the control in such cases is midway between "ends of lock" rotation.

Should eight intermediate marker pips be obtainable with the control knob of VCI at either end of its travel, the core of TI may be slightly adjusted or a different value chosen for C7. If possible the nine locks required should be obtainable when VCI is at mid-travel.

With the construction, setting up and housing com-

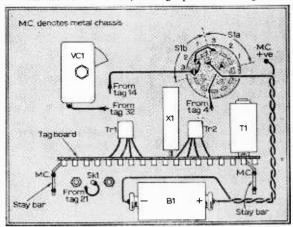


Fig. 5: Rear of panel layout and wiring.

pleted an accurate source of band edge marking is available provided care is taken thereafter with the instrument. A coat of lacquer, some neat legending by means of Leteraset symbols, transfers, or freehand, and an attractive addition to the station is made available at but small overall cost.

## \* components list

Resistors:	Capac	itore:
nesistors.	Capac	
R1 100kΩ	C1	100μF 15V electrolytic
R2 68kΩ	C2	820pF silver mica
R3 1kΩ	C3	1000pF silver mica
R4 1kΩ	C4	1000pF silver mica
R5 1·5kΩ	C5	470pF ceramic
R6 10kΩ	C6	0·01μF paper
R7 1kΩ	C7	100pF silver mica
R8 1kΩ	C8	100μF 15V electrolytic
10% ¿W	VC1	150pF variable (see text)
	TC1	15pF Beehive trimmer

#### Miscellaneous:

500kc/s crystal two-pin 10X based (Henry's Radio). T1—Denco type BF02-85. Miniature 4-pole, 3-way rotary switch (see-text). Metal box approximately  $6\frac{1}{2}$  x 5 x  $2\frac{1}{2}$ in. Coaxial socket. Knobs (2). Miniature 18-way tag board (Radiospares). Battery, type PP4. Pair battery stud connectors.

Alternative items when circuitry of Fig. 2 is used

Resis	stors	Capac	citors:
R1	$3.9\Omega$	C1	100μF 15V electrolytic
R2	$15k\Omega$	C2	0·01μF ceramic
R3	$1k\Omega$	C3	470pF silver mica

#### Transformer:

T1 Denco sub-miniature transistor-type i.f. transformer, type IFT14.

#### Transistors (both circuits):

AF117, OC44, OC45

# repairing radio

The idea behind this new series of articles is to divide the receiver into sections and then deal with each section separately in terms of fault symptoms and diagnosis. The series will comprise six articles dealing with valved equipment and six articles covering transistor counterparts.

The writing will be handled by two well known technical authors. Gordon J. King will take care of basic fault finding in the electronics side and H.W. Hellyer will discuss servicing procedures, workshop methods and mechanical aspects.

Gordon J. King starts the ball rolling this month with Part 1.

#### THE FRONT END

The first electronics section to be considered is composed of the aerial, r.f. and frequency-changer stages, these being "the front end" of a set. All sets have an aerial circuit, but not all an r.f. stage. Usual a.m. practice catters for the aerial signal direct to the frequency-changer input, excepting highly sensitive a.m. models and most domestic f.m. sets where r.f. amplification is common.

The frequency-changer mixes the tuned aerial signal with a locally generated signal called the local oscillator signal, and the difference-frequency signal, called the i.f. signal, is developed at the frequency-changer output. The frequency-changer thus comprises two parts, the local oscillator and the mixer.

The first section is given in block diagram in Fig. 1 (a) without an r.f. stage and (b) with an r.f.

stage. Fig. 2 shows at (a) the first section circuit of an ordinary domestic-type a.m. set without r.f. stage and at (b) the equivalent circuit of an f.m. tuner using an r.f. stage.

In the a.m./f.m. set, the mixer of the a.m. frequency-changer is often switched as extra i.f. amplifier on f.m., looked at in the next "electronics". instalment.

Fig. 1a should be related to Fig. 2a. The aerial circuit of the latter includes the coils and switch sections up to the first grid of the hexode section of frequency-changer valve VI. VCI is the aerial tuning gang section, handling the signal frequency (fs). The main aerial signal (fs) is applied through CI. Note the use of a capacitive aerial in this circuit, coupled to the secondary of the aerial coupling transformers. The primary windings couple

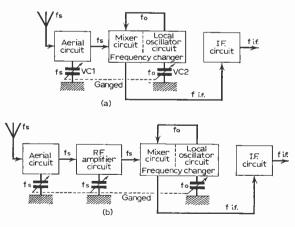
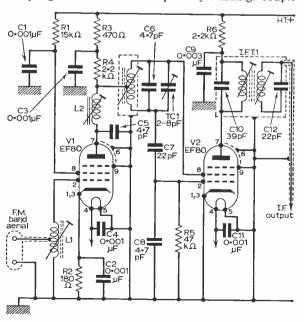
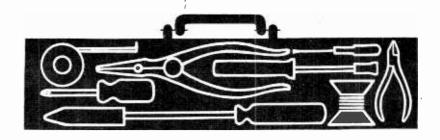


Fig. 1: (above) (a) Block diagram of superhet front-end less r.f. stage. (b) front-end block diagram with r.f. stage. fs is signal frequency, fo oscillator frequency and f.i.f. is the intermediate frequency.

Fig. 2: (right) (b) Tuner of f.m. set or Band II front end of an a.m.—f.m. set.



# sets



#### H. W. HELLYER & GORDON J. KING

in the main aerial, as is normal practice.

The local oscillator circuit comprises the triode of V1 and associated tuned and switched transformers between grid and anode. The local oscillator signal (fo) is tuned by VC2 section of the gang.

The mixer hexode section thus receives fo from the aerial circuit and fo from the oscillator circuit. fi.f. is developed across the anode tuned circuits L8/C7 and L9/C10. This is the first i.f. transformer.

Fig. 2b has VI as the r.f. amplifier and V2 as the frequency-changer. This differs from VI in Fig. 2a in that it is a single pentode (not a double valve). It is what is called a self-oscillating mixer or frequency-changer. This is a common technique in valved f.m. front-ends.

Fig. 2b should be related to Fig. 1b. The aerial circuit is L1, the r.f. amplifier V1 with L2 in its anode, the local oscillator L3 and associated components (with the action of V2, of course), the mixer V2 and the i.f. circuit the tuned transformer in V2 anode circuit.

#### LOCATING THE SECTION

It is as well to locate these circuits in the set itself. The aerial circuit can quickly be traced by the lead from the aerial socket, the frequency

changer is generally the first valve on the chassis to the aerial socket side of the tuning gang, while the i.f. circuit includes the i.f. transformer in a screening can the other side of the tuning gang.

The f.m front-end (tuner) is generally contained in its own small metal box, separate from the set's main chassis or printed circuit board. Instead of capacitor tuning, dust-iron cores may be arranged to traverse the coil formers (as in Fig. 2b). The cores are attached to cords, spring-loaded at one end and the other end coupled mechanically to the a.m. tuning spindle. When the main tuning spindle is rotated, the cores thus move up and down inside the coil formers.

Tuning, of course, can be accomplished either capacitively (with ganged variable capacitors) or by varying the coil inductance as described, called permeability tuning. Moreover, r.f. and aerial circuits of f.m. front-ends are sometimes wideband (aperiodic), requiring no variable tuning.

Medium-frequency and short-wave sets with r.f. stages nearly always have an extra tuning gang section, totalling three sections as in Fig. 1b. Four sections are less common, but are found in highly sensitive communications sets. With only one r.f. stage a four-section tuning gang is used to give a tuned bandpass coupling, and a similar arrangement is used where a three-section gang is used without an r.f. stage. The most common arrange-

HT+1

AGC line

ment, though, is that of Fig. 1a.

# 

Fig. 2(a): First section of a typical mains superhet receiver.

- Ganged tuning ---

#### MISALIGNMENT

The front-end of a set will fail to work if the tuned circuits are incorrectly aligned. Correct alignment is just as important as the valves receiving their correct electrode voltages. Correct alignment means that over the tuning ranges the local oscillator frequency by an interval equal to the i.f. The i.f. tuned circuit must also be correctly tuned.

Poor sensitivity will result if the i.f. is mistuned while the aerial and oscillator circuits are correctly tuned. If the oscillator is out of tune, stations will fail to appear at the correct dial markings, while aerial and/or r.f. misalignment will reduce the sensitivity and might cause background whistles and instability (oscillation). If all the circuits are mistuned, then one would be lucky to get a trace of signal through the set.

The tuned circuits are designed for correct tracking over the whole of the various bands, but this can only be finally tailored by adjustment to

trimmers and dust-iron cores (tuning slugs).

The first action is to ensure that the i.f. circuit is tuned correctly. The i.f. is nowadays 470kc/s for a.m. (though it may differ on early sets), and 10-7Mc/s for f.m. The i.f. signal is injected into the first grid of the mixer section (or common frequency changer) with the local oscillator muted. This is best done by placing a large value capacitor (about 1µF) across the oscillator section of the tuning gang.

The i.f. signal is then monitored either at the output of the i.f. channel (i.e. detector) or at the output of the audio stages (i.e., loudspeaker). In the latter case, the i.f. signal will have to be modulated with audio tone so that it can be heard. Signal generators with tone modulation that can be switched on or off are readily available, and nothing elaborate is required for ordinary broadcast set

alignment.

#### I.F. ALIGNMENT

If the i.f. tuned circuits (i.e., i.f. transformers) are all badly mistuned, a very strong signal will need to be applied until a trace of output is obtained. This will quickly rise as the circuits are brought into tune, starting with the i.f. nearest the detector and working back, so that L9 and then L8 in Fig. 24 would receive final attention. As the output rises, so the level of the generator signal should be reduced to avoid overloading.

It is best to have some sort of metering arrangement to detect changes in output as the transformers are tuned. A low-reading a.c. voltmeter

can be applied across the speaker or in place of the speaker across a suitable load resistor if the generator signal is modulated, while the voltage across the detector load resistor can be monitored with unmodulated generator signal. These output monitoring arrangements are shown respectively at (a) and (b) in Fig. 3.

With an f.m. set the voltage across the d.c. load of the ratio detector can be read on a low-reading voltmeter, as shown in Fig. 3c. Ratio detector align-

ment will be dealt with in a later article.

The i.f. transformer windings are nowadays nearly all tuned by dust cores threaded in the formers. Cores are used in both circuits in Fig. 2. Older sets may have trimmer capacitors instead of fixed ones, such as C7 and C8 in Fig. 2a, across the windings. Trimmer adjustment instead of core adjustment is then adopted for alignment.

#### R.F. ALIGNMENT

Having tuned the i.f. circuits, oscillator and aerial (and r.f. is fitted) alignment of each band in turn follows. The local oscillator is restored and the generator signal applied to the aerial socket (see later for frame and ferrite rod aerial sets). Tuning should first be to the high-frequency (low wave-length) end of the wave-band, and output indication as for i.f. tuning.

It is usual to start at the L.W. band, finishing with the lowest wavelength S.W. band (the f.m. is handled afterwards). The input signal should be tuned in wherever on the dial it falls and then the oscillator trimmer of that band should be carefully turned and the signal followed on the receiver tuning scale, working in the direction for correct dial location. The oscillator trimmers are preset capacitors in parallel with the oscillator coils, such as T4, T5 and T6 in Fig. 2a. The trimmer relating to the band under attention should be discovered either from a service sheet or by trial and error.

When the tuning is corrected at the h.f. end of the band, the l.f. end must be corrected. The generator frequency is altered to suit and the set

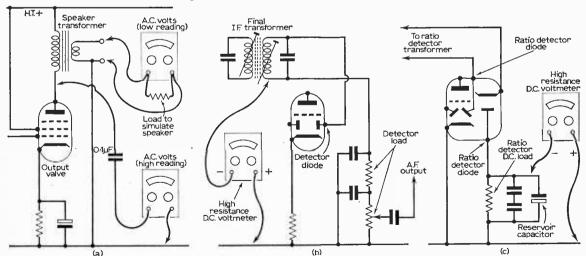


Fig. 3: Output monitoring arrangements. (a) monitoring the a.f. with the generator input signal modulated, (b) monitoring the detector load voltage on unmodulated carrier output and (c) monitoring the voltage across the d.c. load of an f.m. radio detector.



#### THE PW FAULT SYMPTOM RECORD

SOME NOTES ON THE 33¼ r.p.m. FLEXIBLE RECORD PRESENTED WITH THIS ISSUE AS A COMPANION TO THE SERIES OF ARTICLES NOW STARTING.

The PW Fault Symptom record illustrates ten different types of common faults in radio or audio equipment. These symptoms are referred to in the text where by an indented bold figure (as on page 926) and are as follows:

Symptom 1: Instability in the r.f. or i.f. stages.

Symptom 2: Adjacent channel interference.

Symptom 3: Domestic interference (a) electric motor, (b) TV set.

Symptom 4: R.F./i.f. overloading due to faulty a.g.c.

Symptom 5: Component noise effects.

Symptom 6: Low frequency instability.

Symptom 7: Motor-boating.

Symptom 8: Out-of-centre loudspeaker.

Symptom 9: Audio distortion.

Symptom 10: Worn pickup stylus and faulty pickup

cartridge.

In all the symptoms except 2, the faults are recorded as they would be heard on the test passage from a radio station or gramophone recording. In symptom 2, the effect is recorded as though the receiver is tuned to an unmodulated carrier and the interference is experienced from another station radiating the test passage.

#### NOTES:

- For obvious reasons, the record should be played on equipment which is not defective, otherwise results will be misleading.
- 2. Ensure that the pickup itself does not exhibit symptom 10!
- 3. The effects recorded will reproduce as well as the equipment will allow. To compensate for shortcomings in the equipment used it may be necessary to adjust the tone control(s) for best results, i.e., if (7) is not too clear, adjust for maximum bass response, if (10) is not too clear adjust for maximum treble response.

tuned to respond. Padding corresponding to the waveband is then adjusted to secure the l.f. end tuning point on the scale. Padding is effected by either a trimmer capacitor in *series* with the coil or a dust-iron slug in the coil former.

In Fig. 2a fixed padding capacitors (C11, C13 and C15) are used, padding adjustment being by cores in the coils. Re-adjustment at the h.f. end of the band with the trimmer should then be made, followed by a further l.f. end padding adjustment, repeating for the best possible tracking over the scale.

If the aerial and/or r.f. tuning is very badly adjusted, strong generator signals will be needed at the aerial input (via a dummy aerial). The generator signal should be left at the aerial for aerial and/or r.f. alignment.

Adjustments are now for maximum sensitivity as distinct from tuning scale accuracy, first at the h.f. end of each band using the trimmers and then at the l.f. end with padding adjustments (if fitted), repeating until best overall sensitivity is obtained. Aerial trimmers in Fig. 1a are T1, T2 and T3, and padding is adjusted by the coil cores again. The r.f. stage is handled in a like manner, always aiming for optimum sensitivity. That is, the least input signal for maximum output.

F.M. signal alignment requires an input Band II signal (about 95Mc/s) applied at the aerial socket across 75 ohms matching impedance. The idea is to adjust the oscillator (TC1 in Fig. 2b) for dial accuracy and then follow up for maximum sensitivity by adjusting any adjustable aerial and r.f. coils, such as L1 and L2 in Fig. 2b. These are wideband, so separate alignment frequencies are not required, but a similar technique as for a.m. alignment might be needed in high-quality and complex receivers and tuners.

#### NO RESPONSE

A dead set can be quickly analysed by setting up as for alignment. If signals cannot be passed through the i.f. stages, the trouble is not likely to be in the front-end, excepting the frequency changer valve, which should be checked for emission and correct operating conditions. I.F. signal getting through the set from the mixer, but not signal frequency from the aerial, accompanied by lack of front-end response, signifies a defunct local oscillator. First try the frequency-changer valve, preferably by substitution. If there is still nothing, check the local oscillator circuitry.

There are several ways of doing this. One is to apply an unmodulated generator signal to the oscillator control grid with the set tuned to the L.W. Light Programme. Adjust generator frequency to the i.f. (say, 470kc/s) minus (or plus) the Light Programme L.W. frequency (200kc/s). If tuning the generator around this frequency fails to bring in the Light Programme, there is more than oscillator trouble. However, the set will probably respond.

Another test is to put a milliammeter in series with the oscillator anode (the h.t. side of R4 in Fig. 2a). The current should alter appreciably when the oscillator is muted by connecting a 1µF capacitor across the oscillator gang section. If there is no current change, there is no oscillation.

Another idea is to listen for the oscillator signal on a second set whose aerial input is coupled to the suspect set's oscillator circuit. The oscillator signal is unmodulated, of course, so will not be heard directly, but it often contains some hum modulation and if the signal is powerful enough it will not be missed when the test set is tuned.

If the test set has a tuning indicator, this will

-continued on page 949

#### The Home Workshop

I read Mr. Theasby's article with great interest. I did however notice one thing which did not appear to be in order.

Whenever I operate on a wireless network, I am required to keep an accurate log of all traffic, with RST's etc. How, then, is the operator going to be able to send morse with the right hand and write in the log with the left hand as is shown in Fig. 3? Surely it would be more logical to use the system I have adopted—namely the morse key at the left hand and the log at the right hand. It is easier for most people to tap the key with the left hand than to attempt to write with it-I know, I've tried it! The result? A mass of hieroglyphics! J. McCarthy. London, S.E.22.

The Author Replies:

This is a point that I had not noticed when drawing the diagram to Fig. 3 Mr. McCarthy is, of course, correct in his observation.

I did state in my article that the layouts were only suggested, and no one need feel bound to stick directly to the diagrams or the text.

#### Jam on the Bands

Referring to Mr. Mugford's letter in the February issue of P.W., I agree there are a large number of distorted modulation jammers in the short wave broadcast bands. These jammers have also started in the 13m. band within recent weeks. The band that suffers most is 19m. They just follow one after the other when rotating the dial on the h.f. side. I have counted a number of jammers in each band covered on my receiver: there are 5 in the 49m. band, 5 in the 41m. band, and 6 in the 31m. band. There were no iammers in the 16 and 25m. bands. Upon listening in the next day, the count was: 6 in the 16m. band, 7 in the 19m. band, 5 in the 25m. band, 3 in the 31m. band and 1 in the 41m. band.

Another thing I deplore is the broadcasting of programmes on channels when another station is there already. This, I think is just as bad as jamming.

G. D. Gambold, Swansea, S. Wales.

#### Imported Radio Equipment

In the past two or three issues of this journal I have seen letters from readers who have said that they cannot get spares, etc. for Lafayette equipment.

I have a letter from Lafayette in America stating that all parts for my HE30 receiver can be obtained from their main headquarters in Syosset, the address of which is: Lafayette Radio Electronics Corporation, 111 Jericho Turnpike, Syosset, L.I., N.Y., 11791.

Salisbury, Wiltshire.

# NEWS AND..

#### **DXing WORLDWIDE**

For over three years Radio New York Worldwide has produced and broadcast DXing Worldwide. This is a programme designed by and for the international radio listener and broadcast twice weekly to listeners in Western Europe, Europe and Latin America.

From New York, DXing Worldwide compiles features on what's "news" in international radio, new product developments, technical tips on electronics, from microphones to how to build aerials and anything of technical topical interest.

The programme is produced by Irwin Belofsky with Steve Grayson as host and is broadcast by Radio New York Worldwide on Saturdays at 2307 GMT on 15.440 and 6.015 Mc/s and again on Sundays at 1607 GMT on 17.845, 15.440 and 17.730Mc/s.

Further details of Radio New York Worldwide may be obtained from 485 Madison Avenue, New York, N.Y., 10022.

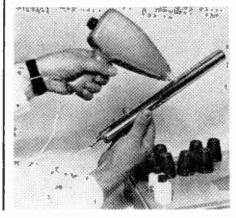
#### COLIN H. GARDNER

The death occurred recently of Mr Colin H. Gardner, who was with the Mullard Company for thirty-two years until his retirement in 1961. He was a past-President and Fellow of the Incorporated Practitioners in Radio & Electronics (I.P.R.E.). A radio ham since 1910, he made history in 1922 when he was the first man to transmit a radio message from a racing car engaged in breaking the world 24-hour speed record.

#### **ELECTRONIQUES HOBBIES MANUAL**

The 1967 edition of this book is now available for just 10/6d. post paid, and presents such a wealth of information on so many different items that it is quite impossible to begin to list them. This huge mail order catalogue of over 600 pages gives details of over 11,350 different parts from 85 leading manufacturers, and all items are obtainable from Messrs Electroniques. Even those obscure items are listed, like variable capacitance diodes, screw mounting feed-through capacitors, tubular trimmers and a host of other items ranging from ready made solid-state i.f. strips to stylus pressure gauges. The address to write to for your copy—Electroniques (Prop. STC Ltd.) Edinburgh Way, Harlow, Essex.

# NEW PORTABLE SELF-POWERED ELECTROPLATING GUN



This instrument is a fully portable electroplating "gun". It comes in a kit which consists of 'Plectro' gun, and nine separate cartridges for plating gold, silver, brass, tin, cadmium, zinc, copper, nickel and chromium. The gun is powered by its own self-contained battery, but very large areas of plating can be tackled by using a suitable accumulator.

The standard plating kit costs £27 8s. complete, and solutions are extra to choice. A descriptive leaflet is available from David Greenwood Ltd., Camden Works, Rickmansworth Road, Watford, Herts.

George Preston.

# ...COMMENT

#### STEREO RECORD PLAYER

A new addition to the Perdio/Dansette range is the Stereophon stereophonic record player. It has bass, treble, balance, volume and on/off controls; has a 5-pin DIN socket for tape input/output and has a power output of 3W per channel. The speakers are two 4in. round tweeters and two 8 x 5in, elliptical units. The amplifier employs ten transistors and power consumption is 80W at 240V. The size is  $28\frac{3}{4} \times 10 \times 28$  in., weight is 32lb. and the price is 47 guineas plus 13s. 8d. regulator tax.



#### ADDITIONAL ASSISTANT SECRETARY FOR IEE

John Stanley Raven, C.B., B.Sc., C.Eng., F.I.E.E. has been appointed an Assistant Secretary of the Institution of Electrical Engineers.

Mr Raven takes charge of a Qualifications Department formed by amalgamating and reorganising the present Membership and Education Departments, and will be responsible for executive control of the processes of election to membership, for tendering advice to applicants on the Institution's requirements for the various classes of membership, for controlling examinations, and for servicing all relevant Institution committees.

N. C. Stamford, the Assistant Secretary, will continue to be responsible for policy and external relations in connection with qualifications.

# RADIO SOCIETY OF GREAT BRITAIN INSTALLATION OF THE PRESIDENT

Mr A. D. Patterson GI3KYP, was installed as the thirty-third President of the Radio Society of Great Britain on Tuesday January 17th, 1967 at the Kingsley Hotel London. The retiring President, Mr R. F. Stevens G2BVN, expressed the fullest confidence in Mr Patterson, presented him with the chain of office, and wished him a happy and successful year. In his short speech the new President said that he did not envisage any startling changes during his term of office, but that increasing the membership was high on the list as was improving manners on the air. Following these remarks he presented the retiring President with a shillelagh much to the delight of the onlookers. Mr H. Wilson, President Irish Radio Transmitters Society, described Mr Patterson as a man of the very highest integrity, and said that the whole body of Irish amateurs was delighted when the news of the new President's election reached them. He then presented the new President and his (wife) with a vase of Waterford glass.

After the official installation members surged forward to the new President offering their congratulations, to which the staff of *Practical Wireless* now add theirs.

#### **Imported Radio Receivers**

I REFER to Cpl. T. K. Offord's letter in the February issue of PRACTICAL WIRELESS. This gentleman seems to be hostile towards imported receivers made in Japan but sold "under the guise" of American manufacture.

Firstly he seems to be under the impression that many radio dealers do not know where the Lafayette receivers and equipment are made. As virtually everything that comes with a Lafayette kit, including the packing box has the three well-known words "Made in Japan" prominently displayed, I am sure that he has misinterpreted the facts.

Secondly he refers to these so-called kits as being "junk" and having recently paid 25 guineas for a Lafayette KT-340 receiver which works extremely well, I should like to know if Cpl. Offord could name a new receiver with the same spec. as the KT-340 at the same price.

K. L. Kirk.

Chessington, Surrey.

#### Transistor Terminology

I AGREE entirely with Martin Jessopp's views on Transistor Terminology (P.W. February, 1967). He remarks that he "used" to use valves; well, surely the same stupid mess existed and still exists with valve terminology. Nearly every octal based valve has different pin connections-which seems utterly stupid in my eyes, i.e. one man's grid is another man's anode and so on. Another point is, why does there exist a British Octal Base as well as the International Octal Base. I agree with Martin Jessopp, why can't the big boys sort this mess outthey've got the brains and the power. D. Griffiths. Cardiff, Wales.

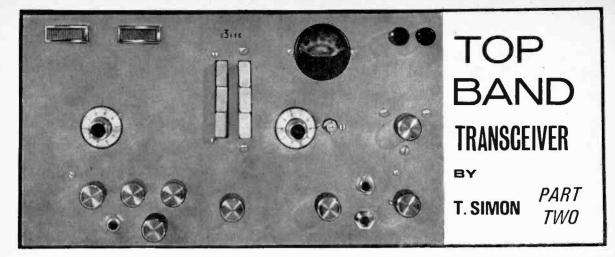
#### Cyprus Hams

I would like to inform you on behalf of the "First Cyprus Amateur Radio Club" that we will be going on the air by the end of this month.

Due to the limited facilities on this island, our progress has been considerably slow and it is very difficult for us to obtain any sort of technical advice. We would therefore be very grateful for any correspondence from other amateur clubs or from individuals. We will be transmitting on 160 and 80m.

Donald Wood, 9 Actoles Street, President. Nicosia, Cyprus.

We are informed by Henry's Radio, 303 Edgware Road, London W2. that they can supply an equivalent to the BSY51 and BSY53 transistors featured in "Modernising Portable Record Players" (PRACTICAL WIRELESS, November, 1966). The alternative to both types is the 2N3705, available at 7s. 6d.



AST month part one described the design considerations for a complete Amateur radio station measuring 12 x 6½ x 4½in. Part two continues with constructional details and testing procedures.

Since the unit is so compact there is very little room for error in the placing of components. Because of this, it is essential that all components be collected first before any chassis layout is attempted. The chassis and front panel layouts for the prototype are shown in Figs. 3, 4 and 5, but would-be constructors are urged to use these only as a guide. Perhaps the best procedure is to place the components on the chassis approximately in the positions indicated in Figs. 3 and 4, and then juggle

pattern of holes may be drilled in the case directly below and directly above each valve. This allows the convection of hot air from the valves upwards, and thus away from the v.f.o. coil and components situated below chassis. Following this, the chassis and front panel should be bolted together, and the above-chassis front panel controls and components fitted. Strategic and generous placing of solder tags is strongly advised at the juncture. NOTE: None of the potentiometers should exceed one inch in diameter or trouble will be experienced in fitting due to space problems. Constructors able to layout a front panel to the nearest hundred thou. may use slightly larger pots., ordinary mortals like the writer should heed the warning.

15 6 2 NEON TX 5 NEON RX 11 16 12 NEON TX 5 NEON RX 11 16 12 NEON TX 5 NEON

Fig. 5: Layout and drilling instructions for the front panel. Compare this figure with the heading photograph.


them to suit, thus catering for any slight differences which might occur.


After drilling the appropriate holes all chassis mounted components should be fixed securely in position, and all front panel controls below chassis should be fitted in their allotted places. Holes should be drilled around each valve base to allow good ventilation. Later, when the outer case is ready, a


Wire up the heaters first, twist the leads and tuck them well away from grid and signal wiring. Solder 0.01 µF disc ceramics across the heater pins of each valve base using the shortest possible leads. Wire up leads to all front panel controls next, cutting them to length and leaving them floating if necessary. It is advantageous to postpone mounting the smoothing choke until last, as this allows for easier wiring up below chassis. It is also easier to leave the screens both above and below chassis until most of the wiring has been completed. The screen shown between the sections of S1 already the original switch and is

probably superfluous, it should prove a simple matter to modify a standard switch by making a small screen out of aluminium.


The particular capacitor used for VC1 is a Jackson 208+176pF twin gang. The moving vanes on both gangs were pruned until two vanes per gang remained. This allowed the tuning swing to cover Topband with a few kc/s to spare at either end. The














I should like a copy of the Electroniques Hobbies Manual, Enclosed is a cheque/P.O. for 10/6.

ADDRESS

#### Below, we've summarised 2 pages from the **Electroniques Hobbies Manual** 606 PAGES REMAIN TO BE SEEN (when you've got your Manual)

With the new Hobbies Manual, you can obtain these-and over 11,000 other items-direct from Electroniques or through your Local Electroniques dealer! The service is fast; the range is the most comprehensive ever offered. And the components, which are supplied by 85 leading manufacturers, meet every kind of need-whether the project is advanced or elementary!

#### 1 Transistor Coil Packs (Qoilpax)

These silicon transistor units are available in General Coverage and Hamband versions. The IF frequency is 1620 Kc/s, ready for use with our filters and IF amplifiers as well as existing receivers as the second IF. The Manual contains comprehensive technical data and other useful information on these items.

#### 2 Oscillator Modules

Fully transistorised, these oscillator units can be used for BFO, VFO or CIO applications. The BFO units include a variable capacitance diode as the tuning element, permitting remote control by linear law potentiometer. Extremely stable (better than ·002% per degree C), they have an exceptionally pure oscillator wave-

#### 3 IF Strips and Filters

Two units are available—one at 1.62 Mc/s IF for use with Qoilpax, the other for use at 455 Kc/s as a second conversion IF strip or as a main 455 Kc/s unit. Both include a half lattice crystal filter, AGC control, AM and SSB detection and BFO injection for CW reception. A third unit, also at 455 Kc/s, uses a ceramic filter.

#### 4 Power Modules

These small stabilised power units operate directly from 6.3V AC heater supply. Two outputs available: 6.2V at 50mA Zener stabilised, and 9.0V at 70mA MAX unstabilised. Either polarity can be earthed providing AC supply is floating.

#### 5 Coils (Stabgoils)

A comprehensive range of transistor coils is available for intermediate frequencies of 455 Kc/s and 1.62 Mc/s, together with a complementary range of IF transformers.

Send now for your Manual, on the coupon above, to this address: Electroniques (Prop.-STC Ltd.) Edinburgh Way, Harlow, Essex. Tele-

phone: Harlow 26777.

High-grade components for amateur communications



electroniques

#### COMPARE THESE PRICES

	ELEC	TROLYTIC	CONDENSE	RS	
64μF		2.5 volt	30μF		10 volt
125μF		2.5 volt	3μF		12 volt
640μF		2.5 volt	4μF		12 volt
0·25μF		3 volt	25μF		12 volt
2μF		3 volt	200μF		12 volt
40μF		3 volt	2·5μF		16 volt
4μF		4 volt	64μF		16 volt
500μF		4 volt	200μF		16 volt
5μF		6 volt	750μF		18 volt
20μF		6 volt	2·5μF		25 volt
25μF		6 volt	3μF		25 volt
30μF		6 volt	4μF		25 volt
50μF		6 volt	10μF		25 volt
100μF		6 volt	25μF		25 volt
3·2μF		6-4 volt	12·5μF		40 volt
40μF		6·4 volt	3·2µF		64 volt

All at 1/- each, 9/- per dozen or mixed packet (our selection,) 20 for 10/-

150μF, 25 volt; 500μF, 25 volt, 2/6 each. 5,000μF, 12 volt, 4/- each. 200/100 275 volt; 200/200 275 volt; 125/300/50 275 volt, 5/each: 3 for 10/-

#### PAPER CONDENSERS SPECIAL CLEARANCE!

 $0.35\mu F$ , 150 volt;  $0.02\mu F$ , 350 volt; A.C.  $0.25\mu F$ , 350 volt;  $0.5\mu F$ , 350 volt;  $0.5\mu F$ , 500 volt: ALL at 15/- per 100. Mixed packet containing  $0.0001\mu F$ , 200 volt, to  $0.5\mu F$ , 500 volt.

Very useful for service work! 50 condensers for 10/-.

RESISTORS. 1 watt, well assorted values, 10/- per 100; 55/- per 1.000. ½ watt to 3 watt, well assorted values, 10/- per 100; 55/- per 1.000. TO CLEAR: 10 Meg. 1/6th watt resistors—to clear £1 per 1.000.

TRANSISTORS. Untested, mixed, 50 for 10/-. NPN Switching transistors, Min. 200 m/cs., 6 for 10/-. PNP Switching transistors, Min. 200 m/cs., 6 for 10/-.

DIODES. Suitable for keying electronic organs, 20 for 10/-. BY100 type rectifiers, 30/- per dozen. ORP12 light cells, 9/- each.

TRANSISTOR BATTERY ELIMINATOR—same size as PP9, 30/-. PP6, £1.

BATTERY CHARGERS with meter, 4 amp., 6 or 12 volt. 55/-. LAPEL MICROPHONES, crystal or magnetic, 10/- each.

MINIATURE EARPIECES complete with plug and lead, 5/- each.

SIGNAL INJECTOR, parts and circuit to make, 10/- each.

SIGNAL TRACER, parts and circuit to make, 10/- each.

MOTOR CAR REV. COUNTER, parts and circuit to make, 10/- each.

PORTABLE RADIOS—complete with leather case, earpiece etc., fully guaranteed, 79/6 complete.

ACOS PICK-UP HEADS, Mono, 10/-; Stereo, 12/6; Diamond,

SAPPHIRE STYLI, TC8LP, GC2LP, GC8LP, BF40LP, GP67LP, TC8 Stereo LP, Studio O LP, GP37, GP59, ALL at 3/6 each. POTENTIOMETERS-pre-set, 100 ohm to 680 K.ohm., 12 for 10/- (mixed).

#### MAGNETIC RECORDING TAPE

British made, fully guaranteed Standard Play. 3'', 150 ft., 3/6; 5'', 600 ft., 10/6;  $5\frac{3}{4}''$ , 900 ft., 13/6; 7", 1,200 ft., 16/3.

Long Play. 3", 225 ft., 4/-; 5", 900 ft., 12/9; 53", 1,200 ft., 15/9; 7", 1,800 ft., 21/6.

Double Play. 3", 300 ft., 6/6; 5", 1,200 ft., 20/-; 5\frac{3}{4}", 1,800 ft., 28/-; 7", 2,400 ft., 34/-; 2\frac{1}{4}", 300 ft., 6/9.

Triple Play, Polyester. 3", 600 ft., 12/6; 4", 900 ft., 16/6. WELLER INSTANT HEAT SOLDERING KIT, 72/6 complete. WELLER DUAL-HEAT SOLDERING GUN, only 57/6 complete. SOLON 615 PENCIL BIT IRONS 25/-.

PHILIPS/STELLA/COSSOR remote control unit, value 3 gns., our price 10/-.

RUMBLE AND SCRATCH FILTER parts and circuit to make, 30/-. TRANSISTORS, COMPONENTS, AND CIRCUIT to convert 1ma. meter to 0 to 10 Meg. ohmeter, 10/-.

#### G. F. MILWARD

17 PEEL CLOSE, DRAYTON BASSETT, Nr. TAMWORTH Staffs. TAMWORTH 2321 POST ONLY 231 ALUM ROCK ROAD, BIRMINGHAM, 8.

Due to recent heavy increase in parcel rates, please include part postage cost.

#### VIKING STEREO 4 + 4 DE-LUXE HIGH QUALITY AMPLIFIER



PRICE £13-17-0 COMPLETE

A high quality stereo amplifier, built to meet the requirements of budget Hi-Fi. Elegant styled cabinet in black rexine and woodgrained ends. Brushed aluminium panel, black and silver knobs. Quality components throughout. Ganged Bass and Treble controls, separate volume controls for each channel. Valves (Standard Model) 2.8 ECL36. (be-Luxe Model) 1.8 ECC33. (2.3 ECL36.) Output 3 ohms matching, suitable A.C. mains 230-240 volt. Cabinet size, 161in. wide 51in. high, 81in. depth. Pull instructions and guarantee. Send for leafet. 8.A.E.

VIKING 10-12 VIKING 10-12 A twelve watt amplifter for use on 230-240 volt A.C. mains, liputs suitable Microphone, Record Player, Tuner, Tape Recorder, etc. Printed circuitry. Five Mullard valves, reliable components, Front panel contains 2 input Jacks, 2 Volume Controls, 1 Tone, Neon and On/Off switch. Designed to fit into same type and size cabinet as 8 steren. Fully guaranteed, Send for leaflet. PRICE £8-19-6 PLUS 12/6 P.P.

VIKING X.P.15. A frustrated order offered at a fraction of cost (original price 39 gms.). 15 watts output. Suitable for 210-240 Volt A.C. mains. Attractive Black chassis with slotted Chromod steel top cover, size 15 × 7½ × 7m. 4 Input Jacks, 2 volume controls. 2 tone. 5 Mullard valves. Fully guaranteed. Send for leatlet.

Price Complete £12.19.6 plus 12/6 P. & P. and Ins.

#### L.P. TAPE BARGAIN

54in, reels each containing 1,200ft, of top quality polyester recording tape (Limited quantity.)

Price 3 reels for 35/- P.P. free.

Terms: C.W.O., C.O.D. Money back guarantee.

VIKING (ELECTRONICS) LTD. 37 HILLSIDE, STONEBRIDGE, LONDON N.W.10

Telephone: ELG 3644

(MAIL ORDER ONLY)

# YOUR CAREER in RADIO & ELECTRONICS ?

Big opportunities and big money await the qualified man of Electronics today—both in the U.K. and throughout the world. We offer the finest home study throughout the world. We offer the finest home study training for all subjects in radio, television, etc., especially for the CITY & GUILDS EXAMS (Technicians' Certificates); the Grad. Brit. I.R.E. Exam.; the RADIO AMATEUR'S LICENCE; P.M.G. Certificates; the R.T.E.B. Servicing Certificates; etc. Also courses in Television; Transistors; Radar; Computers; Servo-mechanisms of Paratical Transistors Parlice over anisms; Mathematics and Practical Transistor Radio course with equipment. We have OVER 20 YEARS' experience in teaching radio subjects and an unbroken record of exam. successes. We are the only privately run British home study College specialising in electronic subjects only. Fullest details will be gladly sent without any obligation.

To: British National Radio School, Reading, Berks.
Please send FREE BROCHURE to:
NAME
ADDRESSCaps.
4.67

BRITISH NATIONAL RADIO SCHOOL spindle on this capacitor is very short and requires a coupler to extend it. This is a standard item and should present no problems, although it might be an idea to use a different component with a longer spindle and/or use a slow motion drive. If this is

done, check the space available first.

The positioning of TC1 and TC2 is not unduly critical but their leads should be as short as possible. The coils in the receiver section can be any make of approximately similar range to those specified. The preset capacitors TC1/TC2 will "take up the slack". If coils other than those specified are used, it is possible that the padder capacitor C5 will be a different value, and the relevant manufacturer's literature should be consulted.

The push button unit in the receiver is really only a glorified bank of three switches and the top one as shown, is not used. Note that the receiver pushbutton unit is different from the one used in the transmitter. First the buttons are grey instead of white, and secondly, it possesses a mains rated switch. The wiring details for both receiver and transmitter switching units are shown in Fig. 6, the extra poles and switch sections available are ignored.

Although skirted valve holders were used in the prototype, screening of the valves in the receiver section was found to have negligible effect on performance. Fitting cans merely detuned the stages slightly, necessitating the tuned circuits and i.f.t.s to be re-tweeked. Other than this the use of valve cans appeared to be superfluous. Thus, in the interests of better ventilation screening cans were purposely omitted, although it might prove wise to use skirted valve holders any way as a precaution.

The remainder of the wiring in the receiver section is as for any other normal superhet, and other than using screened leads where indicated

requires little comment.

#### Transmitter wiring

Construction and wiring of the remainder of the transmitter section requires some care since instability is easy enough to come by without encouraging it. Above chassis, the metal screen shown in Fig. 4 last month is a necessity. It is superior to valve cans since it provides better ventilation, and also completely screens the three valve sections, and the p.a. tank components, from each other. Note that the meter leads are passed through a hole in this screen directly into the p.a. compartment, down through a hole drilled in the chassis and into the screened p.a. section below chassis, thence to the h.t. and RFC2.

The p.a. coil and tapping switch take a little time and patience to wire up. The coil is wound first, 60 turns of 24s.w.g. enam. close wound on a 1½in. diameter former. The tapping points being formed by twisting the appropriate turn into a loop. The loops are then cleaned and tinned, and the coil is positioned near the switch, as it will actually be in the transceiver. Short lengths of wire can then be cut measuring from the switch contacts to the loops. Bare and tin both ends of these wires and connect up the switch and the coil on the bench. When completed there should be three spare leads protruding, one from one end of the coil to connect to earth, another from the pole of the switch for the antenna connection, and one from the top of the coil to connect to the junction of C46, VC4,

C45, and Sle pole. When all is in order the switch and coil may be fixed in the case as one unit. Note the tin plate screens below chassis (Fig. 3) which shield each valve and associated components from its neighbour, also the extra screen directly across

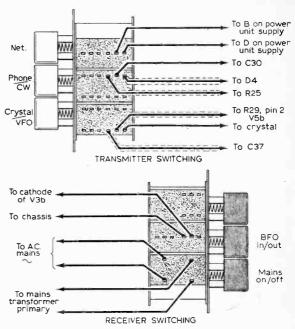


Fig. 6: Wiring details of the push-button units.

V5 valve base screening the triode from the pentode section. The screens must be securely earthed.

The v.f.o. coil consists of 90 turns of 34s.w.g. enamelled wire close wound on a \$\frac{1}{8}\$ in. diameter former (Ekco type F804 minus the slug). This coil is unscreened and is bolted directly to the chassis. The tuned circuit in the pentode anode is resonant at 1.9Mc/s. The former of a Denco 1.6Mc/s i.f.t. was cut to \$\frac{1}{4}\$ in. long, and the can was then pruned to fit. The coil former was then wound with 90 turns of 34s.w.g. enamelled wire scramble-wound, and paralleled with a 50pF fixed capacitor. It is probably easier to wire in a 100pF trimmer across the coil and, with the unit in position, grid-dip it to exactly 1.9Mc/s by adjusting the trimmer. It is possible to utilise one of the windings on the original transformer, in which case the top pi should be removed completely. The pruned can is held in position by bolting it to the chassis with a 6BA bolt.


The particular meter used is a 0-5mA which reads in reverse, that is, with no current passing through it the meter reads 5mA. This means that one tunes for a peak instead of a dip when resonating the tank circuit. The meter shunt was made from a small length of fire bar element \(\frac{1}{2}\)in. long, 1,000 watt 250 volt spiral wound type. A normal reading meter rated 0-50mA would be entirely suitable but check the size first, and remember in this case to tune for a dip when loading the transmitter. The wiring of the v.f.o. should be solid, and heavy gauge wire should be used.

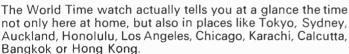
The modulator diode is completely screened by wrapping it in a strip of insulation tape and then covering it with a strip of silver paper or aluminium

# ★ components list

Capacitors:		Resid	stors:		
C1 0.01μF		R1	150kΩ	R19	270kΩ
C2 0·01μF		R2	100kΩ	R20	
C3 0·001μF		R3	1·2kΩ	R21	
C4 270pF S.M.		R4	1kΩ	R22	
C5 2,500pF S.M.		R5	47kΩ	R23	270kΩ
C6 0.01 µF		R6	27kΩ 1W	R24	
C7 0.01 µF		R7	100kΩ	R25	100kΩ
C8 0.01 µF		R8	1kΩ	R26	$56k\Omega$
C9 0.01μF		R9	1kΩ	R27	$1 k\Omega$
C10 0.01 µF		R10	68kΩ	R28	5-6kΩ 5W
C11 0.01 µF		R11	$47k\Omega$	R29	22kΩ 2W
C12 0.01 µF		R12	100kΩ	R30	$47k\Omega$
C13 0·01μF		R13	1kΩ	R31	15kΩ 5W
C14 0.01µF		R14	1kΩ	R32	$22k\Omega$
C15 100pF S.M.		R15	27kΩ 5W	R33	5·6kΩ 2W
C16 16µF 275/325V ele		R16	1kΩ	R34	220kΩ
C17 25µF 25V electrolyt	ic	R17	$47k\Omega$	R35	$50\Omega$ carbon
C18 0·1μF		R18	270kΩ	Rs	See text
C19 0·1µF		Coils	11		
C20 150pF S.M.		L1	Osmor QA4 or simi	lar	
C21 100pF S.M.		L2	Osmor QO4 or simi		
C22 100pF S.M.		L3	LF Choke 10H 70m		
C23 16µF 350V electroly		L4	See text		
C24 16µF 450V electroly	/tic	L5	See text		
C25 100pF S.M.		Tran	sformers:		
C26 16µF 250V electroly			Denco 465kc/s i.f.t.		
C27 25μF 25V electrolyt	ic		Denco 465kc/s i.f.t		
C28 0·001μF			Denco 465kc/s i.f.t		
C29 25µF 25V electrolyt	ic	T1	Output transformer		ale type OP3
C30 0·02μF	-1	T2	Denco 465kc/s b.f.		
C31 16µF 250V electroly	/tic	T3	250-0-250V at 80r		
C32 82pF S.M.				1171, 001	at on t
C33 1,000pF S.M.			ches:		
C34 1,000pF S.M.			e 3 Pole 3 Way Two		
C35 100pF S.M.		S2	3 Button unit. N		
C36 0·01μF C37 0·01μF		S3a-l	o ∫2 Pole 2 Way; 3	role 2	vvay
C37 0.01µF C38 100pF S.M.		S.4 S5	3 Button unit. 4	Pole 2	Way; 4 Pole
C39 0·01μF		S6	2 Way; 2 Pole 2	2 Way	
C40 0·01μF		S7	1 Pole 23 Way		
C40 0.01µF		37	1 Fule 23 Way		
C42 0.01 µF		Sock	ets:		
C43 0·01μF		Sk1	Jack socket open c	ircuit wh	en jack removed
C44 0·01μF		Sk2	Jack socket, shorts	when ja-	ck removed
C45 0.001µF		Sk3	Jack socket, shorts	when ja	ck removed
C46 100pF S.M.		Sk4	Insulated terminal		
C40 100pF 3.W.		Sk5	Insulated terminal		
C48 0·01μF		Diod	061		
C49 82pF		Dioa D1			
TC1 300pF compression	trimmer	D2	OA81		
TC2 300pF compression			BY100		
TC3 30pF variable capac		D3 D4	BY100 OA81		
VC1 208 + 176pF modi		D4	UAOI		
VC2 15pF variable capac		Misc	ellaneous:		
VC3 140pF variable capa			al 1.9Mc/s		
VC4 140pF variable capa			al holder to suit		
			2·5mH		
Potentiometers:	VP3 FOOLO		2.5mH 100mA		
VR1 10kΩ VR2 10kΩ	VR3 500kΩ VR4 500kΩ		H. L. Smith, Edgy	vare Roa	ad, London, W.2
	VR4 500kΩ		ate for under-chassi		
Valves:		M1	0–5mA moving coil r	neter see	text. (Henry's Radio)
V1 ECF82/6U8	V4 12AX7/ECC83	Valve	holders-6 type B9	A with s	kirts
140 = 0 = 0 0 0 0 0 0 0 0 0 0 0 0 0 0 0 0	V5 ECF82/6U8	The	•		ilable from Messrs
V2 ECF82/6U8					
V3 ECF82/6U8	V6 5763		r's Radio, 303 Edg		
		They			witch units type 40

know the time the world over with the fantastic SEIKO world \$\text{\text{\$\sigma}}\$ time watch





An invaluable aid for the short wave enthusiast, this 17 jewel watch is made by SEIKO . . . which means guaranteed accuracy, superb finish and highest quality. Only SEIKO stop watches and sports timers were officially selected to time the Tokyo Olympics.

#### **USE THIS 100% MONEY-BACK GUARANTEE FORM**

The price? £21 9s. 6d. for Practical Wireless readers, including post and packing and insurance. The World Time Watch is guaranteed for 12 months against any faults arising from defective material or manufacture and comes to you in an attractive presentation box. Your money will be refunded if you are not fully satisfied with this space-age watch.

Please	send	me	а	SEIKO	) WC	RLD	TIM	E V	ATO	H.
My ren	nittano	e for	£2	21 9s.	6d. is	encl	osed	and	will	be
refunde	d if I	am r	not	comp	letely	satis	fied.			

MY	NAME	 	 
ADD	RESS_	 	 

\_ (W.1.)

Cheques and postal orders must be crossed and made payable to Watches Division, W.S.R. Limited, Dept. W.1, 30–32 Southampton Street, London, W.C.99. Cheques should have name and address on the reverse. This offer is available to U.K. readers only.



# **EVERYTHING YOU WANT IN** COMPONENTS, accessories, equipment, service

#### TRS FM STEREO DECODER

**Outstanding Value and Performance** 

Uutstanding Value and Performance
Based on Mullari's proven circultry, this is a six translator, printed circuit unit size 5 \( \frac{1}{2} \) \text{2} \( \frac{1}{2} \). Two stage translator, Betreen Beacon Indicator is incorporated. Operates from 12 v. supply. Neg. carth. Basic Kit supplied entable for Translator Tuner input and Translator Amplified output. With simple mode (data supplied with Ki) the unit is easily adapted for Valve Tuners and Valve operated equipment. Kit and assembly Instructions, complete with Mullard specified inductors. Type WF2949 and WF2951.

Complete kit as described with coils tested and pre-siligned the stage of the coils tested and pre-siligned the stage of the coils tested and pre-siligned and adapted the coils tested and pre-siligned the coils tested and pre-siligned and adapted the coils tested and pre-siligned the coils described the coils

Complete kit as described With coils tested and pre-aligned f5.5.0 Carriage either kit 2/6. 6d. stamp for circuit and data.

#### MULLARD FM DECODER COILS

Designed and made by Mullard, these inductors are as used in T.R.S. Decoder above. TYPE WF2949 and WF2951, each 25/-. Per pair 49/6. Post free.

STEREO BALANCE CONTROLS. Log/Anti-Log 5K \Omega. \frac{1}{2}, 1, 2 Meg. 9/- each. ERSIN MULTICORE SOLDER, 60/40 4d. per yard. Cartons

6d., 1/-, 2/6 etc.
WIREWOUND RESISTORS, 25 ohm to 10 K 5 w. 1/3, 10 w.

1/6.15 w. 2/CONDENSERS Silver Mioa. All values 2 pl to 1,000 pl. 6d. ca.
Ditto ceramic 9d. Tub. 450 v. T.C.C., etc., 001 mfd to .01 10d.
and 1/350 v. 10d. .02 MF to 0.1 MF. 500 v. 1/-. .35 T.C.C. 1/9.
5 T.C.C. 2/-.
1/8. 2 pl.-100 pl. 11d 100 pl.-250 pl. 1/2. 270 pl.-800 pl. 1/-.
1/8. 2 pl.-100 pl. 1/1d 100 pl.-250 pl. 1/2. 270 pl.-800 pl. 1/-.
1/8. 2 pl.-100 pl. 1/2. ALUMIN. CHASSIS. 18g. Plain undrilled folded 4 sides, 2ln.
deep. 6in. x 4in. 4/6; 8in. x 6in. 5/9; 10in. x 7in. 6/9; 12in. x 6in. 7/6; 12in. x 8in. 8/- etc.
ALUMIN. SHEET. 18g. 6in. x 6in. 1/-; 6in. x 9in. 1/6; 6in. x
12in. 2/-; 12in. x 12in. 4/- each.
TYGAN FRET (Conterm patt.) 12in. x 12in. 2/-; 12in. x 18in.
3/-; 12in. x 24in. 4/- etc.

#### 6 VALVE A.M./F.M. TUNER UNIT

In Kit Form with or without Power Pack

Med. 190 m., 550 m., V.H.F.—86 Mc/s-103 Mc/s., 6 valves and metal rectifier. contained it. Magicpower unit.



power unit. Magiceeye, 3 push-button
controls, on/off.
Med., V.H.F. Diodes and
high output sockets with
gain control. Illuminated 2-colour perspex dial 11;in. x
4 in. chassis size 11;in. x 4in. x 5;in. Strongly recommended for use with Mullard amplifiers. For A.C.
mains 200/250 v. Unbestable value. Complete kit. inc.
Power Pack as illustrated. 11 gns. Carr. 7/6. Ditto less
Power Pack, 10 gns. Carr. 7/6. Circuit and Construction
details, 4/6. Free with kit.

- \* VERY LARGE RANGES ALWAYS AVAILABLE
- \* PERSONAL ATTENTION TO ALL ORDERS AND INQUIRIES
- \* PROMPT RETURN SERVICE
- \* GENUINE BARGAINS IN ALL **DEPARTMENTS**
- \* SATISFACTION GUARANTEED ON ALL TRANSACTIONS

#### TRS ALWAYS HAVE THEM!

Resistors in widest possible range of values and tolerances. Examples:—

1% Hi-Stab ½ w. 10 Ω-100 Ω each 2/-.
1% Hi-Stab ½ w. 10 Ω-100 Ω each 2/-.
1% Hi-Stab ½ w. values over 100 Ω each 1/6
5% Hi-Stab 10 Ω to 1 meg. ½ w. 5d. ½ w. 6d.
10% Hi-Stab 2 to 10 meg. ½ w. 5d. ½ w. 6d.
10% Standard ½ w., ½ w. 4d. ½ w. 6d.

Send to TRS first for all you want!

TRANSISTOR COMPONENTS
Midget I.F. Trans.  $^{9}$ <sub>1,g</sub>in. dia. Weyrad, etc. Ist, 2nd or 3rd IF ea. 5/6. Osc. Coil  $^{9}$ <sub>1,g</sub>in. dia. Med. and LW 5/-.
Ditto REPANCO  $^{1}$  x  $^{1}$  x  $^{1}$  in. Standard type 1st, 2nd and 3rd IF, Osc. Med. and LW ea. 6/-. Double Tuned type ea. 6/9. Miniature Push-Pull Driver Trans. (Type TT45) Ratio 9:1 6/-. Miniature Push-Pull O/P Trans. to 3 ohms (Type TT46) Ratio 8:1 6/-. Miniature Push-Pull O/P Trans. to 3 ohms (Type TT46) Ratio 8:1 6/-. Midget RF Chokes (for Med. and LW) 2.5mH, 5mH, 7.5mH, 10mH ea. 2/6. POLYESTER MINI CONDENSERS—Ideal for P/ct use. 200 v wg. .01 9d.; .022 9d.; .033 11d.; .047 11d.; .068 1/-; .1 1/1.

MIDOET TRANSISTOR ELECTROLYTICS—T.C.C. etc. Std. range, all values 1 mid-50 mid. 15 vott, working each 1/9, 100 mid 12 v. 2/s. 1000 mid 0 v. 2/3. Special Electrolytics for Transistor Mains Units. 1000 mid 25 v. 4/6; 2000 mid 30 v. 6/8; mid 75 v. 7/6; 3000 mid 15 v. 5/9.

TRANSISTOR CONDENSERS—Hunt s, T.C.C. etc. 150 v. working, 01 mfd, .02 mid, .03 mfd, .04 mid 10d. .05 mfd, .1 mfd 1/-. .22 mfd 1/3 .47 mfd 1/6.

.a mid 1/- .22 mid 1/8 .47 mfd 1/6.

3 WATT TRANSISTOR AMPLIFIERS—(Newmarket PCS+).6 Transistor, 3 ohin Output, Size 5 | x 1 | x | im. 5-8 mV sensitivity. Excellent High Galm Med. Imp. Audio Annp. 75/-, Post 1/-. 9v. PP3 battery 2/6 and 3 ohm speaker extra.

SUB-MIN. RESISTORS 1/10th watt. 10% tolerance,

BATTERY HOLDER-Takes 4 U7 Batteries, 2/9.

MAINS UNIT for TRANSISTOR SETS—200/250 v. AC for replacing or reactivating PP3 or PP6 Battery Units 24/6. Post 1/-. Ditto for PP9 batteries 29/6. Post 1/-. TUNING CONDENSERS—J.B. "00". 208 pf × 176 pf 8/6. Ditto with Trimmers 9/8. 220 pF × 105 pf with concentric slow motion drive 10/6. Single 365pf 7/6. Sub-min. § in. J.B. Dilemin. 0003 or .0005 mid 8/- each.

MIN. Side Type WAVE CHANGE SW-1 x<sup>1</sup>/<sub>16</sub>, 2 p. 2 way 2/6. 3 Way Push Button W/Change Sw-3 push buttons engraved Long, Med., Off. 1<sup>2</sup> x <sup>2</sup>/<sub>2</sub>in. Manufacturers surplus. Bargain 5/6.

VOLUME CONTROLS—Midget Transistor type. 5K with Switch. complete with edge Control Knob, ea. 4/9. Ditto less Switch 3/9.

MINIATURE DEAF-AID EARPHONE. Continental Type—high imp. Xtal Earplece, supplied with earplug insert, 3ft. lead and miniature Jack plug, ea. 8f-. Ditto low impedance magnetic type, ea. 7/6.

low impedance magnetic type, ea. //e. ROCKER SWITCH—Mains voltage type. Chassis mounting size  $\frac{1}{7}$  x lin. 8.P., D.P. or change over 3/6. Transistor Holders. 3 pin  $I_r$ : 5 pin  $I_r$ 3. Ferrite Aerial Rods. 4  $\mathbf{x}^{i_1}$  $\mathbf{z}^{i_1}$ n. 1/6; 5 x  $\frac{1}{7}$ in. 2/e; 6 x  $\frac{1}{7}$ in. 2/e; 6 x  $\frac{1}{7}$ in. 2/e; 8 x  $\frac{1}{7}$ in. 2/e; 8 x  $\frac{1}{7}$ in. 2/e; 8 x  $\frac{1}{7}$ in. 3/e. Ferrite Slab 3 x  $\frac{1}{7}$ in. 1/e; 5 x  $\frac{1}{7}$ in. 2/e; 8 x  $\frac{1}{7}$ in. 3/e.

TRANSISTOR DRIVEN SPEAKERS

30hms—24in. High-Flux EMI. Ideal for pocket Transistor
Kits. 17/6. P. & P. 1/9. 8 ohms—24in. Continental

Speaker. Exceptional value. 13/6. P. & P. 1/9. 35 ohms—
51n. Goodmans. 21/6. P. & P. 1/9. 75 ohms—21in. Plessey.

Ideal Push-Pull. OC81 etc. BARGAIN 15/6. P. & P. 1/9.

80 ohms—24in. Plessey. 15/6. P. & P. 2/.

#### BARGAIN OPPORTUNITY

7 valve AM/FM/RG Replacement Chassis

A superbly powerful, high performance instrument which makes the ideal way to modernise old equipment whist retaining good cabinet work. Provides tuning on long, medium and F.M. wavebands with permeability tuning on F.M. Large clear dial with stations clearly tuning on F.M. Large clear dial with stations clearly named. A.V.C. good neg, feedback, Magic eye. Comnections for speaker. P.U. and Tape outlet. 3 w. output. Aligned. tested and (Carr. and ins. 8/6). Aligned. tested and (Carr. and ins. 8/6). E13.19.6 S.A.E. brings full details.

TRS MULLARD 3-3 AMPLIFIER. Kit £7.10.0. Built and

TRS MULLARD 5-5 ABFLIFIBE. Sit 27,100. Sun's Salvested £9,10,100. TRS MULLARD 5-10 AMPLIFIER. Kit £9,19.6. Built and tested £12,15. Carr. on any of above items ?/6 each. MULLARD Sierce Pre-amp and 10 + 10 wat Amplifier in process of production. AVAILABLE VERY SHORTLY.

#### PEAK SOUND STEREO AMP

With integrated pre-amp. Uses Gir-Kit for easy building. Model 84-8-8 has 14 matched translstors; 29-20.000 cfs  $\pm 348$ . Bysecially for use with high quality ceramic P.U.s. For 3-8 ohm speakers. Output 8,5 watts per channel A high-quality instrument for easy building and reliability. Will fit in safely under motor board to keep your cabinet work looking slim. Complete with instructions 212.19.6. P. & P. 4'f. PEAK SOUND POWER PACK 75'- (p)p 5/8)

#### "CIR-KIT" INSTANT CIRCUITS

Enables you to produce "printed circuits" quickly and cleanly without chemical or elaborate processes. Kit No. 3 includes baseboard, processed copper strip and sheet as advertised.

#### TAPE BARGAINS

1500ft. 7in. REEL. Ameri-1500ff, 7m. KEEL. American professional tape. Leader and stop foils. In sealed boxes. 17/8 per reel (p. & p. 1/- for one, 6d. cach after first when ordered together. UNIQUE DOUBLE SIDED TABE 53/by reals Superh. UNIQUE DOUBLE SIDED TAPE, 59 in reels. Superb quality used normally. Iteal for experimenters to. 650tt. 9/-. 660tt. 8/6. (P. & P. 1/- per single reel. 6d. for each additional). PLASTIC REELS. 3in. 1/3; 4in. 2/-; 5 in. 2/-; 5 in. 2/-; 7in. 2/3.

79/8

## SINCLAIR

We carry full stocks of these world-famous ull-British world-famous all-British designs including the very latest as advertised by this famous firm and give prompt delivery.

NEW MICROMATIC NEW MICROMATIC World's smallest radio As advertised. Kit 59/6, Ready built 79/6. MICRO FM translstor FM Tuner Kit 25.19.6. Z12 Amp and pre-amp, built 24.9.6. STEREO 105 Pre-amp built 29.19.6. amp. built £4.9.6. STEREC 25 Pre-amp built £9.19.6 PZ3 Power Pack £3.19.6

#### A UNIQUE TRANSFORMER SERVICE

We manufacture Transformers and Chokes of all types to stock or customer specification. Enquiries invited for prototype and small runs.

#### **GARRARD UNITS & PLINTHS**

LM.3000 Record Player with 9T.P. Stereo Cartridge, Limited number available, Brand new as from factory AT.60 De-luxe Auto-changer. 12in, turntable. Superbly engineered. Less cartridge 94 gns. 91 gns.

SP.25 De-luxe single record player, less cartridge. SP.25 De-luxe single record player, less cartridge.

Packing and carriage on any one of above, 7/6 extra.

Garrard Plinth. The ideal modern mounting for the Garrard
Units offered bere. Will readily suit any hid set-up. Beautifully finished in Teak. Complete with contemporary drop-on
plastic cover. Packing and carriage 5/Garrard Mono Cartridges from 15/-; Stereo from 25/-.

A SURPRISING 3d. WORTH

When you send a 3d, stamp for the latest TRS Bargain List (Feb. issue), you will find not only bargains galore to make genuine savings but even more advan-tages that come from buying the TRS

#### PACKING AND CARRIAGE

Terms: Cash with Order or C.O.D. Post and Packing—|lb. 1/-; 1lb. 1/9; 2lb. 3/6; 6lb. 5/-; 10lb. 6/6; 14lb. 8/-; over 10/6.

Please mention P.W. when ordering.

#### 70 BRIGSTOCK ROAD, THORNTON HEATH, SURREY

Phone: THO 2188

Daily 9.0 a.m. to 6.0 p.m. Wednesdays 1.0 p.m.

#### COMPONENT **SPECIALISTS**

A few doors from Thornton Heath Stn. S.R. from Victoria foil. The foil is held on with a few turns of tinned copper wire which is then soldered to one of the tin plate screens. It is important that these screens be well bonded together, and dry joints or poor soldering should be avoided at all costs.

#### Setting up

The prototype receiver was aligned by setting the g.d.o. to 1.9Mc/s, tuning the capacitor VC1 to midposition, and adjusting the oscillator trimmer TC2 for a signal. The i.f.t.'s were then peaked, and finally TC1 was adjusted for maximum volume. This setting up should be done with the tank circuit peaked for maximum signal. This is important because in the unpeaked state, the tank circuit presents a different load to the receiver input circuit and this was found to have an effect on the receiver tuning, and the setting of L1/TC1. With the b.f.o. switched in and the pitch control set at half mesh, the core of T1 was adjusted for a beat note, after which the swing of VC2 was checked.

The transmitter requires very little adjustment

The transmitter requires very little adjustment other than to make sure that the pentode anode load is resonant at 1.9Mc/s. The v.f.o. tuning capacitor and its parallel air spaced trimmer TC3 are both set to half mesh. Using another receiver as a monitor, TC3 is adjusted until a carrier is heard. At this point the swing of VC3 is checked. The actual coverage can be adjusted either by pruning VC3 or by slight alteration of the coil L4. If a 15 watt light bulb is now connected between the antenna and earth terminals and the key pressed the bulb should light. Adjustment of the tap via S7 and further adjustment of VC4 should enable the bulb to be lit to fair brilliance. The key should not be pressed while the taps are being altered, otherwise r.f. arcing will limit the life of the switch.

There are two slight drawbacks with this economy rig. One is that when the modulator is switched in the v.f.o. changes frequency due to the extra capacitive loading of the v.f.o. grid circuit by the diode and modulator circuitry. The v.f.o. is quite stable and functions well on f.m. but on switching back to the c.w. position the frequency will change again. In practise this means that the v.f.o. dial calibration is slightly different for c.w. and phone positions, however, since there is a ready made frequency marker built in, this is not too serious.

The other snag is that the peak r.f. output position of the p.a. tuning capacitor VC4 differs slightly from the peak receiving position. These faults were not found serious in practise and doubtless other readers will think of a way round them. The measured output for ten watts input was just over 6.5 watts.

#### Modifications

Since part one was published, various modifications have been tried and are offered as suggestions. The screens on L1 and L2 have been removed with negligible effect other than to warrant retuning. A  $2\frac{1}{2}$ in.  $3\Omega$  speaker has been connected to the secondary of the output transformer T2 via the spare push-button switch on the receiver bank. This functions as a speaker in/out switch. Results are quite good, and volume is sufficient for all local signals in the club net. There is room above the receiving section to fit a small bracket to wire in another valve on the audio side if required but the

rating of the mains transformer should not be exceeded. An  $82k\Omega$  resistor has been wired between the junction of C38 and the v.f.o./crystal switch, and earth. This forms a load for the v.f.o. when in the net position. Another  $82k\Omega$  has been substituted for R30. Using a small 8 watt audio amplifier, amplitude modulation (anode and screen) has proved highly successful and reports have been very favourable. For those who prefer to stick to f.m. the following modifications to the speech amplifier are recommended. Substitute a  $3\cdot3M\Omega$  fixed resistor for VR4 and transfer this pot. to the input of the next triode, i.e. wire it in place of R21. A slow

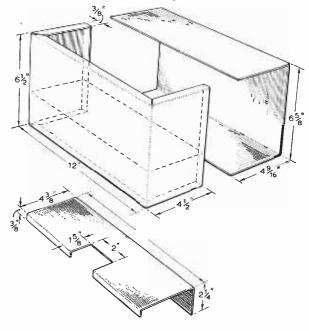


Fig. 7: Size and constructional details of the case.

motion drive on the v.f.o. would be a decided asset and make netting easier, although no great difficulty has been experienced with the prototype. In last month's article, the two capacitors shown unmarked in Fig. 3 next to the modulator valve V4, are C26 and C31.

The author is indebted to G3IDG for his assistance in testing the rig on the air.

#### FREE

Inside next month's issue of **Practical Electronics** a Component Selection Calculator on sale March 17.



SHORT WAVE ANTENNAS
By J. D. Nicholson. Published by World Publications,
Denmark, and distributed by Wm. Dawson and Sons Ltd.
54 pages. Size 63in. x 43in. Price 10s.

ET another book with the customary 10 or so pages on the propagation of radio waves. After this comes a useful practical chapter dealing with general features of antenna construction. The remainder of the book is given up to details, illustrated with rough sketches, of a large variety of antennae varying from a simple vertical to triple dipole and fan vertical types

to triple dipole and fan vertical types.

Unfortunately, most of the designs assume the listener has plenty of space outdoors for his aerial. Poor town dwellers who are unable to erect great outdoor arrays are covered by a short chapter entitled "Novelty Antennas". To your reviewer's chagrin the picture rail long-wire antenna is given  $2\frac{1}{4}$  lines under this head. A town dweller, I have been using this aerial for years to pull in the rarest catches.—JMG

SHORT WAVE RECEPTION
By Bert Johansen. Published by World Publications,
Demmark, and distributed by Wm. Dawson and Sons Ltd.
66 pages. Size 8≨in. x 5≨in. Price 19s.

OW to improve—and how to build" is the sub-title of this book which contains details of eight transistorised circuits designed to improve short wave reception. Constructional details are somewhat sketchy so this is not the book

for the beginner.

Worse still the book covers some useful pieces of ancillary equipment but gives no real guide to operating them once constructed. For example, details are given for the construction of a 10-30Mc/s preselector—an extremely useful piece of equipment which can improve a cheaper receiver. Unfortunately there is no clue as to how the unit should be used once built. Admitted the experienced ham will know, but the beginner, and the book gives the impresssion that it is intended for the beginner, would be lost.—JMG

BBC HANDBOOK 1966
Published by The British Broadcasting Corporation.
260 pages. Size 7½in. x 4¾in. Price 7s. 6d.

N the face of it, the BBC Handbook does not seem the sort of book to review in these pages. Nevertheless, there is a great deal of useful information contained within its covers for readers of P.W. and P.T.V., including field contour maps of BBC TV and v.h.f. radio stations, together with technical information on those stations. There is also a section on frequency allocations and reception.

Among the wealth of information in the book there is certain to be much of interest to many readers. A handy, and inexpensive, book.—LB

RADIO AMATEURS' EXAMINATION MANUAL
By B. W. F. Mainprise, B.Sc.(Eng) G5MP.

A GUIDE TO AMATEUR RADIO
By Pat Hawker, G3VA. Published by the Radio Society of
Great Britain.

Size 9\frac{3}{1}in. x 7\frac{1}{2}in. Price 5s. 9d. each.

THESE are both, of course, new editions of old favourites. The RAE Manual now appears in its fifth edition, the first four having achieved sales of 20,000 copies. A number of minor revisions are made and some additional information included. A very useful addition is some advice on tackling the RAE prepared by members of the RSGB who serve on the City and Guilds of London Institute Advisory Committee for the RAE. The manual contains specimen answers to actual examination papers. For those contemplating their ticket—this is a "must".

The Guide reaches the venerable age of its twelfth edition. The revised edition takes into account changes recently introduced in UK amateur regulations and the constructional projects reflect the greater use of single sideband techniques and semiconductor devices. Both these new editions represent remarkable value for money.—CFB

OUTLINE OF RADIO AND TELEVISION
By J. P. Hawker. Published by George Newnes Ltd., London.
400 pages. Size 8\frac{1}{2}\lin. x 5\frac{1}{2}\lin. Price 30s.

S the title suggests, this book outlines the principles and operation of radio and television reception. It is written by Pat Hawker, who has many radio and television books to his credit. He starts this one with fundamentals-electric currents, radio waves and so on-continues in depth with sound and vision receivers and concludes on aerials and tape recorders. In all, there are 22 sections. There is not enough material in the various sections of this book to consider it as a reference work, but for thirty-bob it is a good buy for those who have little or no knowledge of the subject. Also, readers who have a working knowledge of radio and television could well benefit from this work. Pat Hawker, who for several years has been the Communications Correspondent for Electronics Weekly, is in a unique position to know what's going on in the industry. He has made good use of this in his book, which takes a fresh look at the subject. In the preface, he writes: "No prior technical knowledge has been assumed, although it is appreciated that many readers are likely to have already absorbed some information from casual reading of technical and hobby magazines. Although a virtually non-mathematical approach has been adopted, it is nevertheless recognised that readers today do not want to be spoon fed with oversimplifications that will have to be discarded, should they wish later to gain a more advanced understanding of the subject".-DCR

# 110 • HI-FI • COMPONENTS • TEST EQUIPMEN

PUNCH SET



machined steel. Contains and 14" punches, complete and accessories in carrying



#### ALL TRANSISTOR MONO & STEREO PRE AMPLIFIERS

Provide extra stage of amplification for use with magnetic cartridges, tape and microphone inputs. Both models feature wide band pass range, 20-20,000 ops. As reviewed in The Gramophone, Dec. 1966. PRE 301 MONO \$4,12.6 PRE 302 STEREO \$5,15.0



#### EAGLE FMT41. FM TUNER

Sub-miniature 6 transistor 3 diode F.M.
Tuner. Covers 88-108 Mc. Operates
from 9-volt battery, micro miniature
circuit giving brilliant FM reception.
Ready to use, simply connect to your Hi
FI amplifier. Instructions supplied.



#### REMOTE CONTROL STEREO **HEADPHONE STATION LS.2.**

A junction box for connecting stereo headphones to a stereo or monaural system. Separate controls for each chainel. On/off switch. Stereo sockets allow two sets of headphones to be used. With instructions and 20tt. of 5 conductor cable. £3.5.0



PROJECT CONSTRUCTIONAL KIT This advanced educational kit is excel-lent for beginners as well as the more advanced experimenter. Not even a soldering iron is needed. Complete with 60 page booklet giving full details of suggested circuits.

£6.10.0



with a doublewound step down transformer to operate 9v Radios, £1.8.6 etc., from AC Mains.

SPECIAL OFFER! GOOSENECK PENCIL

GOOSENECK PENCIL
TYPE DYNAMIC
MICROPHONE.
Limp: 50K ohm.
Output: 52dh. Response: 40-13,500 c.p.s.
With base with on/off
switch. stand adaptor
and cable. USUAL
PRICE 49ms. SPECIAL
OFFER PRICE 59/6

ALL ITEMS SENT POST FREE

#### AIWA TP.712 2-SPEED 5" REEL MAINS AND BATTERY TAPE RECORDER

Loaded with features hitherto only found in more expensive tape recorders: AVG system automatically adjusted second from the control of the c Loaded with features hitherto only



26½ Gns.

#### EAGLE PRODUCTS

MAGNETIC STEREO CARTRIDGES M1007F, SILVER Response: 20-18,000 cps Output: 10MV at 1Kc/

M1007G GOLD Response: 20-20,000 eps Output: 5MV at 1Kc/ 5cm/Sec. Stylus: 0.5 Mil diamond

cking Pressure

£6.12.6

As reviewed in *Hi Fi News* Sept. 1965. Both feature singularly smooth reproduction and incisive separation of stereo channels

5cm/Sec. Stylus: 0.7 Mil diamond Tracking Pressure 2-4 grams. £5.14.6

EAGLE SA100, 10W INTEGRATED STEREO AMPLIFIER



A compact, versatile integrated unit for monaural or stereophonic reproduction from record player, tape recorder and tuner. Power output 5 watts per channel, Fre-quency response 40-20,000 c.p.s.

£18.0.0

#### EAGLE AFM100. AM-FM TUNER

Combines a host of advanced features that easily make it the finest AM-FM tuner in its class. A tuned RF stage on FM, AFC circuit and a heavy flywheel giving smooth but effortless tuning, built in AM Ferrite aerial. FM.88-108Mc. £29.0.0

#### MS80, 20W ROSEWOOD SPEAKER

The perfect answer for the music lover who wants full range fidelity in a compact system. Features an 8in. full range high compliance speaker with an output capacity of 20 watts RMS. Frequency resnonse: 30-20,000 c.p.s. Resonant frequency: 30-40 c.p.s. Sensitivity: 97 db/w. Flux density: Over 12,000. Impedance: 16 ohm. Size 14jin. high x 10<sup>5</sup>/<sub>1e</sub>In. wide x 8in. deep. £14.14.0

As well as this beautifully designed speaker there are two other models MS65. 10 watts RMS at £12.12.0 and MS40 5 watts RMS £8.10.0.
All three speakers are finished in magnificent rosewood and the entire cabinet filled with acoustic damping material.








Plays all records, 33<sup>1</sup>/<sub>3</sub> 45 and 78 rpm, plus built-in LW/MW/FM radio. All in, a smartly designed portable, offering the best of both worlds: battery or AC mains operation. Large oval speaker gives exciting reproduction of your records and favourite radio stations and where and everywhere you go. 13-transistor circuit produces big power output. Compraints of the control of th handle and 33<sup>1</sup>/<sub>3</sub> rpm test record. Size: 10¼ " x 15¾ " x 4".

#### SA.8ON. 8-WATT INTEGRATED STEREO AMPLIFIER

291

guineas

Recognised as the leading low priced stereo amplifier. 4 watts per channel. Inputs for Plek-up (100mV) and Tuner (100mV). Frequency response. 50–15.000 cps. 200/ 250v. A.C. Styled in Grey and Silver with metal knobs. £12.0.0.



FOR FULL DETAILS OF THESE AND MANY OTHER ITEMS SEND FOR FREE COMPREHENSIVE CATALOGUE, EAGLE NEWS AND ORDER FORM, ALL ITEMS AVAILABLE POST FREE AND COVERED BY 12 MONTHS' (GUARANTEE.

CALLERS WELCOME AT OUR HI-FI SHOWROOM


#### TT.144 DYNAMIC TRANSISTOR TESTER

Tests in-circuit or out or circuit. Identi-fies PNP and NPN types. Indicates types. Indicates electrode open cir-cuits, short circuits and current drain. Complete with in-



£4,10.0

KY.102 SEMI-AUTOMATIC BUG



7 adjustments for speed and comfort. Key adjustable for tension, swing, speed etc. Precision tooled anti rust. nickel-plated brass and stainless steel operating parts. Variable speed capable of 5 to approx. 60 w.p.m. Complete with cord and transparent dust cover. cord and 25.12.6.

#### RF. 40 RF FIELD INDICATOR Broad tuning covers 1-250 Mc/s in five



as frequency checker. Detects undetion or spurious frequencies. RF is

200 U.A nanel meter.

£4.10.0



#### WI-2. TRANSISTORISED WIRELESS INTERCOM

WIRELESS INTERCUM

No wires, no installation needed, simply plug them into AC power point and talk. Units have prescribed in the prescribe

DP303. DOOR PHONE INTERCOM Ultra sensitive transfeorized intercom designed so that you may answer the door from within for greater convenience and safety.

£4.12.6 Many other intercoms available.



MCK.2. MORSE CODE KIT

Two station morse code kit supplied with instructions, 50ft, of connection wire and morse code £2.2.0

#### WIRELESS MICROPHONES



WIGHOPHONES
WM909 (as illustrated)
Pocket FM Wireless
transmitter complete
with tie-pin microphone.
Transmits clearly up to
100 yds. and is full
tunable over the entire
FM band. Simply used
with an FM radio or
tuner. tuner. £14.0.0

Also available WM808
Professional stick type
FM Wireless Microphone.
£21.0.0

These cannot be operated in U.K.



# armstrong

# MONO TUNER-AMPLIFIERS



227M MONO TUNER-AMPLIFIER (illustrated)

£40.1.6

127M MONO TUNER-AMPLIFIER
127 STEREO TUNER-AMPLIFIER
OPTIONAL CASE, teak and vinyl hide

£29.18.9 £40.1.6 £3.10.0

Three tuner-amplifiers, identical in size and similar in styling, each with the same high performance AM-FM Tuner incorporated. The 227M provides 10 watts power output whilst the 127M, with 5 watts output, is designed for those whose power requirements are more modest. The 127 is the stereo version of 127M, having two amplifiers, each of 5 watts output. All three have similar facilities; pickup and tape inputs, tape recording output, bass and treble tone controls.

For full details and technical specifications of all models, plus list of stockists, post coupon or write mentioning 4PW67.

ARMSTRONG AUDIO LTD. WARLTERS ROAD, N.7

Telephone: North 3213

AUDIO FAIR ENQUIRY ROOM 539 BOOTH 45 DEMONSTRATION ROOM 538

Name
Address
4PW67

# Household Heating Supplies ITD brings central heating price down

You save £150 on D.I.Y installations!

## OIL — GAS — SOLID FUEL




Powell Duffryn G45 Gas Boiler You can do better than buy Central Heating at "frozen" prices—you can save at least £150 by doing-it-yourself—and you get FREE advice before and during installation.

Free delivery to your home.
NO DEPOSIT—5 YEARS
TO PAY. Branches at
Croydon, Wood Green,
Tottenham, Bedford, Manchester and Leicester.

A	To: Household Heating Supplies Ltd. 7 Ilford Lane, Ilford. Essex ILF 5098/9 Please send further details.
Name	
Address Telepho	one P.W.4.67

#### EXPERIMENTERS CORNER



#### MODULATED LIGHT TRANSMISSION

H. L. MASON

HIS unit was designed to provide transmission by means of a light beam, with a reasonable frequency response, yet at low cost.

The circuit of the transmitter is shown in Fig. 1. The input signal is fed to the first half of an ECC82 valve. The signal appearing at the anode is fed to the grid of the second half of this valve, which has, as an anode load, a miniature neon tube with self contained resistor. With care, the plastic case may be removed, exposing the neon tube and resistor.

If one of these cannot be obtained, a miniature neon of the type used in neon tester screwdrivers

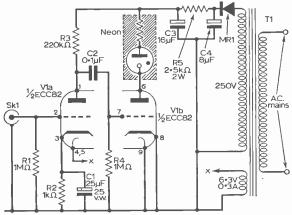


Fig. 1: Circuit of the transmitter.

may be used. The dropper resistor should be about 100kΩ. These tubes (when complete with resistor) draw a current of approximately 2mA, which is well within the rating of the ECC82 (10·5mA). The fluctuating anode current varies the neon's light output, thereby making an effective light transmitter.

#### Receiver

The receiver can be specifically made, or existing equipment modified. An experimental type of receiver is shown in Fig. 2a. The cathode bias components are replaced by an ORP12 photocell, the volume set at minimum and the valve used as a grounded grid amplifier. The valve (an ECC83) gave excellent quality, and was used as a preamplifier feeding a high power audio amplifier. A slightly improved circuit is shown in Fig. 2b. This uses an ORP 12 to feed an OC71, which then feeds a power amplifier.

Whichever circuit is used, especially one using valves (i.e. H.T.), care must be taken to ensure that

the voltage across the ORP12 does not exceed about 80-90 volts, and that the total dissipation *never* exceeds 200mW.

#### Construction

This is not critical but the layout of the prototype transmitter is shown in Fig. 3. The gain of the circuit is very low as it was only intended for high input use, so there are no problems regarding hum or instability. Heater wiring must be kept away from the grid pins of the ECC82 and the valveholder spigot earthed via the valveholder bolts, together with pins 9 and 8.

Wires to the neon should have 250 volt insulation, and pass through suitable grommets on the chassis. C2 should be new, not surplus with good insulation. If treble loss is experienced (none in the prototype) C2 may be reduced to 2,000 or 3,000 pF.

#### Aligning

The lenses should be as large as possible (2—3in. diameter) with about an 8in. focal length. The focal length can be found by the following method. Put a sheet of white paper on the floor under an electric light. Hold the lens horizontally about 8in. above the paper, and move it up and down until a sharp image of the bulb is obtained on the paper. The lens/paper distance is the focal length, and this is the correct spacing for the lens-to-photocell and lens-to-neon. The process is repeated for both lenses.

When the lenses are correctly positioned in front of the cell and neon respectively the two units should be placed about 10ft. apart for initial testing. This should be done in a fairly dark room. When the photocell is put at the focus of one lens, and the illuminated neon at the focus of the other (i.e. H.T. on) an orange "spot" should be seen on the photo-

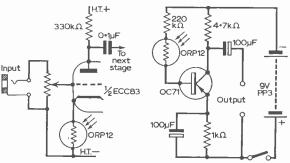


Fig. 2a: Valve receiver circuit.
Fig. 2b: Alternative transistor version.

cell, which is of course the image of the neon. The cell is moved about for best volume. In the original, the loudest position was when the image was on the

#### Final notes

The circuit is very simple, lending itself to experiment. Using an ECC81 and reducing R2 to 2200 gave higher gain but results were inferior and the neon was over-modulated. The extinguishing volt-

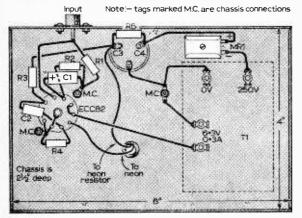


Fig. 3 (above): Layout of the prototype (Fig. 1).

Fig. 4 (below): Block diagram of the system.

### components list

#### TRANSMITTER (Fig. 1)

#### Resistors:

R1 1MΩ, ½W

1kΩ, ½W R2

220kΩ, ½W R3

R4 1MΩ, ½W

2.5kΩ, 2W **R5** 

#### Capacitors:

25μF, 25V electrolytic

0·1μF, 350V paper

C3/C4 8-16µF, 350V electrolytic

#### Miscellaneous:

V1 ECC82

Secondaries 250V, 20mA; 6·3V 0·3A

Halfwave rectifier 250V, 20mA

Neon tube with limiting resistor

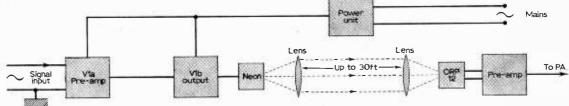
B9A valveholder, coax input socket, wire, bolts, etc.

#### RECEIVER (Fig. 2b)

Resistors:  $1k\Omega$ ,  $220k\Omega$ ,  $4.7k\Omega$ Capacitors: two 100µF, 3V

Semiconductors: OC71, ORP12

quite good, reproducing the higher frequences well and giving good volume over a distance of 60ft. The high-impedance output of a tape-recorder was



age and striking voltages of a neon are different, and with over-modulation the neon may be extinguished for part of the cycle. In this case the circuit will go into darkness, squaring or "clipping" will occur, and very heavy distortion will result. Optimum modulation occurs when the neon just dims on the loudest passages.

The transmission of music with the prototype was

used. The output impedance was  $15k\Omega$  so R1 was adjusted to suit. With transformer input R1 may be omitted. The sensitivity is about 500mV.

If both neon and photocell are shielded, the instrument may be used in the light, providing it is not of the fluorescent variety, which produces a deafening hum at twice the mains frequency! A block diagram of the system is shown in Fig. 4.

#### PRACTICAL TELEVISION—MARCH 1967 ISSUE

#### U.H.F. AERIALS

The author discusses design requirements for u.h.f. aerials in an easy-to-follow manner. Full details of an experimental wide-band u.h.f. aerial with all dimensions and constructional details. Covers Channels 21-34, 39-51 or 52-68.

#### WIDE-RANGE WOBBULATOR

Full constructional details for this instrument which helps in the correct alignment of receivers of almost any type. Uses printed circuit technique and four transistors and two diodes. Covers i.f. frequencies from 400kc/s to 38Mc/s.

#### **HUM IN TV RECEIVERS**

The author advises on the different types of hum that may be encountered in TV receivers and how and when it might occur and outlines some of the cures of this sometimes very troublesome

#### ON SALE NOW -- PRICE 2 SHILLINGS

# LUABLE NEW HANDBOOK

Have you had your copy of "Engineering Opportunities"?

The new edition of "ENGINEERING OPPOR-TUNITIES" is now available—without charge—to all who are anxious for a worthwhile post in Engineering. Frank, informative and completely up to date, the new "ENGINEERING OPPORTUNITIES" should be in the hands of every person engaged in any branch of the Engineering industry, irrespective of age, experience or training.

#### On 'SATISFACTION or REFUND of FEE' terms

This remarkable book gives details of examinations and courses in every branch of Engineering, Building, etc., outlines the openings available and describes our Special Appointments Department.

#### WHICH OF THESE IS YOUR PET SUBJECT?

RADIO ENGINEERING Advanced Radio — Gen.
Radio — Radio & TV
Servicing — TV Eng. —
Telecommunications — Sound Recording — Automation Practical Radio — Rad Amateurs' Exam. - Radio

ELECTRICAL ENG.

Advanced Electrical Eng. —
Gen. Electrical Eng. —
Installations — Draughtsmanship — Illuminating Eng.
—Refrigeration — Elem.
Electrical Science — Electrical Supply — Mining Elec.
Franceting Engineering.

CIVIL ENGINEERING
Advanced Civil Eng. — Gen.
Civil Eng. — Municipal
Eng. — Structural Eng. —
Sanitary Eng. — Road Eng.
—Hydraulics — Mining —
Water Supply — Petrol Tech.

Advanced Electronic Eng. —
Gen. Electronic Eng. —
Applied Electronics — Prac.
Electronics — Radar Tech. —
Frequency Modulation —
Transitions — Transistors. MECHANICAL ENG.

ELECTRONIC ENG.

MECHANICAL ENG.

Gen. Mechanical Eng. —

Maintenance Eng. — Diesel

Eng. — Press Tool Design —

Sheet Metal Work — Welding

— Eng. Pattern Making —

Inspection — Draughtsman
ship — Metallurgy — Pro
duction Eng. duction Eng.

AUTOMOBILE ENG.
Advanced Automobile Eng.—
Gen. Automobile Eng. —
Automobile Maintenance —
Repair — Automobile Diesel
Maintenance — Automobile
Elec. Equipment — Garage
Management.

WE HAVE A WIDE RANGE OF COURSES IN OTHER SUBJECTS IN-CLUDING CHEMICAL ENG., AERO ENG., MANAGEMENT, INSTRU-MENT TECHNOLOGY, WORKS STUDY, MATHEMATICS, ETC.

Which qualification would increase your earning power? A.M.I.Mech.E., A.M.S.E. A.M.I.C.E., A.M.I.E.R.E., B.Sc., A.M.I.P.E., A.M.I.M.I., A.R.I.B.A., A.I.O.B., A.M.I.Chem.E., A.R.I.C.S., M.R.S.H., A.M.I.E.D., A.M.I.Mun.E., CITY & GUILDS, GEN. CERT. OF B.Sc., EDUCATION, ETC.

British Institute of Engineering Technology 316A ALDERMASTON COURT, ALDERMASTON, BERKSHIRE

#### THIS BOOK TELLS YOU

- HOW to get a better paid, more interesting
- HOW to qualify for rapid promotion. HOW to put some letters after your name and become a key man . . . quickly and
- HOW to benefit from our free Advisory and
- Advisory and Appointments Depts.

  HOW you can take advantage of the chances you are now missing.

  HOW, irrespective of your age, education or experience, YOU can succeed in any branch of Engineering.

132 PAGES OF EXPERT CAREER - GUIDANCE

#### PRACTICAL **EQUIPMENT**

Basic Practical and Theoretic Courses for beginners in Radio, T.V., Electronics, Etc A.M.I. E.R. E. City & Guilds Radio Amateurs' Exam. R.T.E.B. Certificate

R.T.E.B. Certificate
P.M.G. Certificate
Practical Radio
Radio & Television Servicing
Practical Electronics
Electronics Engineering Automation

#### INCLUDING TOOLS

The specialist Electronics Division of B.I.E.T.

NOW offers you a NOW offers you a real laboratory train-ing at home with practical equipment. Ask for details.

You are bound to benefit from reading "ENGINEERING OPPORTUNI-TIES", and if you are earning less than £30 a week you should send for your copy now-FREE and without obligation.



ı	-	-	1.8			ы	Ę
	T0 B.	.E.T	410A.	ALDERMA	STON	COU	IR:

Τ, ALDERMASTON, BERKSHIRE.

3d. stamp if posted in an unsealed envelope.

Please send me a FREE copy of "ENGINEERING OPPORTUNITIES." I am interested in (state subject, exam., or career).

NAME .....

ADDRESS

WRITE IF YOU PREFER NOT TO CUT THIS PAGE

LEADING INSTIT WORL ıs

DE LUXE PLAYERS 4-Speed Players 2-tone Cabinets 17 x 15 x 8½in. High flux loudspeakers and High Quality Amplifiers ready built. Quality output. Volume and Bass controls. enable assembly in 30 minutes, only 5 wires to join. 12 months' guarantee. enable aggembly in

TO BUILD YOURSELF

YOURSELF
Post 2(6) per item
PORTABLE CABINET
As illustrated to fit
standard player
OFF COSTON
WATT AMPLIFIER.
Ready made and tested.
With UCL82 triode pentode valve and 59/6
SINGLE PLAY UNITS
BSR GU7
Garrard SRP12
\$4.19.6
Garrard SRP12
\$4.19.6
Garrard SRP12
\$4.19.6
Garrard A70
\$10.102
\$10.102
\$10.102
\$10.102
\$10.102
\$10.102
\$10.102
\$10.102
\$10.102
\$10.102
\$10.102
\$10.102
\$10.102
\$10.102
\$10.102
\$10.102
\$10.102
\$10.102
\$10.102
\$10.102
\$10.102
\$10.102
\$10.102
\$10.102
\$10.102
\$10.102
\$10.102
\$10.102
\$10.102
\$10.102
\$10.102
\$10.102
\$10.102
\$10.102
\$10.102
\$10.102
\$10.102
\$10.102
\$10.102
\$10.102
\$10.102
\$10.102
\$10.102
\$10.102
\$10.102
\$10.102
\$10.102
\$10.102
\$10.102
\$10.102
\$10.102
\$10.102
\$10.102
\$10.102
\$10.102
\$10.102
\$10.102
\$10.102
\$10.102
\$10.102
\$10.102
\$10.102
\$10.102
\$10.102
\$10.102
\$10.102
\$10.102
\$10.102
\$10.102
\$10.102
\$10.102
\$10.102
\$10.102
\$10.102
\$10.102
\$10.102
\$10.102
\$10.102
\$10.102
\$10.102
\$10.102
\$10.102
\$10.102
\$10.102
\$10.102
\$10.102
\$10.102
\$10.102
\$10.102
\$10.102
\$10.102
\$10.102
\$10.102
\$10.102
\$10.102
\$10.102
\$10.102
\$10.102
\$10.102
\$10.102
\$10.102
\$10.102
\$10.102
\$10.102
\$10.102
\$10.102
\$10.102
\$10.102
\$10.102
\$10.102
\$10.102
\$10.102
\$10.102
\$10.102
\$10.102
\$10.102
\$10.102
\$10.102
\$10.102
\$10.102
\$10.102
\$10.102
\$10.102
\$10.102
\$10.102
\$10.102
\$10.102
\$10.102
\$10.102
\$10.102
\$10.102
\$10.102
\$10.102
\$10.102
\$10.102
\$10.102
\$10.102
\$10.102
\$10.102
\$10.102
\$10.102
\$10.102
\$10.102
\$10.102
\$10.102
\$10.102
\$10.102
\$10.102
\$10.102
\$10.102
\$10.102
\$10.102
\$10.102
\$10.102
\$10.102
\$10.102
\$10.102
\$10.102
\$10.102
\$10.102
\$10.102
\$10.102
\$10.102
\$10.102
\$10.102
\$10.102
\$10.102
\$10.102
\$10.102
\$10.102
\$10.102
\$10.102
\$10.102
\$10.102
\$10.102
\$10.102
\$10.102
\$10.102
\$10.102
\$10.102
\$10.102
\$10.102
\$10.102
\$10.102
\$10.102
\$10.102
\$10.102
\$10.102
\$10.102
\$10.102
\$10.102
\$10.102
\$10.102
\$10.102
\$10.102
\$10.102
\$10.102
\$10.102
\$10.102
\$10.102
\$10.102
\$10.102
\$10.102
\$10.102
\$10.102
\$10.102
\$10.102
\$10.102
\$10.102
\$10.102
\$10.102
\$10.102
\$10.102
\$10.102
\$10.102
\$10.102
\$10.102
\$10.102
\$10.102
\$10.102
\$10.10

SUPERIOR AMPLIFIER SUPERIOR AMPLIFIER
Ready made and tested.
Guaranteed better sound.
Fully isolated AC Mains
Transformer 4 watt output. ECLS6 triode pentode valve. Volume and
tone controls
knobs. Quality
Loudspeaker

89/6 Loudspeaker 89/ AUTOCHANGE UNITS BSR Superslim Garrard 1000 £5.19.6 £5.19.6 Garrard 2000 £6.19.6 Philips AG1010 212. 5.0
Garrard 70 219.19.6 Garrard 3000 28. 9.6
Garrard LAB80 224.19.8 Garrard AT60 with
Garrard 401 £29.19.6 diecast turntable £10.19.8
Garrard Teak Wood Base WB1. Ready cut for 72/6
mounting. 1000, 2000, 3000, SP25, AT60.

INTEGRATED STEREO AMPLIFIER. 4 wats per channel. A splendid example of functional design and value. Grey/Silver Crackle cabinet, size 10 x 61 x 3in. 200/ 250v. AC. Separate Gram and Tuner inputs Editorial contained pre-amp and controls. Post 2/6

#### O MAX CHASSIS CUTTER

Complete: a die, a punch, an Allen screw and key \$\frac{1\text{in. 15/9}}{\text{\$\frac{1}{2}\text{in. 18/9}}}\$\$ \$\frac{1}{2}\text{in. 18/9}\$\$ \$\frac{1}{2}\text{in. 18/9}\$\$ \$\frac{1}{2}\text{in. 28/6}\$\$ \$\frac{2}{3}\text{zin. 07/9}\$\$\$ \$\text{\$\frac{1}{2}\text{in. 18/9}\$}\$\$ \$\frac{1}{2}\text{in. 18/6}\$\$ \$\frac{1}{2}\text{in. 28/6}\$\$\$ \$\frac{2}{2}\text{in. 44/3}\$\$\$ \$\text{lin. sq. 31/6}\$\$\$

BARGAIN XTAL PICK-UP ARM Complete with ACOS LP-78 Turnover Head and Styli 20/-; Stereo 30/-, SPEAKER FRET Tygan various colours, 52in. wide from 10/- 1t.; 28in. wide from 5/- it. Samples S.A.E. EXPANDED METAL Gold or Silver 12 x 12in. 6/-. NEW GARRARD GRAM MOTORS 100-130v. A.C. 15/-pair for 200/256v. (in series). or 10/- each (Post 2/6).

FULL WAVE BRIDGE SELENIUM RECTIFIERS: 2. 6 or 12v. outputs, 14 amp., 8/9; 2 a. 11/6; 4 a., 17/6. CHARGER TRANSFORMERS P. & P. 2/9 Tapped 200/250 v. for charking at 2, 6 or 12 v., 14 amps., 17/6; 2 amps., 21/-4 4 amps., 25/- Circuit included. Amp meter 5 amp., 10/6.

| Ambalance | Amba 79/6 99/6

NEW MULLARD TRANSISTORS NEVV MICLIAND THANSISTONS 0C71 6/-; 0C72 7/6; 0C81D 6/-; 0C81 6/-; AF115 8/-; AF114 8/6; 0C44 8/-; 0C45 8/-; 0C171 9/-; 0C170 8/6; AF1177/-; 0C2612/6; AD140 15/-; 0C3515/-; Holders 1/3.

ARDENTE TRANSISTOR TRANSFORMERS
D3035, 7.3 CT : 1 Push Pull to 3 ohms for OC72, OC81...11/D3034, 1.75 : 1 CT. Push Pull Driver for OC72, OC81...11/D3058, 11.5 : 1 Output to 3 ohms for OC72. OC81...11/-

TRANSISTOR MAINS ELIMINATORS Famous "Power-Mite" 9 volt. Same size as PP9 battery. Pully smoothed, 150mA., full-wave circuit.

WEYRAD P50 Transistor Coils 

VOLUME CONTROLS 80 ohm Coax 6d yd. Long spindles. Midget Size Semi air-spaced Cable 5 K. ohms to 2 Meg. LOG or 40 yd. 17/6. 60 yd. 25/-LIN. L/S 3/-. D.P. 5/-. FRINGE LOW LOSS. 1/6
STEREO L/S 10/6. D.P. 14/6. Ideal 625 lines. yd. 1/6

COAXIAL PLUG 1/-. PANEL SOCKETS 1/-. LINE SOCKETS 2/-. OUTLET BOXES. SURFACE OR PLUSH 4/6. BALANCED TWIN FEEDERS 6d. yd.. 80 or 300 ohms. TELESCOPIC CHROME AERIAL. 6in. extends to 23 in. 4/6.

#### TV REMOTE CONTROL

For PHILIPS 19TG111A, 125A, 125A, 142A, 23TG111A, 113A, 121A, 131A, STELLA ST1033A, 39A, 43A, 53A, CT2310A, 21A, 31A, PHILIPS.

Price 3 gns.
Our 12/6 Post
Price Brand New. includes 11rt.
7-way cable, MULLARD OAS1
2 pots, 3 switches, 5 resistors.



STELLA RECORD PLAYER AMPLIFIER A watt. 2 stage. 3 to 7 ohm. Neg. Ieed back. UCLS2. UY85. 200-250v. A.C. tapped input. Chassis size 8 × 2! × 4in. high. Gold/Walnuk knobs. Volume and Tone controls on separate Polished Wood Panel 6 × 2in. Brand new with 78/6 makers' guarantee. Bargain price. Post 2/6

NEW TUBULAR	ELECTROLYTICS	CAN TYPES
2/350 v 2/3	100/25 v 2/-	8/600 v. 9/6
4/350 v 2/3	250/25 v 2/6	16/600 v. 12/6
8/450 v 2/3	500/15 v 3/-	16+16/500 v. 7/6
16/450 v 3/-	8+8/450v. 3/6	32+32/450 v. 6/-
32/450 v 3/9	8+16/450 v. 3/9	50 + 50/350 v. 7/-
25/25 v 1/9	16+16/450 v.4/3	60+100/350v. 11/6
50/50 v 2/-	32+32/350 v.4/9	100 + 200/275v.12/6

PAPER TUBULARS TAPEN TUBULARS
350v.-0.1 9d., 0.5 2/6; 1 mfd. 3/-; 2 mfd. 150v. 3/500v.-0.001 to 0.05 9d.; 0.1 1/-; 0.25 1/6; 0.5 3/1,000v.-0.001, 0.0022, 0.0047, 0.01, 0.02, 1/6; 0.047, 0.1 2/6.

1,000~-0.001, 0.0022, 0.0447, 0.01. 0.02, 1/8; 0.047, 0.12/6.


E.H.T. CONDENSERS. 0.001mld. 7kV. 6/8; 20kV., 10/6.

SUB-MIN. LECTROLUTICS. 1, 2, 4, 5, 8, 16, 25, 30, 50, 100, 250mld. 15v., 2/6; 500, 1000mld. 15v., 3/6; 2,000mld. 25v., 7/-C. CERAMIC 500v. 15p. to 0.01mld., 9d. Discs 1/
SILVER MICA. Close tolerance (plus or minus ½ pF.). 5 to 47 pF., 1/-; 1000 to 5,000 pF., 2/
TWIN GANG. "0-0" 208 pF. + 176 pF, 10/6; 386 pF, minia
ture. 10/-; 500 pF, standard with trimmers. 9f-; 500 pF, midget less trimmers, 7/6; 500 pF, slow motion, standard 9f-;

mail 3-gan 500 pF, 18/8, Single "0" 385 pF, 7/6, twin 10/
SHOPT WAVE. Single 10 pF, 25 pF, 50 pF, 75 pF, 100 pF, 130 pF, 5/6 each. Can be ranged. Complete 36, each. TUNING. Solid dielectric. 100 pF, 300 pF, 3/6 each. TUNING. Solid dielectric. 100 pF, 300 pF, 3/6 each. TUNING. Solid dielectric. 100 pF, 300 pF, 3/6 each. TUNING. Solid dielectric. 100 pF, 300 mP, 5/6 each. 5/6 each. 200 pF, 150 pF, 1/3: 250 pF, 1/6: 600 pF, 750 pF, 1/8: 600 pF, 150 pF, 1/8: 600 pF, 150 pF, 1/8: 600 pF, 3/6 each. 100 pF, 150 pF, 1/3: 250 pF, 1/6: 600 pF, 750 pF, 1/8: 600 pF,

SPECIAL OFFER! NEW B.A.S.F TAPE 7 in. L.P. 1,800 ft. (Cat. LGS35) 45/-7 in. D.P. 2,400 ft. (Cat. LGS26) 70/-Spare Spools 2/6. Tape Splicers 5/-. Leader Tape 4/6. Tape Heads: Collaro 2 track 28/6 pair. 8.5.R. 4 track 89/6. MAINS TRANSFORMERS

CRYSTAL MIKE INSERTS 



Three Wavebands:

Long., Med., Short, Gram.

12-month guarantee, A.C.

200-250 v. Ferrite Aerial

5 watts 3 ohms. Chassis 13 im. × 7in. × 5in. dial size

13in. × 4in. Two Pilot Lamps. Four Knobs.

Alikned calibrated. Chassis isolated from mains.

5 well brack Chassis isolated from mains.

5 w. H.F. M.W.,

5 w. H. 19-50m. S.W. 2. 60-180 m. Magic eye. push

buttons. 6 valve + rect. AC only 200/250v.

19 19 19

HIGH GAIN TV. PRE-AMPLIFIER BAND 1 B.B.C. Tunable channels 1 to 5. Gain 18 dB. ECC84 valve. Kit price 32/6 or 55/- with power pack. Details 6d. BAND III I.T.A.—same price. Tunable channels 7 to 13. Band I or III. Coils and circuit only, 9/6. Chassis 4/8. B.B.C.2 Super Bopster. UHF Transistor Model ready made 75/-

BLANK ALUMINIUM CHASSIS. 18 s.w.g. 24in. sides, × 4in., 5/6; 9 × 7in., 6/6; 11 × 3in., 6/6; 11 × 7in., 7/6; 3 × 9in., 9/6; 11 × 1in., 15/-. ALUMINIUM PANELS 18 s.w.g. 12 × 12in. 5/6; 14 × 9in. 4/6; 12 × 8in. 3/6; 10 × 7in. 2/6; 8 × 6in. 2/c; 6 × 4in. 1/6.

ALL PURPOSE TRANSISTOR PRE-AMPLIFIER Gain 14:1. 250v. or 9v. input. Ready built with Mu Metal input transformer for Mikes, Pick-Ups, Tuners 15/-Instructions and circuit supplied. Post 2/6.

THE INSTANT **BULK TAPE ERASER AND** RECORDING HEAD DEMAGNETISER A

200/250 v. A.C. Leaflet S.A.E.

# Post 35/-

BAKER 12 in, STANDARD

The ideal High Fidelity
Loudspeaker for high
output at home or
public address, etc.
Built in concentric
tweeter cone.
Voice Coil impedance Voice Coil impedance 15 ohms. Max. Power 20 watts. Bass Res. 40/50 cps. Flux 14,000 gauss. Voice Coil diameter 1; Response 40-14,500 cps. Chassis material Alcomax, overall dia. 12; in. overall depth 6;n

Price £8 Post Free CATALOGUE S.A.E.
GROUP MODELS FOR VOCALS,
BASS, LEAD and RHYTHM GUITARS
30-10,000 cps, Voice Coils 15 ohms. Heavy Duty.
'Group 25' 'Group 35' 'Group 50'

 $^{12in}_{25w}$  5gns.  $^{12in}_{35w}$  8½gns.  $^{15in}_{50w}$  18gns. 25w. 5gns. 35w. 82gns. 56w. 18gns.

LOUDSPEAKERS P.M. 3 OHMS. 2|in., 3in., 4in., 5in.,
7in. × 4in., 15/6 each; 8in. 22/6; 6 iin. 18/6: 10in. 30/-;
12in. 30/-; (15 ohms 35/-): 10in × 6in. 30/-; 8in. × 5in. 21/-;
2.ml. Double Cope. 13/- × 8in., 3 or 15 ohm models, 45/Stentorian 10in. HF1012. 25. 10; 8in. HF812. \$4.10: Crossover
5/-; Horn Tweeters 3-16 Ke/s, 10 w. 29/6: 20 w. 20 Ke/s. 99/6
JACK SOCKETS Std. open-circuit 2/6, close circuit 4/6.
Chrome Lead Socket 7/6, DIN 3-pin 1/3; Lead 3/6.
Phono Pluga 1/- Socket 1/- Banana Pluga 1/- Sockets 1/JACK PLUGS STANDARD. Chrome 3/- DIN 3-pin 3/6.
WAVE-CHANGE SWITCHES WITH LONG SPINDLES.
2 p. 2-way, or 2 p. 6-way, or 3 p. 4-way, 3/6 each.
1.1 2-way or 4 p. 2-way, or 3 p. 4-way, 3/6
4 p. 3-way, 6 p. 2-way, 7 reiose include click spindles, adinstable stops, aspaces, etc., 1 wafer, 10/6; 2 wafer, 15/6;
3 wafer, 15/6; 4 wafer, 24/- 1 wafer, 10/6; 2 wafer, 15/6.
TOGGLE SWITCHES, sp.2/-; sp. dt. 3/6; dp. 3/6; dp. dt. 4/-

DE LUXE TAPE SPLICER. Cuts, trims, joins. For editing and repairs. With 3 blades. 14/6 For editing and repairs. With 3 blades.

4-CHANNEL TRANSISTOR MICROPHONE MI Add musical highlights and sound effects to record will mix microphone, records, tape and tuner with separate controls into single output. MIXER 59/6 2-WAY INTERCOM AND BABY SITTER. All transistor. 2-way call buzzer. Desk or wall mounting. Good Volume. For home, office and shop. With 100 leads, batter, etc. AM TUNER MEDIUM WAVE Three Transistor S Ready built. Printed circuit. Ferrite aerial. Size 51 × 31 × 11 in. Ideal for Ta Recorders uperhet. 79/6 3-WATT QUALITY AMPLIFIER 4 Transistor 75/-Push-pull. Ready built, with volume control NEW Manufacturers' SURPLUS UHF BBC-2 AERIALS BBC-2 Double Gold Ring Set Top Mode: 22/6 BBC-2 Five Element Loft Model 32/6; Outdoor 42/6 BBC-2 Five Element Lott Model 32/6: Outdoor 4
Radio, TV Valves, Diodes, Transistor equivalents, 1
Right Fidelity Speaker Enclorances and Plans.
Transistor Superhet Commercial Receivers.
Mullard Andio Amplifier Manual.
Radio Valve Guide, Books 1, 2, 3, 4 or 5 . each
Practical Radio Inside Out
Transistor Audio Amplifier Manual.
Shortware Transistor Receivers
Transistor Communication Sets.
International Radio Stations List.
Modern Transistor Circuits, for Beginners
Sub-Ministure Transistor Receivers.
Wireless World Radio Valve Data.
At a glance Valve equivalents.

At a glance Valve equivalents.... RESISTORS, Preferred values, 10 ohms to 10 meg.

½ w., ½ w., 20% 4d.; 1½ w. 8d.; 2 w. 1/-; ½ w 10°.

HIGH STABILITY. ½ w. 10°.

HIGH STABILITY. ½ w. 10°.

5 watt

0.5 to 8.2 ohm 3 w.

10 watt

10 ohms to 6.800 ohms

10K, 15K, 20K, 25K, 10W

MAINS DROPPERS, Midget. With sliders.

0.3 a. 1K., 0.2 a., 1.2 K., 0.15 a., 1.5 K. 6/- each.

LINE CORD 100 ohms ft. twin plus resistance 1/- ft.

| WIRE-WOUND 3-WATT | WIRE-WOUND 4-WATT | POTS. | Miniature | T.V. | STANDARD SIZE POTS. | Values 10 dhms to 30 K, 3/3. | LONG SPINDLE VALUES. | Carbon 30 K, to 2 meg. . 3/- | 50 OHMS to 100 K, 7/6 VALVE HOLDERS. Int. Oct. 6d. Mazda Oct. 6d.; B76, B8A, B8G, B8A Moulded 9d. Ceramic 1/-. B7G, B9A cans 1/-. Valve base plugs B7G, B9A, Int. Oct. 2/3.

C.R.T. BOOSTER TRANSFORMERS for heater cathode short or failing emission. 25% and 50% BOOST, 200/250v. A.C. input. STATE TUBE 15/6 15/6

**BRAND NEW QUALITY** EXTENSION LOUDSPEAKER In tough cream plastic cabinet with 20ft.
lead and adaptors. For any transistor radio intercom, mains radio, tape recorder, etc. 3 to 15 ohm matching
Size: 7½ × 5½ × 3in.

30/POST
2/8



RETURN OF POST DESPATCH Minimum P.P. Charge 1/6 unless otherwise stated. C.O.D. 5/- extra. Full List 1/-.

CALLERS WELCOME 337 WHITEHORSE ROAD, WEST CROYDON

RADIO COMPONENTS SPECIALISTS Written guarantee with every purchase. (Export—send remittance and extra postage, no C.O.D.)

(Buses 133, 68 pass door). S.R. Stn. Selhurst, Tel. THO 1665

# THE W COLUMN

VIRSTLY, apologies for those still waiting for details of the loop aerial. Response was overwhelming but I hope to clear the backlog in the near future. Several readers have asked for M.W. station lists. Apart from the well-known World Radio TV Handbook (which, of course, covers all broadcasting) an invaluable companion to Dx'ing is the World Medium Wave Guide, obtainable from specialist bookshops or direct from World Publications, Lindorfsalle 1, Hellerup, Denmark, at 16/3d.

Secondly, a few notes for our American readers. Dx in the USA is somewhat different and the fact that US and Canadian stations operate on a regular 10 kc/s spacing (with many stations on most channels) makes for severe interference problems since most of the Dx (outside of the European area) also use 10 kc/s spacing. This is where a loop becomes almost indispensable.

Transatlantic openings seem to start around June, peaking up in August/September. Some to look for include Dakar 764 kc/s, BBC Light 1214, Monte Carlo 1466, Spain on 584, 638 and 683, Agadir 935, French network stations on 1403 and Munich 1196. West Coast readers, of course, have exotic Pacific possibilities like Tahiti, Samoa, Tonga.

Dx conditions in the UK have generally been poor, but with a few brighter patches. North America has been unreliable, often not appearing until the very early hours. South America, however, has been excellent, some of the best being YVQB R.Carupano 940, YVRQ R.Aeropeurto 910, YVNZ R.Caldendario 1030, YVOZ R.Tiempo 1200, LR1 R.el Mundo 1070, LR5 R.Belgrano 950, Brazilians PRF4 940, PRA3 960, PRE8 980, PRG3 1280, PRB9 1000. Others include HJED 820, PJD2 1295, ZBM1 1235, Martinique 1310.

From Africa, Lagos has been noted on 1088 at 0500, Canakry (Guinea) on 1403 around 2330, and Tanzania on 638 at 0300 sign-on. Middle East has yielded Zahaden 777, Arwaz 1390, Baghdad 760, Kuwait 1345, and the Syrians on 746, 786, 953—all during the evening period.

Asia, after an excellent start late last year has been disappointing. India is still there at times between 0330-0200, but China is now poor, except for the ever-present Urumchi 1525 heard from early afternoon to late night.

By the time you read these notes, Far East opportunities may be lost until September, but last year there was a good late peak in late February-early March. Try late afternoons (around 1600) and between 2100-2330.

We have all been disappointed in the scarcity of West Coast openings, but KOMO 1000 and KING 1090, both Seattle, have been heard at times. The mid-West has also been poor and WCCO Minneapolis 830, WOWO Fort Wayne 1190, WOAI San Antonio, and KMOX St Louis 1120, have been far less frequent than last season.

To end on a note of optimism, March is usually a good month for USA and some may be audible as late as 0800—so there is still hope!

Alistair Woodland

#### CQ! CQ! CQ! CQ! CQ!

#### ISSUES WANTED

Sir,-Would any reader be kind enough to supply me with the issues containing the articles on modifications to the PCR receiver .- David Sutton, 83 St. Leonards Road, Leicester.

Sir,-I would be grateful if any reader could supply me with copies of Practical Wireless covering the RAE (lessons 1 to 12) .- P. Vlietinck, 34 North Road, Islington, London, N.7.

Sir,—I am interested in building the Ten-Five receiver and require the October and November 1964 issues of Practical Wireless. I would be grateful if any readers could help me.-P. J. N. Davison, 1 Osborne Road, Clifton, Bristol 8.

Sir,-Please can anyone help me with the issue regarding the P.W. 35W Guitar Amplifier. I need the issue of the magazine and the blueprint.-H. Sarsfield, 6 Bellfields Road, London, S.W.9.

Sir,—Would any reader be kind enough to send me a copy of the December 1965 issue of Practical Wireless.-R. Austin, Arunside, Letchworth Lane, Letchworth, Hertfordshire.

Sir,-I would be grateful if any reader would be kind enough to loan me the July 1960 issue of Practical Wireless which contained conversion details of the RAF receiver type R1392.—R. G. Hayward, "Sunnyfields," Lighthouse Road, St. Margaret's Bay, Nr. Dover, Kent.

-I require the issues of Practical Wireless covering the 19 set Modifications by D. W. Dillon, commencing March 1960, I will pay the full postage on these.—M. B. Meenagh, ZL1ATW, 70 Whitmore Street, Kihikihi, New Zealand.

#### ISSUES FOR DISPOSAL

Sir,-i have some 70 issues of Practical Wireless dating from 1955 to 1965. Most of these are in good condition, but as I have no further use for them due to studies, I am willing to let them go very reasonably. If readers would write to me, I will be giad to send them a list of the copies I have.—D. A. Webb, Londesborough Lodge, Church Road, Kenley, Surrey.

Sir. - I have a complete set of copies of Practical Wireless dating from June 1962 to April 1966 for disposal. If any readers are interested, I would be willing to dispose of these for ts. per copy to cover postage etc.-M. J. Hall, 4 Bertram Road, Smethwick, Staffordshire.

Sir. - I have for disposal copies of Practical Wireless for May 1964 to September 1966 complete with blueprints. If any readers would like these at a reasonable cost, would they send a stamped addressed envelope to me for details. - S. G. Collard, 55 Mill Hall, Aylesford, Maidstone, Kent.

Sir,—I have the following issues for disposal. If readers care to write to me enclosing a stamped, addressed envelope, I will send them full details. The issues are: Practical Wireless 1960-1966 inclusive and Practical Television 1960-1966 inclusive. These issues all include blueprints, data books etc.—Harry Dodgson, 15 Chestnut Street, Parkinson Lane, Halifax, Yorkshire.

#### INFORMATION WANTED

.. the manual of the C52 Marconi Ground Station.-F. W. Vann. 37 Vale Road. Haringey, London, N.4.

the circuit, instructions and any other information on the ex-U.S. Army Combination tester, model No. 1183-SC, part of Test Set No. 1-56-C. This unit was made by the Triplett Instrument Co. Ltd.—D. Childs, 1 Dunton Court, Sydenham Hill, London, S.E.23.

. a copy of the Valve Testing book published by Taylor Instruments in 1960. Whatever its condition, I am prepared to pay more than the original cost.—W. H. Dixon, 73 Kimberly Road, Pen-y-lan, Cardiff.

... details of Radio Transmitter marked BC625A Bendix Radio, Bendix Aviation Corp., Baltimore, U.S.A. A second plate underneath the unit reads: Type T5017 Ref. No. 110D/146.-John G. Owen, Llwyn-Fryn, Penmynydd Road, Llangefni, Anglesey.

Angiesey.
... any information, i.e. ratio, connections etc. on transformer with the code X7 4086 and 980.—A Bardell, The Mount, Albion Hill, Loughton, Essex.
... the circuit diagrams and/or manual for U.S. Army Rx/Tx type BC-620-A serial number 3499.—K. Mealor, 8 Fir Grove, Melling Road, Liverpool, 9.
... the circuit diagram of the BC-624-C receiver and equivalents of the valves 9002

and 9003.—D. Torbell, 9 Pembroke Road, Framlingham, Suffolk. ... operating instructions, original or just written and abridged for the Pye TV Signal Generator ref. 949226-40-70Mc/s in the very heavy case.—Nykola Nyznyk, 54 Eldon Street, Glasgow, C.3.

... any information on converting the "receiver" section of a US Air Force radio altimeter (I believe it is type 465) to cover the 70cm amateur frequency. This particular receiver contains two 9004's—acorn valves and is in an aluminium case measuring 6 x 3½ x 2½In. One 9004 is strapped as a diode and all attempts to discover the i.f. frequency have failed.—D. Bailey, 163 Porters Avenue, Dagenham, Essex.

... a copy of the handbook for the A.M.R.1132A receiver.—J. D. Morris, 14 Brook

Drive, Kempton. Bedford.
... the instruction book for the DST 100 Mk. 2.—W. A. Gardner, 38 Brackley

Street, Walkden Worsley, Manchester

... the service sheet for the Brenell Mk. If tape recorder.—W. Wood, 2 Amberton

, the layout plans or any other information on a radio called the Miami Minute. made by Concord Electronics in 1962.—A. Giles, 20 Fieldway, Dagenham, Essex....instruction manual, circuit diagram etc. of the ex-RAF R1475 Communications

Receiver.-S. H. Glenn, Meadfoot, Pembroke Road, Woking, Surrey.

... the circuit diagram of a light-sensitive switch using either an ORP12 or an ORP60 transistor.—N. Lodge, Corner Cott. Armstrong Lane, Brokenhurst, Hants.
... the circuit diagram or information on Lafayette tape recorder model RK-137A serial No. 5884.—R. W. Stephenson, The Bungalow, Winestead Hall Hospital, Patrington, Nr. Hull, E. Yorks.

#### CORRESPONDENTS WANTED

, anyone using the Bendix RA10DB communications receiver.-Eric J.


Symonds, 5 John Street, City Road, Cambridge.

... any beginner to radio or any short wave listener. I am 18 years old.—
Christopher Atitsogbui, Emil Institute, P.O. Box 3530, Accra, Ghana.

... any boy from 13 to 15 years of age who enjoys building radios and test equip-

ment.—W. Cowell, 8 Quarters Road, Hilsea, Portsmouth, Hampshire.

. anyone who has built the P.W. 35 Watt Gultar Amplifier.—T. Embleton, Berners House, Woolverstone Hall, Nr. Ipswich, Suffolk.



# No. 15 SILVERTHORN RADIO CLUB

THE Silverthorn Radio Club was born some, fifteen years back when G2HR and s.w.l. R. Cason thought there was a real need in Chingford for a Club, completely independent, and owing no allegiance to other organisations. Initially the membership was small, but regular meetings were held at private houses. Despite many vicissitudes, membership has risen steadily, and for the past few years the Headquarters has been at Friday Hill Community Centre, Chingford, where ample facilities exist for a working station and construction. tion. Apart from a "hard-core" of "old-timers", the Club has attracted a very youthful membership, and contingent upon this a County grant is available when the need arises. The Club is justly proud of the successes scored by the younger element over the years in getting their "tickets". Although the lower age limit is 15, more youthful aspirants are occasionally admitted when it is clear they show promise. This policy has borne fruit. The two youngest licencees were on the air at the age of 14, one of whom passed his morse test and R.A.E. when thirteen years old. Another of this age can copy nearly 20 w.p.m., and with other teenagers is studying hard for his R.A.E. under the guiding hand of the Club. The present officers are G2HR (Chairman), G3SGF (Secretary), G3ICY (Treasurer) and G3RJI (co-opted Secretary's Asst.).



Affiliated Societies' Contest. On key G3UMO, right G3RKJ. Standing (left to right) G3RJI, s.w.l's Bean and Routledge, and G2HR.

Contests are always a popular feature, and when an all-night session is entailed and members "kip" on the premises, youthful ebullience often emerges. The tape-recording played in the "wee sma' hours" comprising ghostly groans on one occasion, con-



Aerial erecting at the annual camp can be hard work, as the prostrate body indicates.


firmed one member's belief that the late Lady Heathcote who occupied the old and rambling country house last century, was indeed roaming around in disembodied disbelief at the twentiethcentury desecration of her former residence! The particular member would have done justice to an ITV "natural break". All present affirm he was

"whiter than white".

The "high-spot" of the year is the Club's own field event. This is arranged for three or four days over the August Bank Holiday under canvas when operation takes place on topband and 2m. The site, on private land, is one of the most superb spots in Epping Forest, some 300ft. a.s.f., with a vast panoramic view across Hertfordshire and beyond. One year 500ft, of wire was strung out for 160m. It seemed the entire British Isles came back to the "CQ.'s". The social side of this annual event is an enormous boost to the Club, as although operation is the primary object, not being a contest, full benefit is taken of other activities inseparable from a freeand-easy camping mini-holiday.

At the present time the Club is in the ascendant, as a number of new members have been enrolled. H.Q. is surrounded by a large amount of ground which removes the headache of sizeable aerials. The fact that the topband transmitter has been heard off Newfoundland with a bare ten watts adds force to the adage "spend as much money outside the shack as inside".

The Club meets every Friday except the first in the month. Any aspiring member is always welcome to visit, or alternatively telephone the Chairman (529-2932) or the Secretary (SIL 8550).





a new 4-way method of mastering

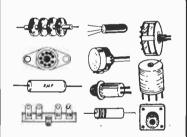
# ELECTRONICS

by doing — and — seeing.

1

OWN and HANDLE a

complete range of presentday **ELECTRONIC PARTS** and **COMPONENTS** 



2

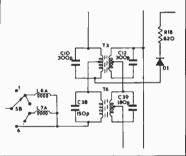
BUILD and USE

a modern and professional CATHODE RAY OSCILLOSCOPE



READ and DRAW and

U N D E R S T A N D CIRCUIT DIAGRAMS



4

CARRY OUT OVER 40 EXPERIMENTS ON BASIC ELECTRONIC CIRCUITS AND SEE HOW THEY WORK . . . INCLUDING . . .

- VALVE EXPERIMENTS
- TRANSISTOR EXPERIMENTS
- AMPLIFIERS
- OSCILLATORS
- SIGNAL TRACER

- PHOTO ELECTRIC CIRCUIT
- COMPUTER CIRCUIT
- BASIC RADIO RECEIVER
- ELECTRONIC SWITCH
- SIMPLE TRANSMITTER
- A.C. EXPERIMENTS
- D.C. EXPERIMENTS
- SIMPLE COUNTER
- TIME DELAY CIRCUIT
- SERVICING PROCEDURES

This new style course will enable anyone to really understand electronics by a modern, practical and visual method—no maths, and a minimum of theory—no previous knowledge required. It will also enable anyone to understand how to test, service and maintain all types of Electronic equipment, Radio and TV receivers, etc.

FREE POST NOW for BROCHURE

or write if you prefer not to cut page

To: BRITISH NATIONAL RADIO SCHOOL, READING, BERKS. Please send your free Brochure, without obligation, to: we do not employ representatives

NAME DIOCK OAD

ADDRESS PW4

#### Fully guaranteed Individually packed

#### **VALVES**

ACHL 48	i .			MH4 5/-
ACP	ACCITE AND	. E00000 104	DEAL EL	
AGBENT 5 -   E1148   2/6   E1184   6/6   N78   15/4   ALBO 5 -   E1266   50 -   E1190   7/6   NT8   15/4   ARP12 3/-   E1268   50 -   E1190   7/6   NT8   15/4   ARP12 3/-   E1145   30 -   EHT1 300 -   OA2   5/6   ARP12 1 3/6   E450   1/-   E134   10/-   OB3   7/-   ARB 5 -   E173   7/-   E136   5/-   OC3   5/-   ARTP1 6/-   E480   5/9   E138   17/6   O13   5/-   ARTP1 6/-   E480   5/9   E138   17/6   O13   5/-   ARTP1 6/-   E480   3/6   E148   8/-   OZ44   5/-   ATP4 2/3   EAC93   3/6   E148   8/-   OZ44   5/-   ATP7 5/6   E4812   8/-   E142   8/-   AUT 55/-   E133   3/-   E181   8/-   PC88   9/-   AZ31 9/-   E881   3/-   E181   8/-   PC88   9/-   AZ31 9/-   E881   3/-   E181   8/-   PC88   9/-   B6H 15/-   E0023   6/-   E184   4/3   C37   7/6   B103 10/-   E0043   6/-   E185   5/-   PC900   2/-   B133 37/-   E188   8/-   E189   3/-   E189   3/-   E189   3/-   B213 37/-   E188   3/-   E189   3/-   E1				
ALBO   5 -   E1266   50 -   EH190   7 6   KE17   7 4				
ARPI2   3/6   E1544   12/6   E1523   3/9   OB2   6/1   ARPI2   3/6   E1524   12/6   E1523   3/9   OB2   6/1   ARP   13/6   E450   1/-   E134   10/-   OB3   7/-   ARR   5/-   E173   7/-   E136   5/-   OC3   5/-   ARTP1   6/-   E48CS0 5/9   E138   17/6   OD3   5/-   ARTP1   6/-   E48CS0 5/9   E138   6/-   E142   4/-   C058   9/-   ARS   3/-   E1891   3/-   E181   8/-   PC88   9/-   B163   10/-   E18CS1   6/-   E185   6/-   PC980   6/-     E183   20/-   E48CS0 5/9   E48CS0 5/9   PC880   6/-   PC880   6/-     E183   20/-   E48CS0 5/9   E48CS0 6/-   PC780   6/-     E183   35/-   EC90   2/-   E81208   6/-   PC780   6/-     E173   35/-   EC90   2/-   E81208   6/-   PC880   8/-     EV91   4/-   ECC34   6/-   E240   6/-   PC182   9/-     EV91   4/-   ECC34   6/-   E240   6/-   PC182   8/-     EV4004   7/-   ECC34   6/-   E240   6/-   PC183   8/-     EV4004   7/-   ECC34   6/-   E740   6/-   PC183   6/-     EV4004   8/-   ECC36   6/-   E740   6/-   PC183   6/-     EV4004   6/-   ECC48				
ARP12   2/6   Bi524   12/6   Ei.32   3/9   OB2   6/1-   ARP8   5/-   Ei73   7/-   Ei.34   10/-   OB3   7/-   ARR   5/-   Ei73   7/-   Ei.36   5/-   OC3   5/-   ARP14   2/3   E.AC91   3/6   Ei.41   8/-   OZ4   5/-   ATP7   5/6   E.AC91   3/6   Ei.50   8/-   PC8   9/-   B6178   40/-   Ei.41   3/-   Ei.51   8/-   PC8   9/-   B6178   40/-   Ei.41   3/-   Ei.51   8/-   PC8   9/-   B6178   40/-   Ei.41   3/-   Ei.51   8/-   PC8   9/-   B6178   40/-   Ei.41   8/-   PC8   9/-   B63   10/-   Ei.62   6/-   Ei.41   4/6   PC84   5/-     B63   10/-   Ei.62   5/-   Ei.91   4/6   PC84   5/-     B63   4/-   Ei.87   6/-   Ei.87   5/-   PC789   1/-     B63   35/-   EC90   2/-   E812   6/3   PC8   6/3     B74   510/-   Ei.70   2/-   E812   8/-   PC86   6/3     B73   35/-   EC90   2/-   E812   8/-   PC86   6/3     B74   510/-   Ei.70   2/-   E812   8/-   PC88   9/-     B74   510/-   Ei.70   2/-   E812   8/-   PC88   3/-     CV9102   1/-   Ei.70   Ei.70   6/-   E788				NE17 7/-
ARE 21 3/6			EHT1 300/-	
ARTP1 61, EARCH 579, EL38 57, OC3 57, ATP4 2/3 EAC91 3/6 BL41 8/, OZ4A 57, ATP4 2/3 EAC91 3/6 BL41 8/, OZ4A 57, ATP4 5/6 EAF42 8/, EL42 8/, P21-33 14/, AUT 55/, EB31 3/, ER31 8/, PC89 3/, BB178 40/, EB31 3/, ER31 8/, PC89 3/, BB178 40/, EB32 8/, EL38 8/, PC89 3/, BB178 40/, EB32 8/, EL38 8/, PC89 3/, BB178 40/, EB42 8/, EL38 8/, PC89 3/, BB178 40/, EB42 8/, EL38 8/, PC89 3/, BB178 40/, EB42 8/, EL38 8/, PC89 12/, BL53 10/, EB52 8/, EC52 8/,				
ARTP1 6/8		EA50 1/-		
ATP		E173 7/-		
APT   566				
AZ31 9.1 BB34 1/6 EL50 8/1 PC88 9/1 BB41 15/1 BE023 6/1 EL84 4/3 PC87 9/1 BB61 15/1 BE023 6/1 EL84 4/3 PC87 7/6 PC89 12/1 BL63 10/1 BE023 6/1 EL84 4/3 PC87 7/6 PC89 12/1 BL63 10/1 BE021 5/1 EL84 4/3 PC87 7/6 PC89 12/1 BL63 10/1 BB55 20/1 EKF83 7/6 EL896 6/1 EL85 5/1 PCC89 10/1 BB55 20/1 EKF83 7/6 EL896 6/1 EL85 5/1 PCC89 10/1 BB55 20/1 EKF83 7/6 EL896 6/1 EL85 6/1 PCC89 10/1 BB55 25/1 BC53 12/6 EM31 10/1 PCF86 6/3 BT39 25/1 BC53 12/6 EM31 10/1 PCF86 6/3 BT39 25/1 BC53 12/6 EM31 10/1 PCF86 9/1 EM35 35/1 EC90 2/1 EB0208 6/1 PCF86 9/1 EM35 35/1 EC90 2/1 EB0208 6/1 PCF86 2/6 PC81 10/1 EB020 8/1 EZ40 6/1 PCF86 2/6 PC81 10/1 EB020 8/1 PC86 2/6 PC82 2/6				
AZ31   9 -   EB91   3 -   EL81   8 -   PC88   7 -				
BBF8				
BD78   40 -   BRV4    8 6   ELS5   7 6   PC900   12 -				
BLGS   30 -   BECSI   5 -   EL91   4/6   PCCS4   5/6   BS4   81-   EBFSS   6/6   EL95   5 -   PCCS   10/-   BS5   20 -   EBFSS   7/6   ELS50   5 -   PCCS   10/-   BS5   20 -   EBFSS   7/6   ELS50   5 -   PCCS   10/-   BS43   37/6   EBFSS   7/6   EBSS   5 -   PCCS   9/6   B2134   16 -   EBL31   20 -   EMS1   7 -   PCFS6   6/8   BT19   25 -   EC52   4 -   EMS4   6/3   PCFS4   6/6   BT19   25 -   EC53   12/6   EMS1   10 -   PCFS6   29/6   BT35   25 -   EC53   12/6   EMS1   10 -   PCFS6   29/6   ET53   35 -   EC90   2 -   ESU208   6/3   PCFS6   29/6   EC52   10/6   EC52   3/6   EC52   5/6   PCFS0   29/6   PCFS1   3/6   PCFS	B6H 15/-		EL84 4/3	
B84				
B85   20 -   BBF83   7 6   BL380   20 -   PCC189   9 6   B884   37 6   BL393   20 -   BB84   37 6   BL393   20 -   BB81   32 -   BB81   32 -   BB81   32 -   BB81   7 -   PCF82   6 6   BT19   25 -   BC52   4 -   BM84   6 3   PCF84   6 4   BT35   25 -   BC53   12 6   BN31   10 -   PCF86   9 6   BT35   25 -   BC93   2 -   BS1208   6 -   PCF80   9 6   BT33   35 -   EC90   2 -   ES1208   6 -   PCF80   9 6   BT33   35 -   EC90   2 -   ES1208   6 -   PCF80   8 -   EC31   4 -   EV786   6 6   PC181   9 -   CV71   3 -   ECS2   5 -   EY91   3 -   PCF86   12 -   EV77   5 -   BCC83   6 -   EV80   6 6   PC181   9 -   CV710   3 -   ECS2   6 6   EZ40   6 6   PC181   9 -   EV80   6 6   PC183   9 -   EV80   6 6   PC183   9 -   EV80		EBC81 5/-		
B884   37/6   E1F99   6/9   EM80   6/1   PCF80   6/3   E134   E141   E1413   20/1   EM81   7/1   PCF82   6/6   E173   25/4   ECS3   24/2   EM84   6/3   PCF84   6/8   PCF84   5/6   E731   10/4   PCF80   6/8   E735   25/4   ECS3   24/6   EN31   10/4   PCF80   6/6   E738   35/4   ECS0   24/6   EN31   10/4   PCF80   2/6   E731   10/4   PCF80   2/6   E731   10/4   PCF80   2/6   E731   10/4   PCF80   2/6   E731   2/6   E731   10/4   PCF80   2/6   E731   2/6				
B2134 16 -   BBL31 20 -   EM81 7 -   PCF82 6 6   BT19 25 -   BC53 12 6   EN31 10 -   PCF86 2 6   BT35 25 -   BC53 12 6   EN31 10 -   PCF86 2 6   BT35 25 -   BC53 12 6   EN31 10 -   PCF86 2 6   BT33 35 -   EC90 2 -   E81208 8 -   PCF86 2 6   CC31 2 -   EC91 3 -   EV51 5 -   PCF86 2 6   CF23 10 6   EC81 4 -   EV86 6 6   PC181 9 -   CV71 3 -   ECC82 5 -   EV91 3 -   PCE87 2 -   CV77 5 -   BCC83 6 -   EZ40 6 6   PC181 9 -   CV102 1 -   ECC84 5 6   EZ40 6 6   PC181 9 -   CV102 1 -   ECC85 6 6   EZ40 6 6   PC183 8 6   CV103 4 -   ECC85 6 6   EZ80 5 6   PC183 8 6   CV4004 7 -   ECC89 9 -   EZ41 4 6   PC183 8 6   CV4004 8 -   ECC81 4 6   PC185 8 -   CV4004 9 -   ECC81 4 6   PC185 8 -   CV4004 9 -   ECC81 4 6   PC185 8 -   CV4004 9 -   ECC81 4 6   PC185 8 -   CV4004 9 -   ECC81 4 6   PC185 8 -   D1 1 -   16   ECH81 5 -   PC185 8 -   D1 1 -   16   ECH81 5 -   D1 1 -   16   ECH81 5 -   D1 1 -   16   ECH81 5 -   D1 1 -   16   ECH81 6 -   D1 1 -   16   ECH83 6 -   D1 1 -   ECC83 6 -   D1 1 -   ECT83 6 -   D1 1 -   ECT83 6 -   D1 1 -   ECH83		EBF83 7/6	EL360 20/-	
BT19 25/- ECS2 4/- EM84 6/3 PCP84 6/- BT35 25/- ECS3 12/6 EN31 10/- PCP86 8/- BT35 150/- EC70 4/- E8U74 80/- PCP802 9/6 ECS1 2/- EC91 3/- EC93 8/- PCP805 1/- CCS1 2/- EC91 3/- EC91 3/- EC91 3/- CC71 3/- ECC82 5/- EV91 3/- PCE82 7/- CV77 5/- ECC83 6/6 EZ64 6/6 PCL83 9/- CV77 5/- ECC83 6/6 EZ64 6/6 PCL83 8/6 CV4004 7/- ECC84 5/6 EZ64 6/6 PCL83 8/6 CV4004 7/- ECC88 9/- EZ81 4/6 PCL85 8/6 CV4004 7/- ECC89 9/- EZ81 4/6 PCL85 8/6 CV4004 7/- ECC89 9/- EC81 4/6 PCL85 8/6 CV4004 7/- ECC89 9/- EC81 4/6 PCL86 8/- CV4004 9/- ECP82 7/- F06061 5/- CV4049 6/- ECP82 7/- F06061 5/- CV31 6/6 ECH82 7/- F06067 5/- PEN35 4/6 CV31 6/6 ECH82 7/- F06067 5/- PEN35 4/6 CV31 6/6 ECH82 7/- F06067 5/- PEN35 8/6 D1 1/6 ECH83 7/- G1/370K PL81 7/- D61 6/- ECL86 6/- D73 3/- ECH83 6/6 GE082 5/- PEN36 8/- D141 6/- ECH83 7/- G1/370K PL81 7/- D61 6/- ECL86 6/- D73 3/- ECR8 6/- D74 6/- ECL86 8/- D75 3/- ECR8 6/- D75 3/- ECR8 6/- D77 4/- D77 3/- ECR8 6/- D77 5/- D7		EBF89 6/9	EM80 6/-	
BT35         25/-         BC33         12/6         RN31         10/-         PCP66         8/-           BT45         150/-         BC70         4/-         BU74         80/-         PC802         9/6           BT83         35/-         BC90         2/-         BSU208         6/-         PCP805         9/6           CC31         2/-         BC91         3/-         BY51         5/6         PCP805         1/-           CV71         3/-         BCC82         5/-         EY91         3/-         PCL82         7/-           CV102         1/-         BCC82         5/6         EZ40         6/6         PCL83         8/6           CV4003         7/-         BCC85         6/6         EZ40         6/6         PCL83         8/6           CV4014         7/-         BCC85         6/6         EZ40         6/6         PCL84         7/-           CV4014         7/-         BCC80         9/-         EZ84         4/-         PCL85         8/-           CV4014         7/-         BCC80         9/-         PK4         4/-         PCR86         8/-           CV4028         1/-         BCC80         9/-		EBL31 20/-	EM81 7/-	
BT83 35)- EC90 4/- E8U74 80/- PCF802 9/6 C03L 2/- E091 3/- E950 8/- CF85 11/- C03L 2/- E091 3/- E950 8/- CF85 11/- C03L 2/- E091 3/- E951 5/6 PCF80812/6 CV71 3/- E0028 5/- E8V91 3/- PCE82 7/- E0077 5/- BCC83 5/6 EZ41 6/6 PCL83 8/6 CV100 4/- E0028 5/6 EZ41 6/6 PCL83 8/6 CV4004 7/- E0028 9/- EZ81 4/6 PCL86 8/- CV4004 7/- E0028 9/- EZ81 4/6 PCL86 8/- CV4004 7/- E0028 9/- EZ81 4/6 PCL86 8/- CV4004 7/- E0028 9/- E781 3/- PCL86 8/- CV4004 7/- E0028 9/- E781 4/6 PCL86 8/- CV4004 7/- E0028 9/- E781 4/- P(6057 5/- PEN35 4/6 CV4004 PCL86 8/- PC186 8/				
BT83   35 -   EC90   2 -   ESU208   6 -   PCF85 11 -		EC53 12/6	EN31 10/-	
CC3L   2 -			ESU74 80/-	
CF23	BT83 35/-	EC90 2/-	ESU208 6/-	PCF805 11/-
CV71   34   CCK22   51   EV91   34   PCL82   74   CV77   56   BCCK3   56   EZ44   66   69   PCL83   86   CV4002   14   ECX54   566   EZ44   66   PCL84   75   CV4004   71   ECX58   66   EZ84   56   PCL84   75   CV4004   71   ECX58   94   EZ81   46   PCL86   75   CV4004   71   ECX58   94   PCK36   75   PCL85   86   CV4004   71   ECX58   94   PCK36   75   PCL85   86   CV4005   71   ECX58   95   PCK36   75   PCK36   PCK36   PCK36		EC91 3/-	EY51 5/6	PCF80812/6
CVT02   1-1   ECC83   6]-   EZ40   6]6   PCL83   8]6   CV102   1-1   ECC84   6]6   EZ46   6]6   PCL84   7]-   CV103   4]-   ECC85   6]6   EZ80   5]6   PCL85   8]6   CV4004   7]-   ECC85   6]6   EZ80   5]6   PCL85   8]6   CV4014   8]-   ECC81   4]-   PCR5   7]-   PCR5   8]6   PCR5   7]-   PCR5   PCR5   7]-   PCR5   PCR5   7]-				
CV1002		ECC82 5/-		
CV103         4/-         ECC85         6/6         EZR0         5/6         PCL85         8/6           CV4004         7/-         ECC89         9/-         EZ81         4/6         PCL86         8/-           CV4015         7/-         ECC19         9/6         F/6067         5/-         PCR35         8/-           CV4015         7/-         ECC19         9/6         F/6061         5/-         PEN36         3/-           CV4049         6/-         ECF82         7/-         PW4800-86         FEN200A3/-         8/-           CY31         6/6         ECH81         7/-         FW4800-86         FEN200A3/-         8/-           CY31         6/6         ECH81         7/-         FW4800-86         FEN200A3/-         8/-           L11         6/6         ECH81         7/-         FW4800-86         FF1200-1         PL83         8/-           D13         6/-         BCH81         7/-         FW480-87         FF18         9/-         PL84         8/-           D14         6/-         BCL86         6/-         1/3         65/2         FF28         6/-         PL82         6/-         PL82         6/-           <				
CV4004         7/-         ECC88         9/-         EZ81         4/g B         PCL86         8/-           CV4014         P.         BCC91         4/-         P/6057         5/-         PEN94         8/-           CV40405         P.         ECC89         9/6         P/6061         5/-         PEN46         3/-           CV4049         6/-         ECF82         7/-         P/6063         4/-         PEN900A3/-           CV31         6/6         ECH84         5/-         GF89/-         PW4/900-8/6         PF1220017/6           D1         1/6         ECH83         5/-         GH/236429/-         PL38         16/-           D177         3/3         ECL82         8/-         16/-         20/-         PL83         16/-           DA30         12/6         ECL86         8/-         15/-         GB0/22G         5/-         PL84         6/-           DA430         12/6         ECL86         9/-         IM4         45/-         PL84         6/-           DA50         12/6         ECL86         9/-         IM4         45/-         PL84         6/-           DA793         6/-         ECL86         9/-			EZ41 6/6	
CV4014         8/-         BCC91         4/-         P/6067         5/-         PENS5         4/6           CV4015         7/-         BCC189         9/6         F/6061         5/-         EV46         3/-           CV4025         10/-         BCP80         7/-         P/6063         4/-         PEN200A3/-           CV31         6/6         BCH82         9/-         FW4/8008/6         PEN200A3/-           D1         1/6         BCH83         7/6         G/1236(29)-         PL88         1/2           D41         6/-         BCH83         7/6         G/1236(29)-         PL88         1/2           D47         3/8         BCB3         6/3         G/1870 K         PL81         7/-           D47         3/8         BCB3         1/3         G/180(28)-         PL83         1/2           D47         3/8         BCB3         1/3         G/180(28)-         PL83         1/2           D47         3/8         BCB3         1/3         G/180(28)-         PL83         1/2           D47         3/8         BCB4         1/4         PL84         4/2         PL80         1/8           D47         PL75         1		ECC85 6/6	EZ80 5/6	
CV4015         7/1-         ECCIN9         9/6         F/6061         5/-         PEN46         3/-           CV4025         10/-         ECF80         7/-         P/6063         4/-         EPE000A3/-           CV4049         6/-         ECF82         7/-         P/6063         4/-         EPE000A3/-           CV4049         6/-         ECF82         7/-         FW4/5006/6         PF122017/6           CV31         6/6         ECH81         5/-         GW4/6         P/-         EWA608/6         PF122017/6           D41         6/-         ECH83         5/-         GH2366129/-         PL82         6/-           DA77         3/6         ECL86         6/-         3/6         GI50/2G         5/-         PL82         6/-           DA30         12/6         ECL86         9/-         GW4         45/-         PL84         6/-           DA49         6/-         ECL86         9/-         GW4         45/-         PL84         6/-           DET5         8/-         EF36         3/4         GTE175M         PL84         6/-         PM24         5/-         PM24         5/-         PK123         7/-         PT251         1/-				
CV4025 10/-         ECR80         7/-         P(5/6063)         4/-         PEN200A3/-           CV4049         6/-         ECF82         7/-         PW48008/6         FEL20017/6           CV31         6/6         ECH42         9/-         FW4/8008/6         PL38         18/-           D1         1/6         ECH48         7/6         GU3608/9-         138         16/-           D41         6/-         ECL80         6/-         G1/370K         PL83         16/-           D61         6/-         ECL80         6/-         G20/-         PL82         6/6           D77         3/3         ECL82         6/3         G50/2G         5/-         PL83         6/-           DA30         12/6         ECL86         9/-         GW4         45/-         PL500         18/6           D1941         4/-         EF837A         7/-         PL500         18/6         6/6           DET29         2/-         EF40         3/-         GU522         10/-         PT25M         7/6           DF73         5/-         EF52         4/6         GX32         10/-         PT25M         7/8           DF96         6/-         EF	CV4014 8/-			
$ \begin{array}{cccccccccccccccccccccccccccccccccccc$				
$ \begin{array}{cccccccccccccccccccccccccccccccccccc$				
$\begin{array}{cccccccccccccccccccccccccccccccccccc$				
$ \begin{array}{cccccccccccccccccccccccccccccccccccc$	CY31 6/6	ECH42 9/-	FW4/8008/6	
$\begin{array}{cccccccccccccccccccccccccccccccccccc$	D1 1/6	ECH81 5/-		
$\begin{array}{cccccccccccccccccccccccccccccccccccc$				
$\begin{array}{cccccccccccccccccccccccccccccccccccc$		ECL80 6/-		
$\begin{array}{cccccccccccccccccccccccccccccccccccc$				
$\begin{array}{cccccccccccccccccccccccccccccccccccc$		ECL83 10/-	G180/2M15/-	
$\begin{array}{cccccccccccccccccccccccccccccccccccc$		ECL86 9/-		
DET20 2/- EF40 8/- GU50 25/- FT25/1 7/6 DET25 15/- EF50 2/6 GZ32 10/- FT25/M 7/6 DF73 5/- EF52 6/- GZ34 10/- FX4 14/- DF91 3/- EF55 8/- HL2K 2/6 FX5 12/6 DF92 3/- EF55 8/- HL2K 2/6 FX5 12/6 DF96 6/- EF71 7/6 HL23 6/- FY80 5/6 DH93 5/- EF72 5/- HL23 DD5/- FY81 5/6 DK92 3/- EF73 5/- HL41 4/- FY81 5/6 DK92 3/- EF73 5/- HL41 4/- FY81 5/6 DK92 6/- EF74 4/- HVR2 9/- FY81 5/6 DK94 6/6 EF74 4/- HVR2 9/- FY81 5/6 DK94 6/6 EF74 4/- EF81 6/- KT82 8/- FY80 8/- DK94 6/6 EF74 4/- EF81 6/- KT82 8/- FY80 8/- DL94 5/9 EF85 4/6 KT32 8/- FY80 17/- DL94 5/9 EF86 4/6 KT32 8/- FY1-5 12/- DL94 6/6 EF86 6/6 KT44 5/9 FZ1-75 12/- DL910 8/- EF88 5/- KT33 4/- QP21 6/- DL810 8/- EF89 5/- KT33 4/- QP21 5/-		EF36 3/4	GTE175M	PM24A 5/-
$\begin{array}{cccccccccccccccccccccccccccccccccccc$				PT15 13/-
DF78   5/- EF52   6/- GZ34   10/- PX4   14/- P55   12/6   EF51				PT2511 7/6
DF91   3 - EF53   4 6   HK54   22 6   FX25   12 6     DF92   3 - EF55   8 - HL2K   2 6   FY35   8 6     DF96   6 - EF71   7 6   HL23   6 -   FY80   5 6     DK96   6 - EF71   7 6   HL23   6 -   FY80   5 6     DK92   8 - EF73   5 -   HL23   D5 -   FY81   5 6     DK96   6 - EF74   4 -   HYR2   9 -   FY83   6 -     DL92   4 - EF80   5 -   K3A   60 -   FY80   8 -     DL93   4 - EF80   6 -   K782   22 -   FY801   7 -     DL94   5 9   EF85   4 6   K732   8 -   PZ1-35   9 -     DL96   7 -   EF86   6 -   K744   5 9   PZ1-75   12 -     DL810   8 -   EF89   5 -   K733   4 -   QP21   6 -     DL810   8 -   EF89   5 -   K733   4 -   QP21   5 -     DV86   7 6   EF91   3 6   K766   16 -   QP25   5 -				
DF92   3/-   EF95   8/-   HLZK   2/6   PY33   8/6				
DF96   6f-   EF71   7f6   HL23   6f-   PY80   5f6     DH63   5f-   EF72   5f-   HL23   D5f-   PY81   5f6     DK92   8f-   EF73   5f-   HL41   4f-   PY82   5f6     DL92   4f-   EF80   5f-   K3A   60f-   PY801   8f-     DL93   4f-   EF81   6f-   K742   22f-   PY801   7f-     DL94   5f9   EF85   4f6   K742   8f-   PZI-35   9f-     DL96   7f-   EF86   6f-   K744   5f9   PZI-75   2ff-     DL810   8f-   EF89   5f-   K733   4f-   QF21   6f-     DV86   7f6   EF91   3f6   K766   16f-   QF25   5f-				
DH68         5/-         EP72         5/-         HL23DD 5/-         PY81         5/6           DK92         8/-         EF73         5/-         HL14         4/-         Y82         5/6           DK96         6/6         EF74         4/-         HYR2         9/-         PY83         6/-           DL93         4/-         EF80         5/-         KT8C         22/-         PY801         7/-           DL94         5/9         EF85         4/6         KT82         8/-         PZ1-35         9/-           DL86         7/-         EF88         6/6         KT43         5/9         PZ1-75         12/-           DL810         8/-         EF89         5/-         KT83         4/-         QP21         6/-           DL810         8/-         EF89         5/-         KT83         4/-         QP21         6/-           DL810         8/-         EF91         3/6         KT66         16/-         QP25         5/-		EF55 8/-		
$ \begin{array}{cccccccccccccccccccccccccccccccccccc$		EF71 7/6		
DK96 6/6 EF74 4/- HVR2 9/- PY88 6/- DL92 4/- EF80 5/- K3A 60/- PY80 6/- DL93 4/- EF81 6/- KT8C 22/- PY801 7/- DL94 5/9 EF85 4/6 KT32 8/- PZ1-35 9/- DL91 8/- EF89 5/- KT33 4/- QP21 6/- DL810 8/- EF89 5/- KT33 4/- QP21 6/- DK810 8/- EF89 5/- KT32 8/- DK810 8/- EF89 5/- KT33 4/- DK810 8/- EF89 5/- EF89		EF72 5/-		
DL92   44- EF80   54- K53   695- PY800   85- B59- B59- B59- B59- B59- B59- B59- B5				
DL93 4/- EFNI 6/- KT8C 22/- PY801 7/- DL94 5/9 EFS5 4/6 KT32 8/- PZ1-35 9/- DL96 7/- EFS6 6/6 KT44 5/9 PZ1-75 12/- DLS10 8/- EFS9 5/- KT33 4/- QP21 6/- DY86 7/6 EF91 3/6 KT66 16/- QP25 5/-				
DL94 5/8 EF85 4/6 KT32 8/- PZ1-35 9/- DL96 7/- EF86 6/6 KT44 5/9 PZ1-75 12/- DL810 8/- EF89 5/- KT33 4/- QP21 6/- DY86 7/6 EF91 3/6 KT66 18/- QP25 5/-	DL92 4/-	EF80 5/-	K3A 60/-	1.1 800 8/-
DL810 8/- EF86 6/6 KT44 5/9 PZI-75 12/- DL810 8/- EF89 5/- KT33 4/- QP21 6/- DY86 7/6 EF91 3/6 KT66 16/- QP25 5/-			KT8C 22/-	PX801 7/-
DLS10 8/- EF89 5/- KT33 4/- QP21 6/- DY86 7/8 EF91 3/6 KT66 16/- QP25 5/-				
DY86 7/8 EF91 3/6 KT66 16/- QP25 5/-				
E80F 23/- EF92 2/- KT67 25/- QP230 5/-				
ESUF 23/- (EFS2 2/- (KT6/ 25/- (QF230 5/- )	DY86 7/6	EF91 3/6		
	FOAL 29/-	F185 SI-	E TO1 29/- /	W1 2011 0/- 1

KT76	Q8150/15 10/- Q81202 8/- QV04/7 8/2 R3 8/- RG1/240A 25/- RG4/1250 60/-	UCL83 UCL83 UF44 UF89 UL44 UU5 UU98 UL44 UU5 UU98 V1120 V1507 V1507 V1924 V1923 VP133 VB99 VR105/36 VR150/36 VU33A VU33A	1LA6 1LC6 1LH4 1N21B 1N43 1N70 1R4 1R5 1S5 1T4 2A3 2C26 2C26A 2C34 2C45 2C45 2C46 2C51 2D21 2X2 3A4 3A/108/ 3A146J	5X4G 5Y3GT 5Y3GT 6AB6 6AB6 6AC7 6AG7 6AG7 6AK5 6AK5 6AK5 6AK8 6AL5 6AL5 6AL5 6AB6 6AQ5 6AS6 6AS6 6AS6 6AS6 6AS6	8/6 5/- TB 9/- 6/6 4/- 2/6 6/- 2/- 5/- 5/- 3/- 7/- 2/8 4/- 7/- 9/- 15/- 4/-	

6F5GT	5/9	8D2	2/6	1 -			
6F6G	4/-	9D2	3/-		וחומי	MOR	
6F7 6F8G	6/- 6/6	9D6 10F9	2/- 9/-	1 1	UiUi	YIUK	
6F12	4/-	12A6	2/6	i l	,		
6F13	5/-	10P14	15/-	"	_		•
6F14	5/-	12AH7	5/-	The	: val	ve wi	th
6F32	4/-	12AT6	5/-				
6F33 6G6G	20/- 2/6	12AT7 12AV6	4/- 5/6	a	gua	rantee	1
6H6M	1/6	12AU7	5/-	35Z3	107	1619	5/-
6J4WA	10/-	12AT7V	V A	35Z4G1	10/-	1625	6/-
6.15	6/-		5/6	35Z5G'	6/-	1626	3/-
6J5G	2/-	12AX7	6/-	37	4/-	1629	4/6
6J6W	3/6	12AY7 12BA6	10/-	38	4/-	2051	5/-
6J7G	6/- 5/-	12BA6 12BE6	5/- 7/-	2158G	6/-	4043C 4063	35/-
6J7M	8/-	12BH7	7/-	50CD60		4313C	8/- 20/-
6K6GT	5/6	12C8	3/-	50L6G1 53A	Γ 8/- 7/6	5704	9/-
6K7G	2/-	12E1	17/6	57	6/-	5726	7/-
6KJGT	4/9	12H6	2/-	58	6/-	6060	5/-
6K8G 6K8GT	3/- 8/3	12J5GT 12J7GT		59	6/-	6064	7/- 6/-
6K8M	6/6	12K7G		75	5/6	6065 6080	22/-
6K25	24/-	12K8M	10/-	76 77	5/- 6/6	6146	25/-
6L5G	6/-	12Q7G7		78	5/-	7193	1/9
6L6GA	7/6	128A7	7/-	80	5/6	7475	2/-
6L6M 6L7G	11/-	128C7 128G7	4/6 3/-	81	9/-	8013A 8020	25/-
6L34	3/-	128H7	3/-	84	8/-	9001	15/- 3/-
6LD20	5/9	128J7	5/-	85 A2 88 D	8/-	9002	4/6
6N7	6/-	128K7	5/-	210 VP1	80/-	9003	6/-
6N7G	5/9	128N76	T		n 2/6	9004	2/6
6P25 6Q7G	12/-	12SR7	5/9 5/-	220 PA	7/-	9006	2/6
6R7	5/6	12Y4	2/-	220TH	4/-	C.R. Tu E4504/	
68A7	7/-	121.7	7/-	225 D U	9/-	1740047	28/-
68A7GT		1487	18/-	307A	5/6	VCR97	40/-
68C7	7/-	15D2	6/-	310C 350B	25/- 8/-	VCR51	750/-
68G7GT 68FGT	5/-	19E2 19G3	15/-	357A	7/-	VCR51	7 B 55/-
68H7	3/6	1967	5/-	368A	5/-	VCR51	
68J7	5/-	19H1	18/-	368A8	30/-		60/-
68J7G	6/6	19M1	5/-	393A	27/6	3FP7	45/-
68K7GT	5/6	20P4 21B6	12/6	408C 446A	80/-	3EG1	40/-
68L7GT		25L6GT	5/-	703A	30/-	5PCI 5FP7	30/- 12/6
68N7	3/6	25 Y 5	6/-	705A	10/-		Tubes
68Q7GT	8/-	25 Z4G	6/6	715B	60/-	G816	12/6
6887 6U4GT	2/-	25Z5	7/8	717A	3/-	981A	62/6
6V6G	9/6 5/-	25Z6GT 25D7	8/6 6/-	724A 801	15/- 6/-	6097 Special	350/-
6V6GT	7/6	30	5/-	803	22/6	Valves	
6V6M	8/-	30C15	10/-	807	8/-	ACT6	#8
6X4	3/6	30C18	11/-	808	8/-	CV103	
6X5GT	5/- 5/3	30 F5 30 FL1	8/6 10/6	813 815	75/- 35/-	CV2339	3.10.0 £20
6Y6G	6/-	30FL12	19/-	829B	50/-	K301	£20 £4
6-30L2	8/6	30FL13	6/-	830 B	4/-	KRN2	
6Z4	5/0	30FL14	13/-	832A	45/-	£	3.10.0
7B7 7C5	7/6	30L15	15/-	843	5/-	1B24	25/-
7C6	7/-	30L17 30P12	15/- 9/-	866A 884	14/-	2J22 £5 2J54	£3
707	6/-	30P19	13/-	954	4/7	WL417	
7H7	7/3	30 PL1	15/-	955	2/6		30/-
7Q7	7/-	30PL13	15/-	956	2/-	3J/92/I	3
787 7 V 7	18/-	30PL14 3516GT	15/-	957 958A	5/-		7.10.0
7 Y 4	8/-	3516GT	7/- 17/6	958A 1612	4/- 5/-	714AY 725A	£4 £5
724	4/6	35W4	5/-	1616	3/-	726A	19/-

#### TRANSISTORS OCSID 5/- OC201 12/6 XC141 10/-

0016

	OC22	23/-	OC81M		OC202	15/-	XC142	15/-
	0C25	9/6	0C82	10/-	OC203	12/6	XC155	20/-
١	OC35	12/6	OC82D	M 5/-	OC204	17/6	XC156	22/6
	OC44	6/-	OC83	5/-	OC206	22/6	2N247	9/6
ì	OC45	5/-	OC83B	5/-	AAZ12	6/-	2N412	7/6
ı	OC71	4/6	OC122		AC128	7/6	2N502	47/-
ı	OC72	5/-					2N585	10/6
ı	OC73	9/-	OC170	6/-	BCZ11	7/6	2N1090	
ı	OC81	5/-	OC500	10/6	BY38	7/6	2N1091	29/-
l	TP22	5/-	VX3250	4/-	3A/167/.	M	GAU6	6/-
ı	TP25	15/-	VX8129			25/-	6AX4	8/-
ı	TT11	5/-	VX8124	5/-	3B7	5/-	6B4G	17/-
ı	TT15	35/-	W21	5/-	3B24	9/-	6B7	6/-
ı	TTR31	45/-	W118	10/-	3D6	4/-	6BSG	2/6
ı	TZ0520		W119	8/-	3E29	50/-	6BA6	5/-
ı	TZ20	16/-	X66	7/6	3Q4	6/-	6BA7	5/-
	U81	18/-	X76M	7/6	3Q5GT	7/-	6BE6	6/6
	U12/4	8/-	X8IM	18/-	384	5/-	6BJ6	7/8
ł	1717	5/-	X118	8/-	3V4	5/9	6BJ7	7/-
	U18	6/-	X145	8/-			6BQ7A	8/-
	U25	13/-	Y63	5/-	4C27	35/-	6BR7	9/-
	U26	13/-	Y65	4/-	41)1	4/-	6BW6	7/-
	U27	8/-	Y66	8/-	5A173G	5/-	6C4	2/-
	U52	4/6	Z80011	20/-	5A174G	5/-	6C5G	2/6
	U191	11/6	ZROIC	10/-	5 B251 M		6C5GT	6/-
	P801	17/-	1A3	8/-	5B252M		6C6	4/-
1	UABCS		1A5GT	5/-	5B/253N		BUBG	3/-
Į	UAF42	9/-	1B22	30/-		15/-	6C8G	3/-
ľ	UBC41	6/-	1C5GT	6/-	5B254M		6CH6	4/6
l	UBF80	5/6	1D8GT	6/-	5B255M		6C21	80/-
l	UBF89	6/6	1 E7G	7/6	5R4GY	9/-	6CL6	9/-
l	UBL21	10/-	1F2	3/-	5T4	7/-	6CW4	12/-
ĺ	UCC85	6/6	IG6GT	6/-	5U4G	4/6	6D6	3/-
l	L'CF80	9/6	11.4	2/6	5V4G	8/-	6E5	6/-
ı			m er E nor					. 1

MANY OTHERS IN STOCK include Cathode Ray Tubes and Special Valves, U.K. Orders below &1 P. & P. 1/-; over £1, 2/-; over £3, P. & P. free C.O.D. 3/6 extra. Overseas Postage extra at cost.

H.R.O. SENIOR TABLE MODEL TYPE M. 50 kc/s 30 Mc/s with "S" meter and crystal filter in excellent fully checked and tested condition together with set of 8 general coverage coils and mains P.S.U. 110-220 v. £26.10.0, Carriage and packing 30/-

RACK MODEL also available at the same price.

"S" Meter for H.R.O. Receivers, Brand new £2.10.0. Carriage paid U.K.

CRYSTALS for H.R.O. In original National Union Housing, 25/-. P. & P. 2/-.

VARIOMETER for No. 19 sets, 17/6, P. & P. 3/-.

INSET MICROPHONE for telephone handset 2/6. P. & P. 2/-

2KW ULTRASONIC GENERATOR together with power supply unit for 200-250 v. A.C. Complete two chassis with interconnecting cables. Frequency 37 to 43 kc/s adjusted by fine control. Peak output 12 kw, average output 500 w. Completely new with valves and manual, £65, carriage paid U.K.

A.R.88D, RECEIVERS. Fully reconditioned, £55. Rebuilt model £85. Carriage paid U.K.

SPARES FOR A.R.88D, RECEIVERS. Ask for your needs from our huge selection.

CR 150/6 RECEIVER, 2-32mc/s, in 4 bands, Double conversion. Miniature valves, 8 positions 1st oscillator selector, variable band with 100c-13kc built in calibrator, 4kc bandspread, valve metering and signal Indicator. Noise limiter, £40. Original P.S.U. £7.10.0. Carriage 20/-

BC 221 FREQUENCY METERS. 125-20,000 kc/s-Accuracy 0.01 %. Complete with individual calibration book. Fully tested in as new condition, With headphones, £35. Carriage 10/-.

MAINS P.S.U. for the above, specially built to flt battery compartment, £11.10.0. Carriage 5/-.

MARCONI SIGNAL GENERATOR TYPE TF144G 85 kc/s-25 Mc/s. Excellent laboratory tested condition with all necessary accessories, £45, P. & P. 15/-.

BOONTON STANDARD SIGNAL GENERATOR MODEL 80. Frequency 2-400 Mc/s in six ranges. A.M., 400 and 1,000 c/s. and external modulation. Provision for pulse modulation. Piston type attenuator, 0.1 µV-100mV. Separate meter for modulation level and carrier level. Precision flywheeling, 117v. A.C. input, £95.

SIGNAL GENERATOR TYPE TS 418, Signal frequency 400-1,000 Mc/s, direct calibration. Pulse rate  $40-400 \text{ c} (\times 1 \text{ or } \times 10)$ , pulse delay variable, less than  $3\mu \text{sec to more than } 300\mu \text{sec. Pulse width variable less}$ than 1µsec. to more than 10µsec. Polarity—internal or external sources, positive or negative pulses, AM and CW. Output attenuator 0.2 LV to 200mV. continuously variable, in fully tested condition, £150. Carriage paid. C.R.100 RECEIVER. 60 kc/s-420 kc/s., 500 kc/s., 30 Mc/s. In 6 bands, 2 HF stages, 3 IF stages, AVC on

30 Mc/s. In 6 bands, 2 HF stages, 3 IF stages, AVC on both phone and CW. Excellent condition, correctly tuned and guaranteed, £31. Carriage 30/-. TEST SET TS 125/AP 5 band RF power meter. Compact battery operated, UHF wat also be employed in measuring antenna radiation atterns and standing wave ratios. Freq. 2,400-3,335 Mc/s. Consists of a temperature compensated Thermoster Bridge, a multi-wattmeter and a horn type pick-up antenna, £30, Carriage 10/-.

32/44FT. AERIALS each consisting of ten 3ft., in. dia. tubular screw-in sections, 14ft. (7 section) whip aerial with adaptor to fit the in. rod, insulated base, stay plate and stay assemblies, pegs, reamer, hammer etc. Absolutely brand new and complete ready to erect, in canvas bag, £3.9.6. P. & P. 10/6.

C. RADIO LTD. 170 GOLDHAWK RD., W.12 SHEpherd's Bush 4946

TELEPHONE HANDSET. Standard G.P.O. type; new 12/-. P. & P. 2/-.

AVO ELECTRONIC MULTIMETER TYPE CT 38. AC mains operated 105-125v, & 195-255v, 45-66 c/s. 97 measurement ranges covering DC and AC current, voltage, resistance and power output. Accuracy on DC ranges  $\pm\,2\%$  FSD. Accuracy on AC ranges  $\pm\,3\%$  full FSD at 50 c/s. Ranges: DC volts 250mV-10,000V (10M ohms-110M ohms input resistance) DC current 10µA-25A. Ohms: 0-1,000M ohms. AC volts 100mV-250V (with RF measuring head to 250 Mc/s) AC current—10µA-25A. Power output—50µ W-5W. Automalic movement protection against overload. Meter reverse, balanced measurement facilities. Complete with all accessories. Laboratory tested condition. £42.10.0. Carriage 15/-.

MICOVAC VALVEVOLTMETER BY ELECT-RONIC INSTRUMENTS LTD. AC mains or battery operated. AC and DC voltage from 2-4-2,400v. AC voltages from 20 c/s to 200 Mc/s. Ohms from 0-10M ohms. Meter reverse, balanced measurement facilities. £19, P. & P. 10/-.

HAMMARLUND SP 600-JX RECEIVER. Dualconversion superhet. 540 kc/s to 54 Mc/s in 6 bands. Stability 0.01% or better. In as new, laboratory tested condition. Price on application.

SEMI-AUTOMATIC BATTERY CHARGER"Baby Esstron". Initial charging rate 3.5 amps OC automatically reducing to 1.5 or lower (depending on specific gravity of battery acid). As the battery receives the charge indication lights indicate visually the high current or when incorrectly connected. Meter incorporated. For 6 or 12v batteries. Mains voltage 200/240v AC. Few left to clear at £2. P. & P. 5/-.

TELETYPEWRITER TEST SET IS 659/UG £15. Carriage 10/-

TEST SET CALIBRATION TS 250A. Necessary for repairs and calibration of altimeters £12.10.0. P. & P. 10/-.

Open 9-5.30 p.m. except Thursday 9-1 p.m.

PERSONAL CALLERS WELCOME

#### repairing radio sets

-continued from page 927

respond when the oscillator signal is tuned in. It can then easily be identified. Remember that the oscillator frequency is different by the i.f. from that shown on the tuning scale.

#### LOCAL OSCILLATOR FAULTS

Typical causes of oscillator failure in Fig. 1a are open-circuit R4, open-circuit C5 ...nd/or C10, oscillator switch (S3) trouble and oscillator coil open-circuit or leakage. Old sets which have been used in damp environment or stored for any length of time often develop oscillator coil leakage—coil measurement revealing low Q-factor.

Switch or coil troubles generally affect one waveband, while other faults affect all bands. Remember, too, that shorting or leaky trimmers may affect only one band.

#### BACKGROUND CRACKLES

An oscillator component failing can cause background fizzles and crackles which appear mainly when a station is tuned. A quick check to prove whether the oscillator section is responsible simply amounts to disconnecting the stage h.t. supply or muting the oscillator in some other way (this would be necessary in Fig. 2b to avoid killing the mixer action). Here it would be best to short out L3, while in Fig. 2a disconnecting R4 from the h.t. line would be the best bet.

The set will not receive, of course, but the volume should be fully advanced and lack of background noise now indicates that the oscillator must have been responsible. The high h.f. voltages produced by the oscillator highlight faulty associated parts by causing background noises or, more severe, complete failure. If the background noises persist with the oscillator muted, the trouble lies elsewhere in the set.

If the oscillator is producing noises, each smaller component is best tested in turn by replacement, after first making sure that the frequency-changer (or oscillating mixer) valve is noise-free. It is unlikely that the oscillator coil could be so checked, but if the noise remains after the other parts have been cleared, including wavechange switch sections, trimmers and padders, the coil or transformer should be investigated.

If the oscillator signal is monitored on a second set, as previously explained, any disturbance or crackle on its signal will be heard in the second set. This is a good test for oscillator signal purity.

#### OSCILLATOR INTERMITTENCY

Intermittent oscillator action can result from a low emission frequency-changer, and the l.w. seems first to suffer. The set suddenly cutting off is the symptom, to be restored possibly by switching the set off and then on again quickly or otherwise electrically disturbing the circuits. Tuning quickly from one end to the other of the band may bring the oscillator back on.

Battery and mains/battery portables are so affected by a low emission DK-series valve or by low l.t. voltage. A worn metal h.t. rectifier (on mains) is a frequent cause as this provides the filament current as well as h.t., the former through a ballast resistor. If the DK— filament voltage goes below about 1.2V oscillation ceases, but the actual voltage depends on the emission of the valve.

During periods of electricity power cuts, oscillators of mains/battery sets often fail, restoring when the voltage rises to normal or to that selected by the mains input adjustment. To obtain consistent operation it is sometimes necessary to replace both the valve and the h.t. rectifier.

Low filament voltage can be caused by unbalance of the filament chain, the filaments being series-connected in the mains position. The ballast (series dropper) resistor can increase in value and there can be changes in value of the small resistors shunting the filaments of the various valves. These are used to bypass the anode and screen currents to avoid unbalance of filament chain. Another factor often overlooked is change in filament characteristics of one or more of the valves. This means that low frequency-changer filament voltage could be due to a filament change of other valves on mains.

Front-end troubles are mostly round the oscillator circuits, assuming correct alignment. However, low sensitivity can result from aerial and r.f. tuned circuit faults. After a severe thunderstorm, for instance, local stations may be weak, yet at almost normal volume but with whistles, with the aerial connected to the first grid of the mixer section instead of the aerial socket. This is a sure indication of failed aerial coupling winding (L2, L4 and L6 in Fig. 2a).

#### POOR SENSITIVITY

A fractured ferrite aerial rod in a portable will reduce sensitivity. As a temporary measure use a ceramic cement for repair, making sure fractured ends are pushed *tight* together. This aerial is tuned for maximum sensitivity by sliding the coils along the rod, the inductance of the coils being maximum at centre. This is how the aerial circuit is tuned or trimmed in this type of set.

When aligning, direct connection should never be made to aerial windings, but a very loose coupling to the signal generator should be employed. Wind about 20 turns of wire round a piece of ferrite rod, connect this across the signal generator output and orientate the assembly for signal pickup on the portable under test. Then adjust the aerial tuning.

Fig. 4 shows the front-end of a portable set using a ferrite rod. S1A selects either L1 or L2 for M.W. and L.W., with VC1 the aerial tuning gang section. Notice that the aerial windings, in fact, represent the tuned circuits. The aerial is thus also the tuned front end and it cannot be removed. The other parts will easily be recognised from the previous descriptions of Fig. 2a circuits.

So far nothing has been said about the d.c. conditions of the valves. This is because the signal circuits give most trouble. D.C.-wise it is just a matter of checking h.t. voltage on the anodes and screen grid of the frequency-changer and l.t. voltage across the heater (or filament).

The conductivity of a valve can be checked by

metering the voltage at the cathode with respect to earth line or chassis (positive cathode). This is the volts drop across the cathode resistor, normally about 2 to 5 volts, depending on circuit. Lack of screen voltage would signify either open-circuit feed resistor or short-circuit bypass capacitor (R3 and C5 in Fig. 2a).

Lack of oscillator anode voltage would mean open-circuit R4 or shorting C9 in same circuit, but some circuits use the oscillator coil to feed anode voltage, so coil open-circuit here would cut anode voltage. Zero mixer anode voltage should lead to check of first i.f. transformer primary

winding continuity.

If r.f. stage is fitted; the testing procedures are similar. This stage and most mixers are biased from the a.g.c. line for automatic control of gain (to be dealt with in a subsequent article), the bias being taken to the control grid via a coil winding and series feed resistor, as in Fig. 2a.

#### OSCILLATOR DRIFT

A major trouble in v.h.f. f.m. front-ends is drift in frequency of the oscillator signal. This calls for frequent retuning as the set or tuner warms up. It can be aggravated by poor i.f. channel selectivity (to be considered in a later article), by a faulty frequency changer valve (V2 in Fig. 2b) or by change in value of critical component in oscillator tuned circuit.

Critical components in Fig. 2b are L3, C6, TC1 and C8. Some of these capacitors have a negative temperature co-efficient, meaning that they drop in value with temperature rise. This combats the positive co-efficient of the other capacitors and the coil. Component change here thus demands the correct replacement both in terms of value and temperature co-efficient.

Badly soldered connections in the oscillator, badly fitting valves in their holders and ineffective shield or screening bonding or screw-clamping to main chassis are other factors of poor oscillator stability

at v.h.f

At medium-frequencies, worn or dirty wavechange switch sections disturb oscillator stability and

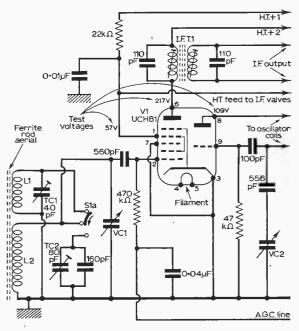


Fig. 4: The front-end section of a battery portable, L1 and L2 being the ferrite rod aerial.

sensitivity and can cause crackles and intermit-5 tency. Electrolube No. 1 should be applied to switch contacts that do not spark, or No. 2 for sparking or arcing contacts (not found on wavechange switches, we hope!). Small sparks, though, can occur on contacts operating pilot bulbs, such as the waveband indicator lamps in Fig. 2a.

Valve holder sockets can be treated successfully with Electrolube No. 1, as also can the sliding elec-

trical parts on tuning capacitors.

Always make sure that the front-end is free from grease and dust accumulations. Keep valve pins clean and treat all switched and plugged contacts with Electrolube or similar cleaner after any service operation.

CONTINUED NEXT MONTH

#### TRANSISTOR PREAMP

-continued from page 907

interesting point about this method of design. You can tear up the characteristic sheets and the tables of figures. Any transistors can be used, the gain will be the same, only the bandwidth will change. If we wanted to be fussy about the design we might ask for details of emitter impedance and feedback resistance, but those seldom appear on the characteristic tables anyway. For anyone using "surplus" transistors, this method of design is perfect. For the record, however, the prototype used OC170's to obtain the gain figures designed for with a bandwidth of over 25Mc/s at the lowest gain setting.

A final note on construction is worth while. I use Veroboard, but I prefer not to use it in the conventional manner which is wasteful and clumsy. I prefer to mount most components with their axes at right angles to the board, as in Fig. 6, and do the construction straight off the circuit diagram.

## ★ components list

	Resis	tors:		Capa	citors:
	R4b		} i watt		100μF 12V electrolytic 3-30pF trimmer 100μF 12V electrolytic 100μF 12V electrolytic 100μF 12V electrolytic sistors:
1	1				

#### Miscellaneous:

One pole three way yaxley—\$1. Single pole single throw switch—\$2. One 9 volt battery type PP3 or similar. Piece of Veroboard 9 holes x 15 holes, see Fig. 6.

NEW BARGAINS

Moving ool meter, 2 tim, thush mounting 5-0-5
MA centre zero. 26/1-each.
Moving ool meter, 2 tim, thush mounting 250-0-250
micro amps centre zero. 29/6 each.
50 ohm 50 watt wire wound pot-meter 3/6 each.
20 K wire wound pot-meter 20 watt type made
by Colvern complete with control knob 10/1-each.
1 mag miniature pot-meter Morganite standard
in spindle 1/1-each. 9/1-pt toosen the standard
in spindle 1/1-each. 9/1-pt toosen
1 mag miniature pot-meter Morganite pre-set
screwiff ver control. 94, each. 3/9-per dozen.
Pre-set 100 K by Welwyn with intricate bakelite
knob. 1/1-each. 9/1-pt dozen.
100 K pot-meter miniature type with double pole
switch and standard din. spindle, by Morganite
2/9-each. 18/1-per dozen.
2/5 K pot-meter standard size with double pole
switch by Egan with full length iin. spindle
3/1-each. 3/6-per dozen.
Blankeistat glass enclosed, normally closed circuit,
will open should blanket overheat. 4/6 each.
Thermal Relay, Can be used to delay the supply
of HT while heaters warm up, or will enable 15
amp loads to be controlled by miniature switches
or relays. Regular list price over 22, price 7/6 each.
Siemens high speed relay. Twin 1000 ohm coils.
Platinum points changeover contacts. Ex equipment 8/6 each.
Electrolytic oondenset 500 MF 50v. working.
5/1-each. 48/1-per dozen.
Waterproof, beating element. 26 yards length.

Electrolytic condenset 500 MF 50v. working. 50-each. 48j-per dozen. Waterproof heating element. 26 yards length, 70 watt. Self regulating temperature control. 10j-post free. Footswitch. Two snap-action switches in metal box with flex Lad. Ideal to control tape-recorder. dark room lamp. etc. 18j6 plus 2/9 postage and

Gark room lamp, etc. 1676 plus 2/5 postage and Insurance.
Toggle Switch Bargain. 10 amp 250 volt normal one hole fitting. 2/9 each or 30/- per dozen.
Electric Look. 24 volt coil, but rewindable to other voltages. 4/6 each.
Compression Trimmers, Twin 100PF. 1/- each. 9/- per dozen.

9]- per dozen.
Miniature Reiay, American makc. 630 ohin coil
20/30 volt operation. 2 pole changeover. 3/- each.
30/- per dozen.

30/- per dozen.
Precision Wheatstone Bridge, Opportunity to build cheaply, 100K wire wound pot. 15 watt rating only 5/Sheet Parolin, Ideal for translator projects. 12
panels each 5 x 8in. 5/3in. PM Loudspeakers, 3 ohm 12/6, 80 ohm 13/6.
Transistor Ferrite Slab Aerial with medium and long wave coils 7/6 each.

Silde Switch, Sub miniature double pole changeover 2/- each. 18/- per dozen.
Magalips (Selsyns) American made transmitter and receiver 27/6 each. Post 4/6 for any one or the pair.

### SEMI-CONDUCTOR BARGAINS

Type		Type		1 Type	
No.	Price	No.	Price	No.	Price
2N 1727	15/-	MAT101	8/6	OC71	3/6
2N1728	10/-	MAT120	7/9	OC72	5/-
2N1742	25/-	MAT121	8/6	OC75	6/-
2N1747	25/-	OA5	5/-	OC76	5/-
2N1748	10/-	OA10	6/-	-OC77	7/-
AC107	9/-	OA47	3/-	OC78	5/-
AC127	9/-	OA70	2/-	OC78D	5/-
ACY17	8/6	OA79	2/6	OC81	5/-
ACY18	5/6	OA81	2/6	OC81D	5/-
ACY19	6/6	OA85	2/6	OC82	5/-
ACY20	5/6	OA90	2/6	OC83	5/-
ACY21	6/-	OA91	2/6	OC84	6/-
ACY22	4/6	OA200	3/3	OC139	8/6
AF114	7/-	OA202	4/3	OC140	12/6
AF115	6/6	OC22	10/-	OC170	5/-
AF116	7/-	OC23	17/6	OC171	6/-
AF117	5/-	OC24	15/-	OC200	9/-
AF118	10/-	OC26	7/6	OC201	12/6
AF139	12/6	OC28	15/-	OC202	13/6
AF186	17/6	OC29	17/6	OC203	12/6
AFZ12	15/-	OC35	12/6	OCP71	15/-
ASZ21	15/-	OC36	15/-	ORP12	8/6
BC107	14/6	OC42	6/6	ORP60	5/-
BY100	4/6	OC44	4/-	SB078	6/6
BYZ13	7/6	OC45	3/6	8B305	8/6
MAT100	7/9	OC70	4/-	SB251	10/-
SCRs (T	HYRIS	TORS)			

8.6.88 (THYRISTORS) 100 v. 1 amp. 6/6, 3 amp. 7/6, 12-amp. 15/-, 400 v. 1 amp. 15/-, 3 amp. 17/6, 5 amp. 22/6, 25 amp. £3, 50 v. 1 amp. 6/6, 3 amp. 7/6, 10 amp. 10/-, 25 amp.

### SILICON RECTIFIERS Tested and guaranteed

750 mA 100v. 1/8 3A 100v. 3/6 10 Amp 100v. 9/6 200v. 1/6 200v. 5/- 200v. 12/6 400v. 3/6 400v. 7/6 400v. 14/6 600v. 9/6

1 Amp 100v. 3/-200v. 4/-400v. 6/-

ortment.

400v. 6/-Sub miniature glass encased—only approx. 3in, long wire ended. 750mA 50v. 1/6 100v. 2/6 200v. 4/6 400v. 6/6

FLUORESCENT LIGHT KITS

# Comprising choke, lampholders, starter and two chrome tube clips 20 watt 19/6. 40 watt 11/6. Super Silent 40 watt 17/6. 80 watt 17/6. 65 watt 19/6. All 4/6 P. & P.

MINIATURE WAFER SWITCHES 4 pole, 2 way—3 pole, 3 way—4 pole, 3 way—2 pole, 4 way—3 pole, 4 way—2 pole, 6 way—1 pole, 12 way. All at 3/6 each. 36/- dozen, your away from

Where postage is not definitely stated as an extra then orders over \$3 are post free. Below \$3 add 2/9.

### HEAT AND LIGHT UNIT

Bring luxury to your bathroom-have comforting heat where you now only have light—all the parts to build a full size (16in. diameter) model are now available—you will build it in an hour—12in. 750 watt circular silica giass encased element—opal bowl for up to 100 watt lamp—non-rust

spun reflector-white enamelled base heat shield--pull switch magnificent unit as sold normally at £4.5.0 only 40/6 plus 7/6 carr and insurance.

### NIM COMPUTER

This computer will play games and do simple tricks and will provide endless amusement as well as education into computerisation. Kit comprises all the components, the printed front panel and full instructions. The box is not included but this can be made very simply from plywood. Price \$4.17.6, plus 3/6 post and urance.



### SUPERTONE G.C.V.

Saves you work— It's partly built

It's partly built
Like its predecessors this latest Companion has full fi performance—such as only a good wooden cabinet and biflux speaker can give, and due to its being partly built you will lave it going in an evening. Note these features:

All Mullard Transistors including 3 x AF117.

Two-tone Cabinet, size 11 x 8 x 3in.
All circuit requirements—Push-pull

- Two-tone Cabinet, size 11 N S x 3in.
  All circuit requirements—Push-pull
  output—A.V.C. and feed back, etc.
  Printed circuit board all wired only connections, e.g. to Volume control—
  W.C. Switch and Tuning Condenser.
  Pre-aligned IF stages complete with full instructions. Price only \$3.19.6
  plus 6/6 post and insurance.

### → THIS MONTH'S SNIP -THE VECTRONOME CAPSTAN DRIVEN TAPE RECORDER



This is a truly portable self-contained instrument with built-in microphone and loudspeaker using a 7 transistor amplifier with P.P. output and suitable amplifier with P.P. output and suitable for operation from mains or by rechargesable batteries. Tape capacity is 25 minutes on easily change spools. A tape position indicator gives quick reference to any part of dictation. Recording level is automatically present unintentional erasures. Tape seed during dictation and can be adjusted to suit operator. Interlock prevents unintentional erasures. Tape speed controlled by fly wheel driven captam. Very portable in neat case with carrying bandle, overall size of which is approximately 64 × 74 × 2m. Price with tape and mains unit but less batteries £9,19.6 (rather less than 1/3 original price). Postage and insurance 7/6. Unused and in perfect working order.

### F.M. TUNER



of exceptional quality giving really fantastic results with virtually no noise. Suitable for mains or britery operation. Of transistors—three IF stages—double tuned discriminator. Complete, new, and built up all ready to work on chassis. Size 6in. x 4in. x 2in. with tuning scale and slow motion drive. A £12.12.0 tuner for only £8.10.0.

		8	
2000	£6	9	в
8000	£7	19	6
AT60	£11	11	0
8P25	£10	9	0

### FINE RECORD PLAYERS ARE GARRARDS

and because they have been making record players for so long, GAR-RARD are your best choice-big range always in stock.

7/6 for post and ins.

LAB80 ..... £25 0 SRP12..... £3 ε 0 Complete with service sheet and tem-

### · 3M SCOTCH TAPE -

brand new, unused and guaranteed perfect and not second in any way-a connolsseur's tape on normal spools and in normal boxes. 5in. 900ft. 11/6 5in. 1,200ft. 16/-7in. 1,800ft. 23/-Long play 5in.

Standard Play 5in. 600ft. 9/-5lin. 900ft. 11/6 7in. 1,200ft. 18/-7in. 1,200ft. 16/-£3 post free otherwise add 2/- post and ins.

NEON MAINS TESTER Good length leads 2/6.

### MAINS TRANSISTOR POWER PACK

Designed to operate transistor sets and amplifiers Déaigine to operace transator seds aux ampiners, Adjustable output 64. 99. 12 voits for up to 500 nA (class B working). Takes the place of any of the following batteries: PPI, PP3, PP4, and others, Ki, and others, Ki, and others, Ki, and others, Ki, and others, the property of the transfer mer-retilier, smooth, and the property of the property of

### HI-FI SPEAKER BARGAIN

12m. High fidelity loudspeaker. High loudspeaker.



### **TUBULAR HEATERS**

New and unused made by G.B.C. rated at 60 watts per ft.—these are ideal in airing cupbwards, bedrooms, offices, stores, greenhouses, etc. curtains or papers can touch them without fear of scorobing or ftre. Supplied complete with fixing brackets and available in the following sizes. Prices which are about 1 of list price includes carriage by B.R.S. 8tt. 30/-; 10ft. 36/-; 12ft. 42/-.
Also in twin assemblies (one pipe above the other) Also in twin assemblies (one pipe above the other) 4ft. 40/-; 5ft. 46/-; 6ft. 52/-.

### 750mW TRANSISTOR AMPLIFIER



4 transis-tors including two in push-pull input for crystal or magnetic microphone or pick-up —feed back loops sitivity

Price 19/6 ost and insurance 2/6. Speakers 3in. 12/6; 5in.

### 13/6; 6 x 4 in. 14/6. PHOTO ELECTRIC KIT

All parts to make light operated switch/burglar alarm/counter, etc. Kit comprises printed circuit, Laminated Boards and chemicals, Latching relay, Infra-red sensitive Photocell and Hood. 2 Transistors, cond. Terminal block. Plastic case. Essential data, circuits and P.C. chassis plans of 10 photo electric d-vices including auto. car parking light, modulated light alarm. Simple invisible ray switch—counter—stray light alarm—warbling tone electronic alarm—projector lamp stabiliser, etc., etc. Only 39/6 plus 2/- post, and insurance.



### 21 kW FAN HEATER

3 heat positions to suit changes in weather: kW. 1½kW and 2½kW; also blows cold for sunmer, has thermostatic safety cut out "Proper" price £5.17.6. Yours for only 23.15.0. Plus 7/5 post and insurance and insurance.

MOVING COIL METER BARGAIN MOVING COIL METER BARGAIN
Panel maters are always being needed and they are
folly costly when you have to buy them in a hurry
—so you should take advantage of this offer:
2in, moving coil flush mounting meters only 5/8.
These are actually R.F. meters and cost about £3
each but if you don't want them for R.F. then all
you have to do is to remove the thermocouple and
you will have a 2-3 mA. meter which you can
make into almost anything by adding shunts or
series resistor. These are ex-government, of course. series resistor. These are ex-government, of course.



PP3 Eliminator—play your pocket radio from the mainal Save &s. Complete component kit comprises de rectifiers—mains dropper resistances, smoothing condenser and instructions. Only 6/6 + 1/- post.



### Be first this year SEED AND PLANT RAISING

Soil heating wire and transformer. Suitable for standard size garden frame, plus 3/6 post and ins. 19/6

Wall Mounting Thermostat

By Satchwell, intended for use to control tubular or any type of space heaters indoors or in a greenhouse—adjustable over 40/80 complete with mounting screws, 29/6, plus post 2/9 (normal price is at least twice this).

### ELECTRONICS (CROYDON) LIMITED

(Dept. P. W.) 102/3 TAMWORTH RD., CROYDON, SURREY (Opp. W. Croydon Stn.) also at 266 LONDON ROAD, CROYDON, SURREY



Photograph shows actual size of Sinclair Micromalic

MEASURES ONLY 14/5in. x 13/10in. x 1/2in.

**BEAUTIFULLY STYLED CASE** 

POLISHED ALUMINIUM

RONT PANEL

CALIBRATED SPUN ALUMINIUM **FUNING DIAL**  AMAZING POWER, RANGE AND SENSITIVITY

**NEW CIRCUITRY** 

BANDSPREAD TUNING PLUS

5 YEAR GUARANTEE

# **6 STAGE TRANSISTOR MICRO POCKET RECEIVER**

# now in the best kit pack ever made available to constructors

Now when you buy your Sinclair Micromatic Kit, you see every component instantly in the new sealed polystyrene Kit pack. Never before yourself at once that every component is in its proper place in the new case made and shaped to take specially the micromatic kit. Your Micromatic kit does not cost you a penny more gantly presented. Your Micromatic reaches you factory fresh and guaranteed. Check for in the history of radio has any Kit been so ele-

bought this way. Such is the appearance and design that you will want to build and use one conventional radios. In fact, your Micromatic will virtually play anywhere. It is also available performance of this brilliant new Sinclair immediately. There is no other set in the world as small, efficient and dependable as this. grammes is often much easier than with larger Reception both of home and overseas

# *TECHNICAL DESCRIPTION*

The Sinciair Micromatic is housed in a neat plastic case with attractive aluminium frcn! panel and aluminium Luning dial to match, calibrated in metres and kc|s.

Special Sinclair transistors are employed in a six-stage circuit of exceptional power and sensitivity. Two stages of powerful R.F. amplification are followed by a double diode detector from which the signal tuned in is passed to a high gain three stage audio amplifier. Automatic Gain Control counteracts fading from distant stations. The set is powered by two Mailony ZM,312 Cells obtainable from radio shops, Boots Chemists, etc., for 1/1 each. They give approximately 70 firs, working life. Inserting the earpiece plug switches the set on, withdrawing it switches off. Complete kill of parts including lightweight earpiece, Instituctions and solder.

SINCLAIR MICROMATIC, ready built, tested and guaranteed, with earpiece, complete in presentation case





22 NEWMARKET ROAD, CAMBRIDGE SINCLAIR RADIONICS LTD.,

SINCLAIR DESIGNS APPEAR ORDER FORM AND Telephone: 52996 (STD Code OCA3)



# SINCLAIR STEREO 25 DE-LUXE PRE-AMP

THE SINCLAIR STEREO 25 has been designed specially to ensure the highest possible standards of reproduction when used with two Z.12s or any other first class stereo power amplifier. Best possible components are used in the construction of this superb unit, whilst its appearance reflects the professional elegance characteristics of all Sinclair designs in hi-fi, radio and TV. The front panel of the Stereo 25 is in solid brushed and polished aluminium with beautifully styled solid aluminium control knobs. Mounting the unit is simple, and power is conveniently obtainable from the Sinclair PZ.3 which can also be used to supply two Z.12s to make a complete stereo assembly. Hi-fi enthusiasts seeking the ultimate in domestic listening will find all they want from this combination of Sinclair units. With a Micro-FM for tuner, they will have an installation to compare favourably with anything costing from four to five times as much.

### FOR USE WITH ANY GOOD STEREO SYSTEM

TECHNICAL SPECIFICATIONS Performance figures obtained u. Stereo 25, two Z.12s and a PZ.3.

SENSITIVITY for 10 Into 1.5 ohms load per channel. MIc.-2 mV into 50K ohms.

MIC.—2 ITV INto SUN UNIOS.
PICK-Up—3 ITV INto 50K ohms.
Radio—20ITV Into 4.7K ohms.
FREQUENCY RESPONSE
(Mic. and Radio)—25 c/s to 30 kc/s ± 1dB extending to 100 kc/s ± 3dB.

MEQUALISATION - Correct to within ± 1dB on RIAA curve from 50 c/s to 20 kc/s.

TONE CONTROLS

Treble +12dB to -10dB at 10 kc/s.
Bass +15dB to -12dB at 100 c/s. SIZE-6in. x 2in. x 2in. overall, plus knobs.

FINISH - Front panel sectioned In brushed and polished solid aluminium with solid aluminium knobs Black flouring on front panel.

BUILT. TESTED AND GUARANTEED

radio I was

assemble

complete

it

"Although novice to able to (Micro-FM) without undue difficulty thanks to your clear and lucid instructions. I receive all B.B.C. programmes etc.

very strongly." H.T., Warrington, Lancs more sensitive (Micro-FM) than many

commercial models." M.M., New Romney, Kent Z.12 received in perfect order. It is wonderful to hear records

properly. J. de H.S., London, N.2 consider your after service is excellent. I wish very much that other suppliers treated customers in the way you do. I have tried out the Micro-FM with the Z.12 and my Quad am very speaker and pleased with the results.

H.A., London., N.6

FULL SERVICE FACILITIES AVAILABLE TO ALL SINCLAIR CUSTOMERS

7 TRANSISTORS

NO ALIGNING

PULSE COUNTING

DISCRIMINATOR

A.F.C.

TUNES 88-108Mc/s



This unique, superbly engineered FM superhet is the only set in the world which can be used both as an FM tuner and an independent FM pocket receiver just whenever you wish. Problems of alignment have been completely eliminated making the Micro-FM ready for use the moment you have built it. The pulse counting discriminator ensures best possible audio quality; sensitivity is such that the telescopic aerial included with the kit assures good reception in all but the very poorest reception areas. The Sinclair Micro-FM will give you all you want in FM reception and the satisfaction of building a unique design that will save you pounds.

MICRO


FM superhet using 7 transistors and 2 diodes. The R.F. amplifler is followed by a self-oscillating mixer and three stages of I.F. amplification which dispense with I.F. transformers and all problems of alignment. The final I.F. ampliffer produces a square wave which is converted to produce the original modulation exactly. A pulse counting discriminator ensures better audio quality. One output is for feeding to amplifier or recorder and the other enables the Micro-FM to be used as an independent self-contained pocket portable. A.F.C. "locks" programme tuned in. Signal to noise ratio 30dB at 30 microseconds

Complete kit, including transistors, case, aerial,



SINCLAIR RADIONICS LTD, 22 Newmarket Rd., CAMBRIDGE

Telephone 52996 (STD Code OCA3)




# SINCLAIR Z.12

# COMBINED 12 WATT HIGH FIDELITY AMPLIFIER AND PRE-AMP

12 WATTS R.M.S. OUTPUT

8 TRANSISTOR CIRCUIT WITH CLASS B ULTRALINEAR OUTPUT

IDEAL FOR HI-FI (STEREO OR MONO) CAR RADIO, ELECTRIC GUITAR, P.A., INTERCOM, ETC.



The amazing adaptability and rugged construction of this very powerful and exceptionally compact amplifier make it possible to use just one type of unit with outstanding success in an unusually wide variety of applications. Eight special H.F. transistors are used in a highly original circuit to achieve the characteristics demanded of any quality amplifier irrespective of price, yet this Sinclair unit costs well under £5, including its own integrated pre-amplifier. The Z.12 accepts radio, microphone and pick-up inputs. Detailed instructions for connecting

these in mono and stereo are given in the manual supplied with every unit. A number of different control networks are also shown. The Z.12 will operate efficiently from any supply between 6 and 20 V. d.c. making it very convenient to run the amplifier from a car battery. Where it is required to run the Z.12 from mains supply, the PZ.3 is recommended. Those wishing to have a ready made pre-amp control unit can feed inputs via the Stereo 25 which, with two Z.12s, will provide the finest stereophonic hi-fi possible—and the saving in cost is fantastic.

### PZ.3 MAINS POWER SUPPLY UNIT

This special power supply unit uses advanced fransistorised circuitry to achieve exceptionally good smoothing. Ripple is a parely measurable 0.05 V. The PZ.3 will power two Z.12s and a Stereo 25 with ease.

### **TECHNICAL SPECIFICATIONS**

- Size 3 in. × 1¾in. × 1¼in.
- Class "B" ultralinear output.
- RESPONSE 15-50,000c/s ± 1dB.
- **B** Suitable for 3, 7·5 or 15 $\Omega$  speakers. Two 3 $\Omega$  speakers may be used in parallel.
- INPUT—2mV into 2kΩ.
- **WOUTPUT**—12 watts R.M.S. continuous sine wave (24 w. peak); 15 watts music power (30 w. peak).
- Signal to noise ratio better than 60dB.
- Quiescent current consumption—15mA


Built, tested and guaranteed. Ready for immediate use. With Z.12 manual.

89'6

### YOUR SINCLAIR GUARANTEE

If you are not completely satisfied when you receive your purchase from us, your money will be refunded at once in full and without question.

If you prefer not to cut this page, please quote PW.467 when writing your order.



то.	SINCLAIR	RADIONICS	LTD	22	NEWMARKET	ROAD	CAMBRIDGE
IU.	SHIGEAIN	RADIONICS	CID.,	22	MEVVIOLATINE	NOAD,	CAMBILIDGE

Please send items detailed below:

For which I enclose cash/cheque/money order

NAME
ADDRESS

PW 467





Magnificent 'Continental' Stereophonic Radio-Magnificent 'Continental' Stereophonic Radio-gram Chassis with plano key switches, built-in ferrite rod aerial. Comes complete with two 10' elliptical loudspeakers, plus a mono/stereo 4-speed automatic record changer. Complete 29 gns. (Units available separately if required. Chassis only, 21 gns.).

Special terms available of £10.6.6 deposit followed by 18 monthly payments of £1.7.3 (total H.P. of £34.17.0)+15/- P. & P. Send £11.1.6 now





The Imperial Stereophonic 4 wavehand chassis has the most advanced specifications yet offered in this country. There is a built-in ferrite rod aerial. seven plano key buttons, controlling mono/stereo selection, GramLong-Medium-Short-FM-ON/OFF. The unit comes complete with two 10" elliptical loudspeakers plus a mono/stereo 4 speed automatic record changer. Complete £41.9.6. Chassis only, 291 ons.

Special terms available of £13.16.6 deposit followed by 24 monthly payments of £1.8.10 (total H.P. £48.8.6) +17/6 P. & P. Send £14.14.0





This most advanced radiogram chassis with automatic push button selection covers short, medium and long wavebands plus V.H.F./F.M. Offered complete with 2 10 x 6 speakers 4 speed Stereo/Mono autochanger only £35.19.6. Chassis only, 25½ gns. Special terms available of £12 deposit followed by 18 monthly payments of £1.11.7. (total H.P. £40.8.6) +15/- P. & P. Send £12,15.0 now.

All Lewis Radio equipment including valves arefully guaranteed for one year free of charge. Send your cheque or P.O. today while stocks last to Dept. P.47.



### **ELECTRONICS GALORE!** IN THE NEW dca CATALOGUE

THE CONVENIENT WAY TO SHOP FOR ALL YOUR ELECTRONIC NEEDS.

EVERYTHING FROM SINGLE COM-PONENTS TO COMPLETE EQUIP-MENT ALL AT BEST VALUE PRICES.

SEND 1/6d, NOW FOR YOUR COPY TO:-

Dept. PW/4

dca ELECTRONICS LIMITED 28 UXBRIDGE RD., EALING, W.5

### VALVES!

Guaranteed Set Tested 24-HOUR SERVICE

1 R5	5/-	DK91	5/-	EF86	6/-	PY80	4/9
185	3/9	DK96	6/3	EF89	4/9	PY81	5/-
1T4	2/9	DL33	6/6	EL33	6/8	PY82	4/9
384	4/3	DL35	4/9	EL41	8/-	PY83	5/3
3V4	5/-	DL92	4/3	FL84	4/8	PY800	5/11
5V4G	7/9	DL94	5/-	EY51	5/11	R19	6/6
6F1	6/3	DL96	5/11	EY86	5/8	U25	8/9
6K7G	1/3	DY86	6/3	EZ40	5/6	U26	8/6
6K8G	3/3	DY87	6/3	EZ80	3/6	U191	10/-
6L18	7/3	EABC8		EZ81	4/3	U301	11/6
6V6G	3/-	EAF42	7/-	GZ32	8/9	U801	16/-
10C2	11/3	EBC41	6/6	KT61	6/3	UABC9	
10F1	9/6	EBF80	5/9	N78	14/6	UAF42	
10P13	8/3	EBF89	5/9	PCC84	5/8	UBC41	6/6
20F2	10/3	ECC81	3/3	PCC89	9/9	UBF89	5/9
20P1	8/9	ECC82	4/6	PCF80	8/3	UCC84	7/9
20P3	8/9	ECC83	4/6	PCF82	5/9	UCC85	8/-
20P4	12/6	ECC85	5/3	PCL82	6/8	UCF80	8/-
30F5	9/9	ECH35	5/9	PCL83	8/3	UCH42	8/6
30P4	11/6	ECH42	8/9	PCL84	7/3	UCH81	5/9
30P19	11/6	ECH81	5/-	PCL85	7/9	UCL82	6/9
DAC32	6/9	ECL80	5/9	PL36	9/-	UCL83	8/6
DAF91	3/9	ECL82	6/-	PL81	6/3	UF41	7/9
DAF96	5/11	ECL86	7/6	PL82	6/9	UF89	5/6
DF33	7/6	EF39	3/6	PL83	5/11	UL41	7/9
DF91	2/9	EF41	5/9	PL84	6/-	UL84	5/8
DF96	5/11	EF80	4/8	PY32	8/8	UY41	4/9
DK32	7/-	EF85	5/-	PY33	8/8	UY85	4/9

Postage on 1 valve 9d. extra. On 2 valves or more. postage 6d. per valve extra. Any parcel insured against damage in transit 6d extra. Office address, no callers.

### GERALD BERNARD

83 OSBALDESTON ROAD STOKE NEWINGTON LONDON N.16



LISTEN TO THE WORLD on TELSTAR our



1-VALVE SHORT WAVE RADIO

Receives speech and music from a 11 over the world. Price includes valve and one coll covering 40-100 metres. Can be extended to cover 10-100 metres. Can be converted to 2 or 3 valve and allmains speaker use.

Total building costs

All parts available separately.

### RADIO -POCKET

Covers Medium waveband. No batteries needed. Complete with earpiece.
Only 12/6 P. & P. 2/-



### MAINS POWER PACKS

The ideal economical and safe way of running any Transistor Radio. Record Player, Tape Recorder. Amplifier, etc. from A.C. Mains. The MAJOR "Power Plus" for 9v. 74v.; Single Output. P. & P. 2/6 39/6 For 9v. 4 9v.; 6 v. + 6 v.; 44v. Two separate outputs. P. & P. 2/6 42/6 Please state outputs required
The BIJOU "Power Plus", For the smaller set using PP3 type battery. 17/6 P. & P. 2/6 P. & P. 2/6 All units are completely isolated from mains by double wound transformer ensuring 100% safety.

### EASY TO BUILD SETS FOR THE CONSTRUCTOR

Crystal Radio with case. 8/6

3-Transistor Set with speaker 37/6

M.W. Tape Tuner for your recorder 20/-Supplied with easy to follow instructions. All parts available separately.

R.C.S. PRODUCTS (RADIO) LTD. (Dept. P.W.), 11 Oliver Road, London, E.17

### TV FAULT FINDING 405 & 625 lines profusely illustrated

Revised & Enlarged Edition

by J. R. Davies

8/6

Postage 9d.

RADIO VALVE DATA, 8th edition. Compiled by "W.W." 9/6. Postage 1/-. TRANSISTOR POCKET BOOK, by R. G. Hibberd. 25/-. Postage 1/-. RAPID SERVICING OF TRANSISTOR EQUIPMENT, by G. J. King. 30/-. Postage 1/-.

AMATEUR RADIO CALL BOOK, 1967 edition, by R.S.G.B. 6/-. Postage 9d.

TAPE RECORDER SERVICING MANUAL, by H. W. Hellyer. 63/-. Postage 2/6.

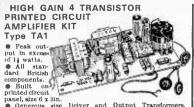
ELECTRONIC ORGAN HANDBOOK, by H. E. Anderson. 35/-. Postage 1/-. OUTLINE OF RADIO AND TELE-VISION, by J. P. Hawker. 30/-. Postage 2/-.

### THE MODERN BOOK

BRITAIN'S LARGEST STOCKISTS

British and American Technical Books 19-21 PRAED STREET

> LONDON W.2. Phone: PADdington 4185



Built on printed circuit printed circuit printed circuit printed circuit panel, size 6 x 3in.

Generous size Driver and Output Transformers.

Output transformer tapped for 3 ohm and 18 ohm speakers. Translstors (GET 114 or 81 Mullard OCS1) and matched pair of OCS1 olp). 9 voit operation.

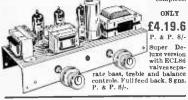
Everything supplied, wire, battery clips, solder, etc.

Comprehensive easy to follow instructions and circuit diagram 1/8. (Free with Kit). All parts sold separately.

SPECIAL PRICE 45/-, P. & P. 3/-. Also ready built and tested, 52/6, P. & P. 3/-. A pair of TAls are ideal for stereo.

STEREO AMPLIFIER

Incorporating Incorporating 2 ECL86s and 1 EZ80, heavy duty, double wound mains transformer. Output 4 watts per channel. Full tone and volume controls. Absolutely



### 6 TRANSISTOR AND DIODE SUPERHET

A first-class 2 waveland transistor superhet. © Printed circuit panel (size 8½ x 2½in.), © 3 pre-aligned IF transformers. © High-gain Ferrite Rod Aerial. © All First-grade transistors. © Car aerial winding. © Pushpull output & All parts supplied with simple instructions. All parts sold separately, Set of parts if purchased at one time ONLY 24.5.0, P. & P. 2/6 (Circuit diagram 2/-Free with set of parts.)

35 OHM SPEAKERS

Suitable for use with above. 2in. Goodmans. Ideal replacement for most pocket portables, 8/6; 3½in. 12/6; 7 x 4in., 21/-; P. & P. 2/- per speaker.

Portable CABINET

Size approx. 94 x 64 x 34in. Suitable for above using 34in. speaker, 25/-, P. & P. 2/6.

COIL AND TRANSFORMER SET

FOR TRANSISTOR SUPERHET

3 IF transformers one oscillator coil one driver transformer and wound Ferrite aerial (med. long and carearial coupling), 33/8 complete post 2/-, 3 transistor printed circuit board to match 8/8. Post 1/-. Circuit diagram 1/6 extra.

MINIATURE PRECISION AIR-SPACED TWO GANG TUNING CONDENSER, 176+176 p.F. slze 1½ w x ½ d x 1½ h with vanes open. Built in trimmers 5/-, P. & P. 1/-

BRAND NEW TRANSISTOR BARGAINS

GET 15 (Matched Pair) 15/-; V15/10p, 10/-; OC71 5/-; OC76 6/-; AF117 7/6. Set of Mullard 6 transistors OC44, 2—OC45 OC81D matched pair OC81 25/-, ORP12 Cadmium Sulphide Cell 10/6.

Cell 10/6.

PXA101 6/6; XA103 6/6.

F.I. Pack; 1—PXA102 Mixer; 2—PXA101 1.P. Amp. (Equiv. OC44 and OC45)

R.F. 2. Pack; 2—PXA101 1.F. 1—PXA102 Occ.1— PXA102 Mixer 12/6 Lt. 6 Pack: Consisting of PXB113 Driver Matched pale PX171 mounted complete with heat sinks (Equiv. OCS1D and OCS1) 12/6 ALL TRANSISTORS POST FREE.

### TAPE DECKS

B.S.R. MONARDECK (Single speed) 3½in. per sec., simple control, uses 5½in. spools, 26.15.0 pius 7/8 carr. and ins. (Tapes extra.) ins. (Tapes extra).

LATEST COLLARO MAGNAVOX 363 TAPE DECK
DE LUXE. Three speeds, 2 track, takes up to 7in. spools.

10 gns. Plus 7/6 Carr. & ins. on each (Tapes extra).

PORTABLE TAPE RECORDER CASE Beautifully made and expensively finished in dark grey heavy grade rexine. Satin Chrome metal grille front and chrome fittings. Speaker aperture 9" x 4". Overall size 13\footnote{1}" w x 15" d. x 7\footnote{1}" h. Will take as standard tape deck or single record player. Limited number only. Worth at least 35, OUR PRICE 49/6. P. & P. 8/6. Frand new and unused.

ACOS CRYSTAL MIKES. High imp. For desk or hand use, High sensitivity, 18/6, P. & P. 1/6.
TSL CRYSTAL STICK MIKE. Listed at 45/-, Our price 18/6, P. & P. 1/6.

QUALITY RECORD PLAYER AMPLIFIER A top-quality record player amplifier employing heavy duty double wound mains transformer, ECC83, EL84, EZ80 valves, Separate Bass, Treble and Volume controls. Complete with output transformer matched for 3 peaker. Size 7in. w. x 3in. d. x 6in. h. Ready built nd tested. PRICE 69/6. P. & P. 6/-. LEO AVAILABLE mounted on board with out-

and tested. PRICE 0970. F. & F. 07-8

ALSO AVAILABLE mounted on board with output transformer and speaker ready to fit into cabinet below. PRICE 89/6. P. & P. 7/6.

### DE-LUXE QUALITY PORTABLE R/P CABINET

Uncut motor board size 14½ x 12in. Clearance 2in. below, 5½in. above. Will take above amplifier and any B.S.R. or Garrard Autochanger or Single Player Unit (except AT60 and SP25) Size 18 x 15 x 8in. Price 23.9.6. Carr. 9/6.

### 4-SPEED PLAYER UNIT BARGAINS All brand new in maker's original packing. SINGLE PLAYERS

**BRAND NEW CARTRIDGE BARGAINS!** ACOS GP87-1. Mono complete. List price 21/-. Our price 13/6, P. & P. 1/-.

BRAND NEW 3 OHM LOUDSPEAKERS

5in, 12/6; 6;in., 15/-; 8in, 21/-; 10in, 25/-; 7in, x 4in, 15/-; 10in, x 6in., 26/-.
15/-; 10in, x 6in., 26/-.
E.M.I. 8' x 5' with high flux magnet, 21/-.
E.M.I. 13‡ x 8in, with high flux ceramic magnet, 42/-.
(15 ohm, 45/-), P. & P. 5' 2/-, 6‡' & 8' 2/6. 10' & 12' 3/6 per speaker.

SPECIAL OFFER!

Limited number of 12in. 10 watt "R.A." Speakers: 3 ohm 25/-; 15 ohm, 27/6. P. & P. 3/6.

E.M.I. PLASTIC CONED TWEETERS. 24° 3 ohm. Limited number 12/6 each. P. & P. 1/6. BRAND NEW HEAVY DUTY 12in. SPEAKERS Response 45 c/s-13 Kc/s. 14in. voice coil. Available in 3 or 15 ohms. Guaranteed full 15 watts British rating. Heavy cast aluminium frame. These are current production by world famous maker and as they are offered well below list price we are not permitted to disclose the name. LIMITEI) NUMBER ONLY. UNREPEATABLE at 89/6 P. & P. 5/- Also 25 watt Guitar Model available at 25.5.0, And 35 watt Guitar Model 28.8.0.

VYNAIR AND REXINE SPEAKER AND CABINET FABRICS. Approx. 54in. white. Usually 35/- yard. OUR PRICE 13/6 per yard length. P. & P. 2/6 (min. one yd.) 8.A.E. for samples.

SPECIAL OFFER!
GENUINE HIGH QUALITY TYGAN FABRIC.
48in. wide. Our price 10/- per foot run. P. & P. 1/6.
30/- per yard run. P. & P. 2/6.

SEMI SHROUDED DROP THRO' MAINS TRANS-FORMER, Tapped pri 200/250 v. Sec. 300-0-300 v. at 110mA. and 6.3 v. at 3 amp. (E/8 screen). Stack size 31 x 3½ x1½ in. 30/-. P. & F. 3/6.

MAINS TRANSFORMER, For Transistor power supplies. Pri. 200/240v. Sec. 9-0-9v. at 500mA. 11/-. P. & P. 2/6.

MAINS TRANSFORMER, For transistor power supplies. Tapped pri 200-250v. Sec. 40-0-40 at 1 amp (with electrostatic screen) and 6.3v at .5 amp for dial lamps etc. Drop thro mounting. Stack size 1½ x 3½ x 3½ x 27/6. P. & P. 4/6.

MATCHED PAIR OF 24 WATT TRANSISTOR DRIVER AND OUTPUT TRANSFORMERS, Stack size 1½ x 1½ x ½ in. Output trans. tapped for 3 ohm and 15 ohm output. 10/-pair pius 2/--P. & F. 3.

7-10 watt OUTPUT TRANSFORMERS to match pair of ECL 86% in push-pull to 3 ohm output. ONLY 11/-, P. & P. 2/6.

### WELL-KNOWN MAKERS SURPLUST ONE TRANSISTOR PRE-AMP

Suitable for use with Medium or High Impedance mikes, guitars, gram pickups, tape decks etc; For operation from 200/900 volt H. T. rail or 9 volt battery. Gain approx 14:1. Fully isolated input by Mu-Metal screened transformer. Size 4\footnote{2}" \times 1" \times 1". Ready built complete with full circuit diagram and instructions. ONLY 15/s. Post free.

Dual Purpose Bulk Tape Eraser and Tape Head Demagnetizer, 35/-, P. & P. 3/-.

TWIN TELESCOPIC AERIAL. Comprising two 3-section heavily chromed rods. Closed 12-in, each extending to 32in. Completely adjustable from vertical to horizontal. Supplied complete with universal mounting bracket, coax lead and plug. Suitable for F.M. or TV. 12/6. P.  $\Delta$  P. 2/6.

### SPECIAL HARVERSON OFFER!



FM/AM TUNER HEAD

FM/AM TUNER HEAD
Beautifully designed and precision engineered by Dormer and Warlsworth Ltd. Supplied ready fitted with twin .0005 tuning condenser for AM connection. Prealigned FM section covers 86-102 Mc/s. Complete with ECCS5 (6L12) valve and full circuit diagram of tuner head. Another special bulk purchase enables us to offer these at 27/6 each. P. & P. 3/-. Order quicklyl Limited number also available with precision geared 3:1 reduction drive, 30/-. P. & P. 3/-.

MATCHED PAIR AM/FM I.F.'s

Comprising 1st 1.F. and 2nd 1.F. discriminator (465kc/s/10.7Mc/s). Size 1 x 1½ x 2½in. high. Will match above tuner head. 11/- pair. P. & P. 2/-.

SPECIAL PURCHASE! TURRET TUNERS By famous maker. Brand new and unused. Complete with PCC84 and PCF80 valves 34-38 Mc/s IF. Biscuits for Channel 1 to 5 and 8 and 9. Circuit diagram supplied. ONLY 25/- each. P. & P. 3/9.

GORLER F.M. TUNER HEAD 88-100, Mc/s 10.7 Mc/s 1.F., 18/-, plus 2/- P. & P. (ECC85 valve 8/6 extra).

### 3-VALVE AUDIO AMPLIFIER MODEL HA34

Designed for Hi-Fi reproduction of records. A.C. Mains operation. Ready built on plated heavy gauge metal chassis, size 7 jim. w. x iin. d. x 4 lin. b. incorporate ECCS, ELS4, EAS, EAS, valves. Heavy duty, double wound mains transformer matched for 3 ohm speaker, separate Bass, Treble and volume controls. Negative feedback line. Output 4\text{ watus. Front panel can be detarhed and leads extended for remote mounting of controls.

controls.
The HA34 has been specially dealgned for us and our quantity order enables us to offer them complete with knobs, valves, etc., wired and tested for only P. & P. 6/-.

### HSL 'FOUR' AMPLIFIER KIT A.C. Mains 200/250v., 4 watt, using ECC83, EL84, EZ80 valves.



A.C. Mains 200/2501. 4 wat, using EUS3, ELS4, EZS6

• Heavy duty double wound mains transformer with electrostatic screen.

• Separate Bass, Trebie and Volume controls, giving fully variable boost and cut with minimum insertion toos, one over 2 stages ensures high compover 2 stages ensures high compounts and valves are builtable for use with guitar, microphone or record player. • Provision for remote mounting of controls or direction chassis. • O Chassis size only 74in. wide x 4in. deep. Overall height 44in.

• All components and valves are brand new. • Very clear and concise instructions enable even the inexperience damateur to construct with 100% success. • Supplied complete with valves, output transformer (3 ohms only), screened lead, wire, units, bolts, solder etc. (No extras to buy.) PRICE 79/8. P. & P. 6/9.

Comprehensive circuit diagram, practical layout and parts list 2/6 (free with kit).

This kit although similar in appearance to HA34 employs entirely different and advanced circuitry.

### 10/14 WATT HI-FI AMPLIFIER KIT

A Stylishly fin-ished monaural amplifier with an output of 14 watts

ampliner with an output of 14 watts from 2 E1.84s in push-pull. Super reproduction of both music and speech, with negligible hum. Separate inputs for mike and gram allow records and announcements to follow each other. Fully shrouded section wound output transformer to match 3-150 speaker and 2 independent object to make 3.50 speaker and 2 ind

NEON A.C. MAINS INDICATOR. For panel mounting, cut out size 1½ x \(\frac{1}{2}\) x \(\frac{1}{2}\) x \(\frac{1}{2}\) t, deep inc. terminal. White case with lens giving brighter light. For mains 200/250v. 2/6 each. P.P., 6d. (6 or more post free).

Open all day Saturday

Early closing Wed. 1 p.m. A few minutes from South Wimbledon Tube Station.

HARVERSON SURPLUS CO. LTD. 170 HIGH ST., MERTON, S.W.19 CHErrywood 3985 SEND STAMPED ADDRESSED ENVELOPE WITH ALL ENQUIRIES

(Please write clearly) PLEASE NOTE: P. & P. CHARGES QUOTED APPLY TO U.K. ONLY P. & P. ON OVERSEAS ORDERS CHARGED EXTRA.

# Practical Wireless Classified Advertisements

The pre-paid rate for classified advertisements is 1/6d. per word (minimum order 18/-), box number 1/6d. extra. Semi-displayed setting £4. 12s. 6d. per single column inch. All cheques, postal orders, etc., to be made payable to PRACTICAL WIRELESS and crossed "Lloyds Bank Ltd." Treasury notes should always be sent registered post. Advertisements, together with remittance, should be sent to the Advertisement Manager, PRACTICAL WIRELESS, George Newnes Ltd., Tower House, Southampton Street, London, WC2, for insertion in the next available issue.

### **METAL WORK**

METAL WORK: All types cabinets, chassis racks, etc., to your specifications. PHILPOTTS METAL WORKS LTD. Chapman Street, Loughborough.

### SITUATIONS VACANT

ALDERMASTON COURT POSTAL TRAINING for B.Sc. (Eng) Part I., A.M.I.E.R.E., A.M.S.E., City & Guilds, G.C.E., etc. prepares you privately for high pay and security as Technician or Technologist. Thousands of passes. For details of Exams & Courses in all branches of Engineering, Building, Electronics, etc. (including latest information on C.Eng.), write for 132-page handbook—FREE. Please state interest. BRITISH INSTITUTE OF ENGINEERING TECHNOLOGY, (Dept. 169K.), Aldermaston Court, Aldermaston, Berks.

RADIO & TV Exam. and Courses by Britain's finest Home-study School. Coaching for Brit.I.R.E., City & Guilds Amateur's Licence, R.T.E.B., P.M.G. Cert., etc. FREE brochure from BRITISH NATIONAL RADIO SCHOOL, Russell Street, Reading.

### RADIO TECHNICIANS

A number of suitably qualified candidates are required for permanent and pensionable employment (mostly in Cheltenham, but from time to time there are some vacancies in other parts of the UK, including London). There are also opportunities for service abroad.

Applicants must be 19 or over and be familiar with the use of Test Gear, and have had practical Radio/Electronic workshop experience. Preference will be given to candidates who can offer "O" level GCE passes in English Language, Maths and/or Physics, or hold the City and Guilds Telecommunications Technician Intermediate Certificate or equivalent technical qualifications.

Pay according to age, e.g. at 19—£747, at 25—£962 (highest age pay on entry) rising by four annual increments to £1,104.

Prospects of promotion to grades in salary range £1,032-£1,691. There are a few posts carrying higher salaries.

Annual Leave allowance of 3 weeks 3 days rising to 4 weeks 2 days. Normal Civil Service sick leave regulations apply.

Application forms available from:

Recruitment Officer (RT), Government Communications Headquarters Oakley, Priors Road CHELTENHAM, Glos.

### SITUATIONS VACANT

(continued)

TV and Radio, City & Guilds, R.T.E.B., Certs., etc. on 'Satisfaction or Refund of Fee' terms. Thousands of passes. For full details of exams and home training Courses (including practical equipment) in all branches of Radio, TV, Electronics, etc. write for 132-page handbook — FREE. Please state subject. BRITISH INSTITUTE OF ENGINEERING TECHNOLOGY. (Dept. 137K), Aldermaston Court, Aldermaston, Berks.

### UNIVERSITY OF ST. ANDREWS

### **Electronics Technician**

Applications are invited for the post of ELECTRONICS TECHNICIAN in the Department of Physics, University of St. Andrews. The work will entail construction of research apparatus, maintenance of commercial equipment, etc. A fully equipped electronics laboratory is available. Salary Scale £683-£968, with supplement of £50 for certain qualifications. It is intended to make the appointment in the upper range of the scale. The appointment will be initially for a period of three years. Applications, with the name of a referce, should be made to the Secretary, University of St. Andrews, College Gate, St. Andrews, Fife, before 18th March 1967.

### **EDUCATIONAL**

RADIO OFFICER training courses. Write: Principal, Newport and Monmouthshire College of Technology, Newport, Mon.

I.E.R.E., City & Guilds and R.T.E.B. exams. Specialised ICS home-study course will ensure success. For details of wide range of exam. and diploma courses in Radio, T.V. & Electronics, also new practical courses with kits, write to: ICS (Dept. 542), Parkgate Road London, S.W.11.

RADIO OFFICERS see the world! Sca-going and shore appointments. Trainee vacancies during 1967. Grants available. Day and Boarding students. Stamp for prospectus. Wireless College, Colwyn Bay.

# TRAIN FOR SUCCESS WITH ICS

Study at home for a progressive post in Radio, TV and Electronics. Expert tuition for I.E.R.E., City & Guilds (Telecoms and Radio Amateurs') R.T.E.B., etc. Many unique diploma courses incl. Colour TV, Electronics, Telemetry & Computers. Also self-build kit courses—valve and transistor.

Write for FREE prospectus and find out how ICS can help you in your career. ICS DEPT. 541 PARKGATE ROAD LONDON, S.W.11.

### **EDUCATIONAL**

(continued)

"BECOME 'Technically qualified' in your spare time, guaranteed diploma and exam. home-study courses in radio, T.V. servicing and maintenance. T.T.E.B., City and Guilds, etc. highly informative 120-page Guide—free. CHAMBERS COLLEGE (Dept. 857K), 148 Holborn, London. E.C.I."

CITY & GUILDS (electrical, etc.) on 'Satisfaction or Refund of Fee' terms. Thousands of passes. For details of modern courses in all branches of electrical engineering, electronics, radio, T.V., automation, etc., send for 132 page Handbook—FREE. B.I.E.T. (Dept. 168K) Aldermaston Court, Aldermaston, Berks.

### **BOOKS & PUBLICATIONS**

## A GUIDE TO SURPLUS COMMUNICATION RECEIVERS

A detailed guide to thirty-one receivers, including the HRO, AR88, CR100, R107, R1155, PCR, 52 set, etc.
7/6, P. & P. 1/-. Mail order only to:
ADKINS, 72 Courtenay Ave, Harrow Middlesex

### **MISCELLANEOUS**

CONVERT ANY TV SET into an Oscilloscope. Diagrams and instructions 12/6. REDMOND, 42 Dean Close, Portslade, Sussex.

### 'ELECTRONIC MUSIC?'

Then how about making yourself an electric organ? Constructional data available full circuits, drawings and notes! It has 5 octaves. 2 manuals and pedals with 24 stops—uses 41 valves, With its variable attack you can play Classics and Swing.

Write NOW for free leaflet and further details to C. & S., 20 Maude Street, Darlington, Durham. Send 3d. stamp.

ALUMINIUM CHASSIS, PANELS, etc. Quick service, 'One-offs' welcome. Send sketch for quotation (stamp please). Trade supplied. FAIRISGRADES LTD., Barling, Nr. Southend, Essex.

### BERNIESOUND (AUDIO ENGINEERS)

Design-Build-Repair-Modify
All types of Electronic Equipment
For estimates write to:—
Mr. Brown, 1 Effie Place, London, S.W.6.

### TAPE RECORDERS, TAPES, Etc.

TAPES TO DISC—using finest professional equipment 45 rpm—18/-. S.A.E. leaflet. DEROY, High Bank, Hawk Street, Carnforth. Lancs.

### **RECEIVERS & COMPONENTS**

TRANSISTORS, UNMARKED, UNTESTED. 1RANSISTORS, UNMARKED, UNTESTED, 40 for 101-, p. and p. 11-, 4 packets post free. Relays, thousands of types, special catalogue free. General catalogue of Mechanical and Electrical Gear, Tools, etc. (5,000 items), free. K. R. WHISTON (Dept. PRW), New Mills, Stockport.

### **BRAND NEW TELEVISION TUBES!**

2 YEAR GUARANTEE. VAST RANGE 12" £3: 14" £4 (not CRM141) 7" £5.15.6; 19" £6.17.6 etc. etc. Carriage 12/-

Also British valves, lists free! PHILIP H. BEARMAN, 6 Potters Road, New Barnet, Herts. Bar 1934/7873.

LARGE QUANTITY of New and Second-hand Radio, Television, Industrial Valves and Tubes. All tested. Down to earth prices. S.A.F. Enquiries, please. Box No. 66.

### R.1475 RECEIVERS (TYPE 88)



Highly especially rate, cal calibrated

### NATIONAL H.R.O. SENIOR RECEIVERS ST MODEL



In excellent tested condition. Complete with 9 coils 50 Kols-30 Mc/s and Power Unit. £31.10.0. Carr. 30/-.

switched, 4 ranges. Primarily designed as station rejector for R.C. Suitable for harmonic suppression and many other uses with slight alterxtion. Tuning dial with lock. Aerial in and out sockets. Brand new 25/-. P. & P. 5/-.



### **4 VALVE 4 WATT AMPLIFIER**



### 32ft. TELESCOPIC AERIAL MASTS

Comprising 20ft. 4 section tubular steel telescopic mast and 12ft. folding whip; can be erected in less than 5 minutes. Closes to 5ft. 9in. Weight 21 lbs. Must have cost well over £20. Price 67/6. P. & P. 7/6.

### ROTARY TRANSFORMER

12v. D.C. input, 250v. D.C. output at 125mA. Size 3½ x 5½in. Brand new, 17/6, P. & P. 5/-.

### AMERICAN DYNAMOTOR UNIT

12v. D.C. input 240v. output, 150 watts approx. Suitable for Universal A.C./D.C. equipment, 45/-. Carr. 7/6. Many other types. R.F. ANTENNA TUNER (A.T.U.)

# Calibrated scale, ideal 160/80/40 metres. Limited number only. Brand new with instructions, 17/6. P. & P. 7/6.

ALL 19 SETS AND PARTS AVAILABLE Complete list of other bargains, 1/-. S.A.E. all enquiries. Credit Terms available.

### A. J. THOMPSON (Dept. P.W.)

"EILING LODGE". CODICOTE, HITCHIN, HERTS. Phone: CODICOTE 242

### P.C.R. RXS.

These are a 6 valve long, med and short wave Rx, covering S.W. 6 to 18 Mc/s i.e. 50 to 16 metres. Fitted internal speaker sks for phones. Tested and fitted with mains P.U. for 200v mains. Price \$£.10.9 plus 10/- carr.

### RECT. UNIT TYPE 7

RECT. UNIT TYPE 7
These are a multi purpose unit that will either work off 12v D.C. or 200/250v mains to give the following 0/Ps: 80v D.C. at 30 mA, and twice, i.e. 160v C.T. 40v A.C. at 30 mA. and 12v D.C. at 300 mA. It is also possible by making direct connection to trans to obtain any A.C. voltage between 240 and 100 v. All connections are brought out to terminal strips on top of unit. swt. fuses, ind. lamp are fitted with circ. and spare vibrator. In good condition in case, size 9 x 7 x 7in. PRICE 25/- plus 6/6 carr.

### INDICATOR UNIT TYPE 95

INDICATOR UNIT TYPE 35 Contains valves VR65 (SP61) x 16, EB34 and EA50, CRT type VCR.97 green screen med persistance, CRT filament trans, controls; focus, brill, gain, 12 pre-set pots, Mu Metal shield, slow motion dial 50:1, 2500 pF tuning conds... 100 Kc/s crystal unit. 2 slow motion drives yaxley and key swts, etc. In good condition with outer cover size: 9 x 12 x 18in, deep. PRICE £3.15.0 plus 10/- carr.

### MINE DET. UNITS

Ideal for locating buried metal objects, complete with H/Phones. Search coll, control box ready wired in waterproof containers. Req. 67/1.5v. Good condition and crated. PRICE 42/8 plus 10/- carr.

### TYPE 88A WALKIE TALKIES

These are battery operated 4 channel crystal controlled unit intended to operate in the 38/42 Mcfs band and are for F.M.Tx and Rx. These require 90/1.5 v. battery carbon mike and H Phones. With crystals and icr These would provide a good basis for Band 2 portable F.M. Rx. PRICE £4.10.0 plus 5/6 carr.

### APQ-43 I.F. AMPLIFIERS

These are a 30 Mc/s 10 Mc/s bandwidth I.F. strip using the following valves: 6AK5x7, 6AC7, 6AL5, 12AU7, in good condition. PRICE 42/6 plus 4/6 post.

### APQ-43 PRE-AMPS

APQ-43 PRE-AMPS
These are a 30 Mc/s pre-amp for use with the above I.F. strlp and uses valves 6J4 x 2, 6AK5 x 3. Good condition. PRICE 25f-plus 3/6 post. Power and B.N.C. plugs to fit both I.F. and Pre-amp 2/6 each.

### TEST SETS TYPE 261/6

TEST SETS TYPE 261/6
These are portable field test sets, the type 261 covers 175 to 305 Mc/s and the 266 covers 55 to 180 Mc/s. Both units are directly calibrated. No xtals are required. These units generate a modulated test signal that is radiated by a small aerial system that is supplied with unit. The modulation freq. can be varied. These units are intended to work off a 6v battery and a vibrator pack is bullt in to the unit. Provision is also made for fitting the battery inside the unit Overall size 7 x 8 x 16in. Good condition with circ. PRICE £3.5.0 plus 10/- carr, both types.

### TABLE TOP CABINETS

These are an all cablnet with lift up lid and removable back. Overall size 25 x 15 x 17in. Useful front size 2 x 99in. Useful front size 2 x 19in. Useful front size 2 for particle 45°-plus 10°-carr.

### AXIAL FLOW BLOWERS

ANIAL FLOW BLOWERS 1/P 27v D.C. at 4.6 amps, O/P 90 C.F.M. speed 7.600 r.p.m. Size 5in. dia., 6in. long. These are a high efficiency fan unit of recent manufacture removed from American radar gear. Will work on 6 and 12v at reduced o/p. PRICE 32/6 plus 4/6 post.

### TEST SET TYPE 219

TEST SET TYPE 219
This is a variable frequency pulse generator covering 500 c/s to 10 Kc/s in 2 ranges. The pulse width can be adjusted from 5 to 5 µsec. and the O/P can be switched to +50, +10 and -10v and is variable down to 1 mil volt. There is also a 20 µsec. sync. O/P pulse; by making internal connection to unit it is possible to obtain a sq. wave and s/tooth O/P. Good condition with circ., untested. PRICE 24.10.0 plus 12/6 carr.

### WIRELESS CONTROL UNIT H

Contain the following Key Swt. Yax swt 6p, 3w. 2b. Ind lamp. L.F. trans. 2 145+145 ohm coil relays high speed, P.O. relay, 3 small metal rect, all in box size 6 x 3i x 10in. Brand new. PRICE 12/6 plus 4/6 post.

### HEAD AND MIKE SETS

For use with 19 set in used condition but serviceable. PRICE 15/- for 2 pairs plus 3/6

### B. SLATER

55 HANDSWORTH RD, SHEFFIELD 9

### RECEIVERS & COMPONENTS

(continued)

Rechargeable batt, two cell. Capacity at 10 HR. rate 225mAH. V per cell 1'22V. Charge at 22mA 1'45V per cell. Dis 22mA, 10HR rate. Overall size cyl. lin. dia., Jin. H. 6/- each P.P. Electrolytics, 2,500mf 70V wkg, 13 can, 33in.H. 6/- each P.P. HOLLY ELECTRONICS, Holly House, Ford End. Chelmsford, Essex.

COMPONENTS, transistors ex-W.D. and surplus. Call at ROGERS, 31 Nelson Street, Southport. (List 6d stamp.)


### WILSON ELECTRONICS

2/- ea. AC126, 127, 128; 2G374B, S18T, S19T (OC83). (OC83). 2/3 ea. OC81, OC81D, OC82, OC82D. 2/6 ea. OC44, OC45. 3/- ea. OC170, OC71, OC72. 3/6 ea. AF115, AF116, AF117. 4/- ea. AF114, OC171.

20 BRADBOURNE AVENUE, WILFORD NOTTINGHAM


### JOHN'S RADIO (Dept. B) OLD CO-OP, WHITEHALL ROAD DRIGHLINGTON, BRADFORD

FAMOUS ARMY SHORT-WAVE TRANSRECEIVER MK. III



valve amplifier using a 6V6 output valve; (2) (some only) a V.H.F. transreceiver covering 229-241 Mc/s. using 4 valves; (3) the main shortwave Transmitter/receiver covering, in two switched bands, just below 2 Mc/s. 44 Mc/s. and 4½ Mc/s. as Mc/s. (approx. 160-37.5 metres) using 9 valves. For R.T., C.W. or M.C.W. The receiver is superheteredyne having 1 R.F. stage, frequency changer, two IF (465 Kc/ss.) signal detector, A.V.C. and output stage. A B.F., O. included for C.W. or single side-band reception. TX output valve 807, other valves octal bases. Many extras, e.g. netting switch, quick flick dias settings, squelch etc. Power requirements LT 12 volts, HT receiver 27D volts D.C., HT transmitter volts, HT receiver 27D volts D.C., HT transmitter flower and the stage of the setting switch, quick flick dias volts and the setting settings are setting witch 12 pluconector and full book including circuits at only 24.10.0, carriage 16-/ with V.H.F. TX/RX, 10/- extra. Brand New and boxed No. 10 head and mike set made for this set), only 15/-, post 2/6. New 12 volt D.C. power unit for these sets 30/-, carriage 5/-. New aerial tuning units, 20/-, post 7/6. We make a mains 200/50 volt A.C. power unit in loured metal case to plug direct into set power socket to run (1) receiver, 70/-, post 5/-; (2) TX and RX, 26.10.0, pot 7/6. A charge of 10/- to unpack and test the receiver of these sets is made only if requested. A few only 2nd grade sets as above ONLY 23, carr. and extras as above.

### WALKIE-TALKIE MK III & CRYSTAL CALIBRATOR No. 9



This set is boused in a waterproof discast aluminium case made by Murphy Radio for the Govt. having only reliability and quality in mind. Range 7.3–9 Mc/s, also on side of set is crystal calibrator No. 9 which gives pips on marks provided on the Tuning dial. Set uses a total of 5 valves power required L.T. 4 volts D.C., H.T. 100–175 volts D.C. Sets supplied in NEW or as new condition, boxed, only 50/-. Carriage 10/-.

SAVE ON SILICON

28302, 40 voit PNP Silicon transistors. Ideal for switching and general applications. Unmarked but fully guaranteed: 2/6 each or 5 for 10/-28002, 46 voit NPN Silicon transistors. 4 Mc/s. ft. Ideal complementary to 28302. Unmarked but fully guaranteed: 2/- each or 6 for 10/-. 18130, 50v. 200 mA Silicon diodes, 6/- dozen. 18131, 100 v. 200 mA Silicon diodes, 9/- dozen. Unmarked, fully guaranteed. By100, 800 p.i.v. 550 mA, Silicon Rectifiers. Unmarked. Fully guaranteed. 3 for 10/-.

BRAND NEW MULLARD BARGAIN.

EACH

Postage and packing 9d. Catalogue 1/-. Callers

L.S.T. COMPONENTS 23 NEW ROAD, BRENTWOOD, ESSEX

### R & R RADIO & TV SERVICE

Dept. P.W. MARKET STREET, BACUP. LANCS. Telephone 465

SALVA	3E V/	ALVES	Tested before despatch							
6F13 6L18 EF80 ECC82 ECL80 30F5 PCF80 PL81	4/6 4/6 1/6 3/- 3/6 5/- 4/- 5/-	U329 10P14 20P5 30P 6F15 EB91 EF85 6/30L2	5/- 5/- 6/6 7/- 5/- 1/- 5/- 4/-	30PL1 PL36 PL82 U801 10F1 30FL1 PY32 6U4GT	4/- 6/- 3/6 7/6 1/6 5/- 6/- 5/-	20P4 PCC84 PY81 U301 10P13 20D1 30P12 PY83	6/6 4/- 8/6 6/- 5/6 2/- 5/-			
PZ30	5/-	20P3	6/-	EY86	41-					

Speakers. Ex.T.V. 5in. round 6 x 4in., 3/6; 8in. round 6/-;

Line Output Transformers available. State set model No. Turret Tuners, 8/-, post 2/-.

Scan Coils. ctc. Quote set model No. with all enquiries and S.A.E. for prompt reply. All goods subject to satisfaction or money refunded.

### EXPERIMENTER'S PRINTED CIRCUIT CHASSIS KIT

BUILD 30 TRANSISTORISED PROJECTS

on a printed circuit chassis with parts and transistors from your spare box. Latest very efficient designs for Radios. Amplifiers. Scientific Devices etc., etc., to suit everyone's needs and interests. The kit comprises 4 assorted PC laminate boards, etchant resist, solvent, degresser, 16-page etching manual "Printed Circuits for Amateurs", 2 miniature Radio Diais. Also Essential Design Data, Circuits and Printed Circuit. Chassis Plans for building

### 30 SUGGESTED PROJECTS



Many recently developed circuits published for the first time including THE SMALLEST 3 RADIOS IN THE WORLD: Ring Radio (.70 x. 70 x. 55in.), Wristwatch Radio (1.18 x. 80in.) Postage Stamp Radio (1.6 x. 90in.). Recently invented Triple Reflex with self-adjusting regeneration (Pat. Fen.). Neutralised Double Reflex. Pocket Transceiver (lieence required). Solar Loudspeaker Radio. Bacteria Powered Radio. Control of Models by Induction (not radio). Light-Seeking Robot. Guided Missile. Electronic Mani/Woman Diserminator. Perpetual Motion Machine. 4 Pocket Transistor Radios. 4 Amplilhers. 2 Intercoms. Burglar Alarm, 4 Unusual Crystal Sets, etc., etc. All designs suit FC beards enclosed.

Price of Kit: 8/6. Post and Pack. 1/6. (U.K.) Send S.A.E. for full details & Photographs.

### YORK ELECTRICS

181a YORK ROAD, LONDON S.W.11

### **RECEIVERS & COMPONENTS**

(continued)

B.C.221 FREQUENCY METER 125-20,000 Kc/s, Unused, Spare set of valves, Crystal calibration book and manual. Less phones, and P.S.U. £22 Carriage Paid. J. BOWDEN, 116 Cowhill, Chadderton, Nr. Oldham, Lancs.

300 m/W AMPLIFIER KITS

Comprising: Full instruction manual Transformers — Printed circuit — Transistors — Resistors — Electrolytics — Potentiometer — Flex — Copper wire — and solder

Price 45/-. Post Free.

9-VOLT POWER PACK KITS

Comprising: Full instruction manual — Resistors — Transformer — Electrolytics — Mains lead — Flex — Printed circuit — Screws and nuts etc. Price 35/-. Post Free.

Pocket-Size TRANSISTOR TESTER Tests Transistors in or out or set — Tests both P.N.P. and N.P.N. both P.N.P. and N.P.N. Price 30/- Battery and Post Free.

BROOK & HILL ELECTRONICS 695/697 SEVEN SISTERS ROAD LONDON, N.15.

(50 yds. from Wards Corner).

### NEW COMPONENTS

•*	Devices	9/6	
*	ASSORTED RESISTORS—Hi-Stab. 300 off (5% or better, worth £3)	15/-	
*	SELECTED COMPONENTS Over 100 Hi- Stab., Pots, Capacitors, Rectifiers. Switches etc.	10/-	
*	TRANSISTORS—Matched Output Kit: OC81D and 2-OC81 R.F. Kit: OC44 and 2-OC45 OC44, 45, 70, 71, 72. 81 and 81D Equiva-	9/6 9/6	

lents, each ★ CAPACITORS—Polyester Foil: 160 VDC/
100 VAC.
100 VAC.
33 pF to .1µF:5 off, one preferred value.
.15µF to .47µF:5 off, one value.
.5/(\*\*C. \*\*P. 1/9 per order C.W.O.\*\*)

ELMBRIDGE INSTRUMENTS LTD. Island Farm Avenue, West Molesey, Surrey

### SOUND RECORDINGS

A UNIQUE TAPE BUY! Top brand 7in. 2,400ft., 25/-; 5\(\frac{2}{2}\)in, 1,200ft. 15/-. P. and P. 1 at 2/-, 2 at 2/9, 3-6 at 3/6. Bargains in all sizes. S.A.E. for list. E. C. KINGSLEY AND CO. LTD., 93 Tottenham Court Road, London W.1., EUSton 6500.

### FOR SALE

SPECIAL OFFER. GRUNDIG MAI. 2 Transistor Pre-amps for Tape Monitoring or Microphone Boosters, 47/6, post paid. LIST PRICE 4 GNS. LEE ELECTRONICS, 400 Edgware Road, Paddington 5521

### LEE ELECTRONICS

The Tape Recorder and Hi-Fi Specialists

MINIFLUX 4-Track Stereophonic/Monophonic Record/Playback Heads. List Price 6 gns. Special

Record/Playback Heads. List Price 6 gns. Special Offer, 55/- each.
MINIFLUX 4-Track Stereophonic/Monophonic Ferrite Erase Heads. List Price £3,10.0 Special Offer \$2/6 each. or supplied together (one of each) at £3,17.6. (Send S.A.E. for details.) All Heads are supplied complete with fixing plates and Technical Specifications. Also lavailable—Miniflux Heads Type StAL Low Inductance Transistor. Half Track Stereo at 55/- each. Full Track Erase 30/- Half Track Erase Mono with built-in Oscillator Coil Type LF60, 22/6

400 EDGWARE ROAD, PADDINGTON, W2. Paddington 5521. Closed for Easter Holidays and Stocktaking, 21st March to 1st April.

### **TRANSISTORS** SPECIAL OFFER

1 watt S.T.C. 300 mc/s N.P.N. Silicon Planar, Transistors limited stocks £1 for 6.

WITH DATA

3/- each. OC44, OC45, OC70, OC71, OC81, OC81D, OC200, GET16, GET20.

4/- each. AF114, AF115, AF116, AF117, OC170, OC171.

5/- each. OC139, OC140, GET7, GET8, GET9, XC141, BY100, OA211.

BSY27 7/6 each OC20 10/- each

### ZENER DIODES

All volts between 3.9v. and 26v. ½w 3/6 each, 1.5w 5/- each, 7w 6/- each.

Send 6d. for full lists:inc., S.C.R., Zeners,

### CURSONS

78 BROAD STREET CANTERBURY, KENT

465 Kc I.F. trans size 1 2 x 1 2 x 3 2 in. New and boxed 7/- per pair. Miniature panel meters 1 mA 11in. o.s.d. 14/-. Whip aerials 12ft. 3-section in case with insulated base 12/6 plus 5/6 carr. Meters 500 μΑ 2½in. o.s.d. 12/6. Lesdex Swts 24v 3 bank, 6 pole, 4 way 12/6. B.N.C. coax plugs and sks 2/6 each. Motors 12v D.C. with G.B. 6 r.p.m. 16/6. Tuning conds units 500 pF 2 for 10/-. Motors 24v D.C. 200 r.p.m. 14/-. Dynamotor units 12v I/P 250 at 125 mA O/P 9/6 plus 4/6 post. P.U. type 234 200/250 I/P, O/Ps 250 at 80 mA and 6.3v at 4 amps £2 plus 10/carr. Morse keys 5/6. B7G valve holders 7/6 per doz. Blower unit 24v D.C. with air filter new unused 17/6. Trans 230v Pria. Type A 26/28/30v at 1 amp 12/6 plus 4/6 post. Type B 6.3v C.T. twice at 3 amps 6.3v at 1 amp 12/6 plus 4/6 post. Type C. Sec 275/225-0-225/275 at 60 mA 4v 1 amp, 6·3v 2 amp 15/- plus 4/6 post. A.F. O/P trans for phones Pria 10K Secs 60 K CT and 600 ohm CT 6/plus 3/-. Modulation trans also available, all trans new and unused. All prices include postage unless stated as extra.

### B. SLATER 55 Handsworth Road Sheffield 9

### **ELECTRIC SOLDERING IRON**



Lightweight Pistol Grip handle 40 watt. 240/250v. A.C. Detachable handle forms cover for Iron when not in use. With 41t. Safety 3-core fex. Indispensable for every home handyman. A boon to model makers and a necessity for every wireless enthusiast. Offered to you at this new amazing price.

C. H. SERVICE (Dept. P.W.) Lusted Hall Lane, Tatsfield, Kent.

# HAMMERITE HAMMER PATTERN BRUSH PAINT FOR PANELS, METALWORK

PANELS, METALWORK

3/6 TIN & JUST BRUSH ON &

2\frac{1}{2} \text{oz. tins} & 3/6 & \frac{1}{2} \text{ gallon}, & 35/-\frac{1}{2} \text{ pint} & 7/6 & \frac{1}{2} \text{ gallon}, & 58/-\frac{1}{2} \text{ pint} & 7/6 & \frac{1}{2} \text{ gallon}, & 58/-\frac{1}{2} \text{ pint} & 15/-\text{ gallon}, & 58/-\text{ pint} & 7/6 & \text{ gallon}, & 58/-\text{ pint} & 10/-\text{ 1/2}, & \text{ pint to 10/-\text{ 1/2}, ver 10/-\text{ 1/2}, \text{ looture; blue, sliver, black or brouze.} Return of post service, Monday to Friday.

From your component shop or direct from the menticaturer:

FINNIGAN SPECIALITY PAINTS (PW)

Mickley Square, 85 cokefield, Northumberland.

Tel. Stocksfield 2280.

# CEZE-SPANS Et these AIR DEVING GREY HAMMER BLACK WRINKLE (CRACKLE)

Aerosiol spraykit contains 16 ozs, fine quality is easy instant spray. No stove baking required in Egyphell Black Wrefis (4.5. spil at a 14/11 counter or 15/11, carriag gad, per push nelf-spray can, Also Durage, heat and water int Black Mati finish (12 ozs sell spray can in Black Mati finish (12 ozs sell spray can).

Please enclose cheque or P.O. for total amount to:

YUKAN, Dept.

307a EDGWARE ROAD, LONDON, W.2 all day Saturday Closed Thursday afternoons



Zinc Chee

Clear Locque

### MORSE MADE EASY

The Famous RHYTHM RECORDED COURSE cuts the practice time down to an absolute minimum.

minimum.

One student, aged 20, took only 13 DAYS, and another, aged 69, took under a week to read 18 wpm. If you wish to read Morse easily and naturally please enclose 8d, in stamps or two international reply coupons for full explanatory leaflet to: G3CHS/F.

45 Green Lane, Purley, Surrey, UPLands 2896

### WANTED

VALVES WANTED, brand new popular types boxed. DURHAM SUPPLIES (C), 175. Durham Road. Bradford 8, Yorkshire.

WE BUY New Valves and Transistors. State price. A.D.A. MANUFACTURING CO., 116 Alfreton Road, Nottingham.

WANTED: Popular Brand New Valves. R.H.S. Stamford House, 538 Great Horton Road. Bradford 7.

### WANTED (continued)

WE BUY New Valves for cash, large or small quantities, old types or the latest by return. Send details. Quotations by return. WALTON'S WIRELESS STORES, 15 Church Street, Wolverhampton.

WANTED.—Circuit for Echo Sounder, meter type. MIERS, Walton, Nr. Street, Somerset.

DAMAGED AVO METERS wanted. Models 7 and 8. Any condition. Any quantity. Send for packing instructions. HUGGETTS LTD., 2-4 Pawson's Road, West Croydon.

WANTED by advertiser: a voice actuated Tape Recorder—details to HEIMS, 274a Kingston Road, Leatherhead, Surrey.

WANTED Tuner AM/Medium waves preferably self powered Quad, Lowther or equal quality, Must be first class working order. Box No. 65.

### WANTED NEW VALVES ONLY

Must be new and boxed Payment by return

WILLIAM CARVIS LTD 103 North Street, Leeds 7

### SERVICE SHEETS

RADIO TELEVISION over 8.000 models. JOHN GILBERT TELEVISION, 1b Shepherds Bush Rd., London W.6. SHE 8441.

### SERVICE SHEETS

4/- each, plus postage

We have the largest display of Service Sheets for all makes and types of Radios and Televisions, etc., in the country. Speedy service.

To obtain the Service Sheet you require please complete the attached coupon.

To: S.P. DISTRIBUTORS 35/36 Great Marlborough Street, London, W.1

Please supply Service Sheets for the following

Make Model No...... Radio/TV

Model No. ----- Radio/TV

I require the new 1967 List of Service Sheets at 1/6 each plus postage.

(please delete items not applicable)

enclose remittance of (which includes postage) MAIL ORDERS ONLY (Apr.) PW

### SERVICE SHEETS

(continued)

SERVICE SHEETS for all makes, Radio, T/V, Tape Recorders, 1925-1966. Prices from 1/-Catalogue 6,000 models 2/6d. Free fault-finding guide with all Sheets. Please send stamped addressed envelope with all orders/enquiries, HAMILTON RADIO, Western Road, St. Leonards, Sussex.

SERVICE SHEETS, Radio TV, 5,000 models, List 1/-. S.A.E. inquiries. TELRAY 11 Maudland Bank, Preston.

SERVICE SHEETS (75,000) 4/- each. Callers welcome. Always open. 5 South Street, Oakenshaw, Bradford.

Please mention "Practical Wireless" when replying to **Advertisements** 

### PADGETTS RADIO STORE **DLD TDWN HALL** LIVERSEDGE, YORKSHIRE

Telephone: Cleckheaton 2866

Special Offer. Ex R.A.F. Wave Meter, type W1649. Beautifully made in solid brass, all complete with slow-motion drive in wooden box Valves are used but in good condition. 17/6, or new 30/-, plus post and packing 7/6.
Brand new TV Tubes. 14in. MW36/44. £2.0.0. Plus 10/- carriage.

19 Set with outer case. Receiver section complete with valves.

Parts Removed. 500 micro-amp meter, all transmitter parts. Relay and 807 valve. Condition fair. No dry rot 10/-. Carr. 10/-.

Reclaimed Tubes. Six months' guarantee. AW4399, 30/-, MW4399, 30/-, MW4398, 30/-, MW4398, 30/-, IT, Tubes 10/-, IT, Tubes perfect but without guarantee. T/- each. Carriage on any Tubes in G.B. 10/-Specially Selected Nearly New Valves. 6 months' guarantee.

PY33 PCC84 PCF80 PL81 807 Single	6/- 5/6 5/6 5/6 5/- Valves.	ARP12 ECL80 ECC83 ECC82 EF91 Post 7d.	1/6 3/6 5/- 4/3 2/-	EL38 5U49 6K7 6V6 185BT	5/- 4/- 1/9 1/9 8/6
		VALVE	LIST		

Ex. Equipment, 3 Single Valves. Post 7d. months' guarantee. EF80 ECL80 10P13 10P1G 20D1 20L1 5/-3/-5/-4/-2/-4/-3/-5/-1/6 4/-5/-1/6 1/-ECL80 EF91 EB91 ECC81 ECC82 ECC83 EL84 EF50 EY86 6K25 PCL82 PCL83 PCL85 PZ30 PY81 PY82 PL81 PL36 PY33 B8 F1 F14 20P1 20P4 U329 8/6 5/-8/6 5/-5/-U801 U301 U191 6U4 6P25 KT36

Breaking up 19 Sets. Relays 100 ohm Coil 2/-. Post 2/6. 1 Doz. 26/-. Post Paid. Jack Sockets, 7/6 doz. Post Paid. Toggle Switches, 7/6 doz. Post Paid. Pointer Knobs, 7/6 doz. Post Paid.

Top Grade Diodes, 3/6 doz. Post Paid. No duds. Top Grade Diodes, 3/6 doz. Post Paid. No duds. Perfect Speakers. Removed from TV sets. Goodmans 7 x 4, 5/-, Goodmans 8 x 5, 7/6, 6 x 4, and 5/1ns. 3/-. Plus Post on any Speaker, 4/-. New 12 inch Speakers, with built-in tweeter, 28/6, 3 or 15 ohm. Coil. 28/6. Post Paid. New 24 volt Miniature Model Makers Motor will run from 6 volts. 6/6. Post Paid. Motors Single Phase Quarter II.P., 26/-. Sixth H.P., 15/-.

15/-

Ex Washing Machines. Fully guaranteed. Plus Carriage 10/-. Type 46 Set. Complete with valves. Send receive switch removed. 12/6. Post Paid.

# Broadway ELECTRONICS

GARRARD 4 SPEED DECKS WITH CARTRIDGE:

Autochangers: AT6 Mk II £8.19.6. Autochangers: A 16 Mk II £8.19.6. Autoslim £5.5.0. A T60 £10.19.6. 3000, £8.8.0. 2000, £6.19.6. 1000, £5.19.6. AT5—Mono £6.10.0. P. & P. all changers 7/6.

### SINGLE PLAYERS:

SP25 with cartridge stereo or mono, £9.19.6. SRP 12, £4.5.0. P. & P. 7/6.

### CARTRIDGES:

Stereo: EV26, 25/-. GP83, 15/-. Reuter, STD/2, 17/6. Mono: GC8, 15/-. GC2, 15/-. Sonotone, 2T/SS, 15/-. GP67, 15/-. P. & P. 1/-.

### MICROPHONES:

Xtal Hand Mikes.

Atan Hallu Mikes.

BM3 and 200C, 30/-. P. & P. 2/-.

Stand for same 9/6 & 12/6. P. & P.

1/9. ACOS Mike 45, 21/-. ACOS

Mike 40, 18/6. Dyn, Mike DM-391,

22/6. CM21 Xtal, 12/6. CM20 Xtal, 9/6. Magnetic Hm 63C with remote control switch, 15/-. Telephone Pick-up 10/6. P. & P. 1/-. Xtal Lapel Mike, 7/6. Guitar Mike, Lapel Mike, 7/6 12/6. P. & P. 6d.

SPEAKER ENCLOSURES Tony Corner Cabinet 20 x 10 x 7in. takes 10 x 6in. speaker covered in Rexine and Vynair, 45/-. P. & P. 5/-.

Blake cabinet size 18 x 24½ x 9½in., fabric covered £4.10.0. P. & P. 10/-.

Haydon, 16½ x 15 x 7½ in. fabric covered suitable for 12in. speaker, 45/-. P. & P. 7/6.

Haydon enclosure fitted with 12in. speaker and volume control, £4.17.6, P. & P. 10/-.

Hi-Fi Bookshelf speaker enclosure foam lined, cabinet size  $10\frac{1}{2} \times 5\frac{1}{2} \times 7\frac{1}{2}$  in. Teak finish, £3.0.0. P. & P. 3/6.

Woofer for above £3.0.0. P. & P. 2/6. Tweeter 12/6. P. & P. 1/6. Condenser for crossover 2/6. Terminals 2/6 pair. P. & P.

PLINTH Teak finish to match above Hi-Fi speaker size 17½ x 14 x 4in. for Garrard 1000, 2000, 3000, AT60, SP25, £2.17.6. P. & P. 4/6.

SPEAKERS:

SPEAKERS: Elac Heavy duty Ceramic Magnets 11,000 line, 10in, round 10 x 6in, 3 ohm or 15 ohm, 42/6, P. & P. 3/6, 8in, round 15 or 3 ohm, 38/6, P. & P. 3/6, E.M.I. 13½ x 8in, 15 or 3 ohm, 42/6, P. & P. 3/6, E.M.I. Tweeter, 12/6, P. & P. 1/6, R.T.C. 12in, 20 watt 15 ohm Ceramic maynet 85.50 ohm, Ceramic magnet \$5,5,0. P. & P. 3/6. 8 x 4in Elliptical 30 ohm, 30/-. P. & P. 3/6. All other speakers supplied—Goodmans, Bakers. W.B., Wharfedale, Eagle. Tripletone.

### BARGAINS IN TRANSISTORS:

TRANSISTORS:
AC127, AF114, 115, 116, 117, 118, 119, OC169, 170, 171, 172, 200, 202, 203, 204, 5/6.
OC72, 75, 82, 83, AAZ12, BY38, BCZ11, 3/6. OC71, 81, 3/-, R.F. Packs 1 OC44, 2 OC45 8/6. AF Packs 1 OC81D, 2 OC81 (Mullard), 8/6. A.F. Pack 1 GET119, 5/6. (28, 29, 9/6. ORP12 Light Cell, 8/6. Diodes OA81, 2/3. OA91, OA95, 1/9 P. & P. on above 6d. OA95, 1/9. P. & P. on above 6d.

### TRANSISTOR ELECTROLYTICS:

1, 2, 4, 5, 8, 10, 16, 25, 32, 50, 100 mfd 15 volt working, 1/3. P. & P. 6d. 250 mfd DC 3/-. 500 mfd 12v DC, 3/-. P. & P. 1/-.

RESISTORS.  $\frac{1}{2}$  watt 10% from 3.3 ohm to 10 meg 5d. each. 4/- doz. P. & P. 6d.

EARPIECES WITH CORD AND 3.5 mm. plug. 8 ohm magnetic, 3/-250 ohm, 4/-. 180 ohm with clip 6/6. Xtal 4/-. P. & P. 6d.

TRANSISTOR SPEAKERS 8 ohm 2in., 8/6; 3in. 10/6; 3½in. 12/6. P. & P. 1/-.

PANEL LIGHTS, 6v. Red, Blue. Green, Yellow, White (uses Lilliput bulbs) 3/-each. P. & P. 6d.

NEON PANEL LIGHTS 200-250v, 2/6, P. & P. 6d.

PAPER CONDENSERS for Cross-Over Units, 2 mfd. 2/6. P. & P. 6d.

ROTARY SWITCHES

2 pole Mains Switch, 3/-, 1 pole 12 way, 2 pole 2 way, 3 pole 3 way, 3 pole 4 way, 4 pole 3 way, 3/6 each. P. & P. 6d.

PUSH BUTTON SWITCHES, button, 2 banks of 6 S.P.C.O., 1 bank of 5 S.P.C.O. 1 off button, 5/6. P. & P. 6d.

BATTERY CHARGER TRANS-FORMERS AND RECTIFIERS 4 amp. GEC Rect., 15/-, Heavy Duty Transformer, 25/-, P. & P. 3/6. I amp. Westinghouse contact cooled rect., 7/6. Transformer 12/6. P. & P. 3/-. Large Croc. Clips, 2/6 per pair, P. & P. 6d.

FERROX ROD AERIAL, with coils, 8 x 5/16 in., 5/6. 4 x 1 in. 4/6. P. & P. 9d.

Stockists of • Eagle Products
• Goodmans • W.B. • Wharfedale • Bakers • Tripletone
• Linear, all makes of amplifiers and speakers supplied.
S.A.E. please. Trade terms to bona fide dealers.

### 92 MITCHAM ROAD, TOOTING BROADWAY LONDON, S.W.17 Telephone BALham 3984

Closed all day Wednesday

(four minutes from Tooting Broadway Underground Station)

### THE BEST OF ALL CIRCUIT **BOARD SYSTEMS**

Best because it is the only one in the world by which you can produce a single circuit board to your own requirements without having to use chemicals, etching, heat or special tools, yet the naving to use chemicals, etching, heat or special tools, yet the end result equals a printed circuit in all respects and is even better in others. Applying this system, called "Cir-Kit" is very cheap, quick and it can be easily modified. As such, it is used in laboratories and by experimenters as well as all up-to-date constructors. Basically, "Cir-Kit" comprises 95% pure copper strip and sheet backed by a unique adhesive protected by an easily removed backing. "Cir-Kit" Pack No. 3 contains approx. 15tt. of \( \frac{1}{8} \) in. strip, 6 x 4in. sheet and a 12 x 6in. laminate board—prough for about 10 average circuits. In sealed pack with enough for about 10 average circuits. In sealed pack with instructions—15/-.

### A 16 WATT HI-FI STEREO AMP USING "CIR-KIT" FOR ECONOMY AND EFFICIENCY

The Peak Sound SA.8-8 integrated stereo amplifier and preamp with tone controls is a first-class compact design using 14 matched transistors, "Cir-Kit" and ready-drilled metal chassis. Assembly is exceptionally simple. For use with high-quality ceramic or crystal stereo cartridges and 3-5 and 8-15 ohm loudspeakers. This Peak Sound constructor's kit is absolutely complete, even down to wire and solder and includes excellent step-by-step illustrated instructions. With front panel, 14 transistors, chassis, "Cir-Kit" etc.

£12.19.6 Peak Sound Mains Power Pack 75/-.

From good stockists or direct in case of difficulty

PEAK SOUND (HARROW) LTD. 10 ASHER DRIVE. MILL RIDE. ASCOT.
BERKS. Winkfield Row 3217

Distributors to the radio wholesale and retail trade TECHNICAL SUPPLIERS LTD., 63 GOLDHAWX ROAD. W.12. (01-603-2581)



### GOODMANS **HIGH FIDELITY** MANUAL A Guide to full

listening enjoym**en**t The Manual is much more than a cata-logue of Goodmans High Fidelity Loud-speakers—it contains informative articles, Including advice on stereo, special beginners page, and full cabinet drawings. You'll find it interesting as well as informative.

### NEW MAXAMP30

HIGH FIDELITY **AMPLIFIER** 

MAXAMP 30 is a fully transistorised stereophonic High Fidelity Amplifier using Silicon Transistors throughout. It is precision engineered and fullest use is made of printed circuits, it will deliver continuously up to 15 watts of power on each channel and it looks as good as it is.  $10\frac{1}{2}$ "x $5\frac{1}{2}$ "x $7\frac{1}{4}$ " £49.10s.0d.

Full specification of the Maxamp 30 is given in the High Fidelity Manual - send the coupon for your FREE copy - or pay an early visit to your Goodmans dealer.

r							
	FREE	Please send	Hi-Fi Manua	al together	with na	me and a	ddress
		of my neare	st Goodmans	dealer.			
	Name						•••
	Address						
							W4
L							

### GOODMANS INDUSTR

AXIOM WORKS · WEMBLEY · MIDDLESEX Tel: WEM 1200

A Division of Radio Rentaset Products Ltd.

# No.1 Just Out!

A NEW MAGAZINE FOR EVERY HOME HANDYMAN







Backed by the full resources of Newnes famous 'Practical' group, PRACTICAL DECORATING & BUILDING has been planned to bring every kind of decorating and building job, however extensive or difficult, within the scope of the home handyman. Month by month it will include clear how-to-do-it instructions on a wide range of projects indoors and out . . , all about the latest techniques. ideas, tools and materials . . . and expert guidance on a hundred and one aspects of modern home improvement that will save you pounds on every job. In short, it's a must for every handyman. Go for No. 1, now!

Packed with new ideas and detailed know-how on major home improvements

Hurry—Make sure of *your* copy NOW! 2/6

# BI-PAK SEMICONDUCTORS 93/97 NO NOT STREET

### 8 RADNOR HOUSE LONDON W1

# \* VALUE PAKS for '67

UNTESTED

		LOW COST	SILI	CON C	ONTROL	LED :	RECTIF	IERS (T	HYRIS	rors)	FACTORY	TESTED
PIV	1	AMP (TO-5	can)	7.	AMP (STU	JD)	16 A	MP (ST	UD)	30 A	MP (STUD)	Free SCR
25	2.0	B-077			7/6			_			30/-	Literature,
50		7/6			8/6			10/6			35/-	Circuite,
100		8/6			10/-			15/-	1.07		45/-	etc., with
200		12/6			15/-			20/-			55/-	SCR orders
300		15/-	100		20/-			25/-				or on request.
400		17/6			25/-			35/-			80/-	
500		_			30/-			45/-			95/-	
600		-			40/-			50!-			-	

FREE One 10/- Pack of your own choice free with orders realed £4 or over FREE LOGIC MODULES and/or, Gates, Memory Units, Timer Units, etc.. details free

FREE

INMARKED INTESTED TRANSISTORS . . .

VALUE PAR 50 MIXED 1	0/-	10SCR'S VOLTAGE RANGE I Amp 2	0/-
3 OC139 Trans. NPN Mullard	10/-	3 High volt. AF Trans. PNP ACY17	15/-
2 Drift Trans. 2N1225 100 M/Cs PNP	10/-	5 Sil. Rect. 750mA 100 PIV TEXAS	15/-
6 Matched Trans. OC44/45/81/81D	10/-	3 BSY95A Sil. Trans. STC	15/-
4 OA10 Diodes Mullard	10/-	3 Sil. Trans. OC200 Mullard	15/-
15 Red Spot AF Trans. PNP	10/-	2 Sil. Power Rect. 6 Amp. 200 PIV BYZ13	15/-
15 White Spot RF Trans. PNP	10/-	1 AF139 GERM. Trans. 1500 M/Cs	15/-
4 Sil. Rects. 3A 100/400 PIV	10/	1 Sil. Power Trans. 100 M/Cs TK 201A NPN	15/-
4 NPN Trans. OC139 2N1302. etc	10/-	6 Zener Diodes 3-15 volts. Mixed 400 mW	15/-
2 10 Amp. Sil. Rect. 50/100 PIV	10/-	5 OA5 Gold Bonded Diodes Mullard	15/-
8 Diodes 4 OA70, 4 OA79	10/-	1 2N1132 PNP PLANAR Trans. Sil	15/-
1 5 AMP BCR 100 P1V	10/-	2 2N697 NPN PLANAR Trans. Sil	15/-
3 Sil. Trans. 28303 PNP	10/-	4 GERM. Power Trans. eqvt. OC 6 Mullard	15/-
5 GET884 Trans. Equvt. OC44	10/-	1 UNIJUNCTION Trans, 2N2646 G.E	15/-
10 Assorted Computer Diodes	10/-	2 Sil. Trans. 60VCB 200 M/Cs. ZT83/84	15/
4 Zeners 5, 6.8, 10, 12 Volts	10/-	1 Sil. PLANAR Trans. BSY25 NPN 100 M/Cs	15/
4 2G417 Trans. Equvt. AF1116/117	10/-	1 Sil. Trans. IS104 150 M/Cs HFE 200 NPN	15/-
2 200 M/Cs Bil. Trans. BSY 26/27	10/-	2 SCR's 50 PIV 1 Amp. TO-5 can	15/-
2 Bi-directional Trans. ASY66	10/-	1 Tunnel Diode IN3720 (TD-5) G.E	15/-
4 High Current Trans. OC42 Eqvt	10/-	1 2N2160 UNIJUNCTION Trans. TO-5 can	15/
2 Power Trans. OC26/35	10/-	2 Sil. Rect. 5 Amp. 400 PlV Stud	15/
5 Sil. Rects. 400 PIV 250mA	10/-	1 Tunnel Diode AEY II STC. 1050 M/Cs	15/
3 OC71 Trans. Mullard	10/-	2 GERM. Power Trans. OC28/29	15/
3 OC75 Trans. Mullard	10/-	2 ZENERS 25 watt 18 and 22 voits	15/
3 NPN Sil. Trans. 70 M/Cs	10/-	6 Sil. Rect. Type BY100 800 PIV 550mA	20/
1 Power Trans. OC20 100 Volts	10/-	8 Sil. Rect. 400 PlV 200/500mA	20/
5 OA47 Gold Bonded Diodes	10/-	1 Transistor Manual by G.E. 648 pages	30/
4 OA202 Sil. Diodes Sub-Min.	10/-	1 Silicon Controlled Rect. Manual G.E.	30/-
3 OC77 Trans. Mullard	10/-	25 Mixed Sil. & GERM. Trans. New Marked	
8 OA81 Diodes CV448	10/-	40 Mixed Semiconductors New Marked	17/
3 Sil. Rects PIV. 400 500 mA.,	10/-	1 Logic Module Handbook & Catalogue	17/1
Our most stocks shapes daily with hundreds of 6	laml.	Minimum Order 10/- CASH WITH ORDER PL	EASI

for Airmail

Our vast stocks change daily with hundreds of Semi-conductor bargains becoming available. Just send 2/6 to cover 3 months mailing of our latest stock lists, eqvt. charts, circuits, etc.

Minimum Order 10/-. CASH WITH ORDER PLEASE. Add 1/- postage and packing per Order. GUARAN-TEED by return postal service. Overseas add extra

TYPES MIXED VOLTS

**Transistors** 

RECTIFIERS

SILICON BRIDGE RECTIFIERS

NEW TESTED

A COMPLETE RANGE OF SILICON RECTIFIERS 750 mA TO 25 Amp. 50-1000 PIV NOW 1N STOCK. ASK FOR PRICE LIST.

### WHEATSTONE BRIDGE KIT

Set of 18 x  $\frac{1}{4}$ % Wirewound Resistors and 18 switches Measures 1 $\Omega$  to Im  $\Omega$ . 70/6.

### TRANSISTOR SQUARE WAVE GENERATOR

Useful for signal tracing or Morse practice. Variable amplitude. Parts to build 11/-.
300 Assorted 2 Watt Resistors. 1% to 20%, 13/8. 1% HIGH STABILITY RESISTORS

i watt 1%, 2/- each. Full range 10Ω to 10mΩ. Selected to i%. 6d. extra. Stock list availabe.

1% WIREWOUND RESISTORS More stable than high stab carbon, and wound to any value 1  $\Omega$  to 5k  $\Omega$ , 3/3; to 20k  $\Omega$ , 4/6, ½% add 3d. Circuits for Noughts and Crosses Machine. Demonstration Binary Adder/Subtracter. Analogue Multiplier/Divider, Football Pool Computer, Quadratic and Simultaneous Equation Solvers. Purther details on request.

### PLANET INSTRUMENT CO.

(W) DOMINION AVENUE. LEEDS

### WORLD RADIO & TV HANDBOOK 1967. 32/-

by JOHANSEN, postage 1/3

Guide to Broadcasting Stations new ed. by Wireless World 6/- P. & P. 7d. T.V. Fault Finding, 405, 625 lines by Data 8/6. P. & P. 10d. 1.v. Fault Finding, 405, 625 lines by Data 8/6. P. & P. 10d.
P. & P. 10d.
Circuits for Audio and Tape Recording by Judd. 7/6. P. & P. 10d.
Radio Valve Data, new 8th ed. by Wireless World 9/6. P. & P. 1/r.
Hi-Fi Year Book 1987 ed. 15/-. P. & P. 1/6.
Transistor Spees, and Subs. Handbook 1967 ed. by Techpress 21/r. P. & P. 1/r.
Multi Channel Radio Control by Warring 12/6. P. & P. 1/r.

Where possible 24-hour service guaranteed.

### UNIVERSAL BOOK CO.

12 LITTLE NEWPORT STREET, LONDON, W.C.2

(Leicester Square Tube Station)

# METRES

The thrills of VHF Amateur Radio! Complete Kit. 70-150 Mc/s. costs only 47/6 (by post. UK. 3/3 extra) also now available new transistor Short-Waye kit model TR2 10—180 metres. Ideal for beginners to Ham radio via simplified "Easy-Build" step-by-step instructions from 79/6. Write today enclosing a stamped addressed envelope for literature and full details. Overseas enthuslasts note we despatch to all parts of the world-local stamp OK for literature. "GLOBEKING" (Regd.) precision standard product tried and trusted by Amateurs everywhere.

**JOHNSONS** (Radio) St. Martins Gate, Worcester



Made by ANTEX — makers of the finest precision soldering irons in the world, this Soldering Kit contains everything you need for successful soldering. Unique plastic "tool-box" format (with space for iron stowage with plug) keeps everything where you want it.

ANTEX LTD. GROSVENOR HOUSE, CROYDON, SURREY. MUNicipal 2774/5

### R.S.T. VALVE MAIL ORDER CO. 144-146 WELLFIELD ROAD, STREATHAM, S.W.16

All valves brand new and boxed

Mon.-Sat. 9 a.m. -5.45 p.m. No Early Closing Open Daily to Callers

Tel. STR 0199, 1649

OA2 5/3 OC3 5/1- 1A7 7/9 LD5 6/- 1H5 7/6 1LD5 5/- 1N5GT 8/- 1N5GT 8/- 184 5/- 185 3/3 1T4 2/6 1A4 3/6 3Q5 6/6 3Q5 6/6 3Q6 7 5Z4G 8/- 5Z4G 8/- 6/3012 11/3 6A7 15/- 6A8G 12/6 6A8T 3/- 6AM5 2/6 6A8T 3/- 6AM5 3/- 6AST 19/6 6AST 19	6BE6 4/6 6BH6 7/- 6BJ76 7/- 6BQ7A 7/- 6BR7 10/6 6BR8 7/6 6BR8 7/6 6BR8 7/6 6BR9 7/6 6C4 3/- 6C5G 4/- 6	6K6GT 5/- 787 6K7M 5/- 787 6K7M 5/- 787 6K7G 1/3 744 6K7GT 4/8 9BW6 6K8GT 8/3 10F1 6K8GT 1/3 10F1 6K8GT 1/3 10F1 6K8GT 1/3 10F1 6K8GT 1/3 1284 6K8GT 1/3 1064 6KRGT 1/3 1064 6KRGT 1/3 106	14/- 28D/ 27/6 30C1 4/6 30C12 3/9 30FL 4/9 30FL 4/9 30FL 6/- 30PL 5/8 30PL T 7/6 30PL T 2/8 30PL T 2/8 30PL T 3/- 35L6 6/6 35Z4 3/6 35Z 2/9 37 3/8 42	10/- 11/- 11/- 15/- 16/- 16/- 6/- 6/3 7/- 11/- 5/- 6/6 11/- 13/- 13/- 13/- 13/- 13/- 13/- 13/-	50L6GT 8/- 75 5/- 78 4/- 80 5/- 80 5/- 85A2 8/- 150B2 14/- 150C4 12/- 801 5/- 801 5/- 801 5/- 801 5/- 807 7/- 866 10/- 954 4/- 1625 5/- 40224 R 15/- 40224 R 15/- 40224 R 15/- 4024 R 15/- 4024 R 15/- 4024 R 15/- 4024 R 15/- 4025 8/- 4021 10/- 4025 8/- 4021 10/- 4025 8/- 4021 10/- 6021 1	DF96 6/- DH77 3/6 5/- DH77 3/6 5/- DH77 3/6 5/- DK92 3/- DK91 5/- DK92 3/- DK96 6/6 6/- DL92 4/9 5/- DL93 3/6 DL94 5/9 DL95 6/6 DL96 6/- DL96 6/- DL96 6/- DY87 7/9 ES8CC 12/- EABC80 5/9 EB41 4/6 EB41 4/6 EB53 6/6 EBF89 6/6 EBF89 6/6 EBF83 7/- EBF89 6/6 EBL21 10/6 EB11 17/6 EB11 17/6 EB11 17/6 EB11 17/6 EB11 17/6 EB13 27/6	ECFN0 7/- ECFN2 7/- ECFN2 7/- ECHN2 7/- ECHN3 11/- ECHN3 11/- ECHN3 7/- ECLN0 6/6 ECLN3 8/- ECLN3 8/- EFN3 8/	EM81 7/- EM84 7/- ESU15027/6 EY61 7/- EY61 7/- EY81 6/- EY85 4/9 EZ35 4/9 EZ40 7/- EZ41 8/- EZ80 5/- EZ81 5/-	PCC189 10/- PCF80 6/8 PCF82 6/- PCF84 8/- PCF861 9/9 PCF861 9/9 PCF861 12/- PCF866 12/- PC	8130 25/- 8P4 9/- 8P41 1/6 8P41 1/6 8P41 1/6 8P61 1/- 8P1 1/6 8U25 19/6 8U25 19/6 8U25 19/6 8U25 10/6 019 30/- 025 10/6 028 10/6 028 10/6 028 11/6	UM80 7/- UU6 13/6 UU7 13/6 UU9 8/- UY21 7/6 UY41 6/3 VY85 5/- VY46 37/6 VR105/30 VR150/30 VR17/30 VR150/30 VR15
6AT6 3/9	6J5GT 4/8	7B7 7/- 128H7	2/9 37 3/9 42 2/9 50B5 5/- 50C5	5/-	DCC90 8/-	ECC82 4/9	EL84 4/6	PC86 9/-	PY801 7/-	UCL83 8/9	VCR97 85/-

SPECIAL 24 HOUR SERVICE OBSOLETE TYPES A SPECIALITY QUOTATIONS FOR ANY VALVE NOT LISTED C.W.O. No C.O.D. Postage 6d, per Valve

Send S.A.E. for list of 2,000 Types Manufacturers and Export Inquirles Welcome Special 24 Hour Express Mail Order Service

SETS OF VALVES Set of 4, 24/6 DAF96, DF96, DK96, DL96 BRAND NEW TRANSISTORS

AC127 8/- | OC25 11/- | OC71 AF114 7/- | OC28 16/- | OC72 AF115 7/- | OC36 9/6 | OC75 AF116 7/- | OC44 4/6 | OC76 AF117 5/- | OC45 3/6 | OC77 4/6 | OC81 | 4/-6/- | OC81m/pr 6/- | 12/6 6/- | OC81D | 4/-8/- | OC82 | 6/-4/- | OC82D 6/-pr | OC83 6/-12/6 | OC170 7/8 4/- | OC171 8/-6/- | OC200 3/-

PLEASE NOTE OUR NEW ADDRESS

### TV TUBES

REBUILT & RESCREENED

by Britain's largest independent Tube Rebuilder

SUFFOLK TUBES LTD. 1/3 Upper Richmond Road Putney, London, S.W.15 Tel.: Vandyke 4304/5267

MIDLAND TUBES LTD. 467/483 Oldham Road Manchester, 10 Tel.: Collyhurst 4412

# CIRCUITS YOUR

the Universal Wiring Board obtainable from your local Retailer

Retail enquiries to:

NORMAN ROSE (ELECTRICAL) LTD.

8 ST, CHAD'S PLACE, GRAYS INN ROAD, LONDON, W.C.1

Technical enquiries to:

VERO ELECTRONICS LTD., Chandler's Ford, Hampshire

# ANTEX LTD. GROSVENOR HOUSE, CROYDON, SURREY. MUNicipal 2774/5 with the NEW Antex

This is what the ANTEX Kit contains:

- Model CN240 15W Precision Iron with 3/16" bit, (used


PLUS

Handy Heat Sink





### **EQUIPMENT CABINETS** OF DISTINCTION



Illustrated in this advertisement are two fine cabinets from the Lewis Radio Range.

- These cabinets are just two of a really extensive range.
- · Each one carefully made by British Craftsmen and soundly constructed from the best materials available.
- Fill in coupon below to obtain FREE catalogue showing this wonderful range of cabinets.



### THE NEW LEWIS RADIO CATALOGUE

Designed to assist your choice of Cabinet.
The New Lewis Radio Cabinet Catalogue—the most comprehensive ever prepared. Sent absolutely FREE!
Please send your FREE cabinet catalogue.

NAME .....

ADDRESS .....

..... (Dept. P47)

Capitals please

100 Chase Side, Southgate, London N.14. Tel.: Palmer's Green 3733/9666

H.A.C. SHORT-WAVE

**NEW RELEASE: MODEL "DX"** 



Famous for over 30 years for Short-Wave Equipment of quality, "H.A.C." were the original suppliers of Short-Wave Receiver Kits for the amateur constructor. Over 10,000 satisfied customers—including Technical Colleges, Hospitals, Public Schools, R.A.F., Army, Hams, etc.

IMPROVED 1967 RANGE One-valve model "DX", complete kit—price 56/6 (Postage and packing 3/6.)

crostage and packing 3/6.)
Customers asy: "Definitely the best one-valve S.W. Kit available at any price." This kit contains all genuine short-wave components, drilled chassis, valve accessories and full instructions. Ready to assemble, and of course, as all our products—fully guaranteed. Full range of other S.W. kits still available, including the famous madel "k" (recommended by radio clubs). All orders despatched by return. (Mail order only.) Send now for a descriptive catalogue, order form, etc., to —

**'H.A.C.'' SHORT-WAVE PRODUCTS** 29 Old Bond Street, London W.1



# you need!

HOLE PUNCHES

Instant Type

å" dia	mete	r			 	6/10 ea
Screw	-up	Туре				
₹ dia	amete	er Tog	gle sw	itch	 	8/6 ,,
11[26]@3]4 - 17[6"	**				 	8/6 ,,
<u>5</u> "		B7G			 	9/- ,,
3"	11	B8A,	B9A		 	9/6 ,,
13"	**				 	10/2 ,,
7″ 6	**				 	10/8 ,,
					 	11/8 .,
	amete	er Int. (	Octal		 	13/4 ,,
14"	94				 	16/2 ,,
13"	11				 	18/10
11/2	11	B9G			 	21/8 ,,
13/4"	11				 	24/4 ,,
$2\frac{3}{32}''$	11	Mete	r		 • •	33/2 .,
		_				

Complete Set £9.3.6. No extra charge for postage and packing in the U.K.

Now supplied by

### TOMPKINS & LONGMAN LTD.

237 GIPSY ROAD WEST NORWOOD, S.E.27

Tel. Gipsy Hill 5000

### 4-STATION INTERCO



Solve your communica-tion problems with this new 4-Station Transistor Intercom (1 master and 3 Subs), in de-luxe plastic cabinets for desk or wall mounting. Call/talk/liten from Master to Subs and Subs to Master. Ideally suitable for Business. Sur-gery, Schools, Hospitais, Office and Home. Operates on one 9v battery. On/off switch. Volume control. Complete with 3 connecting wires each 66ft. and other accessories. P. & P. 6/6.



Modernise business or home with this new two-way Portable Transistor Intercom. Consisting of Master and Sub. in strong plastic cabinets, with chromium stands. Designed as a two-way instant communica-tion system. Call/talk/listen from Master to Sub and Sub to Master. Operates on one 9v battery. Sub to Master. Operates on one 9v battery. Complete with 60ft wire and battery. P. & P. 2/6.



Why not boost business efficiency with this incredible De-luxe Tolephone Amplifier. Take down long telephone messages or converse without holding the handset. Indispensable in office/home. On/off switch. Volume Control. Operates on one 9V battery. P. & P. 2/6. Battery 2/6 extra. Pull price refunded if returned in 7 days.

WEST LONDON DIRECT SUPPLIES (PW4)
169 KENSINGTON HIGH STREET, LONDON, W.S.

### NEW RANGE U.H.F. AERIALS FOR BBC 2 (625) line transmissions

All U.H.F. aerials now fitted with tilting bracket and 4 element grid reflectors.

Loft Mounti-Arrays.

Loft Mounti-Arrays.

Loft Mounti-Arrays.

Loft Mounti-Arrays.

Loft Mounti-Arrays.

Loft Mounti-Bracket and Loft Mounting with element.

157.6. Wall Mounting with Cranked Arm. 7 element.

167.- 14 element. 75.- 18 element. 82/6.

Mast Mounting with 2in. clamp. 7 element.

162/6. Hast Mounting with 2in. clamp. 7 element.

162/6. Hast Mounting with 2in. clamp. 7 element.

162/6. Helement. 70.- Chimney Mounting Arrays.

162/6. The Lement. 70.- Complete with the complete. 7 element.

162/6. Helement. 87/6: 18 element. 95/-. Complete assembly instructions with every unit.

Low Loss Cable. 1/6 yd. U.H.F. Preamps. from 75/-. State clearly channel number required on all orders.

### BBC · ITV · F.M. AERIALS



BBC (Band 1). Telescopic loft, 21/-. External S/D. 30/-. "H" £2.10.0.

TTV (Band 3). 3 Element loft array, 25/-, 5 element, 35/-. Wall mounting, 3 element, 35/-. 5 element, 45/-.


43)-. Combined BBC/ITV. Loft 1+3, 41/3; 1+5, 48/9; Wall mounting 1+3, 56/3; 1+5, 63/9; Chimney 1+3, 63/9; 1+5, 71/3.

VIIF transistor pre-amps, 75/--

F.M. (Band 2). Loft S/D. 12/6, "H", 30/-, 3 element. 52/6. External units available. Co-ax cable. 8d. vd. Co-ax blugs. 1/3. Outlet boxes. 4/6, Diplexer Crossover Boxes. 12/6, C.W.O. or C.O.D. P. & P. 5/-. Send 6d. stamps for illustrated lists.

Quotations for special arrays available on request

K.V.A. ELECTRONICS (Dept. P.W.) 27 Central Parade, New Addington Surrey LOD 2266



12 AND 20 WATT MONO AND STEREO TRANSISTOR AMPLIFIERS

(9) POWER AMPLIFIERS. 12 watts RMS output. 100mV input. 30 c/s to 20 kc/s -1dB. 6-transistor Push-puil. Panel size 4 x 2\frac{1}{2} x 1in. H/S 4 x 4in. (leaflet on request). MPA10/3 3-5 ohm spkr. £4.10.0. p.p. 2/6. MPA10/18 8-16 ohm spkr. £5.5.0, p.p. 2/6. (Mains until 1 or 2 ampliflers, 59/8, p.p. 2/6)

The Finest High Fidelity at Unbeatable Prices

### 25 WATT AMPLIFIER

8-Transistor design. Push-pull output for 7½ to 16 ohm speaker. 150mV input. 30c/s to 20kc/s-1dB. For use with valve or transistor pre-amplifiers as item (10) above. PRICE BUILT £7.19.6 P.P. AND TESTED (Mains unit 79/6, p.p. 2/6)

(13) MULTIMETERS SCOPE
PT34 1kV 39/6 EP30k 30kV £6.10.0
PT10 2kV 75/- EP50k 50kV £9.19.6
111-2 20kV 69/6 500 30kV £8.17.6
PT5S 20kV £5.19.6 EP100k 100kV £10.10.0

€ CT52 Scopes £22.10.0. P.P. 10/--

Complete range of test equipment in stock
(16) NOMBREX TEST UNITS

★ 150 kc/s—350 mc/s RF Generator £10.10.0. All Transistor. ★ 10 c/s—100 kc/s Transistor. £16.19.6 Audio Generator.

> (15) GARRARD BATTERY 2-SPEED TAPE DECK

Brand New with R/P head. erase/osc. head, tape cassette Specifications and osc. circuits. 2 speed 2-track 9 volt operated. List Price 13 gns.

PRICE £8.19.6 P. &

COMPONENTS AND EQUIPMENT. The largest range in the country. 8/6 buys 200-page catalogue with discount vouchers (see back page)

(10) PREAMPLIFIERS. 8 input selector. Treble, bass, volume, filter controls. 1½mV to 100mV inputs. Battery operated or from Mains Unit. Output up to 150mV ▶ DETAILED BOOKLET ON REQUEST MP2 Mono 9½ x2½ x 10. £5.10.0, p.p. 2/6 (grey and gold front panel 8/6). \$P4 Mono/Stereo, 9 x 3½ x 1½in. £10.19.6, p.p. 3/6 (front panel plate 12/6)

ALL UNITS BUILT AND TESTED

12) MW/LW QUALITY TRANSISTOR RADIO TUNER

Fully tunable superhet with excellent sensitivity and selectivity. Output up to ½ volt peak. Complete with front panel, etc. 9 volt operated. For use with any amplifier or tape recorder.

TOTAL COST £3.19.6 P.P.

4) VHF FM TUNER

Supplied as 2 Preassembled Panels, plus metal work Superhet design. 88-108 Mc/s. 9 volt operated. 6 Mullard Transistors. Total cost to assemble £12.17.6, p.p. 2/6


STABILISED POWER SUPPLY

Two outputs. 3.6 voit and 9.6 volt up to 250mA each. Transistorised and Zener stabilised. 110 to 250 volt mains input in case with leads. PRICE 67/6, p.p. 2/6.

(17) 5 WATT AMPLIFIER
6-Transistor Push-pull, 3 ohms, 6mV into
1K, 12-18V supply, 2½ x2x 1½ in.
BUILT AND TESTED
(optional mains units 54/-) 69/6 P.P.
(optional mains sunits 54/-)

1½ watt version 59/6.
Matching Preamplifier, 6 inputs, treble/bass/selector/volume controls. 6-10mV o/put. 9-18V supply 79/6, p.p. 2/-.
For use with any Transistor Amplifier

(18) FMT41 FM TUNER. 6-transistor 3 diode design. Completely built and tested £8.10.0 p.p. pletely built and tested £8.10.10 p.p. AMT31. Med. Wave Tuner Built ready to use. 79/6.



# Loudspeakers and Loudspeaker Cabinets


SEE BACK COVER FOR MORE ITEMS OF INTEREST

A Philips Paperback

P. W. Van Der Wal

This book provides particulars of numerous different speaker boxes, and is intended to be a source of information on various matters which, although apparently incidental, must nevertheless be given due consideration if the best results are to be obtained. To enable the "do-it-yourself" enthusiast to deal with certain problems which may arise during the construction of the boxes, a chapter of practical hints is also included.

107 pp **15s** net 8d postage available from leading booksellers



ILIFFE BOOKS LTD. DORSET HOUSE, STAMFORD STREET, LONDON, S.E.1.

### Z & I AERO SERVICES LTD.

Please send all correspondence and Mail-Orders to the Head Office

When sending cash with order, please include 2/6 in £ for postage and handling MINIMUM CHARGE 2/-. No C.O.D. orders accepted

Retail Shop 85 TOTTENHAM COURT ROAD LONDON W1 Tel. LANgham 8403 Open all day Saturday

040 04	LCATTO 101	Lever Fr	10E0 10'					ET 00 1710	10m42	DI 500 45:5	. Viora
OA2 6/- OA3 10/- OB2 6/- OC3 6/- OD3 6/-	6AH6 10/- 6AK5 5/- 6AL5 3/- 6AM6 4/- 6AN8 10/-	6F7 5/- 6F8G 5/- 6F11 6/- 6F12 4/- 6F13 6/6	10F9 10/- 10F18 9/- 10L1 7/6 10P13 15/- 10P14 15/-			Fully Gua		EL38 17/6 EL41 8/6 EL42 7/6 EL81 9/- EL82 8/-	KT41 7/6 KT44 5/- KT45 15/- KT66 16/- KT67 45/-	PL500 13/6 PL504 15/- PT15 15/- PX4 20/- PX25 15/-	U251 6/- U281 12/- U282 12/- U301 11/- U403 7/-
OZ4A 5/- 1A3 4/- 1A5GT 5/- 1A7GT 8/- 1B3GT 8/-	6AQ4 5/- 6AQ5 5/6 6AR5 6/- 6AR6 6/- 6AR8 17/6	6F14 15/- 6F15 11/- 6F17 6/- 6F18 7/6 6F23 10/-	11D3 7/- 11D5 7/- 12AC6 8/- 12AD6 9/- 12AE6 7/6	- 1	Fal	eriX/BI	RAND	EL83 7/- EL84 4/3 EL85 7/6 EL86 8/- EL90 5/6	KT76 8/- KT88 23/- LP2 7/- MH4 5/-	PY32 8/6 PY33 8/6 PY80 5/6 PY81 6/- PY82 5/6	U404 5/- U801 17/- UABC80 5/3 UAF42 9/- UB41 10/-
1C5GT 5/- 1D6 8/- 1D8GT 6/- 1G4GT 8/-	6A85 5/- 6A86 6/- 6A87G 15/- 6AT6 4/6 6AU6 5/6	6F24 12/- 6F25 12/- 6F28 10/6 6H6 2/-	12AL5 7/- 12AQ5 7/- 12AT6 5/- 12AT7 4/- 12AU6 6/-		1	IC VA		EL91 2/6 EL95 5/- EL360 22/- EL821 6/- EL822 16/-	MH41 9/- MHL4 5/- ML4 8/- MB/PEN 8/- MS/PENT	PY83 6/- PY88 8/- PY301 11/- PY800 6/-	UBC41 8/- UBC81 8/- UBF80 6/6 UBF89 7/-
1G6GT 7/- 1H5GT 7/- 1L4 2/6 1N5GT 8/- 1R4 6/-	6AU8 9/- 6AV5GTA 11/- 6AV6 5/-	6J4 9/- 6J6 4/- 6J6 3/6 6J7Q 5/- 6K6G 6/-	12AU7 5/6 12AV6 5/6 12AV7 8/- 12AW6 20/-	30P18 6/6 30P19 13/- 30PL1 15/- 30PL13 15/-	1267 20/- 2050 12/- 4313C 20/- 5651 7/6	DH63 6/- DK32 8/- DK40 11/- DK91 6/-	ECC189 11/- ECC804 10/- ECF80 7/- ECF82 7/6	ELL80 13/- EM34 13/- EM35 8/- EM80 7/-	PABC80 7/6 PC86 11/- PC88 11/- PC97 7/6	PY801 6/- PZ30 8/6 QP21 5/- QP25 5/- QP230 5/-	UC92 6/- UCC84 9/- UCC85 6/6 UCF80 9/6
1R5 6/- 184 5/- 185 4/6 1T4 3/-	6AW8A 12/6 6B4G 17/- 6B8 7/- 6B8G 2/6 6BA6 4/6	6K7GT 5/- 6K8 8/- 6K8G 4/- 6L6GC 7/6	12AX7 6/- 12AY7 10/- 12B4A 9/- 12BA6 6/- 12BE6 5/6	30PL14 15/- 35A3 10/- 35A5 10/- 35B5 12/- 35C5 6/6	5654 8/- 5670 10/- 5718 10/- 5749 10/- 5751 12/-	DK92 8/- DK96 7/- DL33 6/6 DL35 5/- DL68 10/-	ECF83 12/- ECF86 9/6 ECH35 11/- ECH42 9/6 ECH81 5/3	EM81 7/- EM84 7/- EM85 11/- EN31 15/- EN91 6/-	PC900 9/- PCC84 5/6 PCC85 7/- PCC89 11/-	QQVO2-6 45/- QQVO3-10 30/- QQVO6-40	UCH42 9/- UCH42 9/- UCH43 8/- UCH81 6/3 UCL81 9/-
1T5GT 6/- 1U4 5/- 1U5 6/- 1V2 10/- 1X2B 7/-	6BA7 15/- 6BE6 4/6 6BF6 6/- 6BF7 15/- 6BG6G 16/-	6L7 5/- 6L17 9/- 6L18 6/- 6LD20 5/- 6N7GT 7/-	12BH7 6/- 12BY7 10/- 12C8 4/6 12E1 20/- 12K5 8/-	35D5 12/- 35L6GT 6/- 35W4 4/6 35Z3 10/- 35Z4G 4/-	5763 10/- 5814A 10/- 5965 5/- 6060 5/- 6080 25/-	DL69 12/6 DL91 5/- DL92 5/- DL93 4/- DL94 6/-	ECH83 7/6 ECH84 9/- ECL80 7/- ECL81 7/6	EN92 6/- EY51 7/- EY81 7/- EY83 9/- EY84 7/6	PCC 89 11/- PCC805 11/- PCC806 11/- PCE800 10/6 PCF80 6/3	90/- Q883/3 7/6 Q892/10 4/- Q895/10 5/6 Q8150/158/-	UCL82 7/3 UCL83 9/- UF9 10/- UF41 8/- UF42 9/-
2C26A 7/- 2C34 7/6 2C51 10/- 2CW4 12/-	6BH6 7/6 6BJ6 7/6 6BK4 22/6 6BK7A 9/- 6BL7GTA	6P25 12/- 6P28 12/6 6Q5G 15/- 6Q7 7/- 68A7 7/-	12K7GT 7/- 12K8 8/- 12Q7G 4/- 128A7 7/- 128C7 4/-	35Z4GT 8/6 35Z5GT 5/6 42 6/- 431U 8/- 50A5 12/-	6146 25/- 6159 32/- 6293 60/- 6360 30/- 6939 45/-	DL95 7/- DL96 7/- DM70 5/8 DY30 8/- DY86 6/6	ECL82 6/3 ECL83 9/6 ECL84 12/- ECL85 11/6 ECL86 9/-	EY86 6/6 EY87 8/- EY88 8/6 EZ22 6/- EZ35 5/6	PCF82 6/6 PCF87 11/6 PCF800 10/- PCF801 9/6	Q81200 10/- Q81202 8/6 Q81203 8/6 Q81215 12/-	UF43 8/- UF80 7/- UF85 7/6 UF86 9/-
2D21 6/- 2E24 40/- 2E26 22/8 3A4 4/- 3A5 7/-	6BN6 7/6 6BQ7A 7/- 6BR7 11/-	68C7 9/- 68F5 8/- 68F7 7/- 68G7 6/-	128G7 5/- 128H7 4/- 128J7 4/- 128K7 5/-	50B5 6/3 50C5 6/- 50CD6G27/6 50L6GT 6/-	7551 30/- 7586 22/6 7895 22/6 9002 5/6	DY802 8/- E88CC 12/6 E90CC 10/- E92CC 7/-	EF36 5/- EF37A 8/- EF39 6/- EF40 9/- EF41 8/6	EZ40 7/6 EZ41 8/- EZ80 5/- EZ81 5/-	PCF802 9/6 PCF806 11/- PCF806 12/- PCF808 12/- PCL80 10/6	QV03-12 10/- QV05-25 9/- R1 8/- R2 8/-	UL41 9/- UL84 6/6 UM4 10/- UM80 5/-
3AV6 6/6 3B7 5/- 3B28 40/- 3D6 4/- 3E29 60/-	6BR8 5/- 6B87 17/- 6BW6 7/- 6BW7 10/- 6BZ6 6/-	68H7 4/- 68J7 7/- 68K7 6/- 68L7GT 6/- 68N7GT 5/6	128L7GT7/6 128N7GT7/6 128R7 5/- 1487 18/- 20D1 9/-	52KU 7/- 55CG 30/- 58CG 45/- 75C1 13/- 80 6/-	9003 9/- 9005 15/- A1820 20/- AC/HL/DD 8/-	E180CC 8/- E180F 17/6 E182CC 23/- EA50 2/- EABC80 6/6	EF42 11/- EF52 8/- EF54 6/- EF80 5/-	EZ90 4/- GC10B 35/- GS10H 40/- GTE175M 12/-	PCL81 9/- PCL82 7/- PCL83 8/6 PCL84 7/6 PCL85 9/-	R10 15/- R18 7/6 8P2 4/- 8P41 5/- 8P61 4/-	UM81 10/- UU5 8/- UU7 10/- UU8 7/- UU9 7/-
3Q4 7/- 3Q5GT 6/6 384 5/- 3V4 6/-	6BZ7 11/- 6C4 3/6 6C5GT 6/- 6C6 4/- 6C9 11/-	68Q7 7/- 68R7 7/- 6T8 6/6 6U8 7/6	20F2 13/- 20L1 13/- 20P1 12/- 20F3 12/- 20P4 13/-	83A1 12/- 85A1 25/- 85A2 7/6 85A3 5/6 90AG 46/-	AC/HL/ DDD 10/- AC/TH1 8/- AC/VP2 15/- AR8 6/-	EAC91 4/- EAF42 8/6 EBC33 7/- EBC41 8/6 EBC81 6/3	EF83 10/- EF85 6/6 EF86 6/3 EF89 5/6 EF91 4/-	GU50 25/- GZ30 7/6 GZ32 10/- GZ34 10/- GZ37 12/-	PCL86 8/6 PCL88 10/6 PCL800 12/- PCL801 10/6 PEN25 5/-	8U45 15/- 8U2150A 12/- TP22 7/-	UU10 8/- UY1N 9/- UY21 9/- UY41 6/6 UY82 9/6
4THA 8/- 4TSP 8/- 4X150A 100/- 5R4GY 9/-	6C31 12/- 6CB6 5/- 6CD6GA17/- 6CG7 10/- 6CH6 6/-	6U8A 9/6 6V6GT 6/6 6X4 4/- 6X5GT 5/6 6Y6G 9/-	20P5 11/- 25L6GT 6/6 25Z4G 8/- 25Z5 8/- 25Z6GT 11/-	90AV 46/- 90C1 12/- 90CG 25/- 90CV 25/- 117N7 30/-	ARP12 3/6 AT825 9/- AW6 5/- AZ11 6/- AZ12 9/-	EBC90 4/6 EBC91 5/- EBF80 7/6 EBF83 8/- EBF89 7/-	EF92 2/6 EF98 4/6 EF94 5/6 EF95 5/-	HABC80 8/- HBC90 5/- HBC91 5/6 HF93 6/- HF94 6/-	PEN45 7/- PEN45DD 12/- PEN46 6/- PEN220A	TP25 5/- TP2620 7/6 TT21 35/- TZ40 40/- U10 8/-	UY85 6/- VP23 3/6 VP41 5/- VU39 8/-
5U5GB 6/6 5U8 8/- 5V4G 8/6 5Y3GT 5/-	6CL6 9/- 6CU6 11/- 6CW4 12/- 6CY5 9/-	7B6 11/- 7B7 7/- 7B8 8/- 7C5 11/- 7C6 6/6	28D7 7/- 30A5 7/- 30C1 6/3 30C15 11/6	150B2 10/- 150B3 8/- 211 30/- 807 9/-	AZ31 9/- AZ41 7/- CBL31 15/- DA90 4/-	EBL31 20/- EC86 12/- EC88 11/- EC91 5/-	EF96 2/6 EF98 10/- EF183 6/6 EF184 6/6 EF800 8/-	HL2 4/- HL2K 4/- HL23 6/- HL23DD6/-	7/- PEN38310/- PEN384 7/- PEN453DD	U12/14 8/- U17 5/- U18/20 8/6 U21 7/-	W81M 6/- W729 10/- X76M 7/6 XC12 6/6
5Z3 7/6 5Z4G 7/- 6/30L2 8/6 6A8 8/- 6AB4 6/6	6CY7 11/- 6D4 15/- 6D6 3/- 6DK6 8/- 6DQ6G 11/-	707 5/- 7H7 8/- 787 22/- 7Y4 8/-	30C17 11/6 30C18 11/- 30F5 10/- 30FL1 14/- 30FL12 19/-	815 35/- 832 20/- 837 17/6 866A 14/- 872A 40/-	DAC32 7/6 DAF40 10/- DAF91 4/6 DAF92 6/- DAF96 6/6	EC92 6/6 ECC35 17/- ECC40 9/6 ECC70 15/- ECC81 4/-	EF804 21/- EF811 12/- EF812 10/- EF814 12/-	HL41 4/- HL42DD8/- HL92 6/6 HL94 7/- HL132D 4/-	PENA4 7/8 PF86 7/6 PF818 10/- PFL200 14/-	U22 6/- U25 12/6 U26 12/6 U27 7/6 U37 20/-	XC15 4/6 XC16 7/- Y63 8/- Y65 5/-
6AB7 4/- 6AC5GT10/- 6AC7 4/- 6AF4 10/- 6AF6G 11/-	6D84 15/- 6E5GT 8/- 6EA8 11/- 6F1 14/- 6F4 30/-	7Z4 6/- 9BW6 7/- 10C1 12/- 10C2 13/- 10D1 7/-	30FL13 8/- 30FL14 13/- 30L1 5/6 30L15 15/- 30L17 15/-	884 15/- 955 3/- 956 2/- 957 5/- 958A 4/-	DC90 7/- DCC90 7/- DF33 8/- DF64 5/- DF91 3/-	ECC82 5/- ECC83 6/- ECC84 6/6 ECC85 5/- ECC86 7/-	EH90 7/6 EK90 4/6 EL22 15/- EL33 12/6 EL34 9/6	HL133DD 10/- HN309 15/- HY90 4/6 KT2 7/-	PL36 9/- PL38 16/- PL81 6/- PL82 7/- PL83 6/6	U50 5/- U52 6/6 U70 4/6 U76 4/- U78 4/-	Z22 5/6 Z62 5/- Z63 9/- Z66 10/- Z759 23/-
6AG5 2/6 6AG7 6/-	6F5G 8/-	10F1 9/- 10F3 8/-	30P12 9/- 30P16 7/-	959 8/- 991 7/-	DF92 2/6 DF96 7/-	ECC91 3/6	EL35 5/- EL36 8/6	KT32 6/6	PL84 6/6 PL302 13/-	U191 11/- U193 7/-	Z803U 15/- Z900T 13/-

### TRANSISTORS

		_	-	-	_		
OC16	25/-	OC81M	5/-	ACY 17	8/6	A8Y26	6/6
OC23	15/-	OC81D	M 5/-	ACY18	5/6	ABY28	
0024	17/8	OC83	5/-	ACY19	6/6	ASZ20	7/6
OC25	9/6	OC84	5/-	ACY20	5/-	ASZ21	15/-
OC26	8/-	OC122	14/-	ACY21	6/-	GET10	3 5/6
OC28	12/6	OC139	8/-	ACY22	5/-	GET11	
OC29	14/9	OC140	10/-	AD140	16/-	GETIL	4 4/-
OC35	12/6	OC141	22/6	AD149	16/-	GET11	5 8/8
OC36	12/6	OC170	6/-	AF102	18/-	GETII	612/-
OC42	5/-	OC171	6/-	AF114	8/-	GET87	5 9/6
OC43	9/-	OC200	7/6	AF115	7/-	GET88	
OC44	5/-	OC201	17/6	AF116	7/-	MAT10	18/6
UC45	4/6	OC202	13/6	AF117	6/-	MAT12	0 7/9
OC70	5/-	OC203	10/6	AF118	14/-	MAT12	18/6
OC71	5/-	OC204	15/-	AF124	9/-	V30/30	P20/-
OC72	5/-	OC205	15/-	AF125	8/6	2N697	13/-
OC73	9/-	OC206	22/6	AF126	8/-	2N1134	37/-
OC75	6/-	AC107	10/-	AF127	8/-	ZT65	25/-
OC76	6/-					ZT83	12/-
OC77	8/-	AC127	7/6		22/6	ZT91	40/-
OC78	5/-	AC128	8/-	AFZ11	17/-	ZT152	54/-
OC78D	5/-	AC176	7/6	AFZ12	12/6	ZT153	54/-

STC SILICON JUNCTION RECTIFIERS, HALF WAVE 3 AMPS D.C.

R8330, 420 piv. 6/-R8340, 560 piv. 7/-R8350, 700 piv. 7/6 R8360, 840 piv, 8/-R8370, 980 piv, 9/-R8380, 1120 piv, 10/-

TEXAS SILICON FULL-WAVE BRIDGE RECTIFIERS

1B20K10 100 piv, 2 amps...dimensions 1.4 x 1.4 x .6in. 25/-1B40K10 100 piv, 4 amps, dimensions 1.4 x 1.4 x .6in. 30/-1B100M10, 100 piv, 10amps, dimensions 2½ x 2½ x 1in. 85/-Postage 1/6 per rectifier.

### **MULTIMETERS**

### TYPE MF15



TYPE MF15

A.C. and D.C. voltage ranges:  $0.10.30\cdot200.500\cdot1000\,V$ .

D.C. current ranges:  $500\,\mu\mathrm{A}.10\cdot100\,\mathrm{mA}$ .

Resistance ranges:  $100\,\mathrm{M}\,\Omega\cdot\mathrm{IM}\,\Omega$ . The meter is also calibrated for Inductance (10·1000H), capacity  $(0.6\,\mu\mathrm{F})$  and output level measurements. Sensitivity  $2000\,\mathrm{GV}$ . Accuracy  $\pm 2.5\,\%$  for D.C. and  $\pm 4\%$  for A.C. measurements.

Dimension:  $54\,\mathrm{X}\,31\,\mathrm{X}\,11\mathrm{m}$ . Price 43.3.0.

Type 108-IT: 24 range precision portable meter, 5400 o.p.v. D.C. Volts: 2.5-10-50-250-500-2500V. A.C. Volts: 10-50-100-250-500-2500V) D.C. current 0.5-5-50-500mA Resistance 2000-20,000 ohms; 2-20 megohms. Power output callbration in A.C. for 600 ohms line. Complete with prods and batteries, £5.5.0, P. & P. 5/-

Our new piec list of Valves. Tubes and Semiconductors is now ready. In addition to listing prices of some 2.300 types it is a useful reference work giving: Valve and Tube Equivalents. Specification of Microwave Tubes. Cathode Ray Tubes and Semiconductors. Send S.A.E. (toolseap) now to cet your copy free of charge.

WE REQUIRE KLYSTRONS TYPE 723A/B and 2K25 30/- paid subject to test

### HEADPHONES

HEADPHONES
DLR5. Low Impedance, balanced armature. Earpieces can be used as sound powered Microphone, 10/-.
No. 10 Assembly, Moving Coil Headphones with moving coil Hand Microphone litted with press-to-talk switch. Rubber earpads. Cord terminated with army type 5-point moulded connector. Low Impedance. Braud new, 20/- es. Small quantity awailable if second hand assemblies, checked, in perfect order, 8/6 en. P. & P. 8/6 per set.

### CATHODE RAY TUBES

DG7/5. 55/-	4GP4, 100/-	5BP1, 80/-
DG7/6. 80/-	48P7, 200/-	5CP1, 40/-
VCR139A, 30/-	48P11, 200/-	5UP7, 60/-
3BP1 55/-	48P31, 200/-	90EG4P. 180/-
3G F1. 40/-		

## TRANSISTOR CIRCUIT COMPONENTS Variable Twin Gang Miniature Tuning Capacitor.

two section. 4-165pF. and 3-65pF, with 1-8pF	
trimmer, complete with Broadcast Band Oscil-	
lator Coil	6/6
WEYRAD RA2W FERRITE ROD AERIAL	
LW/MW winding with Car Aerial Coupling	12/6
OSMOR Subminiature Transformer for Mains-to-	
Transistor supply conversion, Type MT9, Output	
9-0-9 v. at 80mA	10/-
Suitable Germanium Diode G.17M	3/6

itable Germanium Diode G.J7M Packing and postage 2/- per order.

HEADPHONES
No. 10 Assembly. Moving Coil headphones with moving coil microphone fitted with press-to-talk switch. Low impedance. Brand new

20/-

# PRACTICAL WIRELESS

# blueprints

The following blueprints are available from stock. Descriptive text is not available but the date of issue is shown for each blueprint. Send, preferably, a postal order to cover cost of the blueprint (stamps over 6d. unacceptable) to Blueprint Department, Practical Wireless, George Newnes Ltd., Tower House, Southampton Street, London, W.C.2.

	(Oct. 1962)	5/-	The Celeste 7-transistor Portable Radio
The Berkeley Loudspeaker Enclosure The Luxembourg Tuner	(Dec. 1962)	5/-	Transistor Radio Mains Unit 7 Mc/s Transceiver (June 1964) 5/-
The PW Troubadour	( luno 1962)	7/6	The Citizen (December 1961) 5/-
The PW Everest Tuner	(June 1962)	1/0	The Mini-amp (November 1961) 5/-
The PW Britannic Two	(May 1962)	6/-	The PT Multimeter (October 1961) PT 5/-
,			The Beginner's Short Wave Superhet (Dec. 1964) 5/-
Beginner's Short Wave Two S.W. Listener's Guide	(Nov. 1963)	5/-	The Empire 7 Three-band Receiver (May 1965) 5/-
Beginner's 10-watt Transmitter	(=		Electronic Hawaiian Guitar (June 1965) 5/-
Transmitting and Aerial Data	(Dec. 1963)	5/-	Progressive SW Superhet (February 1966) 5/-
PW "Sixteen" Multirange Meter	(Jan. 1964)	5/-	Beginners' 5-Band Receiver Home Intercom Unit (Dec. 1966) 5/-

PLEASE NOTE THAT WE CAN SUPPLY NO BLUEPRINTS OTHER THAN THOSE SHOWN IN THE ABOVE LIST. NOR ARE WE ABLE TO SUPPLY SERVICE SHEETS FOR COMMERCIAL \*\*RADIO, TV OR AUDIO EQUIPMENT.

# PRACTICAL WIRELESS

# query service

Before using the query service it is important to read the following notes:

The PW Query Service is designed primarily to answer queries on articles published in the magazine and to deal with problems which cannot easily be solved by reference to standard text books. In order to prevent unnecessary disappointment, prospective users of the service should note that:

- (a) We cannot undertake to design equipment or to supply wiring diagrams or circuits, to individual requirements.
- (b) We cannot undertake to supply detailed information for converting war surplus equipment, or to supply circuitry.
- (c) It is usually impossible to supply information on imported domestic equipment owing to the lack of details available.

- (d) We regret we are unable to answer technical queries over the telephone.
  - (e) It helps us if queries are clear and concise.
- (f) We cannot guarantee to answer any query not accompanied by the current query coupon and a stamped addressed envelope.

### QUERY COUPON

This coupon is available until 7th April, 1967 and must accompany all queries in accordance with the rules of our Query Service.

PRACTICAL WIRELESS, APRIL 1967

Published on or about the 7th of each month by GEORGE NEWNES LIMITED. Tower House. Southampton Street, London, W.C.2, and printed in England by WATMOUGHS LIMITED. Idle. Bradford; and London. Sole Agents for Australia and New Zealand; GORDON & GOTCH (A/sia) Ltd. South Africa: CENTRAL NEWS AGENCY LTD. Rhodesia. Malawi and Zambia: KINGSTONS LTD. East Africa: STATIONERY & OFFICE SUPPLIES LTD. Subscription rate including postage for one year: To any part of the World £.16.0.



### 1967 CATALOGUE 200 PAGES PLUS!

### COMPLETELY NEW EDITION -- HUNDREDS OF NEW LINES

- Contains the largest and most comprehensive range of components and equipment available. Over 5,000 stock lines with more data, more information and illustrations. Hundreds of bargain lines. You cannot afford to be without a copy of this catalogue. Supersedes all previous editions. PRICE 7/6, p.p. 1/-
- Total value 10/- for use on purchases. Pay for catalogue after use.



Unbeatable value — 200 packed pages — 10/- value discount vouchers













	MARRIOT TAPE HEADS
	R/RP/3 Med z. 7/6. R/RP/1 High x,
	P/1 High z + R/E/I erase on block,
	Track L/RPS/12 High z 15/
	Med z 19/6. L/ES 9 erase, 12/6.
Also HR	-RP single track Rec/Play Med z 6/6.

DEAC RECHARGEABLE BATTERY DEAC CHARGER

DEAC CHARGER
To charge 3.6 volt and 9.6 volt packs.
Fully mains isoated
in moulded case.
45/-45/- P.P.

		SCR	S (TH	YRIST	ORS)		
	• 1	AMP	SERIE	S WI	RE I	LEAD	8
50	PIV		7/6	100	b1b		7/6
200	PIV		12/6	300	PIV	- 1	15/-
400	PIV	(280 V	Rms)				17/6
100	PIV	. 3 Am	p Stud	Type			9/6
			(280V			Type	25/-
			(280V				

### FM STEREO DECODER

7 Mullard Transistors. Printed Circuit Design with Stereo Indicator. For use with any valve or transistor FM. Uses pot cores to Millard design and ger and silleon tran-sistors. Leafet on request. Complete Kit Price £5.19.6 P.P. 2/-

# VHF FM TUNER TO BUILD (5) VHF FM TUNER TO BUILD 87/105 Mc/s Transistor Superhet. Geared tuning. Terrific quality and sensitivity. Por valve or transistor suppliers. 4 x 3½ x 2½m. Complete with dial plate. 5 Mullard Transistors (FM Decoder Kit 25.19.8, P.P.

TOTAL COST TO BUILD 6. £6.19.6

					600	COUNC	t Assembly 20 - e	A GI CO		_
	GARRARD	DE	CKS-BRAND 1	NEW F	ULI	LY	GUARANTEED			
0 mono	£5 19		SP25 stereo	£10			401 less cart. arm			
mono	£6 9	6	SP25 Deram	£13	19		AT6 mono Mk. II			
0 mono	£6 9	в	AT60 less cart.	£10	19		AT6 stereo Mk. II		10	
0 stereo	£6 19	6	AT60 mono	£11	10		AT6 Deram	£11		
0 1 m ster	eo £7 10	0	ATGO stereo	£11	19	6	Deccadec Mk. II	£17		
5 less cart		6	AT60 Deram	£14	19	6	A70 less cart.	£17	17	0
5 mono	£10 10	0	LABSO less cart	£25	0	0	(P. and P. 5/-	any ly	pe)	
4	III other make	e of	decks and cartrid	Re in ste	No.	List	on request			

### GLOBEMASTER MW/LW/SW PORTABLE RADIO TO BUILD

Full 3-waveband tuning. Pushbutton wave run 3-waveband tuning, rushbutton wave-change. Superhet printed circuit design. Black-chromed cabinet 11 x 7½ x 3½m. (SW 17-50 metres). Ear/Record sockets. 1 wart Push/Pull output. 6 Mulhard Transistors. Booklet on request.

TOTAL COST

stock.

1000

SP25

£7.19.6

(8) TOURMASTER TRANSISTOR CAR RADIO
7-Transistor MW LW Car Radio. 12 volt operated. 3 watt output. Prish-button wave-change. RF stake. Supplied built, boxel, ready to use with Speaker and Baitle. Car fixing kit and manufacturers current guarantee. Special Bargain Offer. Buy Nowl Leaflet on request. List Price 15 gns.

£9.9.0

VALVE AMPLIFIERS AND TUNERS IN CABINETS

● SA100, 5 + 5 watts
Stereo, 300ntv Injunt
FM Tuners, PU's, etc.
O/P 4 to 16 ohms, Mains
oprid £15.15.05.1.

£25.10.0

P.P.
£23.10.0

F23.10.0

F23.10.0

F23.10.0

F23.10.0

F23.10.0

F23.10.0

F23.10.0

F24.10.0

F25.10.0

F

Complete range of hi-fi equipment in

Demonstration room

Latest stock list on request. Special

open.

● AFM 200. AM/FM f30 P.P.

5/- (AFM100 and 200 may be used with any amplifier)

SUPPLIERS OF QUALITY COM-MORE THAN 20 YEARS.

NEWI STEREO TAPE PLAYER FOR CARS 32 gns. Mono version 26 gns. and F.M./Med. wave/Long wave Car Radio 25 gns. Leaflet on request.

TUNNEL DIODES
ImA 22/6; 5mA 15/-; 15mA 12/6.
Brand new at fraction of normal price.
Free Specs. supplied.

### TRANSISTOR CATALOGUE

Completely new 24-page 1967 edition. Hundreds of new types with details The largest range available. Send 1/. for your copy.

### INVERTOR KITS

12 volt input, output 230 volts a/c approx. 5a/s.

15 watt 67/6, p.p. 3/6

40 watt 97/8, p.p. 6/6

### REGENT-6 MWILW

POCKET RADIO TO BUILD 6-Transistor superhet. Geared tuning. Push-pull speaker output. Moulded cabinet 5 x 3 x 1\frac{1}{2}ins. Phone socket.

TOTAL COST 69/6 TINY TONE RADIO CONTROL

Miniature 27 Mc/s band, Radio Control Receiver. Size only 2 x 2 ½ in. Sensi-tive 4 transistor design. Complete building Instructions.

TOTAL COST TO BUILD

(1)

55/-

WE CAN SUPPLY FROM STOCK MOST OF THE PARTS SPECIFIED ON CIRCUITS IN THIS MAGAZINE SEND LIST FOR QUOTATION. OR BETTER STILL BUY THE NEW 1967 CATALOGUE. EVERYTHING YOU NEED IS LISTED.

"EXPLORER" (P.W. Jan. 1967) MW/VHF Receiver. All parts as specified (less chassis, etc.). 79/6. P.P. 2/8. Parts list on request.

### HENRY'S RADIO LTD.

303 EDGWARE RD., LONDON. W.2 PA Ddington 1008/9 (STI1 01-723-1008) Open Mon. to Sat. 9-6. Thurs. 1 p.m. Open all day Saturday

### \* MAYFAIR PORTABLE ELECTRONIC ORGAN

### Build the World's first All-Transistor Portable Electronic Organ Kit

 Plug-in printed circuits ● 170 transistors and devices ● 10 selected tone colours ● Fully sprung keyboard ● Vibrato ● 6 Octaves of generators ● Simple locked-in tuning ● 110/250 volt mains unit ● Cabinet size 30½" x 15½" x 9 Weight 351b. Cabinet with detachable legs, music stand and foot swell pedal

Fully detailed building manual with photos, drawings and full circuits.

TO BUILD YOURSELF IN EASY STAGES. ALL PARTS SOLD SEPARATELY.

### Detailed leaflet

START BUILDING FOR AS LITTLE \* COMPLETE KIT 99 GNS. AS £5. BUILD THE MAYFAIR A SECTION AT A TIME.

TION UNIT. For use with any organ of audio amplifier. 18 gns. p.p. 5/-

on request

(CARR. 30/-). ★ HP FACILITIES AVAILABLE.

TRANSISTORISED REVERBERA- COMPLETE RANGE OF STOCK.

Acclaimed by everyone

DESIGNED BY L. W. ROCHE

> SEE FOR YOURSELF CALL IN FOR DEMONSTRATION



Britain's best-selling hi-fi transistorised units 12 and 25 watt systems, test equipment, AM and FM tuners, etc. The new 1967 catalogue (see above) contains details and illustrations of hundreds of other stock lines. Order your copy now!