# THE REPORT 1983 ANTER THE REPORT OF THE STORY AND THE STOR



# SERVICING THE SONY LIVIELOUR ITT'S CHOPPER CIRCUITS JUNEXING FOR JOY

•

. .

2000/2500

- 12 - ] : k d

OWICKS CHIECENS 2 IN 10)

## Interested in Television Servicing? Try a ZED Pack. Effect Repairs at Minimum Cost. 10 Assorted switches including:

Pushbutton, Slide, Multipole, Miniature etc. Fantastic Value

£1.20

			Pack.	E
ZI	300 mixed $\frac{1}{2}$ and $\frac{1}{4}$ watt and		Z20	
	ture resistors		.95	
Z2	150 mixed 1 and 2 watt resi		.95	
Z3	300 mixed capacitors, mos amazing value		.95 Z21	
Z4	100 mixed electrolytics		.20 Z23	:
Z5	100 mixed Polystyrene Ca		.20	
Z6	300 mixed Printed Circuit			(
<b>Z</b> 7	Components	£1	.95 Z24	
LI	300 mixed Printed Circuit resistors	£1	.45 Z.25	
Z8	100 mixed High Wattage R		Z26	:
	wirewounds etc.	£2	.95 Z27	
Z9	100 mixed Miniature Cerai		Z28	
710	Plate caps		.50 .50 Z29	
Z10 Z11	25 Assorted Potentiometer 25 Assorted Presets, Skelet		.50 2.29	i
Z12	20 Assorted VDR's and		Z 30	
	Thermistors		.20	i
Z13	1 lb Mixed Hardware, Nuts		Z31	:
Z14	Selftappers, "P" clips etc. 100 mixed New and market		.20 Z32 Z33	
	transistors, all full spec. incl		Z34	ė
	PBC108, BC148, BF154, I	3F274,		:
	BC121L, BC238, BC184L		Z35	
(Z14A)	Lots of similar types 200 Transistors as above by	ONLY £4.	.95 Z36	:
(2177)	including power types like I		Z30	1
	2N3055, AC128, BFY50e			2
Z15	100 Mixed Diodes includin	g:		(
	Zener, Power, Bridge, Sign		Z39	3
	Germanium, Silicon etc. Al spec.	£4.	.95 Z40	e
Z 16	201N4148 Gen Purpose D			1
Z17	20 IN4003/10D2	£1.		2
Z 18	20 Assorted Zeners.		Z43	1
	I watt and 400 mw	£1.	.50 HT DIODES	
S	PECIALOFFER		. 20kV 2.5ma. 30	
Etch Kit	with Instructions, 150 sq	very sinus		
ins Paxe	olin Board, 1 Nylon Etch		50p ea. 3	for £
ins Pax Resist T Tweeze	olin Board, 1 Nylon Etch `ray, Set of 3 Etch Pens, rs, Abrasive Cleaner,		50p ca. 3	for £1
ins Pax Resist T Tweeze	olin Board, 1 Nylon Etch `ray, Set of 3 Etch Pens, rs, Abrasive Cleaner,	R	50p ea. 3 B.M. USERS LOOK!	for £1
ins Paxe Resist T Tweeze Thermo Chlorid	olin Board, 1 Nylon Etch ray, Set of 3 Etch Pens, rs, Abrasive Cleaner, ometer, 11b Ferric e. <b>ONLY £5.95.</b>	R No more I.C. socke	50p ea. 3 B.M. USERS LOOK! messy soldering ts for SL901 etc.	for £1
ins Paxe Resist T Tweeze Thermo Chloride	blin Board, 1 Nylon Etch ray, Set of 3 Etch Pens, rs, Abrasive Cleaner, meter, 11b Ferric e. <b>ONLY £5.95</b> . LECTROLYTIC	R No more I.C. socke SPECIAL	50p ea. 3 B.M. USERS LOOK! messy soldering ts for \$L901 etc. OFFER: 5 for £	for £1
ins Paxe Resist T Tweeze Thermo Chloride El 1µf63v	olin Board, 1 Nylon Etch ray, Set of 3 Etch Pens, rs, Abrasive Cleaner, ometer, 1 b Ferric e. ONLY£5.95. LECTROLYTIC 20 for £1.00	R No more I.C. socke	50p ea. 3 B.M. USERS LOOK! messy soldering ts for \$L901 etc. OFFER: 5 for £	for £1
ins Paxe Resist T Tweeze Thermo Chloride	blin Board, 1 Nylon Etch ray, Set of 3 Etch Pens, rs. Abrasive Cleaner, meter, 1b Ferric e. ONLY £5.95. LECTROLYTIC 20 for £1.00 10 for £1.00	R No more I.C. socke SPECIAL 100 for £1 SPI	50p ea. 3 B.M. USERS LOOKI messy soldering ts for SL901 etc. . OFFER: 5 for £ 2.50. ECIAL OFFE	for £1 24 1.00 <b>RS</b>
ins Paxe Resist T Tweeze Thermo Chloride Iµf63v Iµf350v 2.2µf63v 4µf350v	olin Board, 1 Nylon Etch ray, Set of 3 Etch Pens, rs, Abrasive Cleaner, meter, 1lb Ferric e. ONLY £5.95. LECTROLYTIC 20 for £1.00 10 for £1.00 10 for £1.00	R No more I.C. socke SPECIAL 100 for £1 100 Assor	50p ea. 3 B.M. USERS LOOKI messy soldering ts for \$L901 etc. OFFER: 5 for £ 2,50. ECIAL OFFE ted Polyester Cap	for £1 24 1.00 <b>RS</b>
ins Paxe Resist T Tweeze Thermo Chloride Iµf63v Iµf350v 2.2µf63v	blin Board, 1 Nylon Etch         iray, Set of 3 Etch Pens,         iray, Set of 3 Etch Pens,         iray, Set of 3 Etch Pens,         meter,       Ib         Ferric         e. ONLY £5.95.         LECTROLYTIC         20 for £1.00         10 for £1.00         20 for £1.00         20 for £1.00	R No more I.C. socke SPECIAL 100 for £1 100 Assor	50p ea. 3 B.M. USERS LOOKI messy soldering ts for SL901 etc. OFFER: 5 for £ 2,50. ECIAL OFFE ted Polyester Cap 296's and others	for £1 . 24 1.00 RS acito
ins Paxe Resist T Tweeze Thermo Chlorid Iµf63v Iµf350v 2.2µf63v 2.2µf63v 2.2µf63v 2.2µf16v 100µf25 160µf25	blin Board, 1 Nylon Etch 'ray, Set of 3 Etch Pens, rs, Abrasive Cleaner, meter, 1b Ferric e. ONLY £5.95. LECTROLYTIC 20 for £1.00 10 for £1.00 20 for £1.00 20 for £1.00 20 for £1.00 20 for £1.00 20 for £1.00 20 for £1.00	R No more I.C. socke SPECIAL 100 for £1 100 Assor Mullard C 160v-400 100 Assor	50p ea. 3 B.M. USERS LOOK! messy soldering ts for SL901 etc. OFFER: 5 for £ 2.50. ECIAL OFFE ted Polyester Cap (296's and others vonly ted Mullard C 280	for £1 . 24 1.00 RS pacito £ Vs
ins Pax Resist T Tweeze Thermo Chlorid 1µf63v 1µf63v 1µf350v 2.2µf63x 4µf350v 22µf16v 160µf25 330µf25	blin Board, 1 Nylon Etch           iray, Set of 3 Etch Pens,           iray, Set of 3 Etch Pens,           iray, Set of 3 Etch Pens,           meter,         1b Ferric           e. ONLY £5.95.           LECTROLYTIC           20 for £1.00           10 for £1.00           v         20 for £1.00	R No more I.C. socke SPECIAL 100 for £1 100 Assor Mullard C 160v-400 100 Assor Cosmetic	50p ea. 3 B.M. USERS LOOKI messy soldering ts for SL901 etc. OFFER: 5 for £ 250. ECIAL OFFE ted Polyester Cap 296's and others v only ted Mullard C280 imperfects etc.	for £1 . 24 1.00 RS pacito £ Vs
ins Pax Resist T Tweeze Thermic Chlorid Iµf63v 1µf350v 2.2µf63v 4µf350v 2.2µf63v 4µf350v 2.2µf63v 4µf350v 2.2µf63v 4µf350v 2.2µf63v 4µf25	blin Board, 1 Nylon Etch ray, Set of 3 Etch Pens, rs, Abrasive Cleaner, meter, 1b Ferric e. ONLY £5.95. LECTROLYTIC 20 for £1.00 10 for £1.00 20 for £1.00 20 for £1.00 v 20 for £1.00 v 20 for £1.20 v 20 for £1.20 v 8 for £1.00 v 8 for £1.00 v 8 for £1.00 v 10 for £1.00	R No more I.C. socke SPECIAL 100 for £1 100 Assor Mullard C 160v-400 100 Assor Cosmetic 200 Mulla	50p ea. 3 B.M. USERS LOOK! messy soldering ts for SL901 etc. OFFER: 5 for £ 2.50. ECIAL OFFE ted Polyester Cap (296's and others vonly ted Mullard C 280	for £1 . 24 1.00 RS bacito £
ins Pax Resist T Tweeze Thermc Chlorid <b>E1</b> 1µf63v 1µf350v 2.2µf63v 4µf350v 22µf16v 22µf16v 100µf25 330µf25 400µf40 470µf35	blin Board, 1 Nylon Etch ray, Set of 3 Etch Pens, rs, Abrasive Cleaner, ometer, 1lb Ferric e. ONLY £5.95. LECTROLYTIC 20 for £1.00 10 for £1.00 v 20 for £1.00 v 8 for £1.00 v 10 for £1.00 v 8 for £1.00 v 8 for £1.00	R No more I.C. socke SPECIAL 100 for £1 100 Assor Mullard C 160v-400 100 Assor Mullard C 160v-400 100 Assor Mullard C 200 Mulla Electrolyt etc.	50p ea. 3 B.M. USERS LOOKI messy soldering ts for SL901 etc. OFFER: 5 for £ 250. ECIAL OFFE ted Polyester Cap 296's and others v only ted Mullard C280 imperfects etc. rd Miniature ics Cosmetic imper	for £1 5 . 24 1.00 <b>RS</b> vacito £ S £ :rfect: £
ins Pax Resist T Tweeze Thermc Chlorid 1µf63v 1µf63v 2µf63v 2µf63v 2µf16v 100µf25 330µf25 400µf40 470µf25 470µf35	blin Board, 1 Nylon Etch ray, Set of 3 Etch Pens, rs, Abrasive Cleaner, meter, 1b Ferric e. ONLY £5.95. LECTROLYTIC 20 for £1.00 10 for £1.00 20 for £1.00 20 for £1.00 20 for £1.00 v 20 for £1.00 v 20 for £1.20 v 20 for £1.30 v 10 for £1.00 v 8 for £1.00	R No more I.C. socke SPECIAL 100 for £1 100 Assor Mullard C 160v-400 100 Assor Cosmetic 200 Mulla Electrolyt etc. PACK OI	50p ea. 3 B.M. USERS LOOKI messy soldering ts for SL901 etc. OFFER: 5 for £ 2.50. ECIAL OFFE ted Polyester Cap 296's and others v only ted Mullard C280 imperfects etc. rd Miniature ics Cosmetic imper FEACH	for £1 5 . 24 1.00 (RS) acito (RS) £ (S) £ (S) £ (£) £
ins Pax Resist T Tweeze Thermo Chlorid 1µf63v 1µf63v 2µf160 2µf160 22µf16v 100µf25 330µf25 400µf40 470µf25 1000µf1 1000µf2 1000µf3	blin Board, 1 Nylon Etch ray, Set of 3 Etch Pens, rs, Abrasive Cleaner, ometer, 1lb Ferric e. ONLY £5.95. LECTROLYTIC 20 for £1.00 10 for £1.00 20 for £1.00 20 for £1.00 20 for £1.00 20 for £1.00 v 20 for £1.20 v 20 for £1.00 v 8 for £1.00 v 8 for £1.00 5v 8 for £1.00 5v 8 for £1.00	R No more I.C. socke SPECIAL 100 for £1 100 Assor Mullard C 160v-400 100 Assor Cosmetic 200 Mulla Electrolyt etc. PACK OI	50p ea. 3 B.M. USERS LOOKI messy soldering ts for SL901 etc. OFFER: 5 for £ 250. ECIAL OFFE ted Polyester Cap 296's and others v only ted Mullard C280 imperfects etc. rd Miniature ics Cosmetic impe F EACH RANSISTOR	for £1 . 24 1.00 RS vacito £ £ S
ins Pax Resist T Tweeze Thermo Chlorid 1µf63v 1µf63v 2µf160 2µf160 22µf16v 100µf25 330µf25 400µf40 470µf25 1000µf1 1000µf2 1000µf3	blin Board, 1 Nylon Etch         ray, Set of 3 Etch Pens,         rs, Abrasive Cleaner,         pmeter, 1lb Ferric         e. ONLY£5.95.         LECTROLYTIC         20 for £1.00         10 for £1.00         20 for £1.00         10 for £1.00         20 for £1.00         * 20 for £1.00         v       10 for £1.00         v       10 for £1.00         v       10 for £1.00         v       10 for £1.00         v       8 for £1.00         v       10 for £1.00         v       8 for £1.00         Sv       6 for £1.00         Sv       6 for £1.00         Su       6 for £1.00	R No more I.C. socke SPECIAL 100 for £1 100 Assor Mullard C 160v-400 100 Assor Cosmetic 200 Mulla Electrolyt etc. PACK OI TH BC154, B PBC 108.	50p ea. 31 B.M. USERS LOOKI messy soldering ts for SL901 etc. OFFER: 5 for £ 2.50. ECIAL OFFE ted Polyester Cap 296's and others v only ted Mullard C280 imperfects etc. rd Miniature ics Cosmetic imper F EACH EACH EACH EACH EACSISTOR EF3935	for £1 . 24 1.00 RS vacito £ £ S
ins Pax Resist T Tweeze Thermc Chlorid 1µf63v 1µf63v 2µf160 22µf16v 22µf16v 22µf16v 2330µf25 330µf25 400µf40 470µf25 1000µf1 1000µf1 1000µf3 *Axial. A	blin Board, 1 Nylon Etch ray, Set of 3 Etch Pens, rs, Abrasive Cleaner, meter, 1lb Ferric e. ONLY £5.95. LECTROLYTIC 20 for £1.00 10 for £1.00 20 for £1.00 20 for £1.00 20 for £1.00 20 for £1.00 20 for £1.00 v 20 for £1.00 v 20 for £1.00 v 20 for £1.00 v 20 for £1.00 v 8 for £1.00 v 8 for £1.00 v 8 for £1.00 5v 8 for £1.00 5v 6 for £1.00 Jil others are Radial. CANTYPES	R No more I.C. socke SPECIAL 100 for £1 100 Assor Mullard C 160v-400 100 Assor Mullard C 100 Assor Mulla Electrolyt etc. PACK OI TH BC 154. B PBC 108. N 3702.	50p ea. 31 B.M. USERS LOOKI messy soldering ts for SL901 etc. OFFER: 5 for £ 250. ECIAL OFFE ted Polyester Cap 296's and others v only ted Mullard C280 imperfects etc. rd Miniature ics Cosmetic imper F EACH CANSISTOR C149. BC 157. BF BF393S BC148B. BC 159.	for £1 . 24 1.00 <b>RS</b> acito £ £ £ £ 5 . 25 . 24 . 24 . 24 . 24 . 24 
ins Pax Resist T Tweeze Thermc Chlorid <b>El</b> 1µf63v 1µf350v 22µf16v 100µf25 330µf25 400µf40 400µf40 400µf40 1000µf2 1000µf2 1000µf3 •Axial.A	blin Board, 1 Nylon Etch ray, Set of 3 Etch Pens, rs, Abrasive Cleaner, meter, 1b Ferric e. ONLY £5.95. LECTROLYTIC 20 for £1.00 10 for £1.00 20 for	R No more I.C. socke SPECIAL 100 for £1 100 Assor Mullard C 160v-400 100 Assor Mullard C 100 Assor Mulla Electrolyt etc. PACK OI TH BC 154. B PBC 108. N 3702.	50p ea. 31 B.M. USERS LOOKI messy soldering ts for SL901 etc. OFFER: 5 for £ 2.50. ECIAL OFFE ted Polyester Cap 296's and others v only ted Mullard C280 imperfects etc. rd Miniature ics Cosmetic imper F EACH EACH EACH EACH EACSISTOR EF3935	for £1 . 24 1.00 <b>RS</b> acito £ £ £ 5 5
ins Pax Resist T Tweeze Thermc Chlorid 1µf63v 1µf63v 2µf160 22µf16v 22µf16v 22µf16v 2330µf25 330µf25 400µf40 470µf25 1000µf1 1000µf1 1000µf3 *Axial. A	blin Board, 1 Nylon Etch ray, Set of 3 Etch Pens, rs, Abrasive Cleaner, meter, 1b Ferric e. ONLY £5.95. LECTROLYTIC 20 for £1.00 10 for £1.00 20 for £1.00 20 for £1.00 20 for £1.00 20 for £1.00 v 20 for £1.00 v 20 for £1.00 v 20 for £1.00 v 20 for £1.00 v 8 for £1.00 v 8 for £1.00 v 8 for £1.00 5v 8 for £1.00 5v 8 for £1.00 5v 6 for £1.00 5v 6 for £1.00 5v 8 for	R No more I.C. socke SPECIAL 100 for £1 100 Assor Mullard C 160v-400 100 Assor Cosmetic 200 Mulla Electrolyt etc. PACK OI TE BC154. B PBC154. C PACK OI	50p ea. 31 B.M. USERS LOOKI messy soldering ts for SL901 etc. OFFER: 5 for £ 250. ECIAL OFFE ted Polyester Cap 296's and others v only ted Mullard C280 imperfects etc. rd Miniature ics Cosmetic imper F EACH CANSISTOR C149, BC157, BF BF3935 BC148B, BC157, ME8001, BC651 ME8001, BC651	for £1 . 24 1.00 <b>RS</b> acito £ £ £ 5 5
ins Pax Resist T Tweeze Thermc Chlorid <b>El</b> 1µf63v 1µf350v 22µf16v 100µf25 160µf25 330µf25 400µf40v 470µf35 1000µf2 1000µf2 1000µf2 1000µf2 1000µf2 1000µf2	blin Board, 1 Nylon Etch ray, Set of 3 Etch Pens, rs, Abrasive Cleaner, meter, 1b Ferric e. ONLY £5.95. LECTROLYTIC 20 for £1.00 10 for £1.00 20 for	R No more I.C. socke SPECIAL 100 for £1 100 Assor Muilard C 160v-400 100 Assor Cosmetic 200 Muila Electrolyt etc. PACK OI TH BC154. B PBC 108. 2N3702. ZTX107. BF324	50p ea. 31 B.M. USERS LOOKI imessy soldering ts for SL901 etc. OFFER: 5 for £ 2.50. ECIAL OFFE ted Polyester Cap 296's and others v only ted Mullard C280 imperfects etc. rd Miniature ics Cosmetic impe F EACH CAP, BC157, BF BF393S BC148B, BC159, ME8001, BC651 type tks of 12	for £1 5 . 24 1.00 RS acito £ 5 5 5 5 5 £ 5 £ £ £
ins Pax Resist T Tweeze Thermo Chlorid 1µf63v 1µf63v 1µf350v 22µf16v 100µf25 160µf25 330µf25 400µf40 470µf25 1000µf1 1000µf2 1000µf3 1000µf2 1000µf1 1000µf2 1000µf1 2000µf1 1000µf1 2.200µf6	blin Board, 1 Nylon Etch ray, Set of 3 Etch Pens, rs, Abrasive Cleaner, meter, 1b Ferric e. ONLY £5.95. LECTROLYTIC 20 for £1.00 10 for £1.00 20 for £1.00 50 \$for £1.00 50 \$f	R No more I.C. socke SPECIAL 100 for £1 100 Assor Mullard C 160v-400 100 Assor Cosmetic 200 Mulla Electrolyt etc. PACK OI TE BC154. B PBC 108. 2N3702. ZTX107. BF324 12 ofone: Any 6 pac 2N30551 BD181	50p ea. 31 B.M. USERS LOOKI imessy soldering ts for SL901 etc. OFFER: 5 for £ 2.50. ECIAL OFFE ted Polyester Cap 296's and others v only ted Mullard C280 imperfects etc. rd Miniature ics Cosmetic impe F EACH CAP, BC157, BF BF393S BC148B, BC159, ME8001, BC651 type tks of 12	for £1 5 24 1.00 RS 8 8 5 105 5 60p 50p
ins Pax Resist T Tweeze Thermc Chlorid <b>El</b> 1µf63v 1µf350v 22µf16v 100µf25 160µf25 330µf25 400µf40µf25 400µf40µf25 1000µf1 1000µf2 1000µf2 1000µf2 1000µf1 200µf4 200µf4 2.200	blin Board, 1 Nylon Etch ray, Set of 3 Etch Pens, rs, Abrasive Cleaner, meter, 1b Ferric e. ONLY £5.95. LECTROLYTIC 20 for £1.00 10 for £1.00 20 for	R No more I.C. socket SPECIAL 100 for £1 100 Assor Mullard C 200 Mulla Electrolyt etc. PACK OI TF BC154. B PBC 108. 2N3702. ZTX107. BF324 12 of one: Any 6 pag 2N30551 BD181 BD181	50p ea. 31 B.M. USERS LOOKI imessy soldering ts for SL901 etc. OFFER: 5 for £ 2.50. ECIAL OFFE ted Polyester Cap 296's and others vonly ted Mullard C280 imperfects etc. rd Miniature ics Cosmetic imper FEACH RANSISTOR C149, BC157, BF BF393S BC148B, BC159, ME8001, BC651 type vks of 12	for £1 . 24 1.00 . 24 1.00 . 24 1.00 . 24 . 24 . 24 . 24 . 24 . 24 . 24 . 24 . 24 . 25 . 25 . 25 
ins Pax Resist T Tweeze Thermc Chlorid <b>El</b> 1µf63v 1µf350v 22µf16v 100µf25 160µf25 330µf25 400µf40µf25 400µf40µf25 1000µf1 1000µf2 1000µf2 1000µf2 1000µf1 200µf4 200µf4 2.200	blin Board, 1 Nylon Etch ray, Set of 3 Etch Pens, rs, Abrasive Cleaner, meter, 1b Ferric e. ONLY £5.95. LECTROLYTIC 20 for £1.00 10 for £1.00 20 for £1.00 20 for £1.00 20 for £1.00 20 for £1.00 20 for £1.00 v 20 for £1.00 v 20 for £1.00 v 20 for £1.00 v 8 for £1.00 v 8 for £1.00 5v 8 for £1.00 5v 8 for £1.00 5v 6 for £1.00 30 00 £1.00 00 50 00 £1.00 00 £1.00	R No more I.C. socke SPECIAL 100 for £1 100 Assor Mullard C 160v-400 100 Assor Cosmetic 200 Mulla Electrolyt etc. PACK OI TE BC154. B PBC 108. 2N3702. ZTX107. BF324 12 ofone: Any 6 pac 2N30551 BD181	50p ea. 31 B.M. USERS LOOKI imessy soldering ts for SL901 etc. OFFER: 5 for £ 2.50. ECIAL OFFE ted Polyester Cap 296's and others vonly ted Mullard C280 imperfects etc. rd Miniature ics Cosmetic imper FEACH RANSISTOR C149, BC157, BF BF393S BC148B, BC159, ME8001, BC651 type vks of 12	for £1 . 24 1.00 <b>RS</b> acito £ £ £ £ 5 . 25 . 24 . 24 . 24 . 24 . 24 
ins Pax Resist T Tweeze Thermc Chlorid <b>El</b> 1µf63v 1µf350v 22µf16v 100µf25 160µf25 330µf25 400µf40µf25 400µf40µf25 1000µf1 1000µf2 1000µf2 1000µf2 1000µf1 200µf4 200µf4 2.200	blin Board, 1 Nylon Etch ray, Set of 3 Etch Pens, rs, Abrasive Cleaner, meter, 1b Ferric e. ONLY £5.95. LECTROLYTIC 20 for £1.00 10 for £1.00 20 for £1.00 20 for £1.00 20 for £1.00 20 for £1.00 v 20 for £1.00 v 20 for £1.00 v 20 for £1.00 v 20 for £1.00 v 8 for £1.00 v 8 for £1.00 5v 8 for £1.00 10 others are Radial. CANTYPES 1050v £1.00 100v 60p 100v 60p 10	R No more I.C. socke SPECIAL 100 for £1 100 Assor Mullard C 160v-400 100 Assor Cosmetic 200 Mulla Electrolyt etc. PACK OI BC154. B PBC108. 2N3702. ZTX107. BF324 12 of one: Any 6 pag 2N3055F BD181 BD131 BD132 AF186	50p ea. 31 B.M. USERS LOOKI imessy soldering ts for SL901 etc. OFFER: 5 for £ 2.50. ECIAL OFFE ted Polyester Cap 296's and others vonly ted Mullard C280 imperfects etc. rd Miniature ics Cosmetic imper FEACH RANSISTOR C149, BC157, BF BF393S BC148B, BC159, ME8001, BC651 type vks of 12	for £1 . 24 1.00 . 24 1.00 . 24 . 24 . 24 . 24 . 24 . 24 . 24 . 24 
ins Pax Resist T Tweeze Thermo Chlorid Iµf63v 1µf63v 2µf63x 4µf350v 22µf63x 100µf25 330µf25 400µf40 470µf25 1000µf1 1000µf3 1000µf3 *Axial.A 100+200 200µf40 1000µf1 2,200µf40	bin Board, 1 Nylon Etch ray, Set of 3 Etch Pens, rs, Abrasive Cleaner, meter, 1b Ferric e. ONLY £5.95. LECTROLYTIC 20 for £1.00 10 for £1.00 10 for £1.00 20 for	R No more I.C. socket SPECIAL 100 for £1 100 Assor Mullard C 200 Mulla Electrolyt etc. PACK OI TE BC154. B PBC 108. 2N3702. ZTX107. BF324 12 of one: Any 6 pag 2N3055F BD181 BD131 BD132 AF186	50p ea. 31 B.M. USERS LOOKI imessy soldering ts for SL901 etc. OFFER: 5 for £ 2.50. ECIAL OFFE ted Polyester Cap 2.96's and others v only ted Mullard C280 imperfects etc. rd Miniature ics Cosmetic impe F EACH EANSISTOR C149, BC157, BF BF393S BC148B, BC159, ME8001, BC651 type tss of 12 	for £1 . 24 1.00 RS acito £ £ £ £ 5 5 195. £ 60p 50p 4 ft 1for £ 4 ft Trans
ins Pax Resist T Tweeze Thermo Chlorid Iµf63v 1µf63v 2µf63v 2µf16v 100µf25 330µf25 400µf40 470µf25 470µf35 1000µf1 1000µf2 1000µf3 1000µf3 1000µf3 1000µf3 1000µf3 1000µf1 2000µf1 1000µf2 2000µf4 1000µf40 2000µf4	blin Board, 1 Nylon Etch         ray, Set of 3 Etch Pens,         iray, Set of 3 Etch Pens,         iray, Set of 3 Etch Pens,         iray, Set of 3 Etch Pens,         meter, 1b       Ferric         e. ONLY £5.95.         LECTROLYTIC         20 for £1.00         10 for £1.00         20 for £1.00         * 10 for £1.00         20 for £1.00         * 20 for £1.00         * 20 for £1.00         v       20 for £1.00         v       20 for £1.00         v       20 for £1.00         v       10 for £1.00         v       10 for £1.00         v       10 for £1.00         v       8 for £1.00         v       8 for £1.00         Sv       6 for £1.00         Jul others are Radial.       CANTYPES         O30v       £1.00         00v       £1.00         00v       60p         0v       50p	R No more I.C. socke SPECIAL 100 for £1 100 Assor Mullard C 160v-400 100 Assor Cosmetic 200 Mulla Electrolyt etc. PACK OI BC154.B PBC108. 2N3702. ZTX107. BF324 12 of one Any 6 pac 2N355F BD181 BD132 AF186 CK Scial TV BA	50p ea. 31 B.M. USERS LOOKI messy soldering ts for SL901 etc. OFFER: 5 for £ 2:50. ECIAL OFFE ted Polyester Cap 2:96's and others vonly ted Mullard C280 imperfects etc. rd Miniature ics Cosmetic imper F EACH RANSISTOR C149. BC157. BF BF393S BC148B. BC159. ME8001, BC651 type type type type tso of 12 4 4 3500'' "3500''' "3500''''' "3500'''''''''''''''''''''''''''''''''''	for £1           . 24           1.00           IRS           acito           £           5's £:           £:           £:           £:           60p           50p           4 fri           ifor £           4 fri           Freeze
ins Pax Resist T Tweeze Thermo Chlorid 1µf63v 1µf63v 2µf63x 4µf350v 22µf16v 100µf25 160µf25 330µf25 400µf40 470µf25 1000µf1 1000µf2 300µf35 1000µf1 1000µf2 200µf40 200µf40 200µf40 200µf40 200µf40 200µf40 200µf40	blin Board, 1 Nylon Etch ray, Set of 3 Etch Pens, rs, Abrasive Cleaner, meter, 1b Ferric e. ONLY £5.95. LECTROLYTIC 20 for £1.00 10 for £1.00 20 for	R No more I.C. socket SPECIAL 100 for £1 100 Assor Mullard C 200 Mulla Electrolyt etc. PACK OI TE BC154. B PBC 108. 2N3702. ZTX107. BF324 12 of one: Any 6 pag 2N30555 BD181 BD131 BD132 AF186 CK Science C C Science C Science C	50p ea. 31 B.M. USERS LOOKI messy soldering ts for SL901 etc. OFFER: 5 for £ 2.50. ECIAL OFFE ted Polyester Cap 2.96's and others vonly ted Mullard C280 imperfects etc. rd Miniature ics Cosmetic impe F EACH CAP, BC157, BF BF393S BC148B, BC159, ME8001, BC651 type tss of 12 	for £1 for £1 1.00 E RSS acito £ £ 5 5 5 5 5 5 5 5 5 5 5 5 5
ins Pax Resist T Tweeze Thermo Chlorid 1µf63v 1µf63v 1µf63v 2µf63x 4µf350v 22µf16v 100µf25 330µf25 400µf40 470µf25 470µf25 1000µf1 1000µf2 1000µf3 *Axial.A 100+200 200µf1 1000µf2 320µf40 200µf4 200µf4 200µf4 100+200 200µf4 1000000000000000000000000000000000000	blin Board, 1 Nylon Etch ray, Set of 3 Etch Pens, rs, Abrasive Cleaner, meter, 1b Ferric e. ONLY £5.95. LECTROLYTIC 20 for £1.00 10 for £1.00 20 for	R No more I.C. socket SPECIAL 100 for £1 100 Assor Mullard C 200 Mulla Electrolyt etc. PACK OI TE BC154. B PBC 108. 2N3702. ZTX107. BF324 12 of one: Any 6 pag 2N30555 BD181 BD131 BD132 AF186 CK Science C C Science C Science C	50p ea. 31 B.M. USERS LOOKI messy soldering ts for SL901 etc. OFFER: 5 for £ 2.50. ECIAL OFFE ted Polyester Cap 2.96's and others vonly ted Mullard C280 imperfects etc. rd Miniature ics Cosmetic imper- FEACH KANSISTOR C149. BC157. BF BF393S BC148B. BC159. ME8001, BC651 type	for £1 . 24 1.00 . 24 1.00 . 24 1.00 . 24 . 25 . 25 . 25 . 26 . 26
ins Pax Resist T Tweeze Thermo Chlorid 1µf63v 1µf63v 1µf63v 2µf63x 4µf350v 22µf16v 100µf25 330µf25 400µf40 470µf25 470µf25 1000µf1 1000µf2 1000µf3 *Axial.A 100+200 200µf1 1000µf2 320µf40 200µf4 200µf4 200µf4 100+200 200µf4 1000000000000000000000000000000000000	bin Board, 1 Nylon Etch ray, Set of 3 Etch Pens, rs, Abrasive Cleaner, meter, 1b Ferric e. ONLY £5.95. LECTROLYTIC 20 for £1.00 10 for £1.00 20 for	R No more I.C. socke SPECIAL 100 for £1 100 Assor Mullard C 200 Mulla Electrolyt etc. PACK OI BC154. B PBC 108. 2N3702. ZTX107. BF324 12 of one: Any 6 pac 2N30555 BD181 BD131 BD132 AF186 CK Scient TV BA	50p ea. 31 B.M. USERS LOOKI messy soldering ts for SL901 etc. OFFER: 5 for £ 2.50. ECIAL OFFE ted Polyester Cap 2.96's and others vonly ted Mullard C280 imperfects etc. rd Miniature ics Cosmetic imper- FEACH KANSISTOR C149. BC157. BF BF393S BC148B. BC159. ME8001, BC651 type	for £1 . 24 1.00 . 24 1.00 . 24 1.00 . 24 . 25 . 25 . 25 . 26 . 26
ins Pax Resist T Tweeze Thermo Chlorid 1µf63v 1µf63v 1µf63v 2µf63x 4µf350v 22µf16v 100µf25 330µf25 400µf40 470µf25 470µf25 1000µf1 1000µf2 1000µf3 *Axial.A 100+200 200µf1 1000µf2 320µf40 200µf4 200µf4 200µf4 100+200 200µf4 1000000000000000000000000000000000000	blin Board, 1 Nylon Etch ray, Set of 3 Etch Pens, rs, Abrasive Cleaner, meter, 1b Ferric e. ONLY £5.95. LECTROLYTIC 20 for £1.00 10 for £1.00 20 for	R No more I.C. socke SPECIAL 100 for £1 100 Assor Mullard C 200 Mulla Electrolyt etc. PACK OI BC154. B PBC 108. 2N3702. ZTX107. BF324 12 of one: Any 6 pac 2N30555 BD181 BD131 BD132 AF186 CK Scient TV BA	50p ea. 31 B.M. USERS LOOKI messy soldering ts for SL901 etc. OFFER: 5 for £ 2:50. ECIAL OFFE ted Polyester Cap 2:96's and others v only ted Mullard C280 imperfects etc. rd Miniature ies Cosmetic imper F EACH EAC	for £1 . 24 1.00 RSS action # # # # # # # # # # # # #
ins Pax Resist T Tweeze Thermo Chlorid 1µf63v 1µf63v 1µf63v 2µf63x 4µf350v 22µf16v 100µf25 330µf25 400µf40 470µf25 470µf25 1000µf1 1000µf2 1000µf3 *Axial.A 100+200 200µf1 1000µf2 320µf40 200µf4 200µf4 200µf4 100+200 200µf4 1000000000000000000000000000000000000	bin Board, 1 Nylon Etch ray, Set of 3 Etch Pens, rs, Abrasive Cleaner, meter, 1b Ferric e. ONLY £5.95. LECTROLYTIC 20 for £1.00 10 for £1.00 20 for	R No more I.C. socke SPECIAL 100 for £1 100 Assor Mullard C 200 Mulla Electrolyt etc. PACK OI BC154. B PBC 108. 2N3702. ZTX107. BF324 12 of one: Any 6 pac 2N30555 BD181 BD131 BD132 AF186 CK Scient TV BA	50p ea. 31 B.M. USERS LOOKI imessy soldering ts for SL901 etc. OFFER: 5 for £ 2.50. ECIAL OFFE ted Polyester Cap 2.96's and others vonly ted Mullard C280 imperfects etc. rd Miniature ics Cosmetic imper- FEACH RANSISTOR C149, BC157, BF BF393S BC148B, BC159, ME8001, BC651 type ts of 12 	for £1 . 24 1.00 RSS action # # # # # # # # # # # # #

100 Assorted Silver Mica caps£2.2010 Mixed TV convergence Pots£1.0020 Assorted TV Knobs including:Push Button, Aluminium andControl types£1.2010 Assorted Valve basesB9A, EHT, etc.10 Spark Gaps£1.00	
20 Assorted TV Knobs including: Push Button, Aluminium and Control types fl.20 10 Assorted Valve bases B9A, EHT, etc. fl.00 10 Spark Gaps fl.00	
Push Button, Aluminium and Control types£1.2010 Assorted Valve bases89A, EHT, etc.B9A, EHT, etc.£1.0010 Spark Gaps£1.00	
Control types£1.2010 Assorted Valve basesB9A, EHT, etc.10 Spark Gaps£1.00	
Control types£1.2010 Assorted Valve basesB9A, EHT, etc.10 Spark Gaps£1.00	
10 Assorted Valve basesB9A, EHT, etc.£1.0010 Spark Gaps£1.00	
B9A, EHT, etc.         £1.00           10 Spark Gaps         £1.00	
10 Spark Gaps £1.00	
20 Assorted Sync Diode Blocks £1.00	
12 Assorted IC Sockets £1.00	
20 General Purpose Germanium	
Diodes £1.00	
20 Assorted Miniature Tantalum	
Capacitors. Superb Buy at £1.20	
40 Miniature Terry clips,	
ideal for small Tools etc. £1.00	
5 CTV Tube Bases £1.00	
10 EY87/DY87 EHT bases £1.00	
20×PP3 Battery Connectors £1.00	
6×Miniature"Press to Make"	
Switches, Red Knob £1.00	
12 Sub Min S.P.C.O. Slide	
Switches £1.00	
12 Min D.P.C.O. Slide Switches £1.00	
8 Standard 2 Pole 3 Pos Switches £1.00	
4×HP11 Batt Holders	
(2×2 Flat type) 4 for £1.00	
3.5mm Jack Sockets, switched,	
enclosed Type 8 for £1.00	
100 Miniature Reed Switches £2.30	
100 Subminiature Reed Switches <b>£4.20</b>	
20 Miniature Reed Switches £1.00	
12 Subminiature Reed Switches £1.00	
ZENERDIODES	
0v7. 2v7. 4v3. 4v7. 5v6. 6v2. 6v8.	
7 6 37 30 444 400	
10 - 6	
for £1.00 10 of one value 80p 10 of each £6.60	
1.2 watt 12v 12v 18v	
10 of one value £1.00	
10 of each £2.50	
24 pin	
DIODES	
1.00 25 × IN4002 £1.00	
1.00 25 × IN4002 £1.00 100 for £2.50	R
1.00 25 × 1N4002 £1.00 100 for £2.50 20 × 1N4003 £1.00	B
Divides           1.00         25 × IN4002         £1.00           100 for £2.50         20 × IN4003         £1.00           100 for £3.00         100 for £3.00         100 for £3.00	B L II
LOO         25 × 1N4002         £1.00           25 × 1N4002         100 for £2.50           20 × 1N4003         £1.00           100 for £3.00         100 for £3.00           weitors         20 × 1N4005         £1.50	L 11 ai
25 × IN4002         £1.00           25 × IN4002         £1.00           20 × IN4003         £1.00           20 × IN4003         £1.00           i00 for £3.00         100 for £3.00           acitors.         100 for £5.00	L IT ai D
$\begin{array}{c c c c c c c c c c c c c c c c c c c $	L IT ar D U
I.00         25 × IN4002         £1.00           25 × IN4002         100 for £2.50           20 × IN4003         £1.00           I00 for £3.00         100 for £3.00           vacitors.         20 × IN4005         £1.50           £2.00         20 × IN4148         £1.00           £2.00         20 × IN4148         £1.00	L IT ar D U 2-
I.00 $25 \times 1N4002$ £1.00 $25 \times 1N4003$ 100 for £2.50 $20 \times 1N4003$ £1.00           interval         100 for £3.00           interval         100 for £3.00           interval         100 for £3.00           interval         100 for £3.00           interval         100 for £5.00           interval         100 for £5.00           interval         100 for £2.50           interval         100 for £2.50           interval         100 for £2.50	L IT an D U 2- W
$\begin{array}{c c c c c c c c c c c c c c c c c c c $	L II D 2- W G
$25 \times 1N4002$ £1.00           25 × 1N4002         £1.00           100 for £2.50         20 × 1N4003           20 × 1N4003         £1.00           100 for £3.00         20 × 1N4005           sacitors.         20 × 1N4005           £2.00         20 × 1N4148           £1.00         100 for £2.50 $25 \times 1N4002$ £1.00 $105 \times E 4F2/06$ 100 for £2.50           tripets         (6000 v2 af ast switching)	L II D 2- W G
INTODES           INTODES           25 × IN4002         £1.00           100 for £2.50         20 × IN4003         £1.00           20 × IN4003         £1.00         100 for £3.00           RS         20 × IN4005         £1.50           20 × IN4005         £1.50 $20 × IN4005$ £1.50 $20 × IN4148$ £1.00 $0^{5}$ £2.00 $25 × IN4002$ £1.00 $00 × SK = 4F2/06$ (600 v 2a fast switching)         £1.00 $62 × 012$ £1.00         £1.00         £1.00	L II D 2- W G
$\begin{array}{c c c c c c c c c c c c c c c c c c c $	L II al D U 2- W G V C G le
$\begin{array}{c c c c c c c c c c c c c c c c c c c $	L II an D U 2-W G V C G le Bi Bi
$ \begin{array}{c c c c c c c c c c c c c c c c c c c $	L II ai D U 2 W G V C G le B T
Loop         Display         Elloop           1.00 $25 \times 1N4002$ £1.00           100 for £2.50 $20 \times 1N4003$ £1.00           100 for £3.00         100 for £3.00           pacitors. $20 \times 1N4005$ £1.50           20 × 1N4005         £1.00           £2.00 $20 \times 1N4148$ £1.00           ys $20 \times 1N4148$ £1.00           fccos $25 \times 1N4002$ £1.00           fccos $25 \times 1N4002$ £1.00           fccos $8 \times By25(3A 1000V)$ £1.00           fccos $8 \times By25(3A 1000V)$ £1.00           fccos $6A.100V$ Bfor £1.00           Sons $6A.9V$ Bfor £1.00	L II al D U 2 W G V C G le B TI P
$1.00$ $25 \times 1N4002$ $f1.00$ $25 \times 1N4003$ $100$ for £2.50 $20 \times 1N4003$ $f1.00$ $100$ for £2.50 $20 \times 1N4003$ $f1.00$ $100$ for £3.00 $f1.00$ $f1.00$ $f2.00$ $20 \times 1N4005$ $f2.00$ $20 \times 1N4148$ $f1.00$ for £2.50 $f1.00$ $f2.00$ $f2.5 \times 1N4002$ $f1.00$ $f1.00$ $f2.00$ $f2.5 \times 1N4002$ $f1.00$ $f2.50$ $f2.00$ $f2.50$ $f2.00$ $f2.50$ $f2.50$ $f1.00$ $f2.00$ $f1.00$ $f1.00$ $f1.00$ $f1.00$ $f1.00$ $f1.00$ $f0.00$ <	L II ai D U 2 W G V C G le B T
$1.00$ $25 \times 1N4002$ $f1.00$ $25 \times 1N4003$ $100$ for £2.50 $20 \times 1N4003$ $f1.00$ $100$ for £2.50 $20 \times 1N4003$ $f1.00$ $100$ for £3.00 $f1.00$ $f1.00$ $f2.00$ $20 \times 1N4005$ $f2.00$ $20 \times 1N4148$ $f1.00$ for £2.50 $f1.00$ $f2.00$ $f2.5 \times 1N4002$ $f1.00$ $f1.00$ $f2.00$ $f2.5 \times 1N4002$ $f1.00$ $f2.50$ $f2.00$ $f2.50$ $f2.00$ $f2.50$ $f2.50$ $f1.00$ $f2.00$ $f1.00$ $f1.00$ $f1.00$ $f1.00$ $f1.00$ $f1.00$ $f0.00$ <	L IT au I) U 2- W G C C G G E B B T T P C C G
$1.00$ $25 \times 1N4002$ $f1.00$ $25 \times 1N4003$ $100$ for £2.50 $20 \times 1N4003$ $f1.00$ RS $20 \times 1N4005$ $f1.00$ $acitors.$ $20 \times 1N4005$ $f1.00$ $f2.00$ $20 \times 1N4148$ $f1.00$ $f2.00$ $20 \times 1N4148$ $f1.00$ $f2.00$ $25 \times 1N4002$ $f1.00$ $f5.00$ $f2.50$ $f2.50$ $f2.00$ $f2.50$ $f1.00$ $f2.00$ $f2.00$ $f1.00$	L IT IT IT IT IT IT IT IT IT IT IT IT IT
$\begin{array}{c c c c c c c c c c c c c c c c c c c $	L IT IT IT IT IT IT IT IT IT IT IT IT IT
LOODES           1.00 $25 \times 1N4002$ £1.00           100 for £2.50 $20 \times 1N4003$ £1.00           100 for £2.50 $20 \times 1N4003$ £1.00           actiors. $20 \times 1N4005$ £1.50           20 × 1N4005         £1.00         f100 for £2.50           20 × 1N4148         £1.00 $100 \times SK = 4F2/06$ f00 for £2.50           25 × 1N4002         £1.00           10 × SK $E 4F2/06$ f6000 × 2fast switching)           ffects         f2.50           fs         h158 (600 × 400ma)           fs         h158 (600 × 400ma)           fs         h15402 3a 200v           fs         h00 for £2.00           fs         h15402 3a 200v           fs         h100 for £2.00           fs         h15402 3a 200v           fs         h100 for £2.00           fs         h15402 3a 200v           fs         h100 for £2.00           fs         h15402 3a 200v           fs	L IT an ID U 2 2 W W C C C G E E B B B C C G C C C C C C C C C C C C C C
LOO         Display="1">Display="1"Display="1"Display=	L IT an ID U 2 W W C C G G E E B B B C C G G E E E E E E E A
$ \begin{array}{c c c c c c c c c c c c c c c c c c c $	L IT an ID U 2 2 W W C C C G E E B B B C C G C C C C C C C C C C C C C C
$\begin{array}{c c c c c c c c c c c c c c c c c c c $	L IT aa ID U Q W W C C C G G G G E E E E E E A A 4. C C 61
LOD         Display=           1.00 $25 \times 1N4002$ £1.00           25 × 1N4003         £1.00           20 × 1N4003         £1.00           interpretation         100 for £2.50           20 × 1N4005         £1.50           interpretation         100 for £5.00           £2.00         20 × 1N4148         £1.00           interpretation         100 for £2.50         £1.00           £2.00         20 × 1N4148         £1.00           interpretation         100 for £2.50         £1.00           f2.00         25 × 1N4002         £1.00           interpretation         100 for £2.50         £1.00           f2.00         25 × 1N4002         £1.00           interpretation         10 × SKE 4F2/06         6000 × 400ma)           interpretation         12 × BY127         £1.00           interpretation         10 × BA158 (600 × 400ma)         £1.00           interpretation         10 × BA158 (600 × 400ma)         £1.00           interpretation         6A. 100 V. Bridge Rectifier.         Very small.         80 peach.3 for £1.00           f10.00         f1 × 25 ± 1.00         for £1.00         for £5.00           f00 peach         55 timer 30 peach.5 for	LL 17 aaa 10 U U U 22 W W GG G BB BT T P CCC G G EE EA A 4 C 61 61
$ \begin{array}{c c c c c c c c c c c c c c c c c c c $	LI IT aa 22 W W G G E B B B TT P C C G E E E E E E A A 4. C I O U U U U U U U U U U U U U U U U U U
$ \begin{array}{c c c c c c c c c c c c c c c c c c c $	LI II ara UU 2 <sup>2</sup> W G C G E B B T II P C G C E E S E E A A 4. C 61 100 P Y
Loop         Display           1.00 $25 \times 1N4002$ $100$ for £2.50 $20 \times 1N4003$ $£1.00$ 100 for £2.50 $20 \times 1N4003$ $£1.00$ pacitors. $20 \times 1N4005$ $£1.50$ $20 \times 1N4005$ $£1.00$ $£2.00$ $20 \times 1N4148$ $100$ for £2.50 $20 \times 1N4148$ $100$ for £2.50 $£2.00$ $25 \times 1N4002$ $£1.00$ $10 \times SK \in 4F2/06$ $(600v 2a$ fast switching) $£1.00$ $600 \times 2a$ fast switching) $£1.00$ $10 \times BA158 (600v 400ma)$ $£1.00$ $S$ $IN5402 3a 200v$ $8$ for £1.00 $Sfor £1.00$ $S^{1195}$ $6A.100V$ . Bridge Rectifier. $Vry$ small. $80pca.3 for £2.00$ $S$ $IN5402 3a 200v$ $8$ for £5.00 $KLC.$ 's $CA270AE E1.00$ $6$ for £5.00 $KB 1237P £1.00$ $6$ for £5.00 $E1.00$ $E1$ cach, 6 for £5.00 $TBA820$ $£1$ cach, 6 for £5.00 $50p$ each $555$ Timer $30p$ $4$ for £1.00 $6$ for £5.00 $S0p$ each $555$ Timer $30p$	LI II and III UU 22 W G V C G B B T T P C G E E See E A 4. C 61 10 P H fr
1.00         25 × 1N4002         £1.00           25 × 1N4003         £1.00           20 × 1N4003         £1.00           100 for £2.50         20 × 1N4005         £1.50           20 × 1N4005         £1.50           20 × 1N4005         £1.00           £2.00         20 × 1N4148         £1.00           100 for £2.50         20 × 1N4148         £1.00           10 x SK £ 4F2/06         (600v 2a fast switching)         £1.00           10 x SK £ 4F2/06         (600v 2a fast switching)         £1.00           10 x SK £ 4F2/06         (600v 2a fast switching)         £1.00           10 x SK £ 4F2/06         (600v 2a fast switching)         £1.00           10 x SK £ 4F2/06         (600v 2a fast switching)         £1.00           10 x BA158 (600v 400ma)         £1.00         10 × SK £ 4F2/06           (600v 2a fast switching)         £1.00         10 × SK £ 4F2/06           (500         8 × B255 (3A 1000V)         £1.00           10 x BA158 (600v 400ma)         £1.00           10 x BA128 (23 200v         8 for £1.00           S         IN5402 3a 200v         8 for £1.00           10 x BA128 (27 F £1.00         6 for £5.00           £1.00         F1 cach, 6 for £5.00	LI III and III U U 22 W W C C G G E E B B B T T P C C C G E E See E E A 4.4. C C 610 100 100 PY H H fix: C A
LOUDES           1.00         25 × IN4002         £1.00           25 × IN4003         £1.00           20 × IN4003         £1.00           ino for £2.50         20 × IN4005         £1.50           ino for £2.50         20 × IN4005         £1.50           ino for £2.50         20 × IN4148         £1.00           ino for £2.50         20 × IN4148         £1.00           ino for £2.50         20 × IN4148         £1.00           ino for £2.50         25 × IN4002         £1.00           ino sk E 4F2/06         (600/ 24 fast switching)         £1.00           ino sk B158 (600 v400ma)         £1.00         10 × SK E 4F2/06           ino sh 158 (600 v400ma)         £1.00         10 × SK E 4F2/06           ino sh 158 (600 v400ma)         £1.00         10 × SK E 4F2/06           ino sh 158 (600 v400ma)         £1.00         10 × SK E 4F2/06           ino sh 158 (600 v400ma)         £1.00         10 × SK E 4F2/06           ino sh 158 (600 v400ma)         £1.00         10 × SK E 4F2/06           ino sh 158 (600 v400ma)         £1.00         10 × SK E 4F2/06           ino sh 158 (600 v400ma)         £1.00         for £1.00           ino sh 158 (600 v400ma)         £1.00         for £2.00 <td>LI III aria UU 22 W G G V C C G G E E B B T P P C C G G E E A 4. 4 C C 6 II II D D D D D D D D D D D D D D D D</td>	LI III aria UU 22 W G G V C C G G E E B B T P P C C G G E E A 4. 4 C C 6 II II D D D D D D D D D D D D D D D D
1.00         25 × 1N4002         £1.00           25 × 1N4003         £1.00           20 × 1N4003         £1.00           int structure         100 for £2.50           20 × 1N4003         £1.00           int structure         100 for £2.50           20 × 1N4005         £1.50           int structure         100 for £2.50           £2.00         £2 × 1N4002         £1.00           £2.00         £2 × 1N4002         £1.00           f2.00         £2 × 1N4002         £1.00           f600v 2a fast switching)         £1.00           f5.00         8 × BY25 (3A 1000V)         £1.00           f5         IN5402 3a 200v         8 for £1.00           f5         IN5402 3a 200v         8 for £1.00           f6 for £5.00         K1.327P £1.00         6 for £5.00           f0 peach         55 Timer 30p         £1 cach, 6 for £5.00           f1 for £1.00         for £5.00         £1 cach, 6 for £5.00           f0 for £1.00         5 for £1.00         6 for £5.00           f0 for £1.	L III and D U 2 W G V C G E B B T P P ccG E E E A 4. C 61 0 P Y H fix C A 3. M
LOODES           1.00         25 × IN4002         £1.00           20 × IN4003         £1.00           RS         20 × IN4005         £1.00           actiors.         100 for £2.50           20 × IN4005         £1.00           £2.00         20 × IN4148         £1.00           y3         £2.00         20 × IN4148         £1.00           for £2.50         25 × IN4002         £1.00           for \$2.50         10 × SK E 4 F2/06         (600 v 2 fast switching)         £1.00           fs.00         £2.04         25 × IN4002         £1.00           fs.00         8 × BY255 (3A 1000V)         £1.00         10 × BA 158 (600 v 400ma)         £1.00           fs.00         10 × BA 158 (600 v 400ma)         £1.00         Sfor £1.00         Sfor £2.00           fs.00         10 × BA 120 £1.00         6for £5.00         MC1327P £1.00         6for £5.00           f0p each         555 Timer 30p         4for £1.00         for £1.00         for £1.00           for £1         TAA 661B £1.00         6for	L III and IIII and IIIII and IIIII and IIIII and IIIIIIII and IIIIIIIIII
LOUDES           1.00 $25 \times 1N4002$ £1.00           25 × 1N4003         £1.00           20 × 1N4003         £1.00           pacitors.         100 for £3.00           £2.00 $20 \times 1N4005$ £1.50           £2.00 $20 \times 1N4148$ £1.00           £2.00 $25 \times 1N4002$ £1.00           fccts         (600v 2a fast switching)         £1.00           £2.00 $8 \times BY25 (3A 1000V)$ £1.00           £5.00 $8 \times BY25 (3A 1000V)$ £1.00           £5.00 $8 \times BY25 (3A 1000V)$ £1.00           £1.50         S 5155 (3A 1000V)         £1.00           £1.50 $6A 100V$ . Bridge Rectifier.         Very small.           \$0p cach         S 50p each. 5 for £2.00         LC.*s           CA270AE £1.00         6for £5.00         MC 1327P £1.00         6for £5.00           \$0p each         555 Timer 30p         4 for £1.00         S for £2.00           \$0p each         555 Timer 30p         4 for £1.00 <td>L III and III III III III III III III III III I</td>	L III and III III III III III III III III III I
LOUDES           1.00 $25 \times 1N4002$ £1.00           25 × 1N4003         £1.00           20 × 1N4003         £1.00           rest         100 for £2.50           20 × 1N4005         £1.00           fractiors.         100 for £2.50           20 × 1N4005         £1.50           fractors.         100 for £2.50           fractors.         £1.00           fractors.         10 × SK E 4F2/06           (600v cat fast switching)         £1.00           fs.         N5402 3a 200v         8 for £1.00           fs.         IN5402 3a 200v         8 for £1.00           fs.         CA270AE £1.00         6 for £5.00           fl.00         TBA120SB         50 peach, 5 for £2.00           for £1.00         fl ach, 6 f	L 111 a a1) U 2 2 W G V C G le B B T P cc G E see E A 4, C 6 6 10 P Y H fix C A 3, M M k0 0 0 M M k0 W
LOUDES           1.00 $25 \times 1N4002$ £1.00           25 × 1N4003         £1.00           20 × 1N4003         £1.00           wattors.         100 for £2.50           20 × 1N4005         £1.50           wattors.         100 for £2.50           £2.00 $20 \times 1N4005$ £1.50           £2.00 $20 \times 1N4148$ £1.00           ys $25 \times 1N4002$ £1.00           ffects $100$ for £2.50         £1.00           ffects $100$ sK E 4F2/06         (600v 2a fast switching)         £1.00           fs.00         10 × BA158 (600v 400ma)         £1.00         10 × BA158 (600v 400ma)         £1.00           S         INS402 3a 200v         8 for £1.00         Sfor £1.00         for £2.00           LC.'s         .         CA270AE £1.00         6for £5.00         £1.60           f0p each         TBA 810P £1.00         6for £5.00         £1.00         £1.50           f0p each         555 Timer 30p         4 for £1.00         for £1.00           f0r £1         TAA 661B £1.00         6 for £5.00         for £1.00           f0r £1         TAA 661B £1.00         for £1.00         for £1.00	L III and U U 24W G V C G G E B T P ccG E E Secence A 4, C 66 10 P H fix C A 3, M M M 2 k W H fix C A 3, M M 0 2 k W H fix C A 3, M M 0 2 k W H fix C A 3, M M 2 k W H fix C A 3, M M M 2 k W H fix C A 4, M A 3, M M A 4 4 4 4 4 4 4 4 4 4 4 4 4 4 4 4 4
LOUDES           1.00 $25 \times IN4002$ £1.00           25 × IN4003         £1.00           20 × IN4003         £1.00           macitors.         100 for £2.50           20 × IN4005         £1.00           fc2.00         20 × IN4148           fc1.00         £2.00           fc2.00         20 × IN4148           fc1.00         £1.00           fc2.00         25 × IN4002           fc1.00         £1.00           fc5         12 × BY127           fc1.00         8 × BY255 (3A 1000V)           fc1.00         8 × BY255 (3A 1000V)           fc1.00         8 × BY255 (3A 1000V)           fc1.00         Fc1.20           fc1.20         fc1.20.0           fc1.20         fc1.20.0           fc1.00         Fc1.20.0           fc1.20         fc1.20.0     <	L II a a D U 2 W G V C G G E B T P P C G G E S E E A 4. C 6 1 1 P P C G G E S E E A 4. C 6 1 1 P P H H X C A 3. M M 0 0 P P 0 0 P h a
LOUDES           1.00 $25 \times 1N4002$ £1.00           25 × 1N4003         £1.00           20 × 1N4003         £1.00           wattors.         100 for £2.50           20 × 1N4005         £1.50           wattors.         100 for £2.50           £2.00 $20 \times 1N4005$ £1.50           £2.00 $20 \times 1N4148$ £1.00           ys $25 \times 1N4002$ £1.00           ffects $100$ for £2.50         £1.00           ffects $100$ sK E 4F2/06         (600v 2a fast switching)         £1.00           fs.00         10 × BA158 (600v 400ma)         £1.00         10 × BA158 (600v 400ma)         £1.00           S         INS402 3a 200v         8 for £1.00         Sfor £1.00         for £2.00           LC.'s         .         CA270AE £1.00         6for £5.00         £1.60           f0p each         TBA 810P £1.00         6for £5.00         £1.00         £1.50           f0p each         555 Timer 30p         4 for £1.00         for £1.00           f0r £1         TAA 661B £1.00         6 for £5.00         for £1.00           f0r £1         TAA 661B £1.00         for £1.00         for £1.00	L II a a D U 2 W G V C G G E B T P P C G G E S E E A 4. C 6 1 1 P P C G G E S E E A 4. C 6 1 1 P P H H X C A 3. M M 0 0 P P 0 0 P h a
LOO         Display="1">Display=         Display="1">Display="1">Display="1">Display="1">Display="1">Display="1">Display="1">Display=11/2         Display="1">Display=11/2         Display="1">Display=11/2         Display="1">Display=11/2         Display=1         Display=1 <thdisplay=1< th=""> <thdisplay=1< th="">         Display=1</thdisplay=1<></thdisplay=1<>	L [] 1 a a D U 2 W G V C G le B T P c G E See E A 4. C 6 6 10 PY H fix C A 3. M M W P E. a b A 4. C 6 6 10 PY H fix C A 3. M M V P E. a b A 4. C 6 6 10 PY H fix C A 3. M M V P E. a b A 4. C 6 6 10 PY H fix C A 3. M M V P E. a b A 4. C 6 6 10 PY H fix C A 3. M M V P E. a b A 4. C 6 6 10 PY H fix C A 3. M M V P E. a b A 4. C 6 6 10 PY H fix C A 3. M M V P E. a b A 4. C 6 6 10 PY H fix C A 3. M M V P E. a 4 10 PY H fix C A 3. M M V P E. a 4 10 PY H fix C A 3. M M V P E. a 4 10 PY H fix C A 3. M M V P E. a 4 10 PY H fix C A 3. M M V P E. a 4 10 PY H fix C A 3. M M V P E. a 4 10 PY H fix C A 3. M M V P H fix C A 3.
LOUDES           1.00 $25 \times IN4002$ £1.00           25 × IN4003         £1.00           20 × IN4003         £1.00           macitors.         100 for £2.50           20 × IN4005         £1.00           fc2.00         20 × IN4148           fc1.00         £2.00           fc2.00         20 × IN4148           fc1.00         £1.00           fc2.00         25 × IN4002           fc1.00         £1.00           fc5         12 × BY127           fc1.00         8 × BY255 (3A 1000V)           fc1.00         8 × BY255 (3A 1000V)           fc1.00         8 × BY255 (3A 1000V)           fc1.00         Fc1.20           fc1.20         fc1.20.0           fc1.20         fc1.20.0           fc1.00         Fc1.20.0           fc1.20         fc1.20.0     <	L [] 1 a a D U 2 W G V C G le B T P c G E See E A 4. C 6 6 10 PY H fix C A 3. M M W P E. a b A 4. C 6 6 10 PY H fix C A 3. M M V P E. a b A 4. C 6 6 10 PY H fix C A 3. M M V P E. a b A 4. C 6 6 10 PY H fix C A 3. M M V P E. a b A 4. C 6 6 10 PY H fix C A 3. M M V P E. a b A 4. C 6 6 10 PY H fix C A 3. M M V P E. a b A 4. C 6 6 10 PY H fix C A 3. M M V P E. a b A 4. C 6 6 10 PY H fix C A 3. M M V P E. a 4 10 PY H fix C A 3. M M V P E. a 4 10 PY H fix C A 3. M M V P E. a 4 10 PY H fix C A 3. M M V P E. a 4 10 PY H fix C A 3. M M V P E. a 4 10 PY H fix C A 3. M M V P E. a 4 10 PY H fix C A 3. M M V P H fix C A 3.
LOO         Display="1">Display=         Display="1">Display="1">Display="1">Display="1">Display="1">Display="1">Display="1">Display=11/2         Display="1">Display=11/2         Display="1">Display=11/2         Display="1">Display=11/2         Display=1         Display=1 <thdisplay=1< th=""> <thdisplay=1< th="">         Display=1</thdisplay=1<></thdisplay=1<>	L [] a D U 2 W G V C G le B T P c G E le E A 4, C 6 [ C Y H fa C A 3, M M 2 W P E h 0 0 0 0 0 0 0 0 0 0 0 0 0 0 0 0 0 0


	<u>1UI</u>	n Cost.	
Z	44	TO3 Mounting kits (BU208)	8 for 60p
Z	45	TO220 Mounting kits (TIP33)	
Z	46	TO126 Mounting kits (BD131	) -
			12 for 60p
Z	47	Pack of each Mounting kit. All	
		include insulators and washers	£1.50
Z	48	3a 1000v Diodes (IN5408 type	:)
			8 for £1.00
Z	49	Brushed Aluminium Push Butt	on
		Knobs, 15mm long × 11mm D	iam.
		Fit standard 31mm square shat	îts
			10 for £ 1.00
Z	50	Chrome finish 10mm × 10mm	Diam
			0 for £1.00
Z:	51	Aluminium Finish. Standard F	•
			10 for £1.00
Z	52	Decca "Bradford" Control Kn	obs
		Black and Chrome. 🖥 Shaft	8 for £1.00
Z	53	Tuner P/B Knobs, Black and C	hrome.
		Fit most small Diam Shafts,	
		ITT, THORN, GEC etc.	8 for £1.00
Z	54	Spun Aluminium Control Kno	bs(ITT)
		$\frac{1}{4}$ " Shaft, suitable for most sets	
		with recessed spindles	8 for £1.00
Z	55	14 Pin DIL I.C. Sockets	2 for £ 1.00
Z:	56	16 Pin Quil I.C. Sockets	2 for £ 1.00
Z	57	16 Pin DIL TO QUIL I.C.	
			0 for £1.00
Z	58		0 for £1.00
74	59		20 for £1.00
Z		$0.47\Omega \frac{1}{2}$ Watt Emitter Resistor	
2.			。 10 for £1.00
			010121.00
Г	v	.C.R. BATTERY PAC	'KC
		-	
		CHI PORTABLE V.C.R. Ni	
	Туре	VTBP60E	£20 each.
	Branc	I New and Boxed	3 for £50
	THO	RN "VIDEOSTAR" 3V25/2	6 Nicad
	pack.	Type VA214. Also suitable f	or J.V.C.
	etc.		
	These	are untested units which con	itain 10×
	"C" :	size (HP11) Nicads, which alo	ne would
	cost	in excess of £20. A Real B	argain at
		_£10 each	13 for £25
-		MISCELLANEOUS	
		or CVC45 etc. nsformer for RBM 823A £4.25 ea	only £3.50 ich, 3 for £10.00
ITT VO	C2004P	/B Transistor Tuner, Suitable for some Pve	CE, 3 IOF & 10.00
and Ph	ilips sets	. 3 hole fixing	£2.75 each
Decca	Bradulau	or UHF out Video in. Ch. 36.	:h. 4 for £12.00
		mplete with 9 foot coaxial lead and plug.	
	onnectio		ach, 2 for £5.00
GEC F	fybrid 2	040 series Focus Assembly with lead and	
VDR r		£2.00 e anel for above. Brand new leads and plug.	ack, 3 for £5.00
GEC 2	010 Tra	nsistor Rotary Tuner with AE, SKT, and	£3.00 each
leads		£1.95 e	ach, 3 for £5.00
Bush C	TV 25 C	Juadrupler type Q25B equivalent to ITT	
TU25		£3.00 e and power Panel, damaged with some	ach, 2 for £5.00
compo	nents mi	ssing but ideal for spares £2.20 e	ach, 3 for £6.00
Grundi	ig UHF/	VHF Varicap Tuner for 1500 GB, 3010 GB	3
FWTI	ead with	£12.50 ea Anode cap (CTV) suitable for split Diodes	ch, 3 for £30.00
sets Im	long		ach, 3 for £ 1.50
EHT C	able	30p per metre,	10 metres £2.50
	orona Ca		3 for £ 1.00
			ach, 3 for £2.50 ach, 3 for £1.50
6 MHZ	sound fi		ach, 3 for £1.00
10.7 M	Hz Cera	mic Filters "Vernitron" FM4 50p e	ach, 3 for £ 1.00
PYE C Hinh ~	1 200 C	ontrol Knobs etal Coax Plug. Grub screw	8 for £1.00
nign qu fixing	wanny Mu	S for £1.00	100 for £12.50
Cassett		eads. 2m long, figure 8 skt. to flat pin.	
Americ	an plug	60pc	ach, 3 for £1.50
3.5mm Mains I	Jack Plu Neons	g on 2m of screened lead	5 for £1.00 10 for £1.00

;

#### 'Tran

We can now again offer our special TV BARGAI PARCELS. These contain all manner of useful bits an pieces. Components, semiconductors, videogame boards e which we have accumulated over the past year and mu clear as we need the space. 5kg £9.95 10kg £14.95	nd "8500" Focus Assembly. Rotary type tc. "8500".0022 2000v Line Capacitor	£1.50, 3 for £4.00 10 for £1.00 5 for £1.00 20 for £1.50 £3.50	Mains Neons Mini Grundig Motors. Regulated, variable. 24 Screenfeed Resistors. White ceramic. 9 watt. with fusible link. Phillips GR Transductor. E.H.T. Discharge probe, with heavily insulat handle, with lead and chassis connector.	8 £1.20 each, 3	
<b>"RIFA"</b> 0 · 1 µ 1000v Flameproof 5 for £1.00	SS106 (BT106) 75p each         200Ω, 1K, 8 of a           3 for £2.00, 10 for £5.50         each type £6.00.	30£2, 50£2, 100 one type £1,00. 8	of 7805 5v Ia	DRS 3 for £ 1.00 3 for £ 1.00	
GEMI	NI ELECTRONIC CON		NTS		

Dept. TV, The Warehouse, Speedwell Street, London S.E.8. Please quote ZED code where shown. Send cheque\* or Postal Order. Add 60p P&P and 15% VAT. \*Schools etc. SEND OFFICIAL ORDER. Allow up to 28 days for delivery. Most orders despatched same day. ZED PACKS now available for CALLERS at 50 Deptford Broadway, London, S.E.8. Send large SA.E. for list of Quantity, Prices and Clearance Lines etc.



# TELEVISION

### March 1983

## Vol. 33, No. 5 Issue 389

#### COPYRIGHT

<sup>•</sup>IPC Magazines Limited, 1983, Copyright in all drawings, photographs and articles published in *Television* is fully protected and reproduction or imitation in whole or in part is expressly forbidden. All reasonable precautions are taken by *Television* to ensure that the advice and data given to readers are reliable. We cannot however guarantee it and we cannot accept legal responsibility for it. Prices are those current as we go to press.

#### CORRESPONDENCE

All correspondence regarding advertisements should be addressed to the Advertisement Manager, "Television", King's Reach Tower, Stamford Street, London SE1 9LS. Editorial correspondence should be addressed to "Television", IPC Magazines Ltd., Lavington House, 25 Lavington Street, London SE1 0PF.

#### SUBSCRIPTIONS

An annual subscription costs £11 in the UK, £12 overseas (by surface mail). Send orders with payment to IPC Services, Oakfield House, Perrymount Road, Haywards Heath, Sussex.

#### BINDERS AND INDEXES

Binders (£4.50) and Indexes (45p) can be supplied by the Post Sales Department, IPC Magazines Ltd., Lavington House, 25 Lavington Street, London SE1 OPF. Prices include postage and VAT. In the case of overseas orders, add 60p.

#### **BACK NUMBERS**

Some back issues are available from the Post Sales Department, IPC Magazines Ltd., Lavington House, 25 Lavington Street, London SE1 0PF at 85p inclusive of postage and packing.

#### **QUERIES**

We regret that we cannot answer technical queries over the telephone nor supply service sheets. We will endeavour to assist readers who have queries relating to articles published in *Television*, but we cannot offer advice on modifications to our published designs nor comment on alternative ways of using them. All correspondents expecting a reply should enclose a stamped addressed envelope. Requests for advice in dealing with servicing problems should be directed to our Queries Service. For details see our regular feature "Service Bureau". Send to the address given above (see "correspondence").

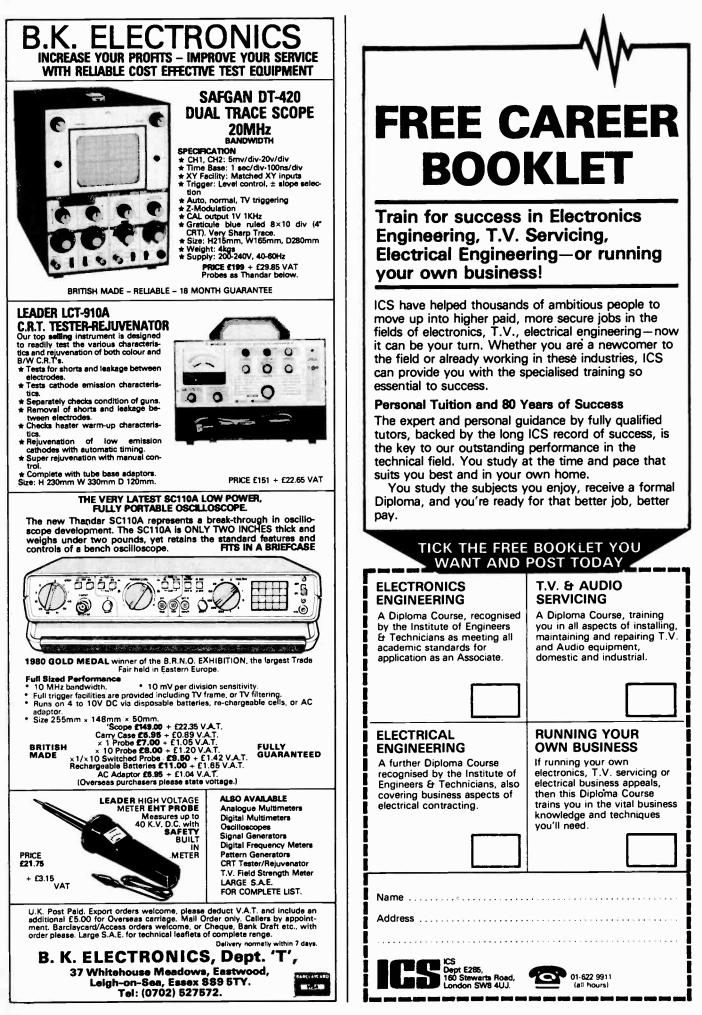
# this month

#### 233 Leader Servicing the Sony KV1810UB The KV1810UB with its gate-controlled switch 234 by David Botto chopper and line output stages can present problems. How to restore a dead set to reliable operation, plus notes on the rest of the set. 239 Letters VCR Servicing, Part 16 An introduction to the microcomputer mechanism 240 by Mike Phelan control system used in the Ferguson 3V23/JVC HR7700. How the various commands, including power on, are processed and acted upon. 244 Teletopics 246 **Routine TV Receiver Tests** by S. Simon A quick fault-finding run-down on the Thorn 8000 colour chassis. 248 Long-distance Television by Roger Bunney Reports on DX reception and conditions and news from abroad. Plus notes on a modified Yagi aerial and satellite reception in the 4GHz band. 251 ITT's Chopper Circuits An account of the circuitry used for chopper control in the CVC40/45, ITT80, CVC800/801 and CVC1100 chassis. The latter uses a novel self-oscillating circuit. 254 Vintage TV by Vivian Capel The Pye V4, introduced in 1953, was an advanced set for its time, being the first to incorporate vision a.g.c. An account of this, the flywheel line sync and other features, with notes on some of the servicing problems that arose. Simple VCR Servicing, Part 2 by This time how to deal with jammed and damaged tapes. 256 by Derek Snelling 257 **Test Report** by Eugene Trundle A workshop evaluation of the Unaohm EP689 colour pattern generator, which offers comprehensive facilities at a comparatively modest price. Doing our Best 259 by Les Lawry-Johns Problems with a mixed bag of sets - and their owners. 260 VCR Clinic Notes on VCR faults and servicing from Steve Beeching, T. Eng. (C.E.I.), Derek Snelling and Michael J. Cousins, T. Eng. (C.E.I.). 262 Fault Report Notes on TV receiver servicing problems from Mick Dutton and George Wilding. 263 Next Month in Television 264 **Junking for Joy** by Bob Walker Defunct chassis can yield useful components - and instruction on possible fault conditions. With notes on assessing components for reuse.

- 265 Readers' PCB Service
- 266 Service Bureau
- 267 Test Case 243

#### OUR NEXT ISSUE DATED APRIL WILL BE PUBLISHED ON MARCH 16





ALTER 0         10         ALTER 0         12         TRATE 0         10         ALTER 0         10 <t< th=""><th>P. V.</th><th></th><th></th><th>thro do t</th><th>at phone ar order ough, we the rest.</th><th>With BARCLAYCARD MSA</th><th>WHO</th><th>ESALE SU</th><th>on (025 JPPLIEF</th><th>4) 32611 RS</th></t<>	P. V.			thro do t	at phone ar order ough, we the rest.	With BARCLAYCARD MSA	WHO	ESALE SU	on (025 JPPLIEF	4) 32611 RS
AND-10         14         Marce         12         TAXE	TRADE COUN	ITER OP	EN MON-FRI	9 a.m	-4.30 p.m. SA	T MOR	N. 9.30 a.r	n.—12 noo	on.	
PLILIZA         9.89         TAT/18P         2.60         TO A252         2.20         PILZ         40         7.40         2.40         FORMAL         10         7.40         5.30         10         7.40         5.30         10         7.40         5.30         10         7.40 <t< td=""><td>AN240         3.44         MS15           AN2140         3.91         MS15           AN7150         3.91         MS15           AN7150         3.91         MS15           AN7150         3.91         MS15           CA355         46         SA55           CA741         25         SA55           CA366         1.00         SL901           LA4031P         3.21         SL917           LC7130         5.87         SL132           LC7130         5.87         SL132           LC7130         5.87         SL132           LC7137         5.50         SL764           MC1307         1.90         SN76           MC1301P         1.40         SN76           MC1301P         1.40         SN76           MC13027         1.75         SN76           MC1350         96         SN76           MC1352         1.75         SN76           MC1359         1.00         SN76           MC1401BCP         42         SN76           ML2302         2.05         SN76           ML2302         2.05         TA705           ML232         &lt;</td><td>15L         3.28           60S         1.80           60S         1.80           80         2.90           80         2.90           8         5.00           8         5.00           8         5.00           8         5.00           9         2.90           8         5.00           9         2.90           9         3.00           70         1.20           70         1.20           703N         2.00           723N         2.00           723N         2.00           723N         2.00           733N         2.00           727         1.15           10N         1.15           10N         1.50           332N         1.50           333N         1.70           333N         1.70           333N         1.70           360N         80           60P         3.43           0P         2.43           0P         2.43           0P         5.67           1P         95</td><td>TA7204P         3.77         TB           TA7205AP         3.72         TB           TA7205AP         3.72         TB           TA7222         1.00         TB           TA730P         2.78         TB           TA7301P         2.78         TB           TA7301P         2.78         TB           TA3300         50         TB           TAA3010         2.83         TB           TAA320         2.00         TB           TAA3500         60         TB           TAA550         28         TB           TAA550         28         TB           TAA550         28         TB           TAA550         28         TB           TAA5303         3.15         TB           TAA501         1.90         TC           TAA503         3.15         TB           TAA501         1.90         TC           TAA501         1.90         TC           TAA500         1.70         TC           TAA500         1.70         TC           TAA5020A         70         TD           TBA1202A         70         TD      <t< td=""><td>(A700         2.           (A700         2.           (A720A         2.           (A720A         2.           (A720A         2.           (A720A         2.           (A720A         2.           (A750         2.           (A800         2.           (A800         3.           (A820         3.           (A9201Q)         2.           (A930         3.           (A950(2X)         2.           (A990)         1.           (A1441         2.           (A705C)         1.           (A1441         2.           (A705C)         1.           (A1041         2.           (A1002         1.           (A1003A         2.           (A1003C)         1.           (A1170)         3.           (A1270)         3.           (A1202)         2.</td><td>12         TDA2532         2.45           12         TDA2524         2.25           145         TDA2540         3.84           150         TDA2540         3.84           151         TDA2540         3.84           155         TDA2560         2.15           157         TDA2581         2.25           150         TDA2590         3.25           150         TDA2590         3.25           150         TDA2590         3.70           150         TDA2590         3.15           150         TDA2590         3.15           150         TDA2590         3.15           150         TDA3560         6.00           150         TDA3560         2.95           190         UPC15664         2.95           190         UPC11824         2.95           190         1</td><td>74LS00         19           74LS02         19           74LS03         19           74LS04         22           74LS05         19           74LS06         19           74LS06         19           74LS06         19           74LS09         19           74LS10         19           74LS11         19           74LS13         37           74LS14         44           74LS22         19           74LS22         19           74LS22         19           74LS33         74           74LS33         74           74LS22         19           74LS33         27           74LS33         27           74LS33         27           74LS32         19           74LS33         27           74LS33         27           74LS33         27           74LS33         27           74LS32         28           74LS32         21           74LS33         22           74LS32         23           74LS32         24           74</td><td>74LS37         19           74LS38         20           74LS40         20           74LS40         20           74LS40         20           74LS40         20           74LS40         20           74LS47         80           74LS48         80           74LS54         19           74LS54         19           74LS55         19           74LS73         28           74LS74         26           74LS75         19           74LS76         22           74LS76         22           74LS76         22           74LS76         22           74LS86         26           74LS87         28           74LS86         26           74LS86         26           74LS86         26           74LS86         26           74LS86         26           74LS86         26           74LS86         27           40328         94           40328         94           40328         94           40438         71           40448</td><td>TALS33         35         74           TALS107         46         74           TALS108         74         74           TALS101         46         74           TALS102         72         74           TALS112         27         74           TALS112         27         74           TALS112         27         74           TALS123         52         74           TALS125         46         74           TALS125         46         74           TALS125         46         74           TALS125         46         74           TALS138         48         74           TALS154         44         74           TALS155         44         74           TALS154         44         74           TALS155         44         74           TALS155         44         74           TALS154         44         74           TALS155         44         74           TALS155         44         74           TALS158         42         74           40708         22         44           40708</td><td>LS161         GO           ALS163         B5           ALS164         65           ALS165         60           ALS164         65           ALS165         60           ALS164         65           ALS174         57           ALS174         57           ALS191         65           ALS192         65           ALS193         65           ALS194         60           ALS240         90           ALS243         76           ALS244         90           ALS245         1.18           5118         76           5128         72           5138         1.68           5168         76           5188         76           5188         76           5208         80           5278         80           5278         1.00           5308         1.04           5308         1.04           5308         1.04           5308         1.04           5308         1.04           5308         1.04           5308         <t< td=""><td>74LS251         54           74LS253         1.00           74LS255         53           74LS258         67           74LS259         74           74LS259         74           74LS253         70           74LS253         70           74LS233         70           74LS235         1.10           74LS263         36           74LS263         36           74LS263         36           74LS233         70           74LS2363         36           74LS2373         99           74LS333         91           74LS333         92           74LS333         92           74LS333         92           74LS333         92           74LS333         92           74LS333         93           74LS333         93           74LS333         93           74LS333         94           74LS333         94           745518         96           455318         1.40           455618         1.40           455618         1.60           458018         1.60</td></t<></td></t<></td></t<>	AN240         3.44         MS15           AN2140         3.91         MS15           AN7150         3.91         MS15           AN7150         3.91         MS15           AN7150         3.91         MS15           CA355         46         SA55           CA741         25         SA55           CA366         1.00         SL901           LA4031P         3.21         SL917           LC7130         5.87         SL132           LC7130         5.87         SL132           LC7130         5.87         SL132           LC7137         5.50         SL764           MC1307         1.90         SN76           MC1301P         1.40         SN76           MC1301P         1.40         SN76           MC13027         1.75         SN76           MC1350         96         SN76           MC1352         1.75         SN76           MC1359         1.00         SN76           MC1401BCP         42         SN76           ML2302         2.05         SN76           ML2302         2.05         TA705           ML232         <	15L         3.28           60S         1.80           60S         1.80           80         2.90           80         2.90           8         5.00           8         5.00           8         5.00           8         5.00           9         2.90           8         5.00           9         2.90           9         3.00           70         1.20           70         1.20           703N         2.00           723N         2.00           723N         2.00           723N         2.00           733N         2.00           727         1.15           10N         1.15           10N         1.50           332N         1.50           333N         1.70           333N         1.70           333N         1.70           360N         80           60P         3.43           0P         2.43           0P         2.43           0P         5.67           1P         95	TA7204P         3.77         TB           TA7205AP         3.72         TB           TA7205AP         3.72         TB           TA7222         1.00         TB           TA730P         2.78         TB           TA7301P         2.78         TB           TA7301P         2.78         TB           TA3300         50         TB           TAA3010         2.83         TB           TAA320         2.00         TB           TAA3500         60         TB           TAA550         28         TB           TAA550         28         TB           TAA550         28         TB           TAA550         28         TB           TAA5303         3.15         TB           TAA501         1.90         TC           TAA503         3.15         TB           TAA501         1.90         TC           TAA501         1.90         TC           TAA500         1.70         TC           TAA500         1.70         TC           TAA5020A         70         TD           TBA1202A         70         TD <t< td=""><td>(A700         2.           (A700         2.           (A720A         2.           (A720A         2.           (A720A         2.           (A720A         2.           (A720A         2.           (A750         2.           (A800         2.           (A800         3.           (A820         3.           (A9201Q)         2.           (A930         3.           (A950(2X)         2.           (A990)         1.           (A1441         2.           (A705C)         1.           (A1441         2.           (A705C)         1.           (A1041         2.           (A1002         1.           (A1003A         2.           (A1003C)         1.           (A1170)         3.           (A1270)         3.           (A1202)         2.</td><td>12         TDA2532         2.45           12         TDA2524         2.25           145         TDA2540         3.84           150         TDA2540         3.84           151         TDA2540         3.84           155         TDA2560         2.15           157         TDA2581         2.25           150         TDA2590         3.25           150         TDA2590         3.25           150         TDA2590         3.70           150         TDA2590         3.15           150         TDA2590         3.15           150         TDA2590         3.15           150         TDA3560         6.00           150         TDA3560         2.95           190         UPC15664         2.95           190         UPC11824         2.95           190         1</td><td>74LS00         19           74LS02         19           74LS03         19           74LS04         22           74LS05         19           74LS06         19           74LS06         19           74LS06         19           74LS09         19           74LS10         19           74LS11         19           74LS13         37           74LS14         44           74LS22         19           74LS22         19           74LS22         19           74LS33         74           74LS33         74           74LS22         19           74LS33         27           74LS33         27           74LS33         27           74LS32         19           74LS33         27           74LS33         27           74LS33         27           74LS33         27           74LS32         28           74LS32         21           74LS33         22           74LS32         23           74LS32         24           74</td><td>74LS37         19           74LS38         20           74LS40         20           74LS40         20           74LS40         20           74LS40         20           74LS40         20           74LS47         80           74LS48         80           74LS54         19           74LS54         19           74LS55         19           74LS73         28           74LS74         26           74LS75         19           74LS76         22           74LS76         22           74LS76         22           74LS76         22           74LS86         26           74LS87         28           74LS86         26           74LS86         26           74LS86         26           74LS86         26           74LS86         26           74LS86         26           74LS86         27           40328         94           40328         94           40328         94           40438         71           40448</td><td>TALS33         35         74           TALS107         46         74           TALS108         74         74           TALS101         46         74           TALS102         72         74           TALS112         27         74           TALS112         27         74           TALS112         27         74           TALS123         52         74           TALS125         46         74           TALS125         46         74           TALS125         46         74           TALS125         46         74           TALS138         48         74           TALS154         44         74           TALS155         44         74           TALS154         44         74           TALS155         44         74           TALS155         44         74           TALS154         44         74           TALS155         44         74           TALS155         44         74           TALS158         42         74           40708         22         44           40708</td><td>LS161         GO           ALS163         B5           ALS164         65           ALS165         60           ALS164         65           ALS165         60           ALS164         65           ALS174         57           ALS174         57           ALS191         65           ALS192         65           ALS193         65           ALS194         60           ALS240         90           ALS243         76           ALS244         90           ALS245         1.18           5118         76           5128         72           5138         1.68           5168         76           5188         76           5188         76           5208         80           5278         80           5278         1.00           5308         1.04           5308         1.04           5308         1.04           5308         1.04           5308         1.04           5308         1.04           5308         <t< td=""><td>74LS251         54           74LS253         1.00           74LS255         53           74LS258         67           74LS259         74           74LS259         74           74LS253         70           74LS253         70           74LS233         70           74LS235         1.10           74LS263         36           74LS263         36           74LS263         36           74LS233         70           74LS2363         36           74LS2373         99           74LS333         91           74LS333         92           74LS333         92           74LS333         92           74LS333         92           74LS333         92           74LS333         93           74LS333         93           74LS333         93           74LS333         94           74LS333         94           745518         96           455318         1.40           455618         1.40           455618         1.60           458018         1.60</td></t<></td></t<>	(A700         2.           (A700         2.           (A720A         2.           (A720A         2.           (A720A         2.           (A720A         2.           (A720A         2.           (A750         2.           (A800         2.           (A800         3.           (A820         3.           (A9201Q)         2.           (A930         3.           (A950(2X)         2.           (A990)         1.           (A1441         2.           (A705C)         1.           (A1441         2.           (A705C)         1.           (A1041         2.           (A1002         1.           (A1003A         2.           (A1003C)         1.           (A1170)         3.           (A1270)         3.           (A1202)         2.	12         TDA2532         2.45           12         TDA2524         2.25           145         TDA2540         3.84           150         TDA2540         3.84           151         TDA2540         3.84           155         TDA2560         2.15           157         TDA2581         2.25           150         TDA2590         3.25           150         TDA2590         3.25           150         TDA2590         3.70           150         TDA2590         3.15           150         TDA2590         3.15           150         TDA2590         3.15           150         TDA3560         6.00           150         TDA3560         2.95           190         UPC15664         2.95           190         UPC11824         2.95           190         1	74LS00         19           74LS02         19           74LS03         19           74LS04         22           74LS05         19           74LS06         19           74LS06         19           74LS06         19           74LS09         19           74LS10         19           74LS11         19           74LS13         37           74LS14         44           74LS22         19           74LS22         19           74LS22         19           74LS33         74           74LS33         74           74LS22         19           74LS33         27           74LS33         27           74LS33         27           74LS32         19           74LS33         27           74LS33         27           74LS33         27           74LS33         27           74LS32         28           74LS32         21           74LS33         22           74LS32         23           74LS32         24           74	74LS37         19           74LS38         20           74LS40         20           74LS40         20           74LS40         20           74LS40         20           74LS40         20           74LS47         80           74LS48         80           74LS54         19           74LS54         19           74LS55         19           74LS73         28           74LS74         26           74LS75         19           74LS76         22           74LS76         22           74LS76         22           74LS76         22           74LS86         26           74LS87         28           74LS86         26           74LS86         26           74LS86         26           74LS86         26           74LS86         26           74LS86         26           74LS86         27           40328         94           40328         94           40328         94           40438         71           40448	TALS33         35         74           TALS107         46         74           TALS108         74         74           TALS101         46         74           TALS102         72         74           TALS112         27         74           TALS112         27         74           TALS112         27         74           TALS123         52         74           TALS125         46         74           TALS125         46         74           TALS125         46         74           TALS125         46         74           TALS138         48         74           TALS154         44         74           TALS155         44         74           TALS154         44         74           TALS155         44         74           TALS155         44         74           TALS154         44         74           TALS155         44         74           TALS155         44         74           TALS158         42         74           40708         22         44           40708	LS161         GO           ALS163         B5           ALS164         65           ALS165         60           ALS164         65           ALS165         60           ALS164         65           ALS174         57           ALS174         57           ALS191         65           ALS192         65           ALS193         65           ALS194         60           ALS240         90           ALS243         76           ALS244         90           ALS245         1.18           5118         76           5128         72           5138         1.68           5168         76           5188         76           5188         76           5208         80           5278         80           5278         1.00           5308         1.04           5308         1.04           5308         1.04           5308         1.04           5308         1.04           5308         1.04           5308 <t< td=""><td>74LS251         54           74LS253         1.00           74LS255         53           74LS258         67           74LS259         74           74LS259         74           74LS253         70           74LS253         70           74LS233         70           74LS235         1.10           74LS263         36           74LS263         36           74LS263         36           74LS233         70           74LS2363         36           74LS2373         99           74LS333         91           74LS333         92           74LS333         92           74LS333         92           74LS333         92           74LS333         92           74LS333         93           74LS333         93           74LS333         93           74LS333         94           74LS333         94           745518         96           455318         1.40           455618         1.40           455618         1.60           458018         1.60</td></t<>	74LS251         54           74LS253         1.00           74LS255         53           74LS258         67           74LS259         74           74LS259         74           74LS253         70           74LS253         70           74LS233         70           74LS235         1.10           74LS263         36           74LS263         36           74LS263         36           74LS233         70           74LS2363         36           74LS2373         99           74LS333         91           74LS333         92           74LS333         92           74LS333         92           74LS333         92           74LS333         92           74LS333         93           74LS333         93           74LS333         93           74LS333         94           74LS333         94           745518         96           455318         1.40           455618         1.40           455618         1.60           458018         1.60
With the product of the prod	PLL02AG         9.89         TA717           SEEMICONDUCTORS         AC107         35         BC107A         20           AC107         35         BC107A         20           AC126         22         BC108         20           AC127         22         BC108A         20           AC128         32         BC108A         20           AC124         23         BC108A         20           AC128         32         BC108B         20           AC124         30         BC108C         20           AC142K         30         BC109B         20           AC176         25         BC109B         20           AC176K         25         BC109B         20           AC176K         25         BC116         12           AC187         25         BC116         12           AC186         41         BC114         12           AC186         37         BC118         24           AD143         79         BC119         36           AD161         42         BC144         29           AD161         42         BC143         24 <t< td=""><td>GP         2.50           BC178         26         BC           BC182         9         BC           BC182         9         BC           BC182         9         BC           BC182         10         BC           BC183LB         10         BC           BC184L/B/C         BC         BC           BC206         13         BO           BC212         9         BD           BC212         9         BD           BC213         9         BD           BC213         9         BD           BC214         10         BC           BC213         9         BD           BC214         9         BD           BC214         10         BC           BC214         10         BC           BC214         10         BD           BC234         12         BD           BC252A         12         BD           BC262A         15         BD           BC300         13         BD           BC301         28         BD           BC302         11         BD</td><td>TD           549         0         BD410         55           550         7         BD431         55           557         8 D437         55         55           9         BD432         55         55         9         BD433         94           558         9         BD507         55         9         55         115         32         BD509         56           115         32         BD509         56         115         32         80510         60           115         32         BD509         56         130         80         55         115         32         80509         56           115         32         BD507         75         133         30         BD520         75           1133         34         BD520         75         8113         36         140         31         81727         26           1140         31         BF127         26         144         120         87173         22         18         160         74           179         52         BF178         26         18         36         22         30         87178         <td< td=""><td>A2523 22 BF224 18 BF225 20 BF225 20 BF225 20 BF225 21 BF256 21 BF256 21 BF256 21 BF257 21 BF259 24 BF259 24 BF259 24 BF263 25 BF271 24 BF271 24 BF273 12 BF274 24 BF271 24 BF273 12 BF274 24 BF311 30 BF336 36 BF337 30 BF337 30 BF335 37 BF336 36 BF337 30 BF335 37 BF336 36 BF337 30 BF335 37 BF355 37 BF3</td><td>220         78/24         68         79/24         72           BR100         17         MJE340         40           BR100         30         MJE340         40           BR101         30         MJE340         40           BR101         30         MJE340         40           BR103         59         0T112         1.91           BR446         40         SW150         20           BR1956         57         2.12         1.91           BR100         1.20         SW153.         1.89           BR100         292         BU105/00         1.71         1.50           BT101         1.20         C/79         20         BT107         1.69           BT101         1.69         R20108         1.80         BT107         1.60         R20108         1.80           BT107         1.69         R20108         1.80         BT118         1.20         BC/79         20           BT108         1.60         R2265         1.40         BT119         3.66         R2323         67           BT119         3.66         R2323         2.60         BU04         2.60         90</td><td>10230         21           2N2304         51           2N3054         60           2N3055         60           2N3703         10           2N3703         10           2N3705         10           2N3705         10           2N3706         17           2N2304         40           2N5296         46           2N5296         46           2N5296         46           2N5296         46           2N5296         49           2SC496         1.31           2SC496         1.31           2SC496         1.31           2SC496         1.31           2SC1096         1.32           2SC1077         1.69           2SC1073         1.69           2SC1036         2.73           2SC1036         2.73           2SC1036         2.87           2SC1036         2.87           2SC1036         2.87           2SC1078         2.67           2SC1078         2.67           2SC1078         2.67           2SC1078         2.67           2SC2078         2.</td><td>LC. SOCKETS DIL to DIL 8 way 22 14 way 29 16 way 32 18 way 32 20 way 32 20 way 32 20 way 32 22 way 34 24 way 36 DIL to QUIL 14 way 32 16 way 34 18 way 37 OUL to QUIL 18 way 37 OUL to QUIL 18 way 37 OUL to QUIL 16 way 36 CERAMIC FLITES 6Mhz 74 55Mhz 74 THERMISTORS VA1039 35 GEC Dual 2040 (CK1) 1.50 CRYSTALS 4.3Mhz 1.30 8.8Mhz 1.30 0.692Mhz 6.00 LIDERING</td><td>30FL2         1.60         NI           30F802         72         G           DY806/7         66         G           DEC631         60         K           ECC82         68         K           ECC83         60         P           ECC84         68         K           ECC85         58         P           ECC86         1.35         P           ECC86         1.35         P           ECC86         1.35         P           ECC86         1.30         P           ECC86         1.50         P           ECR85         68         P           EF80         68         P           EF85         68         P           EF80         1.32         P           EL34         3.50         P           EL90         62         P           EL90         82         P           EL91         80         P     </td></td<></td></t<> <td>EW VALVES           Z80/1         56           Z80/1         56           Z34         1.56           T65         7.00           C86         81           C32         90           C86         81           C32         90           C37         1.14           C300         1.85           CC84         70           CC84         70           CC84         70           CC84         70           CC85         85           CC88         82           CC89         79           CC189         1.32           CF801         1.39           CF802         1.30           CF803         1.30           CF804         1.30           CF805         1.00           CF806         1.30           CH804         1.50           1.50         1.50</td> <td>PL81         94           PL82         46           PL83         1.43           PL84         84           PL85         1.00           PL50         2.00           PL504         1.50           PL503         2.260           PL504         1.50           PV303         81           PY304         1.90           PY500A         1.90           PY500A         1.90           PY500A         1.90           PY500A         1.90           PY500A         1.90           PY500A         1.90           PY300/1         69           UCL83         1.82           UCB2         1.60           UCL83         1.82           UY85         60           PL802T         4.00           40KD6         5.30           21/U8         3.00           21/U8         3.00           21/U8         3.00           21/U7A         3.75           5mm         12           France         12           Green         14</td>	GP         2.50           BC178         26         BC           BC182         9         BC           BC182         9         BC           BC182         9         BC           BC182         10         BC           BC183LB         10         BC           BC184L/B/C         BC         BC           BC206         13         BO           BC212         9         BD           BC212         9         BD           BC213         9         BD           BC213         9         BD           BC214         10         BC           BC213         9         BD           BC214         9         BD           BC214         10         BC           BC214         10         BC           BC214         10         BD           BC234         12         BD           BC252A         12         BD           BC262A         15         BD           BC300         13         BD           BC301         28         BD           BC302         11         BD	TD           549         0         BD410         55           550         7         BD431         55           557         8 D437         55         55           9         BD432         55         55         9         BD433         94           558         9         BD507         55         9         55         115         32         BD509         56           115         32         BD509         56         115         32         80510         60           115         32         BD509         56         130         80         55         115         32         80509         56           115         32         BD507         75         133         30         BD520         75           1133         34         BD520         75         8113         36         140         31         81727         26           1140         31         BF127         26         144         120         87173         22         18         160         74           179         52         BF178         26         18         36         22         30         87178 <td< td=""><td>A2523 22 BF224 18 BF225 20 BF225 20 BF225 20 BF225 21 BF256 21 BF256 21 BF256 21 BF257 21 BF259 24 BF259 24 BF259 24 BF263 25 BF271 24 BF271 24 BF273 12 BF274 24 BF271 24 BF273 12 BF274 24 BF311 30 BF336 36 BF337 30 BF337 30 BF335 37 BF336 36 BF337 30 BF335 37 BF336 36 BF337 30 BF335 37 BF355 37 BF3</td><td>220         78/24         68         79/24         72           BR100         17         MJE340         40           BR100         30         MJE340         40           BR101         30         MJE340         40           BR101         30         MJE340         40           BR103         59         0T112         1.91           BR446         40         SW150         20           BR1956         57         2.12         1.91           BR100         1.20         SW153.         1.89           BR100         292         BU105/00         1.71         1.50           BT101         1.20         C/79         20         BT107         1.69           BT101         1.69         R20108         1.80         BT107         1.60         R20108         1.80           BT107         1.69         R20108         1.80         BT118         1.20         BC/79         20           BT108         1.60         R2265         1.40         BT119         3.66         R2323         67           BT119         3.66         R2323         2.60         BU04         2.60         90</td><td>10230         21           2N2304         51           2N3054         60           2N3055         60           2N3703         10           2N3703         10           2N3705         10           2N3705         10           2N3706         17           2N2304         40           2N5296         46           2N5296         46           2N5296         46           2N5296         46           2N5296         49           2SC496         1.31           2SC496         1.31           2SC496         1.31           2SC496         1.31           2SC1096         1.32           2SC1077         1.69           2SC1073         1.69           2SC1036         2.73           2SC1036         2.73           2SC1036         2.87           2SC1036         2.87           2SC1036         2.87           2SC1078         2.67           2SC1078         2.67           2SC1078         2.67           2SC1078         2.67           2SC2078         2.</td><td>LC. SOCKETS DIL to DIL 8 way 22 14 way 29 16 way 32 18 way 32 20 way 32 20 way 32 20 way 32 22 way 34 24 way 36 DIL to QUIL 14 way 32 16 way 34 18 way 37 OUL to QUIL 18 way 37 OUL to QUIL 18 way 37 OUL to QUIL 16 way 36 CERAMIC FLITES 6Mhz 74 55Mhz 74 THERMISTORS VA1039 35 GEC Dual 2040 (CK1) 1.50 CRYSTALS 4.3Mhz 1.30 8.8Mhz 1.30 0.692Mhz 6.00 LIDERING</td><td>30FL2         1.60         NI           30F802         72         G           DY806/7         66         G           DEC631         60         K           ECC82         68         K           ECC83         60         P           ECC84         68         K           ECC85         58         P           ECC86         1.35         P           ECC86         1.35         P           ECC86         1.35         P           ECC86         1.30         P           ECC86         1.50         P           ECR85         68         P           EF80         68         P           EF85         68         P           EF80         1.32         P           EL34         3.50         P           EL90         62         P           EL90         82         P           EL91         80         P     </td></td<>	A2523 22 BF224 18 BF225 20 BF225 20 BF225 20 BF225 21 BF256 21 BF256 21 BF256 21 BF257 21 BF259 24 BF259 24 BF259 24 BF263 25 BF271 24 BF271 24 BF273 12 BF274 24 BF271 24 BF273 12 BF274 24 BF311 30 BF336 36 BF337 30 BF337 30 BF335 37 BF336 36 BF337 30 BF335 37 BF336 36 BF337 30 BF335 37 BF355 37 BF3	220         78/24         68         79/24         72           BR100         17         MJE340         40           BR100         30         MJE340         40           BR101         30         MJE340         40           BR101         30         MJE340         40           BR103         59         0T112         1.91           BR446         40         SW150         20           BR1956         57         2.12         1.91           BR100         1.20         SW153.         1.89           BR100         292         BU105/00         1.71         1.50           BT101         1.20         C/79         20         BT107         1.69           BT101         1.69         R20108         1.80         BT107         1.60         R20108         1.80           BT107         1.69         R20108         1.80         BT118         1.20         BC/79         20           BT108         1.60         R2265         1.40         BT119         3.66         R2323         67           BT119         3.66         R2323         2.60         BU04         2.60         90	10230         21           2N2304         51           2N3054         60           2N3055         60           2N3703         10           2N3703         10           2N3705         10           2N3705         10           2N3706         17           2N2304         40           2N5296         46           2N5296         46           2N5296         46           2N5296         46           2N5296         49           2SC496         1.31           2SC496         1.31           2SC496         1.31           2SC496         1.31           2SC1096         1.32           2SC1077         1.69           2SC1073         1.69           2SC1036         2.73           2SC1036         2.73           2SC1036         2.87           2SC1036         2.87           2SC1036         2.87           2SC1078         2.67           2SC1078         2.67           2SC1078         2.67           2SC1078         2.67           2SC2078         2.	LC. SOCKETS DIL to DIL 8 way 22 14 way 29 16 way 32 18 way 32 20 way 32 20 way 32 20 way 32 22 way 34 24 way 36 DIL to QUIL 14 way 32 16 way 34 18 way 37 OUL to QUIL 18 way 37 OUL to QUIL 18 way 37 OUL to QUIL 16 way 36 CERAMIC FLITES 6Mhz 74 55Mhz 74 THERMISTORS VA1039 35 GEC Dual 2040 (CK1) 1.50 CRYSTALS 4.3Mhz 1.30 8.8Mhz 1.30 0.692Mhz 6.00 LIDERING	30FL2         1.60         NI           30F802         72         G           DY806/7         66         G           DEC631         60         K           ECC82         68         K           ECC83         60         P           ECC84         68         K           ECC85         58         P           ECC86         1.35         P           ECC86         1.35         P           ECC86         1.35         P           ECC86         1.30         P           ECC86         1.50         P           ECR85         68         P           EF80         68         P           EF85         68         P           EF80         1.32         P           EL34         3.50         P           EL90         62         P           EL90         82         P           EL91         80         P	EW VALVES           Z80/1         56           Z80/1         56           Z34         1.56           T65         7.00           C86         81           C32         90           C86         81           C32         90           C37         1.14           C300         1.85           CC84         70           CC84         70           CC84         70           CC84         70           CC85         85           CC88         82           CC89         79           CC189         1.32           CF801         1.39           CF802         1.30           CF803         1.30           CF804         1.30           CF805         1.00           CF806         1.30           CH804         1.50           1.50         1.50	PL81         94           PL82         46           PL83         1.43           PL84         84           PL85         1.00           PL50         2.00           PL504         1.50           PL503         2.260           PL504         1.50           PV303         81           PY304         1.90           PY500A         1.90           PY500A         1.90           PY500A         1.90           PY500A         1.90           PY500A         1.90           PY500A         1.90           PY300/1         69           UCL83         1.82           UCB2         1.60           UCL83         1.82           UY85         60           PL802T         4.00           40KD6         5.30           21/U8         3.00           21/U8         3.00           21/U8         3.00           21/U7A         3.75           5mm         12           France         12           Green         14
26* A&6/(20X         34.00         quotes for the return of old plass.         MULLARD COLOUREX/ It CVC 1-9         Focus Control Thorn/GEC 128         Difference         Difference         Association         Thorn of the return of old plass.         MULLARD COLOUREX/ It CVC 1-9         Sociation         Difference         Sociation         Thorn of old plass.         Color of the return of old plass.         MULLARD COLOUREX/ It CVC 1-9         Focus Control Thorn/GEC 128         Difference         Sociation         Thorn of old plass.         Sociation </td <td>EXCHANGE BASIS FROM 17" A44/271X 30.00 18" A47/343X (Stnd Focus) 18" A47/343X (Low Focus) 19" A49/120X 30.00 19" A49/120X 30.00 20" A51/110X 30.00 22" A55/120X 34.00 22" A55/14X 30.00 25" A65/120X 34.00 25" A65/120X 34.00 25" A65/140X (400) 110° 36.00 25" A56/140X (410) 110° 36.00 25" A56/140X (410) 110° 36.00 25" A56/140X 50.00 P.I.L TUBES – we can rebuild Your own glass – please ring</td> <td>TRADE COUNTER NB Mail Orde sepplies of tab We will send 12 14" portable for carriage. For 20" + 24" M and all Colour tu please ring for quotes on next delivery service quotes for hold gla Certain tube tyj can be supplie without a glass exchange with basic glass chai incurred. Please ask – we try to help.</td> <td>Jw 3R3-8M2           1w 10R-10M           2w 10R-10M           2w 10R-10M           2w 10R-10M           2w 10R-10M           4w 10R-10M           2w 10R-10M           4w 10R-10M           2w 10R-10M           4w 10R-10M           4w 10R-10M           6           100 10R-10M           9           9           9           9           9           9           9           9           9           9           18" A47/343X           19" A49/120X           20" A51/110X           25" A53/200X           26" A66/120X           26" A67/120X</td> <td>20 10 36 per 52 type 20 each 21 each 22 each 24 each 24 each 25 each 25 each 25 each 25 each 26 each 26 each 27 each 28 each 2</td> <td>PHILIPS         G8 Knobs S         G11 EHT Final Anode Lead         EW. Corraction Coil G11         Transductor 90°         1501 Frame Hold 390K         1500 Frame Hold 390K         1500 Line Hole 470K         1500 Chrame Hold 390K         1500 Contrast 1K5         Focus Control Thorn/GEC         8500 Focus Unit         TX10 Focus Controls         DECCA 100         Bridge Transformer         930 Series Width Control         398 Modulohm         Height Control 2M2</td> <td>50 VELLER Iro 50 VELLER Iro 50 VELLER Iro 50 VELLER Iro 50 VELLER Iro 50 VELLER Iro 50 MIN Solder 450 Solder Rem 52 Solde Mop 52 Solder Rem 5350 Solder Solder 550 Solder Rem 550 Solder R</td> <td>Stands         2.50           n 15W         4.31           n 25W         4.31           n 25W         4.31           n 5's ingle Flat Tip 51         5.00           at Gun         11.75           over Sucker         5.00           over Sucker         5.00           older         7.00           older         7.00           ax cables, splitter         3.50           ANNEL 4         3.50           ax cables, splitter         add stull range, quipment available           arade counter.         *           *RODUCTS         4.25</td> <td>PYE 691/3 PYE 691/2 (Printed) PYE 713/731 PYE 725 90° PYE 169 DECCA 1700 DECCA 1730 DECCA 1730 DECCA 1730 DECCA 2330 GEC 2110 GEC 2040 GEC 22040 GEC 22040 G</td> <td>17.75 14.50 10.00 10.50 10.00 8.58 9.00 8.58 8.58 9.50 8.55 9.60 8.00 7.75 6.90 6.90 6.90 6.90 7.1.33 11.33 11.33 10.85 Abins 10.00 8.88 9.88</td> <td>TI PACKAGE Smm Red 12 Green 14 Yellow 14 FLASHING LED. CUX21 62 CUX22 66 RED ONLY THREE COLOUR LED. 3 Colour options Red/Green/ Yellow V518P 76 PAREL CLPS For stnd. range LED. as bove</td>	EXCHANGE BASIS FROM 17" A44/271X 30.00 18" A47/343X (Stnd Focus) 18" A47/343X (Low Focus) 19" A49/120X 30.00 19" A49/120X 30.00 20" A51/110X 30.00 22" A55/120X 34.00 22" A55/14X 30.00 25" A65/120X 34.00 25" A65/120X 34.00 25" A65/140X (400) 110° 36.00 25" A56/140X (410) 110° 36.00 25" A56/140X (410) 110° 36.00 25" A56/140X 50.00 P.I.L TUBES – we can rebuild Your own glass – please ring	TRADE COUNTER NB Mail Orde sepplies of tab We will send 12 14" portable for carriage. For 20" + 24" M and all Colour tu please ring for quotes on next delivery service quotes for hold gla Certain tube tyj can be supplie without a glass exchange with basic glass chai incurred. Please ask – we try to help.	Jw 3R3-8M2           1w 10R-10M           2w 10R-10M           2w 10R-10M           2w 10R-10M           2w 10R-10M           4w 10R-10M           2w 10R-10M           4w 10R-10M           2w 10R-10M           4w 10R-10M           4w 10R-10M           6           100 10R-10M           9           9           9           9           9           9           9           9           9           9           18" A47/343X           19" A49/120X           20" A51/110X           25" A53/200X           26" A66/120X           26" A67/120X	20 10 36 per 52 type 20 each 21 each 22 each 24 each 24 each 25 each 25 each 25 each 25 each 26 each 26 each 27 each 28 each 2	PHILIPS         G8 Knobs S         G11 EHT Final Anode Lead         EW. Corraction Coil G11         Transductor 90°         1501 Frame Hold 390K         1500 Frame Hold 390K         1500 Line Hole 470K         1500 Chrame Hold 390K         1500 Contrast 1K5         Focus Control Thorn/GEC         8500 Focus Unit         TX10 Focus Controls         DECCA 100         Bridge Transformer         930 Series Width Control         398 Modulohm         Height Control 2M2	50 VELLER Iro 50 VELLER Iro 50 VELLER Iro 50 VELLER Iro 50 VELLER Iro 50 VELLER Iro 50 MIN Solder 450 Solder Rem 52 Solde Mop 52 Solder Rem 5350 Solder Solder 550 Solder Rem 550 Solder R	Stands         2.50           n 15W         4.31           n 25W         4.31           n 25W         4.31           n 5's ingle Flat Tip 51         5.00           at Gun         11.75           over Sucker         5.00           over Sucker         5.00           older         7.00           older         7.00           ax cables, splitter         3.50           ANNEL 4         3.50           ax cables, splitter         add stull range, quipment available           arade counter.         *           *RODUCTS         4.25	PYE 691/3 PYE 691/2 (Printed) PYE 713/731 PYE 725 90° PYE 169 DECCA 1700 DECCA 1730 DECCA 1730 DECCA 1730 DECCA 2330 GEC 2110 GEC 2040 GEC 22040 GEC 22040 G	17.75 14.50 10.00 10.50 10.00 8.58 9.00 8.58 8.58 9.50 8.55 9.60 8.00 7.75 6.90 6.90 6.90 6.90 7.1.33 11.33 11.33 10.85 Abins 10.00 8.88 9.88	TI PACKAGE Smm Red 12 Green 14 Yellow 14 FLASHING LED. CUX21 62 CUX22 66 RED ONLY THREE COLOUR LED. 3 Colour options Red/Green/ Yellow V518P 76 PAREL CLPS For stnd. range LED. as bove

		<u> </u>		FUS		Pack	LABGEAR	
<b>P.</b> \	<b>V. TUBE</b>		1 <sup>1</sup> " <b>QUICK BL</b> 100ma 250ma-500ma-		type	of 10 73 54	CM7061 Power Unit 12V CM7062 Reg. Power Unit 12V CM7060 MHA 10db 12V W/B	10.70 11.67 8.94
	T ELECTROLYTICS ELECTRONIC TUNER	S AND ASSEMBLIES	1 5A-2A-2 5A-3	A-5A		45	CM7065 VHF UHF MHA W/B 12V CM7067 UHF 12V MHA ISpecify A-B or	13.01 r C/D) 9.73
PHILIPS 320 (400/40 DECCA 30 (400/40/3	200V) 2.07 Mullard ELC1043/06	7.60 7.60 5.80	250ma. 500ma	, 600ma, 630ma	a, 750ma. 850ma, 1	A, 1 25A 1.60	CM7068 UHF 12V MHA High Gain (Spe C/D)	ecify A-B or 14,47
DECCA 80 (400/350V DECCA 100 (800/250	3.15 6 P/B DECCA/GEC/ITT	7.00		IGF		2.49	CM7053 Behind Set UHF Amp. (Mains CM7054 Behind Set UHF Amp. (Batter Conversion	ry e g.
DECCA 1700 (200/20 PHILIPS G8 (600/300	0/400/350V) 4.83 6 P/B PYE V) 2.21 PHILIPS G8 Tuner	16.00 10.50	80ma 100ma	IGE		3.43 2.30	Caravans) CM7043 Second Set Amp UHF CM7093 Behind Set UHF Amp 3 Sets	9.45 11.00 13.86
PHILIPS G9 (600/300 PHILIPS G11 (470/25	DV) 2.90 PHILIPS G8 Ass. (Sloping	/Late) 13.90	160ma, 200ma		a, 1A, 125A, 16A,	2.09	CM7063 Dist. Amp VHF/UHF 17db/out CM7073 VHF/UHF 8+1 Dist. Amp	
PYE 691/7 (200/300/3 PYE 731 (600/300V) RBM A823 (2500/250	2.31 PHILIPS G11 Tuner	10.50 9.00 B 13.95	2 5A, 3 15A 20mm QUICK	BLOW		1.53	CM9700 27mhz CB Suppress CM6011 Outdoor Splitter (2 way) W/B	3.68 7.10
RBM A823 (600/300) RBM Z146 (300/300/3	) 2.30 GEC 2110 6 way P/B	7.75	100ma, 250ma 1A, 125A, 16			81 40	CM9003 Flush Single Outlet CM9010 Flush Twin Outlet CM9034 UHF Group Filters with DC Th	1.34 1.78
RR1 T20A (220/400V) ITT CVC5/9 (200/200)	2.00 THORN 8800 SELECTOR 75/25) 2.47 (HMV Model 2725/6 w		1" MAINS 2A, 3A, 5A, 10	A. 13A		91	Pass (state A/B/CD). CM6006 6 Way Passive Splitter	6.98 11.52
ITT CVC 20 (220/400) GEC 2110 (600/250V) GEC 2040 (1000/2000	1.94 1322	11.40 7.20	AERIAL A	CLESS	4m Fly Lead	1,20	CM7042 TV Games Combin. CM9009 Flush TV/FM Outlet	2.56 2.77
GEC 2040 (1000/2000 GEC 2040 (300/300/1 THORN 3500 (400/40	0/100/50) 4.10	8.00	Surface Mour Splitter		2m Fly Lead ANTIFERE	90 NCE	CM7069 Tri Star Amplified Set Top Aei CM7090 Amplified Caravan Aerial 12V I	DC W/B 15.52
THORN 950 (100/300 THORN 140 (150/100	100/16/275V) 1.83 RR1 T20/22/26 100/100/150/320V) 2.79 PHILIPS 8 way TIP Switch	11.00	Surface Mour Cable Clips	t. Outlets 80 per 100 1.18	SB11 Indoor Split COB11 Single Ou	tter 1.91 tlet 80	CM6038 UHF/VHF 625 Pattern Gen CM6052 UHF/VHF PAL Colour Bar Gen	96.05 235.06
THORN 1500 (150/15 THORN 1500 (12/300	)/100/300V) 2.01   /) 31   ITT CVC9 (5 wheel modifi	ed). £12	Coax Plugs P V.C. Tape	35		rme:2,83 nb/Split- 3,03	RECTIFIER TRAYS	DIODES
THORN 3500 (175/10 THORN 3500 (1000/6 THORN 3500 (1000/7)	V) 65 4A Double Pole On/Off S	CHES witch	F.M. Plugs PL259 Plugs Line Connecto	40	ter CS1000 Comb/Sp PU1240 Power U	litter6.15	THORN 1400 3 Stick 4.25	AA119 9 BA102 17
THORN 8000/8500 (2) THORN 8000/8500 (7)	00/2500/63V) 1.54 Philips G8 Push On/Off S 0/250V) 2.31 4A Double Pole Rotary 0	witch 1.38 n/Off 66	Reducers for I	PL259 16 Rejection	UP1300 M.H.A. 'U	HF/VHF 8.25	THORN 1500 5 Stick 4.95 THORN 1600 3.90	BA115 13 BA145 17 BA148 17
THORN 8000/8500 (44 THORN 9000 (400/40	0/350V) 2.56 A1 Beam Switch (THORN IV) 3.05 A1 Controls 5m (THORN	3500) 70 3500) 69	27mhz Attenuators 6	2.10 db. 12db.	XTRABOOST XS2 4 Way Amp UHF/	VHF33.75	THORN 8000 4.25	BA154 6 BA155 14
GEC (200/200/150/50) CAPACITORS	2.64 GEC 2110 A1 Control IM PHILIPS 69 GEC 2040 On/Off Switch 0 - /04 Switch 0	88	18db Olympic II Set	Top 2.20	6 Way Amp UHF/ Super Set Top	5.50	THORN 8000/8800 8.10 THORN 9000 7.93	BA156 15 BA317 26
Volts Mid Price	2200/63V 1.25 . On/Off Switch G11/G12 On/Off Switch GEC/TCE	X9/10 1.06	M.H.A.P.U th Aerial Isolator	Kit 2.08	XG8 High Gain A A-B-CD or W/I	B 17.90	DECCA 1910/2213 Bradford 5.92 DECCA 30 6.26	BAX13 4 BAX16 8
6V3 33 9 10V 22 8 47 8	MINIATURE SKELETON PRESET POTS Horizontal or Vertical	CONVERGENCE 3 Watt complete with		<b>RANK</b> Tuner			DECCA 80 6.40 DECCA 100 6.14	BB105B 30 BB105G 30 BY126 12
100 10 220 12	100R-220R-470R-1K0-2K2-4K7-10K-22K-47K-100K- 220K-470K-1M0 <b>15p each</b>	5R0-6RB-10R-15R-20R 50R-100R-200R-500R	35	RANK Drive		35 10	GEC 2100 7.40	BY127 11 BY133 15
470 <b>20</b> 16V 33 <b>11</b>	STANDARD SKELETON PRESET POTS		E POTS	GEC 2110 Tur	SUNDRIES	14	GEC 2040/2028 5.79	BY164 45 BY176 85 BY179 63 BY182 87
68 11 220 14	Horizontal or Vertical 100R-220R-470R-1K0-2K2-4K7-10K-22K-47K-100K- 220K-470K-1M0-2M2-4M7 15p each	CONVERGENC PHILIPS G8 5R-10R-20R-50R	35	Delay Lines CRT Tube Ba	DL60, DL700, DL50	2.20 70	GEC 2110 Post Jan '77 7.00 PHILIPS G8 Short Focus Lead: 6 35	BY179 63 BY182 87 BY184 55
1000 20 3300 53	SLIDER POTENTIOMETERS	EVER READ		EHT Final An EHT Cable		53 25p mtr.	PHILIPS G8 Long Focus 550 6.35 PHILIPS G9 6.37	BY199 28 BY206 14
25V 10 8 22 8	Lin or Log 470R 55p   4K7 55p	13A Compact Plug 13A Super Plug 13A Rubber Plug	43 64 69	6.3V CRT Boo 13A Plug Top	bo:	4,35 x 12 4.80		BY210/600 28 BY210/800 33
47 10 100 12	1K 55p 10K 55p 2K2 55p 47K 55p	13A 2 way Adaptor 13A 3 way Adaptor	1.79 2.15	Quick Set Ad Moulded Plat Tools	stic Hex. 6mm Trin	78 n 10	PYE 713 Doubler 5 Lead 7.50	BY227 28
220 <b>19</b> 470 <b>24</b> 1000 <b>38</b>	MIDGET CONTROLS	Batten Lamp Holder Cordgrip Lamp Holder	88 62		4mm/8mm Trim To		PYE 731/25 6.75	BY298 22 BY299 22 BYX10 20
2200 48 4700 80	Insulated Spindle Length 44mm Log or Lin Without Switch	13A Trailing Socket Flex Connector	1.00 60 65		afe Block (mains)	2.00 5.50	R.B.M. A823 5.45 KORTING (similar to Siemens TVK1)	BYX36/10 30 BYX36/600 35
40V 10 10 22 10	5K-10K-25K-50K-100K-250K-500K-1M 39p With D.P.S.T. Switch	Ceiling Rose 13A Shaver Adaptor Single Socket Mount Bo:	1.10	35mm	ve Belts, price ea	35	6.55 ITT КВ СVC5/9 5.95	BYX55/600 30 BYX71/600 90
400 30	Log: 5K-10K-25K-50K-100K 81p 250K. 500K. 1M. 2M	Double Socket Mount. Bo Plateswitch Mount Box	ox (13A) 84 45	46mm 57mm 66mm		37 37 39	RRI 120 6.90	0A47 9 0A90 10
63V 1 2.2 4.7	Dual gang Controls         125           16mm Rotary Controls 10K, 22K, 100K, 1M, 10K         39p	5A Extension Lead 13A Switched Socket	5. <b>86</b> 1.40	71mm 76mm		41 43	TV11 74 TV18 81	0A91 10 0A95 6 0A202 11
10 10 15 12	THERMAL CUT OUT MULTITURN THORN 3000 2A Metal 1.60 POTS	13A Double Switched Son 5A 2 way Switch	cket 2.71 70	90mm 110mm		43 59	MAINS DROPPERS	IN914 4 IN4001 4
22 10 47 18	THORN 8500 2.5 Plastic 100K 55 1.60 GEC TCE 55	EVER READY RECHA	RGEABLE	I C Inserter	(for tool box)	42 1.18	DECCA 2R5 85	IN4002 4 IN4003 4
100 20 220 32 470 40 1000 56	GEC 2040 Metal 2.50 PHILIPS G8 DECCA, RANK 55	CHARGERS CH1/22 For PP3/NN1604	6.40	SM Neon Sc DIN Plugs 3 (		40 22 22	DECCA 56R/6R8 1.40	IN4004 5 IN4005 5 IN4006 5
1000 56 2200 85	THICK FILM RESISTOR NETWORK	1 battery (RX22) CH4/50 For HP7/NN1500	5.55	180° 51 Stnd 51	pin pin	20 20	RBM 161 82 GEC 2000/2018 70	IN4007 5 IN4148 2
100V 10 13 22 15	THORN 3500 (5 pin connection)         1.98           PYE 731 (6 pin connection)         2.20           THORN 9000 (Circuit Ref R704/7)         1.98	1-4 batteries (RX6) CH3/RX6 For SP2/HP2/NI	N1300	Phono Plugs Car Aerial Plu	ug	12 18	PYE 713/15 3R5/15/45R 1.70	IN4448 10
47 20 100 29	EAGLE PRODUCTS	SP11/HP11/NN1400 HP7/NN1500 2-4-6 batteries in pairs.	14.00	2 5mm Jack F 3.5mm Jack F Stnd: Jack P	Plug	14 14 20	PYE 725 56R/27R 1.04	IN5401 12 IN5402 14 IN5403 12 IN5404 12
450 1 25	Please send large S A.E for full EAGLE Catalogue DF615 Full Range Speaker 6½" 8.95	(RX6-RX14-RX20) CH3/RX4 For SP2/HP2/NI	N1300	Stereo Jack 5A Connecto	Plug Ir Block (12)	36 40	1.75 PHILIPS 210/5051 -/118R/148R 93	IN5405 13 IN5406 16 IN5407 16
47 <b>30</b> 10 <b>30</b>	Multimeters KEW 7N 2.000 opv 5.25	SP11/HP11/NN1400 HP7/NN1500	9.55	Fuse Wire 54 Battery Plug	Thorn TV's	28 28	PHILIPS G8/5083 2R2/68R 95	IN5408 16
22 <b>58</b> 33 <b>64</b>	KEW 20 14.50 EM5 5,000 opv 9.95	2-4 batteries in pairs (RX6 BATTERIES RX6 - HP7/NN1500		9V 200ma 12V 200ma		3.25	THORN 1500 1.32	ITT44 4 ITT2002 11 Y969 (30V
500 1 32 10 32	EM10 10,000 opv 11.50 EM50 50,000 opv 19.95	1 RX6 - HP7/NN1500 RX14 - SP11/HP11/NN140 RX20 - SP2/HP2/NN1300		Mains Conne	ector 4 way 13A	5.00	THORN 3500 94 THORN 8000 96	Thorn 3500) 89 BZV15-24R 1.18
600 1 35	EMC321 Carrying Case for above         2.25           Digital Meter TS1000         44.50           MM20         20,000 0 P.V         21.95	RX22 - PP3/NN1604	2.34 4.69	Portable Osc	Illoscope	150.00		BZV-15-12R 1.18
MIXED DIELECTRIC CAPS	MM50 50,000 0 P.V. 25.95 MM100 100,000 0 P.V. 36.50	VHS E30 E60	E3.00 £4.20	Probes x10 TF200 Freque CRT Tester/R	ency Meter Rejuvenator	10.90 155.00 172.00	BZX61/85 (1.3W) 20   BZY93C 18v	1.18
Volts D.C. 250V 0.91mF 84	MMT20 16.95 Case for MM100 15.95	Scotch E120 Video Tapa E180 Video Tapa	5,35 6.15	KHP30 Meas EHT	uring Probe (3 okv	) 29.95	6V2-7V5-8V2-9V1- 10V-11V-12V-13V- 15V etc up to 75V 8V2-7V-3V-3V3-3V4 4V7-5V1 etc up	6-3V9-4V3-
400V 0.22mF 20 600V 0.1mF 38	T1206 2 Station Intercom 6.95	Beta L500 L750	535 £7	T120 RF Sign Avo 8 Test Le	ead Set	4.00 4.20	HOW TO ORDER	
1000V 0.01mF 20 0.047mF 29	DATA BOOKS (No VAT) Transistor Equivalent	Philips VCC 240 VCC 360 VCC 480	7.62 10.36 15.50	Degaussing (	Coil (stick type) Coil (disc type) ttery Charger	£17 24.00 7.50	ADD 65p per order for Post and F (Export orders will be charged at cos	t)
0.033mF 31 0.1mF 32 0.22mF 48	TVT 80 A-Z only 3.75 TVT 80 2N/2S series only 4.00	VIDEO CASSETTE CASES Red/Blue/Green/Brown		SI	ERVICE AIDS		THÈN ADD 15% VAT TO TOTAL COS Orders which contain aerosols or deg are very heavy – please add extra 30p	gaussing coils
0.47mF 75 1250V 0.1mF 45	TVT 80/80 A-Z and 2N/2S together 7.50 LIN IC Books LIN 1 5.95 LIN 2 5.95	Book Type – Any Format Scotch Audio Tape	:	SERVISOL Fre	ISOL	92 84	First Class Mail is used whenever po All enquiries S.A.E. please.	ssible.
0.91mF 1.15 1500V 0.0022mF 19 0.0047mF 20	that you order SECTROLUBE PRODUCTS	C90 Ferric C90 Super Ferric	65p 96p	SERVISOL Fo SERVISOL Pla SERVISOL SI	am Cleanser astics Seal licone Grease	82 85 98	VAT invoice on request. SEE SPECIAL NOTE RE MAIL ORDER 1	TUBE COSTS.
0.0047mF 20 0.022mF 24 0.033mF 59	magazine to Electrolube Adhesive 52 avoid mission Electro-Mech lubricant 1.49	Video Recorder Heads VHS Philips V2000	£30 52.00	SERVISOL Tu SERVISOL Ae	ibes Silicone Greas tro Klene		Goods are despatched on the day we order if for any reason we are out of try to inform you as guickly as possib	stock we will
0.005mF 60 2000V 0.0052mF 1.20	some inevitable Elect cleaning solvent 1.52 price changes. Freezer 1.49	Coloured Book Type Vide	o Cases. Any	SERVISOL Ae SERVISOL Ex	cel Polish	90 74	We try our best to give a speedy fair service. As our regular customers is	r and efficient know, orders
CERAMIC	DISC CERAMIC Foam cleanser 1.12 Heat transfer compound 1.14	Format 8 on carved wood PANELS AFC UNIT PHILIPS G8		Penet	ideo Head Cleane trating Fluid	70	telephoned in before 4 p.m. will be de same day	espatched the
CAPACITORS 63V A range of pref. values each	Garactions         Silicone compound         1.94           8kV (12kV Vilas)         Silicone compound         1.94           39pF 200pF         Special contact fluid (Snorkel)         3.20           150pF 220pF         Special contact fluid (Snorkel)         1.52           150pF 220pF         Special contact fluid (Snorkel)         1.52	AFC UNIT PHILIPS G8 IF GAIN MODULE (Pye/P) CDA PANEL (Pye/Invicta/I	nilips)	9.00 Heat 3	xtinguisher 640G Sink Compound 25 ne Rubber Tube 11	2.60 G 1.05	Give us a ring - we'll give you service Please ask if what you need is not lis try to help	
22pF-4700pF Sp	150pF 220pF 30p Elec. mech. lubricant pen 74	REAR CONVERGENCE PA	NEL (Philips G	23.00 Solda	Mop standard ree	106 2.98 1 72		

. .

.

...


4 1

POSE A PA	R LEERBONIES.
SEMICONDUCTORS         MIXEI           BC153         10p BD131         25p BU128         1.00p ME0404         7p         300 mixed resistors         1.50 300 mixed capacitors         1.00 300 mixed capacit	10 spark gaps       1.00       AA119       #p       HS254B       #p         10-16 pin Quil IC socket       90 p       BA115       #p       BY204       #p       HA742A       #p         20 assorted TV knobs       1.00       BA115       #p       BY204       #p       HA742A       #p         20 assorted TV knobs       1.00       BA115       #p       BY279C 20 y       IS1658       #p         20 assorted TV knobs       1.00       BA157       #p       DA002       #p       BA157       #p       AA143       #p       HA72A       #p         10-16 pin Quil to Dil IC       BB103       #p       BA157       #p       AA002       #p       BA158       #p       BA157       #p       BA002       #p       BA158       #p       BA157       #p       BA002       #p       BA157       #p       BA002       #p       BA157       #p       BA157       #p       BA157       #p       BA157       #p       BA163       #p       BA157       #p       BA157       #p       BA157       #p       MR54       Bp       BA157       #p       BA164       #p       MR54       Bp       BA164       #p       BA1640       Bp       BA1640
General purpose mono scale cods         Three of       3 40	Disoppers         element         65p each or 4 for 2 00           Pye 78+161         40p         40p           Pye 147+280         40p           Thorn 61+1+100 3K         50p           Thorn 56+1K+47+12         1.00           Thorn 56+1K+47+12         1.00           Thorn 50+40+1K5         50p           RBM 250+148+1K5+317         1.00           Thorn 51+1K+55         50p           Differ 150         50p           Differ 150         50p           Differ 200         40p           All 150         50p           Differ 200 3K         50p
WIRE WOUNDS           1.5R 5W Thorn 3X         30p         270R 5W         15p           2R 5W Thorn 3X         30p         270R 7W         16p           2.2R 4W         15p         200R 17W         16p           3.3R 5W         300 5W         15p         16p           3.3R 5W         300 300 5W         15p         16p           8.2 7W         15p         300R 7W         15p           8.2 7W         15p         370R 17W         25p           10R 7W         15p         370R 17W         25p           10R 7W         15p         370R 17W         25p           15R 5W fusible         25p         320R 17W         25p           15R 7W         15p         370R 17W         25p           15R 7W         15p         1K2 8W Thorn 3K/4K         25p           15R 7W         16p         1K2 11W fusible         25p           15R 17W         25p         252 2K2 2W fusible         25p           15R 17W         25p         252 2K2 2W fusible         25p           27R 7W         16p         252 3K3 5W         15p           27R 7W         16p         25p         350 5W fusible         25p	Throm     25p       UHF actual sor ket & lead. GET     25p       UHF actual sor ket & lead. GET     25p       UHF actual sor ket & how plead til C     35p       UHF actual sor ket & how plead til C     35p       UHF actual sor ket & how plead til C     35p       UHF actual sor ket & how plead til C     35p       UHF actual sor ket & how plead til C     35p       UHF actual sor ket & how plead til C     35p       UHF actual sor ket & how plead til C     35p       UHF actual sor ket & how plead til C     35p       UHF actual sor ket & how plead til C     35p       UHF actual sor ket & how plead til C     35p       UHF IV actual tor portable     50p       DAZ-aretals     50p       DAZ-aretals     50p       Sort of the sort sort sort sort sort sort sort sort
Stable         Step         St2 SW 0K Thorn         Zip         CAPACITORS           220R 17W         Zip         10K 7W         15p         3.3PF         550V         5000 PF         21V           230R 17W         Zip         10K 7W         15p         3.3PF         550V         3000PF         21V           240R 9W Tusible         Zip         10K 5W         16p         6.8PF         650V         3000PF         20V           240R 9W Thorn 4K         Sip         39K 4W         15p         350V         000 TMF         500V           210F         350V         000 TMF         250V         000 TMF         250V           10PF         350V         000 TMF         250V         100 TMF         250V           10PF         350V         000 TMF         250V         100 TMF         250V           10PF         350V         000 TMF         250V         100 TMF         250V           10PF         500 teach         500 teach         330PF         63V         02MF         250V           10PF         10D TMF         500 teach         500 teach         330PF         83V         250V         100 TMF         250V           10PF         10D TMF <th>I MF 63V         20/E1         100MF         100V         16/E1         Thin 12/K         200         20/E1         70p           1.5MF 63V         20/E1         100MF         160V         10/E1         70p         70p         70p           2.2MF 25V         20/E1         125MF         160V         10/E1         70p         70p</th>	I MF 63V         20/E1         100MF         100V         16/E1         Thin 12/K         200         20/E1         70p           1.5MF 63V         20/E1         100MF         160V         10/E1         70p         70p         70p           2.2MF 25V         20/E1         125MF         160V         10/E1         70p         70p
39 HIGH RÓAD, NORTH STIFFORD, GRAYS, ESSEX, RM16 1UF. (Mail Order Address Only) Delivery within 28 days. PLEASE ADD 60p P&P, PRICE INCLUSIVE OF VAT, ADD POSTAGE FOR OVERSEAS ORDERS THOUSANDS OF ADDITIONAL ITEMS AVAILABLE, ENQUIRIES INVITED	I wish to pay by Access. Access No. Amount NAME ADDRESS



TRANSISTORS, ETC.				<u> </u>
	Type         Price (E)         Type         Price (E)           8C192         0.56         8C377           8C204*         0.39         8C304           8C205*         0.39         8C440           8C205*         0.39         8C440           8C206*         0.39         8C440           8C206*         0.37         8C411           8C207*         0.         8C461           8C208*         0.37         8C478           8C211*         0.36         8C479           8C212*         0.17         8C548*           8C213*         0.16         8C568*           8C214*         0.18         8C556           8C237*         0.16         8C558*           8C237*         0.16         8C569*           8C237*         0.16         8C569*           8C237*         0.16         8C57*           8C250*         0.22         8CY30A           8C251*         0.25         8CY32A           8C252*         0.26         8CY32A           8C264*         0.28         8D131           8C265*         0.29         8D130      8C2640         0.27         8D135	Type         Price (f)         Type         Price (f)         Type         Price (f)           0.39         BD234         0.68         BF222         0.1           0.39         BD235         0.53         BF224         0.1           0.52         BD236         0.53         BF244         0.1           0.55         BD238         0.68         BF244         0.1           0.30         BD238         0.68         BF244         0.1           0.30         BD235         1.55         BF245         0.4           0.33         BD435         0.70         BF256         0.0           0.33         BD435         0.70         BF257         0.0           0.13         BD436         0.71         BF257         0.0           0.32         BD519         0.45         BF258         0.1           0.32         BD590         0.45         BF262         0.1           0.33         BD437         0.74         BF258         0.1           0.33         BD519         0.45         BF262         0.1           0.33         BD6638R         0.86         BF271         0.4           0.30         BD6638R	BY29         Li2         MPSU05           11         BY29         Li2         MPSU06           12         BR103         0.64         MPSU65           13         BR03         1.06         MPSU55           14         BR133         0.64         MPSU55           15         BR034         0.60         MPSU55           15         BRC4443         1.76         MPSU56           15         BR739         0.60         MPU131           16         BR756         0.44         0C28           16         1.80         0C22         0C28           17         B1106         1.80         0C24           17         B1105         1.80         0C44           18         BU102         2.85         0C71           13         BU204         2.80         0C71           13         BU205         2.89         0C139           18         BU205         2.89         0C170           19         C1067         0.40         0C202           18         BU208         2.76         0C201           19         C1067         0.40         0C202           18	Type         Price (E)         Type         Price (E)           0.66         ZTX500         0.18         ZN3819         0.47           0.76         ZTX502         0.22         ZN3820         0.72           1.36         ZTX502         0.22         ZN3820         0.72           1.32         ZN404         1.30         ZN3906         0.20           0.32         ZN896         0.44         ZN3905         0.20           0.35         ZN996         0.44         ZN3905         0.20           0.35         ZN9706         0.33         ZN4036         0.34           1.49         ZN706         0.32         ZN4124         0.17           1.25         ZN918         0.44         ZN4286         2.32           0.30         ZN300         0.29         ZN4280         0.32           0.30         ZN300         0.29         ZN4280         0.32           0.31         ZN1305         1.29         ZN4441         0.30           0.32         ZN1305         1.29         ZN4444         1.30           0.33         ZN1305         1.29         ZN4444         1.30           0.33         ZN1305         1.29<
LINEAR IC's Type Price (E) SN76023ND 1.40 Type Price (E) CA810QM 2.80 CA3005 1.85 SN76110N 1.20 CA30012 1.46 SN76110N 1.21 CA3014 2.23 SN76111N 2.10 CA3014 0.71 SN76226N 2.60 CA3020 1.89 SN76228N 1.61 CA3028A 0.80 SN76522N 1.92	Type         Price (E)         DIODES           TBA4800         1.84         Type         Pri           TBA500*         2.21         AA113         TBA500*         2.21           TBA520*         2.88         AA129         TBA550*         2.21           TBA520*         2.88         AA129         TBA550*         2.24           TBA530*         2.24         AA143         TBA550*         2.88           TBA530*         2.24         AA143         TBA560*         3.13           TBA550*         1.29         AA213         TBA561*         2.88           TBA51*         2.88         AAY30         TBA561*         2.88           TBA641*         2.88         AY102         TBA641*         2.88           TBA621*         2.48         BA104         TBA641*         2.80         BA102           TBA621*         2.40         BA102         TBA621*         2.40         BA104           TBA621*         2.40         BA102         TBA62*         BA104           TBA630*         2.41         BA104         TBA62*         SA104           TBA630*         2.41         BA104         TBA62*         SA115           TBA750* </td <td>Type         Price (L)         VDR *, etc.           0.17         BY114         0.60         Type         Price /           0.21         BY126         0.20         /01         0.3           0.21         BY126         0.20         /01         0.3           0.28         BY126         0.20         /01         0.3           0.28         BY126         0.20         /01         0.3           0.28         BY140         1.40         /A258         0.3           0.42         BY164         0.76         E238E0         0.3           0.38         BY179         0.83         /A268         0.3           0.28         BY190         4.00         /A258         0.3           0.38         BY190         4.00         /268         0.3           0.39         BY190         4.00         2690L/P116-         290L/P116-           0.46         BYX38/600         0.30         E239DL/P116-         290L/P116-           0.46         BYX38/600         0.30         VA1035         0.3           0.46         BYX38/70/500         0.53         VA1032/34/38         0.30           0.46         DA25         0.20</td> <td>VALVES         RESISTOR:           (7) Vype         Price (C)           (7) VyB6/87         0.75           (9) V98/87         0.75           (10) V98/87         0.75           (11) V98/87         0.75           (12) ECL80         0.82           (2) EF184         0.75           (2) EF184         0.75           (2) EF184         0.75           (2) EV51         1.20           (2) EF184         0.75           (2) CC189         0.74           (2) PC780         1.20           (10) C0.21         2.50           (2) PC780         1.20           (2) PC780         3.27           (2) PC780         3.27           (2) PC780         3.27           (2) PC780         3.27           (2) PC803         3.26           (2) PC1803         3</td> <td>Mices of a minimum of           TO of one         TOpic of any value:           Est values         Source         Topic of any value:           CE         values         Source         Topic of any value:           CI(E12)         39         210         Stope         C1.40         EStope           CI(E12)         39         210         Stope         C1.40         EStope           CI(E12)         39         210         21.85         C3.40         C18.25           CI(E12)         39         210         23.60         C2.80         C2.80         C2.80           CI(E12)         30         210         23.67         C3.40         C1.8.25         C1.40         C2.80           CI(E12)         30         240         Values a0.700, 1.2         2.47         1.0.22         25.50         100.220, 470.60, 1.2         5.50           CI(E12)         30         240         Values a0.70W         all 140         and 140         and 140           Packs of 100         5.50         100.720, 315, 500, 630.         3.50         300mA, 1.125, 5.4         all 700           Dolesy (BEAB)         20mmA         2.15, 5.4         all 700         2.50         2.50         2.50         <th< td=""></th<></td>	Type         Price (L)         VDR *, etc.           0.17         BY114         0.60         Type         Price /           0.21         BY126         0.20         /01         0.3           0.21         BY126         0.20         /01         0.3           0.28         BY126         0.20         /01         0.3           0.28         BY126         0.20         /01         0.3           0.28         BY140         1.40         /A258         0.3           0.42         BY164         0.76         E238E0         0.3           0.38         BY179         0.83         /A268         0.3           0.28         BY190         4.00         /A258         0.3           0.38         BY190         4.00         /268         0.3           0.39         BY190         4.00         2690L/P116-         290L/P116-           0.46         BYX38/600         0.30         E239DL/P116-         290L/P116-           0.46         BYX38/600         0.30         VA1035         0.3           0.46         BYX38/70/500         0.53         VA1032/34/38         0.30           0.46         DA25         0.20	VALVES         RESISTOR:           (7) Vype         Price (C)           (7) VyB6/87         0.75           (9) V98/87         0.75           (10) V98/87         0.75           (11) V98/87         0.75           (12) ECL80         0.82           (2) EF184         0.75           (2) EF184         0.75           (2) EF184         0.75           (2) EV51         1.20           (2) EF184         0.75           (2) CC189         0.74           (2) PC780         1.20           (10) C0.21         2.50           (2) PC780         1.20           (2) PC780         3.27           (2) PC780         3.27           (2) PC780         3.27           (2) PC780         3.27           (2) PC803         3.26           (2) PC1803         3	Mices of a minimum of           TO of one         TOpic of any value:           Est values         Source         Topic of any value:           CE         values         Source         Topic of any value:           CI(E12)         39         210         Stope         C1.40         EStope           CI(E12)         39         210         Stope         C1.40         EStope           CI(E12)         39         210         21.85         C3.40         C18.25           CI(E12)         39         210         23.60         C2.80         C2.80         C2.80           CI(E12)         30         210         23.67         C3.40         C1.8.25         C1.40         C2.80           CI(E12)         30         240         Values a0.700, 1.2         2.47         1.0.22         25.50         100.220, 470.60, 1.2         5.50           CI(E12)         30         240         Values a0.70W         all 140         and 140         and 140           Packs of 100         5.50         100.720, 315, 500, 630.         3.50         300mA, 1.125, 5.4         all 700           Dolesy (BEAB)         20mmA         2.15, 5.4         all 700         2.50         2.50         2.50 <th< td=""></th<>
CAPACITORS Matchined Paper 2n2F 1500V DC 60p 10nF 500 2n2F 600V AC 24p 15nF 300 3n6F 1700V DC 60p 100nF 1000 10nF 1000V DC 60p 100nF 1000 10nF 1000V DC 22p 470nF 1000 VHF to UHF CONVERTER CM6022	V DC 46p 200, 220pF V DC 60p 270, 300pF	18p         2 pin         European         battery           20p         eliminators         fits         shaver           20p         socketi).         shaver         57.7           20.         240V: 6V. 200mA         £1.00         240V: 6V. 400mA           240V: 6V. 400mA         £1.50         SP           F         30p         240V: 9V. 50mA         \$1.50           Guantity prices available.         30.1         30.1	ECIAL OFFER 20, 270, 470, all at 20p each UFFICE	Alc facilities available <b>ST CORNWALL</b> <b>ST CORNWALL</b> <b>MPONENTS</b> HIGH STREET, WEM, <b>ROPSHIRE, SY45TT</b> TEL: WEM (0939) 32689 E OPEN: 9.00 AM-5.00 PM MON-FRI. W PROPRIETORS: CAPTIME LTD.

,



#### EDITOR

John A. Reddihough

#### **ASSISTANT EDITOR**

Luke Theodossiou

#### ART EDITOR

Roy Palmer

#### ADVERTISEMENT MANAGER

Roy Smith 01-261 6671

#### CLASSIFIED ADVERTISEMENTS

Barbara Blake 01-261 5897

#### **COVER PHOTO**

Our cover photograph this month shows 20in. colour sets being soak tested at Fidelity's north London plant. Our thanks to Fidelity Radio plc for enabling us to visit and photograph the colour receiver production area.

ł

**TELEVISION MARCH 1983** 

# TELEVISION

## **Getting the Act Together**

Many years ago I was trying to find out exactly what a JK flip-flop was. The things were being referred to all over the place, but a definition was hard to find. Someone suggested that I consult a book by Frederick E. Terman, since this was then the bible of digital electronics. When I eventually got hold of a dusty old copy of the book it did indeed solve the puzzle, and several others I was worrying about. And it gave circuits of all those new wonders, AND and OR gates and so on – using valves!

Professor Terman seems to have been an outstanding figure. Apart from his work on computing, he was to become known as the Father of Silicon Valley. Back in 1947 he called for greater co-operation between industry and the universities, and his position at Stanford University enabled him to develop the theme in practice: Silicon Valley started on the campus of Stanford University. It was the first of what have come to be known as "science parks", and now spreads for some thirty miles along the valley to the south of San Francisco.

Other things helped Silicon Valley to become the heartland of modern electronics. The space race for example made vast sums available in the USA for a time for development and research. But the link between university and innovators able to develop and sell practical hardware was the essential ingredient in the success of Silicon Valley.

One of the firms that became established in Silicon Valley in its early days was Hewlett-Packard. Mr. Hewlett was one of Professor Terman's students, and was helped by him in starting up his business. In a recent *Financial Times* supplement on science parks John Young, Hewlett-Packard's president, is quoted as commenting that "a special kind of technical ferment exists here. The closeness of other electronics firms and some very fine universities have produced a business climate in which innovation flourishes". There is probably more to it than that. The relaxed atmosphere in California must have helped for a start. Innovation is not so easy in an atmosphere of suspicion and distrust. Successful research has been carried out under conditions of great secrecy, as successful developments during the war show. But the point about Silicon Valley is not just the electronic know-how: it's the linking of this to businesses that can translate it into products that sell.

The idea of links between industry and the universities to the benefit of both is neither all that new nor confined to the USA. Science/research parks have been established in the UK since the early 70s and close industrial links, for example at Manchester, go back a great deal farther. It remains a fact that failure of the educational system in the UK to meet the needs of technology and industry is often and with good cause given as being one of the reasons for the UK's relative industrial failure in the post-war era.

The problem exists not only at university level of course but throughout the educational system. Successful firms require all sorts of skills to develop and sell products profitably. The important point is that production and commerce have not been held in sufficient esteem by many of those who have had control of the educational system. They do things rather better elsewhere, as we've learnt to our cost.

There are signs that in the present harsh industrial climate a major change of attitudes is at last under way. Something just has to be done to get UK Ltd. moving industrially. It's all very well to talk of the "post-industrial future" as is sometimes done – some sort of national state of retirement in which we'd all be engaged in less demanding "service" tasks. The fact is that products will still be needed and that if we don't produce them we have to import them. When oil ceases to gush from the North Sea we'll know exactly what this implies.

It's a bit unnerving that we're coming to depend so much on foreign firms establishing plants in the UK. The government sets great store by getting Nissan to set up a car production plant in the UK, and what the state of the UK's TV manufacturing industry would have been like without the contributions made by Sony, Panasonic, Toshiba and so on doesn't bear thinking about. The problem with this sort of thing is that the plants are controlled from elsewhere, the development work also being done in other parts. Becoming a sort of international assembly line is not what industrial rejuvenation is about.

It's also odd that so much UK investment goes overseas. This seems to provide confirmation that there remains something very wrong about the way in which things are done in the UK, something that can be traced to fundamental factors such as labour relations – and the educational system. As the Wilson committee discovered some years ago, there's no shortage of investment funds in the UK. But they don't get used to finance technical/manufacturing innovation.

Bringing education and industry closer together must be part of a solution to our present predicament. In particular it's essential that the needs of industry are better understood all round. We have for example a government of landowners who seem to have little understanding of what industry is about: having investment fund managers trained to look for a short-term profit is another failing. One can only hope that growing awareness of the need for closer links between industry and education, and of a greater appreciation generally of industrial needs, have not come too late. Silicon Valley shows what can be achieved given the right conditions.

# Servicing the Sony KV1810UB

MANY service engineers are apprehensive when a Sony KV1810UB comes into the workshop. This is because these sets have a tendency to go dead suddenly after working well for a number of years. You then usually find that the 2.5A fuse F601 has blown while the chopper Q603 on the power supply panel and the line output device Q510 on the timebase panel have both gone short-circuit. These last two items are gate-controlled switches – from the way they're drawn on the circuit diagrams, they look like transistors with two emitters each. They have to be obtained from Sony, and are very expensive.

The logical thing to do is to check for shorts and then if all's well to replace the fuse and the two gate-controlled switches. Unless further action is taken however the result is likely to be further failure of these items either (1) at switch on, (2) after an hour or two or (3) after several days. This is especially likely if most of the components in the set are the original ones. These sets can be repaired and made to work reliably – but it will not be a cheap job.

Fig. 2 shows the chopper power supply used in the KV1810UB. It consists basically of a monostable multivibrator Q606/7 which acts as a pulse-width modulator under the control of Q608, and a driver section Q605/4 which drives the base of the chopper GCS Q603. During normal operation, the monostable and driver, also the line oscillator on the timebase panel, are powered from a line output transformer derived 19V rail. This raises the problem of how to get things going at switch on. A start-up supply is provided by the other GCS Q602, diode D605 and the associated resistors. As the voltage on the 19V line rises, so the chopper and the line timebase come into operation and at about 15V D610 conducts, switching Q601 on. This shorts the base of Q602 to chassis and the start-up circuit is thus deactivated.

The 19V supply is provided by D514/C541 on the timebase panel. Unfortunately, if either the 19V supply or the start-up supply from D605 is absent the two main GCSs Q603 and Q510 will be instantly destroyed. The line oscillator is in IC501 on the timebase panel. It's vital that this i.c. starts up immediately following switch on, and that it remains on for a little longer than the rest of the set when the mains power is switched off.

For the rest of this article we'll use the board identification letters used by Sony – PR for the power/regulator panel and VH for the timebase panel. The chopper Q603 provides a regulated 130V output at pins 19 and 22 on the PR panel. Fortunately the pin numbers are shown on the actual board.

#### **Dealing with a Dead Set**

It's essential to have a means of varying the mains input from about 80 to 240V a.c. when repairing KV1810UBs. Either a variac or a tapped mains transformer can be used. An 18V d.c. supply is also required. This is best made up from batteries – we use two PP9s – to ensure that there is no ripple whatsoever.

So you've a dead set and you've had to replace fuse F601, Q603 and Q510. Make sure you replace the insulating washers along with Q603/Q510. Don't connect

#### David Botto

the set to the mains yet. If the PR board has all its original components fitted, replace the following capacitors: C624  $47\mu$ F, 25V electrolytic; C620  $4 \cdot 7\mu$ F 50V electrolytic; C609  $0 \cdot 0022\mu$ F 1kV film. These values are all critical, and if the capacitors have deteriorated or leaked the result can be disaster. Our workshop policy is to replace them automatically – we find it best to obtain the replacements from Sony. Next check diode D604, type UF-01, and measure the value of R642 carefully (220 $\Omega$ , 2W). If R642 shows any sign of overheating, replace D604 anyway. Also check R640 (560 $\Omega$ , 1W) and R622 (10 $\Omega$ , 2W), and have a good look around the PR board for any signs of corrosion – especially around any of the remaining capacitors.

There are various numbered pins on the PR board from which wires lead to different parts of the set. Connect your 18V supply from the two PP9 batteries to pin 17, negative to chassis. Do not apply the mains supply. Clip an oscilloscope to pin 18, via a 10:1 probe, and observe the line-frequency waveform. Next check the waveform at the collector of Q605 (junction with R640). It should resemble Fig. 3(a). If C624 had not been changed it would probably have ragged edges as shown in Fig. 3(b). Make sure this waveform is correct or the set will come back dead with F601 blown and Q603/Q510 once more shortcircuit.

We're still not ready to switch on the mains supply. Quite a few components on the VH panel must be replaced if they are the original ones. The reason is that the line oscillator must, as previously mentioned, start up first at switch on to apply drive to the line output GCS Q510; and it must continue to work momentarily after the rest of the set when the mains power is switched off. Otherwise it's Q603, Q510 and F601 again. So replace the following, and don't be tempted to leave any of them in: the 19V rectifier diode D514 (type S-34); the efficiency diode D517 (type TD-15, best replaced with type SID-30); the oscillator i.c. IC501 (type CX104A); the electrolytics C537 (4.7 $\mu$ F, 25V), C538 and C539 (both  $0.47\mu$ F, 50V); the line output transformer tuning capacitor C542 (18,000pF, 1 5kV) and the flashover protection capacitor C552 (330pF, 1.5kV). Check the pre-driver transistor Q508 (2SC1363) and the driver Q509 (2SC1475) for leakage and corrosion on the leads - if in the slightest doubt, replace them. One last but very important thing - if the mains on/off switch is the original one, replace this as well. Otherwise it may spark and track

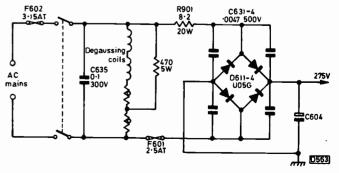


Fig. 1: The mains input circuit.

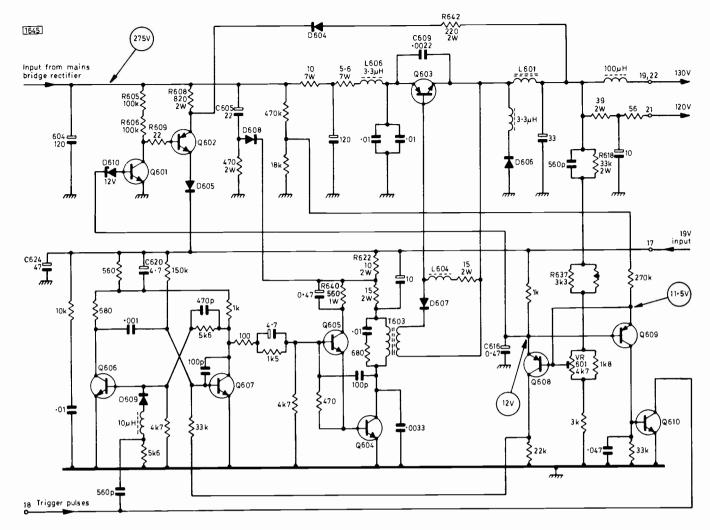


Fig. 2: The chopper circuit used in the Sony Model KV1810UB.

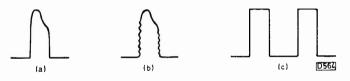


Fig. 3: Correct (a) and incorrect (b) waveforms at the junction of R640/Q605. (c) Waveform at pin 16 of IC501: line frequency and 5V peak-to-peak.

and by now you know the rest! Examine the whole VH board very carefully for possible dry-joints and corrosion.

With the 18V battery supply connected but still not the mains, check the line drive waveform at pin 16 of IC501 – see Fig. 3(c). Also put your probe on the base of Q510 – make both measurements via a 10:1 probe – to check that line drive is present here. It's a good idea to recheck the waveform at the collector of Q605 on the PR board before proceeding.

After a final check around we're ready to connect the mains supply – but with the 18V d.c. supply still connected between pin 17 and chassis on the PR board. Using the variac or tapped input transformer, start off with an input of about 70V a.c., having first connected a d.c. voltmeter between the junction of L606 and Q603 on the PR board and chassis. It's a good idea to connect a second d.c. meter between pin 22 and chassis. You should now get a d.c. reading of 80V or so at L606. As the mains input is increased, a d.c. voltage should begin to appear at pin 22. Should you have missed something, this procedure will save you ruining two more GCSs. As you increase the mains input voltage, don't let it stay at around 90-110V

#### **TELEVISION MARCH 1983**

a.c. or clouds of smoke will come from some of the resistors on the PR board.

When the a.c. input is up to around 190V the set should be working quite well, with a slightly small picture. If so the full 240V can be applied. Adjust VR601 on the PR board for 125V at pin 22. Run the set for a couple of hours, then readjust VR601 for 130V. Leave the 18V battery supply connected for a while as you test the set. After about three hours, switch off the set, remove the batteries and switch on again.

All this may seem like a lot of work. It is! But the procedure is based on a lot of experience of these sets gained over the years – and, in the past, quite a lot of expensive phone calls to Sony's service department. Provided you've replaced all the items mentioned, many or most being special items obtained from Sony, the set will continue to give further good and reliable service.

Q603 and Q510 are type SG613 in the KV1810UB Mk. II. They are type SG608 in the earlier version of the chassis. The later replacement is type SG6533. It's in order to fit either of these three types of GCS.

#### The Rest of the Receiver

Some of these sets may be found to have a protection board fitted. We generally remove this board and fit the missing excess-voltage protection transistor Q610 (2SC1363) on the PR board – so, it's rumoured, do Sony! If this protection board is left in circuit it must be very carefully set up or F601 will keep blowing for no apparent reason.

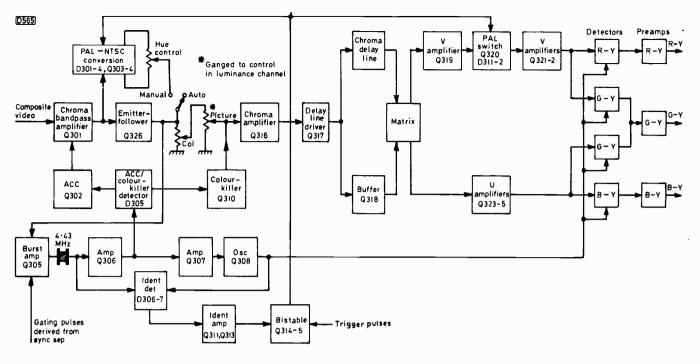


Fig. 4: Block diagram of the KV1810UB's decoder.

The line output transformer T501 seems to be very reliable. A separate transformer T801 drives the tripler. We've never had to replace either transformer, and tripler failures have been few.

If the field scan is unsteady or varying in height, check the output stage bias stabilising thermistor TH501 (type TH1500). This is easy to do by spraying it with a little freezer. If the picture steadies, fit a replacement. If it's the original one we replace it to avoid future trouble.

The decoupling electrolytics C559  $(1\mu F, 160V)$  and C523\*  $(470\mu F, 16V)$  and the couplers C522\*  $(22\mu F, 16V)$  and C577\*  $(47\mu F, 16V)$  tend to dry up and corrode and can cause trouble. On rare occasions we've known the two 2SC867 field output transistors Q503/Q504 to become leaky, giving half or no field scan. Be sure to check the bias resistor R543  $(12\Omega, 1W)$  when replacing these transistors. We've found that if only one of them is leaky it's still best to replace them both. The other two field timebase transistors Q501 (2SC1363) and Q502 (2SC1124) should be checked whilst you're at it, though they seem to give little trouble.

The field oscillator is in IC501 with the line oscillator. A fault that's not easy to locate is very intermittent field roll. Replace the electrolytic C504 (1 $\mu$ F, 50V) and all will be well.

We've rarely had to change the tuner, which seems to be quite reliable. If it does give trouble, a new one is best obtained from Sony.

Trouble in the i.f. strip can cause low gain – a weak and noisy picture. You will usually find on examination that there is corrosion on the leads of one or more of the i.f. transistors Q201/2 (both type 2SC1129) and Q203 (2SC1128) – these are on the S panel. Change them all and a good picture will be restored.

The sound section consists of an i.c. (IC201) and a single transistor output stage (Q901, 2SC867). The transistor can leak, causing distortion or no sound. The i.c. (CX095) is extremely reliable and rarely fails. The same can be said of the other i.c. on the S panel, IC202. This provides the a.f.c. action.

The decoder is fairly straightforward, though the colour system is complicated by a seemingly unnecessary

automatic/manual colour control system. In the manual position, a hue control is introduced into the circuit. Apart from that the only other unusual feature is the use of a passive subcarrier regenerator circuit, i.e. the bursts drive the crystal directly, with no burst detector. The luminance channel and the sync separator also live on this panel. The RGB output transistors are on the c.r.t. base panel. These are Q701/2/3, all type 2SC1127. They are easy to check if one colour is missing or predominates.

As with other parts of the receiver, the tubular electrolytics on the decoder panel C tend to dry up and leak with age. Often just touching them will result in the connecting wire breaking off at one end, showing corrosion. C343 (1 $\mu$ F, 50V) couples the regenerated subcarrier to the a.c.c. detector D305 and the colour-killer transistor Q310: no colour and various weird effects can occur when it begins to fail. Check the colour-killer reservoir capacitor C347 (10 $\mu$ F, 16V) for corrosion at the same time. Dryjoints on various parts of the board are another cause of intermittent colour drop-out. Examine the print very closely before starting on extensive tests: it may save you a lot of time! Check too for corrosion on the leads of the transistors. If you find any, replace them. Even if they are working all right they will soon give trouble.

The decoder adjustments don't seem to vary much and are best left alone unless you are sure that the panel needs setting up, i.e. persons unknown have got at it.

A picture with bowed in sides is sometimes produced when the pincushion driver transistor Q586 (2SC1124) fails. When you replace it, check its emitter resistor R594 (82 $\Omega$ , 2W) for correct value and the various tubular electrolytics in the circuit for any signs of corrosion or drying up. These are C587\* (330 $\mu$ F, 6·3V), C566 (47 $\mu$ F, 16V) C585 (4·7 $\mu$ F, 100V) and C556 (0·47 $\mu$ F, 50V).

Finally, after all repairs have been carried out it's a good idea to spray a *very* thin coat of circuit varnish on every newly soldered joint. This helps prevent corrosion troubles in the future.

Capacitors marked with an asterisk have different values in the earlier version of the chassis as follows: C522  $10\mu$ F 16V; C523  $1,000\mu$ F 10V; C577  $100\mu$ F 16V; C587  $1,000\mu$ F 10V.



#### LOOK Phone: LUTON BEDS. 38716 **OPPORTUNITIES TRADE SALES** \* ALL SETS GUARANTEED COMPLETE **OVER SIX HUNDRED SETS** \* ALWAYS IN STOCK Pye 20T, Philips G8; Ferguson 3-3k5 Murphy, Bush, Decca, GEC All from £35.00 £50.00 Square Screen, Mono's from £5.00 ALL MODELS Sets for spares from £2.00 All include VAT **OPPORTUNITIES** 9A, Chapel Street, Luton, Beds. **LUTON 38716**

9.30-6.00 p.m. Weekdays, 10.30-1.00 p.m. Sundays.

Kits which have PROVED themselves! Forgestone 500 TELETEXT High quality colour television receiver NEW INFRA-RED FULL FEATURE REMOTE CONTROL TELETEXT ★ Fully isolated and ★ Pin diode tuner Glass epoxy printed protected power supply ★ Diode split L.O.P.T. circuit panels ★ Low consumption Full technical construction manual Also ideal as a FULLY isolated ★ Hi-Bri tube COLOUR MONITOR for ★ Eleven integrated circuits Home Computer Systems R.G.B. or PAL Encoded Video Ready built and aligned inputs, with remote switching. IF module ★ High quality components \* Modern cabinets ★ All solid state THE ULTIMATE in large screen 22" and 26" television receiver kits. Deluxe full spec. Teletext, 7 channel + VCR. Also video and audio in/out. 6 models in the 500 range. Buy as you build. All Forgestone Kits are for the constructor of today, sections of the Kit are forgestone available separately. Please send stamp for further details of these colour developments limited quality products. Telephone or Mail Orders

accepted on Access/Barclaycard Ketteringham, Wymondham, Norfolk, NR18 9RY Telephone: Norwich (0603) 810453

Manchester's No. Over 2,000 Special Offer on W	1 in Ex-Rental T <b>IVs in stock</b> <i>orking Colour TV</i> (stock)					
All sets are Serviced with repolished						
cabinets ready for sale	availabl					
Philips G8 550s 22/26 £45	Thorn	10 for £125				
Philips 18" <b>£40</b>	Philips	6 for £90				
Philips G8 520s 22/26 £35	Bush	6 for £80				
GEC S/State from £35	GEC	6 for £60				
Thorn 17" 8000 £30	Decca	6 for £60				
Decca 30 18/20/22/26 £30	Mono TVs avail. s/s					
Japanese from £30	New TV trolly stands					
Many other makes available from	All sizes	£4.95				
£25 Discoupt on quantity	All Prices subject to	/.A.I.				
Discount on quantity <i>Ex Equipment Panels &amp; Tubes Available</i> Deliveries may be arranged to the North and Scotland. Ring for quote. Callers welcome. 419 Barlowmoor Road, Chorlton, Manchester 21 2ER. Tel: 061 861 8501						



(TELEVISION/VIDEO)

full-time College course

TRAINING INVOLVES A HIGH PERCENTAGE OF WORKSHOP FAULT DIAGNOSIS ON MONOCHROME & COLOUR TELEVISION EQUIPMENT. CLOSED CIRCUIT TV & VIDEO CASSETTE RECORDER PRINCIPLES ARE INCLUDED IN THE COURSE

# 15 MONTHS COURSE for beginners to include

Electronic Fundamentals

COLLEGE DIPLOMA AND TEC

## 6 MONTHS COURSE

for BSc, HND, CGLI, TEC and similar applicants

Next two courses commence on April 25th & September 19th.

Also courses in Computers/Microprocessors, and Radiocommunication/Radar leading to College Diploma and Technician Education Council awards.

Prospectus from: LONDON ELECTRONICS COLLEGE (Dept T3/4) 20 Penywern Road, Earls Court, London SW5 9SU Tel: 01-373 8721

# **Letters**

#### DECCA 80 CHASSIS

Other readers might be interested in an unusual problem we had recently with one of these sets. With the set switched on there was a sound similar to e.h.t. arcing. Prodding the timebase panel would change the pitch of the sound, or sometimes make it disappear temporarily. With the lights out and the chassis swung upwards however there was no sign of tracking.

The problem was eventually traced to the fusible resistor R342 in the 23V regulator circuit. It's situated in the top right-hand corner of the timebase panel. The cause of the noise was the porcelain sleeves on each lead – they tend to rattle and produce a sound similar to e.h.t. tracking. To cure the problem, squeeze two blobs of silicone rubber to bind the sleeves to the board.

J. McMaster,

Chester.

#### **PROVISION OF SERVICE INFORMATION**

As you say (Teletopics January), the return of *Scope* in its new guise of *Ferguson Feedback* is welcome. Unfortunately however Thorn charged £6 plus VAT for issue number one (with the binder) to non-account customers. I try to be conscientious in my work, and this is greatly assisted by the provision of good service manuals and, equally important I feel, the issue of manual updates, modification details and so on. *Feedback*, the Philips *Link*, and other bulletins provide this information, but at what cost? Since I've an account with Philips I get *Link* free. As I don't have an account with Thorn I have to pay for *Feedback*, though I received *Scope* free. I do hope that Thorn will reconsider their new policy in this respect, as lack of adequate information is a great hindrance to a service engineer trying to do a good job.

The whole matter of pricing policy for service data supplied to non-dealer/account customers is in a state of disarray, being quite different from company to company. There's much that could be done to help the unfortunate service engineer in this respect.

Finally, may I make a plea that firms publishing bulletins like *Feedback* include lists of new service manuals as they become available, so that those of us who do not receive them automatically don't miss out? Philips do this admirably in *Link*. Thorn please note. *D. Hazell, Television Service*,

Witney, Oxon.

#### EFFECT OF TOBACCO SMOKE

An issue I've not seen raised in your columns before is that of the effect of tobacco smoke on TV tuner heads. First to outline the problem. The electrostatic charge developed on the outside of the tube attracts to itself and the surrounding cabinet smoke particles and tar vapours, which condense on these surfaces. Since the tuner head comes within this ambit it gets its share. Having a plastic frame or case, it develops its own charge – pinching some from the c.r.t. as it were, especially when the tuner head is immediately under the c.r.t. The resultant intermittent voltage output from tuner head can be very misleading, giving rise to a number of faults ranging from outright loss of sound and vision to occasional colour drop out. If you are aware of this, sniffing the tuner head is enough to give the game away – but do it soon, as the aroma fades away in a few hours, presumably because the tar hardens quickly.

I find that the only effective solution to the problem is to replace the tuner head. What's really needed however is a liquid cleaner in which heads can be immersed to loosen the deposit that coats the contacts and carbon tracks. I've tried all the cleaners available to us in the trade, but none seem to be very effective or reliable for this purpose.

G.J. Noyce,

Littlehampton, W. Sussex.

*Comment:* A firm that rebuilds tuner heads advises us that the ultimate solution is to clean them in an ultrasonic bath. Cleaning the tracks and contacts with Servisol, then applying a very thin film of silicone grease, seems to be effective in many cases. Maybe other readers would like to comment?

#### THEN AND NOW

When I started in the television trade, if you could repair a TV set you were expected to be able to mend almost anything. In addition to radio sets, record players and tape recorders, there were vacuum cleaners, irons, toasters and even bicycles (we also charged accumulators).

How simple those early sets were. Two valves and half a dozen other components and you had a timebase. How different now! When confronted with a new chassis my mind goes blank. I find it difficult to identify anything except perhaps the line output stage. This has led to several embarrassing incidents in customers' homes, when I've been unable to find out how to turn the set on or where the other controls are hidden. I remember one set of foreign origin where I never did find out how to get to the front of the convergence panel.

Is it that in the days of steel chassis and discrete components you could see what went on, or is it just that I'm getting old? Certainly your articles on vintage TV sets, some of which I used to repair for a living, make me feel it!

Peter Nutkins, Charmouth, Dorset.

#### **TESTING ZENER DIODES**

Victor Rizzo finds that zener diodes connected to his home built checker (Letters, October 1982) often show voltages that are not true to their markings. He shouldn't be surprised at this. The tester is not actually measuring the zener voltage. It's supplying the zener diode under test with full-wave rectified a.c., and the meter is measuring the average voltage, which will always be less than the level at which the zener diode is clipping the waveform. The addition of a suitable reservoir capacitor would make the instrument accurate, but on the other hand mains isolation dependent on a  $22k\Omega \frac{1}{2}W$  resistor is not generally considered adequate.

Alan Willcox, Cardiff.

#### **BETA SOUND SYSTEMS**

There was an error in your report on the Sony C9 VCR in last month's Teletopics, where reference was made to its BNR (Beta Noise Reduction) sound system. This technique is in effect similar to the well known Dolby system, in that amplitude dependent h.f. lift is given to the signal during record, a complementary h.f. roll-off being introduced on playback. This offers an overall signal-tonoise ratio of better than 43dB. It's applicable to the conventional longitudinal sound recording system and is particularly relevant where narrow sound tracks are used. as in the C9.

The quite different technique of recording the sound in the helically scanned tracks on a subcarrier is known as "Beta Hi-Fi" and was reported in the December 1982 Teletopics. This offers a 20Hz-20kHz frequency response, 80dB dynamic range and 0.3 per cent distortion, though it

# VCR Servicing

#### Part 16

Mike Phelan

THE first part of the Ferguson 3V23 we'll look at is the power supply (see Fig.67). It's fairly straightforward when separated into its individual parts. All the outputs are derived from a large mains transformer, with series regulators to stabilise most of the lines. Some of the outputs can be switched off by the "power off", "tuner off" etc. commands.

When we switch the mains on at the rear of the

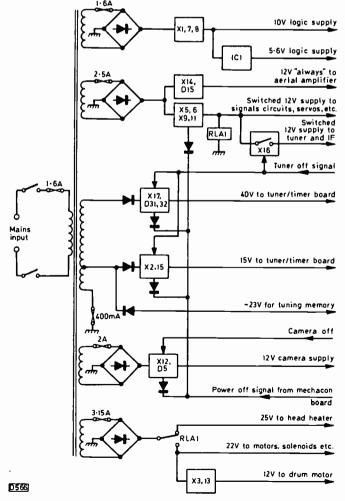


Fig. 67: The 3V23's power supply arrangements.

seems that as yet the technique can be used only with NTSC system Betamax machines. With an NTSC signal the luminance and chrominance information occupies less bandwidth (and thus less tape spectrum space) than with a PAL signal, leaving sufficient room for the sound subcarrier.

Your writer seems to have confused the two systems. It's easily done - they were announced at about the same time and are both aimed at overcoming the limitations of longitudinal sound recording in domestic VCRs, with their low linear tape speed. E. Trundle.

St. Leonards on Sea, E. Sussex.

machine, only the three lines shown at the top in Fig. 67 will be present. The 12V "always" line supplies the aerial amplifier/splitter - otherwise our normal TV picture would be grainy. The 10V and 56V lines supply the digital logic circuits on the mechanism control panel – otherwise we couldn't switch the machine "on" at the front, i.e. out of standby.

The switched supplies - 12V, 40V, 15V and camera 12V – are held off by the power-off signal (a logic low) from the mechanism control (mechacon) board. When we switch on at the front, via the microcomputer i.c., this line goes high and brings the regulators into operation. The camera and tuner supplies are switched directly by the camera/tuner/auxiliary switches on the front - these also operate electronic switches (4066s) on the junction board to route the video and audio signals as required. This board also carries the test signal oscillator. Note that the head drum heater is powered only when the machine is "off" - via the single-pole changeover relay.

#### Microcomputer Control

We'll move on next to examine the 3V23's mechanism control system. We mentiond briefly last month that all the mechanical functions are controlled by a microprocessor – actually a microcomputer i.c. This is a  $\mu$ PD553C072. The "072" bit indicates the programme that's been written into the i.c. It's not necessary to have a detailed knowledge of the functioning of microcomputers to understand how the machine works. None of the buttons on the machine operates anything directly, not even the "power on" button. They merely ask the appropriate microcomputer to do this: if there is no reason to the contrary, it does so.

The mechacon system is shown in block diagram form in Fig. 68. The microcomputer IC1 has outputs to control the electromechanical devices (solenoids and motors) that carry out the various machine functions.

Before proceeding we'll take a short break to discuss one or two terms used with microcomputers and logic circuitry. As most of you will know, logic signals are either high or low, being within a fraction of a volt of either side of the supply, i.e. earth and 10V in this case. A "bit" is a single binary digit, i.e. 0 or 1. Where we have more than one bit in the signal that conveys information the bits can be arranged in serial or parallel form. A four-bit serial signal might consist for example of 0110, 0110 etc. transmitted sequentially and repeated. A change to say 0100, 0100 etc. indicates a change in the information being transmitted. This sequential method of transmitting signals takes more time but has the advantage that only one path is required. If we have four paths, i.e. wires or

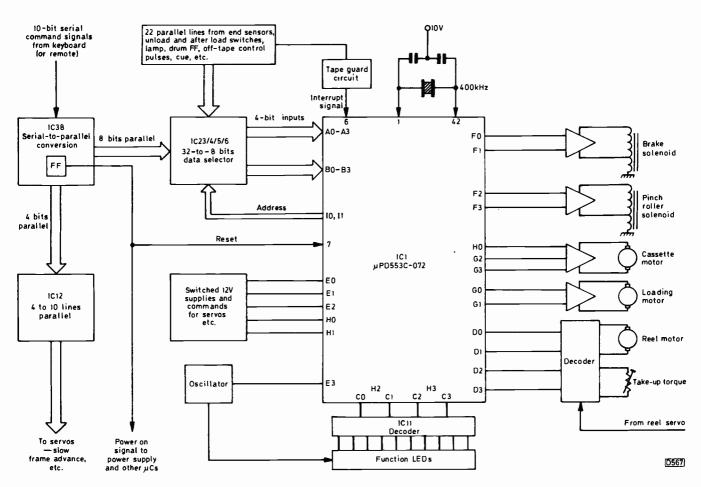


Fig. 68: The microcomputer control system.

tracks, they can each be used to carry one of the bits and we have a parallel four-bit code.

The microcomputers used in the 3V23 employ four-bit codes. The inputs and outputs enter via what are called ports. Each of these is linked to a group of parallel data lines (usually four) which are numbered E0, E1, E2, E3 etc. where E is the designation of the port concerned. The microcomputer's operations are controlled by an internal oscillator (clock) that operates at 400kHz – the oscillator is linked to the ceramic resonator connected between pins 1 and 42.

When the mains supply is switched on, the microcomputers must be reset so that their programme starts at the beginning and not at some random point. This is done by taking pin 7 high momentarily. There is also an "interrupt" routine, which is started by taking pin 6 low. This checks the "tape guard" system for bulb failure, no drum FF pulses and no take-up reel rotation so that the machine can take the appropriate course of action.

#### **Microcomputer** Outputs

As can be seen from Fig. 68, the F port drives the two solenoids, each of which has a pull-in and a hold winding. The pull-in winding is energised for a brief period only, timed by the microcomputer. The G and H0 ports control the cassette and loading motors. The former loads or ejects the cassette while the latter drives the loading rings that pull the tape out of the cassette. As both these motors must be reversible, they are driven by a four transistor bridge circuit. The D port feeds a decoder to apply the appropriate torque to the reel motor, which is also reversible. The reel discs are driven via a movable idler wheel which is pushed in either direction to contact the

TELEVISION MARCH 1983

supply or the take-up reel disc (see Fig. 69) depending on the motor's direction of rotation. The decoder circuit supplies the different voltages required by the motor – high for fast forward and rewind, less (adjustable) for playback. This avoids the use of a slipping clutch. During fast search a reel servo controls the tape speed, so the input from this goes to the decoder. We'll look at this circuit in more detail later. The H2, H3 and C ports control the LEDs at the front of the machine, via the decoder IC11 and a lamp-flash signal from the E3 port. So much for the outputs, now for the inputs.

#### Inputs to the Microcomputer

As well as the user commands from the keyboard, there are all the various safety checks (lamp failure, head stopped, etc.). The keyboard commands end up as eight parallel bits. The safety functions need 22 bits, so we've a total input of 30 parallel bits. This presents a problem as the microcomputer has only two four-bit ports available. To get over this the block labelled data selector is used.

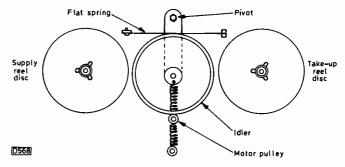


Fig. 69: Reel drive system.

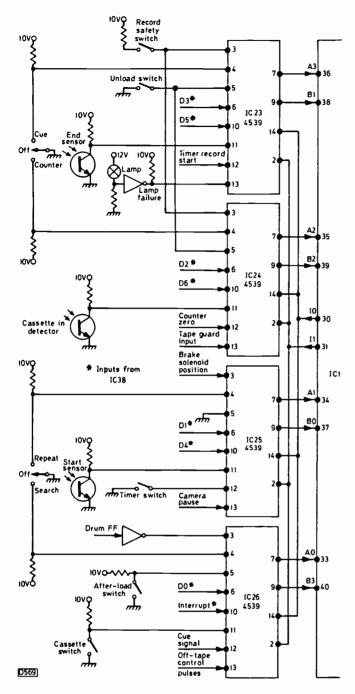


Fig. 70: Data selection arrangement.

See Fig. 70. Four type 4539 i.c.s are used here, each converting eight bits of parallel input data to two lines of serial output data.

Each of these i.c.s is addressed by the microcomputer's two-bit I port. There are only four possibilities with a twobit code -00, 01, 10 and 11 - so these are repeated in turn. Each address change allows two of the inputs to the data selector i.c.s to appear at their output pins 7 and 9. Thus for the four changes in the address code, all the inputs are switched to the output ports sequentially.

Most of the inputs shown in Fig. 70 are self explanatory. In manufacturers' information you will find a line over the top of many inputs and outputs. This indicates that the line goes low to indicate a change of condition, e.g. counter zero with a line over it indicates that the line goes low when zero is reached. To simplify matters, we've omitted these lines here.

The cue signal (IC26, pin 12) is recorded on the tape at

the beginning of a recording, to enable this point to be found more easily. Further details of this later. The cue/off/counter and repeat/off/search switches are on the front panel, enabling the user to select different modes of operation, e.g. playing a recording from the start to counter 0000 then auto-rewinding and continuing ad infinitum. There are six possible combinations.

The tape guard input comes from a circuit that senses the following conditions: both reels and the head rotating. If these conditions are not met the machine stops. The D0 to D6 inputs are the command signals. The input to IC26 pin 10 is another command signal – the result of a parity check to ensure that the command word has been read correctly. This input is normally high: if low, the command is ignored. Note that this is nothing to do with the input to pin 6 of IC1. This goes low if there's a tape guard warning, interrupting the microcomputer's programme and causing it to check all relevant inputs and take the necessary action.

#### User Commands

The keyboard circuit works in a similar way to many remote control TV hand units. It uses a special i.c., type M50115, which produces five key scan signals (see Fig. 71). These are linked back to any of five inputs, giving the possibility of up to 25 key-selected functions. Only 13 are required. When a key is pressed a ten-bit serial output is produced at pin 17. If two keys are pressed simultaneously there's no output. We need to press two keys at the same time when recording or when in audio dub, so these keys operate on pins 9 and 10 of the i.c. directly instead of via the matrix. Forget transistor X1 for a moment.

The serial output passes through gates which enable the remote control inputs to be introduced. The remote control hand unit is a duplicate of the manual keyboard. These gates are arranged to give manual control priority. After this there's a noise filter which unfortunately introduces some slight integration of the signal. So a Schmitt trigger is included to restore the signal's square shape. The following M50117 i.c. converts the signal to an eight-bit parallel one. After inversion the bits are fed to pins 6 and 10 of the 4539 data selector i.c.s previously mentioned.

The input to pin 10 of IC26 is for parity checking. Of the ten bits in the serial data feed from the M50115 i.c., one bit is added in such a manner that the total number of 1s in the ten-bit word is always an odd number. This enables missing or spurious bits to be detected. In this event pin 10 of IC26 goes low and the command is not accepted. In addition the command received LED doesn't light up.

#### The Power-on Command

Finally the power-on command. Remember that the mains switch at the rear of the machine is left on permanently. When the machine is "off", the 10V and 5.6V logic supply lines are present, so the oscillators in the M50115, M50117 and the microcomputer i.c. are running. The power supply is "off" because pin 11 of the MC50117 i.c. (IC38) is low. This pin is the output from an internal flip-flop (bistable). The output is low when pin 17 (reset) is low. When pin 17 is high *and* the correct serial input (1001010000) for "power on" is present at pin 16, pin 11 goes high (see Fig. 72).

When we press "on" (the switch stays in), or when the machine is in the timer mode and the pre-start signal

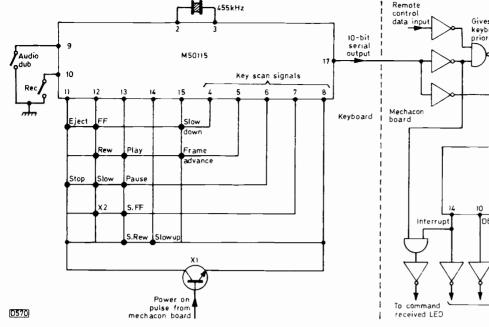


Fig. 71: The user command arrangement.

arrives from the tuner/timer board ten seconds before the time at which the machine has been set to start, the output at pin 4 of the AND gate in IC20 goes low. Pin 17 of IC38 thus goes high (via the inverter) while C14 in conjunction with the associated resistors produces a 250msec negativegoing pulse which is squared and inverted by the following gates and is fed to the base of transistor X1 (back to Fig. 71) on the keyboard. X1 switches on, connecting pins 8 and 11 of the M50115 i.c., which as a result produces the "power on" signal for pin 16 of IC38. The decoder in IC38 sets the flip-flop and pin 11 goes high. The power supply switches on and all the microcomputers are reset.

When we press "off", the "on" key is simply released. There are no electrical connections. Pin 17 of IC38 goes low, pin 11 follows suit and the power supply is switched off.

If the mains supply was switched on with the "on" button pressed, the 250msec pulse might be produced before the 10V and 5.6V lines were fully established – the mind boggles at the possible consequences of this. The delay circuit in Fig. 72 prevents a pulse being produced

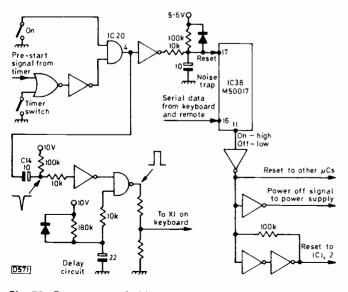
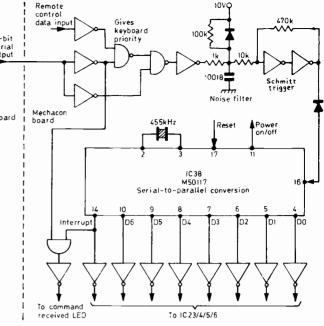


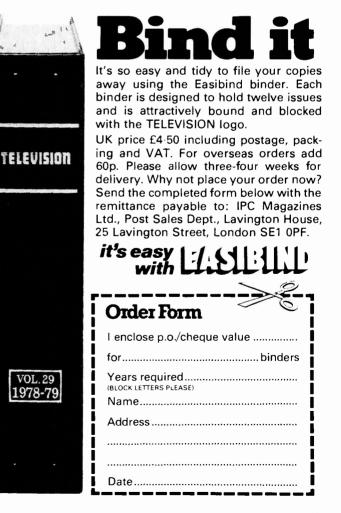
Fig. 72: Power-on switching system.

**TELEVISION MARCH 1983** 



until about five seconds after switch on - it's then necessary to switch "off" then "on" at the front panel. The machine can be switched on and off by remote control provided the front panel switch is at "on", i.e. pin 17 of IC38 is high.

Next month we'll look at a bit more of this rather complex mechacon board.



# **Teletopics**

#### UK VCR PRODUCTION

It seems that in addition to being one of the world's largest VCR markets the UK could soon become a major producer of the machines. The J2T joint venture run by Thorn at Newhaven is now on stream, assembling Ferguson machines from kits imported from JVC, and production is building up to the planned rate of 240,000 a year. The new announcements come from Sanyo and Mitsubishi. It had been hoped from the start that Sanyo would eventually assemble VCRs at the Lowestoft plant they took over from Pye. The go ahead has now been given for production to start later this year at an initial rate of 60,000 machines a year. The latest entrant in the field is Mitsubishi, who will be assembling VCRs for the UK/European market at their Haddington plant, again at an initial rate of 60,000 a year. In addition, Hitachi-Maxell have announced plans to build a £25 million plant for the production of video cassettes at Telford new town. Shropshire.

#### **3D TV IN COLOUR**

An add-on unit to give a 3D effect to the TV display has been announced by Saba and NordMende, both subsidiaries of Thomson-Brandt. It works on the well known principle of separating the green and red components of the picture, with the viewer having to wear red/green spectacles. The technique seems to be to extract one of the video signals, either red or green, pass it through a delay circuit and then reinsert it in the appropriate video channel. The delay is carried out on a small panel which can be added to models in the current Saba/NordMende ranges. This will cost some £25, inclusive of glasses. Installation is simple since the connections are made by means of plugs and sockets. The idea is similar to the "synthesized stereo sound" now used in some sets. Operation of the remote control unit brings the circuit into operation: when the saturation level is increased to a certain point, the 3D circuit is switched in. This is neat since additional output is presumably required to compensate for the loss due to the spectacles.

The system works with standard TV transmissions/tapes and has the advantage over previously demonstrated systems that the display is in full colour. We haven't at the time of writing had an opportunity to observe the results, so can't comment on the quality of the display.

#### CONSUMER PRESTEL PROJECT

A pilot project is being started in the Birmingham area to test domestic consumer reaction to Prestel. The project is being backed by £100,000 from the Department of Industry and is being run by Viewtel, a subsidiary of the Birmingham Post and Mail group. Subscribers will be provided with a Prestel terminal for the same rental charge as a teletext set for a six month period, after which the rental will be increased by £3 monthly. There's a subscription fee of £4 a month, but users will pay only local call charges instead of a page charge for the use of the information available from the computer. It's hoped to persuade some 2,500 of the potential 300,000 users in the area to join the scheme – known as Club 403, after the Prestel page on which the information starts – during the

#### WHICH? ON VCRs

The January issue of *Which*? reported on VCRs. Whilst V2000 system machines provided the best still pictures and slow/fast motion displays, their reliability was found to be rather worse than that of VHS and Betamax machines. Twenty eight per cent of all machines had required servicing attention, but this rose to 56 per cent with V2000 machines. Panasonic turned out to be the most reliable brand in the sample – only 14 per cent required attention. Some ex-guarantee repairs can cost as much as £100. Readers of *Which*? recorded off-air for six hours a week on average, with six hours playback and a further three hours use of prerecorded tapes. Sixty per cent bought or rented prerecorded tapes regularly.

#### ITT's LATEST SETS

The new ITT CVC1100 chassis was mentioned in this column last month and an account of its novel switchmode power supply appears on a later page this month – the chassis is known as the Pico. Three new models fitted with the chassis have now been announced, the 14in. CP2212 and two 16in. models, the CP2342 and CP2352, the latter having ten-channel infra-red remote control.

Another new chassis, the CVC1200 series chassis, has been announced. This will be used to drive the largerscreen 22 and 26in. models with 110° tubes. The CVC1204 is the standard version with the CVC1203 incorporating frequency-synthesis tuning. Features include class AB video output stages and a chopper power supply that provides mains isolation.

In future ITT will be supplying V2000 system VCRs to certain large customers only. Dealers will be offered ITT's VHS machines.

#### LATEST VIDEO EQUIPMENT

Two interesting VCRs have been added to the JVC range. The HR7350EK is the first mid-range model to have twochannel audio capability, bringing stereo sound to a wider market. Simultaneous transmissions on TV/f.m. stereo radio can be recorded via the audio recording select switch. As a further improvement to the sound quality the machine is equipped with a Dolby noise reduction system. The machine comes with full-function wired remote control.

The HR7600MS is a new multi-standard machine which can record and replay signals from nearly all the world's TV broadcasting systems. System selection switches and automatic detection circuits choose the appropriate circuitry for the input signal. An automatic detection system similarly identifies the standard on which a tape was recorded and plays it back through the appropriate circuit for display on a switchable multi-standard monitor. Amongst the many features are the usual playback effects, insert and assemble editing, Dolby noise reduction and infra-red remote control.

Canon is the latest photographic firm to enter the video market, with a portable VHS system produced by

Matsushita (Panasonic). Canon have added their own features to the camera, including the CAFS auto-focus system and motorised zoom lens. The equipment will be distributed through photographic outlets.

Visionhire, which previously concentrated on V2000 machines, is now offering VHS machines in quantity.

#### **BBC SERVICES**

The BBC is to start regular transmissions of computer programmes (telesoftware) this month, via teletext. An adaptor costing £225 will be required to link the teletext receiver to a BBC-Acorn computer. Experimental telesoftware transmissions have been carried out over the past five years: the results of some of these experiments have been reported in this column.

For professional users the BBC and the computer bureau Datasolve are to start a service called World Reporter. Information provided by the BBC – mainly news and economic reports – and by *The Economist* will be stored in the computer at Datasolve's Sunbury headquarters and made available over various links depending on location.

#### FERGUSON'S "ULTIMATE SECOND SET"

A 16in. colour portable equipped with teletext, Model 37023, has been added to the Ferguson range. The basic chassis is the TX9 and the aim is that when the optional battery adaptor is used teletext can be received under a wide range of circumstances.

#### SERVICE BRIEFS

Servicing comments from the latest issues of *Philips Link* and *Ferguson Feedback*.

**Philips G11 chassis:** To avoid random mains fuse blowing, a 1 $\Omega$  4W resistor (part no. 113 80245) can be connected in series with the anode of each of the mains rectifier thyristors 4018/4020. Crop the leads and fit neatly between the thyristors and filter coil 4009.

Philips KT3/K30 chassis: An occasional complaint is spurious shut-down of the h.t. supply. The following points should be checked: the mains supply plug, socket and fuse for possible intermittent contact; the h.t. control adjustment; the c.r.t. Aquadag and protection band earth connections and, on the K30, the e.h.t. lead connections at both ends; also check for dry-joints that may cause arcing, and for poor edge connections to modules. In later production an  $0.1\mu$ F capacitor is fitted between the base and emitter of transistor T7336 on the power supply control panel to avoid an h.t. variation at switch on, change of channel or sometimes when retuning. It's worth adding this capacitor where not fitted. It's also worth changing the value of R7354 on this board from  $270\Omega$  to 560 $\Omega$ , but before doing so make sure that a 2.7 $\Omega$  resistor is not fitted across R1461 on the mother board. If this resistor is present, remove it before altering the value of R7354 or fitting the later BY02 version of the panel.

**Philips G7000 games unit:** Where interference from a local TV transmitter is experienced, the output from the u.h.f. modulator can be adjusted over a range of approximately three channels by means of the oscillator coil L650 – this can be identified as the larger hole in the modulator's screening cover.

**Thorn TX9 chassis:** Horizontal picture displacement occurs if either R212 or R217 (220k $\Omega$ ) goes high-resistance or open-circuit. In earlier production 0.5W carbon film resistors were used in this position. In later production

high-voltage metal glaze resistors (part no. R6220-GM02-MU18) are fitted – this type should be used for replacement purposes.

**Thorn TX10 chassis:** In earlier production the power supply control i.c. was type TDA2576 and R691 on the signals panel was  $820\Omega$ . In later production the i.c. is type TDA2576A and R627 (in the R691 position) is  $15k\Omega$ . Colour flicker or loss of colour on adjusting the height control can occur if these components are incorrect after replacing one of the panels.

**CB Interference:** The blocking diodes in series with the sliders of the tuning potentiometers can rectify interference signals, e.g. from CB equipment, with the result that the set goes off tune. The effect can be reduced by decoupling the tuner's tuning pin (pin 5 with the SC4 tuner), using a 470pF ceramic capacitor.

#### THE HITACHI VT11

Derek Snelling writes: We've had several deliveries of the new Hitachi VT11 VCR and now that the service manual has come along I can provide a brief summary of how it compares with previously released models. Its styling is certainly distinctive, and at under £400 with freeze frame, visual search forwards and backwards, an electronic counter and wired remote control it represents good value. Comparing it with the 9000 series enables one to see where economies have been possible. Thus the drum motor is now a single-phase direct drive instead of a threephase type, while the capstan motor is a d.c. instead of a three-phase type. There's no separate fast forward/rewind motor, these actions being provided by pulleys driven from the capstan motor (a step backwards in my opinion). So the mechanical chassis is completely different. The signals circuitry is the same, though the layout and panels are different. The servo systems differ in that phase control of the motors is now carried out digitally. Naturally this means different control i.c.s - the number of different microprocessor i.c.s used in the various machines is beginning to reach ridiculous proportions.

All in all a nice machine for the price, and another new design apart from the signals circuits. In the past two years we've had from Hitachi the VT8000/VT8500, their follow-ups the VT8300/VT8700 with slightly changed power supplies and a redesigned servo control panel, then the completely new VT9300/VT9500/VT9700 and now the almost entirely new VT11 – and this doesn't include the portables. It's getting rather difficult to keep up – and other manufacturers aren't much better!

#### **RECENT BOOKS**

A new edition, the seventh, of Newnes *Television En*gineers' Pocket Book has been published. The book has 324 pages and costs £7.95. Extensive revision has been required since the last edition was published in 1973. This has been admirably done by Malcolm Burrell. There is extensive coverage of switch-mode power supplies, and chapters have been added on teletext/viewdata and on video equipment, including VCRs, disc systems and cameras. A most useful guide to the circuitry used in TV and video equipment and servicing procedures – and a very thorough up-date throughout.

Newnes have also published a *Beginner's Guide to Video*, by David K. Matthewson. This covers a wide range of subjects from basics to video games and various projection systems. Useful for reference as well as serving as an introduction to the subject.

# **Routine TV Receiver Tests: Thorn 8000 Series Chassis**

#### S. Simon

WE'LL deal with the Thorn 8000 series chassis in two parts. This first instalment covers the original 8000 chassis: a following article will cover later variants such as the 8500 and 8800. The original 8000 design ran concurrently with the 3500 series chassis, providing a smallscreen, low-cost alternative.

#### Layout

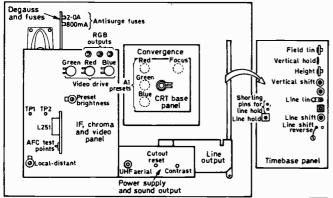
I

Viewed from the rear, the chassis forms a box around the tube which carries the convergence controls on a panel mounted at the rear of the scan coils, with the focus and first anode presets on the tube base panel (see Fig. 1). The small 17in. tube required only a low focus voltage, which is derived from the same source as the supply for the first anodes. The first anode presets are on the left-hand side of the base panel with the focus control at the top right. If this tube control layout is not present, you're not dealing with the original 8000 chassis and the focus unit will be found at the lower right-hand side, presenting a more orthodox appearance.

Over on the extreme left-hand side is the solitary mains "dropper" resistor, mounted vertically. The two lower sections comprise R721, 12 $\Omega$ . This is the surge limiter, which is a primary suspect in the event of no results other than the tube's heaters glowing. The upper section R709 (47 $\Omega$ ) is the h.t. smoothing resistor. This seems to fare better, being subject to less stress. The power pack is at bottom centre – on later versions it's on the left-hand side and is more accessible.

The a.c. from the surge limiter reaches the power panel at pin 2 of socket 9 (see Fig. 2). It's fed to a BY127 rectifier which is included to take the pressure off the following thyristor W703 (BRC4443). The BY127 will often be found in a distressed condition for no apparent reason, and this is another common cause of the no results symptom. The associated print may have to receive attention.

The large panel on the left-hand side contains the signal circuits – the i.f. strip and the colour decoder up to and including the RGB output stages. Three plugs at the top of



Note: Positioning and layout of the AFC panel may differ in some receivers

Fig. 1: Rear chassis view.

the board supply the RGB outputs. On the early type panel there are three i.c.s and a lot of transistors. In contrast, later versions have more i.c.s and fewer transistors.

The large panel on the right-hand side contains the field timebase, including the class B output stage, also the line oscillator and driver stages. The line output transistor is mounted on a separate insulated heatsink at the centre next to the transformer, under the tube to the right of the power panel. The e.h.t. rectifier is in a small housing screwed to the front of this lower centre section: it consists of two rectifiers connected in series, with no doubling capacitors, and is arranged in a U-shaped configuration.

#### The Tuner

The tuner unit is of the simple four-button, push-bar type which suffers from two basic faults. The first is the obvious one where the push-bar is loose in the forked arms - or the arms may be fractured. This is a mechanical fault and requires no more than a general fighten up and resoldering. The second condition is more obscure but still well known: the symptoms are that channels at the lower end of the band (say 21 to 33) are intermittent or cannot be received at all. It's caused by poor earthing or contact between the earthing leaves of the bulkhead and the tuning capacitor's rotary spindle. This is normally due to the presence of grease, which is non-conductive, or loss of tension between the leaf spring and the rotor. In any case the correct procedure is to unsolder the two leaves at the oscillator-mixer end, bend them into shape, and clean off all the grease on the rotor spindle. Refit the leaves and solder them securely. The alternative is to spray a degreasing agent such as Aero-Kleen on to the grease whilst rotating the spindle. This may prove effective, but removal of the springs is the proper and lasting cure.

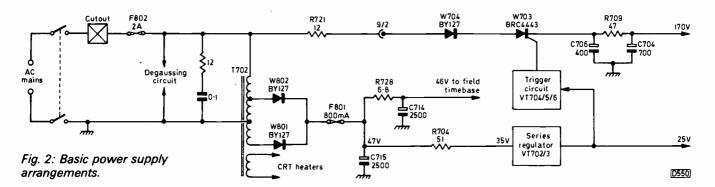
#### IF Strip

The i.f. input is the next trouble spot. Poor reception is generally blamed on the tuner, but in a lot of cases intermittent or constantly grainy signals are due to the plug and socket connection at the bottom left of the signals panel, where the output from the tuner is fed to the input of the i.f. filter unit. No more than a movement of the plug is often all that's required to clear up the condition, but it's also often necessary to tighten things up generally and perhaps resolder the coupling capacitors on the reverse side of the panel.

A faulty transistor in the i.f. strip will result in a more drastic loss of gain, and the a.g.c. circuit and preset control should not be overlooked.

#### **Colour Faults**

Loss of colour is a common fault on these receivers, and the following procedure is recommended. First check



resistor R404  $(33k\Omega)$  which is mounted on the lower edge of the right-hand side timebase panel. This is the burst gate pulse timing resistor and frequently changes value. Next suspect the f.e.t. d.c. amplifier VT110 (BF256LC) and the 4.43MHz crystal. Whilst the crystal is rarely suspect in most receivers it's a common offender in these models and much time can be wasted if this is overlooked.

After this a general check on the transistors, testing their conductivity cold and their working voltages, should reveal the weak link if a scope is not available to monitor the waveforms in the decoder.

Loss of one colour is another common complaint. It's often due to a poor connection at the top of the signals panel in the vicinity of the three output plugs. A careful inspection and check from the socket back to the collector of the output transistor in the relevant channel will often be rewarding. A simple voltage check at the tube base cathode connections can be misleading. Examine the print at the rear of the signals panel and the connections to the peaking coils. If these connections are good and the transistors turn out to be in order, the trouble may be farther back in the MC1327/SN76227 i.c. (IC3) which is d.c. coupled to the output transistors.

#### The Timebases

The field timebase is relatively trouble free, the main problems being the occasional dry-joint or the odd transistor failure. Concentrate on the top of the board, looking for the tell-tale signs of dry-joints, mainly to the output transistors VT410/1. These are a matched pnp/npn pair and are preceded by a Darlington driver stage VT408/9. The oscillator consists of another pnp/npn combination, VT406/7, with a single timing capacitor C430 ( $0.47\mu$ F). If the transistors are in order, a possible trouble spot is the field R/G balance control R460 which can develop a dead spot or become dry-jointed.

When dealing with loss of height, don't omit to check the bootstrap capacitor C438 ( $10\mu$ F). The field scan coupling capacitor C439 ( $160\mu$ F) is a prime suspect when the loss of height is almost total.

The line oscillator and driver stages occupy the front centre of the panel downwards, and some irritating troubles can occur here. The line driver transistor VT402 is an MJE340 which is operated from the 170V h.t. rail. It can fail for no good reason, but don't ignore diode W417 (1S44) which is connected between its base and emitter. This can also fail and remove the line drive.

The line drive is taken from the timebase panel to the line output transistor on its detachable heatsink via a twopin plug and socket. Compared to later models in the series, the output transistor's base-emitter circuit is very simple and replacement of the BU105 transistor takes only a matter of minutes. This is as well, since it's a frequent cause of an h.t. short-circuit. Use the more

#### **TELEVISION MARCH 1983**

reliable BU208 as a replacement.

The e.h.t. rectifier occasionally shorts, promoting the demise of the transistor, and once in a while this will result in shorted turns in the line output transformer. The latter is otherwise quite reliable. On the subject of the little U-shaped e.h.t. units, it's a good plan to keep a few in stock since they often save replacing the line output transformer in those Thorn monochrome portables (Ferguson 3840 etc.) that have a combined rectifier/transformer assembly – when the rectifier shorts, as it often does, an additional one can be wired in series to return the set to its normal working condition. The insulation and mounting of the units used in the 8000 chassis make them wholly suitable for the job.

#### The Power Supply Panel

The power supply panel is under the centre section and is not so easy to get at compared to later chassis in the series, where the panel is on the left-hand side. Access is not too bad however, and the panel can be removed once the connecting plugs have been pulled off.

Examination will show that transistor VT701 is at one end and VT702 at the other. VT701 is another MJE340, used this time as the audio output transistor. It's often the cause of no sound. Check its collector feed resistor R703 (1.2k $\Omega$ ) first as this is often dry-jointed. Diode W701 can go short-circuit to cause the same condition.

VT702 is the 25V series regulator transistor, type MJE520. In the absence of the 25V rail the h.t. circuit cannot start up, so here we have another possible cause of the no results symptom. The supply to the collector of VT702 is derived from the mains transformer via a pair of BY127 rectifier diodes (W801/2), an 800mA fuse (F801) – these three items are mounted on the degaussing panel – and a 51 $\Omega$  wirewound resistor (R704). VT703 is the error detector transistor in this circuit, working in conjunction with the 6 2V zener diode W702. R706 enables the 25V supply to be set up.

Three transistors are used in the circuit that produces the pulses to trigger the h.t. regulating thyristor. These are VT704/5/6. This circuit is basically reliable and it's the associated components that are most likely to cause trouble – R720 (150k $\Omega$ ), W705 (1N4005), W706 (1S44), R724 (100k $\Omega$ ) and C712 (0.47 $\mu$ F). It takes only a moment to check these items and the effort can be most rewarding.

#### The Tube

The 17in. tube used in these sets has a fairly useful life and can be reactivated without too much trouble. This action should be delayed as long as possible however, as the effect is not likely to be lasting. Whilst postponing the day of reactivation, set the contrast control to as low a level as can be accepted to avoid colour smearing.

# Long-distance Television

#### Roger Bunney

Now that the festive season has passed and another year has drawn to a close one can sum up the reception of 1982. The verdict must be pretty good. The F2 layer conditions during the autumn were not as good as in the past couple of years, but this shortfall was made good by some excellent Sporadic E openings during the year unusually, these conditions extended into the early autumn period. There were two good tropospheric openings in mid-September and late October, and an increasing though as yet small number of enthusiasts have been active in the 3.6-4.3GHz band - as equipment, components and practical constructional details have become more readily available. Results have been encouraging, despite the use of relatively small dishes etc. For some, the end of BBC transmissions in Band I has left the spectrum clear for DXing - at least for the next few years!

What will 1983 have to offer? It's unwise to predict, but F2 reception is likely to be only a memory, with perhaps an occasional token appearance in the most southerly part of the UK. We must hope for improved SpE reception. Interference in Band I is likely to increase – apart from the 50-52MHz amateur band (for experimental use outside normal TV hours) there'll be an increase in the use of cordless phones (of both the legal 47MHz and the illegal 49MHz varieties) while yet another CB band is being established commercially on unauthorised frequencies (see later).

I feel that greater emphasis will have to be placed on improved technical standards in the receiving equipment in order to avoid the adjacent frequency interference problems that will arise. The improvements necessary will concern front-end amplification with a wide dynamic range, low noise and perfect linearity, plus optimum filtering for bandpass, bandstop and notching.

This month's log reflects the minimal reception typical of December.

- 1-4/12/82 Auroral activity in the northern UK on chs. E2 and R1.
  - 5/12/82 RTVE (Spain) chs. E2, 3, 4.
  - 6/12/82 RAI (Italy) ch. IA.
- 7/12/82 Ch. R1 reception via F2 during the late morning. The MUF across the N. Atlantic rose to 44MHz during the afternoon. A massive aurora was reported during the evening.
- 10/12/82 Dubai ch. E2 received at 1200-1235 via F2.
- 11/12/82 RTVE E3; JRT (Yugoslavia) E3; TVR (Rumania) R2.
- 12/12/82 TSS (USSR) R1 via F2.
- 13/12/82 Auroral activity in the northern UK with TSS R1 and SR (Sweden) E2, 3 plus unidentified signals and the usual noises, 1800-2100.
- 14/12/82 Further auroral activity reported from the north, mostly unidentified programmes.
- 19/12/82 GBC (Ghana) E2 received via mid-day F2. North Atlantic MUF rose to 43.275MHz during the afternoon.

The above reception is via SpE unless otherwise stated. High-pressure systems settled over the UK during the Christmas period, giving improved tropospheric reception from the 29th to the 31st, mainly from TDF (France) on the 29th and, as the pressure dropped on the 31st (it peaked at 1036mb here at Romsey) there was very good reception of W. German Band III/u.h.f. stations, NOS (Dutch) outlets for approximately two hours in the early morning and, apart from the "usual" French signals, ch. 5 (new French allocations) was noted with Antiope tests on the 625-line system L.

My thanks to Ryn Muntjewerff (Holland), Iain Menzies (Aberdeen), Arthur Milliken (Wigan), Reg Roper (Torpoint), Kevin Jackson (Leeds), Hugh Cocks (E. Sussex) and Graeme Wilson (Middlesbrough) for their reports which supplemented my rather meagre loggings this month.

Following my usual practice, I've not commented on MS reception, which is both fleeting and very common. Suffice it to mention that the Geminids shower in early December produced some good results, particularly on the 6th.

#### News Items

**Citizens' band:** Advertisements have appeared recently in CB magazines for an illegal (to use) transceiver that operates over forty channels in the 47.6-47.99MHz spectrum. This is above the recently legalised 47MHz cordless phone allocation and is "currently unused for any other UK service". The units have an output of some 5W and a range of over fifteen miles using unloaded aerials.

Luxembourg: An RTL transmitter is in operation on ch. E24 at Marnach (near Clervaux) beaming just south of west. The 10kW transmitter uses system G PAL and at the time of writing carries colour bars from 0900-1200. It's suggested that it will relay ch. E7 RTL when system B conversion occurs.

W. Germany: New u.h.f. transmitters offering regional variations for the Hamburg area will be Hamburg ch. E28 (500kW), Brockstedt ch. E56 (500kW) and Tarkau ch. E53 (20kW). An authoritative source comments that there are no plans to close any more Band I transmitters – they are too useful in providing coverage extending into E. Germany! French TV is transmitted in W. Berlin using system B/G, primarily for the French forces but also reaching viewers in E. and W. Berlin.

**E. Germany:** There has been a considerable expansion in TSS-1 transmissions for the Russian forces, using system B. These are generally on ch. E12, but there are variations such as u.h.f. and ch. E4. The programmes have been seen in Berlin, Dessau and Erfurt. Interference is at present being experienced in the Rochlitz (W. Germany) area from a nearby TSS-1 outlet on ch. E4 – the service

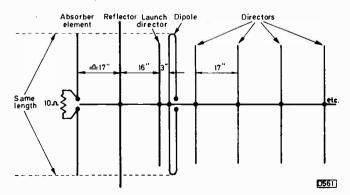


Fig. 1: John Beech's modified Yagi system. The dimensions shown apply to the 144MHz amateur band.

affected is the BR-1 Ochsenkopf outlet on the same channel. The TSS-1 relays generally have outputs of a few mW to a few watts and receive programmes either via direct microwave links through Poland or via the 3.675GHz Gorizont downlink.

**Italy:** There have been several reports during the past two years or so of f.m. radio stations operating in Band I. The Benelux DX Club comments that the signals are actually from studio to transmitter links – the 50-70MHz band is used where there is no local Band I TV transmitter.

#### Improved Yagi

Pat Hawker's Technical Topics column in the November issue of the RSGB magazine Radio Communication mentioned work carried out by John Beech (G8SEQ) on improving the directional characteristics of the Yagi aerial. A standard 12-element Yagi aerial has a front-to-back ratio of 25-30dB, depending on the design of the reflector system. John's modifications (see Fig. 1) have improved this to achieve a front-back ratio approaching 70dB! The main addition is the "absorber element" mounted behind the reflector. It's cut to the same resonant frequency as the dipole and is isolated from the boom: the terminals are linked by a carbon, i.e. non-inductive, resistor whose value is equal to the element's centre impedance when mounted on the boom. For experimental purposes a  $100\Omega$  preset can be used, the element itself being moved along the boom to establish the position that gives optimum results. The sheer size of such an array would be a discouragement to its use in Band I, but it's a practical proposition for use in Band III and above (John's research was carried out in the 144MHz band).

#### Satellite Update


Interest in satellite TV reception has increased considerably over the last twelve months. Cost is unfortunately the major stumbling block when it comes to the main interest of enthusiasts - reception of signals in the 4GHz band. The electronics can cost several hundred pounds and the dish a similar amount. At the time of writing it's possible to buy from the USA a kit for \$395 consisting of a single down-coverter system with image rejection giving tunable coverage over 3.7-4.2GHz. A front-end low-noise amplifier, usually a two- or three-stage gallium-arsenide f.e.t. arrangement, would add perhaps \$4-500. So for \$1,000 it should be possible to purchase the complete electronics for a budget 4GHz package, including the feedhorn, giving remodulated (at v.h.f.) video/audio signals. It may be necessary to add some 25-30% import duty to these prices. Imported systems can be bought in the UK, generally over £1,000.

The alternative approach is to tackle 4GHz reception on a DIY basis – Hugh Cocks can at present offer appropriate components and a PCB. My simple 4GHz converter (featured in the November issue) used imported microwave units, but even this very basic approach, with no amplification prior to the mixer, costs over £100. Apart from the Gorizont 3 675GHz signals, other satellite signals are at a very low level, with the result that a 6ft dish and pre-mixer amplification using a good LNA are essential. Two sources of suitable dishes are Harrison Brothers of Westcliff-on-Sea, Essex – their range of aerials and accessories includes a budget 6ft dish – and Metspin Ltd. of Emsworth, Hants. The Harrison dishes are of petal construction. Metspin can supply spun dishes from 4ft upwards.

#### **TELEVISION MARCH 1983**

## SOUTH WEST AERIAL SYSTEMS

10 Old Boundary Road, Shaftesbury, Dorset. SP7 8ND tel. 0747 4370



SOUTH WEST AERIAL SYSTEMS -- TODAYS AERIAL TECHNOLOGY AT ITS BEST -- AND WITH TOMORROW IN MIND.

We provide the consultancy and supply the equipment for ALL receiving installations in the VHF/UHF broadcasting spectra. Our EXTENSIVE RANGES of aerials, amplifiers, filters and allied components cover Western Europe's most respected companies including Antiference, Jaybeam, Pye/Labgear, RS (Components), Wolsey, Fuba, Triax, Polytron, Teldis, Vorta, Mutek, Channel Master/CDE, Hirschmann and our own exclusive aerial ranges for various VHF options.

WHETHER YOUR NEED IS FOR LOCAL OR FRINGE RECEPTION, ALTERNATIVE CHANNELS, TV/FM DXING, OR FOR A DISTRIBUTION SYSTEM, SOUTH WEST IS THE 'ONE-STOP' ADDRESS FOR ALL EQUIP-MENT.

We can offer a 4GHz TVRO satellite terminal package (and in addition a 2½ metre fibre glass segmented dish suitable to 20GHz) and with 12GHz options available shortly.

SOUTH WEST AERIALS IS UNIQUE – TRY OUR 1983 COMPREHENSIVE CATALOGUE AT 54p. Please include an SAE with all enquiries, customer reception consultancies and for our own VHF aerial leaflets. (Access/Barclay-card welcome).


THE LINE OUTDUT TO ANCEODMEDC

IV LINE UU IF	Έ	IKANSFUKME	K9
If the Transformer you	requi	re is not listed please pho	one.
RANK BUSH MURPHY Z146 A640 dual std mono Bush A792, A793 single std mono A774 single std mono A816 solid state mono Z712 T16a T16b mono portable A823 A823b A823av colour Z179 Z722 series colour Z718 18" series Z718 20" 22" 26" series T20a T22 series colour	8.51 8.50 9.00 9.00 10.00 10.00 11.00 11.00 10.00	DECCA MS1700 2001 2020 2401 mono MS2404 2420 2424 mono 1210 1211 1511 portable GYPSY portable CS1730 1733 colour CS1830 1835 colour '30' series BRADFORD colour 80 series colour 100 series colour	8.00 8.00 9.13 9.13 8.00 8.00 8.00 8.00 8.00
G.E.C. 2047 to 2105 3112 to 3135 "GAIETY" FINELINE 2114 portable mono 3133 3135 M1501H portable mon DUAL STD hybrid colour SINGLE STD hybrid colour SINGLE STD solid state 90°	8.00 8.00 8.00 0 8.00 11.00 10.00 8.50	PHILIPS 210 300 series mono 320 series colid state mono G8 series colour G9 series colour G11 series colour KB-ITT VC200 VC205 VC207 mono	8.00 8.50 8.00 8.50 13.70 8.00
or 110° FERGUSON HMV MARCONI 1590 1591 1592 1593 mona 1612 1613 1712 mona 1690 1691 mona 1600 1615 series mona		VC300 VC201 VC302 portable CVC1 CVC2 colour CVC5 CVC7 CVC8 CVC9 colour CVC20 series colour CVC30 CVC32 series colour CVC40 series	8.00 9.00 9.00 9.00 8.00 14.56
3000 3500 EHT or SCAN ADD 15% VAT to ALL prices	7.94	L.O.P.T TESTER Total Price	16.79
Tidman Mail Order L 236 Sandycombe Ro Richmond, Surrey. Approx. 1 mile from Kew Brid Phone: 01-948 370 Mon-Fri 9 am to 12.30 pm. 1.30 to 4.30 pm. Sat 10 am to 12 pm.	td., ad, ige.	Hamond Componer (Midland) Ltd., 416 Moseley Road Birmingham B12 9/ Phone: 021-440 614 Mon-Fri 9 am to 1 pm. 2 pm to 5.30 pm.	d, AX.




Left: Reception of Moscow ch. 1 via the Gorizont satellite at 3·675GHz by Nick Harold, using a 4ft dish. Centre: John Tellick's reception from the Gorizont satellite – a DFF (E. German) transmission. Right: Reception of the TSS-1 clock by T.S. Nanda Kumar in Madras. Transmission via the Ekran satellite at 714MHz.

Several enthusiasts have gone their own way. Nick Harold (Rochford, Essex) is using a 4ft ex-radar dish (9GHz) with a Birkill hybrid feedhorn. A SAM socket with integral quarter-wave stub extracts the signal and feeds it to a two-stage LNA which uses two Mitsubishi MGF1400 gallium-arsenide f.e.t.s. The signal is then converted to u.h.f. by an Aventek mixer and BFR91 local oscillator (working at 3·2GHz) and amplified by a stan-



Nick Harold's head unit, with low-noise amplifier, used in conjunction with a 4ft ex-radar dish.



John Tellick's US head unit which is used with a Harrison 2m petal dish.

dard Teldis 1450LN head amplifier. The indoor system consists of a Mullard ELC1043/05 tuner (tuning over 430-860MHz gives coverage of 3.63-4.06GHz) followed by two NE592 amplifier chips and an NE564 acting as a video demodulator phase-locked loop. After de-emphasis, a further NE592 provides video amplification with an output at 75 $\Omega$ . Sound and an a.f.c. feed are also taken from the NE564 – the a.f.c. is essential to remove the 2Hz flutter due to the energy dispersal used with Gorizont. Nick has resolved the usual Gorizont signals, also signals from the Raguda satellite at 35°E, obtaining watchable pictures in both cases. Signals from the three Intelsats at 18.5, 24.5 and 34.5°W can only just be detected with the 4ft dish.

John Tellick (Surrey) worked in the USA last summer and took the opportunity to purchase a complete system a receiver, Dexcel LNA and down-converter. To this has been added a 2m Harrison petal dish. Interesting that domestic 4GHz viewing is becoming so widespread in the USA that the equivalent of the UK Comet Warehouses are offering systems at discount prices, while most US enthusiast magazines such as Radio-Electronics carry advertisements for cheap 4GHz systems. Once John had sorted out the 120V/240V situation the system was assembled and worked immediately. He can now view Gorizont at 19°W on both channel 1 (European spot beam) and the other two global beam channels. In addition, experimental reception of certain Intelsat downlinks (e.g. Spain, Brazil, Argentina, Morocco etc.) is possible.

Hugh Cocks is now using a 10ft dish obtained surplus from a research establishment. Amongst other things he's been working on the use of a local sync source to phase the local and incoming sync pulses – this technique has proved most helpful with some of the more marginal signals. Experimental reception from Indian and Atlantic Ocean Intelsats has been achieved, perhaps the most exotic reception being an Omani downlink from the 60°E satellite, some 40dB down on the Gorizont European spot beam.

#### Miscellaneous Matters

The February/March issues of *Ham Radio* contained an excellent article on the theoretical and practical aspects of meteor shower reception, biased towards amateur radio of course. *Satellite TV News* is currently running a series by Hugh Cocks on a 4GHz DIY satellite receiver. Back copies are available (the series has been going for several issues already).

Due to shortage of space, I've had to hold over the letters section till next time.

# ITT's Chopper Circuits

THE well-known ITT CVC20-CVC32 range of chassis employed a BU126 chopper transistor with a separate driver stage, the control circuitry being incorporated in a TDA2640 i.c. This i.c. also incorporated over-voltage and excess-current trips. By the time the CVC40 and CVC45 chassis came along in 1978 however the TDA2640 was no longer being supplied for use in new chassis. ITT switched over to the use of a discrete component switch-mode power supply, and in successive chassis have adopted various different approaches. The purpose of the present article is

to take a brief look at the operation of these circuits.

Fig. 1 shows the chopper power supply used in the CVC40/CVC45 chassis in block diagram form. The chopper and line timebase circuits operate together, the input drive coming from a TBA920 sync/line oscillator i.c. while the line output transistor is driven by a secondary winding on the chopper transformer. The chopper circuit itself is of the series variety: when the chopper transistor T807 switches on, current flows through the chopper transformer's primary winding; when it's switched off by the drive at

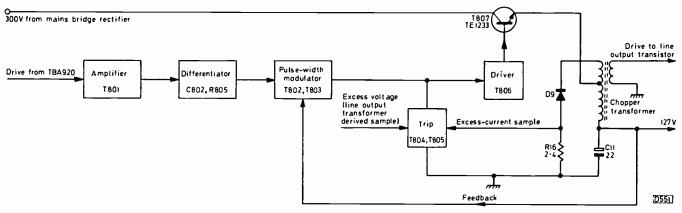


Fig. 1: Block diagram of the chopper power supply used in the CVC40/CVC45 series shassis.



**TELEVISION MARCH 1983** 

1

1

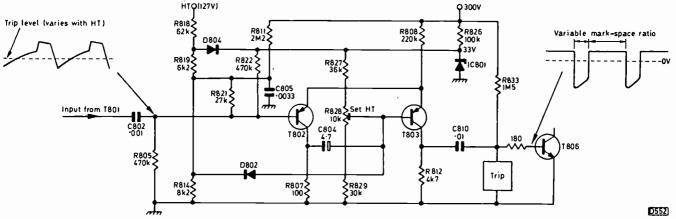


Fig. 2: The pulse-width modulator circuit used in the CVC40/CVC45 series chassis.

its base, the negative pulse that appears at its emitter switches on the "efficiency diode" D9 to maintain the current flow. C11 smooths the 127V regulated output.

#### **Pulse-width Modulator**

The circuit as described so far is quite conventional, but a rather unusual pulse-width modulator is used (see Fig. 2). This consists of a pair of pnp transistors, T802/3, in a Schmitt trigger arrangement. The rest condition is with T803 conducting due to the bias applied to its base via the potential divider network R827/8/9, and T802 cut off by the voltage developed across the common emitter resistor R808. The squarewave drive from the TBA920, via the amplifier stage, is differentiated by C802 and R805 and used to switch T802 on and off. When T802 switches on, the positive-going pulse developed at its collector is fed to the base of T803 via C804 with the result that T803 switches off. The point at which T802 switches on and off is controlled by the d.c. bias applied to its base, and as this is derived from the 127V h.t. rail via the potential divider R818/819/814 stabilisation is achieved. The variable mark-space ratio pulse waveform developed at the collector of T803 is fed via C810 to the base of the chopper driver transistor T806, which is switched off by the negative-going pulse excursions. R811, C805 and D802 are included to provide the correct conditions when the set is first switched on. A trip circuit shorts out the drive to T806 in the event of excess-current or excess-voltage conditions.

#### ITT80/CVC800 Series

The same basic concept was retained in the following ITT80 90° and 110° chassis and the small-screen CVC800/CVC801 chassis. The main changes are shown in Fig. 3. Different component reference numbers are used in the ITT80 and the CVC800 series chassis — we've used the ITT80 reference numbers here. Also the h.t. voltages differ (110V in the CVC800/CVC801, 122V in the ITT80 90° chassis and 148V in the 110° version), and whilst the ITT80 chassis use a TDA9503 sync/line oscillator i.c. the CVC800/801 use a TDA2593.

The first stage in Fig. 3, T611/612, is a complementary astable oscillator. This is free-running at switch on and is subsequently synchronised from the line oscillator chip. Unlike an astable multivibrator, the complementary transistor circuit requires only one time-constant network. Also unlike an astable multivibrator, both transistors are either on or off. Initially T612 will switch on, driving T611

at its emitter. The rising voltage developed across R617 is linked to the base of T612 via C611, with the result that T612 saturates. Base current then charges the upper plate of C611 negatively, and the two transistors switch off. The time-constant of C611 and the associated resistive network determines the point at which T611/2 switch on again.

The following stage T613/4 is again a Schmitt trigger used as a pulse-width modulator, the input to the base of T613 being shaped by C619/R618/R621. This time npn transistors are used, with T614 conducting until T613 is switched on by the positive-going portion of the waveform at its base. When the set is switched on, R643 forward biases the base of the chopper driver transistor T615, whose emitter current provides the 20V rail in conjunction with zener diodes D614 and D619 and the reservoir capacitor C616.

#### **CVC1100** Chassis

With their most recent chassis, the CVC1100, ITT have come up with something quite different. The basic circuit is shown in Fig. 4, and consists of a self-oscillating parallel chopper circuit. It's a similar arrangement to the well known Siemens circuit, but operates at line frequency and uses a transistor (T713) to switch the chopper off. In this chassis the line timebase is independent of the power supply, though the two are synchronised via a winding on the line output transformer.

At switch on C653 and R654 feed 50Hz pulses to the base of the chopper transistor T715 to get the circuit started. During normal operation, T715 is switched on by feedback pulses from tag e on the chopper transformer — these pulses are fed back via a winding on the line output transformer, R722 and C714. With T715 conducting, a sawtooth voltage is developed across its emitter resistor R724 due to the collector circuit's inductive load. This positive-going sawtooth is applied to the base of T711 and appears inverted across its collector resistor R721, i.e. we have a negative-going sawtooth at the base of T713. At some point during the sawtooth T713 will switch on, shorting the base and emitter of the chopper transistor which in consequence switches off.

When T715 switches off the voltage at its collector swings positively and the h.t. rectifier D714 conducts, maintaining a current flow in the primary winding of the chopper transformer. When D714 switches off (voltage across C716 115V), the field around the transformer's primary winding collapses, producing the trigger pulse in the secondary winding to switch T715 on again.

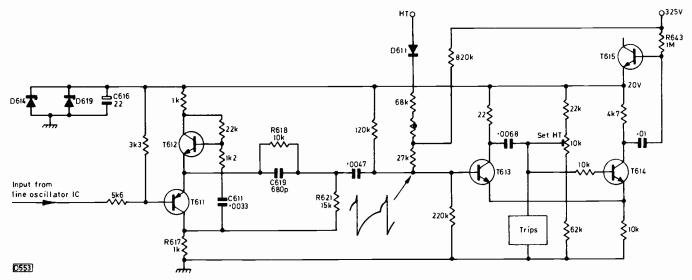


Fig. 3: Chopper control circuitry used in the ITT80 chassis.

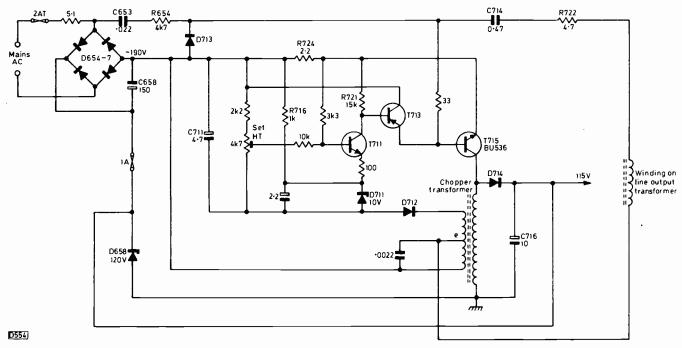


Fig. 4: Chopper power supply circuit (simplified) used in the CVC1100 chassis.

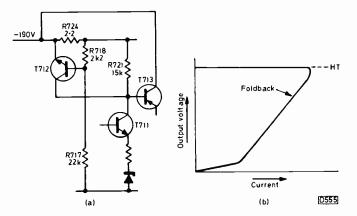


Fig. 5: (a) Excess-current circuit used in the CVC1100 chassis. (b) Foldback voltage characteristic.

The regulatory action is provided by T711 which in addition to acting as an inverter for the sawtooth generated across R724 also sets the d.c. conditions at the base of T713 and thus the point at which T713 switches on.

**TELEVISION MARCH 1983** 

The rectifier circuit D712/C711 produces a voltage proportional to the h.t. output voltage to bias T711. Sensing is carried out at the emitter of T711, across R716.

In order to show the circuit action more clearly, the excess-current trip has been omitted in Fig. 4. The arrangement is shown in Fig. 5(a). Transistor T712 senses at its base the current flowing through R724. It's usually cut off, but in the event of excessive current it will begin to conduct. As a result, the base of T713 will be driven negatively, increasing its on time and thus the off time of the chopper transistor. The net result is a foldback in the output voltage as shown in Fig. 5(b). Over-voltage protection is provided by the 120V zener diode D658.

It's a neat circuit which contributes to the CVC1100's low power consumption (40W under normal operating conditions). The advantage over the standard Siemens circuit is that the frequency remains constant. With the basic Siemens circuit the frequency varies over quite a wide range with the regulatory action: this can cause problems unless care is taken over interference suppression.

# Vintage TV: The Pye Model V4

THE Pye Model V4, introduced in February 1953, marked a departure from earlier models in several respects. For the service engineer it had many interesting — and frustrating — features. It was fitted with a 14in. tube, type MW36-24 or C36-24, though a 17in. version was to follow later in the year. Subsequent versions incorporated a Band I/III tuner and were designated VT4 and VT7.

#### **Cabinet and Construction**

The appearance of these models was quite different from anything seen before. The screen was not masked by the usual overlapping contoured moulding and thus provided the maximum picture size of which the tube was capable. The tube face was surrounded by a wooden frame that was painted matt black, and black cotton material filled the corners. All this was mounted behind a darkened Perspex sheet that served as an implosion shield. The effect was of a darkened window through which the mounting was invisible — even the screen was barely visible when the set was not working.

The darkened shield cut down the illumination from the tube and thus the picture brightness, but had the advantage of improving the contrast. The reason for this was that ambient light had to pass through the screen twice when reflected from the tube face and was thus attenuated to a greater extent than the light from the screen phosphor. The result was really dark blacks and dark greys, even when the set was being viewed under high ambient light conditions. One or two other setmakers produced models with dark screens, but they never seemed to become really popular. Another feature was that the implosion shield was mounted with the top angled forwards to minimise reflections from ceiling and other high light sources.

The lower part of the cabinet front sloped forwards towards the bottom and was fluted to conceal the loudspeaker aperture. There were only two front mounted controls, brightness and volume-on/off. These were edge operated, another unusual feature, and just protruded through a pair of cut-outs in the fluting. The overall effect presented by the cabinet was of a piece of furniture rather than a technological wonder bristling with controls.

The tube was mounted separately from the chassis, being supported by metal struts that ran from the scan coil assembly to the front of the cabinet. The chassis engaged into two studs at the front and was secured by two screws fitted from the top through a backwards lip at the rear. Thus the chassis was easy to remove, not so the tube. There was also an inspection hatch beneath the cabinet.

#### Screen Cleaning

Which leads to a tale about screen cleaning. This task was necessary from time to time in the sets of the period in order to remove the dirt and dust that accumulated between the implosion shield and the tube face. Depending on the model, varying degrees of dismantling were required. In some sets you had only to remove the chassis and tube together, whilst with others, particularly those with separately mounted tubes, a lot of work was required. The cost varied accordingly, and one would often find owners peering through a hazy pattern of dirt (it was rarely deposited evenly) so that the job could be put off for as long as possible.

We carried out the cleaning on the V4 by first removing the chassis (unsoldering the speaker leads to do so), then removing the tube base, ion trap and can coils, unscrewing the struts and lifting out the tube. All this had to be put back and the tube set up after the cleaning. Definitely one of the longer jobs.

Then one day I was seated at the bench gazing through the hatch of an up-ended V4, stumped by an elusive fault. Idly, I noticed a slot running from side to side of the cabinet bottom just beneath the implosion shield. What was it for? Grooves ran up to the bottom of the tube mounting frame, but the loudspeaker assembly straddled the path. This I discovered could be removed after taking out a single screw. Underneath was a strip of sealing tape, and when this was removed the implosion shield could be slid downwards through the bottom of the cabinet. So cleaning could be carried out in a matter of minutes, without any disturbance to the tube.

Somewhat shamefacedly I consulted the service manual to find out how I'd come to miss this important piece of information. But there was not a single word on the subject — which made me feel a lot better. My colleagues were dumbfounded when I later demonstrated my new technique for cleaning the screens of V4s and V7s, and even years later I encountered engineers who had never discovered it. Goodness only knows how many cleaning operations were carried out the hard way — and charged for. A costly omission from the manual!

#### **Circuit Features**

The circuitry used in Pye TV sets had been getting more and more elaborate at the time. Previous models, including the FV2C and FV4C, already had flywheel line sync and a complex line timebase with four preset adjustments in addition to the width and linearity coils. To all this was added in the V4 automatic picture control, a video cathode-follower stage, a video overload diode and a triode interference limiter of the white-spotter type (interference pulses were inverted and fed to the c.r.t.'s grid

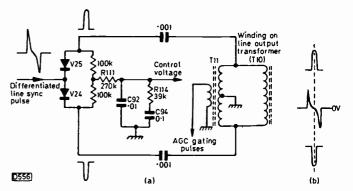


Fig. 1: (a) The flywheel line sync circuit used in the Pye Model V4. (b) Waveforms showing the circuit action.

**TELEVISION MARCH 1983** 

254

circuit). In all there were twenty valves, four crystal diodes and five small metal rectifiers.

Flywheel line sync is a familiar enough feature today, but at the time of the V4 it was still something of an innovation. Pye had been using it in their preceding models and it had also appeared in some Ferguson sets. The circuit used in the V4 (see Fig. 1) was quite straightforward, though we didn't think so at the time. In fact Pye didn't go about it in quite the same way that's usual today — after all, they called it the Pye "auto-sync" circuit. We are used to a line flyback pulse being integrated to produce a sawtooth input for the flywheel sync discriminator circuit, the sync pulses being used to gate the circuit in order to sample the sawtooth and thus produce a control voltage. Instead, Pye differentiated the line sync pulse and fed it to the junction of the discriminator diodes V24/5, which were gated on by pulses from a centretapped transformer (T11) which was driven in turn by the line output transformer (T10). So the differentiated sync pulse provided the "slope" that resulted in a positive- or negative-going output from the discriminator. This was smoothed in the usual way by the following filter circuit R111/C92/R114/C94 and used to control an ECL80 connected as an astable multivibrator. The circuit action will be apparent from the waveforms shown in Fig. 1. A transformer in the sync separator's anode circuit was used to differentiate the sync pulses (in conjunction with the load resistor) and apply them in the correct polarity to the discriminator circuit. We shall return to the line oscillator itself later.

It was the automatic picture control (a.p.c.) circuit that really put the V4 ahead of its time, as contemporary advertisements emphasized. Other setmakers soon followed with similar circuits however. Hitherto, a.g.c. had been restricted to the sound channel, where arrangements similar to those used in radio receivers were employed. The d.c. nature of the video waveform made it difficult to apply this technique to the vision channel. The V4 was probably the first set in which the video signal was sampled at black level, using a gate so that the a.p.c. detector received its input only during the back porch period following the line sync pulse. Fig. 2 shows the circuit.

V13A provided the gating action: when switched on by a pulse applied to its cathode via C43, the video signal at the cathode of the video cathode-follower valve appeared at the cathode of the a.p.c. amplifier V12B. The gating pulses were obtained from a transformer driven from the line output transformer, delayed by the *RC* network R131/R132/C107 so as to coincide with the back porch period (black level). V12B amplified the video sample at its cathode, the stage gain being set by the contrast control R51. The output at the anode of V12B was coupled to the a.p.c. rectifier diode V13B via C42, and after smoothing was applied to the first vision i.f. amplifier's grid circuit.

The many feeds from the line output stage to other parts of the circuit proved somewhat baffling to engineers who were accustomed to the simple sync and line timebase circuits of the time. Some faults were quite unfamiliar, such as the uncontrollable contrast that could occur when almost any component in the a.p.c. circuit failed, or the wavy line displacement that occurred when one of the filtering capacitors in the flywheel sync circuit went opencircuit. The line output transformer itself frequently failed, and its replacement was a common task.

An overload diode (V7) was connected between the video amplifier's grid circuit and the cathode of the line

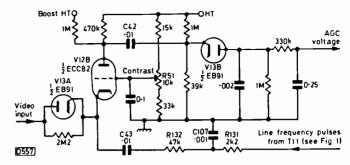


Fig. 2: The vision a.g.c. circuit used in the Pye V4.

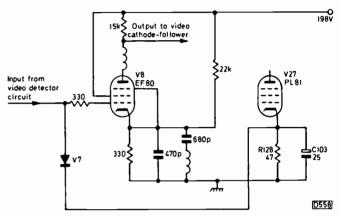


Fig. 3: Video overload diode.

output valve (see Fig. 3). The purpose of this was to prevent the video amplifier being overloaded in the absence of a.p.c. action, which could not start until the line output stage came into operation. The diode shorted out the video signal during the period when the line output stage valves were warming up (this took about three minutes). Once the line output stage was operative, the positive voltage developed at the cathode of the line output valve biased the diode off. This was all right, but the  $25\mu$ F capacitor C103 which decoupled the line output valve's cathode sometimes went open-circuit, with the result that a sawtooth waveform was applied to the grid of the video amplifier and the right-hand side of the picture was brighter than the left-hand side.

As mentioned earlier, the line oscillator was richly endowed with presets. In addition to the usual line hold control potentiometer, there was a preset line hold trimmer, a line drive control (another trimmer), and a stabilising coil in the ECL80's cathode circuit. The preset line hold control was included to compensate for component tolerances. The drive control was part of a simple series RC network which shunted the control grid of the PL81 line output valve: it was set for minimum voltage across the PL81's cathode resistor R128.

The stabilising coil was a factory preset and dire warnings were given about twiddling with it. If the setting was disturbed (by someone else of course) it could be adjusted by switching the set off, connecting an audio generator and valve voltmeter in parallel with it, tuning the generator to 8.5kHz and then adjusting the coil's core for the maximum voltage reading. The frequency of 8.5kHz was chosen for optimum line sync consistent with maximum rejection of noise interference: the effect was to eliminate watery verticals under poor signal-to-noise conditions.

It was perhaps understandable then why a groan went up whenever one of these sets came in with a line timebase problem!

# Simple VCR Servicing

#### Part 2: Jammed and damaged Tapes

So the thing that a VCR owner dreads most has happened: a tape has jammed in the machine or come out in pieces. What caused the problem and how can you prevent it happening again? First a jammed tape.

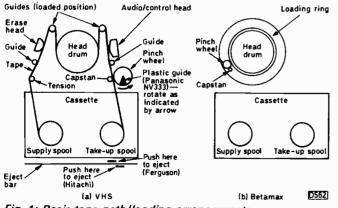
#### **JAMMED TAPES**

Provided the tape has not wrapped itself around the capstan/pinch wheel or got stuck to the video head drum. it's possible to remove the tape without damaging it. The first problem is to get the top off the machine. In some cases (the Ferguson 3292, Sanyo VTC9300 and Hitachi models) this is simply a matter of removing the retaining screws and lifting the top off. In other machines however the top can normally be removed only with the cassette housing up. If the cassette lid has two securing screws (Toshiba V5470, Bush BV6900) these can be removed and the lid slid forwards and off. The top can then be removed in the normal manner. If the machine is a Ferguson 3V00, 3V16, 3V22 or the JVC equivalent, you have the problem that the cassette lid retaining screws can be removed only with the top off, which you can't get off until the cassette lid is removed. To get round this, remove the two top screws and lift the top as far as possible: then, with a long cross-head screwdriver, magnetised to prevent the screws falling into the machine, remove the two screws that secure the left side of the cassette lid. This should enable it to be lifted sufficiently for the top to be removed.

Having got the top off, the first thing to do is to examine the tape. If it's still threaded round the head this is why it won't eject – eject is prevented until the tape has been fully wound back into the cassette. Alternatively the tape may be wrapped around the pinch wheel or capstan. If this is tight the cassette housing will be prevented from rising. Or the tape may be stuck to and wrapped around the head drum, though this does not normally stop the eject working. Finally everything may be o.k., the tape wound back fully into the cassette with no tangles, but it just won't eject. We'll take these possibilities separately.

#### (1) Tape still threaded round head drum

With Betamax machines, pressing the eject button should operate the loading motor so that the tape is





unthreaded. If this is not happening, check the switch and loading motor circuit, also the loading motor (the latter is a common fault on the Toshiba V5470/Bush BV6900). On the Sanyo VTC9300 there's no separate loading motor, the drive being taken from the main motor to the loading ring via a flywheel and pulley assembly at the centre rear beneath the deck – this has been known to give trouble. If a rented tape is jammed in and you need to get it out quickly in order to return it, you can rotate the loading ring carefully by hand after first pressing the eject button. Depending on the nature of the fault, you may have a loop of slack tape which must be carefully removed from the mechanism and wound back into the cassette.

With VHS machines, pressing the stop button should initiate the unthreading process. This is done by mechanical linkage, and careful study of the manual is necessary in order to sort out the problem. Possible faults are screws falling out, foreign objects preventing the loading arms from coming back, or springs coming off. As failure on these machines is usually a matter of mechanical jamming, removing the tape prior to fixing the fault is not easy and usually involves carefully disentangling it from the loading arms by hand.

## (2) Tape stuck to and wrapped around the head drum

In this case the tape (or at least part of it) will be ruined and the easiest thing to do is to cut the tape and disentangle it from the drum. Once the tension had been removed the tape will eject easily. Remember to clean the heads thoroughly afterwards. Unfortunately this fault can sometimes ruin the heads. The only causes are: dirty heads and/or tape, or damp.

#### (3) Tape wrapped around capstan/pinch wheel

Whether the tape can be saved depends on how much of it is wrapped around the capstan/pinch wheel, but a large section (3-4ft) is normally damaged. Rotating the capstan motor backwards slightly can help to loosen the tape sufficiently for it to be unwrapped. It's sometimes necessary to cut the tape free however. Eject will work normally once the tape is free. Causes of this fault are: dirt on the pinch wheel/capstan; failure of the take-up clutch – this causes the tape to loop and get caught up; and failure of the take-up brake to release properly. If you get this tape tangling problem with a Panasonic NV333, there's a modification (see Fig. 1) which involves turning the white guide fitted to the pinch wheel anticlockwise through 90°.

#### (4) No apparent fault but the tape won't eject

If the tape appears to be fully wound back into the cassette, the eject mechanism itself may be faulty. A common fault on the Ferguson 3V22 (see *Television* October 1981, page 631) is a loose screw. To get the tape out to examine the mechanism it's possible to trip the eject system on the housing, provided this is not faulty. To do this, push the bar forward on Ferguson and Hitachi models (see Fig. 1). In other makes examination of the eject mechanism will usually reveal how it works.

Derek Snelling

Electronically controlled VHS machines usually have a separate loading motor. In this case a tape can be unthreaded manually by turning the motor by hand. Do *not* force it: if it seems to be stiff, this usually means that something is jamming the mechanism and the application of force will only cause damage. With most Panasonic machines you'll find a label underneath on one of the pulleys telling you not to rotate it: any attempt to do so is likely to set all the cams and cogs out of line, so don't try manual unthreading with these machines. Possible faults here are the loading motor and drive circuit.

#### DAMAGED TAPE

If the tape is damaged, the cause is reflected by the type of damage. If the tape is damaged along the edge (not just wavy, which is a sign of wear), the cause could be that the tape is not central on the reels so that it gets damaged by the casing as it leaves the cassette. This can usually be avoided by storing the cassettes upright rather than flat. This type of damage can also be caused by misaligned tape guides or dirt on the guides or capstan. Unless you know that the guides have been touched, it's unlikely that a machine that's previously been working correctly has guide problems. To check the guides, use a torch and mirror: check that the tape is smooth as it passes around the guides. Any wrinkling indicates that the guide is in need of adjustment. Be warned however: adjustment should not be attempted unless you have experience of this sort of thing.

A line along the length of a previously perfect tape can be due to dirt on the guides.

Vertical lines which give rise to sound drop-out on VHS machines, particularly near the beginning of the tape, are caused by the loading arms as they pull the tape from the cassette and are unavoidable.

If there's a loop of tape hanging from the cassette when you remove it, in the case of Betamax machines or VHS machines in the play mode prior to eject, the take-up spool (Betamax) or the supply spool (VHS) is not taking up the slack on eject and the problem should be investigated. Check for belts off or brakes stuck on. In the case of VHS machines in the rewind or fast forward modes prior to eject, check for correct operation of the brakes. Note the modification to Hitachi machines in the VT8000 series for this problem (see *Television* November 1982, page 15).

If the tape is badly damaged, even twisted, in Ferguson 3V29/30 machines, check whether the after load switch is sticking. This keeps the motors running even without a tape in, and inserting a cassette in these circumstances causes damage (see *Television* August 1982, page 519).

# Test Report: Unaohm EP689 Pattern Generator

TV pattern generators fall into two basic categories: miniature and small types costing between say seventy and a hundred pounds, and the all-dancing, all-singing types with prices that range up to around eight hundred pounds. The latter are comprehensive, usually foreign made and offer a wide range of facilities. Of the three I've been able to locate, one is from N. Europe, one is Japanese and the other comes from Italy. Since the first two have price tags approaching £800 and the similar Unaohm is available at about half this figure, I thought I'd investigate it. The EP689 duly arrived and was put through its paces.

#### Features

The EP689 is intended as a workshop instrument. Four basic monochrome patterns are provided: vertical and horizontal lines, a circle, and a composite pattern consisting of a chequerboard, definition gratings (multiburst) and an eight-section grey scale. The first two or three patterns can be superimposed to provide a crosshatch pattern combined with a circle if required. The five colour pat-



The Unaohm EP689 pattern generator.

**TELEVISION MARCH 1983** 

#### Eugene Trundle

terns are: white raster with colour burst; red and blue rasters at 75 per cent saturation and luminosity; standard colour bars at 75 per cent amplitude, 100 per cent saturation; and an "anti-PAL" chroma signal for setting up decoders. The latter consists of a split-field display with chroma signals on the four main phase axes, i.e. + (R – Y), + (B – Y), – (R – Y) and – (B – Y). The standard colour bars also form part of a split-field display, with a central horizontal white bar one third of screen height. On all the colour patterns the burst amplitude can be varied between 0 and 200 per cent of normal, with a switched reference to the 100 per cent (normal) level.

The r.f. output range is very wide, covering the whole of Bands IV and V at u.h.f., the whole of Bands I and III at v.h.f., and reaching down to 36MHz to embrace UK and continental vision intermediate frequencies. The output bands are selected by push-buttons, a calibrated dial with geared drive being provided for tuning. The r.f. output is some 15mV, with four toggle switches providing attenuation from 0-70dB in 10dB steps.

Various signal input and output facilities are available at front panel mounted BNC sockets. Video at  $1V/75\Omega$  level can be injected into the r.f. modulator, or the instrument's own composite video signal (positive- or negative-going) can be extracted at a level of between 0 and 2V,  $75\Omega$ , set by a front panel control. A sync output socket provides reference signals at line, field and colour subcarrier frequencies, selected by a three-position toggle switch. An audio input socket takes a 1V signal for application to the r.f. modulator, working in conjunction with a three-way toggle switch that gives the following options: unmodulated carrier (external modulation possible); no sound carrier; sound carrier internally modulated with a 1kHz note. The instrument is impressive in appearance, with a well laid out front panel. All the r.f. controls are grouped together at the right-hand side, with the BNC r.f. output socket. Pattern selection is by push-buttons, white for monochrome displays, red for colour displays. A coloured inset above the push-buttons indicates the pattern selected by each. Grouped below the pattern selection buttons are the sound, sync and video routing switches, together with the associated sockets – in a position where connecting cables will not get in the way. The carrying handle doubles as a prop/stand when the instrument is in operation.

#### Construction

Inside I found the usual fibreglass panels, two large and one small one. The r.f. department is in a large screened box, a bit reminiscent of the early types of r.f. signal generator – this one is varicap tuned however, with a separately screened diode modulator operating on the final r.f. output. The instrument seems to be well constructed and likely to last. The circuit design is an even mixture of i.c. and discrete component technology, with little use of purpose-designed chips. Transistors are used almost exclusively in the analogue circuit sections, and 74 series i.c.s in the sync and monochrome pattern generator departments. A traditional, perhaps slightly old-fashioned approach, but we've often noticed that in this class of test gear the design does not necessarily follow the latest trends, and there's nothing wrong with that!

#### Workshop Evaluation

Once I'd checked the main parameters and found them up to specification, the EP689 was put into routine bench service. The instrument was found to be easy and convenient to use, and in the main performed well. The crosshatch of  $15 \times 11$  lines results in squares rather than rectangles, which is useful for linearity checks as well as for convergence appraisal - especially when used in conjunction with the centre circle. This display is particularly useful when no broadcast test pattern is available, though I found it rather difficult physically to lock all three buttons in at once. I missed having a dot pattern, though I find that this is not essential, also the absence of the border castellations offered by some generators. The composite monochrome pattern (chequerboard, multiburst and grey scale) provides a check on many aspects of monochrome and luminance performance, including scanning direction. The multiburst grating frequencies are well chosen at 3, 3.5, 4 and 4.5MHz - only a good monochrome set would resolve them all I found.

Coming to the colour patterns, I found that the white, red and blue fields are very satisfactory while the PAL test field worked well for setting up delay line matrixes and demodulation phases in colour decoders. I was a little less happy with the colour-bar pattern. The bars themselves are fine, but the constant presence of the central horizontal white bar is a mixed blessing, especially on scope displays. It's possible to obtain full-height colour bars by internal adjustment, but the changeover cannot be achieved with a single switch as, for instance, with the Philips PM5519 – if done the modification is really a onceonly operation. I would have preferred the final button to have provided a full height colour bar display rather than PAL/NTSC selection (alternating line chroma reversal on/ off).

The r.f. modulator is very good. The complete TV band

coverage caters for Irish and continental standards as well as direct i.f. injection, and with 15mV available I found I was able to get a long way down the i.f. strip towards the detector! The scale calibration accuracy was found to be better than one per cent – good enough to pretune a set to a distant transmitter (given its channel numbers) and be sure that it would be correctly tuned in on arrival, or at least within the a.f.c. capture range. This was proved in practice. The total 70dB attenuation is just sufficient to extinguish all trace of the picture at about  $5\mu V$ , and I soon learnt how sets behave at various attenuation settings. The complete u.h.f. coverage enables one to check a tuner throughout the band in order to find any dead or low-gain spots, and the high r.f. output will force a signal through a half dead tuner for alignment or fault diagnosis. At normal output levels of about 1.5mV (20dB attenuation) there was little spurious r.f. output away from the wanted channel.

A certain amount of vision breakthrough on to the sound signal was noticed on the composite monochrome pattern but not on any other. Vision-on-sound is virtually non-existent.

On then to the external signal facilities. The video output has the useful feature of being available with either polarity, which is handy for direct signal injection, particularly with cable receivers if you have no system frequency input facility. The video input was tested with 1V peak-topeak composite signals, both monochrome and colour, but the result was rather marred by crosstalk from the pattern generator's internal signal; not only this, but crosstalk also occurred from the external video source on normal pattern generator operation until the video input lead was disconnected from the instrument, despite my care in ensuring that the external signal's level and impedance were correct. The crosstalk is particularly noticeable because the external video is not locked to the EP689's sync pulses.

I got clean sound signals on the test set from an external audio source fed via the modulator. The instrument's line sync and colour subcarrier outputs are good, but I found that the field sync output pulses are rather sharp and needle like – to the point where my old oscilloscope could not get a grip on them unless "h.f. sync" was selected. A broader pulse, or preferably a square wave at field rate, would perhaps have been better. The line and field sync pulse outputs are at 5V peak-to-peak, the 4.43MHz subcarrier output being at 0.4V into  $100\Omega$ .

#### Verdict

It's a good instrument with a very professional feel and look. It scores over inexpensive types in the following respects: circle generator; multiburst signal; "anti-PAL" adjustment facilities; comprehensive input/output signal facilities; and in particular the excellent r.f. system, which is one of the best I've come across. It's let down a little by the instruction book, which appears to have been translated literally from the Italian – I had difficulty in keeping a straight face whilst reading it! With a little thought I managed to follow it all however.

None of the criticisms I've made affect the fundamental operation of the unit to any extent, and the current price of £395 plus VAT is very attractive – it's certainly a comprehensive generator for the money. The instrument is available from the UK distributors Advid Electronics, 17A Mill Lane, Welwyn, Hertfordshire AL6 9EU (telephone Welwyn – 0438-832641).

**TELEVISION MARCH 1983** 

258

**Doing our best** 

Les Lawry-Johns

WE haven't been at our best lately. As a matter of fact we often wonder if we'll ever be our cheerful, nothing too much trouble, delve a little deeper selves again.

Look at the trouble we had with Mrs. Groaner's set. We'd sold her this nice Philips 20in. set with the KT3 chassis some eighteen months previously – we've sold many others and haven't had the slightest trouble with any of them. But here was Mrs. Groaner on the phone, moaning her head off because she thought she'd be without it for a few hours and perhaps miss the evening programmes in colour (she had a monochrome portable, but said that wasn't the same). So we nipped up in the afternoon and had a quick look.

There was plenty of h.t. up to the BUW84 chopper transistor but no 129V regulated output. So either the BUW84 was out of order or it was not being switched on for some reason. A quick meter check proved that the BUW84 was capable of working, so there was a fault farther down the line. We whipped the set off its frame and assured Mrs. Groaner that it would be back before the evening's viewing got under way. That didn't suit her. She told me to be quick as she wanted to see Blue Peter. So I rushed.

Back on the bench we decided to start by making a few quick checks before switching on. We scored a bull's eye first time: the upper right line output transistor was shortcircuit and a new BU205 was fitted in no time at all. We then switched on and there was a nasty flash and bang which frightened the life out of me. The dog ran for his life and Honey Bunch appeared.

"What are you doing to Mrs. Groaner's set? Blowing it to bits isn't going to get it back to her by five o'clock like you promised."

I scowled and kicked the dog, who'd come back to find out whether the fireworks were over.

I withdrew the rectifier panel and examined it closely. The 2A mains fuse was shattered and a check revealed that the  $4.7\Omega$  surge limiter resistor R6191 had blown open. "Something must have done that" I diagnosed accurately. But what? Checking the supply line showed no shorts at all, so I assumed there'd been some sort of flashover that wasn't going to reveal itself easily. A new fuse was fitted, and a new  $4.7\Omega$  wirewound. I called out to H.B. "you watch the back of the set and see where the flash occurs", averting my eyes so as not to be frightened again. I switched on and there was another nasty flash and bang.

"It came from here" she said, apparently unperturbed by the explosion. She was pointing to the base of the panel.

So I checked carefully between the panel pins and the socket, but found no signs of a flashover. There followed a good half hour of pure farce, during which time several more fuses and resistors were sacrificed. Finally I started to disconnect various items to make a more thorough check. I eventually discovered that there was a fairly high reverse resistance reading through the BUW84, enough to justify removing it completely. All was then revealed. The plastic envelope was blackened and partially decomposed. Here was the source of the flashover that had alarmed the

#### **TELEVISION MARCH 1983**

dog so much. It was a good job that one of us had kept cool and remained unruffled.

Mrs. Groaner got her set back before five o'clock, and advanced her own theories about the cause of the trouble. It had to be the aerial or the mains lead as the set itself was so new. We managed to escape without too much aggravation, and made our way back hoping that the next few jobs would be a little easier on our nerves. What a hope!

#### A Rank T22A

There on the bench was a Rank T22A, with a note saying that it made a funny noise but didn't do anything else. So we accused the tripler and unhitched it from the line output transformer. Bull's eye! The set started up and the tube heaters glowed. So we fitted a new tripler and confidently switched on. The channel indicator said 7 instead of 1, and a BBC-2 programme appeared. It also appeared whichever selector was touched, and we wondered about that for a while.

We reasoned with ourselves. There'd been no mention of tuning troubles, so this must have happened during or after the tripler trouble. Immediately after, if after. So we made sure we had the tripler connected properly from an earth and diode point of view. The chassis connection is made via R13, so we measured the voltage across this resistor. As its value is  $330\Omega$ , the voltage across it should not have been too high. It was heavily negative, because R13 was open-circuit. The correct reading was obtained when a new resistor was fitted, but the tuner was still keen on BBC-2 and nothing else.

Over to the touch tuning circuit to make some voltage readings. The two chips (SAS580 and SAS590) receive a stabilised 33V supply at pin 16, but the reading we got was only 10V. Since it was the easiest thing to do, we removed the SAS590 from its holder. The 33V line returned to normal and we could now select channels 1-4 via the SAS580, though without the SAS590 channels 5-8 were unobtainable. We were winning however. We didn't have the required chip, but a frantic phone round produced one from Raymondo who was busy stocking up at the time. Whilst waiting for the chip we had a look at the circuit and noted that the 33V supply is obtained in a rather curious way, from -50V pulses which come from the line output transformer (see Fig. 1). This all seemed to prove that the faulty tripler had had something to do with it.

With the new SAS590 in, all channels could be obtained and we felt quite pleased with our efforts. For a while. A very short while.

#### Mr. Croaky and the ITTs

I groaned when I saw who was bringing the next set in. We'd seen Mr. Croaky's ITT CVC9 before. Several times before. The last time had been only a week or so ago. It wasn't the set that worried me, it was Mr. Croaky himself.

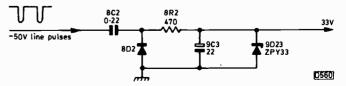


Fig. 1: Circuit used in the Rank T22 chassis to obtain a 33V supply for pin 16 of the touch tuning i.c.s. There's a separate 33V supply for the tuning potentiometers.

Whatever was wrong with the world, Mr. Croaky knew how to put it right. Whatever you did was wrong, and Mr. Croaky knew what you should have done. In short, the sooner you got rid of him the better your nerves would be.

He said that last time there'd been a large gap at the top and bottom of the screen. I'd checked the voltages in the field timebase and found them all in order, and after resoldering all the connections around the PCL805 the height had been restored and no amount of tapping around in this area would make the fault reappear.

Now here he was again, with the same fault. I again checked around the PCL805. Everything was in order. So I tried tapping around at the bottom of the right side line output panel, and found that the fault would come and go almost at will. Making the taps lighter and lighter brought us to the print side of the scan-correction transductor, and resoldering the connections to this produced a lasting cure.

"That's just what I thought it would turn out to be" said Mr. Croaky. "You and your wife should stop smoking you know." He's right but we still do it. We also do a fair bit of drinking, but we didn't tell him about that. How else can you forget about the Mr. Croakies of this world?

We also had a CVC20 that gave us a bad time. Intermittent colour. One tap, it's gone. Another tap and it's back. Whatever part of the decoder panel was touched would either promote the fault or clear it. We eventually gave up trying proper test procedures and resorted to resoldering every joint in the vicinity of the centre section of the panel. It worked and we've had no trouble since.

#### My Brother's TV

You may recall that we mentioned a spot of bother with my brother's G8. The convergence panel continued to

## VCR Clinic

give trouble and he now has a nice new K30 with a 22in. tube and full remote control. It was the only way I could get some peace. I can sleep whilst he plays with the buttons. Just to make sure, I put, an alkaline PP3 in the remote control handset. That'll put off his next visit for an extra year or so. Brotherly love they call it.

#### A Final Moan

A great deal of our working day seems to consist of acting as an unpaid technical adviser. Although my favourite phrase is "I don't know", this strategy seems to have flaws.

As an example, this chap comes in and wants to buy a switch. You ask him what for and he says he wants to run an extra pair of speakers or maybe he wants to fit a master switch to switch off locally his multibank mains supply for his audio separates. You show him a suitable switch, priced at say 50p. How do I fit it? So you draw a diagram for him and he raises all sorts of reasons why his system requires a different layout. You try to accommodate him with a revised drawing. By now about half an hour has elapsed, and you've forgotten the masterstroke you were about to make on the music centre you were half way through repairing.

I know what you'll say. You shouldn't be servicing in the sales area. I've tried the remote approach, secluded in a separate workshop, but the result was even worse. "Les, would you come and explain something to this gentleman. Oh, I forgot you weren't there ..."

So we continue to sort out odd nuts and bolts to suit queer cartridges, draw pretty diagrams for people who won't follow them anyway, and then find at the end of the day that there's precious little on the till roll.

Reports from Steve Beeching, T.Eng. (C.E.I.), Derek Snelling and Michael J. Cousins, T.Eng. (C.E.I.)

#### Ferguson 3V31

We've noticed that not all 3V31s produce a good still picture without any tracking noise. Some batches are very good, others are not so good. If the tracking noise wanders up and down the screen with the VCR in the slow-motion mode, the drum guides need slight adjustment - the drum exit guide possibly about a quarter of a turn clockwise. If the tracking noise remains in the same position, adjustment of the still picture and slow-motion pulses should be carried out in accordance with the instructions in the manual - except that the noise pulse can be extended from 8msec to 11msec. Another check is to select still picture and see where the noise bar is. If it's at the bottom of the screen, rotate the pinch roller gently a few degrees anticlockwise. This should move the bar down the screen. If further noise is then seen at the top the trouble is due to excessive loss of f.m. carrier during the crossover between the heads. This means that the drum should be replaced as it's out of specification on head tip heights. S.B.

#### **JVC HR7200**

An Irish tinker came along with this JVC HR7200 (3V29 to those of you who deal with Ferguson machines). "It won't work son" (me "son"?). "Can you fix it – it's worth a drink." Hmmm.

The head drum didn't rotate and the servo output amplifier chip was getting hotter and hotter. The drum trembled a bit if you pushed it, indicating that some power was being applied though not enough to rotate it – or that the power was being applied to rotate the motor in opposite directions at the same time. These machines use direct drive motors, which have two sections, each covering 180° of rotation. There are two sets of drive coils mounted at 90° and two Hall effect switches to control the switching of the drive coils via the motor drive amplifier.

The most common cause of such a fault is failure of the motor drive output stages, in this particular machine a power i.c. So the chip was changed. Wrong again! A scope was then attached to the motor and it was persuaded to rotate, albeit slowly. Both coil drive waveforms were present and in antiphase, though one was of low level. Outputs were also present from the Hall effect switches, but again one was low and distorted. Unfortunately the only course of action now open was to replace the drum motor, which is of course the lower drum assembly, and then go through the tape path alignment checks. All that for a drink, and these days I don't ... S.B.

#### Colour drop out – Toshiba TVs

This one is about TV sets rather than VCRs, though the problem shows up when the set is used with a VCR. The

symptom is intermittent colour drop out, i.e. very brief instants of monochrome. It occurs with Toshiba sets that use the TA7193P single-chip decoder. The colour-killer reservoir capacitor C506 is connected to pin 20 of this chip and has a value of  $1\mu$ F. It can be discharged very quickly but takes some 150msec to recharge following a colour phase condition that brings the killer into operation. If you encounter this problem, change C506 to  $0.1\mu$ F. The monochrome period will then last for only a few lines rather than three fields. I first came across this design problem some time ago, and have modified several sets to provide the cure. Toshiba seem to wish to ignore it. **S.B.** 

#### Toshiba V9600 – Hum Problem

We've supplied a lot of Toshiba V9600s – it's a very nice machine that doesn't give much trouble. Unfortunately we received some complaints about a faint line moving within the picture, sometimes upwards and sometimes down. At first Andy and I thought it was due to mains hum being picked up by the machine from the mains supply to the TV set – especially as in one case the latter was a Philips G8 with a thyristor power supply. The customer concerned went as far as to say that it was not the VCR as no line could be seen when he used it at his brother's house. As more complaints were received, we realised that a problem was taking shape.

A telephone call to Toshiba brought no guidance, though they confirmed that field reports identifying the symptom had been coming in. Anyway Andy was checking a machine one day prior to despatch and was at last able to see the fault - very clearly. Hum bars, two of them. Not so much bars, more like thin lines. Tuning had an effect, but nothing was apparent when we checked the input to the tuning circuit. We won't go into the details of our long investigation. The outcome was that the interference was found to be on the tuning line and was caused by pick-up from the mains transformer, which is mounted next to the tuning circuits. The cure is to remove the servo timing module to reveal transistor Q008 on the tuner/i.f. panel, then to connect an  $0.1\mu$ F capacitor from the base of this transistor to the tuner metalwork. Q008 is mounted on fairly long legs, so it's possible to tap the capacitor on to the base leg with a small blob of solder and then attach the other lead to the tuner can. S.B.

#### Hitachi VT11

We've had several of the new Hitachi VT11 machines in and six have gone wrong, five with the same fault. The problem with these five was either no luminance or no picture on playback, often intermittent, though recording was unaffected. The fault was due to either CP205 or CP206 in the signals circuit. One of these units is a filter, the other a delay line. To check them they must be removed and then bypassed with a wire link, because the problem is due to an internal leak to earth so that simply bypassing them in situ will not show whether the device is faulty. Apparently the problem also occurred on some 9000 series machines, which have a similar signals circuit. Hitachi comment that modified coils have been fitted to overcome it, and as we experienced the problem only with the first batch of machines it would seem that these "got out" before the new coils started to be fitted. We haven't ourselves had the problem with 9000 series machines.

The fault on the sixth VT11 was no playback, no E-to-E operation and no test signal. This turned out to be due to

the r.f. converter, which is the same as the one used in the 9000 series. It has the test signal and switch built into it, unlike the ones used in the earlier 8000 series. Another dealer tells me that the r.f. converter is a common failing in the 9000 series, though we've known only one fail ourselves. **D.S** 

#### **Hitachi Drum Trouble**

In the April 1982 VCR Clinic I mentioned a VT8500 with a faulty lower drum assembly – the symptom had been a line about a quarter of an inch wide across the centre of the picture. I've just had a similar thing with a new VT9500 – a perfect picture apart from a quarter inch wide line about two inches from the top. Replacing the drum assembly once more cured the fault. **D.S.** 

#### Ferguson 3V23

This fault was present on a brand new 3V23 with the revised (January 1982) mechacon board. When a cassette was offered to the front loader it went in at such a speed it nearly took my hand as well! If play was then selected, the tape was drawn through at such a pace that it seemed faster than fast forward. The link between the cassette and reel motors is the regulator transistor Q1 (X1 on the board, type 2SD313) which turned out to be short-circuit collector to emitter, putting some 22V instead of 12V on the supply to the motor control stages. Luckily nothing else was damaged.

#### Ferguson 3V00

One of these machines came into the workshop recently with the complaint that it "throws out keys". This is usually caused by the mechacon board not receiving one of the sensor inputs, i.e. cassette lamp, take-up spool rotating, etc. On this occasion the pulses from the drum were correct at TP6 on the servo panel (0.6V negativegoing peaks) but the following drum servo i.c. (IC2, AN318) which generates the drum FF pulses was defective.

It's quite common for the drum flywheel to slip down the shaft, producing strange faults. On test the negative peaks of the drum pulses can go as low as 250mV, still producing the 25Hz FF pulses to the mechacon board, but the 1:1 mark-space ratio changes, resulting in incorrect head switching and drum servo problems. M.J.C.

#### **JVC HR7300**

The fault on this machine was no fast forward or rewind. When fast forward was selected the machine would start and then stop. Play, fast forward search and rewind search were perfectly normal, eliminating many of the components in the reel motor control circuit. Understanding the operating sequence enabled us to locate the fault without much difficulty. On selecting fast forward, the reel motor is given a loading command for a second until the fast forward command comes through via D17. This diode was open-circuit. So the motor stopped after loading, removing the reel sensor input to the mechacon board with the result that the machine stopped working. **M.J.C.** 

#### Ferguson 3V22

A customer brought in a 3V22 and commented "there was a puff of smoke in rewind and the machine went

dead". Inspection revealed that the 3.15A fuse had blown, and when we replaced this and tested the machine we found that the fuse blew only when a motor function was selected, not in the E-to-E mode. Resistance checks in the servo department then revealed that the drum drive control transistor X1 was short-circuit collector to emitter.

Replacing X1 solved the fuse blowing, but it was impossible to set up the drum servo. Further checks led us to R80,  $0.6\Omega$ , which is a wire-wound resistor on a coil former. It's in series with X1, acting as the drum current sensor for the servo, and had overheated when X1 failed, developing shorted turns. Replacing R80 and setting up the servo produced a stable picture with a fast lock-in time. M.J.C.

#### Ferguson 3V29/3V30

These machines, being very popular, have been sold and rented in large numbers. Consequently they produce a fair proportion of the VCR faults we encounter. A fault that's occurred on quite a few occasions is an erratic increase in

## Fault Report

#### **Bush Model BC6318**

The customer's complaint with a Bush Model BC6318 – A823A chassis with remote control – was that the sound kept going off. It was possible to restore the sound by tapping the top of the cabinet. We removed the back and prodded around the audio output stage, but couldn't find anything wrong. So the set was taken back to the workshop for a soak test. We then found that when the fault was present the remote control system didn't work either. This was checked and the 18V supply to 8Z1 on the remote receiver panel was found to be missing – due to a dry-joint on the wire from 1Z7 where it connects to the customer control unit. Resoldering this cured the problem – the sound was being muted in the fault condition by the remote receiver muting circuit.

An earlier model fitted with the two-chip Z584 decoder panel suffered from colour drop out, leaving vertical purple and green striations right across the picture. This was traced to a faulty 4 43MHz crystal. M.D.

#### Siemens Model FC365

No colour was the fault on a Siemens Model FC365, and a new decoder panel didn't help matters. The first two chroma amplifier stages are on the i.f. panel however, and on making voltage checks we discovered that the base of the first chroma amplifier transistor V245 was deprived of bias due to C244 ( $10\mu$ F) which smooths the a.c.c. supply being short-circuit. M.D.

#### **Philips KT3 Chassis**

The problem with a set fitted with the Philips KT3 chassis was no red. This wasn't surprising, since the red was switched off at the c.r.t. base. When the switch was turned on, the problem I was confronted with was a heavily red shaded picture with red flyback lines. The three background controls and two drive controls had been adjusted to their end stops by the customer, so I adjusted all these the capstan motor's speed due to the absence of the 126Hz capstan servo sample signal. This fault is due to a weakness in the board design. There's a hole through the left-hand corner of the servo board, and the print for the 126Hz signal from connections 61/2 runs to the right alongside this hole: these tracks are prone to hair-line cracks, hence the absence of the 126Hz signal.

If the print to the left of the hole is cracked another obscure fault occurs – periodic drift due to absence of the drum servo playback reference signal. The cracked print in this case results in the earth connection to IC5 (M54519P) going open-circuit; in consequence a low voltage appears at pin 10 of the servo i.c. (IC3), cutting off the phasing monostable multivibrator in this i.c.

The problem we had with one of these machines was no sound in the E-to-E mode and the function lights showing rewind and audio dub even though there was no tape in the machine. These symptoms led us to suspect the latch i.c. on the mechacon board – IC4, type TMS1025N2LL. A replacement restored the sound and the function indicators to normal. M.J.C.

#### Notes on TV faults from Mick Dutton and George Wilding

to mid-position and started making voltage checks to find the cause of the excessive red.

As I didn't have the circuit with me, I had to compare the voltages in the R, G and B channels. This revealed that the base and emitter voltages of the red output transistor were about 3V high, though everything else seemed right. The semiconductor devices were next checked out of circuit, but still no fault could be found. I finally resorted to comparing the resistance measurements across different components, and this revealed that the feedback resistor R4428 in the red channel was a different value to its opposite numbers. Replacing this cured the problem, and after setting up the grey-scale we'd an excellent picture. A point to note is that Philips' orange paint looks like brown – R4428 appeared to be 560 $\Omega$  but is in fact 56k $\Omega$ .

#### Rank Z718 Chassis

Tuning drift was the problem we had with a Bush Model BC6111 (Z718 chassis). The drift was quite marked, well outside the a.f.c. circuit's pull-in range. The stability of the TAA550 33V regulator i.c. was checked and found to be perfect, but a digital meter connected across the tuning voltage line showed quite a fluctuation. The voltages around the tuning presets were found to be stable, and the problem was eventually traced to dirty plug/socket connections at pin 2 of 9Z1 – the pin carrying the control voltage to the tuner. M.D.

#### **ITT FT110 Chassis**

We've had a couple of capacitor problems recently on sets fitted with the ITT FT110 chassis. On the first set there were red/green convergence errors on the left-hand side of the screen: R651 didn't do anything and R652 had only a limited effect. The problem was that C653  $(0.047\mu F)$  had gone open-circuit.

The level of the B - Y signal in the second set would vary – the fault was very intermittent. Sometimes there was complete loss of the B - Y signal, at others just a slight reduction in the picture's blue content. We found that the voltages around the B – Y emitter-follower T802 would vary when the fault was present, but attempts to make accurate measurements would clear the fault. Use of a hairdryer and can of freezer didn't help, so we had to resort to changing components one by one. The fault cleared when C818 ( $0.022\mu$ F), a coupling capacitor in the delay line matrix circuit, was replaced. It couldn't be faulted on a capacitance tester. M.D.

#### **GEC 20AX Models**

Two GEC sets fitted with the 20AX tube have come our way recently for repair. The complaint with the first one was lack of brightness with no colour. It seemed likely that the problem lay somewhere on the decoder panel, so we started by taking voltage readings here and found that everything was low, including the 12V supply rail. This comes from a three-leg regulator chip (IC502) on the switch-mode power supply panel. There was 20V input to the chip but only 8V output, a replacement curing the fault.

The problem with the second set was that the power supply fuse had blown due to a short-circuit chopper transistor. This was replaced and as no other faults could be found we fitted a new fuse and tried again. Once more we had an open-circuit fuse and dead BU126 transistor. This time we consulted GEC, whose helpful technical adviser suggested that we check R515 in the chopper driver transistor's base bias network as it was becoming a common occurrence for it to go high in value. He was quite right – it had risen from 150k $\Omega$  to nearly 2M $\Omega$ . When this happens the chopper transistor's drive waveform is incorrect and it's turned on for too long, leading to its instant demise. A similar problem can occur with the ITT CVC20 series chassis, which uses a similar chopper circuit. M.D.

#### Körting Hybrid CTVs

The problem we had with a Körting hybrid colour set was sound but only an unmodulated, not too bright raster, the brightness control having no effect. These sets use colour-difference tube drive but are rather unusual in that the luminance drive to the cathodes comes from an emitter-follower transistor. So if this fails to pass current there will be a raster but no luminance. On dropping the hinged chassis the first thing we noticed was that the fusible resistor R608 was open-circuit. Since this is in series with the supply to the luminance output transistor and emitter-follower we had the first clue. A resistance check at its output end produced a low reading to chassis, so all that remained was to find the short. Obvious suspects were the h.t. smoothing electrolytics, but whilst I've often come across dried up or partially dried up h.t. electrolytics I can't recall when I last came across one that was shortcircuit. Low-voltage ones with heavy leaks or shorts yes, but not high-voltage types.

The h.t. line concerned also supplies the chrominance unit, which includes the transistor colour-difference output stages. As this panel plugs in and the whole success of rapid fault location is based on making the minimum number of disconnections we removed it, clearing the short in the process. A careful study of the relevant part of the circuit showed that there's an h.t. decoupler here, C751 (0.047 $\mu$ F), which turned out to be dead short. Replacing this and resoldering the fusible resistor restored normal vision. G.W.

#### **TELEVISION MARCH 1983**

.

next month in

# TELEVISION

#### FREQUENCY COUNTER-TIMER

TV men are being confronted by more and more equipment using digital electronics – VCRs, teletext decoders, advanced tuning/remote control systems, TV games and so on. A useful item when dealing with faults in this type of circuitry is a frequency counter. Next month we present a design for the constructor. It has more features than most commercially available units, is excellent value, easy to build and, being battery operated, is truly portable. Measures frequencies from less than 1Hz to in excess of 1.5GHz with eight digits of resolution and a basic power consumption of less than 10mA. The use of a triplexed LCD display has enabled the wiring to be kept to a minimum. The equipment has many applications outside the TV field.

#### • SERVICING SKANTIC MODULAR CHASSIS

An earlier article dealt with fault-finding in the self-oscillating chopper circuit used in the Skantic 4751/5151/5661 series. This follow-up provides a servicing guide to the other modules in the chassis.

#### MODERN CCTV CAMERA TUBES

The traditional vidicon tube suffers from the disadvantages of low sensitivity and the problem of image burn in. More modern tubes have a doped silicon photosensitive layer that overcomes these problems. An account of the construction, operation and main characteristics of silicon diode array tubes.

#### SERVICING FEATURES

VCR Clinic – the acknowledged source of hints and guidance on VCR servicing; S. Simon on the Thorn 8000A, 8500 and 8800 chassis; simple VCR servicing deals with no fast forward and/or no rewind faults.

#### PLUS ALL THE REGULAR FEATURES

### ORDER YOUR COPY ON THE FORM BELOW:

ΤΟ .....

(Name of Newsagent)

Please reserve/deliver the April issue of TELEVISION (90p), on sale March 16th, and continue every month until further notice. NAME ...... ADDRESS .....

.....

## Junking for Joy

EVERY laboratory and workshop gathers a hoard of disused or defunct equipment that takes up a lot of useful space and gives little in return. Two courses of action are possible: either you throw it all out, or you dismantle the equipment and keep the bits that may be of value. A third possible course is to do nothing about it until the stuff overflows and engulfs you, but let's not indulge in negative thinking. To the professional time is money and to the amateur it's precious, but it's no waste to devote some time to the disposal of junk, thus gaining valuable space and a stock of useful items. It can also be an instructive exercise, particularly for newcomers to electronics.

If you've never done the job, dismantling say a TV set may seem to be a protracted business. This is not so. In about half an hour you can be left with neat piles of resistors, capacitors, coils, transformers, nuts, bolts, brackets, etc. Older cabinets can provide useful timber, woodscrews, clips and so on. If the tube is any good it can be kept for a time, say until it's ten years old, then scrapped. If you don't like your dustbin men put it out intact: otherwise it's judicious to stand it face down, cover it with sacking or other stout material and tap the socket end gently until the air hisses in. This method has proved successful with all sizes of tube over a number of years, and as the tube doesn't disintegrate there's little mess to clear up.

One of the interesting aspects of the dismantling operation is the discovery of inherent faults. It's a bit like doing a post-mortem. As part of his former police duties my brother attended many post-mortems and I recall him saying how often they revealed disorders that had apparently never been reported or recorded. This also applies to electronic equipment. Throughout the years I've discovered many dry or unsoldered joints, incorrect valves, wrong connections, wrongly printed circuits, reverse connected components, open- and short-circuits where they shouldn't be and so on. It's extremely instructive to keep your eyes open when doing this sort of thing, as you learn about things to look for when fault finding on operational equipment.

#### **Component Assessment**

The end products of the dismantling operation – the neat piles of component parts – require sorting out and assessing as to their potential for future use. Some items can be ceremoniously cast out, but others merit further consideration.

**Capacitors:** The casualty rate for these is high. Cracked casings and short or loose leads earn the thumbs down. Electrolytics, even though they may read well enough on test, tend to deteriorate rapidly when not in use and low-voltage types have a short lifetime. Subminiature types also have little left to offer as a rule. Mixed dielectric, polypropylene, polyester, polystyrene, polycarbonate, mica and ceramic varieties, especially those encapsulated in epoxy resin or plastic, usually repay the trouble of being tested. I've a soft spot for the more highly rated types of capacitor such as those that may be salvaged from defunct triplers or line timebase panels. In all cases however it's

#### **Bob Walker**

good practice to derate the nominal working voltages of reclaimed capacitors when considering them for reuse.

**Resistors:** These are generally not worth bothering with, but beginners may want to select certain values. Discard all resistors with short leads and any that are discoloured or have been used in heavy current circuits, e.g. h.t. smoothing resistors and potential dividers, etc. Select resistors of good appearance and accurate values when tested.

**Potentiometers:** Many are well used and have worn tracks. These should be discarded. Volume controls combined with on/off switches fall into this category. Others which are usually adjusted and left alone and don't carry a hefty current can be checked out for reuse. Convergence controls usually lead a hard life and are best discarded.

**Coils:** Generally not worth keeping, but a number of tuning cores of various sizes should be carefully removed and kept for spares. Heavier gauge coils can be used for winding low-voltage transformer secondaries, but enamelled wire is not suitable for reuse as the insulation tends to crack.

**Deflection coils:** These can be thoroughly cleaned and retained with the c.r.t. until it's disposed of as suggested earlier.

**Transformers:** Field and line output transformers can be retained for possible use as spares or test items for similar models. They should be marked with the make and model number of the set from which they've been removed. Audio output transformers are handy to have and if well constructed and insulated can be used as low-voltage mains transformers. Power transformers should be checked for voltage outputs and insulation and have the tags labelled appropriately. Mark them with the set's make and model number and retain them as spares or for other uses.

**Tuners:** V.H.F. types can be discarded unless you are a DX buff. U.H.F. tuners are worth holding on to. Keep them in plastic bags with circuit details and of course the set's make and model number.

Semiconductors: Discard those with short leads. Remove others carefully, using shunts and the minimum application of heat. Test for condition and retain those with satisfactory characteristics.

Valves: The use of valves in domestic electronics has declined greatly, but the best of each type may be worth keeping for a while.

Loudspeakers: A range of sizes and impedances is worth retaining. Examine for free movement, lack of rust and good cone condition, mounting and stability.

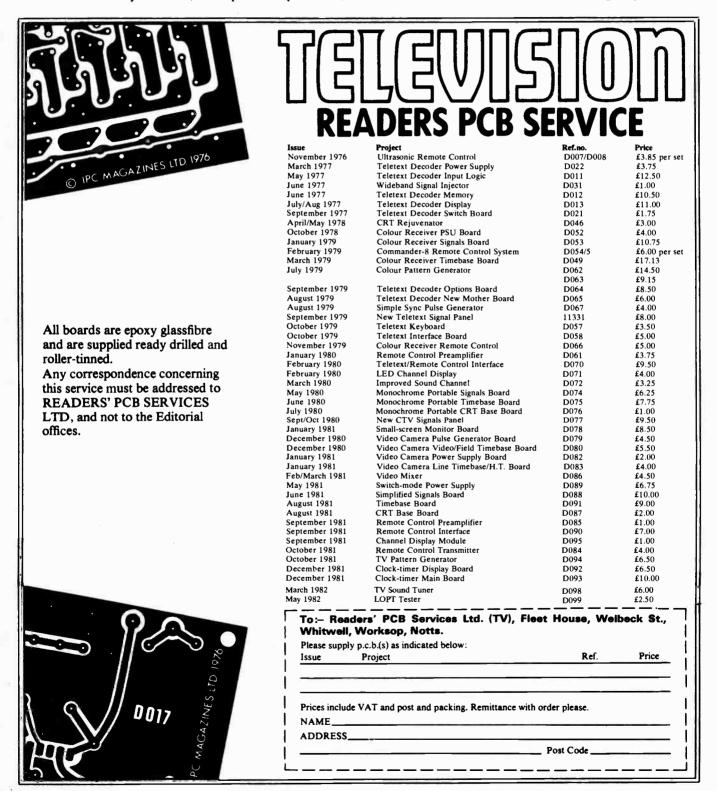
**Other items:** Switches, knobs, plugs and sockets, clamps, clips, nuts and bolts, screws, thermistors, VDRs, tube sockets, e.h.t. caps, delay lines, choke triplers and focus units are useful items that should be retained unless in doubtful condition, with identification where necessary.

**Panels:** Where a set uses self-contained panels or modules it's a matter of discretion whether to keep these intact or to dismantle them. It depends on the age of the set and the likelihood of the units being required as replacements. I.F. panels can sometimes be interchanged with some alterations, and audio amplifiers are capable of other uses. It's also possible to convert part of a TV set for use as a sound only receiver.

So where does the joy come in? To a Scot (and an Aberdonian to boot) like myself there's the joy of being economical. There's also the pleasure, perverse or childish though it may be, of taking things apart. There's the subsequent joy of discovering that your foresight in storing away some scarce item enables you to put right an old piece of equipment for which the parts are no longer available. The real amateur can also derive much pleasure from the instructive aspects of checking out the various assemblies and components and finding out how the passage of time has affected their efficiency. Last but not least is the discovery of faults, both pre- and post-natal, that contributed to the demise of the equipment in question.

One warning – this pastime can become addictive! You can all too easily become prone to gathering up all sorts of abandoned equipment just for the pleasure of taking it to bits. Living in a city where international oil companies are thick on the ground, I've recently been blessed with everything from chargers to oscilloscopes, including intercom sets, emergency transmitter-receivers, etc. which have become surplus to requirements or out-dated. Who's complaining? I enjoy it enormously, but for space reasons must learn to say no at least once in a while.

Ah-hah! – I see that one of the advertisers in the December issue has reintroduced TV bargain parcels...



**TELEVISION MARCH 1983** 

# Service Bureau

Requests for advice in dealing with servicing problems must be accompanied by a £100 postal order (made out to IPC Magazines Ltd.), the query coupon printed below and a stamped addressed envelope. We can deal with only one query at a time. We regret that we cannot supply service sheets nor answer queries over the telephone.

#### ITT CVC5 CHASSIS

There's a good picture for the first quarter of an hour after switching on from cold. The colour then starts to break up from the left-hand side, giving an intermittent green and yellow tone, eventually finishing up as a vertical red and green band about half an inch wide hovering about the centre of an otherwise monochrome picture. Correct colour is restored after about an hour.

This fault is usually due to trouble with the line pulse feed to the decoder. The most common cause is a dry-joint around the line output transformer, either between the transformer and its subpanel or between the latter and the main board.

#### THORN 1500 CHASSIS

The picture is sometimes very noisy, at other times quite acceptable, changing from one extreme to the other for no apparent reason. The aerial connections have been checked and the tuner replaced, and the voltages in the i.f. and a.g.c. stages are all about correct.

If the aerial itself is o.k., check the condition of the tuner gain preset control R74, the connections in the tuner plug/socket P1, and the ceramic capacitor C8  $(0.01\mu F)$  which decouples the emitter of the first i.f. transistor VT4.

#### GRUNDIG 7200

There's a width problem with this set. The raster is in at each side by approximately two inches and is concave. The voltages are o.k. other than those in the EW module. A full raster was obtained by replacing C506, but the replacement failed after only three days.

If replacing C506 cured the problem it's likely that the replacement component was not of the correct type. This capacitor is one of the line output stage tuning capacitors and takes a heavy ripple current – only a Grundig supplied

QUERY COUPON Available until 16th March 1983. One coupon, plus a £1·00 (in. VAT) postal order, must accompany EACH PROBLEM sent in accordance with the notice above. TELEVISION MARCH 1983 component will do. If the trouble persists when a new C506 of the correct type has been fitted, the simplest course would be to obtain an exchange EW module – Grundig operate an inexpensive exchange service.

#### THORN TX10 CHASSIS

The chopper transistor has failed on three occasions, going open-circuit. Some circuits show this as type BU208A, others as type BU208B, and I'm not sure whether I've used the correct replacement.

The latest type recommended by Thorn is the S518T – this is best obtained through a dealer or direct from Thorn. It would be worth replacing the efficiency diode D704 (BY228) and the tuning capacitor C712 ( $0.0105\mu$ F, Thorn special) at the same time. Also check the chopper driver supply decoupler C723 ( $0.22\mu$ F) and the overvoltage trip circuit resistor R810 (150k $\Omega$ ).

#### **REDIFFUSION Mk. III CHASSIS**

This set trips at switch on. The start-up supply is present and the line oscillator operates (waveform checked) but it's difficult to check anything else because of the tripping. The trip thyristor 6THY1 seems to be all right and unloading the line output stage has failed to reveal anything amiss here.

If the flyback thyristor 5THY1 and its parallel diode 5D3 (these may share a common encapsulation) are o.k., concentrate on the power supply panel. Replace 6R3 in the start-up circuit – it will probably be burnt – then check the following items in the regulating thyristor drive circuit: 6R17 (68 $\Omega$ ), the 22V zener diode 6D7, the 6.2V zener diode 6D6 and if necessary transistors 6TR1/2.

#### GEC C2110 SERIES

The problem is a line, composed of dots, the whole width of the picture. This moves from the bottom of the picture to the top and back again. I've tried swapping panels with another set but the problem remains.

The nature of the effect suggests that it's due to continuous arcing or sparking at 50Hz. If the mains wall socket and plug are o.k., suspect the mains switch, the mains filter capacitor C751, the degaussing components (withdraw PL36 to check), the mains input choke L57 and the snubber network components C58/R69 (if fitted). A remote possibility is that the aerial socket is electrically leaky.

#### KORTING 51763 SERIES

The original problem on this hybrid set was no colour. It was traced to the pulse shaping transistor T725 in the decoder. Replacing this restored the colour, but whilst carrying out the repair the colour-killer preset R876 was disturbed. Since readjusting this the colour has been good except that red is now mauve.

This sounds like lack of the B - Y signal, in which case blue will appear desaturated as well. Since the fault developed after the colour-killer was adjusted it's probable that the d.c. levels in the colour-difference output stages are incorrect – the killer works on the TAA630 i.c. which in turn drives the output stages to saturation. There should be 140V, 70V and 120V at the collectors of the B - Y, G - Y and R - Y output transistors respectively, on a colour transmission with the front colour control turned off. Adjust with the three marked presets at the front of the decoder, adjusting the B – Y control first. If the voltages cannot be brought within 20V of the correct figure, the TAA630 is probably faulty.





Each month we provide an interesting case of television servicing to exercise your ingenuity. These are not trick questions but are based on actual practical faults.

What initially looks like a routine repair can sometimes turn into something quite nasty -- when what appears to be a simple thirty minute job develops into a two hour session with the scope, circuit description and goodness knows what else. Dry-joints often provide problems of this sort, but the fault to be described this time turned out to be due to a faulty component.

The patient was a Pye colour set fitted with the wellknown Philips G11 chassis. The service record showed that a replacement TDA2600 field timebase chip had been fitted a few weeks ago, and now here it was on the bench with a blown h.t. fuse and a dead short BU208A line output transistor. As is fairly well known, the line output transistor in this chassis can be killed by internal arcing in the h.t. reservoir electrolytic capacitor C4029. So in went a new one, along with a replacement BU208A and fuse. The set worked at switch on, but there was a slight ripple to the vertical edges of the raster, betraying hum on the h.t. line. Two bulges were present at each side of the picture, so the hum was at 100Hz. Plainly the mains bridge rectifier circuit was behaving itself and the problem was down to the h.t. smoothing. Our first reaction was that the new reservoir capacitor was faulty, but fitting another replacement made no difference to the symptom. Time to get out the scope and the circuit diagram.

The ripple across the reservoir capacitor was found to be normal, as per the manual. The ripple at the h.t. fuse F4037 was excessive however, which would account for

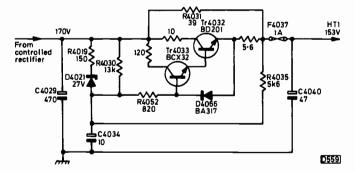


Fig. 1: The h.t. smoothing circuit used in the Philips G11 chassis. C4029 is the h.t. reservoir capacitor. The following circuit consists of an active filter: the potential divider R4030/R4035 with C4034 provide a smoothed bias for the base of Tr4033 which drives the emitter-follower Tr4032.

the symptom. The G11 chassis uses an active h.t. filter circuit, which follows the reservoir capacitor and precedes the fuse (see Fig. 1). Obviously the fault was in this department. The circuit is known to us here as a mufmultiplier: it consists of a pair of transistors, Tr4032/ Tr4033, which provide dynamic smoothing by in effect amplifying the action of the electrolytic capacitor C4034  $(10\mu F)$  in Tr4033's base circuit. Perhaps C4034 was opencircuit? We switched off, hooked another across it, and tried again. There was no change in the ripple on the h.t. line. Leakage in either of the two transistors could be responsible we reasoned, but ohmmeter checks cleared both transistors of suspicion.

Thought was next given to more subtle possibilities. The earthing of both C4029 and C4034 was found to be satisfactory, and a check on the h.t. current flowing through the fuse showed no excessive consumption. Could there be anything funny about the new BU208A? No. The fuse is followed by another electrolytic, C4040 (47 $\mu$ F), which is included to provide decoupling rather than smoothing. The voltage at C4040 was slightly high, and for want of anything better to do we went on to check C4040 itself and then try another BD201 in the Tr4032 position. These slightly reduced the breathing effect on the raster, but by no means cleared it. When the culprit was eventually discovered it seemed likely that the damage had been done at the time of the demise of the original line output transistor or maybe the reservoir capacitor. What did we replace? See next month for the answer.

#### ANSWER TO TEST CASE 242 – page 213 last month –

The problem described last month concerned a fault in the colour recording system in a Ferguson 3V24 VCR – or did it? We found that some recordings made on the machine were marred by unresolved, floating colour, whilst playback of prerecorded tapes was satisfactory. What was happening in fact was that the full-width erase head was not working, so that with a defective recording we were looking at the residual chrominance on the tape from previous recordings! You will recall that recordings were perfectly o.k. provided a new tape was being used. The result of the last test we described – recording a red raster over previously recorded colour bars – was that reasonably recognisable vestiges of the colour-bar formation could be seen behind the red raster.

In cases like this the luminance comes out almost unscathed because of the "erasing" effect of the f.m. signal being recorded. The fault may well have gone undetected with recordings of monochrome programmes in fact. Lack of an erase signal is often betrayed by sound distortion and sound crosstalk from any previous recording – because the oscillator that provides the erase signal also provides the sound recording bias. The 3V24 uses this arrangement, and as the sound was all right it was clear that the oscillator was working but the full-width erase head was not being energised. In fact the head was dry-jointed at its connecting PC panel.

Published on approximately the 22nd of each month by IPC Magazines Limited, King's Reach Tower, Stamford Street, London SE1 9LS. Filmsetting by Trutape Setting Systems, 220-228 Northdown Road, Margate, Kent. Printed in England by The Riverside Press Ltd., Thanet Way, Whitstable, Kent. Distributed by IPC Magazines Ltd., Lavington House, 25 Lavington Street, London SE1 0PF. Sole Agents for Australia and New Zealand – Gordon and Gotch (A/sia) Ltd.; South Africa – Central News Agency Ltd. Subscriptions: Inland £11, overseas (surface mail) £12 per annum, payable to IPC Services, Oakfield House, Perrymount Road, Haywards Heath, Sussex. "Television" is sold subject to the following conditions, namely that it shall not, without the written consent of the Publishers first having been given, be lent, resold, hired out or otherwise disposed by way of Trade at more than the recommended selling price shown on the cover, excluding Eire where the selling price is subject to currency exchange fluctuations and VAT, and that it shall not be lent, resold, hired out or otherwise disposed of in a mutilated condition or in any unauthorised cover by way of Trade or affixed to or as part of any publication or advertising, literary or pictorial matter whatsoever.



For further details contact the following Sole Distributors. Double D. Distributors, 27 Florence Road, Parkstone, Poole. Dorset. Tel: (0202) – 742347

Express T.V. Supplies, 33 Fortescue Lane, Rugeley, Staffs. Tel: (08894) – 77600

K. C. Wholesalers, London. Tel: 01-850 7575 01-858 0356 01-858 3958

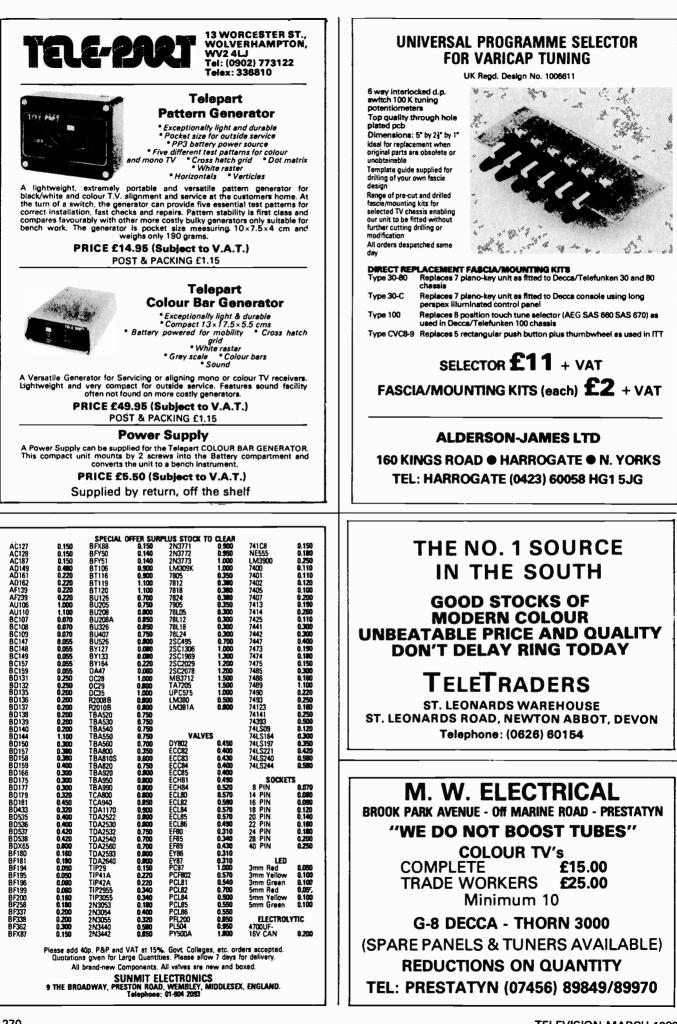
B and E Electronic Supplies, 1 Maurice Road, St. Andrews, Bristol. Tel: (0272) – 48798 Information on **all** other C.R.T.s available on request. Sony, and Hitachi DZB/VLB glass bought. P. E. Tubes (Northern Ireland Ltd) Artillery Road, Coleraine, Co Londonderry. Tel: (0265) – 3397

Torbay Tubes, 2A Barton Hill Road, Barton Industries, Torquay, Devon. Tel: (0803) – 33035

T.S.R. Vacuonics Ltd., Tom Stewart Lane, St. Andrews, Fife, Scotland. Tel: (0334) – 74035

Radio Supplies (Components Ltd) P.O. Box 27, 39 Whitby Street, Hartlepool, Cleveland. Tel: (0429) – 68002 – 75750

	IV SPECIA			
You wo these BTC	<b>C ba</b>	h <b>rg</b> inter telev	iewing boom	s!
Brighten your winter pro	ofits with be	tter sets fi	rom BTÇ.	
DECCA BFD 30 TELPRO KORTING PYE 697. GEL 2040	HYBRIDS UNTESTED SINGLES FIVES TENS	£15.00 £12.00 £9.00	<b>WORKING</b> SINGLES FIVES TENS	£25.00 £20.00 £18.00
COLOUR PHILIPS G8's 2-CHIP BUSH/MURPHY GEC 2110,8500	SOLID ST UNTESTED SINGLES	<b>ATES</b> £25.00	WORKING SINGLES	£35.00
GEO 2110 8000	FIVES	£20.00	FIVES	£30.00
3500 VARICAPS P/BUTTON HITACHI'S 18" PHILIPS 1-CHIP BUSH/MURPHY THORN 3000, THORN 8000 18" PYE'S ROTARY JAPS LATERS SETS i.e. THORN 9000 TOUCH TUNE SETS	TENS <b>UNTESTED</b> SINGLES FIVES TENS	£18.00 £20.00 £18.00 £15.00	TENS <b>WORKING</b> SINGLES FIVES TENS	£28.00 £30.00 £28.00 £25.00
LATERS SETS i.e. THORN 9000 TOUCH TUNE SETS ETC. NONO SINGLE STANDARD MONO IN BATCHES OF 20 @ 54	UNTESTED SINGLES FIVES TENS	£35.00 £32.00 £30.00	WORKING SINGLES FIVES TENS	£45.00 £42.00 £40.00
	DO EACH		PLE NOT VAT OF	ASE E 15% NALI
0274~	-300	018		ES
CASH & CARRY SPECIAL SERVICE TO THE TRADE OR ASK ABOUT SPECIAL DELIVERIES ON LARGE QU	JANTITIES.	9.00-	NING TIMES 12.00/1.00-5.4 SE 4.30 SAT	5
BRIARWOODTR	ADIN	<b>IGC</b>	OMPA	NY
THORNTON RD. HORNTON RD. HEREINISRO HEREINIS HER			BTC TRADING COM	
Not to scale		GRAMS MIL ADFORD B	L, SUMMERV D7 1NH	LLE ROAD



#### **TWO NEW BOOKS QUESTIONS AND ANSWERS ON** COLOUR TELEVISION 3rd Edition The Basics of Colour TV Explained by E Trundle How does a colour television receiver work? How is a colour set adjusted? What type of aerial is required for colour reception? A simple practical account of colour television transmission and reception for the enthusiast, technician and service engineer. 0 408 01305 2 144 pages £2.50 **BEGINNER'S GUIDE TO TELEVISION** 6th Edition Gordon J King Revised by E Trundle Assumes no previous knowledge Non-mathematical, readable introduction Beginner's Guide to Television is an introduction to the techniques and equipment used in modern television broadcasting, recording and reception. 0 408 01215 3 232 pages £4.35 ORDER NOW from your local Bookseller. In case of 3/83 difficulty send cheque/PO with order to Shirley Godden at ≥ ewnes Technical Books an imprint of Butterworths Borough Green, Sevenoaks, Kent TN15 8PH Please allow 28 days for delivery **TV LINE OUTPUT TRANSFORMERS** FAST RETURN OF POST SERVICE INDESIT RANK BUSH MURPHY 20FGB 24FGB mono Z146 A640 A774 A816 A792 A793 KB-ITT VC200 VC205 VC207 A823 A823b A823av colour CVC5 CVC7 CVC8 CVC9 colour 1700 2001 2020 2401 DECCA CVC20 CVC30 CVC32 series colour MS2000 MS2400 2404 2420 2424 mono COLOUR CS1730 1733 '30' series BRADFORD colour PHILIPS 170 series dual std mono G8 series CS1830 1835 80 100 series colour 210 300 series mono **G9** series **REWIND SERVICE** available for most continental types i.e. PYE 169-173-569-368 Cuba, Skantic, Luxor, Korting, Tyne, Berry, EKCO RV 305 769 725-741 chassis K80 £12. Old Lopt required. **THORN** 1600 WALTHAM 125 G.E.C. WINDINGS 2000 to 2064 dual std mono **RANK BUSH MURPHY** 2047 to 2105 Colour hybrid quadrupler type DUAL STD hybrid colour T20a T22 Z719 Z722 Pry & Sec ..... £6.00 SINGLE STD hybrid colour Z718 series primary ...... £6.00 **PRICES INCLUDE ULTRA THORN** 1690 1691 EHT overwind......£7.00 P. & P. & 15% VAT 1590 overwind ..... - £5.00 1615 winding .. £7.50 COLOURLOPTS PHILIPS G6 EHT (exchange basis only) ..... £8.00 £9.00 G6 primary ..... £6.00 PYE MONOLOPTS 691 to 697 EHT overwind ..... £4.00 £8.00 691 to 697 primary ......£5.00 All lopts and windings are new and guaranteed Open Mon.-Fri. 9 to 5.30 pm Allow 1-2 days for delivery. S.A.E. all enquiries For orders placed at the post office **Trans** Barclaycard and PAPWORTH

Access welcome

VISA

01-540 3955

casn 506 4856

## N.J. ELECTRONICS

UNITS 82/83/84, STORTFORTH LANE TRADING ESTATE. HASLAND, CHESTERFIELD S41 OSN. (Please note new address)

PUSH BUTTON UNITS		LOTXs	
Decca 30 6 button	£6.10	RRI 774 Mono	£11.50
GEC 2110	£8.40	RRI T20/22	£11.95
GEC 2112 7 button	£13.10	T20 Winding	£8.20
GEC 2136/2137	£8.35	Thorn 1590/91	£9.70
ITT CVC5	£10.50	Thorn 1615	£9.20
ITT CVC8	£14.00	Thorn 1690/91	£8.45
G8 Square (early)	£12.50	Skantic	£13.80
Pye 713 4 button	£9.15		
Pye Chelsea	£12.98	EHT TRAYS	
RRI 823 4 button	£8.75	Decca 80	£5.95
RRI 823 6 button	£9.45	Decca 100	£6.00
RRI Z718 6 button	£9.90	GEC 2110	£6.00
		GEC 20AX	£6.70
LOTXs		Grundig 5011	£6.10
Autovox	£9.75	ITT CVC5	£6.00
Decca 1700	£9.80	ITT CVC20	£5.95
Decca 1730	£9.50	ITT CVC45	£6.50
Decca 2230	£8.30	Korting 90 Deg.	£7.22
Decca 80	£7.20	Philips KT3	£6.00
Decca 100	£7.50	Philips 520	£6.50
GEC 20AX	£12.00	Philips 550	£6.50
Grundig 1500	£13.70	TVs	
Grundig 5011	£11.50	We have a number of	of fully re-
ITT CVC32	£8.50	conditioned TVs for s	
ITT CVC40	£12.50	conditioned i vo tor sure	
ITT CVC45	£8.50	Please telephone for details on:	
Philips G8	£7.80		
Philips G9	£9.00	11.30 am or 2.00-4	
Philips 210	£9.50	Add 65p postage + 1	-
		Aug oop postage + 1	370 VAL

#### AGENTS REQUIRED ... Agents required to work

on a self employed basis selling components. High rates of commission. Write for details stating experience.



#### **USING YOUR SPARE TIME PROFITABLY?**

If not, you're losing money. Money that you could be making by selling used If not, you're losing money. Money that you could be making by selling used colour televisions from home in the evenings. In fact, provided you start correctly and know exactly how to operate, you can easily earn a substantial CASH INCOME with a starting capital of less than £20. Our new unique publication "How to Deal Successfully in Used Colour Televisions" enables you to follow in the footsteps of many experts who have a great deal of combined experience in this lucrative home business, and who have 'pooled' their knowledge to help you. After all, to follow the advice of someone who has travelled the ground before you, is to be given the best possible start. And the hundreds of valuable trade secrets, hints, tips and suggestions in the guide show exactly how anyone of average intelligence can succeed immediately.

Every aspect, from securing the first television right through to rapid expansion of sales, is covered with the detailed knowledge of experts to ensure certain success. Indexed information on almost all makes of television is presented in clear tabular form, describing performance, renability, price and service. In particular, the tips on expanding the business are very practical, and are almost automatic when put into practice. Pages of unique advice on advertising ensure that maximum sales are secured, and sources of supply are described in detail - for both televisions and new/used spares. Monochrome sets are also covered, as are 'invisible" cabinet repairs. Plus FREE on-going advice and FREE regular updating service.

You can start tomorrow – but you'll need our guide. The latest big illustrated edition is out now, and costs just  $\pounds 4.95$  – a small price to pay for financial independence!

ORDER	TODAY	FROM:
-------	-------	-------

GLOBUS INDUSTRIES LTD., UNIT 18, DARLEY ABBEY MILLS, DERBY

To: Globue Industries Ltd., Unit 18, Darley Abbey Mills, Derb w to Deal Successfully in Used Colour Televisions ease send by return post " I enclose cheque/p.o. for £4.95.

NAME	
ADDRESS	

**TELEVISION MARCH 1983** 

TRANSFORMERS

80 Merton High Street

London SW191BE

## THE BEST TV BARGAINS IN THE SOUTH

DECCA BRADFORDS	5 for £75 (Varicaps also)
PHILIPS G8's	5 for £60
Plenty of refurb-working	sets from £35
THORN 8-8K5	5 for £100
R.B.M. twin chip	5 for £95
G.E.C. 2040 most workin	
THORN 3-3K5	5 for £100

Special discount offers on large orders

G.E.C. Solid State 5 for £100 Mono's, 1500s etc. all at £3 in batches of 10, £5 singles. Virtually every known make in stock inc. Japanese at give away prices.

All prices subject to 15% V.A.T.

EXPORT SPECIALISTS - 1000s SETS AVAILABLE EVERY WEEK - OPEN 7 DAYS

Bulk Shipments catered for

#### **COLOUR T.V. & MUSIC CENTRE**

Old Mixon Trading Estate, Winterstoke Road, Weston Super Mare, Avon. Tel: 0934 413537.



## CENTREVISION NO. 1 IN WALES

9000 Sa Ft 2000 + CTV ★ MITSUBISHI CTV £22 ★ KORTING 22-26 CTV £14 + VAT ★ HITACHI CTV FROM £28 + VAT ★ THORN 9000 20" £60 + VAT

- ★ RANK Z719-Z718-T20 VARIOUS PRICES
- ★ TOP MAKES IN GRADED STOCK
- ★ GEC SOLID STATE FROM £28 + VAT
- ★ THE TRADE SAY THE BEST QUALITY SETS ON THE MARKET TODAY

★ BULK TERMS TO OTHER WHOLESALERS

ALSO VIDEO IN STOCK DONT DELAY PHONE TODAY 0222-44754 **CENTREVISION HOUSE.** SLOPER ROAD. CARDIFF CF1 8AB.

## **COLOUR SETS GALORE**

Hundreds in Stock. From £20. Guaranteed Complete. Mono's and non-complete sets from £3. Most makes available. QUALITY COLOUR TUBES Reconditioned and used tubes. From £10 Guaranteed.

Don't delay, ring today.

ALPHA TUBES (DUNSTABLE) 53 Lowther Road, Dunstable. Tel. (0582) 68934

TRADE

## MAIL ORDER ADVERTISING

British Code of Advertising Practice Advertisements in this publication are required to conform to the British Code of Advertising Practice. In respect of mail order advertisements where money is paid in advance, the code requires advertisers to fulfill orders within 28 days, unless a longer delivery period is stated. Where goods are returned undamaged within seven days, the purchaser's money must be refunded. Please retain proof of postage/despatch, as this may be needed.

Mail Order Protection Scheme

- Mail Order Protection Scheme If you order goods from Mail Order advertisements in this magazine and pay by post in ad-vance of delivery. Television will consider you for compensation if the Advertiser should become insolvent or bankrupt, provided: (1) You have not received the goods or had your money returned; and (2) You write to the Publisher of Television summarising the situation not earlier than 28 days from the day you sent your order and nor later than two months from that day. Please do not wait until the last moment to inform us. When you write, we will tell you how to make your claim and what evidence of payment is required. We guarantee to meet claims from readers made in accordance with the above procedure as soon as possible after the Advertiser has been declared bankrupt or insolvent. This guarantee cover only advance payment is min in direct response to an advertisement

This guarantee covers only advance payment sent in direct response to an advertisement This guarantee covers only advance payment sent in direct response to an advertisement this magazine not, for example, payment made in response to catalogues etc., received as a sult of answering such advertisements. Classified advertisements are excluded."

### **TOP TWENTY T.V. SPARES**

1.	Philips G8 LOPTX (genuine Philips)	£7.50
2.	Decca 30 Series LOPTX (genuine Decca)	£7.00
3.	Decca 100 Series LOPTX (genuine Decca)	£6.50
	ITT CVC 25/30/32 LOPTX (genuine ITT)	£7.00
	Pye 713/725/731 Vis Gain Module	£6.50
υ.	(replaces expensive 212-27327)	20.00
6.	5 × Universal Aerial Socket Kit	£5.50
	(replaces most UK and Continental skts)	
7.	10 × BU208	£7.50
8.	10 × BU208A	£8.50
9.	10 × BT106	£8.50
10.	Pye 725/731 EHT Tray	£3.00
11.	Decca 1730/1830 Doubler	£2.00
12.	Decca 80 Series EHT Tray	£3.00
13.	GEC 2040 (Hybrid) EHT Tray	£3.00
14.	Thorn 1500 (3 Stick) EHT Tray	£3.00
	Thorn 1500 (5 Stick) EHT Tray	£3.50
	Thorn 8000 Doubler	£2.00
	Thorn 1400 EHT Tray	£2.00
	Thorn 3000/3500 EHT Tray	£4.00
	Philips G9 EHT Tray	£3.50
	ITT Universal EHT Tray	£5.25
All c	omponents are A1 quality from prime manufactur	ers, and

are dispatched by post same day as order received together with any refund due. All goods should be delivered within 4 working days.

Please add 15% VAT and 90p P & P OUICK SAVE T.V. SPARES, Muxton House, Muxton, Telford, Salop.

> REG. OFFICE ONLY CALLERS STRICTLY BY APPOINTMENT UK ONLY



#### TELEVISION TUBE SHOP LTD BRAND NEW TUBES AT CUT PRICES

A31-19W/20W19.95	230DB4CT468	
A31-120W/300W17.95	240DB4/240AB4A	
A31-410/510W17.95	CT507 equiv	21.95
A34-100W/510W18.50	310DGB4/DMB4	23.00
A34-514W24.25	310EUB4	
A38-160W/170W17.50	310EUB4A	18.50
A44-120W/R <b>25.00</b>	310EYB4	
A50-120W/R19.00	310FXB4	
•	310GNB4A	
A61-120W/R21.00	310HCB4	
9AGP4£21.82	340AB4	
<u>190AB4/C4</u> <b>23.00</b>	340AYB4	<b>30.0</b> 0
	340AXB4	
Some Rebuilt Japanese	340RB4/CB4	
& European Types	340AHB4	26.00
Available from	RIGONDA 6"	14.00
£14.00 + VAT £2.10		
	R TUBES	
(NEW & MULLARD		*
12VARP22£62.50	A56-120X	£54.00
	A56-410X	

1 Z V AINI ZZ	- AJU-120A	
330AB22 <b>73.50</b>	A56-410X	64.00
A44-271X60.00	A56-500X/510X	63.00
A47-342X61.00	A63-120X	63.00
A47-343X	A66-120X	65.00
A49-191X	A66-140X/410X	70.50
A51-161X70.00	A66-500X/510X	65.00
A51-220X	A67-120X	65.00
A51-500X/510X64.50	A67-140X/200X	69.50
A51-570X73.00	A67-150X	75.00

\*Old Bulb Required for 110° Colorex \* ADD 15% VAT TO ALL THE ABOVE PRICES. ALL TUBES TESTED BEFORE SALE & FULLY GUARANTEED TELEVISION TUBE SHOP LTD 52 BATTERSEA BRIDGE RD., LONDON, SW11. Tel. 228 6859/223 5088 CARRIAGE: Mono £3, Colour £10.

## Switch to the biggest wholesaler of quality late model used TV's

- Thousands of Quality Sets always in stock
- Colour/Mono/VCR's and Audios available
- Murphy/Pye/Philips/Sony/National Panasonic and other big names

 $\bullet$  We are big – we buy in bulk – we offer you the keenest prices

- Cash and Carry or we will deliver
- New and used stands always in stock



**TELEVISION MARCH 1983** 

"TUBE
<b>REPLACEMENTS</b> "
OFFER SPECIAL TRIAL PRICES
"WELLVIEW" EXCHANGE COLOUR A44-271X £24
A47-342X <b>£24</b> A47-343X <b>£26</b>
A49-120X <b>£24</b> A51-110X <b>£24</b>
A51-110LF         £26           A55-14X         £28           A56-120X         £28
A63-120X £33 A66-120X £33
A66-140X £33 A67-120X £33
A67-150X £33 If no exchange glass £4 extra
"WELLVIEW" EXCHANGE MONO A44-120 WR £11
A47-26 WR <b>£12</b> A50-120 WR <b>£11</b>
A59-120 WR £12.50 A61-120 WR £13.50
A31-300 NEW £15 A34-100-510 NEW £16
If no exchange glass £1 extra All above plus VAT @ 15%.
Carriage £5.00 inc. VAT. ALL TUBES 18 MONTHS
GUARANTEE
COLOUR SETS Complete G8's and Pye CT200's £15 +
VAT. Others from £10.
ALSO YOUR VALVE SUPPLIER NEW AND BOXED
(inclusive of VAT) DY802=74p ECC8164p EF183=78p
EF184=64p ECC82=64p PCF802=98p PCL82=78p PCL84=92p PCL805=97p
PFL200=£1.15 PCL86=.97p PL504=£1.38 PY800=70p PL508=£1.92 PY88=70p PY500A=£1.82
NEWSFLASH PL509-19 £5 inc. VAT
Postage and Packing 10p per valve. All orders over £10 Free of charge.
Camping – Self sufficiency – Emergencies Be prepared!
24v transistor fluorescent ballast units will run
2×4ft tubes and draw under 2 amps (Philips) £5 each + 75p VAT, p&p 70.
Dynamo torches complete with spare bulb. You need never buy torch batteries again. 2 for £5 inc. VAT, p&p 50p.
Allow up to 14 days for delivery.
TUBE REPLACEMENTS
Unit No. 1, Monmouth St.,
Bridgwater, Somerset. Tel. 0278 425690-722816

## **COLOUR TV SETS**

WORKING	£40.00
	£30.00
,,	£40.00
	£40.00
,,	£30.00
	£30.00
,,	£35.00
"	£35.00
	£35.00
	" " " " " " " " " " " " " " " " " " "

Many others including Mono Japanese non workers in most types available at low prices. All prices subject to V.A.T. at 15%.

#### QUANTITY DISCOUNTS DELIVERY BY ARRANGEMENT PANELS, STANDS, AERIALS, EX EQUIPMENT TUBES AVAILABLE.

## **REBUILT TUBES**

2 YEAR GUARANTEE. DELIVERY £5.00 U.K. MAINLAND. NO EXCHANGE GLASS REQUIRED ON DELTA TYPES.

### **SOUTHBRIDGE TV CENTRE**

120 Selhurst Road, London SE25 6LL. Tel: 01-771 3535.



If you see an advertisement in the press, in print, on posters or a cinema commercial which you find unacceptable, write to us at the address below. (TV and radio commercials are dealt with by the I.B.A.)

#### The Advertising Standards Authority. If an advertisement is wrong, we're here to put it right.

ASA Ltd., Brook House, Torrington Place, London WC1E 7HN.

### SOUTHERN IRELAND DEALERS

Ferguson 3C02-3C27, Bush 6022/7022, Philips G8, Ex-rental colour sets working from £95, black and white £25. Cabinets expertly polished. Delivery arranged.

#### COLOURAMA LTD., Indus House, Kylemore Road, Dublin 10 (One First Indust)

Dublin 10. (Opp. Fiat Ireland.) Ex E.D.L

Telephone Orders: Dublin 213492 before 10.30 a.m.

**TELEVISION MARCH 1983** 

LONDON'S LARGEST TELEVISION WHOLESALER ... with over  $4\frac{1}{2}$  thousand sq. feet. "TELEMANN" 8-10 RHODA STREET, (Off Bethnal Green Road) LONDON E.2. FREE CAR PARK TEL: 01-739 2707 ALL MAKES IN STOCK AND GUARANTEED PYE 22" COLOUR FROM £7.50 PHILIPS 22" G8 (Teak cabinet) PARCEL OF TEN £12 MONO DUAL STANDARD £2 - SINGLE STANDARD £5 FREE DELIVERY TO THE LONDON AREA! **TELEPHONE 01-739 2707 - NOW!** A.B.C. ELECTRONICS Rear of 20, HANKINSON ROAD, WINTON, BOURNEMOUTH. TEL: 519542 **TRADE TV's BEST PRICES** Colour From £12.00 + VAT B&W From **£2.00** + VAT **DISCOUNT ON QUANTITIES** 

ALL MAKES – ALL SIZES – ALL COMPLETE CALL IN OR RING FOR COMPETITIVE QUOTE FULLY REFURBISHED SETS AVAILABLE + DELIVERY SERVICE

## APOLLO

HIGH TEMPERATURE PUMPED COLOUR TUBES Fast Mail Order service to any part G.B. Delivery 2-3 days. Just phone for a quotation. Delivery Manchester area free same day. Two year guarantee. Fitting while you wait or in your home £20 extra. Also PIL types & Toshiba.

18	A47 - 342×343×	£37.00
19	A49 - 120×/192×	£37.00
20'	A51 – 220×/110×	£38.00
22	A56 –120×/123×/140×	£38.00
25'	A63 - 120×	£39.00
26	A66 – 120×A67 – 120×/140×/150	£39.00
22 <sup>.</sup> de	Bush all transistor colour TV's fully servi livery or with (new tube guaranteed 2 year Philips Video Spares Available.	iced <b>£59</b> inc. s) <b>£89</b> .
	061 799 0854 24 hour answering se	rvice.

43 Clarke Cres, Little Hulton, Nr. Manchester M28 6XM.

EMO – EUROSONIC – GRUNDIG – TELETON + ALL BRITISH MAKES ETC., ETC. • ALL SPARES READILY AVAILABLE • IMMEDIATE CREDIT AVAILABLE ---TRADE ONLY If you are a trader simply phone for the part you require and we will send it – no quibble – no hold up for status check. Satisfy us over the phone that you are a trader and we will supply almost any TV component by return "off the shelf". e.g. LOPTX – EHT trays – droppers – OSC coils – switches – cans - smoothers – I.C.'s, etc. etc. YOU CAN BE 95% SURE WE CAN SUPPLY ANY TV COMPONENT BY RETURN IF YOU NEED SPARES FAST – RING NOW! Access AND BARCLAYCARD ACCEPTED. Applies to U.K. only. THE TELECENTRE, WORCESTER ST., WOLVERHAMPTON (0902) 773122

1983 PRICE LIST
DISPLAY ELECTRONICS
GOLD LABEL COLOUR TUBES
2 YEAR GUARANTEE
90° up to 19" <b>£33</b> 90° up to 22" <b>£36</b> 90° up to 26" <b>£39</b> The above prices are for standard 38mm Delta Gun Types. Add £3 Gun surcharge for 20AX Types. Other in-line & P.I.L. Types, prices on application.
GOLD LABEL MONO TUBES 2 YEAR GUARANTEE
19"/20" <b>£12</b> 23"/24" <b>£14</b>
GREEN LABEL COLOUR TUBES
12 MONTHS GUARANTEE
90° up to 19 <sup>°</sup> <b>£28</b> 90° up to 22″ <b>£31</b> 90° up to 26″ <b>£34</b>
Green Label Prices apply only to stan- dard 38mm Delta Gun Types. They will be of particular interest to customers refurbishing ex-rental sets.
BUDGET CORNER
Buy any 5 mixed types take 20% discount.
Buy any 3 mixed types take 10% discount.
Budget prices apply only to colour tubes. The mix can include Gold & Green Label Types if required.
PRICES EXCLUDE V.A.T.
CALLERS WELCOME
Late night Thursdays until 8 p.m. Saturdays until Midday
N.B. Customers intending to collect orders are requested to telephone in advance:- even popular types may be out of stock for short periods.
UNIT 1 SWAN WHARF WATERLOO ROAD UXBRIDGE MIDDLESEX
Telephone: UXBRIDGE 55800

1 L

¢



**TELEVISION MARCH 1983** 

## SERVICE PAG

#### WANTED

## WANTED

Modern Colour TV's and Videos.

Any quantity.

Top Prices Paid.

### Tel. Mr. Spence Manchester 061-224 4172

10 am till 8 pm. Monday to Friday.

#### WANTED

Remote Control Colour T.V.'s Also small colour portables Regular supplies required Top prices paid

**Bebington TV** 

5

L

es paid Contact: 576 Old Chester Rd. Merseyside Telephone: 051-645-1666

WANTED NEW VALES; PL802 & all CTV types, PX4/25, any type considered. State quantity, details, price required. SAE. M. Billington, 23, Irwin Drive, Horsham, RH12 1NL.

WANTED OSCILLOSCOPE 10mz single or duel up to £100 in good condition. Box No. 174.

MANUAL/CIRCUIT WANTED. Hunts capacitance resistance analyser type. CRB serial 1213. 67, Osborne Gardens, Herne Bay.

rectly addressed to the advertiser. This will assist advertis ers in processing and despatching orders with

When replying to Televi-

sion Classified Adver-

tisements please ensure

(A) That you have clearly

ments.

remittance.

(B) That

stated your require-

That you have enclosed the right

(C) That your name and address is written in

block capitals, and (D) That your letter is cor-

the minimum of delay.

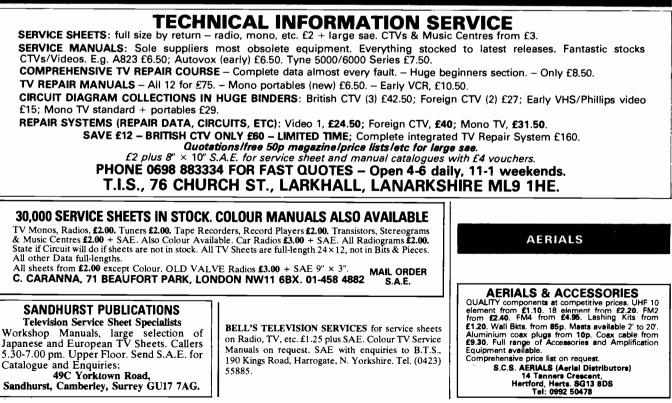
WANTED Service Manual/Copy for Hartley CT436 oscilloscope. All costs met. Sudbury 74179.

PERSONAL

A PAKISTANI Television Technician/Service Engineer is very interested in seeking any job in U.K. or in other countries or in Middle East. 21, practical experience. Please contact advertiser Post Box 106, Mirpur Khas, Pakistan,

**EXPERIENCED TELEVISION ENGINEER** required for part-time work, Bristol area, Telephone Almondsbury 614136.

#### SERVICE SHEETS



#### SANDHURST PUBLICATIONS

**Television Service Sheet Specialists** Workshop Manuals, large selection of Japanese and European TV Sheets. Callers 5.30-7.00 pm. Upper Floor. Send S.A.E. for Catalogue and Enquiries: 49C Yorktown Road,

Sandhurst, Camberley, Surrey GU17 7AG.

**TELEVISION MARCH 1983** 

BELL'S TELEVISION SERVICES for service sheets on Radio, TV, etc. £1.25 plus SAE. Colour TV Service Manuals on request. SAE with enquiries to B.T.S., 190 Kings Road, Harrogate, N. Yorkshire. Tel. (0423) 55885

#### FOR SALE

THORN 2000 chassis complete untested offers? G.E.C. 4022H stereo working, no speakers £25. 021-360 7208

REGUNNED A1 TUBES 22" £25.00. Mono £11. PIL in stock. Ring first 021-773 8181, seven days till 8 pm.

#### SPECIAL CLEARANCE

Colour TV's, Good working order £25 each, any quantities, most makes and sizes available. Complete non-workers £10 each. Mono sets £2 each. Spare parts available

> Tel. (0203) 714213 or (041) 221 2146.

#### MISCELLANEOUS

BURGLAR ALARM EQUIPMENT. Latest discount catalogue out now. Phone C.W.A.S. ALARM 0274 682674.

#### VIDEO CAMERA **FULLY INTERLACED**

Only  $3'' \times 3'' \times 6''$ , better than 450 line resolusion, including 16mm lens. Only £160 inc p&p. 24'' Monitor £190 plus delivery.

I.T.S., 97 Marton Drive, Blackpool, Lancs. Tel: 0253 65089

#### T.V. Repair **Tool Kits**



- T.V.L. 47×38×10cm. 4 X Nutspinners B.A., 5', 4" screwdrivers, inspection mirror, 5' cutters & pliers, soldering iron, 6' crosspoint, large comp box. With tools £62.00. Without tools £36.00 plus comp box.
   T.V.M. 43×32×9cm. 4 X Nutspinners metric, 6'', 2'' crosspoints, 5'' cutters and pliers, 4'', 6'' screwdrivers, comp box. With tools £41.00.
   T.V.M. vith 3 X Nutspinners metric and neon tester. With tools £31.00. Without tools £28.00 plus comp box.

- Will tools 131.00. Writhout tools 120.00 proceedings box.
   T.V.S. 39×28×7cm. (Ideal for I.Cs.) small round and snipe nose pliers, small cutters, 4", 21" screw-drivers, 4" 22" crosspoints, mini soldering iron, inspection mirror. With tools only 149.00. PLEASE ADD £2.50 p&p. (Money refunded if disatisfied.)
- KITRONICS, 7 The Meadows, Berwick-upon-Tweed.

#### **SETS & COMPONENTS**

CAMPBELL ELECTRONICS LTD. Distributors of specialist spares to radio and television service depts. We stock semiconductors, I/Cs, special T.V. and audio spares, service aids, rebuilt CRTs etc. Fast off the shelf delivery of stock items. Send S.A.E. or telephone for full catalogue and price list. **CAMPBELL ELECTRONICS LTD.**, Unit 5, Heath Hill Estate, Dawley, Telford, Shropshire. Telephone Telford (0952) 502422. Tel: Northwood (Middx) 27019 01-8 RETACH LTD., Northwood, Middx. COLOUR TV's Complete Set 01-845 2036 Philias G8 £18 each. Bush A283's .....£10 each. REBUILT COLOUR TUBES 229.00 2 year Guarantee. 230.00 2 year Guarantee. 255.00 2 year Guarantee. 20" 22 All price + VAT Callers by Appointment SECOND HAND COLOUR TV spares and tubes, most makes. Telephone Southport (0704) 74411. Anytime. CASED ISOLATION TRANSFORMERS 500w max, suitable TV work £8.00 + £2.85. Working test equipment, Meters, P.S.U's etc. S.A.E. lists. S.H.E. 5, St Joseph's Park, Ballycruttle, Downpatrick BT30 7EN. **TELEVISION TUNER** REPAIRS ALL TYPES **BRITISH, EUROPEAN** JAPANESE ETC. **MEN-TU ELECTRONICS LTD.** SALTERNS LANE, FAREHAM, HANTS. TEL: 0329-235116



Callers ring first. Open 7 days 1 mile off M18 Junction 2.



LARGE QUANTITY SOLID STATE BUSH £10 Each (Minimum quantity 5) PYE HYBRID **GEC HYBRID** MONO £5 £5 £3 100's to choose from!!

We export large quantities of TV's weekly. Can we help you? Discount on Quantity Orders. OVER 1,000 MONO TV's IN STOCK FROM £3. 100's colour tubes suitable for reconditioning. Working colour TV's to order ie. Bush 20"/22" 2I.C. excellent picture, ready to sell. Only £39. CALL AND SEE OUR SELECTION

WHITE GOODS All types of Washing machines, Vacs, Fridges, Cookers, etc. Hoover Auto's, Servis, Hotpoint, Hoover Uprights, Vacs. 500 always in stock. Fully reconditioned Hoover Twin Tubs and Upright Vacs, all models. Phone for details. PAY US A VISIT AND YOU WILL NOT BE DISAPPOINTED.

BOLINGBROOKE STREET (PICKFORD BUILDINGS), BRADFORD 5. 3 minutes from Motorways. Telephone 0484 714413.

**TELEVISION MARCH 1983** 

#### **MONITOR TUBES** ERWICE PAGE "GREEN" 12" 110° AW31 - 55 OGH (minimum 12 words), box number 60p extra. All cheques, postal orders etc., to be made payable to Television, and crossed "Lloyds Bank Ltd". Treasury notes should always be sent registered post. Advertisements, together with remittance, should be sent to the Classified Advertisement Dept., Television Room 2612, IPC Magazines Limited, Kings Reach Tower, MEN-TU ELECTRONICS LTD. SALTERNS LANE, Stamford Street, London SE1 9LS. (Telephone 01-261 5846). FAREHAM, HANTS. TEL: 0329-235116 IRISH T.V. DEALERS **COLOUR TVs** Trade Notice WORKING SATELLITE TV EQUIPMENT We can supply in good ARE YOU INTERESTED BUT PUT OFF BY THE PRICE? DECCA BFD By building yourself, a complete system, excluding dish can cost not much over £200. 1 am your 'one stop' 4GHz TVRO component supplier. If you've ever built an aerial am-plifier you can cope with the electronics at 4GHz. Sae data, TVDX lists. Overseas enquiries welcome. from £24 working order: TELPRO Colour from £75 ETC. B/W from £15 **THORN 8500** Bush, Philips, Pye, Decca, Colour TVs all with VHF/UHF tuners. **THORN 3500** from £29 PHILIPS G8 FLAP Also Bush and Pye mono. FTC. Televerters, aerials etc. Call: Please send for details: H. Cocks, Cripps Corner, Robertsbridge, Sussex TN32 5RY. Tel: 058083-317. TELE SPARES LTD, 123 Palmerston Road, Boscombe, Nr. Bournemouth, Dorset. 7 Walkinstown Road, Dublin 12. Tel: 01 520485 Tel: 0202 721145. COLOUR TV PANELS Fully Tested & Working Line Board Frame Board LTB Power IF CDA Decoder NECKS GEC 2040 DECCA 13/30 BUSH 'A' THORN 8-8<sup>1</sup>/ 4.00 5.00 3.50 5 00 3.50 5.00 4.00 3.00 2.00 \_ 5.00 5.00 5.00 2.50 \_ 2.00 3.00 -5.00 5.00 8.00 8.00 3.00 3.50 2.00 PYE 205 THORN 3+3-K 10.00 J T NEX Ltd 3.00 6.00 8.00 5.00 15.00 G8 0.00 BUSH twin chip decoder 10.00 fitted with The Glass Tubing Specialists brand new Post & packing: 1 panel £1.50; 2 panels £2.25; 3 panels £3.00 etc. Hybrid panels do not include valves. Terms cash with order. 26° CRT transformer **Europe's Principal Supplier** 26" CRT's fully tested £10 Viaduct Mills, Milnsbridge, Huddersfield. Tel: 0484-643273 of Colour and Mono Necks. **GRIFFIN INDUSTRIAL ESTATE**, Callers by appointment only. PENNCRICKET LANE, ROWLEY REGIS, **TELEVISION** CAMPBELL ELECTRONICS LTD. WEST MIDLANDS B65 0SN COLOUR T.V. PANEL EXCHANGE/ TEL 021-559 1777 Trade Supplies of Good **REPAIR SERVICE** TX: 338024 ATT NEX THORN, RANK, PHILIPS, GEC. Quality Colour & Mono DECCA, TELPRO, GRUNDIG etc. TV's. Most Makes 90 Day Guarantee on all repairs - same day postal service. available, suitable for RANK BUSH MURPHY Sale or Re-Rent. Telephone Telford (0952) 502422 TRANSFORMERS for catalogue and price list. UNION STREET, DONCASTER (0302) 49583-68416 GENERAL LINE OUTPUT TRANSFORMERS **CAMPBELL ELECTRONICS LTD.,** Z718 (T703A, T706A) FACTORS Unit 5, Heath Hill Estate, (1) New (Complete) £20.50 Dawley, Telford, Shropshire. GOOD MOTORWAY ACCESS Less Focus Module and (3) Rectifier £10.50 Z718 SPARES (T703A, T706A) ERST UW Pri. - £5.50, Sec. - £6.00, Rectifier - £3.00, Lead - £2.50 Turn your surplus stocks into cash T20, T22 (T705A) £9.00 T26 (T705B) £9.50 £500,000 AVAILABLE Switch-mode Transformers T114 A/B £8.00 **Genuine RBM Units** for any surplus electrical stocks ie. TV's, Prompt Postal Service. Add 15% V.A.T. to all Prices Video's, Washers etc. DISCOUNT For QUANTITIES WOODSDALE COMPONENTS Phone in strictest confidence: **MR SKEHAN** 34 Field End Road, Eastcote, Mr R. Walker, Pinner, Middlesex HA5 2QT. 01-868 5580

Brighouse (0484) 714413

Agents Office, callers by appointment only.

1

• "

DIODES OA 47	80	Y 716 Y 730	20р 20р	MV 2209 10p	PHILLIPS DIY HOME SECURITY ALARMS KITS
OA 90 IN 60	ĸĸĸĸĸ₽₽₽ĸ₽ĸ₽ĸ₽₽₽₽₽₽₽₽₽₽₽₽₽₽₽₽₽₽₽₽₽₽₽₽₽	Y 827 Y 860	20p 20p 30p 30p	SP 8385 25p UA 79M08CKC 30p	Send for details. Prices £54 to £112.
IN 541 IN 914 IN 2069a	5p 5p	Ý 933 Y 997	5p 30p	TIS 90         30p           TIS 91         30p	
IN 2070 IN 4001	10p 5p	All diodes at 10p in this one type	tist 20 of £1.00	TIS 92 <b>30</b> p	
1N 4002 IN 4005 IN 4006	10p 5p	Alternative diodes eg I BY 298 will be sent sh	N 4448/ ould we		Weypate Eng. AN ANT AN
IN 4007 IN 4448	7p 10p	be out of stock. R 1038	50p	Integrated circuits	
IN 4742 IN 4722	10p 10p	R 1039 R 2008b	50p £1	SAĂ 5012 <b>£2.50</b>	
IN 4751 IN 5235 IN 5254	10p 10p	R 2010b	£1	SAA 5020         £2.50           SAA 5030         £3.50	The second secon
IN 5392 IN 5401	10p 10p	R 2040 R 2210	£1 60p	SAA 5050 <b>£3.50</b> TDA 2575a <b>£2</b>	27 13
IN 5928B 1A 5401 1AV 30	10p 10p 10p	R 2257 R 2323	60p 15p	U 14727 15p	A A A A A A A A A A A A A A A A A A A
IM 72Z55 IR 106a	10p 20p	R 2461	£Ì	U 3832 15p U 3845 15p	MARDAVE MODEL RACING CARS
1R 3051 1S 164	10p 10p	R 2030 R 2443=BD124	£1 40p	MR 856 10p MR 508 10p	Nickel Cadmium Battery driven
IS 921 IS 3011a IS 3072a	10p 10p	R 2540 R2737=TIP31A	£1.25 40p	MR 501 10p	Please send for details
1S 5024a IS 5030	10p 10p	R2738=TIP41	30p	MR 502 20p MR 852 20p	Various Tools and Accessories
ITT 921 ITT 923 ITT 1075	10p 10p	R2775=TIP41c R2928=BU 208	40р 60р	MR 854 10p BYF 1202 10p	Sellotape PVC Black
ITT 2001 ITT 2002	10p 10p	R 2813 R3129=TIP47	£1 60p	BYF 1204 10p	25mm × 20M <b>50p</b> 50mm × 20M <b>70</b>
1TT 4150 ZE 1.5 ZF 3.0	10p 10p	R 3018	60p	BYF 3123 40p BYF 3126 40p	Telescopic aerials (radio) £
ZF 3.3 ZF 10	10p 10p	R 3019 BU 105	60р 75р	BYF 3214 40p BYX 36/600 50p	Xcelite pliers £3.9
ZF 11 ZF 12 ZF 15	10p 10p	BU 105/04 BU 108	80p £1	BYX 38/300 25p	Xcelite cutters £3.9
ZF 15 ZF 33 ZF 43	10p 10p	BU 124	50p	BYX 38/600 50p BYX 55/350 10p	GKN Supascrew kits; 180 items in box with Britis
ZF 47 ZF 82	10p 10p	BU 126 BU 137	80р 50р	BYX 71/350 20p	made screwdriver. Was £4.99. ONLY £2.5
ZF 310 ZPD 3.9 ZPD 4.7	10p 10p 10p	BU 180a BU 202	65p 50p	BYX 72/300 20p	
ZPD 5.6 ZPD 10	10p 10p	BU 204	60p	BYV 95 8p BYV 96D 10p	VU meter 45
ZPD 47 ZPY 8v2 ZPY 12	10p 10p	BU 205 BU 206	£1 £1	BYZ 106 10p	Pull up large aerial 75
ŽPY 16 ZPY 24	10p 10p	BU 207 BU 208	£1 60p	BPW 41 15p BUW 94 30p	Portable TV aerial 75
ZPY 43 ZPY 47 ZPY 56	10p 10p	BU 208a	£Ì	BFY 50 15p BFY 90 20p	Neon screwdriver 50
ZTE 2 ZTX 22	10p 10p	BU 326 BU 407	£1 60p	BYW 56 2A/1000v 8p	Phillips snips £
ZTX 33 ZTX 33a	10p 10p	BU 426V BU 500	60p £1	BF 960 <b>30p</b> BFR 81 <b>15p</b>	2 way baby alarm/intercom with long leads <b>£</b>
ZTX 102c ZTX 107 ZTX 108c	10p 10p	BU 526	75p	1.52 diode 10p	Phillips universal battery tester/charger, fuse/bulb
ZTX 109k ZTX 213	5p 5p	BUX 84 BUW 94	50p 30p	XK 3123 50p BZY 93 50p	tester £
ZTX 341 ZTX 342 ZTX 550	10p 10p	BUY 71 BSX 19	£1 17p	BZV 15/12 30p BZV 15/18 30p	Volt/ohm test meters 1000 ohm/volt £
ZW 27 ZW 43	10p 10p	BSX 20	17p	BZV 15/30 30p	Regulated power supply 9v/200MA £
ZW 310 ZY 47 ZY 72		CV 8617 TIC 106a	10p 30p	BZW 70c6v2 10p 1A/1600v diode 10p	Tripler D22-C18-74 for PYE 18" colour portable £
AA 112 AA 113	10p 10p	TIC 116d	30p 35p	Al diode 10p	$\frac{3}{4}$ x $\frac{1}{2}$ microphone/speaker 50
AA 143 AA 144 BA 102c	10p 10p 10p	TIC 116n TIC 126	40p	TDA 1010 £1	Remo 51.1 10
BA 102c BA 157 BA 158	10000000000000000000000000000000000000	TIC 206m TIC 226m	30р 30р	Mitsumi tape motor 75p Sankyo tape motor 75p	
BA 158 BA 159 BA 173 BA 182	Sp Sp Sp	TIC 236m TICV 106D	30p	20 mixed led	GEC remote panel. TV Sound Tuner Kit, Main transformer 3/ic ideal for Hi Ei TV
BA 201 BA 202		(T092 case		red/yellow/green £1.25 Infra red led	SAA 1025/SN 74141/
BA 248 BA 316 BAV 10	(8p) (8p)	2A/400V) NP 29C/A	10р 20р	D57CA 15p Mono scan coil £3	TBA 231 £6 sound £9.50 Mullard tripler LP1194/ Front End Music Cen-
BAV 10 BAV 21 BAW 21	10p 10p	TIP 30 TIP 31 A/B	<u></u>	G 8 transductor £1	43 for G8/GEC/ ter. VHF/MW/LW
BB 103 BB 105A	10p 10p	TIP 32	25p	Thorn 4000 tube base £4 A1 pots Thorn 350050p	ITT£3.50 $13'' \times 3\frac{1}{2}''$ £5Hitachi portable ChassisOutput Stage for music
BB 105B BB 105G BB 121a	10p 10p	TIP 33 TIP 34	50p 50p	<u> </u>	complete £12 center £5
BZX 61c110 BZX 61c15	6p 6p	TIP 35 TIP 36	50p 50p	BRIDGES KBL 005 30p	AT 2076/55 GEC split diady transformers \$10 Both items £9 circuit supplied (as pre-
BZX 70c33 BZX 79c4v7 BZX 79c5v6 BZX 79c6v2	8p 8p 80	TIP 41	30p	KBL 02         30p           KBP 04         30p	diode transformer £10 AT 2048/11 LOPT1 vious ad) ITT PANEL - CMC 45
I BZX 79c6v8	8p 8p	TIP 41c TIP 42	40р 30р	W004 15p	Mullard £2.50 mains panel, lead &
BZX 79c8v2 BZX 79c12 BZX 79c22 BZX 79c22	Sp Sp Sp	TIP 47 TIP 49	40p 30p	W005 20p	75v W/W 25 watt 25p filter £1.50
BZX 79c30	8p 8p	TIP 100	30p		
BZX 79c47 BZX 83c4v3 BZX 83c7v5	8p 10p	TIP 112 TIP 120	30р 30р	SENI	DZ COMPONENTS
BZX 83c7v5 BZX 83c5v6 BZX 83c8v2 BZX 83b12	10p 10p	TIP 130 TIP 131	30p 30p	_	
BZX 83c13	***************************************	TIP 136		os Bisuobs	teignton, Shoeburyness, ESSEX SS3 8AF Tel. 0702/332992
BZX 83c20 BZX 83c27 BZX 83c33	10p 10p 10o	TIP 2955	-40p 20p	Register	ed office only. Callers by appointment.
BZX 84c6v8 BZX 85c8v2	30p 10p	2N3055 2N3566	30p 7p	•	Add 15% VAT then 50p P&P.
BZY 88c0v7 BZY 88c3v9 BZY 88c4v7	10p 10p 10n	2SB566	10p		All items subject to availability. ay service. Add postage for Overseas.
BZY 88 6.8v BZY 88 6v2 BZY 88c12	20p 20p 20p	F247 MJE 1300S	10р 30р	Jame u	NO CREDIT CARDS TAKEN.
BZY 88c12 BZY 88c22	20p 20p	MJE 2955C3	30p		

1

ş

•

D. Whi 63 Bishopsteignt Essex S	MPONENTS itworth, on, Shoeburyness, SS3 8AF. 0702 332992	Mains in 110-120-220-240V A.C. 50Hz Adaptor. For black and white camera. Power consumption: 12V A. Output voltage: 14V D.C. Dimensions 150mm (w) × 80mm (h) × 120mm (d). Accessories: Mains lead and video/audio remote cable (2 metres)12/300 50/350 220/350 22/375 330/385 CVC 820HT			
ADD VAT 19 Goods despatched	5%, 50p P&P. I on receipt of order. Cards Taken.			0.1/400 .56K/400v 8/400 33/400	15р 20р 15р 20р
Transducer Hand Set insert, crystal, tranducer, 11C SAA 1124 & lead £3.50 ECL2060 on panel. New £5	CVC32 ITT <b>£7.50</b> EHT Split Diode Leads <b>£1.00</b>		Contraction of the second	220/400 440/400 33/450 220/450	50p 40p 15p 40p
Rank SPCIT TFB3035Ddiode trans. <b>£8</b> 4.000 Thorn thick film.	Triplers           11 TEZ Rank         £3.00           9000 Thorn         £5.00           KT3         £4.00	<b>£4.60</b> (post £1.00) Rank Toshiba Tube Base 25p	e M	0.1/600 0.1/800 0.047/1000 0.01/1000	15p 15p 10p 10p
00S1 012 E004 £1.00 00S1 012 E002 £1.00 00S1 012 010B £1.00 Rank/Toshiba preh unit	CVC-20-25-30         £4.00           G9 Philips         £4.00           GEC 2110         £4.00           9500 Thorn         £4.50	Rec & Trans G11 Ultrasonic t/text transmitter G26C 674/02	Universal Focus. Fits Pye, Thorn and Decca Units. Large Type 75p Decca Small 75p	0.1/1000 0.0047/1500 1n8/1500 2n2/1500	10p 10p 15p 15p
0354 £9.50 4 Push button unit preh £1.00 6 Push button VHF/UHF for v/cap. GEC-Decca type £7.00	2040 GEC         £3.50           G8 Philips         £4.50           Decca 80 100         £4.50           LP1194 Pye 731         £3.50           Grundig TVK 52         £2.50	G22 C66/02 £19 Infra Red (full remote transmitter) Dynatron TV CTV 62, 63, 64 £19	ITT Small for use with Split Diode <b>50p</b> Thorne 3500 Focus Unit <b>£1.50</b> TV11 <b>50p</b>	9n1/1500 G11.11000/1500 G11.8200/2KV 0.1/2KV 0.001/2KV	15p 15p 15p 20p
7 Push button for CVC5 ITT £7.00 6 Push button unit for GEC 2040 and ELC 1043/05 £6.00	11TBQ £3.00 11TBQ £3.00 11THY £4.00 New Philips Infra Red Transmitter 9ch & Vol. &	40K Transducer         50p           PHILIPS NE511N         £1.20           GEC 2040 Line OP	Remo TV12SP         50p           TV13         50p           TV14         50p           TV18         60p	0.0015/2KV 5n2/2KV 7500pf/2KV 4n7/2KV 8n2/2KV	10р 10р 10р 15р 15р
GEC 8 Touch Tuner unit with 4 ic's SN16861, SN29862, 2 × CBF 16848 £6	brightness change £7.00 THORN Tuner Panel. 6 Slider pots, Knobs, touch button, Ultrasonic	Transformer£5.00LD57CA Infra RedL.E.D.LM337M Reg.30p	TV20         £1.00           TV30         £1.00           Condensers         1500/16	0.0082/2500 1800/4KV 4.7nf/5KV 180/8KV	15р 15р 5р 10р 10р
Mains Droppers           Pye 731 3+56+27R         50p           Thorn 50-40R-1K5         50p           Aerial Socket and Lead         35p	transductor, ICs, components & mains switch £3.75 2040 GEC Line Trans. £4.00 2110 GEC Line Trans. £7.00	PYE Line OP Trans.           Mono         £3.00           2SD180 TO3 80V 6A         15p           2 SB407 Sanyo TO3         10p	3300/16         20p           10000/16         25p           3300/18         20p           470/25         5p	270/8KV 1000/10KV 1200/12KV	10p 10p 10p
Pye, Thorn, ITT, Thyristor, Philips G11 122 60p Rank Toshiba Tube Bases 30p Speakers	GEC Portable Line Trans. £3.00 Philips Infra-Red (full remote transmitter)	Thorn T605 1 V NPN T066           80V 6A         10p           20 GEC Black Spark         Gaps	680/25         5p           2200/25         10p           3300/25         20p           4700/25         25p           1500/20         20p	Multi-Caps Thorn 3500 175/100/100/350v KT3/200/25/25/385v	£2.00 £1.00
6×4G11         25 ohm         £1.00           5½×2½         3 ohm         £1.00           5×3         80 ohm         70p           5×3         50 ohm         50p	Philips KT3 16C928/20C934           Pye KT3 7228/7324 K12 26C           797/1ST 66K 1826           \$3500 Triplers           \$3500 Triplers	Mono Rank Line Trans T704A £3.50 4000 Thorn Mains Dropper 35p	1500/30         20p           1500/35         10p           2200/35         25p           220/40         5p           400/40         25p	47/220/350v 150/150/100/100/100/2 2500/2500/63v 470/470/250v	60p 320v £2.00 50p 50p
5×3         35 ohm         70p           5×3         15 ohm         80p           6×4         15 ohm         £1.00	G11 Tuner Units         £6.00           G11 6 Button Key         Switch         £2.00           G11 E/W Transformer         50p	G11 Line Driver Transformer 35p 2 SD350A BU208A £1.00	400/40         25p           680/40         5p           1250/40         20p           1500/40         20p           200/40         25p	150/200/200/300v 100/200/325v 400/200/200/350v 200/200/100/300v	50р 70р 40р £1.50 60р
7×3         70 ohm         £1.00           5×3         8 ohm         70p           7×3         16 ohm         £1.00           8×5         16 ohm         £1.50	G11 Line OSE Tran.         50p           G11 Transient Suppressors         245V         10 for £1.00           G11 Scan Coils         £5.00	G11 Teletext Transmitter £19.00 KT3 LOPT £3.00	2200/40         25p           2500/40         25p           3300/40         25p           6800/40         35p	200/350v + 300/100/3 300v 200/200/100/32/350v 200/47/350v	2/ £2.00 £1.50 60p
2≩"dia 8 ohm 75p Diodes BY 127 10p BY 133 10p	KT3 AE Sockets         25p           ELC1043/05 NEW on            Panel         £5.00	BG200/43 Tripler         £3.00           DECCA IF 80-100         £3.50           Bridge Rec         Wire Leads KBP04	750/50         10p           1000/50         20p           1250/50         25p           2000/50         20p           2000/50         20p	100/300/200/100/16/3 200/100/100/375v ITT Panels	50v £2.00 £2.00
BY 133         IOp           BY 134         IOp           BY 164         30p           BY 176 type         25p           BY 184         25p	4000 Thorn Frame Panel £5.00 4000 Thorn Power Supply £3.00	G11 Time Base Panel £12.00 AEC V/Cap Resistor Unit UHF with IC SAS660 SAS670 £3.00	3000/50         25p           15/63         5p           2200/63         50p           250/64         10p           140/100         25p	CMA 10 CMA 11 CMA 30 CMA 40	£2.00 £2.00 £2.00 £1.50
BY 187         10p           BY 190         40p           BY 194         30p           BY 204/4         8p	4000 Thorn Line OP Panel £20.00 NPN PNP 80V 6 Amp TO66 O.P. Trans. pair 25p	Thorn 900 Sound OP Panel           NEW         £1.00           U321 T/Unit on Panel Cum           40 1TT         £6.00	470/100         20p           470/100         20p           800/160         50p           G11         0.91/210 scan coil           correction         25p	CMC 10/2	£5.00 £10.00 £4.00 £1.50
BY 206         8p           BY 210/400         5p           BY 210/600         8p           BY 210/800         10p           BY 210/800         10p	GEC IC CBF16848. SN16861. SN1682 each 50p Thorn 3500 IF Panel NEW £3.00	Z714 RANK IF Panels 6MHz 1 I.C. SL437F <b>£3.00</b> Z909B RANK IF Panels Export 5.5MHz 2 I.C.'s	.1/250         5p           G11         0.47/250         10p           4n7/250         tested 5KV         25p           22/250         15p	CMC 54 CMC 56 CMC 58 CMC 59	£10.00 £5.00 £8.00 £8.00
BY 223         40p           BY 226         15p           BY 227         15p           BY 229/400         30p           BY 237         5p	Thorn Tuner Panel 6-100K Pots & Components NEW No Tuner ELC1043/05 <b>£2.00</b> 5 button touch tuner BBC1/2	TBA1205B TCA2705Q <b>£2.50</b> Z743 RANK IF Panel Export 5.5MHz 3 1.C.'s TBA750+SC9504P+ SC9503P <b>£1.50</b>	47/250         10p           100/250         20p           500/250         50p           GEC600/250         60p           900/250         40p	CMC 67 CMC 67/2 CMD 40 CMF 40	£3.75 £4.00 £2.00 £2.00
BY 254         JOp           BY 255         10p           BY 296         10p           BY 298         10p	ITV1/2 video with ic SAS 560T/570T £7.00 Control panel 5 sliders + mains lead £1.50 Tube base + focus unit	SC9503P £1.50 Tuner Unit VHF Sylvania GTR Videon MTS900 BIP VHF £2.50	800/250         40p           8/300         8p           4/350         5p           8/350         8p	CMH 10 CMH 31 CMN20 CMN40	£1.50 £1.50 £1.50 £1.00
BY 299         10p           Line Transformers         68 Trans. Philips         £7.50           G11 Split Diode         £12.00         £12.00	for 820 Euro chassis <b>£4.00</b> CVC 9 IF panel and decoder <b>£7.00</b> GEC Line O/P Trans. & Rec	Infra Red and Ultrasonic G11 T RANK & ITT Mains Remote O Mains Dropper PYE 3R5+15R	n-Off Switch (720R) <b>£1.50</b>	CMN40 CMP 10 CMP 11 CMP 30 CMP 40	£1.00 £2.00 £2.00 £2.00 £2.00
CVC820 Split Diode ITT £10.00 CVC40 Split Diode ITT £10.00	Stick for Portable£3.00Thorn 3500 6 push button unit & cable form£1.50	Thyristor 600/4 amp C106/2 9500 THORN Tripler G11 Preh Red LED P/Button fo	24p £4.50 or C.H. Change 20p	CMS 11 CMS 30 CMS 40	£2.00 £1.50 £2.00
International Rectifier EHT Dic 6A/600V Stud Diodes 20p 6A/1000V Stud Diodes 20p SKE 1/02 20p	EHT Rectifier wire ends 16Kv 10p 25A473 PNP C/P 10p	2SC2073 on Heat Sink 150 NPN RANK TOSHIBA Transductor Remote unit THORN 11 I.C. M 5 volt Reg & Component Unit	s TPC-2011 50p	CMU 14 CMU 30 CMU 40 CMU 45	£8.00 £7.00 £7.00 £5.00
	BU326 <b>£1.00</b> BU526 <b>75</b> p	CVC 5 Mains on/off +250K +100K +500K +50K +5	00K Pot on Panel <b>£2.00</b>	VMC 34 VMC 44 + 45	£5.00 £4.00

1.1

			1 -	1		
Tuner Units ELC1043/05 Mullard £6.00	SENDZ COMP	ONENTS	TBA540 <b>£1.0</b> TBA5400 <b>£1.0</b>		-	Transistors AC121 20p
ELC1042 ,, £5.00	D. Whitwo		TBA550Q <b>£1.0</b>			
ELC2000 ,, £7.00 EL2060 ,, £7.00	63 Bishopsteignton, S	Shoeburyness,	TBA560CQ £1.0	0 TCA45		AC151 20p AC153K 20p
U321 (UHF) Mullard <b>£6.00</b>	Essex SS3	BAF.	TBA560C £1.0 TBA570 £1.0			AC142K 20p AC176 20p
U322 (UHF) " £4.00	Telephone: 070		TBA641BX1 £2.0			AC176K 2000
V314 (VHF) ,, £5.00 ELC1043/05 Thorn £5.00	ADD VAT 15%,		TBA673 <b>£1.0</b> TBA720A <b>£1.0</b>	TCA27	0S £1.00	AC178K 20p AC187K 20p
Small V/Cap Mitsumi	Goods despatched on		TBA750Q £1.0			AC188 20p
UHF " £4.00	Callers By Appo		TBA800 40	P TCA80		AC188K 26p ACY21 25p
VHF " £3.00	No Credit Card	s laken.	TBA810S 70 TBA820 £1.0	TCA83	0 £1.00	AD143 50p AD161/162 pair 40p
VHF Rotary Mitsumi £1.00			TBA890 £1.0			AF139 250
Portable & rotary Tuners Sanyo & Mitsumi UHF £4.00	50 High voltage ceramic	Integrated Circuits	TBA920 £1.0	D TDA10	03 £1.00	AF239 25p AF367 25p AU113 £1.20
Mossfit UHF VHF NSF.	condensers £1.50	СА270СЕ 50р	TBA920Q £1.0 ZTK33 REG 10			
ET021 DX £8.00	Mixed Mounting Kit for	CA270CW 50p	LM340 T12 25			BD437/438 on heat sink 60p
Sylvania UHF VHF F6013	Power Transistors 50p 300 Condensers-d £1.50	CA3085 50p CA3089Q 50p	LM 337M 25 FU78M24UC 20	D TDA13	27A £1.00	BD507 £2.060p BD509 30p
(Fits Rank) £4.50	300 Resistors £1.50	CA3094 50p	MC7724CP 20			BD510 30p
Sylvania UHF £3.00 Sylvania VHF £3.00	1 50 Electrolytics £2.00 1 5 Bulbs 400	MC1327 £1.00	BZV15/30P 50	P TDA25	30 <b>£1.00</b>	BD517 30p BD519 30p
Decca Bradford Tuner 5	15 Bulbs 40p 100 Diodes £1.00	MC1349 50p MC1352 £1.00	SN29848 50 SN7472N 20			BD532 30p
Button <b>£4.00</b>	100 Fuses £2.00	MC1358 £1.00	SN75108AN £1.0	0   TDA25		BD534 30p BD535 30p
NSF AEG UHF/VHF £6.00	100 W/W Res. £1.50 300 Carbon Film Res. £1.50	MC14066BCP £1.00 MC14069 £1.00	SN76001 £1.0	TDA25	75A £1.00	BD544D 30p BD562 30p
Small Tuner DX	20 Slider Knobs 70p	MEM4956PT £1.00	SN76003 £1.0 SN76018 £1.0			BD595 35p
175-220MHz Auto Changeover £5.00	6 Mixed AE Sockets +	M102485 £1.00	SN76008 £1.0	0   TDA25		BD596 35p BD646 50p
9000 Thorn Tuner on	Lead £1.00 Diodes	MCM2114 £1.00 SAA570 75p	SN76023N £1.5 SN76033 £1.5	TDA26	00 £3.75	BD681 25p
Panel £7.00	I Amp 1600v 7p	SAA1020 £4.00	SN76115 50			BD807 20p BD948 30p
D.P.D.T. switch Black knob:	3 Amp 100v 7p	SAA1021 <b>£4.00</b>	SN76131 50	P TDA26	40 <b>80</b> p	
Chassis or PCB mount 4p each or 40 for £1.00	3 Amp 1200v 10p MR856 3 Amp Diodes 10p	SAA1024 £2.50 SAA1025 £2.50	SN76226 £1.0 SN76227 60	U   TDA26	80 £1.00	BF127 20p BF137 20p
Special Offer	W004 Bridge 15p	SA1130 <b>£2.50</b>	SN76228N £1.0			BF157 20p BF160 20p
3 Books	W005 Bridge 20p	SAA1272 £3.00 SAA5000 £1.50	SN76530P 50 SN76532 50	TDA31	90 <b>£1.00</b>	BF160 20p BF161 20p
Electronic Systems +	KBL02 Bridge <b>30p</b> 9000 Thorn O/P Transistors	SAA5000A £1.50	SN76532 50 SN76533 £1.0			BF167 20p BF178 25p
Guide To Printed Circuit + First Steps In TV	with Heatsink T903 8v £1.00	SAA5012 £2.50	SN76544N £2.0	D   SN1696		BF179 <b>30p</b>
Usually £7.30 ONLY £1.50	7 Seg Display, Led Red 50p LM340T12 Reg 25p	SAA5040 <b>£2.50</b> SAA5050 <b>£3.50</b>	SN76546 £1.0 SN76552 £1.0	SN2976	4 £1.00	BF180 20p BF181 20p
Quantity Reductions	2SC1030 £1.00	SAA5020 £3.50	TBA480Q £1.0	BRC11		BF115         20p           BF127         20p           BF137         20p           BF137         20p           BF137         20p           BF160         20p           BF161         20p           BF178         25p           BF178         25p           BF178         20p           BF180         20p           BF182         20p           BF184         20p           BF185         20p           BF195         10p           BF196         10p           BF198         20p           BF200         20p           BF238         20p           BF240         20p           BF257         20p           BF258         25p           BF259         25p           BF259         25p           BF262         15p           BF264         15p           BF271         10p           BF273         10p           BF274         20p           BF274         20p           BF274         20p           BF274         10p           BF301 </td
BY204/4 25 for £1.00 BY206 25 for £1.00	TDA1010 £1.00	SAA5030 <b>£3.50</b> SAS560 <b>£1.00</b>	TBA820 £1.0 SN76650 50	2N3055	25p	BF184 20p BF185 20p
BA159 25 for £1.00	TA7607 £1.00 TA7609 £1.00	SAS570 £1.00	SN76660 50	P   BYF120 P   RGP30		BF194 29p BF195 10p
BY210/600 25 for £1.00	TA7315 £1.00	SA5660 £1.00	SN76620AN 50	MPSA4	3 1 <b>0 p</b>	BF196 10p BF198 10p
BY298 3 amp/fast/R 20 for £1.50	Delay Lines TAU80 £1.00	SAS670 £1.00 SL901 £3.50	SN76666 50 SN76707N 75	BT1518	00R 70p	BF198 10p BF199 10p
BD 239 10 for £1.50	DL20A 80p	SL918- 5250	SN76708N 75	P BYF12	20p )2 10p	BF200 20p BF238 20p
MR 856 20 for £1.50 BU126 10 for £6.00	DL50 £1.00	SL917 MOD TAA320A 50p	ML232R £1.2 BJT6016 £1.2	BLY49	30p	BF240 290
BU208 10 for £10.00	DL70 £1.00 DL600 £1.00	TAA470 £1.50	ML236E £1.5		20р Г 25р	BF245b 20p BF257 20p
BU204 20 for £8.00	DL700 £1.00	TAA550 <b>30</b> p	ML2378 £1.5	MJE34	) <b>28</b> p	BF258 25p BF259 25p
BU205 10 for £8.00 BU105 10 for £8.00	Luminance Delay Line MDL-CBL Min. 50p	TAA570 75p TAA611 £1.50	ML238B £3.5 BTT822 £1.0	MJE28	)1 <b>30</b> p	BF262 15p
2SC2122A 9 for £8.00	3.15 Fuses 4p	TAA621 £2.00	BTT6018-] 515	10131.27.		BF263p 25p BF264 15p
BF458 10 for £1.00 BD136 10 for £1.25	Thorn R1038 50p	TAA641 <b>£1.50</b> TAA700 <b>£1.00</b>	ML2378 J £1.9 BTT8124 £1.0	BYV96	0 10 p	BF271 10p BF273 10p
Mixed Packs	Thorn R1039 50p	TBA120A 40p	BTT8224 £1.0	600 Vol	t3A 1 <b>0p</b>	BF274 10p
8 Mixed Gun Switches 50p	Co-Ax Belling Lee Plug 12p	TBA120AS 40p TBA120SA 40p	TDA2522 £1.0			BF301 10p BF324 25p
20 I/C Holders £1.20	UHF Modulator CCIR £3.00	TBA120SA 40p TBA120B 40p	UA783P3C 40 UPC1365C £1.5		0.00 D	BF336 30p
20 Large LED Red £1.00 20 Small LED Red £1.00	Infra Red Emitting Diode 20p NE286H Small Neon Lamps	TBA120SB 40p				BF338 25p
10 × 20 Turn 100K Pots £1.00	GEC 5p	TBA120U 40p TBA120C 40p				BF355 39p BF362 20p
100 Mixed Transistor £2.50 20 Convergence Pots 80p	Mullard 5 Watt Amps.	TBA1441 51.00				BF363 15p BF367 15p
100 Mixed Sticks £1.00	LP1162 New 75p Tube A31/510 £5.00	IBA440	BT100A 30	кт37	SD 200 Line	BF391 15p
10 Thermistors 50p	A31/300	TBA231 75p TBA395 50p	BT106 £1.0			BF419 30p BF423 15p
20 Slider Pots £1.00 30 Presets 50p	12" Tube Hitachi <b>£12.00</b>	TBA396 75p	BT106 Plastic 50	P	£2.00	BF450 20p
40 Pots £1.50	15" Tube Hitachi £8.00	TBA440 <b>£1.00</b> TBA440C <b>£1.00</b>	BT11-BT120 £1e BT109 £1.0		C32 Line O.P.	BF457 10p BF458 30p
Tyne T/V I.C. SN76	545N <b>£3.50</b>	TBA480Q <b>£1.00</b>	BT138/10A 70	Trans.	C32 CHIC ().1.	BF459 30p BF468 39p
VHF 3 Transistor Rotary Tune	r Units D.X. TV. NEW £1.00	TBA510 <b>£1.00</b> TBA520 <b>£1.00</b>	TBA950 £1.0 TBA990Q £1.0	0	£6.50	BF469 30p
Eisenmann Nicad Charger 5.5v		TBA520 <b>£1.00</b> TBA530 <b>£1.00</b>	TBA990Q £1.0 TCA270 £1.0			BF470 <b>30</b> p BF480 <b>50</b> p
		<u> </u>	<b>+</b>		1	l
BF594 10p BC142 BF597 10p BC143	25p BC300 30p 25p BC301 30p	BC559 10p BC635 10p	CVC 9 power supply board	£1.50	BT119	Thyristors £1.00
BF757 30p BC147	25p BC301 30p 10p BC303 30p	BD116 25p	CVC 20/2 mains par		BT120	£1.00
BF758 <b>30</b> p BC148 BF761 <b>30</b> p BC149	10p BC303 30p 10p BC307 7p 10p BC308 7p 10p BC309 10p	BD124 50p BD130Y 25p	NEW		2N4444	£1.00
BF858 30p BC154	10p BC309 10p	BD1301 250 BD131 30p	CVC 20/3 chassis FED4/1220/4 3 pin I	£30.00	BRC4443	D: TO92 Case
BFR79 15p BC157a BFT43 10p BC158	10p   BC327 10p	BD132 30p BD135 30p	MFD 4 Amp Mains F		2A/400V	
BSY95A 150 BC160	10p BC328 10p 25p BC337 10p 10p BC338 10p	BD136 30p BD140 30p	Pots 10 k with Switch	-		2 amp/800v 40p
BFW11 15p BC172	10m BC349b 10m	BD202 60p	Pots 47 k with Switch	25p	G11 Thyri	
BFX29         30p         BC171           BFW11         15p         BC172           BR100         25p         BC173           BSX19         17p         BC174	10p BC350 20p 10p BC365 10p	BD204 60p BD207 30p	SW150 Surface Wave		Decca 80- G11 Telet	100 60p ext Decoder Panel
BSX20 17p   BC182L	10p BC384 10p 10p BC413 10p	BD221 20p BD222 30p	TV Filter Mullard Surface Way	£1.50	Philips	E30.00
2N2222 7p BC183 2N3055 40p BC184	10p BC413 10p 10p BC414 10p	BD226 20p	RW 153P Colour TV		1	bermistors
2N4444 £1.00 BC187	10p         BC384         10p           10p         BC413         10p           10p         BC414         10p           10p         BC447         10p           10p         BC454         10p           10p         BC456         10p	BD228 25p BD233 30p	Filter	40p	VA1104	35p
2SN30A 7p BC212	10p BC454 10p 10p BC456 10p	BD238 30p	Mullard Surface Way		ITTP7266 PTH451 A	
FT3055 <b>30</b> p BC213 BC107 <b>10</b> p BC214	10p BC456 10p 10p BC460 25p	BD239 15p BD243a 30p	RW 154 Colour TV I		PT37P Fit	s Pye & Bush 25p
BC108 10p BC237	10p         BC454         10p           10p         BC456         10p           10p         BC460         25p           10p         BC461         10p           8p         BC463         10p           8p         BC463         10p           8p         BC478         10p	BD250a 30p BD252 20p	Crystal T/V T/V 4.433-619KHz	50p	PT34	20p
BC109 10p BC238 BC113 10p BC245	8p BC403 10p	BD252 20p BD253B 50p	6 MHX Crystal	50p	MC78M18 SL432 A/T	20p BLY49 50p
	80 BC527 100	BD331 20p	8.8867-238KHz Min	50p	CA3094AE	50p
BC113         10p         BC245           BC114         10p         BC250           BC115         10p         BC251	10p BC532 10p	BD332 20p	a			
BC115 10p   BC251 BC116 10n   BC252	10p BC532 10p 10p BC546 10p	BD332 20p BD416 25p BD433 25n	Filters. 5-5MHz	15p	V/U Meter	45p VMC 34 £6.00
BC114         IOp         BC250           BC115         IOp         BC251           BC116         IOp         BC252           BC125         IOp         BC257           BC139         IOp         BC263	10p BC532 10p 10p BC546 10p 30p BC547 10p 10p BC548 10p		5-5MHz 6MHz	15p 25p	Rank Spli	45p t VMC 34 £6.00 VMC 44/45 £4.00
BC125 IUp   BC257	30p BC547 10p	BD332 20p BD416 25p BD433 25p BD437 25p	5-5MHz			45p t VMC 34 £6.00 VMC 44/45 £4.00

. .

iv

. .

٠

· 、

~

1 **1 1 1 1 1 1 1 1 1 1 1 1 1 1 1** 

••