
**JULY 1982** 

Australiä,\$1.74: New Zealand \$2.00: Malaysia \$5.50: I.R. £1.21 (inc. VA)

# TELEWISION

SERVICING-VIDEO-CONSTRUCTION-DEVELOPMENTS



REDIFFUSION Mk 4 CHASSIS VIDEO SYNTHESIZER REVIEW

Servicing Features

GEG C2110 SERIES LUXOR 90° HYBRID CTVs

# PHD COMPONENTS RADIO & TV COMPONENT DISTRIBUTORS UNIT 7 CENTENARY ESTATE JEFFRIES RD ENFIELD MIDDX SHOP NOW OPEN TELEX 261295


ALL COMPONENTS OFFERED SUBJECT TO AVAILABILITY. WE RESERVE THE RIGHT TO SUBSTITUTE REPLACEMENTS SHOULD THE ORIGINAL PART BE OUT OF STOCK OR UNAVAILABLE!

PLEASE ADD 50p per parcel post

PLEASE ADD 50p per parcel post and packing.

Allow 5 days for delivery.

SEMICONDUCTORS AA113	0.16	AU113 AL103	3.00 3.00	BF273 BF274	0.20 0.25	TBA396Q TDA440	2.00 2.50	EHT MULTIPLIERS	
AA116 AA117	0.16 0.16	AY102 BC107	3.00 0.20	BF336 BF337	0.50 0.50	SN76001N	1.50 2.00	TCE950 Doubler TCE950/1400 Tripler	2.00 5.04
AA119	0.16	BC108	0.20	BF338	0.50	TBA520 TBA120S	1.00	TCE1400 (Piped System Only)	4.56
OA91 OA95	0.12 0.12	8C109 BC113	0.20 <b>0</b> .15	8F355 BF458	0.80 1.00	TBA396	2.00	TCE 1500 Doubler TCE 1500 Tripler	4.16 4.64
OA202	0.18	BC114	0.15	8F459	1.00	- TCA270SQ TDA2030	2.00 8.00	TCE1600 1/2 Wave DECCA CS 1730/1830 Doubler	3.95 4.23
BA100 BA102	0.18 0.10	BC115 BC116	0.20 0.20	BFT43 BFX29	0.50 0.50	TDA2140 TDA2150	6.00 6.00	DECCA CS 1910/2213 Tripler	6.67
BA130	0.15	8C117	0.20	8FX84	0.50	TDA2160	6.00	DECCA 30 Series Tripler DECCA 80 Series Tripler	6.01 6.43
BA154 BA155	0.10 0.20	BC118 BC119	0.20 0.50	BFX88 BFXB9	0.50 0.50	TDA1230 TDA3089	3.00 2.00	DECCA 100 Series Tripler	6.68
8A164	0.12	BC125	0.20	8 FY50 B FY51	0.50 0.50	TDA1054M	2.00	GEC Hybrid 2028 Tripler GEC 2110 Tripler Pre JAN77	6.43 7.21
BAX13 BAX16	0.16 0.08	8C126 8C136	0.20 0.20	BFY52	0.50	MC1349P SAA661	1.50 0.60	GEC 2110 Tripler Post JAN77	6.43
BAY38 BY206	0.16 0.20	BC137 8C138	0.20 0.40	BFY90 8F381	1.20 0.5 <b>0</b>	SASSEOS	2.00 2.00	ITT CVC 5/8/9 Tripler ITT CVC 20/25/30	6.51 6.45
IN4148	0.04	8C139	0.40	8FR39	0.30	SAS570S SN7400N	0.40	Philips 520 Tripler Philips 550 Tripler	6.51 6.42
BY126 BY127	0.20 0.15	BC140 BC142	0.40 0.40	8FR79 8FR81	0.30 0.30	SN7413N SN74122N	0.90 1.00	Philips G9 Tripler	6.63
BY133	0.22	BC143	0.40	BFR89 BF259	0.50 0.25	SN74141N	1.00	PYE 691/693/697 Tripler RRI 823 Tripler	6.68 5.48
BY164 SKB2/08	0.50 1.00	BC147 BC148	0.15 0.10	BDX32	2.50	TBA395 TBA395Q	1.80 1.80	RRI Z179/823	6.68
8Y238 BYX10	0.15 0.18	BC149 BC153	0.15 0.15	8U206 BU208/02	1.60 2.80	T8A950 TCA800	4.00 4.00	TCE 3000/3500 Tripler TCE 4000 Tripler	5.51 8.00
IN4001	0.10	8C154	0.15	BU326S	1.00	TCA800Q	4.00	TCE 8000 Doubler TCE 8500 Tripler	3.53 5.60
IN4002 IN4003	0.10 0.12	8C157 8C158	0.15 0.15	8U406 BU406D	2.00 2.50	TDA1180 TDA1190	3.00 3.30	TCE 9000 Tripler	7.28
IN4004	0.12	8C159	0.15	BU407 BU407D	1.70 2.50	TDA2002H	3.60	TVK 76/13 Continental Sets TVK 52 ITT Replacement	5.50 6.68
IN4005 IN4006	0.12 0.14	8C160 BC161	0.40 0.40	R2008B	2.50	TDA2590Q TDA2600	5.00 5.00	Korting 90% Tripler	6.50
IN4007	0.16 0.33	BC170	0.15	R2010B R2540	2.50 3.00	TDA2640	3.30	Autovox Tripler Rediffusion MK 1 Tripler	6.50 6.00
IN5407 8R100	0.30	8C171 BC172	0.15 0.20	ME0402	0.20	TDA3950 TAA621 AX1	3.00 3.30	RRI TV 25 Quadrupler RRI T20	4.00 7.04
BR101 8RY39	0.60 0.60	BC177 8C178	0.20 0.20	ME0412 ME4003	0.20 0.15	TBA625X5 TCA830S	2.00 2.00	MULTISECTION CAPACITOR	
TIC1160N	1.50	BC179	0.20	ME6002	0.20	TDA2020/A2	5.00	DECCA 400 400/350	3.72
BT119 BT120	2.00 2.00	BC182L BC183L	0.15 0.15	ME8001 MJE2955	0.20 1.50	TDA2020P TDA2030V	5.00 3.60	DECCA 80/100 400/350 + 800/250	4.00
8YX/71/600	0.80	BC184L	0.15	MJE3005 MPB113	1.30 1.00	TDA2010/BD2	4.50	GEC 200 200 150 50/350	3.00
2N444 TV106/2	1.50 1.50	BC184LC BC186	0.15 0.30	MPSU05	1.20	TDA2002V TCA940E	5.00 3.00	GEC 100 2000/35 GEC Philips G8 600/250	1.10 2.10
BYX88 2V7 BZY88 3VO	0.10 0.10	BC187 BC203	0.30 0.15	MPSU55 TIP2955	1.20 1.30	We can often supply e		GEC Philips G8 600/300 ITT KB 200 200 75 25/350	2.50 3.00
BZY88 3V3	0.10	BC204	0.15	TIP3055	1.30	to transistors & I.C's not li		ITT CVC 20 200/400	2.20
BZY88 3V6 BZY88 3V9	0.10 0.10	BC205 BC206	0.15 0.15	TIS90M 2N2904	0.30 0.50	list on request with any order.		Philips G11 470/250 PYE 691 200 300/350	1.90 2.80
BZY88 4V3	0.10	8C2O7	0.15	2N2905A 2N2905	0.50 0.50	VALVES		PYE 1000 1000/40	0.90
8ZY88 4V7 BZY88 5V1	0.10 0.10	BC208 BC209	0.15 0.15	2N3053	0.50	DY/86/87	1.87	PYE 731 800/250 RRI 2500-2500/30	2.50 1.30
BZY88 5V6 BZY88 6V2	0.10 0.10	BC212L BC213L	0.15 0.15	2N3703 2N3075	0.20 0.20	DY802 ECC82	1.8 <b>6</b> 1.40	RRI 600/300	2.50 2.50
8ZY88 6V8	0.10	BC214L	0.15	2N3710	0.20	ECC84	1.20	RRI 300 + 300/300 TCE 950 100 300 100 16	1.00
BZY88 7V5 BZY88 8V2	0.10 0.10	BC225 BC237	0.40 0.15	2N3055H TAA350	0.60 0.80	ECH83 ECH84	1.10 1.10	TCE 1400 150 100 100 100 150	3.70
BZY88 9V1	0.10	BC238	0.15	TAA550	0.50	ECL80 ECL82	1.10 1.10	TCE 1500 150 150 100	2.10
BZY88 10V BZY88 11V	0.10 0.10	BC251A BC301	0.15 0.40	TAA570 TAA611'	1.80 1.75	ECL86	1.10	TCE 3000/3500 175/400 - 100 + 100/350	2.70
BZY88 12V	0.10 0.10	8C303 BC307	0.40 0.15	TAA630S TAA661B	2.50 2.00	EF80 EF95	1.10 1.50	TCE 3000/3500 600/70	1.00 0.70
BZY88 13V BZY88 15V	0.10	BC308	0.15	SN76540N	1.50	EF183	1.70	TCE 3000/3500 220/100 TCE 8000/8500 2500-2500/63	1.50
BZY88 18V BZY88 20V	0.10 0.10	BC327 BC328	0.15 0.15	TAD 100 TBA 120AS	2.00 0.75	EF184 EL34	1.60 3.00	TCE 8000/8500 700/200 TCE 8000/8500 400/350	1.00 1.00
BZY88 22V	0.10	BC337	0.15	TBA231	1.20	EL84	2.00 3.00	TCE 9000 400/400	3.00
BZY88 27V BZY88 33V	0.10 0.10	BC338 BC547	0.15 0.15	TBA480Q T8A520Q	2.20 2.00	GY501 PC97	1.50	TCE 9500 220/400 MAINS DROPPERS	2.20
BZX61 7V5	0.20	BC141-10	0.80	TBA530 TBA530Q	2.00 2.00	PC900 PCF80	1.50 1.74	TCE 140 12R + 16, IK7 + 116 +	
BZX61 8V2 BZX61 9V1	0.20 0.20	BD115 BD124	0.50 1.80	TBA540	2.20	PCF802	1.60	462, 126	1.16
BZX61 10V BZX61 11V	0.20 0.20	BD131 BD132	0.70 0.60	TBA540Q TBA550	2.20 3.00	PCF806 PCL82	1.10 2.51	TCE 1500 350 ÷ 20, 128, IK5, 317	1.10
BZX61 12V	0.20	BD133	0.70	TBA550Q	3.00	PCL84	1.80	TCE 1600 18 Thermal Link	
BZX61 13V BZX61 15V	0.20 0.20	BD134 BD144	0.70 2.50	T8A560C TBA560CQ	2.20 2.20	PCL85/805 PCL86	2.91 2.91	320 + 70, 39 TCE 3000/3500	1.10 0.80
8ZX61 16V	0.20	BD159	0.80	TBA570	2.50	PD500/510	5.00 3.61	TCE 8000/B000A 56 + 1K, 47,	12
BZX61 18V BZX61 20V	0.20 0.20	BD238 BD380	0.50 0.70	TBA570Q T8A641BX	2.50 3.00	PFL200 PL36	2.60	5R + 1R + 100R Philips G8 2.2 + 68	1.00 0.90
BZX61 22V BZX61 24V	0.20 0.20	BD441 BD537	0.70 0.70	TBA641B11 T8A651	4.00 3.00	PL81 PL504	1.50 3.75	Philips G8 47 Philips 210 30 + 125, 2K85	0.80 0.70
BZX61 27V	0.20	BD538	0.70	TBA720A	1.50	PL508	3.80	Philips 210 118 + 118 - 148	
BZX61 30V BZX61 33V	0.20 0.20	BD507 8D508	0.70 0.75	TBA730 TBA750	1.50 2.00	PL509 PL519	6.03 7.22	(Link) RRI 154 + 50 + 16 94	0.65 0.60
BZX61 36V	0.20	16181	1.20	TBA750Q TBA800	2.00 1.00	PL802 PY88	4.81 1.70	RRI A640 250 ÷ 14 ÷ 156 GEC 27840 10 ÷ 15 ÷ 19 ÷	0.80
BZX61 39V BZX61 47V	0.20 0.20	16182 BD709	1.20 1.00	TBA810S	1.50	PY500A	3.51	10 +63 +188	1.00
BZX61 72V AC107	0.20 0.35	BD710 BD442	1.00 0.70	TBA820 TBA920	1.50 2.00	PY800/801 UCL82	2.28 1.10	GEC 2000 PYE 731, 735 36 - 27	0.80
AC127	0.50	BD379	0.50	TBA920Q	2.00	30FL2/1	1.40	PYE 11009 60 + 70 + 173 +	
AC127/01 AC128	0.60 0.60	BF115 BF118	0.60 0.60	TBA990 TBA990Q	2.00 2.00	PCF805 PCF808	1.20 1.20	26 + 16 + 17 + 19 RRI823 56R + 68R	1.00 0.80
AC128/01	0.60	BF152	0.40	TCA2205A	3.00			CONNECTORS	
AC141 AC141K	0.50 0.60	BF154 BF157	0.20 0.70	TCA900 TCA940	1.00 2.00	VALVES NOT SHOWN HE BE IN STOCK. PLEASE W		Sets of AVO Leads	10.00
AC142 AC142K	0.40 0.60	BF158 BF160	0.40 0.60	TDA1170 TDA1200	2.00 3.00	FOR QUOTE.		Plug 13A (Box of 20) AL Coax Plugs Pack of Ten	8.00 1.80
AC176	0.60	BF163	0.60	TDA1270	4.00	DIDECT DEDI ACCASES	ADTO	6DB Attenuator	1.00
AC176/01 AC186	0.60 0.40	BF167 BF173	0.50 0.50	TDA1412 TDA2020	1.00 4.00	DIRECT REPLACEMENT P. Decca 30 Series Lopt	8.00	12DB Attenuator 18DB Attenuator	1.00 1.00
AC187	0.40	BF177	0.50	SN76115N	2.00	173 Tuner (Repl Elc 1043/0		Back to Back Coax	0.40
AC187K AC188	0.60 0.40	BF179 BF180	0.50 0.50	SN76227N SN76530P	1.20 1.00	4.443 MHZ Crystals Cut Out TCE 3500	2.50	SERVICE AIDS & TOOLS	1.00
AC188K	0.60	BF181	0.60	SN76651N SN76003N	1.50 3.00	Cut Out GEC Cut Out TCE 8500	2.50 2.00	Super Servisol Foam Cleanser	1.20 1.20
AD140 AD142	1.50 1.50	BF182 BF183	0.50 0.50	SN76013N	2.00	TV18 Rectifier Stick	2.00	Silicone Grease	1.20
AD143 AD145	1.50 1.50	BF184 BF185	0.50 0.50	SN76013N0 SN76013ND	2.00 2.00	TV20 Rectifier Stick VA 1104 Thermister	2.00 0.80	Plastic Seal Aeroklene	1.20
AD149	1.00	BF194	0.20	SN76023N	2.00	Transductor TCE 3000	1.50	Freezit	1.20
AD161/2 AD162	1.50 0.70	BF195 BF196	0.20 0.20	SN76023ND SN76033N	1.00 2.00	AEG Tuner (Repl Elc 1043/06 Aeriel Isolator Kit	1.60	Antistatic Solder 18 SWG 60/40 .5 KGM	10.00
AD262	1.50	BF197	0.20	SN76110N SN76226DN	2.00 2.00	Philips G8 Lopt PYE 691/697 Lopt	12.00 11.00	SR2 Desoldering Tool SR3AS Mini Silver	9.70 7.00
AF121 AF124	0.60 0.60	BF198 BF199	0.15 0.15	SN76227N	1.20	Bush A 774 Lopt	18.00	SR3A Mini Orange	6.80
AF125 AF126	0.60 0.60	BF200 BF224	0.15 0.15	SN76532N SN76533N	2.00 2.00	Bush Q823 L:opt Pye 731 IF Gain	5.00 10.50	Replacement Nozzles Replacement Washers	0.80 0.19
AF127	0.60	BF240	0.45	SN76544N	2.00	A823 Bush Power Panel	20.00	Solder Mop Red	0.60
AF139 AF239	0.60 1.00	BF241 BF256LC	0.20 0.50	SN766504 SN76665N	1.00 1.50	PL 802T Transistorised BAHCO TOOLS — Come a	4.00 nd see the	Solder Mop Brown Side Cutters ORYX	0.60 3.20
AL102	3.00	8F257	0.50	SN76666N SL901B	1.20 6.00	full range at our shop or se	end for full	TVTY 80/80 Transistor EQV	00 each
AU107 AU110	3.00	BF258 BF271	0.50 0.60	SL917B	8.00	catalogue free, on request order.	, with driy	Books PR S	9.00 PF
		•	00						



# TELEWISION

Servicing Luxor 90° Hybrid CTVs, Part 1 by Tony Thompson

**July** 1982

458

Vol. 32, No. 9 Issue 381

#### COPYRIGHT

PIPC Magazines Limited, 1982. Copyright in all drawings, photographs and articles published in *Television* is fully protected and reproduction or imitation in whole or in part is expressly forbidden. All reasonable precautions are taken by *Television* to ensure that the advice and data given to readers are reliable. We cannot however guarantee it and we cannot accept legal responsibility for it. Prices are those current as we go to press.

#### **CORRESPONDENCE**

All correspondence regarding advertisements should be addressed to the Advertisement Manager, "Television", King's Reach Tower, Stamford Street, London SE1 9LS. Editorial correspondence should be addressed to "Television", IPC Magazines Ltd., Lavington House, 25 Lavington Street, London SE1 0PF.

#### SUBSCRIPTIONS

An annual subscription costs £10 in the UK, £11 overseas (\$24.20 Canada or USA). Send orders with payment to IPC Services, Oakfield House, Perrymount Road, Haywards Heath, Sussex.

#### **BINDERS AND INDEXES**

Binders (£4.50) and Indexes (45p) can be supplied by the Post Sales Department, IPC Magazines Ltd., Lavington House, 25 Lavington Street, London SE1 OPF. Prices include postage and VAT. In the case of overseas orders, add 60p.

#### BACK NUMBERS

Some back issues are available from the Post Sales Department, IPC Magazines Ltd., Lavington House, 25 Lavington Street, London SE1 0PF at 85p inclusive of postage and packing.

#### QUERIES

We regret that we cannot answer technical queries over the telephone nor supply service sheets. We will endeavour to assist readers who have queries relating to articles published in *Television*, but we cannot offer advice on modifications to our published designs nor comment on alternative ways of using them. All correspondents expecting a reply should enclose a stamped addressed envelope. Requests for advice in dealing with servicing problems should be directed to our Queries Service. For details see our regular feature "Service Bureau". Send to the address given above (see "correspondence").

### this month

	Notes on these well engineered and reliable St many of which have come on to the secondhal ex-rental from Rediffusion. Including advice or pre-purchase inspection.	nd market
163	Letters	
164 164	Video Synthesizer Review  Something a bit different to add to your video the Chromascope C101 generates an almost et variety of pseudo-random patterns in colour. I bias and pattern timing can be controlled, and for an audio input is included.	ndless The colour
466	Teletopics News, comment and developments.	
468	The Rediffusion Mk. 4 Chassis, Part 1 The circuitry and technical features of this adversed receiver-monitor chassis. Particular attention is video/audio interfacing, the TDA3300B single-decoder and the automatic c.r.t. black-current system.	s paid to the chip
472	Ah For Yesterday!  Things have not been going with the usual sm efficiency, so Les gets a lecture. A few jobs are properly.	by Les Lawry-Johns ooth then done
473	Next Month in Television	
474	Colour Portable Follow Up  A new way of driving the SCS line output devisimple modifications, and the use of the TDA3 chip instead of the TDA3560.	
475	Service Notebook  Hints and tips on TV faults and repairs.	by George Wilding
476	VCR Servicing, Part 10  This time tackling faults in the chroma circuits VCRs.	by Mike Phelan used in
478	Readers' PCB Service	
479	Thorn's Stereo TV Sets  Thorn have recently introduced versions of the TX10 chassis featuring stereo sound circuits. A circuitry used and the method of generating systereo.	\ look at the
481	Routine TV Receiver Tests  Tackling common faults on the GEC C2110 ser solid-state colour sets.	by S. Simon ries
484	Long-distance Television  DX reception and conditions, a 6ft. parabolic of story of ch. E1.	by Roger Bunney lish and the
486	The LaserVision Disc System, Part 2 The difference between the CLV and CAV disc special effects available with the latter. Plus a l diagram of the player.	by Vivian Capel s and the block
488	VCR Clinic  Reports from Michael J. Cousins, T.Eng. (C.E.I  Dutton, R.J. Fox, Mike Sarre and Derek Snellin	
490 492	Service Bureau Test Case 235 OUR NEXT ISSUE DATED AUGUS	
	BE PUBLISHED ON JULY 21	

## **MANOR SUPPLIES**

TEST GENERATOR FOR TV & VCR.

TEST DEMONSTRATIONS AT 172 WEST END LANE





£115.00

- ★ 40 different patterns and variations.
- ★ Broadcast transmission accuracy (fully interlaced sync pulses with correct picture blanking).
- ★ EBU colour bars, BBC colour bars, whole rasters & split bars (specially useful for VCR service), white, yellow, cyan, green, magenta, red, blue and black.
- Chequerboard.
- ★ Mono outputs with border castellations, cross hatch, grey scale, vertical lines, horizontal lines and dots. UHF modulator output plugs straight into receiver aerial
- ★ Additional video output for CCTV & VCR.
- Facilities for sound output.
- ★ Easy to build kit. Only 2 adjustments. No special test equipment required.
- Mains operated with stabilised power supply.
- ★ All kits fully guaranteed with back-up service.
- ★ Also available with VHF Modulator.

Price of Kit	£80.50
Standard Case $(10\frac{1}{2}" \times 6\frac{1}{2}" \times 2\frac{1}{2}")$	£5.50
De Luxe Case $(10^{\prime\prime} \times 6^{\prime\prime} \times 2\frac{1}{4}^{\prime\prime})^{\prime\prime}$	£8.50
Optional Sound Module (6MHz or 5.5MHz)	£4.50
Built & Tested in De Luxe Case including Sound Modu	ıle

Post/Packing £2.00. All above prices include VAT 15%

#### PAL COLOUR BAR GENERATOR (Mk 4)



- ★ Output at UHF, applied to receiver aerial socket.
- ★ In addition to colour bars R-Y, B-Y etc.
- ★ Cross-hatch, grey scale, peak white and black level.
- ★ Push button controls, battery or mains operated.
- ★ Simple design, only five i.c.s. on colour bar P.C.B.

PRICE OF MK4 COLOUR BAR & CROSS HATCH KIT £40.25 P&P £1.20. DE-LUXE CASE £5.95. ALUMINIUM CASE £3.30, P&P £1.20, BATT HOLDER'S £1.70 P&P 85p, ALTERNATIVE STAB. MAINS SUPPLY KIT £5.55 (Combined P&P £1.80).

MK 4 DE LUXE (BATTERY) BUILT & TESTED £66.70 + £1.80 P & P. MK 4 DE LUXE (MAINS) BUILT & TESTED £80.50 + £1.80 P & P. VHF MODULATOR (CHI to 4) FOR OVERSEAS £4.60. EASILY ADAPTED FOR VIDEO OUTPUT & C.C.T.V.

(ALL PRICES INCLUDE 15% VAT)

#### MANOR SUPPLIES TELETEXT ADAPTOR KITS

MK 1 (Texas XMII) Cable remote control £170.20 p.p. £2.80 MK 2 (Philips/Mullard) Infra-red remote control £227.70 p.p. £2.80. Further details on request.

Goods available if in stock immediately over shop counter (Mail order between 3 days and 2 weeks

TV SERVICE SPARES

BACKED BY TWENTY YEARS EXPERIENCE & STAFF OF
TECHNICAL EXPERTS

Large selection tested colour panels for popular models.

SPECIAL OFFER Leading makers Tuner-Timer in De Luxe Case. 12 station touch tune UHF-VHF + IF amp. Video Audio Outputs, Digital Clock etc. Less than half original trade price £74.75 p-p £3.50.

TELEVISION MAGAZINE PROJECT PARTS

NEW COLOUR PORTABLE TV

TV PATTERN GENERATOR SMALL SCREEN MONITOR MONO PORTABLE TV LARGE SCREEN COLOUR TV PHONE, CALL, OR SEND FOR LISTS

WORKING MODELS & PANEL TEST SERVICE AT 172 WEST END LANE.

PHONE, CALL, OR SEND FOR LISTS
WORKING MODELS & PANEL TEST SERVICE AT
172 WEST END LANE.

TV SOUND IF TRANSISTOR, FULLY TESTED £7.82 p.p. £1.00.
SAW FILTER IF AMPLIFIER PLUS TUNER COMPLETE AND tested for T.V. SOUND & VISION £32.80 p.p. £1.20 (SUITABLE FOR USE WITH TELEVISION SIGNAL BOARDS).
SPECIAL OFFER TEXAS XMI TELETEXT MODULE NEW & TESTED. AT REDUCED PRICE£57.50 p.p. £1.60.

TELETEXT 23 BUTTON DE-LUXE HANDSET WITH 5 YDS. CABLE £7.80 p.p. £1.20. XMII INTERFACE PANEL (THORN) £2.10 p.p. 75p. CROSS HATCH UNIT KIT, AERIAL INPUT TYPE, INCL. T.V. SYNC AND UHF MODULATOR. BATTERY OPERATED. ALSO GIVES PEAK WHITE & BLACK LEVELS. CAN BE USED FOR ANY SET £12.65 p.p. £0.60, (ALUM CASE£2.60 DELUXE CASE£5.50 p.p. £1.20.) ADDITIONAL GREY SCALE KIT£3.35 p.p. 45p.

UHF SIGNAL STRENGTH METER KIT £1.60 (VHF version also available). ALUM CASE£2.60 DELUXE CASE£8.50 p.p. £1.80.

CRT TESTER & REACTIVATOR PROJECT KIT FOR COLOUR & MONO£29.40 p.p. £2.00.

BUSH Z718 BC6100 SERIES IF PANEL £5.75 p.p. 90p.

BUSH A816 IF PANEL (SURPLUS) £1.90 p.p. 90p.

DECCA "Bradford" IFT.B. POWER extental £5.75 each p.p. £1.40.

DECCA BOSERIES, IF FRAME TB £5.75 each p.p. £1.40.

GEC SERIES IMONO PANELS £2.10 p.p. £1.30.

GEC 2110 Decoder, RGB panels (extental) £5.75 each p.p. £1.00.

GEC 2040 IF PANEL £3.22 p.p. £1.40.

THORN 3000 LINE T.B. PCB £5.75 p.p. £1.40.

THORN 3000 SERIES CDA PANEL £2.88 p.p. £1.40.

THORN 3000 SERIES CDA PANEL £2.88 p.p. £1.40.

THORN 3000 SERIES COLOR PANEL £2.88 p. £1.40.

THORN 3000 SERIES COLOR PANEL £2.88 p.p. £1.40.

THORN 3000 SERIES COLOR PANEL £2.88 p.p. £1.40.

THORN 3000 SERIES COL

BUSH 145 to 186SS series	£9.20
BUSH, MURPHY A816 series	£9.80
DECCA 20/24, 1700, 2000, 240	
FERG., HMV, MARCONI, UL	TRA
850 to 1580	£6.80
THORN 1690, 1691	£10.50
GEC 2000 to 2038 series	£7.80
GEC series 1 & 2	£9.20
INDESIT 20/24EGB	£8,80
ITT/KB VC   200, 300	£8.80
MURPHY 1910 to 2417 series	
PHILIPS 19TG 170, 210, 300	£8.80
PYE, INVICTA, EKCO, FERR.	
368, 169, 569, 769 series	

NDESIT 20/24EGB£8.80	
TT/KB VC   200, 300£8.80	
(URPHY 1910 to 2417 series £8.80	
HILIPS 19TG 170, 210, 300 £8.80	
YE, INVICTA, EKCO, FERR.	
368, 169, 569, 769 series£8.80	
SPECIAL OFFER	
EC 2114J/FINELINE£5,50	
YE 40, 67£2.00	
HORN 1590/1591£5.50	
BVC ELEVEN (003)£2.00	
OLOUB LOBOR	

TUMINATION MENS.	ivew guai. p.p. 21.33.
S series £9,20	R.B.M. A823£5,60
' A816 series £9.80	R.B.M. Z179£6.70
700, 2000, 2401 £8.80	R.B.M. Z718£16.60
ARCONI, ULTRA	R.B.M. T20, T22£11.30
	R.B.M. T20, T22 Bobbin£6.44
£6.80 91£10.50	DECCA Bradford (state Mod No.)£10.15
series£7.80	
£9.20	DECCA 80, 100£10.15
GB£8.80	GEC 2028£5.60
700	GEC 2040£6.70
300£8.80	GEC 2110 Series£12.20
2417 series £8,80	ITT CVC 5 to 9£11.30
0, 210, 300£8.80	ITT CVC 30 Series £10.15
KCO,FERR.	PYE 691-697£14.80
KCO, FERR. 69 series£8.80	PYE 713-715£7.85
ALOFFER	PYE 731 to 741 £7.85
LINE £5.50	PHILIPS G8, G9£10.15
£2.00	DITT 100 670
91£5.50	PHILIPS 570£7.85
(002)	THORN 3000/3500 SCAN, EHT £7.85
(003)£2.00	THORN 8000/8500/8800£14,80
p.p, £ 1.40 Bobbins 80p	THORN 9000 to 9600£10.15

OTHERS AVAILABLE, PRICES ON REQUEST. ALSO F.OPTS.
TRIPLERS Full range available.
Special Offer: Thorn 1400 5 stick EHT Tray £1.72 p.p. 65 p.
THORN 3000/3500, 8000, 8500, MAINS TRANSF. £10.15 p.p. £1.80
6-3V CRT BOOST Transformers £5.80, Auto Type £3.20, p.p. £1.20.

CALLERS WELCOME AT SHOP PREMISES Telephone 01-794 8751/7346 THOUSANDS OF ADDITIONAL ITEMS AVAILABLE, ENQUIRIES INVITED LARGE SELECTION TESTED COLOUR PANELS POPULAR MODELS MANOR SUPPLIES 172 WEST END LANE, LONDON, N.W.6.

NEAR: W. Hampstead Tube Str. (Jubiline) Buses 28, 159, C11 pears deer W. Hampstead British Rell Strs. (Richmend, Broad St.) (St. Panetrae, Beeford) W. Hampstead (Brit. Rail) access from all over Greater London.

Mail Order: 64 GOLDERS MANOR ORIVE, LONDON N.W.11.

ALL PRICES INCLUDE VAT AT 15%

CLOSED FOR HOLIDAYS JUNE 21 TO JULY 3 INCLUSIVE.

# PART BEATLE

## **EXCLUSIVE OFFER-BARGAIN PRICE PANELS**

#### **ON/OFF SWITCHES**

THORN 1600, 1615, 3000, 3500, 8000, 8500, 9000, 9500, 9600, 9800. .50
RRI A823
DECCA 30

#### **MULTISECTION CAPACITORS**

RRI 300+300/350v	£ 2.00
THORN 1500, 150+150H00/350v	£ 1.50
THORN 8000, 2500+2500/63v	.75p
700/250v	.75p
400/350v	.75p
THORN 8800 1000/250v	.75p
THORN 9000 400/400v	£ 2.00
THORN 95/9600 220/400v	£ 2.00
THORN 1600/1615 200+200/300v	£ 1.00
RRI T20 220/400v	£ 2.00
ITT CVC 40/45 220/400v	£ 2.00

#### DROPPERS

.50p
.50p
50p
.50p

#### LOPT

RRI RANGER 2 and 3	
RRI A823	£ 3.50
RRI Z179	£ 8.00
TCE 9000 9200 9300	£ 8.00
9500 9600 9900	£ 8.00
1690	£ 8.95
9800	£16.00

#### MAINS TRANSFORMERS

THORN 3000 - 3500 £7.00

#### **EHT MULTIPLIERS**

THORN 9000 (ITT)	£4.50
THORN 9500 (VARO)	£9.00
THORN 8000	£2.00
TV 13 RECTIFIER STICKS	35p

#### **TUNERS - NEW**

TUNERS NEW	
MULLARD ELC 2000	£6.00
FAGUR SCF 29	£6.00
MULLARD U322	£6.00
MULLARD ELC 1043/05	£6.00



#### NEW COMPLETE PANELS 9000 SERIES

IF/VIDEO/CHROMA	£19.00
TIMEBASE	£15.00
LINE & POWER	£25.00
CYCLOPS	£ 4.00
RASTER CORRECTION	£ 3.00
SOUND OUTPUT	£ 2.00

#### 9500/9600 SERIES

LINE AND FIELD OUTPUT SWITCH MODE POWER SUPPLY RASTER CORRECTION IF/VIDEO/CHROMA TOUCH TUNER	£25.00 £15.00 £ 3.00 £19.00 £ 4.00
TUNER PANEL/REMOTE CONTROL UHF/VHF TUNER PANEL/REMOTE CONTROL UHF	£10.00
6 CHANNEL TOUCH PADS 12 CHANNEL TOUCH PADS NEON DISFLAY LED DISPLAY 6 CHANNELS LED DISPLAY 12 CHANNEL	£ 4.00 £ 4.00 £ 1.00 £ 1.50

SPECIAL OFFER T.V. STANDS 22" & 26" METAL ENDS WOODEN 'X' BAR £4.95



#### CALLERS BY APPOINTMENT



PLEASE SEND CHEQUE WITH ORDER ALLOWING 50p POST & PACKING ORDERS OVER £20 FREE P & P PLUS VAT @ 15% MINIMUM ORDER VALUE £3.00 nett

Please allow 21 days for delivery.



TUNERS -- NEW -- EX PANEL

THORN ELC 1043/05	£5.00
THORN ELC 1043/06	£5.00
MULLARD ELC 1042	£5.00
MULLARD U314	£5.00
MULLARD U322	£5.00

#### **FOCUS CONTROLS**

FOCUS STICKS RRI A823	75p
DECCA 30 SMALL	£1.00
DECCA 30 LARGE	£1.50
DECCA 80 SMALL	£1.00
DECCA 80 LARGE	£1.50
ITT CVC 20, 30, 40, 45	£1.50
THORN 3500	£1.50
THORN 8000	£1.50
THORN 9000	£2.00
THORN 9500/9600	£2.00

#### **TRANSDUCTORS**

3000, 3500, 8000, 8500	£1.00
G8	£1.00

#### **SUNDRIES**

DELAY LINES TAU 80	£1.50
DELAY LINES SDL 145	£1.50
LINE LINEARITY CONT. AT 4042/02	50p
PYE 713/715 4 PUSH BUTTON	£5.00
PYE 6 PUSH BUTTON	£7.00.
100K TUNING POTS, THORN, GEC	35p
100K TUNING POTS, PHILIPS G8	50p
VDR	50p
1 MFD MAINS FILTER 250v	75p
VA 8650	25p
4.443 CRYSTALS	50p
I C SOCKETS 14 PIN D/Q, D/D	10p
16 PIN D/Q, D/D	15p
18 PIN	20p
24 PIN	30p

#### **SLIDER POTS**

FROM 220 OHM LOG/LIN to 470K OHM eacl

SPECIAL DISCOUNTS AVAILABLE ON QUANTITY ORDERS SEND WRITTEN APPLICATION.

ALL ENQUIRIES:

STEVE GRAHAM AUDIO LTD. 20, VICTORIA ROAD, NEW BARNET, HERTS, EN4 9PF

# P. V. TUBES

Just phone your order through, we do the rest.



BARCLAYCARD

Telephone: Accrington (0254) 36521 Accrington (0254) 32611

WHOLESALE SUPPLIERS
OF TELEVISION COMPONENTS


#### 38A WATER STREET, ACCRINGTON, LANCS BB5 6PX.

		PEN MON-FR	l 9 a.m.	–4.30 p	.m. SA	_		a.m12	noon.	,
INTEGRATED CIRC AN240 3.84 AN2140 3.97 AN7150 3.97 CA555 46 CA741 25 CA748 45 LA4031P 3.21 LC7120 5.87 LM1303N 2.63 HM1303N 1.60 MC1307 H.00 MC1310P 1.50 MC1310P	M\$1515L 3.28 \$A\$550S 1.80 \$A\$550S 1.80 \$A\$550S 2.90 \$A\$550 2.90 \$A\$590 2.90 \$A\$590 2.90 \$L901B 4.45 \$L917B 6.25 \$L1310 1.80 \$L1327Q 1.20 \$L76544 2.05 \$N7603N 1.75 \$N76013N 5N76013N 1.65 \$N76013N 1.65 \$N76110N 89 \$N76115N 2.27 \$N76131N 1.30 \$N76131N 1.30 \$N76227N 1.155	TA720AP 3.77 T TA7205AP 3.72 T TA7222 4.07 T TA7310P 2.78 T TA7609P 4.39 T TAA300 58 T TAA310 2.83 T TAA320 2.00 T TAA350A 60 T TAA550 28 T TAA550 28 T TAA570 1.80 T TAA621-AX1 3.00 T TAA621-AX1 3.00 T TAA608 1.70 T TAA60B 1.70 T TAA60B 1.70 T TAA661B 1.20 T TBA120S 70 T	BA700 BA720A BA720A BA720C BA750 BA800 BA810AS BA820 BA920(D) BA950(EX) BA970 BA990 BA1441 CA160 CA760 CA270SQ CA800 CA3940 DA4440	2.45 TDA2530 2.12 TDA2532 2.12 TDA2524 2.12 TDA2524 2.15 TDA2540 99 TDA2561 1.35 TDA2561 1.70 TDA2581 1.70 TDA2581 2.40 TDA2581 2.40 TDA2680 1.20 TDA2680 1.20 TDA2680 1.20 TDA2680 1.20 TDA2680 1.20 TDA3680 1.20 TD	2.60 3.15 1.35 2.95 2.50 2.95 2.95 2.95 2.340	7.1.L. 7. 741.S02 741.S03 741.S05 741.S06 741.S08 741.S10 741.S11 741.S13 741.S14 741.S12 741.S22 741.S20 741.S23 741.S23	19 74LS38 19 74LS40 20 74LS42 19 74LS42 19 74LS48 19 74LS48 19 74LS51 19 74LS53 37 74LS53 19 74LS74 19 74LS74 19 74LS76 19 74LS76 19 74LS78 19 74LS78 19 74LS86 19 74LS88 19 74LS88	20 74LS93 20 74LS107 36 74LS109 74LS119 80 74LS113 80 74LS114 91 74LS125 19 74LS125 19 74LS126 26 74LS132 26 74LS132 26 74LS136 27 74LS151 22 74LS153 60 74LS155 60 74LS155 62 74LS157	74LS197 74LS240 74LS241 74LS241 74LS242 74LS243 74LS243	60 74LS251 54 60 74LS253 1.00 74LS258 67 65 74LS259 67 65 74LS259 67 65 74LS273 80 65 74LS283 50 67 74LS383 1.54 66 74LS365 1.66 67 74LS366 36 68 74LS366 36 69 74LS368 36 69 74LS368 36 74LS369 36 74LS369 36 74LS374 99 76 74LS374 99 74LS374 1.20 74LS374 1.20
MC1495L 3.00 MC14011BCP 42 MC14049UB 43 ML231/ETTA6016 2.20 ML236 5.35 ML237 1.95 ML238 4.20 ML239 4.20 ML239 4.20 ML239 4.20 ML239 2.50 ML920 3.29 ML920 3.29 ML920 3.29 ML920 3.79 ML921 3.80 MSN5807 7.87 PLL02AG 9.89 MS1513L 2.80	SN76532N 1.50 SN76533N 1.38 SN76033N 1.65 SN76544N 1.35 SN76650N 1.05 SN76666N 80 SN76666N 80 SV153 2.74 TA7050P 95 TA7074P 1.00 TA7108P 3.43 TA7120P 2.43 TA7130P 1.93 TA7141P 1.93 TA7171P 1.85 TA71717P 1.85 TA7173P 1.85 TA7173P 1.85	TBA120AS 70 TBA120B 1.30 TBA120B 1.30 TBA120B 1.30 TBA120U 1.00 TBA395 2.20 TBA395 2.20 TBA396 2.75 TBA440P 2.50 TBA440P 2.50 TBA480(D 1.20 TBA510 3.00 TBA520D 1.20 TBA520D 1.20 TBA550C 1.20 TBA550C 1.58 TBA550C 1.58 TBA550C 1.58 TBA550C 1.59 TBA550C 1.59 TBA550C 1.59 TBA550C 1.50 TBA550C 1	DA1003A DA1004A DA1006A DA1035 DA1035 DA1044 DA1170 DA1190 DA1270 DA1327 DA1352B DA1412 DA2002 DA2140 DA2020 DA2140 DA2020 DA2020 DA2030 DA2030	1.95 UPC11252 2.95 UPC11362 2.95 UPC1360 4.70 UPC13801 4.70 UPC13801 4.70 CA3065 1.70 7805 71 1.60 7806 77 1.60 7806 7812 78 4.70 7818 71 4.70 7818	2.95 C 4.15 C 4.15 H 3.86 5.50 SE REG. I.C. 8 7905 98 8 7906 98 8 7912 98 8 7912 98 8 7918 98 9 7915 98 9 7912 98	4000 SERII CONTROLL CONTROL CONTROLL CONTROLL CONTROLL CONTROL CONTROL CONTROL CONTROLL CONTROL CONTROLL CONTRO	S 4028B 4029B 1 4032B 1 4032B 7 4038B 21 4040B 21 4040B 21 4044B 76 4046B 31 4047B 66 4050B 76 4050B 7	64 40708 90 4071B 90 4071B 80 4072B 80 4073B 99 4075B 72 4076B 58 4077B 71 4078B 71 4081B 70 4093B 70 4094B 13 32 4160B 72 4161B 72 4162B 72 4162B 72 4162B 73 4505B 74 4050B 75 4505B 76 4078B 77 4094B 78 4094B 79 4094B 79 4094B 70 4094B 70 4094B 71 4160B 72 4161B 72 4162B 73 4165B 74 4505B	222 45148 1 222 4516B 1 22 4516B 60 4516B 222 4519B 222 4520B 1 43 4522B 1 4526B 22 4520B 1 4526B 22 4520B 1 4528B 1 4528B 1 4528B 1 4531B 1 4531B 1 4531B 1 4531B 1 4531B 1 4531B 1	76 4539B 77 72 4541B 95 6.68 4543B 1.20 8.8 4551B 96 8.8 4553B 2.40 76 4556B 48 64 4560B 1.20 76 4556B 48 64 4560B 1.20 88 4580B 3.20 88 4581B 1.20 88 4580B 3.00 88 4584B 40 62 4582B 30 04 4584B 40 62 4585B 84 62 4585B 84 62 4585B 2.20 64 4584B 40 62 4585B 2.20 64 4584B 40 64 4584B 40
SEMICONDUCTORS   AC107   35   BC1074   AC126   22   BC108   AC128   20   BC1084   AC128   20   BC1094   AC128   20   BC1094   AC128   25   BC1094   AC176   25   BC1094   AC176   25   BC1094   AC187   26   BC1174   AC188   25   BC1174   AC188   25   BC1174   AC188   AC	A 20 BC182 9 BC182LB 10 BC20 BC20 BC20 BC20 BC20 BC20 BC20 BC2	BIO549 8 BD410 55 BC559 7 BD434 55 BC556 9 BD434 55 BC556 9 BD438 94 BC557 8 BD438 94 BC557 8 BD438 94 BC72 13 BD507 52 BD115 32 BD509 56 BD1140 65 BD510 60 BD1244 60 BD517 60 BD1244 60 BD517 60 BD132 35 BD696 1.49 BD131 33 BD520 75 BD133 40 BD432 1.55 BD133 40 BD432 1.55 BD138 27 BF117 36 BD138 27 BF117 36 BD138 23 BF154 12 BD138 23 BF154 12 BD138 23 BF154 12 BD140 31 BF158 12 BD166 52 BF177 26 BD180 1.30 BF154 12 BD166 52 BF177 28 BD180 1.30 BF154 12 BD166 52 BF177 28 BD180 1.30 BF154 12 BD166 52 BF177 28 BD180 1.30 BF154 12 BD180 1.30 BF154 13 BD180 1.30 BF	BF241   15     BF256   28     BF257   28     BF258   25     BF258   25     BF258   25     BF273   12     BF271   30     BF311   30     BF311   30     BF311   30     BF337   30     BF338   34     BF355   35     BF362   37     BF868   12     BF458   28     BF459   27     BFR89   17     BF742   28     BF743   28     BFW59   30     BFW5	5 BRI03 59 BRC4443 80 BRX46 40 BRX473 30 BRX46 40 BRX59 30 BRX56 57 BRI02/500R BRI06 1.00 BRI07 1.68 BRI07 1.69 BRI08 1.80 BRI07 1.69 BRI08 1.80 BRI08 1.8	1.55 2N696 21	2N2905 2N3905 2N3905 2N3905 2N3902 2N3902 2N3905 2N3906 2N3906 2N3906 2N5296 2N	CERAMIC FILTERS 6Mhz 74 5.5Mhz 74 5.5Mhz 74  74 75.5Mhz 74 76 77 78 78 78 78 78 78 78 78 78 78 78 78	ALL AVAILABI EXCHANGI 17" A44/271X 18" A47/343X (S 18" A47/343X (S 18" A47/343X (S 20" A56/120X 22" A56/120X 22" A56/120X 26" A66/120X 26" A66/120X 26" A66/140X (4 26" A51/161X 22" A56/510X P.I.L. TUBES your own glass 27" A56/120X 28" A47/343X 19" A47/343X 19" A47/343X 29" A56/120X 20" A51/110X 20" A51/110X 20" A51/110X 20" A66/120X 20" A66/120X 26" A66/120X 26" A66/120X 26" A66/120X 26" A66/120X 26" A66/120X 26" A66/120X	E BASIS FRDM T 30.00   30.00   30.00   30.00   30.00   30.00   30.00   34.00   34.00   34.00   34.00   34.00   50.00	GLASS FOR GLASS RADE COUNTER  NB Mail Order supplies of tubes. We will send 12" + 14" portable for £5 carriage. For 20" + 24" Mono and all Colour tubes please ring for quotes on next day delivery service and quotes for the return of old glass Certain tube types can be supplied without a glass charge exchange with a basic glass charge exchange with a last glass charge of the please ask – we will try to help  DISC CERAMIC CAPACITORS RIV (12kV Wlag) 39pf 200pf 150pf 220pf 150pf 220pf 180pf 250pf 30p
BA154 6 BYX5	BC548	1.18 THORN 1500 5 Sticl 1.18 THORN 1500 1  S THORN 3000/3500 THORN 8000 THORN 8000 20 DECCA 1730/1830 DECCA 130/1830 DECCA 430 DECCA 430 DECCA 400 V- UNIVERSAL ITT GEC 2100 GEC 2200 (20AX) GEC 2400/2028 GEC 2110 Pres Jan GEC 2110 Pres Jan HILIPS GB Short F PHILIPS GB Short F PHILIPS GB PYE 691/3 V- PYE 713/4 Lead	BR100	5 R.B.M. A825  5 R.B.M. A825  5 R.B.M. A825  6 R.B.M. SA25  6 R.B.M. SA25  7 V111  7 V113  8 R.B.M. 2718  7 PHILIPS G8  7 PHILIPS G8  7 PHILIPS G8  7 PHILIPS G9  7 PHILIP	imilar to Siemei 5/9 20/25/30 (Mullar 20/25/30 (Mullar 74 TV18 75 TV20  DUTPUT TRA Mono 22" )/300 Mono	6.65 5.95 rd) 5.95 6.80		REAR CONVER  9.00 8.58 9.45 9.50 6.65 9.60 8.00 7.75 6.90 11.33 11.33 10.65 4ains 10.00 8.68 9.68 18.00 12.50	PHILIPS 210/50 PHILIPS 68/506 PHILIPS 68/506 PHILIPS 68/506 PHILIPS 68/506 PHILIPS 68/506 PHORN 1500 THORN 1500 THORN 1500 THORN 8500 WIREWOUN WIREWOUN TWENT 18-10K TW 1R-10K 1W 1R-22K 11W 1R-22K	Philips G8) 20.00  5/15/45R 1.70  5/56R/27R 1.19  R 1.04  50 30R/125R/2k85 1.75  51 -/118R/148R 93  11 47R Section 50

							FUSES Per	Pack	LABGEAR
P		1	J. TU	JRF!	5	14" QUICK B		of 10 73	CM7025 UHF High Gain MHA 24V (Specify A-B or C/D) 15.66
_				T		250ma-500ma 1 5A-2A-2 5A		54 45	CM7061 Power Unit 12V 10.19 CM7062 Reg Power Unit 12V 11.11
PYE 16	9 (200/2	00/10	T ELECTROLYTICS 0/32) 2.12	Mullard ELC1043/05	RS AND ASSEMBLIES 7.60	11" ANTISUE	IGE	A 10EA	CM7060 MHA 10db 12V W/B 8.51 CM7065 VHF/UHF MHA W/B 12V 12.39
	S 320 (4 30 (400			Mullard ELC1043/06 4 P/B DECCA/GEC/ITT	7.60 5. <b>8</b> 0	1 5A, 2A	a, 600ma, 630ma, 750ma, 850ma, 17	1.60	CM7067 UHF 12V MHA (Specify A-B or C/D) 9.26 CM7063 UHF 12V MHA High Gain (Specify A-B or
	80 (400			6 P/B DECCA/GEC/ITT 4 P/B PYE	7.00 9.00		IRGE	2.49	C/D) 13.78 CM7053 Behind Set UHF Amp. (Mains) 11.24
DECCA	1700 (2) S G8 (60	00/200	0/400/350V) 4.83	6 P/B PYE PHILIPS G8 Tuner	16.00 10.50	80ma	inot.	3.43 2.30	CM7054 Behind Set UHF Amp. (Battery e g
PHILIP	S G9 (60 S G11 (4	0/300	V) 2.21	PHILIPS G8 Ass. (Square PHILIPS G8 Ass. (Slopin	e/Early) 13.50	160ma, 200m		2.09	CM7043 Second Set Amp. UHF 10.47
PYE 69	1/7 (200,	300/3	50V) 2.39	PHILIPS G9 Tuner	10.50	315ma, 500m 25A, 315A	a, 630ma, 800ma, 1A, 125A, 16A,	2A 1.18 1.59	CM7063 Dist. Amp VHF/UHF 17db/output 12V 19.14
RBM A	1 (600/30 \823 (250	0/250		PHILIPS G11 Tuner ITT/PYE/GEC 7 Button F		20mm QUICI	<b>( BLOW</b> a, 500ma, 630ma, 800ma	81	CM7073 VHF/UHF 8+1 Dist Amp 37.37 CM9700 27mhz CB Suppress 3.50
RBM 2	<b>18</b> 23 (600 146 (300	/300/3	350V) 3.15	GEC 2110 6 way P/B U321 UHF Tuner	7.75 7.50	1A, 125A, 1	5A, 2A, 2 5A, 3 15A, 5A	40	CM6011 Outdoor Splitter (2 way) W/B 6.76 CM9003 Flush Single Outlet 1.27
ITT CV	OA (200/ C5/9 (200	0/200/	75/25) 2.47	THORN 8800 SELECTOR (HMV Model 2725/6 v	vay round button) 7.50	1" MAINS 2A, 3A, 5A, 1	0A. 13A	91	CM9010 Flush Twin Outlet 1.69 CM6006 6 Way Passive Splitter 10.97
ITT CV	C 20 (22) 110 (6 <b>00</b> /	0/400\ 250V)	/) 2.00 1.94	THORN 9000 SELECTOR	11.40 7.20	<del>                                     </del>		-	CM7042 TV Games Combin. 2.43 CM9009 Flush TV/FM Outlet 2.63
GEC 20 GEC 20	)40 (1000 )40 (300/	/2000, 300/15	/35V) 1.19 50/100/50) 4.10	HITACHI 4 way Chan S	elector (Also Rank A823) 8.00	Aerial Jump	ACCESS. Lead 2m 90 Aerial Isolator Kit	2.08	
THORN	I 3500 (4	00/40	V) 30 /100/16/275V) 1.83	RR1 T20A 6 way Chan 5 RR1 T20/22/26	Selector 9.75 11.00	Triang Spi Surface Mou		ICF -	CM6038 UHF/VHF 625 Pattern Gen 91.47 CM6052 UHF/VHF PAL Colour Bar Gen 223.86
THORN	I 1400 (1	50/10	0/100/100/150/320V) <b>2.79</b> 0/100/300V) <b>2.01</b>	PHILIPS 8 way TIP Switch	h Unit (suitable for all G11) 23.00	Splitter Surface Mou	nt Outlets 80 CS200/SP Comb/Splitter	2.96	CM7056 Teletext Adaptor 210.00
THORN	l 1500 (1	2/300		SWI	TCHES	Coax Plugs	per 10 1.80 SB11 Indoor Splitte per 10 1.80 COB11 Single Out	er 1.91	COSTO CON CONTRACTOR DOCUMENTS
THORN	3500 (1   3500 (1	000/63	3V) 65	4A Double Pole On/Off : General Purpose Pusi		P.V.C. Tape F.M. Plugs	TRR/VSP Transform	mer	DY802 72 GY501 1.45 PFL200 1.35 DY86/7 66 GZ34 1.56 PL36 1.15
THORN		00 (2	500/2500/63V) 1.54	Philips G8 Push On/Off : 4A Double Pole Rotary (	Switch 1.38		40 Super Set Top Aei		ECC81 60 KT66 7.00 PL81 94 ECC82 68 KT88 8.00 PL82 46
THORN	8000/85 9000 (4	00 (40	00/350V) 2.56	A1 Beam Switch (THORN	N 3500) 50	Reducers for	PL259 16 XG8 High Gain Aer	7.80	ECC83 60 PC86 81 PL83 1.43 ECC84 80 PC88 81 PL84 84
GEC (2	00/200/1 ACITO	50/50		GEC 2110 A1 Control IM GEC 2040 On/Off Switch	5 (Red, Blue, Green) 58	27mhz Attenuators	2.10 A-B-CU or W/B		ECC85 98 PC92 90 PL95 1.00 ECC88 1.35 PC97 1.14 PL504 1.50
	XIAL			On/Off Switch G11/G12 On/Off Switch GEC/TCE	1.58	18db	1.60 and accessories avert Top 2.20 from trade counter	vailable	ECF80 80 PC900 80 PL508 2.30 ECF82 88 PCC84 70 PL509/19 4.50
Volts 6V3	33 33	9		ETON PRESET POTS	CONVERGENCE	PRE-SETS	SUNDRY TUNER ACCES		ECF86 1.50 PCC85 85 PL802 3.00 ECH81 1.04 PCC88 82 PY33 61
10V	22 47	8	Horizonta 100R-220R-470R-1K0-2K2-	or Vertical 4K7-10K-22K-47K-100K-	3 Watt complete with 5R0-6RB-10R-15R-20R		RANK Tuner P B	 35	ECH84 1.13 PCC89 79 PY88 81 ECL80 84 PCC189 1.02 PY500A 1.90
	100 220	10 12	220K-470K-1M0	15p each	50R-100R-200R-500R	35		35 35	ECL82 77 PCC805 1.40 PY800/1 69 ECL86 84 PCF80 75 UCF80 67
16V	470 33	20 11		TON PRESET POTS	METRIC CONVERGENCE	C E POTS	RANK Orive Cams	10	EF80 68 PCF86 1.13 UCH81 1.43 EF85 68 PCF200 1.35 UCL82 84
	68 220	11 14	100R-220R-470R-1K0-2K2- 220K-470K-1M0-2M2-4M7	4K7-10K-22K-47K-100K-	PHILIPS G8	35	GEC 2110 Tuner Neons	14	EF86 1.19 PCF800 1.38 UCL83 94
	1000 3300	20 53		NTIOMETERS	EVER READ		SUNDRIES		EF183 68 PCF802 86 U26 1.30
25V	10	8	Lin or Log		13A Compact Plug 13A Super Plug	43 64	Delay Lines DL60 DL700	2.20 2.20	EH90 1.02 PCF806 1.30 6F23 85
	22 47	8 10	1K 55p		13A Rubber Plug	69 1.79	DL50	2.20	EL81 2.05 PCH200 1.45 PL802T 3.00
	100 220	12 19	2K2 55p	47K <b>55g</b> 470K <b>55g</b>	13A 3 way Adaptor	2.15 88		25p mtr. 4.35	EL84 68 PCL82 78 40KD6 4.50 EL90 82 PCL83 2.00 21LU8 3.00
	470 1 <b>000</b>	24 38	MIDGET	CONTROLS	Cordgrip Lamp Holder 13A Trailing Socket	62 1.00		12 <b>4.80</b> 78	EL509 4.50 PCL84 81 17DW4A 1.60 EY86/7 68 PCL85/805 90 3AT2B 2.25
	2200 4700	48 80	Insulated Spine Log or Lin Without Switc	ile Length 44mm h	Flex Connector Ceiling Rose	60 65	Moulded Plastic Hex 6mm Trim Tools		EY500A 1.50   PCL86   81   12BY7A 3.75     SPECIFIC   L.E.D.'s
40V	10 22	10	5K-10K-25K-50K-100K-250I		13A Shaver Adaptor Single Socket Mount Bo	1.10			COMPONENTS 5mm T1 PACKAGE
	400	10 30	With D.P.S.T. Switch Log: 5K-10K-25K-50K-100k	( <b>81</b> p	O. M. Carlanda an D		Focus Holder	2.00 5.50	G8 Knobs Sm Red 12
63V	1 22	8	250K, 500K, 1M, 2M THERMAL CUT OUT	PALL TITLIPAL	5A Extension Lead 13A Switched Socket	5.86 1.40		f 5 1.65	EW Correction Coil G11 95 Yellow 14
	4.7 10	8 10	THORN 3000 2A Metal 1	.60 POTS	13A Double Switched So		64mm	1.71 1.80	THORN
	15 22	12 10	THORN 8500 2.5 Plastic	100K 55			57mm 89mm	1.65 1.90	1591 Speakers Sm
	47 100	18 20	GEC 2040 Metal 2	.50 PHILIPS G8 DECCA, RANK 55	BATTERIES	····	Torch (handy for tool box)	42	1500 Frame Hold 390K 32 Red 12 1500 Line Hole 470K 32 Green 14
	220 470	32 40	THICK FILM RES	ISTOR NETWORK	CHARGERS CH1/22 For PP3/NN1604	6.40	SM Neon Screwdriver	1.18 40	1500 Contrast 1K5 32 Yellow 14 Focus Control Thorn/GEC 1.83
	1000 2200	56 85	THORN 3500 (5 pin connection PYE 731 (6 pin connection	tion) 1.98	1 battery (RX22) CH4/50 For HP7/NN1500	5.55	DIN Plugs 3 pin 4 pin 180° 5 pin	22 22 20	DECCA 100 Bridge Transformer 97 COX21 62
100V	10	13	THORN 9000 (Circuit Ref.)	7 2.20 R704/7) 1.98	1-4 batteries (RX6)		Stnd 5 pin Phono Plugs	20 20 12	30 Series Width Control 50 COX22 66
	22 47 100	15 20		RODUCTS	- CH3/RX6 For SP2/HP2/NI SP11/HP11/NN1400		Car Aerial Plug   2 5mm Jack Plug	12 18 14	Height Control 2M2 25 RED UNLT
	220	29 35	Please send large S.A.E. DF615 Full Range Speaker	for full EAGLE Catalogue 63" 8.95	HP7/NN1500 2-4-6 batteries in pairs. (RX6-RX14-RX20)	14.00	35mm Jack Plug Stnd Jack Plug	14 20	COLOUR LED.
450	1 4.7	25 30	SE500 Headphones SE540 Headphones with \	3.75	CH3/RX4 For SP2/HP2/NI	N1300	Stereo Jack Plug 5A Connector Block (12)	36 40	Red/Green/
	10 22	30 58	SE600 Lightweight Headp		SP11/HP11/NN1400   HP7/NN1500	9.55	Fuse Wire 5A-15A-30A  Battery Plug Thorn TV's	5 28	WELLER Iron 15W 4.31 V518P 76
500	33 1	64 32	Multimeters KEW 7N	2,000 opv 5.25	2-4 batteries in pairs (RX) BATTERIES	5-RX14-RX20)	Gen Purpose Power Supply 9V 200ma	3.25	WELLER 3/16" Single Flat Tip 51 MIN Soldering Iron 5 00 For stnd range
	10	32	EM5 EM10	5,000 opv 9.95 10,000 opv 11.50	RX6 - HP7/NN1500 RX14 - SP11/HP11/NN140		12V 200ma 12V 200ma Mains Connector 4 way 13A	5.00	WELLER Heat Gun 11.75 LE D as above (Pair) Tips for Gun 42
600	1 AIVED	. 35	EM50 EMC321 Carrying Case for	50,000 opv 19.95 above 2.25	RX20 - SP2/HP2/NN1300 RX22 - PP3/NN1604		TEST EQUIPMENT	5.00	WELLER Cordiess Iron   24.78   5mm   4     ANTEX Soldering Iron 25W4.89   We accept
DIE	AIXED Lectric		Digital Meter TS1000 MM20 20,000 0 P.V.	44.50 21.95	VIDEO/AUD	_	Portable Oscilloscope	150.00	Solder Remover Sucker 6.50 Access
Volts D.			MM50 50,000 0 P V MM100 100,000 0 P V	25.95 36.50	VHS E180 Video Tape PHILIPS VCC 240 (2x2)	7.00 8.06		10.90 155.00	500G Reel Solder 7.00
250V 0. 400V 0.	22mF	84 20	Case for MM100 T1206 2 Station Intercom	15.95 6.95	PHILIPS VCC 360 (2x3) PHILIPS VCC 480 (2x4)	12.08 16.11	CRT Tester/Rejuvenator KHP30 Measuring Probe (3 okv)	172.00	250G Solder 3.50
600V 0 1000V 0	01mF	38 20	DATA BOO	KS (No VAT)	Video Cassette Cases (an Video Record Heads VH	y format) 80 S 30.00	T19 Transistor Tester	29.95 9.80	HOW TO ORDER
0.	047mF 033mF	29 31	Transistor Equivalent TVT 80 A-Z only	3.75	Video Record. Heads Phil V2000	lips 49.00	T120 RF Signal Injector Avo 8 Test Lead Set	4.00	ADD 65p per order for Post and Packing (UK) (Export orders will be charged at cost)
0.	1mF 22mF	32 48	TVT 80 2N/2S series only TVT 80/80 A-Z and 2N/2S	4.00	Scotch Audio Tape C90 Ferric	65	Degaussing Coll (stick type)	15.50	THEN ADD 15% VAT TO TOTAL COST.  Orders which contain aerosols or degaussing coils
1250V 0.		75 45	LIN IC Books LIN 1 LIN 2	5.95 5.95	C90 Super Ferric	96	CEBUICE AIDS		are very heavy - please add extra 30p per can/coil First Class Mail is used whenever possible.
1500V 0.0		85 19			SERVICE AII SERVISOL Freeze-It	92	SERVICE AIDS SERVISOL Aero Duster	90	All enquiries S.A.E. please. VAT invoice on request.
0.	0047mF 022mF	20 24	Electrolube Adhesive	E PRODUCTS 59	SUPER SERVISOL SERVISOL Foam Cleanser	84 82	SERVISOL Excel Polish Penetrating Fluid	74 70	SEE SPECIAL NOTE RE MAIL ORDER TUBE COSTS.  Goods are despatched on the day we receive your
0. 0.	033mF 005mF	59 60	Electro-Mech lubricant Elect. cleaning solvent	1.39 1.50	SERVISOL Plastics Seal SERVISOL Silicone Greasi	85 e 98	Fire Extinguisher 640G Heat Sink Compound 25G	2.60 1.05	order If for any reason we are out of stock we will try to inform you as quickly as possible
2000V 0.	0052mF	70	Freezer Foam cleanser	1.39 1.00	SERVISOL Tubes Silicone SERVISOL Aero Klene	Grease 1.56 72	Silicone Rubber Tube 110G Solda Mop standard reel	2.98	We try our best to give a speedy fair and efficient service. As our regular customers know, orders
CAP	RAMIC ACITOR		Heat transfer compound Silicone compound	1.07 1.81			IONO TUBES		telephoned in before 4 p.m. will be despatched the same day
63V A ra	inge of p		Special contact fluid (Snor Permagard		MULLARD A31/510 110° MULLARD A34/510 110°	12" 17.00 14" 18.50	VEGA A61/120WR 24" VEGA 12" 90° (Japanese Types	16.90 s) 15.00	Give us a ring - we'll give you service Please ask if what you need is not listed - we will
22pF-470		6р	Elec. mech lubricant pen	69	VEGA A50/120WR 20"	14.50	CME1520 (15" Mono)	15.00	try to help

## **B.K. ELECTRONICS**

INCREASE YOUR PROFITS - IMPROVE YOUR SERVICE WITH RELIABLE COST EFFECTIVE TEST EQUIPMENT



#### SAFGAN DT-420 **DUAL TRACE SCOPE** 20MHz BANDWIDTH

- SPECIFICATION

  ± CH1, CH2: 5mv/div-20v/div

  ± Time Base: 1 sec/div-100ns/div

  ± XY Facility: Matched XY inputs

  ± Trigger: Level control, ± slope selec-
- Auto, normal, TV triggering
- Z-Modulation CAL output 1V 1KHz Graticule blue ruled 8×10 div (4"
- H215mm, W165mm, D280mm
- Weight: 4kgs Supply: 200-240V, 40-60Hz

PRICE £199 + £29.85 VAT Probes as Thandar below.

BRITISH MADE - RELIABLE - 18 MONTH GUARANTEE


#### **LEADER LCT-910A** C.R.T. TESTER-REJUVENATOR

Our top selling instrument is designed to readily test the various characteristics and rejuvenation of both colour and B/W C.R.T's.

\* Tests for shorts and leakage between

- ★ Tests cathode emission characteris
- ★ Separately checks condition of guns.
   ★ Removal of short and leakage between electrodes.
   ★ Checks heater warm-up characteris-


- ★ Rejuvenation of low emission cathodes with automatic timing.
  ★ Super rejuvenation with manual control.
- ★ Complete with tube base adaptors. Size: H 230mm W 330mm D 120mm.



PRICE £145 +£21.75 VAT

#### THE VERY LATEST SC110 LOW POWER, FULLY PORTABLE OSCILLOSCOPE.

The new Thandar SC110 represents a break-through in oscilloscope development. The SC110 is LESS THAN TWO INCHES thick and weighs under two pounds, yet retains the standard features and FITS IN A BRIFFCASE controls of a bench oscilloscope.



1980 GOLD MEDAL winner of the B.R.N.O. EXHIBITION, the largest Trade Fair held in Eastern Europe.

- Full Sized Performance

  10 MHz bandwidth.

  10 mV per division sensitivity.

  Full trigger facilities are provided including TV frame, or TV filtering.

  Runs on 4 to 10V DC via disposable batteries, re-chargeable cells, or AC

FULLY GUARANTEED

LEADER HIGH VOLTAGE METER EHT PROBE Measures up to 40 K.V. D.C. with SAFETY BUILT IN METER PRICE £18 + £2.70 VAT

ALSO AVAILABLE Analogue Multimeters Digital Multimeters Oscilloscopes Signal Generators Digital Frequency Meters Pattern Generators CRT Tester/Rejuvenator T.V. Field Strength Meter LARGE 25p S.A.E. FOR COMPLETE LIST.

U.K. Post Paid. Export orders welcome, please deduct V.A.T. and include an additional £5.00 for Overseas carriage. Mail Order only. Callers by appointment. Barclaycard/Access orders welcome, or Cheque, Bank Draft etc., with order please. Large S.A.E. for technical leaflets of complete range.

B. K. ELECTRONICS, Dept.



37 Whitehouse Meadows, Eastwood, Leigh-on-Sea, Essex SS9 5TY. Tel: (0702) 527572.



Starting your own TV rental company? Or in business already? Either way, MTV can offer you a great commercial break.

Because we're the biggest name in used TVs. And give you only the best.

With over 8000 sets in our computerised warehouse we can offer a continuous supply of top name, quality sets. Serviced or unserviced.

Also available:

Full range of stands. Tested tubes.

Untested panels. TV aerials.

Quantity discount.

Contact: Derek Harbone (0562) 743735

All offers subject to availability at time of order



MIDLAND TV TRADE **SERVICES** 

Campion House, Franchise St Kidderminster, Worcestershire DY11 6RE

Prices From:

GUARANTEED COMPLETE - GOOD CABINETS SPARES AVAILABLE

PYE CT 205/CT 200 · BUSH A823 · TH 3500/8500 · PHIL G8 DECCA BRAD · ITT CVC5 · JAP · GRUNDIG

D & S ELECTRONICS

656 WIMBORNE RD, BOURNEMOUTH TEL: 0202 522592

#### **APOLLO**

#### HIGH TEMPERATURE PUMPED COLOUR TUBES

Fast Mail Order service to any part G.B. Delivery 2-3 days. Just phone for a quotation. Delivery Manchester area free same day. Two year guarantee. Fitting while you wait or in your home £20 extra. Also PIL types & Toshiba.

18" A47 - 342×343× A49 - 120×/192× A51 - 220×/110× 19 £37.00 20" £38 00 22" A56 -120×/123×/140× £38.00 A63 - 120× A66 - 120×A67 - 120×/140×/150 £39.00 £39.00 26×

G8 transistorised colour TVs Reedy Serviced and Polished for resale £89 inc. delivery. Philips 1500/01 Video Long Play Kits £99.

061 799 0854 24 hour answering service. 43 Clarke Cres, Little Hulton, Nr. Manchester M28 6XM.

#### TV LINE OUTPUT TRANSFORMERS

(Prices include VAT at 15%)

Discount to Trade Post and Packing 85p Goods sent by return post

	Count to Hudo 1 ost u	iiu i uon	ang out account by rotain p	,050
RANK	BUSH MURPHY		DECCA	
Z146 A	640 dual std mono	9.48	MS1700 2001 2020 2401 mono	9.26
Bush A	1792, A793 single std mo	no <b>9.48</b>	MS2404 2420 2424 mono	9.26
A774 s	ingle std mono	9.48	1210 1211 1511 portable	11.09
A816 s	olid state mono	10.43	GYPSY portable	10.24
Z712 T	16a T16b mono portable	10.43	CS1730 1733 colour	10.00
A823 A	823b A823av colour	11.98	CS1830 1835 colour	10.00
Z179 Z	722 series colour	12.00	'30' series BRADFORD colour	10.00
Z718 1	3" series	14.00	80 series colour	10.00
Z718 20	)" 22" 26" series	14.00	100 series colour	10.00
T20a T	22 series colour	12.00		
G.E.C.			PHILIPS	
	2064 dual std mono	9 50	170 series dual std mono	9.20
	2105 3112 to 3135	9.50	210 300 series mono	9.20
	Y" FINELINE	9.50	320 series solid state mono	
	ortable mono	9.50	G6 single std colour	19.88
	35 M1501H portable mor		G8 series colour	10.35
	STD hybrid colour	11.59	G9 series colour	10.35
	STD hybrid colour	11.59	G11 series colour	17.36
	STD solid state 90°		KB-ITT	
or 110°		10.00	VC200 VC205 VC207 mono	9.20
EERCI	JSON HMV MARCON		VC300 VC301 VC302 portable	_
	91 1592 1593 mono	9.50	CVC1 CVC2 colour	10.35
	13 1712 mono	9.50	CVC5 CVC7 CVC8 CVC9 colour	
	191 mono	10.00	CVC20 series colour	10.74
	i15 series mono	12.00	CVC30 CVC32 series colour	
	00 EHT or SCAN	9.15	CVC40 series	15.90
3000 35	OU LITT OF SCAN	3.13	01010 301100	15.50

If the Transformer you require is not listed please phone.

Tidman Mail Order Ltd., 236 Sandycombe Road, Richmond, Surrey.

Approx. 1 mile from Kew Bridge. Phone: 01-948 3702

Mon-Fri 9 am to 12.30 pm. 1.30 to 4.30 pm. Sat 10 am to 12 pm. Hamond Components (Midland) Ltd., 416 Moseley Road, Birmingham B12 9AX. Phone: 021-440 6144.

Mon-Fri 9 am to 1 pm. 2 pm to 5.30 pm.

# MANTEL

Manchester Number One source in ex-rental T/Vs.

All sets guaranteed complete.

PYE
PHILIPS
BUSH
DECCA
ITT
THORN
JAP
GEC
GRUNDIG

# FROM £10

Callers welcome.

Telephone 061 861 8501

419 Barlow Moor Road, Choriton, Manchester 21 2ER.

# Technical Training in Television, Radio and Electronics

ICS have helped thousands of ambitious people to move up into higher paid, more secure jobs in the field of electronics—now it can be your turn. Whether you are a newcomer to the field or already working in the industry, ICS can provide you with the specialised training so essential to success.

#### Personal Tuition and Guaranteed Success

The expert and personal guidance by fully qualified tutors, backed by the ICS guarantee of tuition until successful is the key to our outstanding record in the technical training field. You study at the time and pace that suits you best and in your own home. In the words of one of our many successful students: "Since starting my course, my salary has trebled and I am expecting a further increase when my course is completed".

#### CITY AND GUILDS CERTIFICATES

Excellent job prospects await those who hold one of these recognised certificates. ICS can coach you for:

Basic Electronic Engineering (C&G/ICS)
Radio Amateurs

#### **CERTIFICATE COURSES**

TV & Audio Servicing
TV, Radio and Audio Engineering
Radio & Amplifier Construction
Electronic Engineering\*
Computer Electronics\*
Industrial Electronics\*
Radio Frequency Electronics\*
Introduction to Microprocessing\*
Electrical Engineering\*
Electrical Contracting & Installation
\*Qualify for IET Associate Membership



Approved by CACC





#### POST OR PHONE TODAY FOR FREE BOOKLET

	Please send me your FREE School of Electronics Prospectus
	Subject of Interest
	Name
ı	Address



Dept 285W ICS School of Electronics 160 Stewarts Road London SW8 4UJ



(All Hours)

88. FT	rc.																	
e (£)	Type Pri	ce (£)			Туре		Type F	Price (£)				rice (£)			Туре	Price (£)	Type	Price
0.38	AU107	2.40 2.75	BC192 BC204*	0.56	BC377 BC394	0.39	BD234 BD235	0.68 0.63	BF222 BF224 & J	0.51	8PX29 BR101	1.62 0.53	MPSU08	0. <b>66</b> 0.76	ZTX500 ZTX502	0.1 <b>8</b> 0.22	2N3B19 2N3B20	9
0.54	AU113 '	2.40	BC206*	0.37	BC441	0.59	BD236 BD237	0.63 0.68	BF241	0.31	BR303	1.06	MPSU56	1.32	2N404	1.30	2N3904	1
		0.16 0.15	BC208*	0.37	BC477	0.78 0.30	BD238 BD253	0.68 1.58	BF244* BF245*	0.51 0.43	BRC4443 BRY39	0.60	MPU131	0.82 0.59	2N696 2N697	0.46 0.46	2N3906	9
		0.16	BC209* BC211*	0.39 0.36	BC478 BC479	0.25 0.33	BD410 BD433	1.65	BF254 BF255	0.46 0.58	8RY56 8SS27	0.44	OC26 OC28	1.90 1.49	2N706A 2N708	0.33 0.29	2N4036 2N4123	9
		0.22	BC212L*	0.17 0.17	BC547° BC548°	0.13 0.13	BD435 BD436	0.70 0.71	BF256L* BF257	0.49	BT106 BT109		OC35	1.80 1.25	2N914 2N916	0.32 0.46	2N4124 2N4126	8
		0.25	BC213° BC213L°	0.16 0.16	BC549° BC550	0.15 0.24	BD437 BD438	0.74	BF25B BF259	0.52	BT116 BT119	1.45	OC42	1.25 0.90	2N91B 2N930	0.54	2N4236 2N42B9	2
0.42	BC11B	0.24	BC214* BC214L*	0.18 0.18	BC556 BC557*	0.23 0.1 <b>6</b>	BD519	0.88	BF262	0.73	BU102 BU105	3.35 1.80	OC44 OC45	0.68 0.63	2N1164 2N1304	10.29	2N4292 2N4416	6
0.41	BC125*	0.30	BC225 BC237*	0.42 0.16	BC558* BC559*	0.16 0.17	BD599	0.87	BF270	0.47	BU105/02 BU108	1.95 2.98	OC70 OC71	0.65 0.73	2N1305 2N1308	1.29	2N4444 2N4921	1
0.51	BC132	0.20	BC238*	0.15	BCY10	0.30	BD663BR	0.86	BF272A	0.80	BU126 BU204	2.91	OC72 OC81	0.73 0.83	2N1307	1.32	2N5042	1
0.56	BC135	0.21	BC251*	0.25	BCY32A	1.19	BDX32	2.95	BF274	0.34	BU205 BU206	2.58	OC81D OC139	0.95	2N1711	0.47	2N5061	Ġ
0.52	BC137	0.30	BC253*	0.38	BCY72	0.27	BDY18	1.55	BF337	0.65	BU208	2.75 1.38	OC140	1.35	2N2102	0.71	2N5086	6
0.70	BC140	0.36	BC262A*	0.28	BD123	1.50	BDY38	1.38	BF355	0.72	BUY77	2.50	QC171	0.82	2N2218	0.38	2N520B	Ġ
1.20	BC142	0.35	BC267*	0.20	BD130Y	1.56	BF117	0.45	BF363	0.49	C106F	0.43	OC201	3.95	2N2221A	0.26	2N5296	Č
0.98	BC147*	0.12	8C286	0.40	BD132	0.68	BF121	0.85	BF451	0.43	D40N1	0.64	OC205	3.95	2N2369A	0.40	2N5322	ì
1.79	8C149*	0.13	BC291	0.27	8D135	0.37	BF125	0.55	BF458	0.49	E1222	0.47	ON236A	0.94	2N2484	0.35	2N5457	Č
1.78	BC153	0.38	BC297	0.36	BD137	0.40	BF137F	0.78	BF594	0.16	GET872	0.46	R2010B	2.79	2N2646	0.82	2N5459	č
0.66	BC157*	0.13	8C301	0.36	BD139	0.46	BF15B	0.25	BF597	0.27	MF0404/02	0.18	R2323	0.85	2N2B69	2.06	2N5496	i
0.71	BC159*	0.14	BC303	0.64	BD144	2.24	BF160	0.20	BFR40	0.29	ME6002	0.18	ST6120	0.48	2N2904*	0.40	2N6107	
1.26	BC161	0.58	BC307*	0.17	BD150A*	0,51	BF163	0.65	BFR50	0.29	MJ3000	1.58	TIC46	0.35	2N2906*	0.36	2N6178	1
1.32	BC168B	0.14	BC309*	0.18	BD157	0.51	BF166	0.50	BFR61	0.29	MJE341	0.72	TIP29A	0.47	2N29260	0.14	2N6211	_ ;
0.68	BC170*	0.15	BC31B*	0.15	BD159	0.68	BF173	0,35	BFR79	0.30	MJE371	0.79	TIP31A	0.51	2N2955	1.12	2SC45BC	
0.38	BC172*	0.14	BC320	0.17	BD163	0.67	BF178	0.46	BFR81	0.30	MJE521	0.95	TIP32A	0.56	2N3054	0.66	2SC930D	) 1
0.86			BC322	0.28	BD166	0.68	BF180	0.58 0.53	BFT41	0.48	MJE3000	1.95	TIP33A	0.77	2N3250-	0.52	2SC1172	
	BC176	0.26 0.22	BC323 BC327	1.15 0.16	BD177	0.90 0.58	BF181 BF182	0.53 0.44	BFT43 BFW11	0.55 1.02	MPF102	0.40	TIP41A	0.84 0.72	2N3254 2N3391A		3N12B	1
		0.20	BC32B BC337	0.18 0.17	BD17B BD181	0.92 1.94	BF183 BF184	0.52 0.44	BFW30 BFW59	2.58 0.19	MP\$3705	0.30	TIP2955	0.80 0.77	2N3633 2N3703	0. <b>60</b> 0.17	40251	1
1.36 1.35	BC179* BC182*	0.28 0.15	BC338 BC340	0.17 0.19	BD1B2 BD1B3	2.10 1.34	BF1B5 BF1B6	0,42 0.42	BFW60 BFW90	0.20	MPS6521 MPS6523	0.36 0.36	TIP3055 TIS43	0.58 0.44	2N3704 2N3705	0.19 0.17	40327 40361	6
1.33	BC1B2L*	0.15	BC347*	0.17	BD184 8D1B7	2.30 1.20	BF194*	0.14	BFX29	0.38	MPS6566 MPSA05	0.44	TIS73 TIS90	1.36 0.23	2N3706 2N3707	0.16	40362 40410	6
0.27	BC1B3L*	0.14		0.17	BD1BB	1.25	BF196	0.14	BFY50	0.38	MPSA08	0.32	TIS91	0.28	2N3708	0.17	40429	0
1.40	BC1B4L*	0.15	BC350*	0.24	BD222	0.91	BF198	0.29	BFY52	0.36	MPSA56 MPSA93	0.45	ZTX109 ZTX213	0.16	2N3771 2N3772	2.08	40595 40603	1
		0.25	BC352A* BC360	0.24 0.59	BD232 BD233	0.91 0.62	8F200 BF218	0.25	BFY90	1.98 1.62	MPSL01 MPSU01	0.33	ZTX300 ZTX304	0.16 0.26	2N3773 2N3794	2.90 0.40	40636 40654	1
		Alte	ernative gain	versions	available o	n items m	srked*.			•	For mate	ched pai		-		***	4 4-1	_
			Type F		DIODES	Price (£)					VALVES	rice (f)			10 of one	10	pes of any valu	
0.93	SN76013N	2.52	T8A281	2.07	AA113	0.17	BY118	1,10	E295ZZ	ĺ	DYB6/87	0.75			3p 26p	. 96p	£1.40	25.
1.85	SN76023ND	2.52	TBA396	2.40	AA129	0.28	8Y127	0,21	/02	0.28	ECC81	0.78	1W 10Ω-1	OMΩ (E12)	5p 45p	£1.96	23.40	£18.
2.23	SN78023ND	1.40	TBA480Q	1.84	AAY30	0.28	8Y140	1.40	/A258	0.25	ECC83	0.78					20.40	Lap.
1.89	SN76110N	1.20	TBA510*	2.21	AAZ15	0.35	8Y176	2.80	/A258	0.22	ECL80	0.82	2 W 0.220	-270Q	18p 0 1\	W [Vertical a		
1.09	SN76116N	1.78	TBA530P	2,24	AY102	3.85	BY182	1.14	/A262	0.22	EF183	0.75	7W 0.680	-22kQ	24p 47.	100, 220, 4	70kΩ, 1, 2 5	, 5M
0.70	SN76226N	2.60	T8A550*	3.13	BA102	0.36	BY189	5.30	/P268	0.22	EH90	0.94	17W 1.00	-22kΩ	33p 0.2\			14p o
1.90	SN76228N	1.80	TBA570*	1.29	BA110	0.80	8Y206	0.26	/05	0.25	EY51			mung proces	, эр			
1 671	SN78502N		IBABIIB		BA111 BA115			0.25	/06	0.22				حطمحت الأد	~4 101			
2.40	SN76530P	0.97	TBA641			0.17			E299DD/P	116-	EY86/87 PCCE	0.67 0.61	20mm Ti	all packs me Delay	(BEAB)	20mm qu	ick-blow (	BE/
2.40 3.32 1.98	SN76530P SN76533N SN76544N		T8A641 TBA641A1 T8A641BX	2 4.55	BA116 BA121	0.17 0.56 0.85	BYX38/600 BYX70/500	0.70		116- ali 0.23	PCC85 PCC89	0.67	20mm Ti 40mA 50, 63mA	me Delay	(BEAB) £3.68 £2.55	100mA		61
2.40 3.32 1.98 1.65	SN76530P SN76533N SN76544N	0.97 1.38 1.85 1.85	T8A641A1 T8A641A1 T8A641BX T8A651 TBA673	2 4.55 (1 4.60 2.42 2.31	BA116	0.56 0.85 0.45	BYX38/600 BYX70/500 ITT44 ITT210	0.70 0.53 0.08 0.63	P354	116- ali 0.23 0.72	PCCE ' PCCB5	0.67 0.61 0.79	20mm Ti 40mA 50, 63mA 100mA 160, 200	me Delay	£3.68 £2.55 £1.86 £1.44	100mA 200, 250 800mA, 1	, 315, 500 , 1.25, 1.6,	, 63 2, 2
2.40 3.32 1.98 1.65 1.03 1.82	SN76530P SN76533N SN76544N SN76546N SN76570N SN76620AN	0.97 1.38 1.85 1.85 1.81	T8A641 TBA641A1 T8A641BX T8A651 TBA673 T8A700° TBA720A0	2 4.55 (1 4.60 2.42 2.31 2.50 2 2.38	BA116 BA121 BA129 BA145 BA148	0.56 0.85 0.45 0.19 0.19	BYX38/600 BYX70/500 ITT44	0.70 0.53 0.08 0.63 0.80 0.48	P354 E299DH /P230	116- all 0.23 0.72 1.75 0.92	PCCE PCCB5 PCCB9 PCC189	0.67 0.61 0.79 0.74 0.94	20mm Ti 40mA 50, 63mA 100mA	250mA 800mA	£3.68 £3.68 £2.55 £1.86 £1.44 1, 1.25,	100mA 200, 250	, 315, 500 , 1.25, 1.6,	61 2, 2 4 64
2.40 3.32 1.96 1.65 1.03 1.82 1.84 2.34	SN76530P SN76533N SN76544N SN76546N SN76570N SN76620AN SN76650N	0.97 1.38 1.85 1.85 1.81	T8A641A1 T8A641A1 T8A641BX T8A651 TBA673 T8A700°	2 4.55 (1 4.60 2.42 2.31 2.50	BA116 BA121 BA129 BA145 BA148 BA154 BA155	0.56 0.85 0.45 0.19 0.19 0.06 0.17	BYX38/600 BYX70/500 ITT44 ITT210 ITT827	0.70 0.53 0.08 0.63 0.80	P354 E299DH /P230 R53 VA1015 VA1026 VA1033/3	116- all 0.23 0.72 1.75 0.92 0.79 4/38/	PCCE PCCB5 PCCB9 PCC189 PCF80 PCF86 PCF200 PCF801	0.67 0.61 0.79 0.74 0.94 1.20 0.87 2.32 0.74	20mm Ti 40mA 50, 63mA 100mA 160, 200, 315, 500 1.6, 2, 2.5	. 250mA . 800mA, ., 3.15, 54	(BEAB) £3.68 £2.55 £1.86 £1.44 1, 1.25,	100mA 200, 250 800mA, 1 3.15, 5A 2A circuit	), 315, 500 I, 1.25, 1.6, breakers metal plastic	61 2, 2 2, 2 4 64 £1.4
2.40 3.32 1.96 1.65 1.03 1.82 1.84 2.34 1.86 0.83	SN76530P SN76533N SN76544N SN76546N SN76570N SN76620AN SN76650N SN76680N SN76666N	0.97 1.38 1.85 1.85 1.81 0.99 1.48 0.64 0.96	T8A641 TBA641A1 T8A641BX T8A651 TBA673 TBA700° TBA720A0 TBA720Q	2 4.55 (1 4.60 2.42 2.31 2.50 2.38 2.38 2.18 2.05	BA116 BA121 BA129 BA145 BA148 BA154 BA156 BA156	0.56 0.85 0.45 0.19 0.19 0.06 0.17 0.12	BYX38/600 BYX70/500 HTT44 HTT210 HTT827 MCR101 MR854	0 0.70 0 0.53 0.08 0.63 0.80 0.48 1.10	P354 E299DH /P230 R53 VA1015 VA1026 VA1033/3 39/40/5	116- ali 0.23 0.72 1.75 0.92 0.79 4/38/ 3 ali 0.20	PCCE* PCCB5 PCCB9 PCCB9 PCF80 PCF86 PCF86 PCF200 PCF861 PCF801 PCF802 PCF805	0.67 0.61 0.79 0.74 0.94 1.20 0.87 2.32 0.74 1.20 3.37	20mm Te 40mA 50, 63mA 100mA 160, 200 315, 500 1.6, 2, 2.5	250mA 800mA, 3.15, 5A al	(BEAB) £3.68 £2.55 £1.86 £1.44 1, 1.25, 1, 1.25 of full rang	100mA 200, 250 800mA, 1 3.15, 5A 2A circuit	), 315, 500 1, 1.25, 1.6, breakers metal plastic	61 2, 2 31 64 £1.4
2.40 3.32 1.96 1.65 1.03 1.82 1.84 2.34 1.86 0.83 1.22 1.42	SN76530P SN76534N SN76544N SN76546N SN76570N SN76620AN SN76650N SN76660N SN76666N TA7073P TAA263	0.97 1.38 1.85 1.85 1.81 0.99 1.48 0.64	T8A641 T8A641A1 T8A641BX T8A651 TBA673 T8A700° TBA720A0 TBA720A0 TBA750° TBA800	2 4.55 (1 4.60 2.42 2.31 2.50 2 2.38 2.38 2.18 2.05 2.00 2.80 3.52	BA116 BA121 BA129 BA145 BA154 BA155 BA156 BA157 BA158 BA159	0.56 0.85 0.45 0.19 0.19 0.06 0.17 0.12 0.25 0.28	BYX38/600 BYX70/500 ITT44 ITT210 ITT827 MCR101 MR854 OA5 OA10	0 0,70 0 0.53 0.08 0.63 0.80 0.48 1,10 0.88 0.58 0.20 0.19	P354 E299DH /P230 R53 VA1015 VA1026 VA1033/3 39/40/5 VA1055s/9 66s/67s	116- all 0.23 0.72 1.75 0.93 0.79 4/38/ 3 all 0.20	PCCE PCCB5 PCCB9 PCC189 PCF80 PCF80 PCF801 PCF801 PCF802 PCF805 PCF808 PCL82	0.67 0.61 0.79 0.74 0.94 1.20 0.87 2.32 0.74 1.20 3.37 3.80 0.93	20mm Ti 40mA 50, 63mA 100mA 160, 200, 315, 500 1.6, 2, 2.5 LABGEA TELETE can be us	. 250mA . 800mA, . 3.15, 5A al R (Details XT ADA sed with for	(BEAB) £3.68 £2.58 £1.86 £1.44 1, 1.25 A H £1.19 FTOR 705 Bry UHF Re	100mA 200, 250 800mA, 1 3.15, 5A 2A circuit	), 315, 500 1, 1.25, 1.6, breakers metal plestic est) mazing box 223 + £2.2!	£1.6 £1.6 £1.6 £1.6 £1.6
2.40 3.32 1.98 1.65 1.03 1.82 1.84 2.34 2.34 1.86 0.83 1.22 1.42 1.42 2.92	SN76530P SN76533N SN76544N SN76546N SN76670N SN76650N SN76650N SN76660N SN76666N TA7073P TAA263 TAA300 TAA320	0.97 1.38 1.85 1.85 1.81 0.99 1.48 0.64 0.96 0.96 3.51 2.20 3.8F 1.10	T8A641 T8A641A1 T8A641BX T8A651 TBA673 T8A700° TBA720AC TBA720AC TBA750° TBA800 T8A810AS T8A920° TBA940 TBA940 TBA950 TBA990°	2 4.55 (1 4.60 2.42 2.31 2.50 2.38 2.38 2.18 2.05 2.00 2.80 2.80 3.52 2.90	BA116 BA121 BA129 BA145 BA148 BA155 BA156 BA157 BA158 BA158 BA158 BA164 BA182	0.56 0.85 0.45 0.19 0.06 0.17 0.12 0.25 0.28 0.40 0.14	BYX38/600 BYX70/500 ITT44 ITT210 ITT827 MCR101 MR854 OA5 OA10 OA47 OA81	0 0.70 0 0.53 0.63 0.63 0.80 0.48 1.10 0.88 0.58 0.20 0.19 0.13	P354 E299DH /P230 R53 VA1015 VA1026 VA1033/3 39/40/5 VA1055s/5 66s/67s VA1074	116- all 0.23 0.72 1.75 0.93 0.79 4/38/ 3 all 0.20 56s/ all 0.23 0.20	PCCE PCCB5 PCCB5 PCCB9 PCCB9 PCF80 PCF80 PCF80 PCF801 PCF802 PCF805 PCF808 PCLB2 PCLB3 PCLB4	0.67 0.61 0.79 0.74 0.87 2.32 0.74 1.20 3.37 3.80 0.93 5.25 0.68	20mm Ti 40mA 50, 63mA 100mA 160, 200, 315, 500 1.6, 2, 2.5 LABGEA TELETE can be us	. 250mA . 800mA, . 3.15, 5A al R (Details XT ADA sed with for	(BEAB) £3.68 £2.58 £1.86 £1.44 1, 1.25 A H £1.19 FTOR 705 Bry UHF Re	100mA 200, 250 800mA, 1 3.15, 5A 2A circuit	), 315, 500 1, 1.25, 1.6, breakers metal plastic est) mazing box 223 + £2.25	£1.6 £1.6 £1.6 £1.6 £1.6
2.40 3.32 1.96 1.65 1.03 1.82 1.84 2.34 1.86 0.83 1.22 1.42 1.42 2.92 2.30 1.43	SN76530P SN76533N SN765545N SN76556N SN76650N SN76650N SN76660N SN76660N TA7073P TAA263 TAA300 TAA320 TAA350A TAA350A	0.97 1.38 1.85 1.85 1.81 0.99 1.48 0.64 0.96 3.51 2.20 3.8F 1.10 2.46 3.18	T8A641 T8A641A1 T8A641BX T8A651 T8A700° T8A720AC TBA720AC TBA720AC TBA750° T8A800 T8A910AS T8A920° T8A940 TBA940 TBA940 TBA940 TBA940 TBA940 TBA940 TCA270A°	2 4.55 (1 4.60 2.42 2.31 2.50 2 2.38 2.38 2.18 2.05 2.00 2.80 3.52 2.08 3.52 2.08	BA116 BA121 BA129 BA145 BA145 BA155 BA156 BA157 BA158 BA159 BA164 BA182 BA182 BA201	0.56 0.85 0.45 0.19 0.19 0.06 0.17 0.25 0.28 0.40 0.14 0.27 0.13	BYX38/600 BYX70/500 ITT44 ITT210 ITT827 MCR101 MR854 OA5 OA10 OA47 OA81 OA90 OA91 OA95	0 0.70 0 0.53 0.08 0.80 0.48 1.10 0.88 0.58 0.20 0.19 0.13 0.15	P354 E299DH /P230 R53 VA1015 VA1026 VA1023/3: 39/40/5 VA1055s/5 66s/67s VA1074 VA1077 VA1091	116- all 0.23 0.72 1.75 0.93 0.79 4/38/ 3 all 0.20 56s/ all 0.23 0.20 0.31 0.29	PCCE 5 PCCB5 PCCB9 PCC189 PCF80 PCF80 PCF801 PCF802 PCF805 PCF808 PCL82 PCL82 PCL84 PCL86 PCL806/85	0.67 0.81 0.79 0.94 1.20 0.87 2.32 0.74 1.20 0.93 8.25 0.93 5.25 1.27	20mm Ti 40mA 50, 63mA 100mA 160, 200 315, 500 1.6, 2, 2.5 LABGEA TELETE can be us VAT.— VEWD. request.	250mA 800mA, 6, 3.15, 5A al R (Details XT ADA sed with a ask us for ATA AD.	(BEAB) £3.68 £2.68 £1.86 £1.86 £1.44 1, 1.25 M£1.19 6 of full rang PTOR 706 6 ony UHF Re ra fully design APTOR 706 ENERATO	100mA 200, 250 800mA, 1 3.15, 5A 2A circuit e on reque 66. An an celver. £2 criptive bro	breakers metal plastic set) mazing box 223 + £2.25 ochure.	£1.5 £1.4 whi 5 P8
2.40 3.32 1.98 1.65 1.82 1.84 2.34 1.86 0.83 1.22 1.42 1.42 2.92 2.30 1.43 1.15 0.58	SN76530P SN76544N SN76546N SN76560N SN76620AN SN76660N SN76660N TA7073P TAA263 TAA300 TAA320 TAA350A	0.97 1.38 1.85 1.85 1.81 0.99 1.48 0.64 0.96 3.51 2.20 3.87 1.10 2.46	T8A641 T8A641A1 T8A641BX T8A651 T8A720AC T8A720AC T8A720AC T8A720A T8A80O T8A810AS T8A920* T8A920* T8A990* TCA270A* TCA280A TCA280A TCA290A	2 4.55 (1 4.60 2.42 2.31 2.50 2.38 2.38 2.18 2.05 2.00 2.80 2.80 3.52 2.90	BA116 BA121 BA129 BA145 BA145 BA155 BA156 BA157 BA158 BA159 BA168 BA201 BA202 BA203 BA216	0.58 0.45 0.19 0.19 0.07 0.12 0.25 0.28 0.40 0.14 0.13 0.14 0.08	BYX38/600 BYX70/500 ITT44 ITT210 ITT827 MCR101 MR854 OA5 OA10 OA47 OA81 OA90 OA91	0 0.70 0 0.53 0.08 0.63 0.80 0.48 1.10 0.88 0.58 0.20 0.19 0.13 0.15	P354 E299DH /P230 R53 VA1015 VA1028 VA1033/3 39/40/5 VA1055s/5 66s/67s VA1074 VA1077 VA1091 VA1096/9	116- all 0.23 0.72 1.75 0.79 4/38/ 3 all 0.20 56s/ all 0.23 0.29 7/98 all 0.20	PCCE 5 PCCB9 PCCB9 PCCB9 PCF80 PCF80 PCF80 PCF805 PCF805 PCF808 PCLB2 PCLB4 PCLB4 PCLB6 PCLB05/85 PD500 PFL200	0.67 0.81 0.74 0.94 1.20 0.87 2.32 0.74 1.20 0.93 3.37 3.80 0.93 5.25 1.27 1.00	20mm Ti 40mA 100mA 100mA 150, 220 315, 500 1.6, 2, 2.8 LABGEA TELETE can be ui VAT. – VIEWD, request. COLOUI CM8052, + veriable	250mA 800mA, 3.15,5A al R (Details XT ADA sed with a ask us for ATA AD.	(BEAB) £3.68 £2.55 £1.86 £1.44 £1.45 Å H£1.19 eof full rang PTOR 705 sny UHF Ra ra fully des APTOR 70 ENERATO! UHF gives - front pane	100mA 200, 250 800mA, 1 3.15, 5A 2A circuit e on reque is. An an ceiver. £2 criptive bro 050. Price R standard I	), 315, 500 1, 1.25, 1.6, breakers metal plastic est) mazing box 123 + £2.21 ochure. es and deta	£1.6 £1.6 £1.6 £1.6 £1.6 £1.6
2.40 3.32 1.96 1.65 1.03 1.82 1.84 1.86 0.83 1.22 2.34 1.42 2.92 2.30 1.42 1.42 1.43 1.45 0.88 1.11	SN76530P SN76533N SN76546N SN76546N SN76570N SN76650N SN76650N SN76660N SN76660N TA7073P TAA263 TAA300 TAA350A TAA350A TAA350A TAA350A TAA350A TAA350A TAA350A TAA350A TAA350 TAA350 TAA350 TAA350 TAA	0.97 1.38 1.85 1.85 1.81 0.99 1.48 0.64 0.96 3.51 2.20 3.8F 1.10 2.46 3.18 1.70 3.39 1.10 2.09	T8A641 T8A641BX T8A651 T8A653 T8A700° T8A720AC T8A720AC T8A720AC T8A920° TBA940 TBA940 TBA940 TCA280A TCA280A TCA290A TCA420A TCA440 TCA440	2 4.55 (1 4.60 2.42 2.31 2.50 2 2.38 2.18 2.00 2.80 3.52 2.90 3.52 2.90 3.55 1.43 2.10 1.67 4.26	BA116 BA129 BA145 BA145 BA155 BA156 BA156 BA157 BA157 BA158 BA158 BA202 BA203 BA203 BA216 BA219 BA219	0.56 0.85 0.45 0.19 0.19 0.06 0.17 0.12 0.25 0.28 0.40 0.13 0.13 0.14 0.08 0.14	BYX38/600 BYX70/500 ITT44 ITT210 ITT827 MCR101 MR854 OA5 OA10 OA97 OA81 OA90 OA202 OA202 OA210 TIL209 TIL211 TV20	0 0.70 0 0.53 0.63 0.80 0.80 0.48 0.58 0.58 0.19 0.13 0.13 0.13 0.13 0.13 0.14 0.14	P354 E299DH /P230 R53 VA1015 VA1026 VA1033/3 39/40/5 VA1055s/5 66s/67s VA1074 VA1077 VA1091 VA1096/9 VA1103 VA1103	116- all 0.23 0.72 1.75 0.29 4/38/ 3 all 0.20 56s/ all 0.23 0.20 0.31 0.29 7/98 all 0.20 0.35	PCCE * PCCB5 PCCB9 PCCB9 PCF80 PCF80 PCF800 PCF801 PCF802 PCF805 PCF808 PCLB2 PCLB3 PCLB4 PCLB6 PCLB6 PCLB6 PCLB6 PCLB6 PCLB6 PCLB7 PCLB6 PCLB7 PCLB6 PCLB7 PCLB6	0.67 0.81 0.74 0.94 1.20 0.87 2.32 0.74 1.20 3.37 3.80 0.93 5.25 0.65 1.27	20mm Ti 40mA 100mA 160, 200 315, 500 1.6, 2, 2.5 LABGEA TELETE can be ur. VAT.— VIEWD, request. COLOUIZ CM6052, veriable output stepwedge	250mA 800mA, 3.15,5A  R (Details  XT ADA ask us for aTA AD. t BAR GE OB. VHF/s t uning + blank rast te + color	(BEAB) £3.68 £2.55 £1.66 £1.44 1, 1.25, A B£1.19 6 of full rang PTOR 705 APTOR 705 ENERATO /UHF gives front pane er - red ras	100mA 200, 250 800mA, 1 3.15, 5A 2A circuit e on reque 68. An an iceliver. £2 criver brio 050. Prior R standard if I on/off sw ter + cross	), 315, 500 1.25, 1.6, serial plastic set) mazing box 223 + £2.25 ochure, es and det.	\$6
2.40 3.32 1.98 1.65 1.03 1.82 1.84 2.34 1.86 1.86 1.86 1.42 2.92 2.30 1.42 2.92 2.30 1.15 0.58 0.88 1.11 1.15 0.88	SN76530P SN76533N SN76544N SN76546N SN76570N SN76650N SN76650N SN76660N SN76660N SN76660N TAA350N TAA3300 TAA350A TAA350A TAA4350 TAA450 TAA522 TAA550 TAA550 TAA550 TAA550 TAA550 TAA550 TAA550 TAA550 TAA550 TAA550	0.97 1.38 1.85 1.85 1.81 0.99 1.48 0.64 0.96 3.51 2.20 2.46 3.18 1.70 3.39 1.10 2.09 0.35 1.20 2.09	T8A641AT TBA641BX TBA651TBA651 TBA673* TBA720AC TBA720AC TBA720AC TBA720AC TBA920* TBA980 TBA980 TBA980 TBA980 TBA980 TCA270A* TCA280A TCA220A TCA240A TCA420A TCA460 TCA660	2 4.55 1 4.60 2.42 2.31 2.50 1 2.88 2.18 2.05 2.80 3.52 2.90 3.55 3.46 2.10 4.26 4.26	BA116 BA129 BA148 BA148 BA154 BA156 BA156 BA157 BA168 BA158 BA158 BA169 BA201 BA201 BA201 BA203 BA201 BA203 BA216 BA243 BA318	0.56 0.85 0.45 0.19 0.19 0.06 0.17 0.25 0.28 0.40 0.14 0.27 0.13 0.14 0.08 0.11	BYX38/600 BYX70/500 ITT44 ITT210 ITT827 MCR101 MR854 OA5 OA10 OA47 OA81 OA90 OA91 OA95 OA200 OA202 OA210 TIL209 TIL211	0 0.70 0 0.53 0.63 0.80 0.48 1.10 0.88 0.58 0.20 0.13 0.15 0.23 0.13 0.13	P354 E299DH /P230 R53 VA1015 VA1025 VA1025 VA1033/3· 39/40/5 VA1055s/ 66s/67s VA1077 VA1077 VA1091 VA1096/9 VA1108/0 VA1108/0 11/12	116- all 0.23 0.72 1.75 0.92 0.79 4/38/3 all 0.20 56s/ all 0.23 0.20 0.30 0.31 0.29 7/98 all 0.20 0.32 0.66 9/10/ all 0.24	PCCE * PCCB5 PCCB9 PCF80 PCF80 PCF80 PCF80 PCF801 PCF802 PCF805 PCF805 PCLB3 PCLB4 PCLB4 PCLB6 PCLB06/85 PD500 PFL200 PL36 PLB1 PLB1 PLB1 PLB1	0.67 0.81 0.74 0.94 1.20 0.87 2.32 0.74 1.20 3.37 3.87 0.93 5.25 0.85 1.00 3.76 1.40 0.94 0.79	20mm Ti 40mA 50, 63 mA 100mA 160, 200 315, 500 1.6, 2, 2.5 LABGEA TELETE can be us VAT. — VIEWD, request.	250mA 800mA, 3.15,5A  R (Details  XT ADA ask us for aTA AD. t BAR GE OB. VHF/s t uning + blank rast te + color	(BEAB) £3.88 £2.88 £2.85 £1.86 £1.44 1, 1.25,  M£1.19 of full rang PTOR 705 sny UHF Re a fully des APTOR 70 UHF gives Front pane er - red ras ur ber - ci	100mA 2200, 250 800mA, 1 3.15, 5A 2A circuit se on reque 66. An an occiver. £2 criptive br. R standard if or/off swater + cross entre cross	J. 315, 500 J. 1.25, 1.6, breakers metal plastic set) nazing box 223 + £2.2! ochure. 8 band detri	### ### ##############################
2.40 3.32 1.96 1.65 1.03 1.82 1.84 2.34 1.22 1.42 2.92 2.30 1.15 0.85 0.98 1.110 3.57 3.57	SN76630P SN76630P SN76644N SN76644N SN768570N SN768570N SN76650N SN76680N SN76680N TAA030 TAA00 T	0.97 1.38 1.85 1.85 1.81 0.99 1.48 0.64 0.96 3.51 2.20 3.8F 1.10 2.46 3.38 1.70 3.39 0.35 1.10 2.03 1.93 2.20 1.93 1.93 1.93	T8A641 T8A641BX T8A641BX T8A651 T8A673 T8A700* T8A720AC T8A720AC T8A750* T8A9200 T8A9200 T8A9200 T8A9200 T8A9200 TBA9200 TBA9200 TCA2700 TCA280A TCA280A TCA2600 TCA4700 TCA660 TCA650 TCA650 TCA650 TCA650 TCA6730	2 4.55 (1 4.60 2.42 2.31 2.50 2 2.38 2.38 2.38 2.05 6 2.00 3.52 2.90 3.53 3.46 2.10 4.26 4.26 4.10 4.04	BA116 BA121 BA129 BA145 BA145 BA154 BA155 BA156 BA157 BA158 BA158 BA159 BA202 BA203 BA202 BA203 BA201	0.56 0.85 0.48 0.19 0.06 0.17 0.25 0.28 0.40 0.14 0.27 0.13 0.14 0.04 0.01 0.07 0.07	BYX38/600 BYX70/500 BYX70/500 ITT44 ITT210 ITT827 MCR101 MR854 OA10 OA47 OA81 OA90 OA91 OA90 OA202 OA202 OA210 TIL211 TV20 IN914	0 0.70 0 0.53 0.63 0.80 0.80 0.11 0.88 0.20 0.19 0.15 0.20 0.13 0.15 0.20 0.13 0.14 0.18 2.25	P354 E299DH P230 R53 VA1015 VA1023/3 39/40/5 VA1036/67s VA1074 VA1077 VA1091 VA1104 VA1104 VA1104 VA1108/2 VA86554	116-all 0.23 0.72 1.75 0.93 0.79 4/38/ 3 all 0.20 68s/ all 0.23 0.20 0.31 0.29 7/9B all 0.20 0.32 0.66 9/10/ all 0.24 1.20	PCCE - PCCB5 PCCB9 PCCB9 PCF80 PCF80 PCF80 PCF801 PCF802 PCF802 PCF808 PCLB2 PCLB2 PCLB3 PCLB4 PCLB4 PCLB6 PCLB06/85 PD500 PL36 PL500 PL36 PL81 PL84 PC500 PL36 PC500 PL36 PC500 PL36 PC500	0.67 0.79 0.74 0.87 1.20 0.87 1.20 3.74 1.20 0.83 5.25 0.85 1.27 0.94 1.20 0.94 1.20 0.94 1.50	20mm Ti 40mA 100mA 160, 200 315, 500 1.6, 2, 2.5 LABGEA TELETE can be ur. VAT.— VIEWD, request. COLOUIZ CM6052, veriable output stepwedge	250mA 800mA, , 3.15, 5A 800mA, , 3.15, 5A R (Details XT ADA sed with a sek us for ATA AD. I BAR GE 'OB. VHF/ a tuning + blank rast e + color t.	(SEAS) 23.68 22.58 21.86 21.86 21.44 1, 1.25, M. 21.19 I of full rang PTOR 705 INITY UHF Res APTOR 70 CUHF glves front pane er - red ras ur bar - cu Mussan typi Usussan typi Usussan typi Usussan typi Usussan typi	100mA 200, 250 800mA, 1 3.15, 5A 2A circuit e on reque 68. An an ceiver, £2 criptive bri 050. Prior R standard i ontrof sw sentre cross entre cross entre cross	, 315, 500 1, 1.25, 1.6, and a series of the series of th	68 , 63 2, 2, 3 M 66 £1.5 £1.4 whistory burners our because trips over the court burners our bur
2.40 3.32 1.96 1.05 1.05 1.82 1.84 2.34 1.86 0.83 1.22 2.30 1.42 2.30 1.43 0.58 0.85 0.95 0.95 1.11 1.10 3.57 0.72 1.36	SN76630P SN76630P SN76644N SN76644N SN768570N SN768570N SN76850N SN76680N SN76680N TAA030	0.97 1.38 1.85 1.85 1.81 0.99 1.48 0.64 0.94 0.51 2.20 2.46 3.18 1.10 2.46 3.18 1.70 3.39 1.10 2.09 1.10 2.20 1.20 1	T8A641 AT T8A641 BT T8A641 BT T8A641 BT T8A641 BT T8A673 T8A700° T8A720AC T8A750° T8A920° T8A920° T8A920° TBA920° TBA920° TBA940° TCA270A TCA280A TCA280A TCA280A TCA260° TCA270A TCA660° TCA730° TCA660° TCA760° TCA7	2 4.55 (1 4.60 2.42 2.31 2.50 2.38 2.38 2.05 3.52 2.90 3.52 2.90 3.54 3.46 2.167 4.26 4.26 4.104 2.53	BA116 BA121 BA129 BA148 BA154 BA155 BA156 BA156 BA156 BA158 BA164 BA168 BA201 BA203 BA201 BA203 BA216 BA203 BA216 BA203 BA216 BA203 BA216 BA203 BA216 BA203 BA216 BA203 BA216 BA203 BA216 BA203 BA216 BA203 BA216 BA203 BA216 BA203 BA216 BA203 BA216 BA203 BA216 BA203 BA216 BA203 BA216 BA217 BA217 BA218 BA217 BA218	0.56 0.85 0.45 0.19 0.06 0.17 0.12 0.25 0.28 0.40 0.14 0.27 0.13 0.14 0.08 0.11 0.06 0.07	BYX38/605 BYX70/500 ITT44 ITT210 ITT827 MCR101 MR854 OA5 OA10 OA47 OA91 OA95 OA200 OA202 OA211 IL219 TIL219 TIL210 IN314 IN314 IN314	0 0.70 0 0.53 0.63 0.63 0.48 1.10 0.88 0.58 0.20 0.19 0.13 0.15 0.20 0.13 0.89 0.18 2.25 0.06 0.06 0.06	P354 E2990h/P230 R53 VA1015 VA1026 VA1033/3 39/40/5 VA1055/4 VA1074 VA1071 VA1091 VA1096/9 VA1108/0 11/12 VA8650 2322 564 02221 2322 662	116- all 0.23 0.72 1.75 0.93 0.79 4/38/ 3 all 0.20 56s/ all 0.23 0.20 0.31 0.29 7/98 all 0.20 0.31 0.32 0.66 9/10/ all 0.24	PCCE * PCCB5 PCCB9 PCCB9 PCF80 PCF80 PCF80 PCF801 PCF802 PCF805 PCF805 PCF805 PCLB3 PCLB4 PCLB4 PCLB6 PCLB06/85 PD500 PFL200 PFL36 PLB1 PLB4 PL504 PL504 PL509 PL509 PL509 PL519 PL509	0.67 0.79 0.74 0.87 1.20 0.87 1.20 1.20 1.33 0.93 1.20 0.85 1.40 1.20 0.93 1.40 1.50 1.50 4.75 4.75 4.75	20mm Ti 40mA 100mA 160, 200 315, 500 1.6, 2, 2.5 LABGEA TELETE can be ur. VAT.— VIEWD, request. COLOUIZ CM6052, veriable output stepwedge	250mA 800mA, 3.15.5A 800mA, 3.15.5A 800mA, 3.15.5A 800mA 800	r (BEAB) 23.68 21.55 21.55 21.56 21.64 1.1.25 M £1.19 PTOR 706 INV UHF Re a fully deep APTOR 70 ENERATO UHF gives Front pane er - red res ur ber - co MUI lussian type C Voltage: 00, 1200, 1000, 1200	100mA 200, 250 800mA, 1 3.15, 5A 2A circuit e on reque 66. An an ceiver, £2 criptive br. R standard II on/off sw ter + cross entre cross LTHMETE U4324 0.6, 1.2.	, 315, 500 1, 1.25, 1.6, breakers metal pleatic set) mazing box 223 + £2.21 ochure. es and deta  8 band cololytich - syncytich - syncy	\$1, 63, 2, 2, 2, all \$6 £1.5 £1.4 while 5 P8 and 5 tripper expectation. L. 60,
2.40 3.32 1.98 1.65 1.02 1.84 2.34 1.86 0.83 1.42 1.42 1.42 1.42 1.42 1.42 1.42 1.42	SN76630P SN76530P SN76544N SN76544N SN76650N SN76620AN SN76620AN SN76650N SN76650N SN76666N TA4030 TA4030 TA4030 TA4030 TA4030 TA4050 T	0.97 1.38 1.85 1.85 1.81 0.99 1.48 0.64 0.96 3.87 1.20 3.87 1.70 2.46 3.18 1.70 2.09 0.35 1.90 0.35 1.93 1.93 1.93 1.93 1.93 1.93 1.93 1.93	T8A641 T8A641BX T8A641BX T8A651 T8A673 T8A700* T8A720AC T8A720AC T8A720* T8A720* T8A920* T8A920* T8A920* T8A920* T8A920* T8A920* TCA270A TCA280A TCA280A TCA280A TCA270A TCA400 TCA650 TCA650 TCA740 TCA750 TCA740 TCA740 TCA740 TCA740 TCA740 TCA740 TCA740 TCA740 TCA750 TCA740 T	2 4.55 (1 4.60 2.42 2.31 2.50 2.50 2.38 2.38 2.38 2.38 2.05 3.52 2.00 3.52 2.00 3.52 2.00 3.54 2.10 1.67 4.26 4.26 4.10 4.04 2.53	BA116 BA121 BA128 BA148 BA154 BA155 BA156 BA156 BA156 BA159 BA164 BA120 BA203	0.56 0.85 0.45 0.19 0.06 0.12 0.25 0.28 0.40 0.14 0.27 0.13 0.14 0.08 0.07 0.10 0.08	BYX38/606 BYX70/500 ITT44 ITT210 ITT827 MCR101 MR854 OA50 OA40 OA91 OA93 OA93 OA93 OA200 OA200 OA200 OA201 ITL211 TV20 ITL211 IN914 IN914 IN916 IN4001 IN4002	0 0.70 0 0.53 0.83 0.80 0.83 0.80 1.10 0.88 0.20 0.13 0.13 0.13 0.13 0.14 0.18 0.26 0.06 0.06	P354 E299Dh /P230 R53 VA1015 VA1028 VA1033/3 39/40/5 VA10554/8 VA1074 VA1097 VA1096/9 VA1103 VA1108/0 111/12 VA8650 322 2554 02221 2322 662 98003 BRIDGE	116- all 0.23 0.72 1.75 0.92 0.79 4/38/ 3 all 0.20 0.31 0.20 0.31 0.29 7/9B all 0.20 0.32 0.40 0.32 0.56 0.56 0.56 0.56 0.56 0.56 0.56 0.56	PCCE * PCCB5 PCCB9 PCCB9 PCF80 PCF80 PCF80 PCF801 PCF802 PCF805 PCF805 PCF805 PCLB2 PCLB2 PCLB4 PCLB6 PCLB6 PCLB6 PCLB6 PCLB6 PCLB6 PCLB6 PCLB6 PCLB6 PCB06 PLS6 PCB06 PLS6 PLS6 PLS1 PLS04 PLS1 PLS04 PLS09 PLS19 PLS09 PLS19 PLS09 PLS19 PLS09 PLS19 PLS09 PLS19 PLB102 PYB1/PB10	0.67 0.67 0.79 0.74 1.20 0.84 1.20 0.74 1.20 0.93 5.25 1.27 1.00 0.93 1.27 1.20 0.94 0.78 1.40 0.94 4.75 5.80 0.80	20mm Ti 40mA 100mA 160, 200 315, 500 1.6, 2, 2.5 LABGEA TELETE can be ur. VAT.— VIEWD, request. COLOUIZ CM6052, veriable output stepwedge	250mA 800mA, 5, 3.15, 5A 800mA, 5, 3.15, 5A 80 80 80 80 80 80 80 80 80 80 80 80 80	r (BEAB) 23.68 21.55 21.55 21.56 21.64 1.1.25 M £1.19 PTOR 706 INV UHF Re a fully deep APTOR 70 ENERATO UHF gives Front pane er - red res ur ber - co MUI lussian type C Voltage: 00, 1200, 1000, 1200	100mA 200, 250 800mA, 1 3.15, 5A 2A circuit e on reque 66. An an ceiver, £2 criptive br. R standard II on/off sw ter + cross entre cross LTHMETE U4324 0.6, 1.2.	, 315, 500 1, 1.25, 1.6, and a series of the series of th	88 , 63/2, 2, 2, 3 while 5 På ails (control of the control of the
2.40 1.98 1.65 1.82 1.82 1.84 1.86 0.83 1.82 1.84 1.86 0.83 1.82 1.84 1.86 0.83 1.142 1.42 1.42 1.43 1.43 1.43 1.43 1.43 1.43 1.43 1.44 1.45 1.45 1.45 1.45 1.45 1.45 1.45	SN76630P SN76534N SN76544N SN76544N SN76620AN SN76620AN SN76650N SN76660N SN76660N SN76660N SN76660N TAA020 TAA030 TAA030 TAA030 TAA030 TAA050 TAA00 TAA00 TAA000 TAA00 TAA000 TAA000 TAA000 TAA000 TAA000 TAA000 TAA000 TA	0.97 1.38 1.85 1.85 1.81 0.99 1.48 0.64 0.96 1.10 2.20 0.38 1.10 2.46 1.70 3.39 0.35 1.20 1.81 1.10 2.09 1.89 4.75 1.89 4.75 1.89 4.75 1.89 4.75 1.89	T8A641 T8A641BX T8A641BX T8A641BX T8A651 T8A673 T8A700* T8A720AC T8A720AC T8A720AC T8A720AC T8A720AC T8A720AC T8A720AC T8A920* T8A940* T8A940* TCA420A TCA740C TCA740C TCA760	2 4.55 (1 4.60 2.42 2.31 2.50 (1 2.38 2.38 2.38 2.38 2.90 2.80 2.90 2.80 3.85 1.43 3.85 3.85 3.85 4.20 4.20 4.20 4.20 4.20 4.20 4.20 4.20	BA116 BA121 BA128 BA148 BA156 BA156 BA156 BA156 BA156 BA158 BA158 BA168 BA201	0.56 0.85 0.45 0.19 0.06 0.12 0.25 0.28 0.40 0.14 0.14 0.08 0.06 0.07 0.10 0.18 0.07 0.10 0.07	BYX38/606 BYX70/500 ITT44 ITT2127 MCR10127 MCR1010 OA41 OA51 OA91 OA95 OA202 OA210 TIL209 TIL211 TY20 IN914 IN4001 IN4003 IN4003 IN4005 IN4006 IN4006	0 0.70 0 0.53 0.83 0.80 0.83 0.80 0.48 1.10 0.88 0.58 0.20 0.19 0.13 0.15 0.23 0.14 0.13 0.14 0.14 0.06 0.06 0.06 0.06 0.09	P354 E2990h/P230 R53 VA1015 VA1026 VA1033/3 39/40/5 VA1055/4 VA1074 VA1071 VA1096/9 VA1103 VA1104 VA1108/0 11/12 VA8650 2322 554 02221 2322 652 98003 BRIDGE Reting F	116- all 0.23 0.72 1.75 0.92 0.92 4/38/3 3 all 0.20 566s/ 0.20 0.31 0.29 7/98 all 0.20 0.31 0.29 0.06 9/10/ all 0.24 1.20 0.59	PCCE PCCB9 PCCB9 PCCB9 PCF80 PCF80 PCF80 PCF801 PCF802 PCF805 PCF805 PCF805 PCB805 PCLB3 PCLB4 PCLB4 PCLB4 PCLB6 PCLB6 PCLB6 PCLB06/85 PD500 PFL200 PFL200 PFL36 PLB1 PLB4 PLS04 PLS04 PLS04 PLS04 PLS09 PLS09 PLS09 PLS09 PLS19 PLS09 PLS09 PLS19 PLS09 PLS19 PLS09 PLS19 PRS1/PS10	0.67 0.67 0.79 0.79 0.74 1.20 0.87 2.32 0.74 1.20 0.83 5.25 5.25 1.27 1.40 0.79 1.50 1.40 0.79 1.50 1.40 0.79 1.50 1.60	20mm Ti 40mA 100mA 160, 200 315, 500 1.6, 2, 2.5 LABGEA TELETE can be ur. VAT.— VIEWD, request. COLOUIZ CM6052, veriable output stepwedge	250mA 800mA, 3,315.5A R (Details XXT ADA sed with a sex us for ATA AD. t SAR GE 70B. VHF/s s tuning + color t. R (Details R (Details R (Details R (Details R (Details R (Details) R (Details) R (Details) R (Details)	/ (BEAB) 23.68 21.86 21.86 21.86 21.86 21.87 21.87 21.87 21.88 21.18 21.	100mA 200, 250 800mA, 1 3.15, 5A 2A circuit e on reque iscover. 22 criptive bro 050. Price R standard I on/off sw ter + cross entre cross 1.74METE (U4324 0.6, 1.2. 3, 6, 15,	, 315, 500 1, 1.25, 1.6, breakers metal pleatic set) mazing box 223 + £2.21 ochure. es and deta  8 band cololytich - syncytich - syncy	88 (1, 83) (2, 2, 2, 3) (1, 1)
2.40 1.98 1.65 1.65 1.65 1.62 1.62 1.62 1.62 1.62 1.62 1.62 1.62	SN76630P SN76634N SN76644N SN76644N SN76620AN SN76620AN SN76680N SN76680N SN76680N SN76680N TAA023 TAA030	0.97 1.38 1.38 1.85 1.85 1.81 0.99 1.48 0.94 3.51 1.10 2.20 3.87 1.10 0.35 1.17 3.39 1.10 0.35 1.10 1.93 2.29 1.93 2.29 1.93 2.29 1.93 2.29 1.93 2.29 1.93 2.29 1.93 2.29 2.29 2.29 2.29 2.29 2.29 2.29 2	T8A641 T8A641BX T8A641BX T8A651 T8A673 T8A700 TBA720A TBA720A TBA720 TBA720 TBA950 TBA950 TBA950 TCA270A TCA420A TCA420 T	2 4.55 (1 4.60 2.42 2.31 2.50 2.38 2.38 2.18 2.05 2.80 2.85 2.00 3.52 2.90 3.52 2.90 3.52 4.16 4.26 4.26 4.10 4.26 4.10 4.26 4.10 4.16 3.85 3.85 3.85	BA116 BA121 BA128 BA148 BA148 BA155 BA156 BA156 BA156 BA156 BA158 BA168 BA201 BA203	0.56 0.85 0.45 0.19 0.08 0.17 0.12 0.25 0.28 0.40 0.14 0.14 0.08 0.07 0.10 0.07 0.10 0.18 0.07 0.19 0.19	BYX38/606 BYX70/500 ITT44 ITT210 ITT827 MCR10127 MCR1010 OA410 OA410 OA91 OA95 OA202 OA210 OA202 OA211209 TIL219 TIL211 TTL211 TTL211 IN916 IN4001 IN4003 IN4003 IN4003 IN4007 IN4007 IN4007 IN4007 IN4007 IN4007 IN4007 IN5401	0 0.70 0 0.53 0.08 0.68 0.80 0.40 0.40 0.88 0.20 0.13 0.15 0.13 0.13 0.14 0.18 0.18 0.19 0.06 0.06 0.06 0.06 0.09 0.10 0.10 0.09	P354 E2990H /P230 R53 VA1015 VA1026 VA1033/3 33/40/5 VA1055/4 VA1074 VA1074 VA1091 VA1096/9 VA1108/0 11/12 VA8650 2322 562 98003 BRIDGE Rating F 1½ 500	116- all 0.23 0.72 1.75 0.92 0.79 4/38/ 3ll 0.20 0.56s/ all 0.23 0.29 0.31 0.29 0.66 9/10/ 0.59 0.59 0.68 8 8 8 8 9/10/ 0.59 0.59 0.59 0.68	PCCE * PCCB5 PCCB9 PCCB9 PCF80 PCF80 PCF80 PCF801 PCF802 PCF805 PCF805 PCF805 PCB805 PCLB2 PCLB4 PCLB4 PCLB4 PCLB6 PCLB06/85 PD500 PFL200 PFL36 PLB4 PL509 PL36 PLB1 PLB4 PL509 PL50	0.67 0.81 0.79 0.74 1.20 0.87 2.32 0.74 1.20 3.37 1.20 3.38 0.93 3.85 0.93 3.85 0.93 3.78 1.20 0.79 1.50 0.94 4.75 5.80 0.80 0.80 0.80 0.80 0.80 0.80 0.8	20mm Ti 40mA 50, 83 mA 100mA 160, 200, 81 mA 100 mA 160, 200, 81 mA 100 mA 160, 200, 81 mA 100 mA 10	250mA 800mA, 3,315.5A R (Detaile XXT ADA sed with a sex us for ATA AD. E BAR GE OB. VHF/s 1 tuning + color C	r (BEAB) 23.68 21.86 21.86 21.86 21.84 1.1.25 M 21.19 PTOR 706 Siny UHF Re a fully dese APTOR 70 ENERATO (UHF gives APTOR 70 ENERATO (UHF Give	100mA 200, 250 800mA, 1 3.15, 5A 2A circuit e on requie 66. An an sociever. £2 entitive bro R standard it on/off sw ter + cross entre cross entre cross 1. TYMETE 1. U4324 0.6, 1.2, 3, 6, 15, M/A: 0.6, M/A: 0.3,	, 315, 500 , 1.25, 1.6, breakers a plastic sample stic sample sti	68 (1,63/2,23 (1,63/2,
2.40 1.98 1.98 1.65 1.63 1.82 1.84 2.34 1.82 2.34 1.22 2.30 1.42 1.42 1.42 2.30 0.83 1.12 2.30 1.43 1.43 1.43 1.43 1.43 1.43 1.43 1.43	SN76630P SN76630P SN76644N SN76644N SN76620AN SN76620AN SN76680N SN76680N SN76680N SN76680N TAA023 TAA030 TAA320 TAA320 TAA320 TAA320 TAA320 TAA320 TAA350 TAA436 TAA436 TAA436 TAA436 TAA621 TAA621 TAA621 TAA630 TAA630 TAA630 TAA630 TAA630 TAA630 TAA630 TAA631	0.97 1.38 1.85 1.85 1.81 0.99 1.48 0.94 1.81 0.96 3.51 1.10 2.20 3.87 1.10 2.24 3.38 1.17 1.10 2.29 1.89 4.75 3.39 1.43 1.75 3.39 4.75 3.39 1.43	TBA641AT TBA641BT TBA641BT TBA6513 TBA673 TBA700 TBA720AC TBA720AC TBA720AC TBA850 TBA8610AT TBA8610AT TBA8610AT TBA8610AT TBA8610AT TBA940A TCA470A TCA470A TCA420A T	2 4.55 (1 4.60 2.42 2.31 2.50 2.38 2.18 2.05 2.00 3.52 2.90 3.52 2.90 3.52 2.90 3.52 4.16 4.26 4.26 4.10 4.25 3.152 3.29 4.16 4.26 4.10 4.26 4.26 4.10 4.26 4.26 4.10 4.26 4.26 4.10 4.26 4.26 4.10 4.26 4.26 4.10 4.26 4.26 4.26 4.26 4.26 4.26 4.26 4.26	BA116 BA121 BA129 BA148 BA148 BA155 BA156 BA156 BA156 BA156 BA159 BA164 BA201 BA203 BA204 BA203 BA204 BA201 BA203 BA201 BA203 BA201	0.56 0.85 0.45 0.19 0.07 0.12 0.25 0.28 0.40 0.14 0.27 0.13 0.14 0.08 0.07 0.10 0.18 0.07 0.19 0.07 0.19 0.19	BYX38/606 BYX70/500 ITT44 ITT210 ITT827 MCR10127 MCR1010 OA410 OA410 OA410 OA410 OA410 OA420 OA200 OA202 OA210 TIL211 TV20 IN914 IN4003 IN4003 IN4003 IN4003 IN4003 IN4003 IN4003 IN4003 IN4005 IN4003	0 0.70 0 0.53 0.08 0.53 0.80 0.40 0.40 0.88 0.20 0.13 0.15 0.20 0.13 0.13 0.14 0.18 0.14 0.18 0.14 0.18 0.06 0.06 0.06 0.06 0.06 0.06 0.06 0.0	P354 E299DH /P230 R53 VA1015 VA1026 VA1033/3 33/40/5 VA10554/ 66s/67s VA1074 VA1091 VA1091 VA1096/9 VA1103 VA1104 VA1108/0 11/12 VA8650 2322 562 98003 BRIDGE Rating F 1±0 500 2000 4000	116- all 0.23 0.72 1.75 0.92 0.79 4/38/ 3ll 0.20 0.31 0.20 0.31 7/9B all 0.20 0.31 0.32 0.66 9/10/ all 0.24 1.20 0.59 0.68 8 8 7/70 (£) 7/0.27 7/0.28 7/0.29	PCCE * PCCB5 PCCB9 PCCB9 PCF80 PCF80 PCF80 PCF801 PCF802 PCF805 PCF805 PCF805 PCF806 PCB806 PCLB2 PCLB4 PCLB4 PCLB6 PCLB06 PCLB6 PCLB06 PCLB06 PCLB06 PCLB06 PCLB06 PCLB06 PCLB06 PCLB06 PCLB07 PCLB1 PCLB06	0.67 0.81 0.79 0.74 1.20 0.87 2.32 2.32 2.32 3.80 0.83 5.25 0.83 5.25 1.27 1.20 0.93 1.27 1.20 0.94 4.75 4.75 4.75 5.60 0.80	20mm Ti 40mA 50, 63 ml 100mA 50, 63 ml 100mA 180, 200 315, 500 1.6, 2, 2.5 LABGEA TELETE can be ur. VAT. — VERWD. request. COLOUI CM8052, + veriebt output - stepwedg centre do	Z50mA 800mA, 3.15, 5 all 800mA, 3.15, 5 all 800mA all 80	r (BEAB) 23.68 21.55 21.55 21.56 21.64 1.1.25 M 21.19 PTOR 706 IN ULIF Research IN ULIF RES	100mA 200, 250 800mA, 1 3,15,5 A 2A circuit e on reque 68. An an occeiver, £2 criptive bro 500. Prior 600, 100 mm 1 1 0	3, 315, 500 1, 1.25, 1.6, breakers a metal pleatic set) mazing box 223 + £2.23 + £2.23 + £2.23 + £2.27 schure. Set and detrived as a detrived	68 (1,63/2,23 (1,63/2,
2.40 1.95 1.85 1.82 1.82 1.82 1.82 1.82 1.82 1.82 1.82	SN76630P SN76630P SN76644N SN76644N SN76620AN SN76620AN SN76680N SN76680N SN76680N SN76680N TAA023 TAA030 T	0.97 1.38 1.85 1.85 1.85 1.81 0.99 1.48 2.20 3.87 2.20 3.87 2.20 3.87 2.20 0.34 1.70 0.35 1.70 0.35 1.70 0.35 1.70 0.35 1.75 1.87 1.87 1.87 1.87 1.87 1.87 1.87 1.87	TBA641AT TBA641BT TBA641BT TBA6513 TBA673 TBA700 TBA720AC TBA720AC TBA950 TBA810AS TBA820 TBA820 TBA820 TBA820 TBA820 TBA940 TBA950 TCA720A TCA420 TCA750 TCA760 TCA750 TCA760 TCA750 TCA760 TCA750 TCA760	2 4.85 1 4.60 2.42 2.31 2.50 2.38 2.38 2.18 2.18 2.18 2.10 3.85 1.43 2.10 4.26 4.	BA116 BA121 BA129 BA148 BA158 BA156 BA155 BA158 BA157 BA158 BA159 BA168 BA202 BA202 BA203 BA206 BA201	0.56 0.45 0.45 0.19 0.19 0.06 0.25 0.28 0.40 0.14 0.14 0.14 0.18 0.06 0.07 0.10 0.18 0.06 0.07 0.10 0.18 0.06 0.07 0.10 0.18 0.07 0.10 0.18 0.08 0.07 0.10 0.18 0.08 0.07 0.10 0.18 0.08 0.07 0.10 0.18 0.08 0.07 0.10 0.10 0.10 0.10 0.10 0.10 0.10	BYX38/606 BYX70/500 ITT44 ITT210 ITT827 MCR1010 OA51 OA51 OA91 OA91 OA95 OA200 OA200 OA200 OA200 OA201 IN1211 IN14 IN1914 IN1916 IN4001 IN4001 IN4004 IN4000 IN4000 IN5401 IN5400 IN5400 IN5401 IN5400 IN5401 IN5400 IN5401	0 0.70 0 0.53 0.08 0.80 0.80 0.48 1.10 0.88 0.20 0.13 0.13 0.13 0.13 0.13 0.13 0.18 0.20 0.19 0.19 0.19 0.19 0.18	P354 E299DH /P230 R53 VA1015 VA1026 VA1033/3 33/40/5 VA10554/ 66s/67s VA1074 VA1091 VA1091 VA1096/9 VA1103 VA1104 VA1108/0 11/12 VA8650 2322 562 98003 BRIDGE Rating F 1±A 500 1000 6000 8000	116- all 0.23 0.72 1.75 0.93 0.79 4/38/3 all 0.20 0.30 0.20 0.32 0.29 7/9B all 0.20 0.32 0.66 9/10/ 0.59 0.59 0.59 0.59 0.59 0.59 0.59 0.59	PCCE * PCCB5 PCCB9 PCCB9 PCF80 PCF80 PCF80 PCF80 PCF801 PCF805 PCF805 PCF805 PCF805 PCB805 PCB806 PC	0.67 0.74 0.79 0.78 1.20 0.87 2.32 2.32 2.32 3.80 0.83 3.87 1.27 1.20 0.93 4.75 4.75 4.75 4.75 5.60 0.40 0.40 0.40 0.40 0.40 0.40 0.40 0	20mm Ti 40mA 50, 63mA 100mA 160, 200 315, 500 1.6, 2.2.E LABGEA TELETE can be ur. VAT VIEWD. request. COLOUI CM8052, + variable output - stepwedg centre do	250mA 800mA , 3.15.5A  R (Details XXT ADA sed with a sex us for ATA AD.  R BAR GE OB. VHF/s s tuning + color  C BAR GE OB. OF	/ (BEAB) 23.68 21.86 21.86 21.86 21.86 21.86 11.1.25 M 21.18 M 21.19 M	100mA 200, 250 800mA, 1 3.15, 5A 2A circuit e on reque	3, 315, 500 1, 1.25, 1.6, breakers a pleastic set) metal pleastic set) mazzing box 223 + £2.21 ochure. se and determined set of the	88 , 63/2, 54 84 84 84 84 84 84 84 84 84 84 84 84 84
2.40 1.86 1.86 1.82 1.82 1.82 1.82 1.82 1.82 1.82 1.82	SN76630P SN76630P SN76644N SN76644N SN76640N SN766570N SN76650N SN76660N SN76660N SN76660N TAO237 TAA3300 TAA350A TAA330 TAA350A TAA350 TAA360	0.97 1.38 1.85 1.85 1.81 0.99 1.48 0.64 0.64 0.64 0.96 3.81 1.70 3.39 1.93 2.20 3.38 1.10 2.49 1.93 2.20 1.93 2.20 1.93 2.20 1.93 2.20 1.93 2.20 1.93 2.20 1.93 2.20 1.93 2.20 2.20 2.20 2.20 2.20 2.20 2.20 2.2	T8A641 T8A641BX T8A641BX T8A641BX T8A651 T8A673 T8A700* T8A720AC T8A720AC T8A720AC T8A750* T8A800 T8A810AS T8A920* T8A920* T8A940 T8A950* T8A940 T8A950* T8A950* TCA220A TCA220A TCA220A TCA240A TCA240A TCA260 TCA750 TCA760 TCA7	12 4.85 (1 4.80 (1 4.80 (2 2.31 (2 2.38 (2 2.3	BA116 BA121 BA129 BA148 BA158 BA156 BA155 BA158 BA157 BA168 BA169 BA168 BA202 BA202 BA203 BA216 BA201	0.56 0.45 0.45 0.19 0.19 0.06 0.25 0.28 0.40 0.14 0.14 0.14 0.18 0.06 0.07 0.10 0.18 0.06 0.07 0.10 0.18 0.06 0.07 0.10 0.18 0.07 0.10 0.18 0.08	BYX38/606 BYX70/500 ITT44 ITT210 ITT827 MCR1017 MCR101 OA50 OA10 OA410 OA91 OA90 OA200 OA200 OA200 OA202 OA210 TIL211 TV20 IN916 IN4003 IN4003 IN4003 IN4003 IN4005 IN4000 IN5401 IN5400 IN5401 IN5400 IN5401 IN5400 IN5401 IN5400 IN5401 IN5400 IN5401 IN5400 IN5401 IN5400 IN5401 IN5400 IN5401 IN5400 IN5401 IN5400 IN5401 IN5400 IN5501 IN5401 IN5400 IN5501 IN5401 IN5500 IN5501	0 0.70 0 0.53 0.08 0.63 0.80 0.40 0.40 0.88 0.20 0.13 0.13 0.13 0.13 0.14 0.18 0.14 0.18 0.19 0.19 0.11 0.13 0.14 0.18 0.19 0.19 0.19 0.19 0.19 0.19 0.19 0.19	P354 E2990H /P230 R53 VA1015 VA1026 VA1033/3 339/0554/ 66s/67s VA1074 VA1071 VA1091 VA1096/9 VA1108/0 11/12 VA8650 2322 562 98003 BRIDGE Rating 1 10 000 000 3A 1000 2000 2000	116- all 0.23 0.72 1.75 0.93 0.79 4/38/3 all 0.20 0.30 0.20 0.20 0.29 7/9B all 0.20 0.32 0.66 9/10/ 0.59 7/06 8/10/ 0.59 0.59 0.59 0.59 0.59 0.59 0.59 0.59	PCCE * PCCB5 PCCB9 PCCB9 PCF80 PCF80 PCF80 PCF80 PCF801 PCF805 PCF805 PCF805 PCF805 PCB805 PCLB2 PCLB4 PCLB4 PCLB6 PCLB6 PCLB6 PCLB6 PCB06 PL36 PL36 PL36 PL36 PL36 PL36 PL36 PL3	0.67 0.74 0.79 0.74 1.20 0.87 2.32 2.32 2.32 3.80 0.93 3.87 1.27 1.00 0.93 1.27 1.20 0.94 4.75 4.75 5.80 0.80 0.80 0.80 0.80 0.80 0.80 0.8	20mm Ti 40mA 50, 63 mA 100mA 50, 63 mA 100mA 160, 200 315, 500 1.6, 2.2. E. LABGEA TELETE can be ur. VAT VIEWD. request. COLOUI CM8052, + variable output - stepwedg centre do	250mA 800mA, 3,315.5A R (Detaile set used with a sex us for ATA AD. R EAR GE OB. VHF/s tuning + colors. D UK: EO. d VHF/s UK:	r (BEAB) 23.68 21.86 21.86 21.86 21.86 21.87 81.1.25 81.14 1.1.25 81.14 81.19 PTOR 705 8191 Ulff Reng	100mA 200, 250 800mA, 1 3.15, 5A 2A circuit e on reque 68. An an ceiver. £2 criptive bro 88. An an ceiver. £2 criptive bro 89. Prior 8	3, 315, 500 1, 1.25, 1.6, breakers a plastic search and plastic searc	88 , 63/2, 54 84 84 84 84 84 84 84 84 84 84 84 84 84
2.40 1.98 1.08 1.08 1.08 1.08 1.08 1.08 1.08 1.0	SN76630P SN76630P SN76644N SN76644N SN766570N SN766570N SN76650N SN76660N SN76660N SN76660N TAO237 TAA3300 TAA3300 TAA350A TAA320 TAA350A TAA350 TAA350 TAA350 TAA350 TAA350 TAA350 TAA350 TAA350 TAA350 TAA350 TAA350 TAA350 TAA350 TAA350 TAA350 TAA350 TAA361 TAA350 TAA361 TAA350 TAA361 TAA360	0.97 1.38 1.85 1.85 1.85 1.81 0.99 1.48 0.96 1.09 1.48 1.20 0.36 1.10 1.09 1.10 1.09 1.10 1.09 1.09 1.09	T8A641 T8A641BX T8A641BX T8A641BX T8A651 T8A673 T8A700* T8A720AC T8A720AC T8A720AC T8A750* T8A800 T8A810A* T8A800 T8A810A* T8A800 T8A910A* TA8400 T8A910A* TA8400 T8A910A* TCA220A TCA220A TCA220A TCA2400 TCA260 TCA260 TCA2700 TCA760 T	2 4.55 (1 4.60 (2 4.42 (2 3.17 (2 5.00 (2 2.38 (2 1.85	BA116 BA121 BA129 BA145 BA145 BA155 BA155 BA155 BA155 BA157 BA159 BA162 BA201	0.56 0.85 0.45 0.19 0.08 0.17 0.12 0.25 0.28 0.40 0.14 0.08 0.07 0.10 0.18 0.07 0.10 0.18 0.07 0.10 0.18 0.07 0.10 0.18 0.07 0.10 0.18 0.07 0.10 0.18 0.07 0.10 0.18 0.07 0.10 0.18 0.07 0.10 0.18 0.07 0.10 0.18 0.07 0.10 0.18 0.07 0.10 0.18 0.07 0.10 0.18 0.08 0.07 0.10 0.18 0.07 0.10 0.18 0.08 0.07 0.10 0.18 0.08 0.07 0.10 0.18 0.08 0.07 0.10 0.18 0.08 0.07 0.10 0.18 0.08 0.07 0.10 0.18 0.08 0.07 0.10 0.18 0.08 0.07 0.10 0.18 0.08 0.07 0.10 0.18 0.08 0.07 0.10 0.18 0.08 0.07 0.10 0.18 0.08 0.07 0.10 0.18 0.08 0.07 0.10 0.18 0.08 0.09 0.09 0.09 0.09 0.09 0.09 0.0	BYX38/606 BYX70/500 ITT44 MCR101 MR854 OA5 OA5 OA5 OA91 OA91 OA91 OA91 OA95 OA200 OA200 OA200 OA200 OA202 OA210 INS14 INS16 INAO03 INAO03 INAO03 INAO03 INAO03 INAO03 INAO05 INAO03 INAO05 INAO00 INS401 INS402 ISS21	0 0.70 0 0.53 0.80 0.80 0.80 0.80 0.80 0.80 0.80 0.8	P354 E299DH /P230 R53 VA1015 VA1028 VA1033/3 39/40/5 VA1054 VA1074 VA1071 VA1091 VA1096/9 VA1103 VA1108/0 11/12 VA8650 232254 2322662 98003 BRIDGE Rating F 1000 1000 2000 4000 6000 3A 1000	116- all 0.23 0.72 1.75 0.93 0.79 4/38/ 3 all 0.20 0.20 0.20 0.20 0.29 7/9B all 0.20 0.29 0.66 1.20 0.52 0.66 1.20 0.59 7/06 8 all 0.24 1.20 0.59 7/06 8 all 0.24 1.20 0.59 7/06 0.59 0.59 0.59 0.59 0.59 0.59 0.59 0.59	PCCE * PCCB5 PCCB9 PCCB9 PCF80 PCF80 PCF80 PCF801 PCF802 PCF805 PCE805 PCLB2 PCB05 PCLB4 PCLB4 PCLB6 PCLB05/85 PD500 PFL200 PL36 PL509 PL519 PL509 PL519 PL802 PYB1/PB10  Reting Pr. 2A 100V 800V 800V 6A 100V 6A 100V	0.67 0.74 0.84 1.20 0.87 1.20 0.87 1.20 2.32 2.32 3.37 3.80 3.37 3.80 3.75 1.20 0.74 1.20 0.85 1.20 1.20 1.20 1.20 1.20 1.20 1.20 1.20	20mm Ti 40mA 50, 63 mA 100mA 50, 63 mA 100mA 10, 500 11, 52, 22. 10, 2	250mA 800mA, 3,315.5A R (Detaile XXT ADA sed with a sex us for ATA AD. R BAR GE OB. VHF/s s tuning + color C	r (BEAB) 23.68 21.68 21.38 21.34 1.1.25 M 21.19 PTOR 705 IN 11 11 11 11 11 11 11 11 11 11 11 11 11	100mA 200, 250 800mA, 1 3.15, 5A 2A circuit e on requise 66. An anacciver, £2 experiment of the control of the control R standard it onvoir switter + cross- entire cross LTMMETE U4324 0.6, 1.2, 3, 6, 15, M/A: 0.0 M/A: 0.3, ce: 0.2, 5, 5 - 10 to - 12 lauding p/p fer. Over stock item- sert of over	3, 315, 500 1, 1.25, 1.6, breakers a plastic search and plastic searc	683, 2, 2, 2, 3, 3, 4, 4, 5, 6, 6, 6, 6, 6, 6, 6, 6, 6, 6, 6, 6, 6,
$\frac{1}{1}$	6 (C) 0.48 0.38 0.38 0.38 0.38 0.38 0.38 0.38 0.3	0.48 AU103 0.38 AU107 0.38 AU107 0.38 AU107 0.38 AU107 0.38 BC108 0.38 BC108 0.38 BC108 0.38 BC108 0.38 BC109 0.38 BC109 0.31 BC108 0.31 BC114 0.38 BC116 0.33 BC116 0.33 BC116 0.34 BC116 0.35 BC116 0.35 BC116 0.35 BC116 0.35 BC116 0.35 BC116 0.35 BC116 0.37 BC118 0.38 BC118 0.38 BC118 0.39 BC118	e(E) Type Price(E)  0.48 AU103 2.40  0.38 AU107 2.75  0.38 AU107 2.40  0.38 AU107 2.40  0.38 AU107 2.40  0.38 AU103 2.40  0.38 BC108 0.15  0.55 BC108 0.16  0.55 BC108 0.16  0.55 BC108 0.16  0.25 BC118 0.22  0.36 BC117 0.30  0.36 BC117 0.30  0.36 BC117 0.30  0.36 BC117 0.30  0.42 BC118 0.24  0.31 BC118 0.24  0.32 BC118 0.24  0.35 BC119 0.34  0.41 BC128 0.30  0.45 BC132 0.20  0.45 BC134 0.22  0.55 BC135 0.21  0.56 BC135 0.21  0.56 BC135 0.21  0.57 BC140 0.38  0.38 BC138 0.38  1.20 BC140 0.38  0.37 BC140 0.38  0.38 BC147 0.12  0.38 BC147 0.12  0.38 BC147 0.12  0.39 BC159 0.14  1.32 BC169 0.13  1.32 BC169 0.14  1.32 BC169 0.14  1.32 BC169 0.14  1.32 BC169 0.14  1.32 BC169 0.15  0.38 BC170 0.15  0.39 BC182 0.15  0.30 BC184 0.15  0.30 BC184 0.15  0.31 BC184 0.15  0.32 BC185 0.22  1.35 BC187 0.22  0.46 BC177 0.20  0.47 BC184 0.15  0.58 BC170 0.22  0.48 BC170 0.15  0.59 BC184 0.15  0.59 BC184 0.15  0.59 BC185 0.36  0.71 SN76033N 3.22  0.41 SN76033N 3.22  0.41 SN76033N 3.25  1.45 SN76033N 3.25  1.46 SN76033N 3.25  1.47 SN76023N 2.52  1.48 SN76033N 3.25  1.49 SN76033N 3.25  0.71 SN76033N 3.25  1.40 SN76033N 3.25  1.41 SN76033N 3.25  1.42 SN76023NN 2.52  1.43 SN76033N 3.20  0.71 SN76033N	### Price (E)   Type   T	e(E) Type Price (E) Aution 2.40 BC192 0.56 BC1034 0.110 2.40 BC206* 0.39 0.44 Aution 2.40 BC206* 0.39 0.44 BC107* 0.16 BC206* 0.39 0.45 BC108* 0.16 BC208* 0.37 0.55 BC108* 0.16 BC208* 0.37 0.50 BC113* 0.22 BC212* 0.17 0.55 BC115* 0.24 BC212* 0.17 0.30 BC213* 0.16 BC208* 0.39 BC213* 0.16 BC116* 0.25 BC218* 0.16 BC218* 0.16 BC218* 0.15 BC118* 0.24 BC214* 0.18 BC118* 0.30 BC225* 0.18 BC128* 0.30 BC237* 0.16 BC135* 0.30 BC237* 0.16 BC135* 0.30 BC237* 0.16 BC135* 0.30 BC237* 0.16 BC136* 0.30 BC237* 0.16 BC136* 0.30 BC237* 0.16 BC136* 0.30 BC237* 0.16 BC138* 0.30 BC237* 0.16 BC138* 0.30 BC237* 0.16 BC138* 0.30 BC238* 0.22 BC238* 0.2	### Price (E)   Type	### Price (E)   Type	### Price (E)   Type		According		April	Authors	## AU 107 2.76   Price [C]   Type	Algorithm	Add   Aut	Add	A

| SPECIAL OFFER | 18p | 2 pin European battery | 1.5nf | 18p | 2 pin European battery | 10. 22, 47, 82, 100, 120, 150, 180, 200, 220pf | 270, 300pf | 39p | 1nf | 19p | 240V: 8V. 400mA | 21. 50 each | 270, 300pf | 39p | 1nf | 400mA | 240V: 8V. 400mA | 27. 50 each | 27.

CONVERGENCE
POTENTIOMETERS
5, 7, 10, 15, 20, 50, 100, 200, 500Ω 138p each

**SPECIAL OFFER** 30, 120, 270, 470, ail at **20p each** 1£29.79

MULTIMETER SPECIAL
Russtan type U4324
DC Voltage: 0.6, 1.2, 3, 12, 30, 60, 120, 600, 1200.
AC Voltage: 3, 6, 15, 60, 150, 300, 600, 900.
DC Intensity M/A: 0.06, 0.6, 6, 60, 600, 3000.
AC Unitensity M/A: 0.3, 3, 30, 300, 3000.
DC Resistance: 0.2, 5, 50, 500, 5000K.
geleveldB: -10 to -12.
Special Price £12. including p/p and VAT.
P. & P. UK: £0.30 per order. Overseas: At cost.
Please add VAT at 15%.
Delivery by return of mail on all stock items.
It is only possible to show part of our range here. Our catalogue (30p refundable) shows Service Aids, 7400 series. CMOS, op amps. SCRs etc., hardwere, capacitors, special TV items and many more translators, diodes, i.c.'s and velves.

Alc facilities available
EAST CORNWALL

## COMPONENTS

119, HIGH STREET, WEM, 5EN. TEL. 094 B72-510 OFFICE OPEN: 9.00 AM-5.00 PM MON-FRI. NEW PROPRIETORS: CAPTIME LTD.

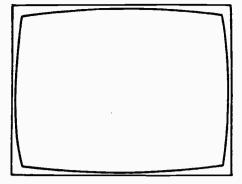
CAPACITORS
Metallised Paper
2n2F 1500V DC
2n2F 800V AC
3n8F 1700V DC
4n7F 1500V DC
10nF 1000V DC

10nF 500V AC 15nF 300V AC 22nF 300V AC 100nF 1000V DC 470nF 1000V DC

VHF to UHF CONVERTER CM6022/RA. "Televerta" for DX-ing or uhf recei

80p 30p 32p 46p 60p

10kV



# TELEVISION

#### **Changing Scene**

EDITOR
John A. Reddihough

#### **ASSISTANT EDITOR**

Luke Theodossiou

#### **ART EDITOR**

Roy Palmer

## ADVERTISEMENT MANAGER

Roy Smith 01-261 6671

## CLASSIFIED ADVERTISEMENTS

Barbara Blake 01-261 5897

#### **COVER PHOTO**

Our thanks to Rediffusion Consumer Manufacturing Ltd. for the loan of the Mk. 4 chassis shown on the front cover. The chassis was photographed from the front, i.e. you see it from the other side when looking in the back of a set fitted with the chassis.

#### **APOLOGIES**

A couple of sillies occurred last month. "Part 1" fell off page 420 and mysteriously appeared on page 402 after passing for press. Not too serious that. Our sincere apologies are due to Sendz Components however, part of whose advertisement appeared on both page 448 and the cover page iii.

In the past, the TV servicing industry has tended to be recession proof. After all, whatever else might happen the nation is not going to stop watching its TV sets, and someone will be required to attend to them when they go on the blink. The trouble is that they don't very often nowadays. Not those produced during the past three-four years anyway. There are still vast quantities of older sets around of course, cooking away and giving troubles of one sort or another from time to time, so there's still plenty of work to be done. But not enough.

We have been hearing reports of redundancies from numerous sources recently. Rental companies that have up-to-date stock for example no longer have the work load to be able to keep a fair sized service department going – it's been said that as a rough guide a service engineer must turn over work worth at least three times his salary for it to be economic to employ him. That implies a substantial work throughput. It's not that salaries themselves are or ever have been all that good in this business. The ungrateful public gets the benefit of course – in the form of low-priced goods that seldom require any servicing. For those in the trade the prospects have for many years been poor: they are caught between the low profits that price-cutting high street and discount operators have between them brought about and the technical improvements that have led to the TV receiver reliability of today.

At this year's RETRA conference John O'Neill, Philips Video's divisional director, declared "I think we're bloody nuts". This was after his succinct summary of the current situation: "We all agree that margins in all areas are insufficient. We all agree that the cost per service call has escalated because of inflation, though the cost per set in use has dramatically fallen because of quality and reliability. So what do we do about it? We give even more away to the consumer in the form of extended guarantees!" Competition may be the life blood of a business economy, but it can have disastrous consequences. One has only to think of recent events in the air travel business – of Laker and Braniff. The cost of air travel is now rising again. It had to.

In the TV field, the rental concerns have in the past been able to buck economic trends. Shoppers may stop buying, but the TV hire bill still gets paid. As a result, the TV rental companies have seldom suffered from cash-flow problems. The situation is no longer so favourable – for the immediate future anyway. To be able to compete with the reliable, low-cost sets available from retailers, the renters have had to up-date their stock. The video explosion has increased rental business considerably, but has involved a massive investment in VCRs. That investment is going to take some time to pay off. It's interesting that one of the largest rental businesses, the Electronics Rentals Group (Visionhire), has recently raised fresh capital in a rather unusual way – by taking over an investment trust and selling the trust's shares for cash! The aim was to reduce ERG's bank borrowings from £73m to under £40m. ERG is thinking both of its current affairs and future needs. By the end of the '80s it considers that the traditional rental outlet will have become a sort of local video-computer centre, providing video and domestic computer software and hardware. That could well be, but the point is that it will involve a great deal of capital expenditure.

Shouldn't all this video equipment mean a steady supply of work for the TV technician? We've suggested this much before, and certainly TV work is not about to come to an end. VCRs do not match the reliability of TV sets and require a certain amount of regular maintenance, while looking farther ahead there will be plenty of installation work once satellite TV transmissions start. But as a correspondent recently put it, "the engineers required can be obtained by transferring 'spare' ones from the TV side without having to employ extra staff". And trends on the TV side have led to all too many 'spares'.

The outlook is uncertain, though the employment prospects for those technicians who can keep up with the advancing technology and handle the growing amount of TV/video equipment are not too bleak. There are also the smaller operators who manage to make a living by keeping older sets bought at rock-bottom prices going for as long as possible – the problem here is the increasing cost of replacement parts for such sets. But the financial rewards of working in the TV/video servicing industry, never particularly generous, are unlikely to improve: unfortunately the money just isn't there.

Regarding the state of the trade generally, while 1981 was a very good year in terms of turnover a dramatic reversal has occurred in more recent months, with stocks rising to dangerous levels. "Trade", declared RETRA president Michael Peters at the recent conference, "is bloody awful".

# Servicing Luxor 90° Hybrid CTVs

Part 1 Tony Thompson

THIS article is based on the ex-rental Rediffusion RT531/22 series, which is fitted with the Luxor 90° hybrid colour chassis, though much of the information can be used for other similar models such as the Luxor 2237. Note however that Luxor/Skantic also produced a 110° hybrid colour chassis (see articles in the November/December 1980 issues of *Television*) which though superficially similar differs in major respects. The decoder and luminance/colour-difference output panels used in the two chassis are almost identical, but the i.f. strips and timebases are totally different. The PC92 valve in the 110° chassis is the field oscillator, while in this 90° chassis it's used in the width/e.h.t. stabilisation circuit – something that can be a bit misleading to say the least!

Large quantities of these well engineered ex-rental sets have come on to the second-hand set market and represent excellent value for money. They look reasonably up to date, and are by and large very reliable. Like all sets however there are problems and pitfalls for the unwary.

#### **Pre-purchase Examination**

Pre-purchase examination is worthwhile of course. If you can get the back off, do so. It's held by two quickrelease coin-slot turnbuttons – a good idea, marred somewhat by the brittle plastic used in manufacture. As the back is difficult to secure in any more conventional way, this is worth checking. Inside, look for completeness - some sets get robbed. Look for a tiny label bearing the note "RGB rejuve" or similar attached to the tube's degaussing shield. This tells you two things. First that the tube's been boosted and is probably clapped out: secondly that it's probably the original tube anyway, so if it's not clapped out it very soon will be. This doesn't mean that the set's a write off, but since a rebuilt tube represents a considerable investment careful thought is called for. If no little label is found the tube is probably a replacement and the chances are that it will be o.k.

Now look at the tuner – from the front of the set. Are the buttons in good order, with all the spun aluminium caps in place? These are not of the same size as used on other makes, so you'll not find caps to fit. The buttons are part of an integral and horribly complex bandswitching/tuning head which is a definite weak spot. Tiny red indicators showing in the long window beside the buttons indicate the choice of bands: they should all be in the eleven o'clock position for Bands IV and V or you'll get no local stations! They are easy to adjust: simply turn the button in the appropriate direction – any button that is other than the one depressed. They should all be at u.h.f. anyway, but anonymous fiddlers lurk behind the piles of tube cartons and scrap chassis . . .

#### **Cabinet Repairs**

Look for feet on the cabinet. If they are missing, check that the cabinet base isn't broken beyond reasonable repair. Chipboard is not strong, especially when it has wide cooling slots cut in it. Also inspect the condition of the veneer, because severe damage will be impossible to correct (and don't fall for the old tale about covering with Fablon: it's just not on, especially with these sets). Marks that have dented but not penetrated the teak may be removed by steaming with the wife's domestic iron and a damp cloth (don't have the iron too hot), but you'll have to be prepared to wire-wool the polyurethane and refinish with teak oil. Don't apply more polyurethane: teak is too greasy to allow proper adhesion of varnish under domestic conditions, and due to the wood's open grain the effect will be grotty. Small marks are best filled with plastic wood and disguised by painting over with modelling paint, using a small watercolour brush.

#### **Access**

Access is a strong point of these sets. Two latches can be released to allow the chassis to slide out on metal/plastic runners. At the farthest out position the chassis can be pivoted to two preset positions, held by a spring-loaded plunger located near the large mains transformer at the bottom left. This gives access to the complete chassis, which consists of a long horizontal panel carrying the decoder and the sync/line oscillator/field timebase panels. The valved luminance/colour-difference panel is hinged to this, and at each end vertical panels carry at the left the i.f. and sound circuits and at the right the line output stage. These last two panels can be hinged outwards after removing self-tapping screws. The complete front panel, carrying all the controls and the tuner, can be removed after pulling off the control knobs and unscrewing two long securing bolts with knurled ends.

Unlike UK manufactured sets of the same era the panels are not easily removable, being permanently wired into the loom. This is only a minor problem in practice. The convergence panel is removable, but it's unlikely that you'll need to do this. Note that static convergence is set by means of three potentiometers in the centre of the convergence panel instead of the usual magnets on the convergence yoke. Convergence is usually good though never perfect, the board giving little trouble. Watch for the R/G horizontal differential coil however: it's mounted on the scan coils and tends to get knocked.

#### **Power Supply Circuits**

The h.t. supplies are obtained from a bridge rectifier. This of course means that the chassis is at half mains potential regardless of the wiring polarity (if it's still the original Luxor mains lead, black is live). So ensure that your test equipment isn't earthed – it shouldn't be anyway.

The power supply circuits are commendably straightforward (see Fig. 1), with the discrete diode bridge being mounted on a small plug-in subpanel for ease of repair. The bridge is directly across the set side of the mains switch, protected by a fuse in each arm. Like the other

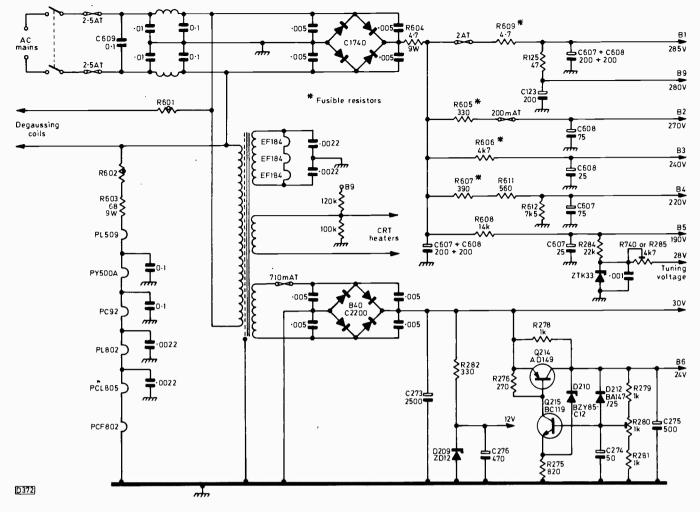


Fig. 1: Power supply circuitry used in the Luxor 90° hybrid colour chassis. The 30V bridge rectifier, 24V stabiliser and associated components are mounted on the audio panel.

fuses in the power supply, these are delay types. After rectification a series of wirewound resistors with attendant smoothing electrolytic sections provide outputs between 285V and 190V.

Fault-finding in this area is straightforward: dry-joints are common, but component failure is quite rare apart from the electrolytics which are naturally feeling their age and give rise to a variety of symptoms such as picture ripple or wide, slow hum bars. Don't try connecting parallel capacitors: replacement is the only cure. A faulty bridge rectifier diode can be replaced using the ubiquitous BY127, though you may consider it prudent to change the lot. Use the physically large diodes, and stand them slightly off the panel when soldering.

The heater arrangements are a little unusual. The PL802 luminance output valve and the field and line timebase valves are supplied from the mains via the bridge rectifier which thus acts as a wattless dropper, reducing the value of the dropper resistor required (R603). The c.r.t. heaters are fed from a secondary winding on the mains transformer, the three EF184 colour-difference output valves being series fed by another secondary winding.

A common problem is sound but no raster – a transistor audio circuit which in my experience is totally reliable is used. You'll find the three EF184s lit but the PL802 dead. Don't assume that the PL802 is to blame – most likely you'll find that the PY500A boost diode's heater is open-circuit.

When checking for shorts across the mains input,

remember that the mains transformer's primary winding will read practically short-circuit – disconnecting it is the only sure way to check. The mains filter capacitor C609 is mounted on the panel and not across the switch itself. In the event of no results the switch is not above suspicion: it's a little difficult to replace unless you resort to subterfuge and fit a rotary type with a suitable knob (those used on GEC hybrids look reasonable – but only if you change all the knobs to match!).

#### The IF Panel

You'll find no i.c.s in the i.f. and decoder departments. Transistors are used throughout. I.F. troubles seem to be confined to the two canned coils L222/L223 which form a bandpass circuit between the second and final i.f. stages. The cans are mounted on a small metal bracket along the lower inside of the vertical i.f. panel, connecting with the print lands via small slots cut in the Paxolin. This is another unit that's prone to physical damage, giving rise to the symptoms of weak luminance and noisy or no chroma. If you suspect this, waggle the cans whilst watching the screen: if the colour or gain flash up, you've got the culprit.

The only successful repair method is to unsolder the wires, noting the colours and connections carefully, then remove the self-tappers holding the bracket. You'll then be able to resolder the broken joints you'll find. Don't be tempted to increase the length of the wires materially to ease reassembly. Oddly, for no good reason that I can

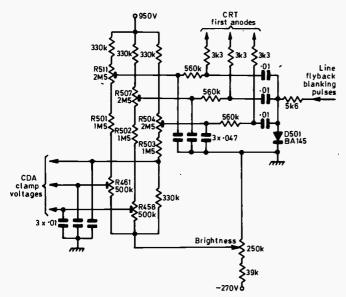


Fig. 2: The c.r.t. biasing network. Note that there are no c.r.t. cathode drive presets. The 950V and -270V supplies come from the line output stage.

think of, one of these units was responsible for a low hum on the sound.

Note that there is always some residual caption buzz which can be minimized with patience.

#### The Decoder

The decoder circuits are also reliable, though all the presets can give trouble, especially the miniature types. It's best to replace them if in any doubt. The transistors used in the decoder are as follows:

Q301/2 Chroma amplifiers (BF195 and BF194 respectively)

Q303 Delay line driver (BC147A)

Q304 Gated burst amplifier (BC147B)

Q305 Reference oscillator (BC147A)

Q306 PAL switch driver. Feedback to the burst detector is taken from the collector of this transistor, which also provides the reference feed to the B -Y demodulator (BC107A)

Q307 R -Y detector driver (BF194)

Q308 Colour-killer (BC148C)

Q309 Emitter-follower driving ident stage (BC147A)

Q310 Ident stage (BC147A)

Q311/2 Bistable (BC147B)

Q313 B -Y detector driver (BF194)

Q304 drives a single diode detector (D303) for a.c.c. and two synchronous detectors for the reference oscillator control loop and colour-killing.

The three EF184 pentodes drive the tube's grids – they are capacitively coupled with double-diode driven clamps. The PL802 drives the tube's cathodes via a simple diode beam limiter (no presets here).

As always, colour fault-finding is simplified if you've a good scope, though most faults can be dealt with by thoughtful test meter analysis. In the case of good monochrome but no colour, override the colour-killer by connecting test point M309 to chassis. This will probably produce running colour blinds, and adjustment of the oscillator coil L311 will then probably restore the colour. If the colour fails to lock, check the 4·43MHz crystal by substitution.

A distinct lack of one colour should lead to checks on the appropriate chroma demodulators and drivers (after checking the output stages of course), though the cause of such trouble in the decoder is more likely to be a stopped bistable, especially if the symptom is of one colour only being reduced rather than missing. This is a strange effect: when I've seen it, faces have had green shadows though the colours in brightly lit areas were correct. Scope or voltage checks will sort this out.

No chroma whatsoever means a check on the voltages around the reference oscillator and the chroma channel generally. Any of the transistors can fail, but don't overlook those presets!

#### **Video Output Stages**

Partial or complete loss of one colour with good monochrome pictures is more likely to be due to a fault in the EF184 colour-difference output stages of course. A quick test here is to touch the upright  $10k\Omega$  anode load resistors R406, R422 and R441 - these run warm, the cool one giving the game away. Swap the valves around to confirm (it's unlikely to be the resistor itself). Other faults you may encounter on the valved output panel include clamping troubles due to diodes D406/7/8/9/11/12, giving at times an effect like a curtain of light down one side of the picture, or the appearance of severe impurity. Very odd colour effects, looking sometimes like a low-emission tube, can be caused by the  $1.5 M\Omega$  resistors R501/2/3 going high in value they are in series with the tube's first anode presets (see Fig. 2). The best test is to replace them. The large first anode presets themselves are not above suspicion.

As always the PL802 runs very warm indeed. Poor contrast could well be improved by fitting a replacement valve, but don't throw the old one away: the chassis doesn't have a lot of gain to spare, and the old valve might be fine in another set. This valve can also run into grid current, producing a smeary picture.


We'll deal with the timebases next month.

#### **NEW IBA PUBLICATIONS**

Three new titles – "Digital Coding Standards", "Developments in Radio-frequency Techniques" and "Standards for Satellite Broadcasting" – have been added to the IBA's Technical Review series. The books are intended for those directly involved in broadcasting and are also available, free of charge, to libraries and educational centres in the UK and overseas. "Digital Coding Standards" contains six engineering papers covering the development and future applications of the latest component-coded digital video systems. Subjects covered in the r.f. techniques book include the Sabre adaptive aerial system, the use of comb filtering to reduce cochannel interference, a three-channel stereo/surround sound decoder design, and the effects of synthesizer phase noise plus the development of spectrally improved frequency synthesizers.

"Standards for Satellite Broadcasting" contains a detailed account of the experimental studies carried out in connection with the OTS satellite over the period 1978-81, including the use of digital transmission techniques. It shows how this work led to the IBA's proposed MAC system for direct satellite broadcasting. S.H.F. propagation studies are also described.

## 1000's of complete Tv's Tubes & Panels in stock



#### ONLY CELTEL OFFERS

- Best possible quality at the lowest cost.
- Mixed loads delivered directly from source to your door at unbeatable prices.
- Even greater discounts for bulk purchases.

**OPENING HOURS** 

BRAINTREE Mon-Fri

9-6 pm

LONDON

10-5 pm Mon-Fri

Saturday 9-3 pmSaturday 10-1 pm Warners Mill, South St. Braintree, Essex. Tel; (0376) 43685 110 Shacklewell Rd. London N16. Telephone; 01-249 9265

#### **COLOUR BAR GENERATOR UHF AERIAL INPUT PATTERN GENERATOR**

- \* GREY SCALE
- **★** WHITE

VERTICALS ★

DOT MATRIX \*

\* HORIZONTALS

- CROSS HATCH ★
- ★ ADD ON PAL COLOUR BARS ★

Send SAE for full specifications. Batteries not included.

PG6RF Kit £28.75 Kit £20.75

Built £37.95 Built £29.90 CPG6RF Kit £48.30 Built £72.45 **ACCESS** ORDERS



Price includes P&P and 15% VAT. VHF versions available. Full 12 month guarantee on built units. Allow up to 28 days for delivery. **MAIL ORDER ONLY FROM** 

TECHNALOGICS LTD. (Dept TV),

394 SCOTLAND ROAD, TAYLOR STREET INDUSTRIAL ESTATE, LIVERPOOL, 5. 051 207 3799

# BILLINGTON VALVES

7-1 00100		11044, 50	VOR RO	101011001	•
valves	availab		_		
DY802	£0.72	EY86	£0.50	PD500	£2.9
DY86	€0.60	MS4B	£5.75	PFL200	£1.1
DY87	£0.55	PC900	30.85	PL36	£1.0
ECC81	£0.55	PC97	£0.94	PL504	£1.2
ECC82	£0.68	PCC189	£0.80	PL508	£1.6
ECC83	£1.10	PCC84	£0.45	PL509	£4.1
ECC85	£1.40	PCC85	£0.55	PL519	£5.0
ECH83	£0.96	PCF80	£0.70	PL802	£2.
ECH84	£1.11	PCF801	£0.92	PL81	£0.9
ECL80	£0.65	PCF802	£0.72	PL82	£0.6
EF183	£0.55	PCF805	£1.80	PY500A	£1.5
EF184	£0.56	PCF806	£1.30	PY800	£0.1
EF37A	£2.50	PCF808	£1.63	PY801	£0.1
EF80	£0.48	PCL82	£0.74	W729	£1.0
EH90	£0.63	PCL83	£2.90	10F18	£0.6
EL32	£0.94	PCL84	£0.70	7360	£5.5
EL84	£0.65	PCL85	£0.99		
EVE1	£0 EE	PCLRG	£0.76		

Vintage Valves and Components our speciality. Newsheet published six times per year, 35p for sample. PX4, PX25, DA100 etc usually available, sometimes new.

Friendly, prompt, expert service.

Industrial valves in stock. Please enquire **Quantity discounts** Import - Export

These valves are all new, boxed and guaranteed 90 days from despatch. Usually Mullard or Mazda. Hundreds of other types in stock, please inquire.

½kg reels of high quality electrical solder £4.95 plus 90p post per reel.

**NEW BOXED KT66** by GEC and Gold Lion, £8.85 INCLUSIVE. (NO VAT OR POST EXTRA). Guaranteed 90 days.

We wish to purchase new, boxed valves by Mullard, Mazda only. Particularly Pt.509. Vintage valves especially PX4, PX25, DA100 etc. are of special interest to us and acceptable in used condition. NO VAT OR POST EXTRA ON VALVE ORDERS OVER £10, UNDER £10 PLEASE ADD 50p POST & PACKING.

Minimum order £1.25, CWO please, NO COD.

Same day despatch. No Callers Please. SAE enquiries/valve list. Billington Valves, 23 Irwin Drive, Horsham, W. Sussex RH12 1NL.

# Interested in Television Servicing? Try a ZED Pack. Effect Repairs at Minimum Cost.

1	-	y u z		_ ~~		CCLIN	Sharra	-	7-224	IIIIuiii Co	<b></b>
ł	Z1	300 mixed + and	d 🕽 watt and	l minia-	720	10 4	موطور المواردة		Z44	TO3 Mounting kits (BU20	18) <b>8 for 60n</b>
1		ture resistors	•	£1.95	Z20	10 Assorted swite	•		Z45	TO220 Mounting kits (TII	
1	Z2	150 mixed 1 and	d 2 watt resi			Pushbutton, Slide			Z46		
	<b>Z</b> 3	300 mixed capa	citors, most	types		Miniature etc. Fa		£1.20	240	TO126 Mounting kits (BD	
		amazing value		£3.95	Z21	100 Assorted Silv		£2.20	7.47	Deal Search Manager	12 for 60p
	<b>Z4</b>	100 mixed elect	rolytics	£2.20	Z22	10 Mixed TV cor		£1.00	Z47	Pack of each Mounting kit	
	Z5	100 mixed Poly			Z23	20 Assorted TV		:	7.40	include insulators and was	
ı	Z6	300 mixed Print		ucitors amad		Push Button, Alu	ıminium and		Z48	3a 1000v Diodes (IN5408	
1	LU	Components	ica Circuit	£1.95		Control types		£1.20			8 for £1.00
1	<b>Z</b> 7	300 mixed Print	ad Circuit	21.93	Z24	10 Assorted Valv	ve bases		Z49	Brushed Aluminium Push	Button
1	Li		ieu Circuit	C1 45		B9A, EHT, etc.		£1.00		Knobs, 15mm long $\times$ 11m	ım Diam.
1	70	resistors	W-44 D	£1.45	Z25	10 Spark Gaps		£1.00		Fit standard 3 mm square	shafts
1	<b>Z8</b>	100 mixed High			Z26	20 Assorted Syn	c Diode Blocks	£1.00			10 for £1.00
1	70	wirewounds etc.		£2.95	Z27	12 Assorted IC S		£1.00	Z50	Chrome finish 10mm × 10	mm Diam
L	<b>Z9</b>	100 mixed Mini	ature Ceram		Z28	20 General Purp				as above	10 for £1.00
L		Plate caps		£1.50		Diodes		£1.00	Z51	Aluminium Finish. Standa	
1	Z10	25 Assorted Por			Z29	20 Assorted Min	iature Tantalum			Slider Knobs. (Decca)	10 for £1.00
L	Z11	25 Assorted Pre		on etc. £1.00	227	Capacitors. Supe		£1.20	Z52	Decca "Bradford" Contro	
1	Z12	20 Assorted VD	OR's and		Z30	40 Miniature Ter		220		Black and Chrome. 4" Sha	
L		Thermistors		£1.20	230	ideal for small To		£1.00	Z53	Tuner P/B Knobs, Black a	
1	Z13	I lb Mixed Hard	dware, Nuts,	, Bolts,	721			£1.00		Fit most small Diam Shaft	
ı		Selftappers, "P"	' clips etc.	£1.20	Z31	5 CTV Tube Bas				ITT, THORN, GEC etc.	8 for £1.00
L	Z14	100 mixed New	and marked	i	Z32	10 EY87/DY87		£1.00	Z54		
1		transistors, all fi	ull spec. incl	udes:	Z33	20×PP3 Battery		£1.00	237	Spun Aluminium Control	
		PBC108, BC14			Z34	6×Miniature "Pr		0.00		‡" Shaft, suitable for most	
		BC121L, BC23				Switches, Red Ki		£1.00	7,,	with recessed spindles	8 for £1.00
		Lots of similar t		ONLY £4.95	Z35	12 Sub Min S.P.	C.O. Slide		Z55	14 Pin DIL I.C. Sockets	12 for £1.00
	(7.14A)	200 Transistors				Switches		£1.00	Z56	16 Pin Quil I.C. Sockets	12 for £1.00
	(217/1)	including power			Z36	12 Min D.P.C.O.		£1.00	Z57	16 Pin DIL TO QUIL I.C.	
		2N3055, AC12			<b>Z37</b>	8 Standard 2 Pol	e 3 Pos Switches	£1.00		Sockets	10 for £1.00
L	716		* .		Z38	4×HP11 Batt Ho	olders		Z58	22 Pin DIL I.C. Sockets	10 for £1.00
L	Z15	100 Mixed Dioc				(2×2 Flat type)	4 f	or £1.00	Z59	B9A Valve Bases P.C. Typ	pe 20 for £1.00
1	4	Zener, Power, E			Z39	3.5mm Jack Soc	kets, switched.		Z60	0.47Ω ½ Watt Emitter Res	istors
1		Germanium, Sil	icon etc. All		,	enclosed Type		or £1.00		-	40 for £1.00
ı		spec.		£4.95	Z40	100 Miniature Re		£2.30	Z61	Chassis Coax. Socket	6 for £1.00
L	Z16	20 IN4148 Gen			Z41	100 Subminiature			Z62	Chassis 5 Pin Din Socket.	
L	Z17	20 IN4003/10E		£1.00	Z42	20 Miniature Ree		£1.00	Z63	Chassis Din Speaker Sock	
L	Z18	20 Assorted Zer			Z43	12 Subminiature		£1.00	Z64	4" Jack Socket enclosed. S	
ı		1 watt and 400		£1.50						Contact	6 for £1.00
L	EL	<b>ECTROLYTI</b>		TANTAL			IER DIODES		Z65	S0239 C.B. Chassis Socke	
ı	1µf 63v	20 f		.15μf 40ν .22μf 10ν	12 for £		v3. 4v7. 5v6, 6v2, 6	v8,	200	JOZES CID: CHASSIS SOCKE	
	1µf 350v	10.6					A A F F 400				
			OFEI.UU O		12 for £1		Ov. ALL 400mw.	90-	766	3 5mm Metal Tack Plug	5 for £2.00
	2.2µf 63v	20 f	or£1.00 0.	.33µf 40v	12 for £	1.00 10 of one, va		80p	<b>Z66</b>	3.5mm Metal Jack Plug	6 for £1.00
	4.7µf 63v	20 f	or £1.00 0.	.33μf 40ν .47μf 40ν	12 for £1 12 for £1	1.00 10 of one va 1.00 10 of each	alue	80p £6.60		MISCELLANEOUS	6 for £1.00
	4.7μf 63v 4μf 350v	20 f	or £1.00 0. or £1.00 0. or £1.00 0.	.33μf 40ν .47μf 40ν .68μf 40ν	12 for £1 12 for £1 12 for £1	1.00 10 of one va 1.00 10 of each 1.00 1.3 watt. 12	alue v, 13v, 18v	£6.60	Line output tra	MISCELLANEOUS	6 for £1.00 S 25 each, 3 for £10.00
	4.7μf 63v 4μf 350v <sup>4</sup> 10μf 400v	20 f 20 f 10 f v 8 f	or £1.00 0. or £1.00 0. or £1.00 2. or £1.00 2.	.33μf 40ν .47μf 40ν	12 for £1 12 for £1 12 for £1 12 for £1	1.00 10 of one va 1.00 10 of each 1.00 1.3 watt. 12 1.00 10 of one va	alue v, 13v, 18v alue	£6.60 £1.00	Line output tra	MISCELLANEOUS nsformer for RBM 823A 44. /B Transistor Tuner. Suitable for so	6 for £1.00 S 25 each, 3 for £10.00 me Pye
	4.7μf 63v 4μf 350v <sup>4</sup> 10μf 400v 22μf 16v	20 f 20 f 10 f v 8 f 20 f	or £1.00 0. 0. 0. 0. 0. 0. 0. 0. 0. 0. 0. 0.	,33μf 40ν ,47μf 40ν ,68μf 40ν ,2μf 40ν	12 for £  12 for £  12 for £  12 for £  12 for £	1.00 10 of one va 1.00 10 of each 1.00 1.3 watt. 12 1.00 10 of one va	alue v, 13v, 18v alue	£6.60 £1.00 £2,50	Line output tra ITT VC200 4P and Philips sets	MISCELLANEOUS nstormer for RBM 823A £4. /B Transistor Tuner. Suitable for soi 3 hole fixing	6 for £1.00 S 25 each, 3 for £10.00
	4.7μf 63v 4μf 350v <sup>4</sup> 10μf 400v 22μf 16v 100μf 25v	20 f 20 f 10 f v 8 f 20 f v 20 f	or £1.00 0. or £1.00 0. or £1.00 0. or £1.00 2. or £1.00 3. or £1.00 12 or £1.20 P. or £1.50	.33μf 40ν .47μf 40ν .68μf 40ν .2μf 40ν .3μf 16ν 2 of each value ack of 20 Assorted.	12 for £  12 for £  12 for £  12 for £  12 for £	1.00 10 of one va 1.00 10 of each 1.00 1.3 watt. 12 1.00 10 of one va 1.00 10 of each 1.00 25 × IN400	alue ev, 13v, 18v alue <b>DIODES</b>	£6.60 £1.00	Line output tra ITT VC200 4P and Philips sets Decca Bradfon Decca Bradfon	MISCELLANEOUS nsformer for RBM 823A £4. /B Transistor Tuner. Suitable for sor . 3 hole fixing d Tuners, 5 button type £3. 4 Triplers	6 for £1.00 5 25 each, 3 for £10.00 me Pye £2.75 each
	4.7μf 63v 4μf 350v <sup>4</sup> 10μf 400v 22μf 16v 100μf 25v 160μf 25v	20 f 20 f 10 f v 8 f 20 f v 20 f v* 20 f	or £1.00 0. 0. 0. 0. 0. 0. 0. 0. 0. 0. 0. 0.	.33µf 40v .47µf 40v .68µf 40v .2µf 40v .3µf 16v 2 of each value ack of 20 Assorted, ur selection	12 for £ 12 for £ 12 for £ 12 for £ 12 for £ £	1.00 10 of one, va 1.00 10 of each 1.3 watt. 12 1.00 10 of one va 1.00 10 of each 5.00 25 × IN400 1.20 10 × SKE 4	alue v., 13v, 18v alue DIODES 12 4F2/06	£6.60 £1.00 £2.50 £1.00	Line output tra ITT VC200 4P and Philips sets Decca Bradfor Decca Bradfor UHF Modulate	MISCELLANEOUS nsformer for RBM 823A £4. //B Transistor Tuner. Suitable for son 3 hole fixing d Tuners, 5 button type f Triplers or UHF out Video in. Ch. 36.	6 for £1.00 5 25 each, 3 for £10.00 me Pye £2.75 each 00 each, 5 for £12.50 £3.00 each
	4.7µf 63v 4µf 350v <sup>4</sup> 10µf 400v 22µf 16v 100µf 25v 160µf 25v 330µf 25v	20 ft	0.00 £1.00 0.00 0.00 0.00 0.00 0.00 0.00	.33μf 40ν .47μf 40ν .68μf 40ν .2μf 40ν .3μf 16ν 2 of each value ack of 20 Assorted.	12 for £ 12 for £ 12 for £ 12 for £ 12 for £ £	1.00 10 of one va 1.00 10 of each 1.00 1.3 watt. 12 1.00 10 of each 10 of each 10 of each 10 of each 10 of each 10 of each 10 of each 25 × IN400 10 × SKE 4 (600v 2a fa:	alue (v. 13 v. 18 v alue DIODES 102 14 F2/06 st switching)	£6.60 £1.00 £2.50 £1.00	Line output tra ITT VC200 4P and Philips 4P Decca Bradfor Decca Bradfor UHF Modulate 2½"×2"×½" coi	MISCELLANEOUS nsformer for RBM 823A £4. /B Transistor Tuner. Suitable for soi. 3 hole fixing d Tuners, 5 button type 1 Triplers or UHF out Video in. Ch. 36. nplete with 9 foot coaxial lead and p	6 for £1.00 5 25 each, 3 for £10.00 me Pye £2.75 each 00 each, 5 for £12.50 £3.00 each
	4.7μf 63v 4μf 350v <sup>4</sup> 10μf 400v 22μf 16v 100μf 25v 160μf 25v	20 ft	0. 21.00 0. 0. 0. 0. 0. 0. 0. 0. 0. 0. 0. 0.	3.3µf 40v 4.7µf 40v 6.8µf 40v .2µf 40v .3µf 16v 2 of each value ack of 20 Assorted. ur selection SPECIAL O 00 Assorted Polyests	12 for £   FFERS	1.00 10 of one, va 1.00 10 of each 1.00 1.3 watt. 12 1.00 10 of one va 1.00 10 of each 5.00 25 × IN400 1.20 10 × SKE 4 (600v 2a fa: 12 × BY12	alue v., 13v., 18v alue  DIODES  4F2/06 st switching)	£6.60 £1.00 £2.50 £1.00 £1.00 £1.00	Line output tra ITT VC200 4P and Philips sets Decca Bradfor Decca Bradfor UHF Modulate 2½"×2"×½" con With connectio Video Game Bo	MISCELLANEOUS insformer for RBM 823A £4.  //B Transistor Tuner. Suitable for soil 3 hole fixing d Tuners. 5 button type 4 Triplers or UHF out Video in. Ch. 36. inplete with 9 foot coaxial lead and p and tata pards. All new but incomplete. Hund	6 for £1.00 25 each, 3 for £10.00 me Pye £2.75 each 00 each, 5 for £12.50 £3.00 each lug00 each, 2 for £5.00 reds of
	4.7µf 63v 4µf 350v <sup>4</sup> 10µf 400v 22µf 16v 100µf 25v 160µf 25v 330µf 25v 400µf 40v 470µf 25v 470µf 35v	20 ft	or £1.00 0. or £1.00 0. or £1.00 0. or £1.00 3. or £1.00 3. or £1.00 0. or £1.00 0. or £1.50 0. or £1.00 0. or £1.00 0.	33µf 40v .47µf 40v .68µf 40v .2µf 40v .3µf 16v 2 of each value ack of 20 Assorted, ur selection SPECIAL O 00 Assorted Polyeste lullard C296's and o	12 for £   EfFFERS  Er Capacito others	1.00 10 of one value of one val	alue v. 13v, 18v alue DIODES 12 4F2/06 st switching) 7 8 (600v 400ma)	£6.60 £1.00 £2.50 £1.00 £1.00 £1.00 £1.00	Line output tra ITT VC 200 4P and Philips sets Decca Bradfor UHF Modulate 2½"×2"×½" con With connectio Video Game Be useful compone	MISCELLANEOUS ansformer for RBM 823A 44. 45. 46. 47. 48. 48. 49. 49. 49. 49. 49. 49. 49. 49. 49. 49	6 for £1.00 25 each, 3 for £10.00 me Pye £2.75 each 00 each, 5 for £12.50 £3.00 each lug00 each, 2 for £5.00 reds of es, sockets,
	4.7µf 63v 4µf 350v <sup>4</sup> 10µf 400v 22µf 16v 100µf 25v 160µf 25v 330µf 25v 400µf 40v 470µf 25v 470µf 35v 1000µf 16	20 ft	or £1.00	33µf 40v .47µf 40v .47µf 40v .2µf 40v .3µf 16v 2 of each value ack of 20 Assorted, ur selection SPECIAL O 00 Assorted Polyeste tullard C296's and o 60v-400v only	12 for £1 Ef FFERS Er Capacito others	1.00 10 of one, va 10 of each 1.00 1.3 watt. 12 1.00 10 of one va 10 of each 5.00 25 × IN400 1.20 10 × SKE 4 (600v 2a fa: 12 × BY12: 10 × BA15 1.00 IN 540 23a	alue v., 13v, 18v alue  DIODES 102 4F2/06 st switching) 7 8 (600v 400ma) 200v 8 for	£6.60 £1.00 £2.50 £1.00 £1.00 £1.00 £1.00 £1.00	Line output tra ITT VC200 4P and Philips sets Decca Bradfor Decca Bradfor UHF Modulate 2½" × 2" × ½" cor With connectio Video Game Buseful compone switches etc. Pr	MISCELLANEOUS insformer for RBM 823A  #B Transistor Tuner. Suitable for son 3 hole fixing d Tuners, 5 button type #G Triplers or UHF out Video in. Ch. 36. inplete with 9 foot coaxial lead and p in data #B sards. All new but incomplete. Hund ints. C.M.O.S. IC's, transistors, diod ock of five assorted boards	6 for £1.00 25 each, 3 for £10.00 me Pye £2.75 each 00 each, 5 for £12.50 £3.00 each lug00 each, 2 for £5.00 reds of es. sockets, £2.50
	4.7µf 63v 4µf 350v <sup>4</sup> 10µf 40ov 22µf 16v 100µf 25v 160µf 25v 330µf 25v 470µf 25v 470µf 35v 1000µf 16	20 ft	or £1.00 0. or £1.00 0. or £1.00 0. or £1.00 3. or £1.20 12. or £1.50 0. or £1.00 0. or £1.00 0. or £1.00 0. or £1.00 10. or £1.00 10. or £1.00 10. or £1.00 10.	3.3μf 40v 4.7μf 40v 6.8μf 40v .2μf 40v .3μf 16v 2 of each value ack of 20 Assorted. ur selection SPECIAL O 00 Assorted Polyeste fullard C296's and of 60v-400v only 00 Assorted Mullard	12 for £	1.00 10 of one, va 10 of each 1.00 1.3 watt. 12 1.00 10 of one va 10 of each 5.00 25 × IN400 1.20 10 × SK E 4 (600 v 2a fa: 12 × BY 12: 10 × BA 15: 1N5402 3a BY 142 3a 1	alue v., 13v, 18v alue  DIODES 102 4F2/06 st switching) 7 8 (600v 400ma) 200v 8 for	£6.60 £1.00 £2.50 £1.00 £1.00 £1.00 £1.00	Line output tra ITT VC 200 4P and Philips sets Decca Bradfor Decca Bradfor UHF Modulate Video Game Bi useful compone switches etc. Pe GEC Hybrid 2i VDR rod	MISCELLANEOUS nsformer for RBM 823A 44. /B Transistor Tuner. Suitable for soi. 3 hole fixing d Tuners, 5 button type f Triplers or UHF out Video in. Ch. 36. nplete with 9 foot coaxial lead and p n data sards. All new but incomplete. Hund ints. C.M.O.S. IC's, transistor, diod ock of five assorted boards 300 series Focus Assembly with lead	6 for £1.00 25 each, 3 for £10.00 me Pye £2.75 each 00 each, 5 for £12.50 £3.00 each lug00 each, 2 for £5.00 reds of es, sockets, and .00 each, 3 for £5.00
	4.7µf 63v 4µf 350v 10µf 40ov 22µf 16v 100µf 25v 330µf 25v 400µf 40v 470µf 25v 470µf 35v 1000µf 16 1000µf 25 1000µf 35v	20 ft	or £1.00	3.3µf 40v 4.7µf 40v 6.8µf 40v 2.µf 40v 2.µf 40v 3.µf 16v 2 of each value ack of 20 Assorted. ur selection SPECIAL O 00 Assorted Polyeste fullard C296's and o 60v-400v only 00 Assorted Mullard osmetic imperfects e	12 for £	1.00 10 of one, va 1.00 10 of each 1.00 1.3 watt., 12 1.00 10 of one va 1.00 10 of each 5.00 25 × IN400 1.20 10 × SKE 4 (600V 2a fa: 12 × BY 12: 10 × BA 15 IN5402 3a BY 142 3a 1	DIODES 12 14F2/06 15 ts witching) 7 8 (600v 400ma) 200v 8 for 1,750v 5 for Bridge Recifier.	£6.60 £1.00 £2.50 £1.00 £1.00 £1.00 £1.00 £1.00 £1.00	Line output tra ITT VC200 4P and Philips sets Decca Bradfor Decca Bradfor UHF Modulate 2½"×2"×½" cor With connectio Video Game Bruseful compone switches etc. P2 GEC Hybrid 2i VDR rod Convergence P	miscrellaneous sistement for RBM 823A 4.4. /B Transistor Tuner. Suitable for son . 3 hole fixing d Tuners, 5 button type 43. d Triplers or UHF out Video in, Ch. 36. nplete with 9 foot coaxial lead and p n data ards. All new but incomplete. Hund ints. C.M.O.S. 1C's, transistors, diod ck of five assorted boards 300 series Foots Assembly with lead and for above. Brand new leads and	6 for £1.00  25 each, 3 for £10.00  me Pye  £2.75 each 00 each, 5 for £12.50  £3.00 each lug00 each, 2 for £5.00 reds of es. sockets,  £2.50 and .00 each, 3 for £5.00 plug. £3.00 each
	4.7µf 63v 4µf 350v 10µf 40ov 22µf 16v 100µf 25v 330µf 25v 400µf 40v 470µf 25v 470µf 35v 1000µf 16 1000µf 25 1000µf 35v	20 ft	or £1.00	33µf 40v 47µf 40v 68µf 40v 2µf 40v 3µf 16v 2 of each value ack of 20 Assorted, ur selection SPECIAL O 00 Assorted Polyeste fullard C296's and o 60v-400v only 00 Assorted Mullard cosmetic imperfects e 00 Mullard Miniatur	12 for £	1.00 10 of one va 1.00 10 of each 1.00 1.3 watt. 12 1.00 10 of each 1.00 10 of each 1.00 10 of each 25 × IN400 1.20 10 × SKE 4 (600V 2a fair 12 × BY 12 10 × BA 15 1N5402 3a BY 142 3a 1 6A. 100V. Ivery small.	DIODES 12 152/06	£6.60 £1.00 £2.50 £1.00 £1.00 £1.00 £1.00 £1.00 £1.00	Line output tra 1TT VC200 4P and Philips sets Decca Bradfor Decca Bradfor UHF Modulate 2½"×2"×½" con With connectio Video Game Bu seful compone switches etc. Pe GEC Hybrid 22 VDR rod Convergence P GEC 2010 Tra	MISCELLANEOUS ansformer for RBM 823A 4.4.  (B Transistor Tuner. Suitable for so 1.3 hole fixing 1 Tuners, 5 button type 4.3 J. 1 Triplers 1 Triplers 10 UHF out Video in, Ch. 36. mplete with 9 foot coaxial lead and p 10 data 12. 13 ards. All new but incomplete. Hund 11st. C.M.O.S. IC's, transistors, diod 12st of the assorted boards 120 series Focus Assembly with lead 12 and lor above. Brand new leads and for above. Brand new leads and the start of the star	6 for £1.00  25 each, 3 for £10.00 me Pye  £2.75 each 00 each, 5 for £12.50 £3.00 each lug00 each, 2 for £5.00 reds of es, sockets, £2.50 and .00 each, 3 for £5.00 plug. £3.00 each and
	4.7µf 63v 4µf 350v <sup>4</sup> 10µf 400v 22µf 16v 100µf 25v 160µf 25v 330µf 25v 470µf 35v 1000µf 16 1000µf 25 1000µf 35 *Axial. A	20 ft	or £1.00	3.3µf 40v 4.7µf 40v 4.7µf 40v 4.8µf 40v 2.µf 40v 3.µf 16v 2 of each value ack of 20 Assorted. ur selection SPECIAL O 00 Assorted Polyeste fullard C296's and o 60v-400v only 00 Assorted Mullard osmetic imperfects e 00 Mullard Miniatur lectrolytics Cosmeti-	12 for £	1.00 10 of one va 1.00 10 of each 1.00 1.3 watt. 12 1.00 10 of each 1.00 10 of each 1.00 10 of each 25 × IN400 1.20 I0 × SKE 4 (600v 2a fa: 12 × BY12: 10 × BA 15 1.00 BA 15 2.00 BY142 3a GA. 100v. 100v	DIODES 12 14F2/06 15 ts witching) 17 18 (600v 400ma) 200v 8 for 1,750v 5 for 1,750v 5 for 1,750v 6 for 1,750v 6 for 1,750v 6 for	£6.60 £1.00 £2.50 £1.00 £1.00 £1.00 £1.00 £1.00 £1.00 £1.00	Line output tra 1TT VC200 4P and Philips sets Decca Bradfor Decca Bradfor UHF Modulate 2½"×2"×½" coi With connectio Video Game Be useful compone switches etc. P2 GEC Hybrid 2! VDR rod Convergence P GEC 2010 Tra leads	MISCELLANEOUS insformer for RBM 823A  #B Transistor Tuner. Suitable for son 3 hole fixing d Tuners, 5 button type #B Triplers or UHF out Video in. Ch. 36. inplete with 9 foot coaxial lead and p in data #B Dards. All new but incomplete. Hund ints. C.M.O.S. IC's, transistors, diod kt of five assorted boards but oseries Focus Assembly with lead anel for above. Brand new leads and ansistor Rotary Tuner with AE, SkT.  ### Electrical Processing Processi	6 for £1.00  25 each, 3 for £10.00 me Pye £2.75 each 00 each, 5 for £12.50 £3.00 each, 2.50 each, 2 for £5.00 es, sockets, £2.50 and 60 each, 3 for £5.00 plug. £3.00 each, and
	4.7µf 63v 4µf 350v <sup>4</sup> 10µf 400v 22µf 16v 100µf 25v 160µf 25v 400µf 40v 470µf 35v 470µf 35v 1000µf 16v 1000µf 25v 1000µf 35v *Axial. A	20 ft	or £1.00	3.3µf 40v 4.7µf 40v 4.7µf 40v 4.8µf 40v 2.µf 40v 3.µf 16v 2 of each value ack of 20 Assorted. ur selection SPECIAL O 00 Assorted Polyeste fullard C296's and o 60v-400v only 00 Assorted Mullard osmetic imperfects e 00 Mullard Miniatur lectrolytics Cosmeti-	12 for £   13 for £   14 for £   15 for £   16 for £   16 for £   17 for £   18 for £   19 for £   10 for £   10 for £   10 for £   10 for £   11 for £   12 for £   13 for £   14 for £   15 for £   16 for £   17 for £   18 for £   19 for £   19 for £   10 for £   10 for £   11 for £   11 for £   12 for £   13 for £   14 for £   15 for £   16 for £   17 for £   18 for £   19 for £   19 for £   10 for £	1.00 10 of one, va 10 of each 1.00 1.3 watt. 12 1.00 10 of one va 10 of each 1.00 25 × IN400 1.20 10 × SKE 4 (600v 2a fa: 12 × BY 12: 10 × BA 15: 1N5402 3a BY 142 3a 1 6A. 100V. 1 Very small.	DIODES 102 4F2/06 4F2/06 4F2/06 4F2/06 4F2/06 5F3 witching) 7 8 (600v 400ma) 200v 8 for 1,750v 5 for 80p ea. 3 for 1,C.'s £1.00 6 for	£6.60 £1.00 £2.50 £1.00 £1.00 £1.00 £1.00 £1.00 £1.00 £1.00 £1.00	Line output tra 1TT VC200 4P and Philips sets Decca Bradfor Decca Bradfor UHF Modulate 2½"×2"×½" coi With connectio Video Game Bu useful compone switches etc. Pi GEC Hybrid 2º VDR rod Convergence P GEC 2010 Tra leads Bush CTV 25 C TU25 3QK	MISCELLANEOUS nsformer for RBM 823A 44. //B Transistor Tuner. Suitable for soi. 3 hole fixing d Tuners, 5 button type 4 Triplers or UHF out Video in. Ch. 36. nplete with 9 foot coaxial lead and p n data 53 sards. All new but incomplete. Hund ntis. C. M.O.S. IC's, transistors, diod cck of five assorted boards 42 anel for above. Brand new leads and nsistor Rotary Tuner with AE, SKT. 20 20 21 22 23 24 24 24 25 26 26 27 26 27 28 28 28 28 28 28 28 28 28 28 28 28 28	6 for £1.00  25 each, 3 for £10.00 me Pye £2.75 each 00 each, 5 for £12.50 £3.00 each, 2.50 each, 2 for £5.00 es, sockets, £2.50 and 60 each, 3 for £5.00 plug. £3.00 each, and
	4.7µf 63v 4µf 330v* 10µf 400v 22µf 16v 100µf 25v 160µf 25v 330µf 25v 400µf 40v 470µf 25v 470µf 35v 1000µf 12 1000µf 32 *Axial. A	20 ft	or £1.00	3.3µf 40v 4.7µf 40v 4.7µf 40v 6.8µf 40v 2.µf 40v 3.µf 16v 2 of each value ack of 20 Assorted. ur selection SPECIAL O 00 Assorted Polyeste fullard C296's and o 60v-400v only 00 Assorted Mullard osmetic imperfects e 00 Mullard Miniatur lectrolytics Cosmetic. ACK OF EACH	12 for £   13 for £   14 for £   15 for £   16 for £   17 for £   18 for £   18 for £   19 for £   10 for £   11 for £   12 for £   13 for £   14 for £   15 for £   16 for £   17 for £   18 for £   19 for £   19 for £   10 for £   10 for £   11 for £   12 for £   13 for £   14 for £   15 for £   16 for £   17 for £   18 for £   19 for £   19 for £   10 for £	1.00 10 of one, va 1.00 10 of each 1.00 1.3 watt. 12 1.00 10 of one va 1.00 10 of each 25 × IN40C 1.20 10 × SKE 4 (600 v 2a fa: 12 × BY 12: 10 × BA 15 10 × BA 15 2.00 EA: 10 × CA 270AE MC 1327P MC 1327P	DIODES 12 14F2/06 15 st switching) 17 1600	£6.60 £1.00 £2.50 £1.00 £1.00 £1.00 £1.00 £1.00 £1.00 £1.00 £1.00 £1.00 £1.00	Line output tra 1TT VC200 4P and Philips sets Decca Bradfor UHF Modulat 24*×2**4* co. With connectio Video Game B. GEC Hybrid 2 VDR rod Convergence P. GEC 2010 Tra leads Bush CTV 25 G TU25 3QK PYE 697 Line 1	MISCELLANEOUS and the street of the street o	6 for £1.00  25 each, 3 for £10.00  me Pye  £2.75 each 00 each, 5 for £12.50 £3.00 each lug00 each, 2 for £5.00 reds of ex, sockets,  £2.50 and .00 each, 3 for £5.00 plug. £3.00 each .and .95 each, 3 for £5.00 ITT .00 each, 2 for £5.00 ec
	4.7µf 63v 4µf 350v* 10µf 400v 22µf 16v 100µf 25v 160µf 25v 330µf 25v 400µf 40v 470µf 25v 470µf 35v 1000µf 16 1000µf 32 *Axial. A	20 fi 20 fi 10 fi 10 fi 20 fi 10 fi 10 fi 10 fi 50 8 fi 50 10 fi 50 8 fi 50 6 fi 10 others are Radial	or £1.00	3.3μf 40v 4.7μf 40v 6.8μf 40v 2μf 40v 3μf 16v 2 of each value ack of 20 Assorted. ur selection SPECIAL O 00 Assorted Polyests fullard C296's and of 60v-400v only 00 Assorted Mullard osmetic imperfects e 00 Mullard Miniatur lectrolytics Cosmetics.	12 for £ 12	1.00 10 of one, va 10 of each 1.00 1.3 watt. 12 1.00 10 of one va 10 of each 1.00 25 × IN400 1.20 10 × SKE 4 (600v 2a fa: 12 × BY 12: 10 × BA 15: 1N5402 3a BY 142 3a 1 6A. 100V. 1 Very small.	DIODES 12 (200 + 1	£6.60 £1.00 £2.50 £1.00 £1.00 £1.00 £1.00 £1.00 £1.00 £1.00 £1.00	Line output tra 1TT VC200 4P and Phillips sets Decca Bradfor UHF Modulate 2½"×2"×½" coi With connection With connection switches etc. Pa GEC Hybrid 2i VDR rod Convergence P GEC 2010 Tra leads Bush CTV 25 C TU25 3QK PYE 697 Line:	MISCELLANEOUS nsformer for RBM 823A £4.  #B Transistor Tuner. Suitable for son 3 hole fixing d Tuners, 5 button type £3. d Triplers or UHF out Video in. Ch. 36. nplete with 9 foot coaxial lead and p or data £3 sards. All new but incomplete. Hund nits. C.M.O.S. IC's. transistors, diod ck of five assorted boards but series Focus Assembly with lead £2 anel for above. Brand new leads and sistor Rotary Tuner with AE, SKT. Quadrupler type Q25B equivalent to £3 and power Pancl. damaged with som sisting but ideal for spares £2	6 for £1.00  25 each, 3 for £10.00 me Pye  £2.75 each 00 each, 5 for £12.50 £3.00 each lug.  .00 each, 2 for £5.00 reds of es, sockets,  £2.50 and .00 each, 3 for £5.00 plug. £3.00 each .and .95 each, 3 for £5.00 110.00 each, 2 for £5.00 each .20 each, 3 for £5.00 each
	4.7µf 63v 4µf 330v* 10µf 400v 22µf 16v 100µf 25v 160µf 25v 330µf 25v 400µf 40v 470µf 25v 470µf 35v 1000µf 12 1000µf 32 *Axial. A	20 ft	or £1.00	3.3µf 40v 4.7µf 40v 4.7µf 40v 6.8µf 40v 2.µf 40v 3.µf 16v 2 of each value ack of 20 Assorted. ur selection SPECIAL O 00 Assorted Polyeste fullard C296's and o 60v-400v only 00 Assorted Mullard osmetic imperfects e 00 Mullard Miniatur lectrolytics Cosmetic. ACK OF EACH TRANSIST C154, BC149, BC15 F495, PBC108, BF3	12 for £1 15 for £1 16 for £1 16 for £1 17 for £1 18 for	1.00 10 of one, va 1.00 10 of each 1.00 1.3 watt., 12 1.00 10 of each 1.00 10 of each 1.00 10 of each 25 × IN400 1.20 10 × SKE 4 (600V 2a fail 12 × BY 12 10 × BA 15 1N5402 3a BY 142 3a 1 2.00 Ke 4 60.00 V. 16 10 × SKE 4 (600V 2a fail 10 × BA 15 10 × BA	DIODES 102 105 107 107 107 107 107 107 107 107 107 107	£6.60 £1.00 £2.50 £1.00 £1.00 £1.00 £1.00 £1.00 £1.00 £1.00 £1.00 £1.00 £1.00 £1.00 £1.00 £1.00 £1.00	Line output tra ITT VC200 4P and Philips sets Decca Bradfor Decca Bradfor UHF Modulate 2½"×2"×½" con With connectio Video Game Bi With connectio Video Game Bi GEC Hybrid 2 VDR rod Convergence P GEC 2010 Tra leads Bush CTV 25 G TU25 3QK TYE 697 Line components mi Grundig UHF/	MISCELLANEOUS ansformer for RBM 823A 4.4.  (B Transistor Tuner. Suitable for sou a. 3 hole fixing d Tuners, 5 button type £3. d Triplers or UHF out Video in. Ch. 36. mplete with 9 foot coaxial lead and p in data £3 sards. All new but incomplete. Hund ints. C.M.O.S. IC's, transistors, diod ck. of five assorted boards d00 series Focus Assembly with lead anel for above. Brand new leads and ansistor Rotary Tuner with AE. SKT. 20 bud power Panel. damaged with som assing but ideal for spares 21 bud power Panel. damaged with som assing but ideal for spares 22 but VHF Varicap Tuner for 1500 GB, 312.	6 for £1.00 25 each, 3 for £10.00 me Pye £2.75 each 00 each, 5 for £12.50 £3.00 each lug00 each, 2 for £5.00 reds of and .00 each, 3 for £5.00 plug. £3.00 each and .95 each, 3 for £5.00 ITT .00 each, 2 for £5.00 each .20 each, 3 for £5.00 to each, 3 for £5.00
	4.7µf 63v 4µf 350v* 10µf 40w 22µf 16v 100µf 25v 160µf 25v 400µf 40v 470µf 25v 470µf 35v 1000µf 18v *Axial. A	20 fi 20 fi 10 fi 10 fi 20 fi 10 fi 10 fi 10 fi 50 8 fi 50 10 fi 50 8 fi 50 6 fi 10 others are Radial CAN TYPES 350 v 200 v	or £1.00	3.3µf 40v 4.47µf 40v 4.47µf 40v 4.68µf 40v 2.µf 40v 3.µf 16v 2 of each value ack of 20 Assorted, ur selection SPECIAL O 00 Assorted Polyeste fullard C296's and o 60v-400v only 00 Assorted Mullard osmetic imperfects e 00 Mullard Miniatur lectrolytics Cosmetic. ACK OF EACH TRANSIST C154, BC149, BC1! F495, PBC108, BF3 2 of one type	12 for £ 15	1.00 10 of one, va 10 of each 1.00 1.3 watt. 12 1.00 10 of one va 10 of each 1.00 10 of one va 10 of each 1.00 10 × SKE 4 (6000 2a fa: 12 × BY12: 10 × BA15 1.00 10 × SKE 4 (6000 1a fa: 12 × BY12: 10 × BA15 1.00 Very small. 15 CA270 AE MC1327P TBA810P 555 Timer 1.00 3mm Cryst Red, Green 1.00 1.00 Teach 1.00	DIODES 12 17 17 18 18 18 18 18 18 18 18 18 18 18 18 18	£6.60 £1.00 £2.50 £1.00 £1.00 £1.00 £1.00 £1.00 £1.00 £1.00 £1.00 £1.00 £1.00 £1.00 £1.00 £1.00 £1.00	Line output tra 1TT VC200 4P and Philips sets Decca Bradfor Decca Bradfor UHF Modulate 2½"×2"×½" coi With connection With connection Switches etc. Pt GEC Hybrid 2º VDR rod Convergence P GEC 2010 Tra leads Bush CTV 25 C TU25 3QK PYE 697 Line is components under the components Grundig UHF/	MISCELLANEOUS nsformer for RBM 823A  44.  48 Transistor Tuner. Suitable for soi. 3 hole fixing 3 Tuners, 5 button type 43. 3 Triplers or UHF out Video in. Ch. 36. nplete with 9 foot coaxial lead and pi or data 53 sards. All new but incomplete. Hund nits. C. M.O.S. IC's, transistors, diod cck of five assorted boards 340 series Focus Assembly with lead anel for above. Brand new leads and sistor Rotary Tuner with AE, SKT. Quadrupler type Q25B equivalent to 13 and power Pancl. damaged with som assing but ideal for spares 22 VHF Varicap Tuner for 1500 GB, 3  L. Anode cap (CTV) suitable for split	6 for £1.00  25 each, 3 for £10.00 me Pye £2.75 each 00 each, 5 for £12.50 £3.00 each lug00 each, 2 for £5.00 reds of £2.50 and .00 each, 3 for £5.00 plug. £3.00 each .and .95 each, 3 for £5.00 ITT .000 each, 2 for £5.00 ce .200 each, 3 for £5.00 DIO Each, 3 for £5.00
	4.7µf 63v 4µf 350v* 10µf 400v 22µf 16v 100µf 25v 160µf 25v 330µf 25v 470µf 35v 1000µf 12i 1000µf 35v* *Axial. A	20 ft	or £1.00 cr £1.00 cr £1.00 cr £1.00 cr £1.00 cr £1.00 dor £1.00 cr £1.00 cr £1.00 dor £1.00 cr £1.00 be £1.00 cr £1.00 fe £1.00	3.3µf 40v 4.7µf 40v 4.7µf 40v 4.8µf 40v 3.µf 16v 2 of each value ack of 20 Assorted. ur selection SPECIAL O 00 Assorted Polyests fullard C296's and o 60v-400v only 00 Assorted Mullard osmetic imperfects e 00 Mullard Miniatur lectrolytics Cosmetic. ACK OF EACH TRANSIST C154, BC149, BC15 F495, PBC108, BF3 2 of one type 2 of each	12 for £ 12	1.00   10 of one, various   10 of each   1.00   1.3 watt. 12   1.00   10 of one various   10 of each   1.00   10 of each   1.00   10 of each   1.20   10 × SKE 4   (600v 2a fa: 12 × BY 12: 10 × BA 15: 1N5402 3a   BY 142 3a 1   10 × BA 15: 10   10 of one various   1.00   10 of one various	DIODES 12	£6.60 £1.00 £2.50 £1.00 £1.00 £1.00 £1.00 £1.00 £1.00 £1.00 £1.00 £1.00 £1.00 £1.00 £1.00 £1.00 £1.00	Line output tra ITT VC200 4P and Philips sets Decca Bradfor UHF Modulate 2½"×2"×½" con With connectio Video Game Br With connectio Video Game Br GEC Hybrid 2 VDR rod Convergence P GEC 2010 Tra leads Bush CTV 25 ( TU25 3QK PYE 697 Line components mi Grundig UHF/ EHT Lead with sets Im long	MISCELLANEOUS ansformer for RBM 823A 4.4. B Transistor Tuner. Suitable for son 3 hole fixing 4 Tuners, 5 button type 4 Triplers or UHF out Video in, Ch. 36. Inplete with 9 foot coaxial lead and p In data 23 ards. All new but incomplete. Hund inst. C.M.O.S. 1C's, transistors, diod ck. of five assorted boards 400 series Focus Assembly with lead and for above. Brand new leads and ansistor Rotary Tuner with AE, SKT. Quadrupler type Q25B equivalent to 1 24 25 26 26 27 28 29 20 20 21 22 21 22 24 24 25 26 26 26 26 26 26 26 26 26 26 26 26 26	6 for £1.00 25 each, 3 for £10.00 me Pye £2.75 each 00 each, 5 for £12.50 £3.00 each lug00 each, 2 for £5.00 reds of reds o
	4.7µf 63v 4µf 350v* 10µf 40v 22µf 16v 100µf 25v 160µf 25v 330µf 25v 470µf 35v 1000µf 12; 1000µf 32* *Axial. A 100+200 2000µf 16 1000µf 32; 1000µf 32; 2000µf 40v 42; 1000µf 32; 1000µf 33; 1000µf 12; 1000µf 33; 2000µf 40v 4000µf 20; 1000µf 33; 2000µf 40v 4000µf 40v 40v 40v 40v 40v 40v 40v 40v 40v 40v	20 fi	or £1.00 cr £1.00 fillon £1.00 fillon £1.00 cr £	3.3µf 40v 4.7µf 40v 4.7µf 40v 6.8µf 40v 2.µf 40v 3.µf 16v 2 of each value ack of 20 Assorted. ur selection SPECIAL O 00 Assorted Polyests fullard C296's and o 60v-400v only 00 Assorted Mullard osmetic imperfects e 00 Mullard Miniatur lectrolytics Cosmetic. ACK OF EACH TRANSIST C154, BC149, BC12 F495, PBC108, BF3 2 of one type 2 of each N3055H	12 for £1 15 for £1 16 for £1 17 for £1 18 for	1.00   10 of one, various   10 of each   1.00   1.3 watt., 12   1.00   10 of each   12 of each   13 of each   10 of one or each   10 of each   10 of each   13 of each   10	DIODES 12 17 17 18 18 18 18 18 18 18 18 18 18 18 18 18	£6.60 £1.00 £2.50 £1.00 £1.00 £1.00 £1.00 £1.00 £1.00 £1.00 £1.00 £1.00 £1.00 £1.00 £1.00 £1.00 £2.00 £2.00 £2.00 £3.00	Line output fra ITT VC200 4P and Philips sets Decca Bradfor UHF Modulatt Video Game B, 24*×2**4* co With connectio Video Game B, GEC Hybrid 2i VDR rod Convergence P GEC 2010 Tra leads Bush CTV 25 C TU25 3QK PYE 697 Line i components mi Grundig UHF/ EHT Lead with sets Im long EHT Cable Anti Corona C	MISCELLANEOUS ansformer for RBM 823A 4.4. B Transistor Tuner. Suitable for son 3 hole fixing 1 Tuners, 5 button type 4 Triplers or UHF out Video in, Ch. 36. Inplete with 9 foot coaxial lead and p In data 23 ards. All new but incomplete. Hund inst. C.M.O.S. 1C's, transistors, diod ick of five assorted boards dou series Focus Assembly with lead and for above. Brand new leads and ansistor Rotary Tuner with AE, SKT. 20 20 20 21 22 23 24 24 24 25 26 26 26 27 28 28 29 20 20 20 20 20 20 20 20 20 20 20 20 20	6 for £1.00  25 each, 3 for £10.00 me Pye £2.75 each 00 each, 5 for £12.50 £3.00 each lug00 each, 2 for £5.00 reds of £2.50 and .00 each, 3 for £5.00 plug. £3.00 each .and .95 each, 3 for £5.00 ITT .000 each, 2 for £5.00 ce .200 each, 3 for £5.00 DIO Each, 3 for £5.00
	4.7µf 63v 4µf 350v* 10µf 40w 22µf 16v 100µf 25v 160µf 25v 400µf 40v 470µf 25v 1000µf 12v 1000µf 12v 1000µf 12v 1000µf 12v 1000µf 12v 1000µf 12v 1000µf 12v 1000µf 10v 1000µf 10v 1000	20 fi	or £1.00	3.3µf 40v 4.47µf 40v 4.47µf 40v 4.68µf 40v 2.µf 40v 3.µf 16v 2 of each value ack of 20 Assorted, ur selection SPECIAL O 00 Assorted Polyeste fullard C296's and o 60v-400v only 00 Assorted Mullard osmetic imperfects e 00 Mullard Miniatur lectrolytics Cosmetic. C154, BC149, BC15 F495, PBC108, BF3 2 of one type 2 of each N3055H D181	12 for £ 13 for £ 14 for £ 14 for £ 15	1.00   10 of one various   10 of each   1.3 watt. 12   1.00   10 of each   12 × BY 12   10 × BA 15   10 × BA 10 ×	DIODES 12	£6.60 £1.00 £2.50 £1.00 £1.00 £1.00 £1.00 £1.00 £1.00 £1.00 £1.00 £1.00 £2.00 £3.00	Line output tra 1TT VC200 4P and Philips sets Decca Bradfor UHF Modulate 2½"x2"x½" cot With connection With connection with connection with connection of Convergence P GEC 2010 Tra leads Bush CTV 25 C TU25 3QK PYE 697 Line 1: components mi Grundig UHF/ EHT Lead with sets I m long EHT Cable Anti Corona C 4.433 Mhz CT'	miscrilaneous nsformer for RBM 823A  44.  44.  45.  46.  46.  46.  47.  48.  48.  49.  49.  49.  49.  49.  49	6 for £1.00  25 each, 3 for £10.00 me Pye £2.75 each 00 each, 5 for £12.50 £3.00 each lug00 each, 2 for £5.00 reds of ess, sockets, £2.50 and .00 each, 3 for £5.00 plug. £3.00 each and .95 each, 3 for £5.00 TT .00 each, 2 for £5.00 c c 20 each, 3 for £3.00 Diodes 60p each, 3 for £1.50 etre. 10 metres £2.50 3 for £1.00 .00 each, 3 for £1.50
	4.7µf 63v 4µf 350v* 10µf 40w 22µf 16v 100µf 25v 160µf 25v 400µf 40v 470µf 25v 1000µf 12v 1000µf 12v 1000µf 12v 1000µf 12v 1000µf 12v 1000µf 12v 1000µf 12v 1000µf 10v 1000µf 10v 1000	20 fi	or £1.00	3.3µf 40v 4.7µf 40v 4.7µf 40v 4.8µf 40v 3.µf 16v 2 of each value ack of 20 Assorted. ur selection SPECIAL O 00 Assorted Polyests fullard C296's and o 60v-400v only 00 Assorted Mullard osmetic imperfects e 00 Mullard Miniatur lectrolytics Cosmetic. ACK OF EACH TRANSIST C154, BC149, BC15 F495, PBC108, BF3 2 of one type 2 of each N3055H D181 D181	12 for £ 13 for £ 14	1.00   10 of one, various of each   1.00   1.3 watt. 12   1.00   10 of one various of each   1.20   10 of each   1.20   10 × SKE 4   (600v 2a far   12 × BY 12   10 × BA 15   1.540   23 a BY 142 3a   14   1.540   15   1.540   15   1.550   15   1.550   10 of each	DIODES 102 104 105 105 107 107 107 107 107 107 107 107 107 107	£6.60 £1.00 £2.50 £1.00 £1.00 £1.00 £1.00 £1.00 £1.00 £1.00 £1.00 £1.00 £1.00 £1.00 £1.00 £1.00 £2.00 £2.00 £3.00 £3.00 £3.00 £3.00 £3.00 £3.00 £3.00 £3.00	Line output tra 1TT VC200 4P and Philips sets Decca Bradfor UHF Modulat Video Game B. 24*×2**4* co. With connectio Video Game B. GEC Hybrid 2: VDR rod Convergence P. GEC 2010 Tra leads Bush CTV 25 G TU25 3QK PYE 697 Line : components mis Grundig UHF/ EHT Lead with sets Im long EHT Cable Anti Corona C 4.433 Mbz CT. Cassette Mains	MISCELLANEOUS  INSTRUMENT OF RBM 823A	6 for £1.00  25 each, 3 for £10.00 me Pye  £2.75 each 00 each, 5 for £12.50  £3.00 each 1ug00 each, 2 for £5.00 reds es, sockets, £2.50  and .00 each, 3 for £5.00 plug. £3.00 each and .95 each, 3 for £5.00  ITT .00 each, 3 for £5.00  c.20 each, 3 for £5.00  to each, 3 for £5.00  c.20 each, 3 for £5.00  to each, 3 for £5.00  c.20 each, 3 for £5.00  do each, 3 for £5.00  So each, 3 for £5.00  each, 3 for £5.00  So each, 3 for £5.00
	4.7µf 63v 4µf 350v* 10µf 40w 22µf 16v 100µf 25v 160µf 25v 400µf 40v 470µf 25v 470µf 35v 1000µf 18v *Axial. A 100+200 2000µf 11 1000µf 12 2200µf 4 2,200µf 3 220µf 40v 1000µf 11 1000µf 11 1000µf 11 1000µf 12 1000µf 12 1000	20 fi	or £1.00	3.3µf 40v 4.7µf 40v 4.7µf 40v 4.68µf 40v 2.µf 40v 3.µf 16v 2 of each value ack of 20 Assorted, ur selection SPECIAL O 00 Assorted Polyests fullard C296's and o 60v-400v only 00 Assorted Mullard osmetic imperfects e 00 Mullard Miniatur lectrolytics Cosmetic. ACK OF EACH TRANSIST C154, BC149, BC15 F495, PBC108, BF3 2 of one type 2 of each N3055H D181 D131	12 for £ 13 for £ 14	1.00   10 of one, various   10 of each   1.00   1.3 watt. 12   1.00   10 of each   1.00   10 of each   1.00   1.20   10 × SKE 4   (600 v 2a fa: 12 × BY 12: 10 × BA 15   1.00	DIODES 12 4F2/06	£6.60 £1.00 £2.50 £1.00 £1.00 £1.00 £1.00 £1.00 £1.00 £1.00 £1.00 £2.00 £2.00 £2.00 £2.00 £2.00 £2.00 £3.00 £3.00 £3.00 £3.00 £3.00 £3.00 £3.00 £3.00 £3.00	Line output tra ITT VC200 4P and Philips sets Decca Bradfor DHF Modulate 2½"×2"×½" con With connectio Video Game Bi With connectio Video Game Bi GEC Hybrid 2½ VDR rod Convergence P GEC 2010 Tra leads Bush CTV 25 G TU25 3QK PYE 697 Line components mi Grundig UHF/ EHT Lead with sets Im long EHT Cable Anti Corona C 4.433 Mhz CT Cassette Mains G MHZ Sound i	MISCELLANEOUS ansformer for RBM 823A 4.4.  (B Transistor Tuner. Suitable for son3 hole fixing d Tuners, 5 button type £3.4 Triplers or UHF out Video in. Ch. 36. nplete with 9 foot coaxial lead and p n data £3 ards. All new but incomplete. Hund ints. C.M.O.S. 1C's, transistors, diod ck. of five assorted boards dO series Focus Assembly with lead anel for above. Brand new leads and ansistor Rotary Tuner with AE. SKT. 20 20 21 22 23 24 24 24 25 25 26 26 27 28 28 29 29 20 20 20 21 21 21 21 21 21 21 21 22 21 21 22 21 21	6 for £1.00  25 each, 3 for £10.00 me Pye £2.75 each 00 each, 5 for £12.50 £3.00 each lug00 each, 2 for £5.00 recks and .00 each, 3 for £5.00 plug. £3.00 each .3 for £5.00 plug. £3.00 each .3 for £5.00 ce .20 each, 3 for £5.00 ce .20 each, 3 for £5.00 ce .20 each, 3 for £5.00 Diodes 500 each, 3 for £1.50 ctre, 10 metres £2.50 3 for £1.00 .00 each, 3 for £1.50 600 each, 3 for £1.50
	4.7µf 63v 4µf 350v* 10µf 40w 22µf 16v 100µf 25v 160µf 25v 400µf 40v 470µf 25v 470µf 35v 1000µf 18v *Axial. A 100+200 2000µf 11 1000µf 16 2.200µf 4 2.200µf 4 2.200µf 4 2.200µf 4 10.000µf 18v 10.000µf 18v 10.0000µf 18v 10.0000µf 18v 1	20 fi 20 fi 20 fi 10 fi 20 fi	or £1.00	3.3µf 40v 4.47µf 40v 4.47µf 40v 2.4µf 40v 2.µf 40v 3.µf 16v 2 of each value ack of 20 Assorted, ur selection SPECIAL O 00 Assorted Polyeste tullard C296's and o 60v-400v only 00 Assorted Mullard osmetic imperfects e 00 Mullard Miniatur lectrolytics Cosmetic. C. ACK OF EACH TRANSIST C154, BC149, BC15 F495, PBC108, BF3 2 of one type 2 of each N3055H D181 D131 D131 CONVERGEN	12 for £ 13 for £ 14	1.00   10 of one, va.	DIODES 12 17 18 18 18 18 18 18 18 18 18 18 18 18 18	£6.60 £1.00 £2.50 £1.00 £1.00 £1.00 £1.00 £1.00 £1.00 £1.00 £1.00 £1.00 £2.00  £2.00  £3.00 £3.00 £3.00 £3.00 £3.00 £3.00 £3.00 £3.00 £3.00 £3.00 £3.00	Line output tra ITT VC200 4P and Philips sets Decca Bradfor UHF Modulate 2½"×2"×½" con With connectio Video Game Bi With connectio Video Game Bi GEC Hybrid 2i VDR rod Convergence P GEC 2010 Tra leads Bush CTV 25 C TU25 3QK PYE 697 Line components mi Grundig UHF/ EHT Lead with sets Im long EHT Cable Anti Corona C 4.433 Mhz CT' Cassette Mains GMHZ Sound I 10.7 MHZ Cere VYE CT200 CC	MISCELLANEOUS ansformer for RBM 823A 4.4 B Transistor Tuner. Suitable for son .3 hole fixing 1 Tuners, 5 button type 2 Triplers or UHF out Video in, Ch. 36. nplete with 9 foot coaxial lead and p n data 23 ards. All new but incomplete. Hund nts. C.M.O.S. 1C's, transistors, diod ck. of five assorted boards dO series Focus Assembly with lead and for above. Brand new leads and ansistor Rotary Tuner with AE, SKT. Quadrupler type Q25B equivalent to 1 Quadrupler type Q25B equivalent to 1 And power Panel, damaged with som ssing but ideal for spares 2 VHF Varicap Tuner for 1500 GB, 3 4 L2. Anode cap (CTV) suitable for split aps V Crystals Leads. 7ft with fig 8 plug filters, ceramic 3 pin "TAIYO" type timic Filters "Vernitron" FM4 mitrol Knobb	6 for £1.00  25 each, 3 for £10.00 me Pye  £2.75 each 00 each, 5 for £12.50  £3.00 each 1ug00 each, 2 for £5.00 reds es, sockets, £2.50  and .00 each, 3 for £5.00 plug. £3.00 each and .95 each, 3 for £5.00  ITT .00 each, 3 for £5.00  c.20 each, 3 for £5.00  to each, 3 for £5.00  c.20 each, 3 for £5.00  to each, 3 for £5.00  c.20 each, 3 for £5.00  do each, 3 for £5.00  So each, 3 for £5.00  each, 3 for £5.00  So each, 3 for £5.00
	4.7µf 63v 4µf 350v* 10µf 400v 22µf 16v 100µf 25v 160µf 25v 330µf 25· 470µf 35· 1000µf 25· 1000µf 35· *Axial. A	20 fi	or £1.00 cr £1.00 £1.00 £1.00 60p 60p 60p 60p 60p 61.00 61.00 60p 61.00 60p 61.00 60p 60p 60p 60p 60p 60p 60p 60p 60p 6	3.3μf 40v .47μf 40v .47μf 40v .48μf 40v .2μf 40v .3μf 16v 2 of each value ack of 20 Assorted. ur selection SPECIAL O 00 Assorted Polyeste fullard C296's and o 60v-400v only 00 Assorted Mullard osmetic imperfects e 00 Mullard Miniatur lectrolytics Cosmetic. ACK OF EACH TRANSIST C154, BC149, BC1: F495, PBC108, BF3 2 of one type 2 of each N3055H D181 D181 D181 D181 CONVERGEN Ω, 10Ω, 20Ω, 30Ω	12 for £ 13 for £ 14	1.00   10 of one various for each   1.00   1.3 wart. 12   1.00   1.3 wart. 12   1.00   1.0 of one various for each   1.00   1.0 of one various for each   1.20   10 × SKE 4 (600v 2a far 12 × BY 12 10 × BA 15   1.00	DIODES 102 103 104 105 105 105 105 105 105 105 105 105 105	£6.60 £1.00 £2.50 £1.00	Line output tra 1TT VC200 4P and Philips sets Decca Bradfor UHF Modulate 2½"x2"x½" coi With connection With connection With connection GEC Hybrid 2i VDR rod Convergence P GEC 2010 Tra leads Bush CTV 2.5 ( TU2.5 3QK PYE 697 Line 1: components mi Grundig UHF/ EHT Lead with sets Im long EHT Cable Anti Corona C 4.433 Mhz CT' Cassette Mains 6 MHZ sound 10.7 MHz Cera PYE CT200 C High quality M	miscrilaneous nsformer for RBM 823A  44.  44.  45.  46.  46.  46.  47.  48.  48.  48.  49.  49.  49.  49.  49	6 for £1.00  25 each, 3 for £10.00 me Pye £2.75 each 00 each, 5 for £12.50 £3.00 each lug00 each, 2 for £5.00 reds of £2.50 and .00 each, 3 for £5.00 plug. £3.00 each .00 each, 3 for £5.00 plug. £3.00 each .and .95 each, 3 for £5.00 ce .20 each, 3 for £5.00 ce .100 each, 3 for £5.00 ce .100 each, 3 for £5.00 ce .50 each, 3 for £5.00 00 each, 3 for £5.00
	4.7µf 63v 4µf 350v* 10µf 400v 22µf 16v 100µf 25v 160µf 25v 330µf 25· 470µf 35· 1000µf 25· 1000µf 35· *Axial. A	20 fi 20 fi 20 fi 10 fi 20 fi	or £1.00 cr	3.3μf 40v .47μf 40v .47μf 40v .48μf 40v .2μf 40v .3μf 16v 2 of each value ack of 20 Assorted. ur selection SPECIAL O 00 Assorted Polyests fullard C296's and o 60v-400v only 00 Assorted Mullard cosmetic imperfects e 00 Mullard Miniatur lectrolytics Cosmetic. ACK OF EACH TRANSIST C154, BC149, BC15 F495, PBC108, BF3 2 of one type 2 of each N3055H D181 D131 D132 CONVERGEN (Ω, 10Ω, 20Ω, 30Ω 00Ω, 1K, 8 of one ty	12 for £ 13 for £ 14	1.00 10 of one, va 10 of each 1.00 1.3 watt. 12 1.00 10 of each 1.00 10 of each 1.00 1.00 10 of each 1.20 10	DIODES 12 17 18 18 18 18 18 18 18 18 18 18 18 18 18	£6.60 £1.00 £2.50 £1.00	Line output tra ITT VC200 4P and Philips sets Decca Bradfor UHF Modulation Video Game Bi CEC Hybrid 2 VDR rod Convergence P GEC 2010 Tra leads Bush CTV 25 G TU25 3QK PYE 697 Line components mi Grundig UHF/ EHT Lead with sets Im long EHT Cable Anti Corona C 4.433 Mhz CT' Cassette Mills Anti Corona C 4.433 Mhz CT' Cassette Mills CTV 25 G CASTON COTONA CASTON	MISCELLANEOUS ansformer for RBM 823A 4.4.  B Transistor Tuner. Suitable for son 3 hole fixing 4 Tuners, 5 button type 4 Triplers 6 Triplers 6 Triplers 6 Triplers 6 Triplers 6 Triplers 6 Tripler out Video in, Ch. 36. 6 Insplete with 9 foot coaxial lead and p 6 n data 8 ards. All new but incomplete. Hund 6 inst. C.M.O.S. IC's, transistors, diod 6 ck of five assorted boards 7 dous eries Focus Assembly with lead 8 and series Focus Assembly with lead 9 anel for above. Brand new leads and 9 anistor Rotary Tuner with AE, SKT. 10 and power Pancl. damaged with som 8 sing but ideal for spares 12 VHF Varicap Tuner for 1500 GB, 3  14 Anode cap (CTV) suitable for split 16 aps 17 VC rystals 18 Leads, 7ft with fig 8 plug 18 diters, ceramic 3 pin "TAIYO" type: 18 diters, ceramic 3 pin "TAIYO" type: 18 diters (eramic 3 pin "TAIYO") 19 per mic Filters "Vernitron" FM4 19 inter Filters "Vernitron" FM4 19 inter Filters "Vernitron" FM4 10 inter Filters "Vernitron" FM4 10 inter Filters "Vernitron" FM4 10 inter Filters "Vernitron" FM4 11 inter Filters "Vernitron" FM4 12 inter Filters "Vernitron" FM4 13 inter Filters "Vernitron" FM4 14 inter Filters "Vernitron" FM4 15 inter Filters "Vernitron" FM4 15 inter Filters "Vernitron" FM4 15 inter Filters "Vernitron" FM4 16 inter Filters "Vernitron" FM4 17 inter Filters "Vernitron" FM4 18 inter Filters "Vernitron"	6 for £1.00  25 each, 3 for £10.00 me Pye £2.75 each 00 each, 5 for £12.50 £3.00 each lug00 each, 2 for £5.00 reds of ex. sockets, £2.50 and .00 each, 3 for £5.00 plug. £3.00 each and .95 each, 3 for £5.00 ITT .00 each, 2 for £5.00 ech .20 each, 3 for £5.00 Diodes 50 each, 3 for £3.00 Etc. 10 metres £2.50 50p each, 3 for £1.50 50p each, 3 for £1.00 Sfor £1.00 Etc. 100 each, 3 for £1.50
	4.7µf 63v 4µf 350v <sup>4</sup> 10µf 400v 22µf 16v 100µf 25v 160µf 25v 330µf 25v 470µf 35v 1000µf 12i 1000µf 22i 1000µf 33v <sup>8</sup> Axial. A 100+200 2000µf 16i 1000µf 32i 220µf 40v 10.000µf 35v 1000µf 35v 1000µf 35v 1000µf 16i 1000µf 35v 1000µf 16i 1000µf 35v 1000µf 16i 1000µf 16i 1000µf 16i 1000µf 35v 1000µf 40v 10.000µf 40v 10.000µf 40v 10.000µf 40v 10.000µf 40v 10.000µf 16i 10.000µf 35v 10.000µf 40v 10.000µf 40v 10.000µf 40v 10.000µf 16i 10.000µf 40v 10.000µf 16i 10.000µf 40v 10.000µf 40v 10.0000µf 40v 10.00000µf 40v 10.0000000000000000000000000000000000	20 fi 20 fi 20 fi 8 fi 20 fi 8 fi 20 fi 9 20 fi 9 20 fi 9 3 fi 9 10 fi 9 8 fi 10 fi 9 8 fi 10 fi	or £1.00 cr	3.3μf 40v .47μf 40v .47μf 40v .48μf 40v .2μf 40v .3μf 16v 2 of each value ack of 20 Assorted. ur selection SPECIAL O 00 Assorted Polyeste fullard C296's and o 60v-400v only 00 Assorted Mullard osmetic imperfects e 00 Mullard Miniatur lectrolytics Cosmetic. ACK OF EACH TRANSIST C154, BC149, BC1: F495, PBC108, BF3 2 of one type 2 of each N3055H D181 D181 D181 D181 CONVERGEN Ω, 10Ω, 20Ω, 30Ω	12 for £ 13 for £ 14	1.00   10 of one various for each   1.00   1.3 wart. 12   1.00   1.3 wart. 12   1.00   1.0 of one various for each   1.00   1.0 of one various for each   1.20   10 × SKE 4 (600v 2a far 12 × BY 12 10 × BA 15   1.00	DIODES 102 103 104 105 105 105 105 105 105 105 105 105 105	£6.60 £1.00 £2.50 £1.00	Line output tra ITT VC200 4P and Philips sets Decca Bradfor UHF Modulation Video Game Bi CEC Hybrid 2 VDR rod Convergence P GEC 2010 Tra leads Bush CTV 25 G TU25 3QK PYE 697 Line components mi Grundig UHF/ EHT Lead with sets Im long EHT Cable Anti Corona C 4.433 Mhz CT' Cassette Mills Anti Corona C 4.433 Mhz CT' Cassette Mills CTV 25 G CASTON COTONA CASTON	MISCELLANEOUS ansformer for RBM 823A  4.4.  (B Transistor Tuner. Suitable for sou  3. In lote fixing 4 Tuners, 5 button type 4.7.  4	6 for £1.00  25 each, 3 for £10.00 me Pye £2.75 each 00 each, 5 for £12.50 £3.00 each lug00 each, 2 for £5.00 reds of ex. sockets, £2.50 and .00 each, 3 for £5.00 plug. £3.00 each and .95 each, 3 for £5.00 ITT .00 each, 2 for £5.00 ech .20 each, 3 for £5.00 Diodes 50 each, 3 for £3.00 Etc. 10 metres £2.50 50p each, 3 for £1.50 50p each, 3 for £1.00 Sfor £1.00 Etc. 100 each, 3 for £1.50
	4.7µf 63v 4µf 350v <sup>4</sup> 10µf 400v 22µf 16v 10µf 25v 160µf 25v 330µf 25v 400µf 40v 470µf 25v 1000µf 25 *Axial. A 100+200 2000µf 16l 1000µf 23 *Axial. A 2.200µf 40v 10.000µf 35v 1000µf 25 *Axial. A 500µf 30v 1000µf 25 *Axial. A 500µf 30v 1000µf 30v 1000µf 30v 1000µf 1000µf 1000µ	20 fi 20 fi 20 fi 10 fi 8 fi 20 fi 2	or £1.00 cr £1.00 or £1.00 or £1.00 or £1.00 cr £1.00 or £1.00 cr	3.3μf 40v .47μf 40v .47μf 40v .48μf 40v .2μf 40v .3μf 16v 2 of each value ack of 20 Assorted. ur selection SPECIAL O 00 Assorted Polyests fullard C296's and o 60v-400v only 00 Assorted Mullard cosmetic imperfects e 00 Mullard Miniatur lectrolytics Cosmetic. ACK OF EACH TRANSIST C154, BC149, BC15 F495, PBC108, BF3 2 of one type 2 of each N3055H D181 D131 D132 CONVERGEN (Ω, 10Ω, 20Ω, 30Ω 00Ω, 1K, 8 of one ty	12 for £1 13 for £1 14 for £1 15 for £1 16 for £1 17 for £1 18 for £1 19 for £1 19 for £1 19 for £1 19 for £1 10 for £1	1.00 10 of one value of each 1.3 watt. 12 1.00 10 of each 1.3 watt. 12 1.00 10 of each 1.20 (600 v 2a far rs. 12 × BY 12 10 × BA 15 1N 5402 3a BY 142 3a 1 6A. 100 V. 1 Very small. 5 2.00 CA270 AE MC1327P TBA810P 555 Timer 3mm Cryst Red. Green 10 of one co ach	DIODES 102 103 104 105 105 105 105 105 105 105 105 105 105	£6.60 £1.00 £2.50 £1.00	Line output tra ITT VC200 4P and Philips sets Decca Bradfor Decca Bradfor UHF Modulate 2½"×2"×½" con With connectio Video Game Br With connectio Video Game Br GEC Hybrid 2½ VDR rod Convergence P GEC 2010 Tra leads Bush CTV 25 C TU25 3QK PYE 697 Line a components mi Grundig UHF/ EHT Lead with sets Im long EHT Cable Anti Corona C 4.433 Mhz CT' Cassette Mains GMHZ sound i 10.7 MHz Cerr PYE CT200 C High quality M fixing Cassette/Cale I American plug Casset	MISCELLANEOUS ansformer for RBM 823A	6 for £1.00  25 each, 3 for £10.00 me Pye £2.75 each 00 each, 5 for £12.50 £3.00 each lug00 each, 2 for £5.00 reck es, sockets, and .00 each, 3 for £5.00 plug. £3.00 each .and .95 each, 3 for £5.00 TIT .00 each, 2 for £5.00 ec .20 each, 3 for £5.00 Diodes 50 each, 3 for £5.00 Diodes 50 each, 3 for £1.50 Etre. 10 metres £2.50 3 for £1.00 .00 each, 3 for £1.50 Etre. 10 metres £2.50 Spe each, 3 for £1.50 Spe each, 3 for £1.50 Etre. 10 metres £2.50 Spe each, 3 for £1.50 Etre. 10 metres £2.50 Etre. 10 m
	4.7µf 63v 4µf 350v 10µf 40v 22µf 16v 100µf 25v 160µf 25v 400µf 40v 470µf 25v 470µf 35v 1000µf 16v 1000µf 32v 470µf 35v 1000µf 16v 1000µf 22v 1000µf 60v 2000µf 11000µf 16v 2000µf 16v 1000µf 10v 2000µf 16v 1000µf 30v 300µf 30v	20 fi	or £1.00 fe £1.00	3.3μf 40v .47μf 40v .47μf 40v .47μf 40v .2μf 40v .3μf 16v 2 of each value ack of 20 Assorted. ur selection SPECIAL O 00 Assorted Polyeste fullard C296's and o 60v-400v only 00 Assorted Mullard cosmetic imperfects e 00 Mullard Miniatur flectrolytics Cosmetic. ACK OF EACH TRANSIST C154, BC149, BC15 F495, PBC108, BF3 2 of one type 2 of each N3055H D131 D131 D132 CONVERGEN Ω, 10Ω, 20Ω, 30Ω 00Ω, 1K, 8 of one ty ach type £6.00.	12 for £ 14	1.00   10 of one various for each   1.00   1.3 wart. 12   1.00   1.3 wart. 12   1.00   1.0 of one various for each   1.00   1.0 of one various for each   1.20   10 × SKE 4 (600v 2a far 12 × BY 12 10 × BA 15   1.00	DIODES 102 104 105 105 107 107 108 108 108 108 108 108 108 108 108 108	£6.60 £1.00 £2.50 £1.00	Line output tra 1TT VC200 4P and Philips sets Decca Bradfor UHF Modulate 2½"x2"x½" coi With connection With connection With connection Set Compone Switches etc. Pt GEC Hybrid 2v VDR rod Convergence P GEC 2010 Tra leads Bush CTV 25 ( TU25 3QK PYE 697 Line t components mi Grundig UHF/ EHT Lead with sets Im long EHT Cable Anti Corona C 4.433 Mhz CT' Cassette Mains 6 MHZ sound 10.7 MHz Cerr PYE CT200 C High quality M fixing Cassette/Calc   American plug 3.5 mm Jack Pl T.V. Game Rer	MISCELLANEOUS  INSTORMENT FOR RBM 823A	6 for £1.00  25 each, 3 for £10.00 me Pye £2.75 each 00 each, 5 for £12.50 £3.00 each 102.00 each, 2 for £5.00 reds of £2.50 1 and 100 each, 3 for £5.00 plug. £3.00 each 100 each, 3 for £5.00 plug. £3.00 each 100 each, 3 for £5.00 1TT 1.00 each, 3 for £5.00 ec 2.20 each, 3 for £5.00 ce 1.20 each, 3 for £5.00 ce 1.00 each, 3 for
	4.7µf 63v 4µf 350v 10µf 400v 22µf 16v 100µf 25v 160µf 25v 330µf 25v 470µf 35v 1000µf 12i 1000µf 25v 1000µf 12i 1000µf 25v 1000µf 16i 1000µf 25v 1000µf 35v *Axial. A  100 + 200 2000µf 16i 2200µf 40 2200µf 40 10.000µf SSP Etch Kit ins Paxo	20 fi	or £1.00 cr	3.3μf 40v .47μf 40v .47μf 40v .48μf 40v .2μf 40v .3μf 16v 2 of each value ack of 20 Assorted. ur selection SPECIAL O 00 Assorted Polyests fullard C296's and o 60v-400v only 00 Assorted Mullard osmetic imperfects e 00 Mullard Miniatur lectrolytics Cosmetic. ACK OF EACH TRANSIST C154, BC149, BC15 F495, PBC108, BF3 2 of one type 2 of each N3055H D181 D131 D132 CONVERGEN (Ω, 10Ω, 20Ω, 30Ω 00Ω, 1K, 8 of one type ach type £6.00.	12 for £ 12	1.00	DIODES 12 4F2/06 4F2/06 4F2/06 4F2/06 4F2/06 4F2/06 5 ts switching) 7 200v 8 for 1,750v 5 for 80p ea. 3 for 1.C.'s £1.00 6 for £1.00 1 LEDS al Clear, very prett, 1, Yellow, 10lour 10lour 10lour 12 for 10m Red 10 for 12 for 10m Red 10 for 10m Red 10 for 10m Red 10 for 10m Red 10 for 10m Red 11 for 10m Red 12 for 10m Red 12 for 10m Red 10 for 10m Red 10m R	£6.60 £1.00 £2.50 £1.00	Line output tra ITT VC200 4P and Philips sets Decca Bradfor Decca Bradfor UHF Modulate 2½"×2"×½" con With connectio Video Game Br With connectio Video Game Br GEC Hybrid 2! VDR rod Convergence P GEC 2010 Tra leads Bush CTV 25 C TU25 3QK PYE 697 Line components mi Grundig UHF/ EHT Lead with sets Im long EHT Cable Anti Corona C 4.433 Mhz CT' Cassette Mains GMHZ Sound I 10.7 MHZ Cere CASSETT CASSETT Mixing Cassette/Cable I American plug 3.5mm Jack Pli T. V. Game Ret on 2m of Screen	MISCELLANEOUS ansformer for RBM 823A	6 for £1.00  25 each, 3 for £10.00 me Pye £2.75 each 00 each, 5 for £12.50 £3.00 each lug00 each, 2 for £5.00 reds of £3.00 each lug00 each, 3 for £5.00 plug. £3.00 each and .00 each, 3 for £5.00 plug. £3.00 each and .95 each, 3 for £5.00 L20 each, 3 for £5.00
	4.7µf 63v 4µf 350v 10µf 400v 22µf 16v 100µf 25v 160µf 25v 330µf 25v 400µf 40v 470µf 25v 1000µf 12i 1000µf 25v 1000µf 12i 1000µf 25v 1000µf 16i 1000µf 25v 1000µf 16i 2200µf 40v 10.000µf 16i 2200µf 40v 10.000µf 16i SSP Etch Kit ins Paxoc Resist Ti	20 fi 20 fi 20 fi 8 fi 8 fi 20 fi 9 20 fi 9 20 fi 9 20 fi 9 10 fi 10 fi 10 fi 50 8 fi 50 10 fi 50 8 fi 50 10 fi 50 8 fi 50 10 fi 50 10 fi 50 10 fi 10	or £1.00 fil.00 or £1.00 cr £1.00 fil.00 cr £1.00 cr	3.3μf 40v .47μf 40v .47μf 40v .47μf 40v .2μf 40v .3μf 16v 2 of each value ack of 20 Assorted. ur selection SPECIAL O 00 Assorted Polyeste tullard C296's and o 60v-400v only 00 Assorted Mullard osmetic imperfects e 00 Mullard Miniatur lectrolytics Cosmetic. C. ACK OF EACH TRANSIST C154, BC149, BC1: F495, PBC108, BF3 2 of one type 2 of each N3055H D131 D131 D131 D132 CONVERGEN Ω, 10Ω, 20Ω, 30Ω 00Ω, 1K, 8 of one ty ach type £6.00.	12 for £ 13 for £ 14	1.00   10 of one, va   10 of each   1.3 watt. 12   10 of one va   10 of each   1.3 watt. 12   10 of one va   10 of each   1.20   10 of one va   10 of each   1.20   10 × SKE 4   (6000 V 2a fa: 12 × BY12: 10 × BA15   1.00 Very small.   1.00   1.00 Very small.   1.00 Ve	DIODES 102 104 105 105 107 107 108 108 108 108 108 108 108 108 108 108	£6.60 £1.00 £2.50 £1.00	Line output tra 1TT VC200 4P and Philips sets Decca Bradfor UHF Modulate 2½"x2"x½"coi With connection Video Game Bi useful compone switches etc. Pi GEC Hybrid 2i VDR rod Convergence P GEC 2010 Tra leads Bush CTV 25 ( TU25 3QK PYE 697 Line i components mi Grundig UHF/ EHT Lead with sets Im long EHT Cable Anti Corona C 4.433 Mbz CT' Cassette Mains 6 MHZ sound 10.7 MHz Cerr PYE CT200 C C High quality M fixing Cassette/Calc I American plug 3.5mm Jack Pli Cassette/Calc I American plug 3.5mm Jack Pli T.V. Game Rer on 2m of screer	MISCELLANEOUS  INSTORMENT FOR RBM 823A	6 for £1.00  25 each, 3 for £10.00 me Pye £2.75 each 00 each, 5 for £12.50 £3.00 each 102.00 each, 2 for £5.00 reds of £2.50 1 and 100 each, 3 for £5.00 plug. £3.00 each 100 each, 3 for £5.00 plug. £3.00 each 100 each, 3 for £5.00 1TT 1.00 each, 3 for £5.00 ec 2.20 each, 3 for £5.00 ce 1.20 each, 3 for £5.00 ce 1.00 each, 3 for
	4.7µf 63v 4µf 350v 10µf 40v 22µf 16v 100µf 25v 160µf 25v 330µf 25v 400µf 40v 470µf 25v 1000µf 32v 1000µf 12v 1000µf 32v 1000µf 60v 2000µf 11000µf 12v 2000µf 60v 320µf 40v 1000µf 12v 1000µf 12v 1000µf 12v 1000µf 16v 1000µ	20 fi 20 fi 20 fi 20 fi 20 fi 8 fi 20 fi 2	or £1.00 fe £1.00 fe £1.00	3.3μf 40v .47μf 40v .47μf 40v .47μf 40v .2μf 40v .3μf 16v 2 of each value ack of 20 Assorted, ur selection SPECIAL O 00 Assorted Polyeste lullard C296's and o 60v-400v only 00 Assorted Mullard osmetic imperfects e 00 Mullard Miniatur lectrolytics Cosmetic. c. ACK OF EACH TRANSIST C154, BC149, BC15 F495, PBC108, BF3 2 of one type 2 of each N3055H D181 D131 D131 D132 CONVERGEN Ω, 10Ω, 20Ω, 30Ω 00Ω, 1K, 8 of one type 1 ach type £6.00.	12 for £ 13 for £ 14	1.00   10 of one, va   10 of each   1.3 watt. 12   1.00   1.3 watt. 12   1.00   1.0 of one va   10 of each   1.2 of one va   10 of each   1.2 of one va   10 of each   1.2 of one va   10 of each   12 × BY12   10 × SK2   12 × BY12   10 × BA15   1.00   10 × BA15   1.00	DIODES 12 4 t2/06 4 t5 witching) 7 8 (600 v 400ma) 200 v 8 for 1.750 v 8 for 1.750 c 6 for £1.00 c 6 for £1.20, 3 for £3.00 £1.50, 3 for £3.00	£6.60 £1.00 £2.50 £1.00	Line output tra 1TT VC200 4P and Philips sets Decca Bradfor DHF Modulata 2½"×2"×½" con With connectio Video Game Bi With connectio Video Game Bi GEC Hybrid 2 VDR rod Convergence P GEC 2010 Tra leads Bush CTV 25 G TU25 3QK PYE 697 Line; components mi Grundig UHF/ EHT Lead with sets Im long EHT Cable Anti Corona C 4.433 Mpz CT' Cassette Mains Mind Torona C 4.433 Mpz CT' Cassette Mains Mind Torona C High quality M fixing Cassette/Calc I American plug S.5mm Jack PI T.V. Game Rer on 2m of Screen Mains Neons Mini Grundig M T.V. Game Rer Mains Neons Mini Grundig N File Y File	MISCELLANEOUS ansformer for RBM 823A  4.4.  (B Transistor Tuner. Suitable for son  3. In hole fixing  4 Tuners, 5 button type  4.7 Triplers  6.7 Triplers  6.7 UHF out Video in, Ch. 36. 6. Inplete with 9 foot coaxial lead and p  6.7 In data  2.8 All new but incomplete. Hund  6.8 Inc. C.M.O.S. IC's, transistors, diod  6.8 Control of the assorted boards  6.9 All one with a control of the assorted boards  6.0 Series Focus Assembly with lead  2.2 and for above. Brand new leads and  6.2 ansistor Rotary Tuner with AE. SKT.  6.2 and power Panel, damaged with som  6.3 and power Panel, damaged with som  6.4 ansistor Rotary Tuner for 1500 GB, 31.  2. Annode cap (CTV) suitable for split  6.4 aps  7 Crystals  6.5 Leads, 7ft with fig 8 plug  8.6 aps  7 Crystals  8.7 Leads, 7ft with fig 8 plug  8.7 aps  8.7 Crystals  8.7 aps	6 for £1.00  25 each, 3 for £10.00 me Pye £2.75 each 00 each, 5 for £12.50 £3.00 each lug00 each, 2 for £5.00 reds of £3.00 each lug00 each, 3 for £5.00 plug. £3.00 each and .00 each, 3 for £5.00 plug. £3.00 each and .95 each, 3 for £5.00 L20 each, 3 for £5.00
	4.7µf 63v 4µf 350v 10µf 400v 22µf 16v 100µf 25v 160µf 25v 330µf 25v 470µf 35v 1000µf 12v 1000µf 25v 1000µf 35v *Axial. A  100 +200 2000µf 16 1000µf 10 2.200µf 40 10.000µf 10 SS106 (B 3 for £1.5  SP Etch Kitt ins Paxo Resist T Tweezer Thermo	20 fi	or £1.00 fil.00 or £1.00 cr £1.00 fil.00 cr £1.00 cr	3.3μf 40v .47μf 40v .47μf 40v .48μf 40v .2μf 40v .3μf 16v 2 of each value ack of 20 Assorted. ur selection SPECIAL O 00 Assorted Polyeste fullard C296's and o 60v-400v only 00 Assorted Mullard cosmetic imperfects e 00 Mullard Miniatur lectrolytics Cosmetic. ACK OF EACH TRANSIST C154, BC149, BC1: F495, PBC108, BF3 2 of one type 2 of each N3055H D181 D181 D181 D181 D181 D181 CONVERGEN Ω, 10Ω, 20Ω, 30Ω 00Ω, 1K, 8 of one type 1 ach type £6.00.  "3500" Transda "3500" Transda "3500" Focus A "8500" Focus A "8500" Focus A "8500" Focus A	12 for £ 14 for £ 12	1.00   10 of one, va   1.00   1.3 watt. 12   1.00   1.3 watt. 12   1.00   1.0 of one va   1.00   1.0 of one va   1.00   1.0 of one va   1.00   1.2 va   1.20   10 of each   25 × IN400   1.20   (600 v 2a fax   12 × B Y 12   10 × BA 15   1N540 2 3a   BY142 3a   6A. 100 V. I very small.  2.00   CA270 AE   MC 1327P   TBA810P   555 Timer   3mm Cryst   1.00   Sed. Green   10 of one co   10 of each   TIL 209 3m   CA270 AE   MC 1327P   TBA810P   555 Timer   1.00   Sed. Green   10 of one co   10 of each   TIL 209 3m   CHECK   CHE	DIODES 102 14F2/06 15 switching) 17 16 (600 v 400ma) 17 (200 v 8 for 1,750 v 5 for 18 (100 c 6 for 1,750 c 6 for 1,761 c 6 for 1,761 c 7 for 1	£6.60 £1.00 £2.50 £1.00	Line output fra ITT VC200 4P and Philips sets Decca Bradfor UHF Modulate Video Game Bc 24*×2**4* co. With connectio Video Game Bc CHYbrid 2 VDR rod Convergence P GEC 2010 Tra leads Bush CTV 25 C TU25 3QK PYE 697 Line : components mic Grundig UHF/ EHT Lead with sets I m long EHT Cable Anti Corona C 4.433 Mhz CT Cassette Mini Grundig UHF/ C Gastette Vale In 10.7 MHz Cerr PYE CT200 C High quality M fixing Cassette/Cable American plug 3.5mm Jack Pli T.V. Game Rer on 2m of screen Mains Neons Mini Grundig N 9/16* × 14* 1-6 Kz 2 Kz Screenfeed	MISCELLANEOUS and the state of	6 for £1.00  25 each, 3 for £10.00 me Pye £2.75 each 00 each, 5 for £12.50 £3.00 each, 2 for £5.00 reds 100.00 each, 2 for £5.00 plug. £3.00 each, 3 for £5.00 each, and 200 each, 3 for £5.00 each, and 100 each, 3 for £5.00 each, 3 for £5.00  £2.20 each, 3 for £5.00  £3.00 each, 3 for £5.00  £50 each, 3 for £1.50  £1.00 each, 3 for £1.50  £1.00 each, 3 for £1.50  £2.50 each, 3 for £1.50  £3.60 each, 3 for £1.50  £4.60 each, 3 for £1.50  £50 each, 3 for £1.00  £50 each, 3 for £1.50
	4.7µf 63v 4µf 350v 10µf 400v 22µf 16v 100µf 25v 160µf 25v 330µf 25v 470µf 35v 1000µf 12v 1000µf 25v 1000µf 35v *Axial. A  100 +200 2000µf 16 1000µf 10 2.200µf 40 10.000µf 10 SS106 (B 3 for £1.5  SP Etch Kitt ins Paxo Resist T Tweezer Thermo	20 fi 20 fi 20 fi 20 fi 20 fi 8 fi 20 fi 2	or £1.00 fe £1.00 fe £1.00	3.3μf 40v .47μf 40v .47μf 40v .47μf 40v .48μf 40v .2μf 40v .3μf 16v 2 of each value ack of 20 Assorted. ur selection SPECIAL O 00 Assorted Polyests fullard C296's and o 60v-400v only 00 Assorted Mullard osmetic imperfects e 00 Mullard Miniatur lectrolytics Cosmetic. ACK OF EACH TRANSIST C154, BC149, BC15 F495, PBC108, BF3 2 of one type 2 of each N3055H D181 D131 D132 CONVERGEN (Σ. 10Ω, 20Ω, 30Ω 0ΩΩ, 1Κ. 8 of one ty ach type £6.00.  "3500" Focus 4 "8500" Focus 6 "8500" Focus 7 "1500" Bias Ca	12 for £ 12	1.00   10 of one various feach   1.00   1.3 watt. 12   10 of one various feach   1.20   10 of each   1.20   10 of each   1.20   10 × SKE 4   (600 v 2a fars.   12 × BY 12   10 × BA 15   1.20   10 × SKE 4   (2000   10 ×	DIODES 12, 13v, 18v alue  DIODES 12, 4F2/06 4F2/06 4F2/06 4F2/06 5 ts switching) 7 200v 8 for 1,750v 5 for Bridge Recifier. 80 pea. 3 for 1.C.'s £1.00 6 for £1.50 alor £1.00 6 for £1.50	£6.60 £1.00 £2.50 £1.00	Line output tra ITT VC200 4P and Philips sets Decca Bradfor DHF Modulata 2½"×2"×½" con With connectio Video Game Br With connectio Video Game Br GEC Hybrid 2 VDR rod Convergence P GEC 2010 Tra leads Bush CTV 25 TU25 3 30K PYE 697 Line components mi Grundig UHF/ EHT Lead with sets Im long EHT Cable Anti Corona C 4.433 Mhz CT' Cassette Mains CH Cassette Mains CH Cassette Mains CH Cassette Mains CH Cassette Mains Cassette Mai	MISCELLANEOUS ansformer for RBM 823A	6 for £1.00  25 each, 3 for £10.00 me Pye £2.75 each 00 each, 5 for £12.50 £3.00 each lug00 each, 2 for £5.00 reds of £3.00 each lug00 each, 3 for £5.00 plug. £3.00 each and .00 each, 3 for £5.00 plug. £3.00 each and .95 each, 3 for £5.00 todes 60 each, 3 for £5.00 ec .20 each, 3 for £5.00 blodes 60 each, 3 for £1.50 60p each, 3 for £1.50 cach, 3 for £1.50 60p each, 3 for £1.50
	4.7µf 63v 4µf 350v 10µf 400v 22µf 16v 100µf 25v 160µf 25v 330µf 25v 400µf 40v 470µf 25v 1000µf 12v 1000µf 22v 1000µf 32v 470µf 35v 1000µf 16v 1000µf 22v 1000µf 16v 1000µf 32v 4xial. A	20 fi 20 fi 20 fi 20 fi 8 fi 20 fi 8 fi 20	or £1.00 for	3.3μf 40v .47μf 40v .47μf 40v .47μf 40v .48μf 40v .2μf 40v .3μf 16v 2 of each value ack of 20 Assorted, ur selection SPECIAL O 00 Assorted Polyests fullard C296's and o 60v-400v only 00 Assorted Mullard osmetic imperfects e 00 Mullard Miniatur lectrolytics Cosmetic, ACK OF EACH TRANSIST C154, BC149, BC15 F495, PBC108, BF3 2 of one type 2 of each N3055H D181 D131 D132 CONVERGEN (Ω, 10Ω, 20Ω, 30Ω 00Ω, 1K, 8 of one ty each type £6.00.  "3500" Focus 4 "8500" Focus 4 "8500" Focus 4 "8500" Focus 6 "8500" Focus 6 "8500" Focus 6 "1500" Bias Ca	12 for £1 13 for £1 14 for £1 15 for £1 16 for £1 17 for £1 18 for £1 19 for £1 19 for £1 10 ype £1.00.1	1.00   10 of one, va. 10 of each   1.00   1.3 watt. 12   10 of one va. 10 of each   1.3 watt. 12   10 of one va. 10 of each   10 of one va. 12   10 very small.   10 very small	DIODES 102 14F2/06 15 switching) 17 16 (600 v 400ma) 17 (200 v 8 for 1,750 v 5 for 18 (100 c 6 for 1,750 c 6 for 1,761 c 6 for 1,761 c 7 for 1	£6.60 £1.00 £2.50 £1.00	Line output tra ITT VC200 4P and Philips sets Decca Bradfor UHF Modulata 2½"×2"×½" con With connectio Video Game Bi With connectio Video Game Bi GEC Hybrid 2i VDR rod Convergence P GEC 2010 Tra leads Bush CTV 25 C TU25 3QK PYE 697 Line components mi Grundig UHF/ EHT Lead with sets Im long EHT Cable Anti Corona C 4.433 Mhz CT' Cassette Mains GHT Cable Anti Corona C 4.433 Mhz CT' Cassette Mains CT Cassette Mains CT Cassette Mains Cassette/Cable American plug 3.5mm Jack Pli T. V. Game Rer Mains Neons Mini Grundig b 9/16" × 1½" 1-e 2k2 Screenfeed White ceramic, Phillips GB Tra Mullard LP117	MISCELLANEOUS ansformer for RBM 823A 4.4 B Transistor Tuner. Suitable for son 3 hole fixing 4 Tuners, 5 button type 4 Triplers or UHF out Video in, Ch. 36. Inplete with 9 foot coaxial lead and p In data 23 ards. All new but incomplete. Hund inst. C.M.O.S. 1C's, transistors, diod ck. of five assorted boards dou series Focus Assembly with lead and for above. Brand new leads and ansistor Rotary Tuner with AE, SKT. Quadrupler type Q25B equivalent to 1.5 and power Pancl. damaged with som ssing but ideal for spares 24 VHF Varicap Tuner for 1500 GB, 3 212 Anode cap (CTV) suitable for split daps V Crystals Leads. 7ft with fig 8 plug filters, ceramic 3 pin "TAIYO" type: mic Filters "Vernitron" FM4 introl Knobs tal Coax Plug. Grub screw 25 cads. 2m long, figure 8 skt. to flat pi ug on 2m of screened lead note Controls. Contains 22k thumbve del lead with 3.5mm plug fotors. Regulated, variable. V 29 wett. with fusible link. 30 10 watt.	6 for £1.00  25 each, 3 for £10.00 me Pye £2.75 each 00 each, 5 for £12.50 £3.00 each lug00 each, 2 for £5.00 reds of £3.00 each 100.00 each, 3 for £5.00 plug. £3.00 each and .00 each, 3 for £5.00 plug. £3.00 each and .95 each, 3 for £5.00 coch and .95 each, 3 for £5.00 each .30
	4.7µf 63v 4µf 350v 10µf 400v 22µf 16v 100µf 25v 160µf 25v 330µf 25v 400µf 40v 470µf 25v 1000µf 12v 1000µf 12v 1000µf 12v 1000µf 12v 1000µf 12v 1000µf 16v	20 fi 20 fi 20 fi 20 fi 8 fi 20 fi 8 fi 20	or £1.00 for	3.3μf 40v .47μf 40v .47μf 40v .47μf 40v .48μf 40v .2μf 40v .3μf 16v 2 of each value ack of 20 Assorted. ur selection SPECIAL O 00 Assorted Polyeste tullard C296's and o 60v-400v only 00 Assorted Mullard cosmetic imperfects e 00 Mullard Miniatur lectrolytics Cosmetic. C. ACK OF EACH TRANSIST C154, BC149, BC1: F495, PBC108, BF3 2 of one type 2 of each N3055H D131 D131 D131 D131 D132 CONVERGEN Ω. 10Ω. 20Ω. 30Ω 0Ω. 1K. 8 of one ty ach type £6.00.  "3500" Transdu "3500" Focus 4 "8500" Focus 4 "8500" Focus 4 "8500" Focus 4 "8500" Focus 6 "1500" Bias Ca "1500" Bios Ci "1500" Bios Ci "1500" Bios Ci "1600" Droppe	12 for £ 12	1.00   10 of one, va   10 of each   1.00   1.3 watt. 12   1.00   1.3 watt. 12   1.00   1.0 of one va   10 of each   1.20   10 of one va   10 of each   1.20   10 × SKE 4   (6000 2a fa: 12 × BY12: 10 × BA15   1.00	DIODES 102 103 104 105 105 105 105 105 105 105 105 105 105	£6.60 £1.00 £2.50 £1.00	Line output tra 1TT VC200 4P and Philips sets Decca Bradfor DHF Modulate 2½"×2"×½" con With connectio Video Game Bi With connectio Video Game Bi GEC Hybrid 2½ VDR rod Convergence P GEC 2010 Tra leads Bush CTV 25 ( TU25 30K PYE 697 Line is components mi Grundig UHF/ EHT Lead with sets Im long EHT Cable Anti Corona C 4.433 Mp. CT' Cassette Mains 6 MHZ sound I 10.7 MHz Cerr PYE CT200 C C High quality M fixing Cassette Calc American plug 3.5mm Jack PI T.V. Game Rer on 2m of screer Mains Neons Mini Grundig N 19/16"× 1½" KZ Screenfeed White ceramic, Line Calc White ceramic, Line Signal Calc Wite Ceramic Line Signal L	MISCELLANEOUS  INFORMER OF RBM 823A	6 for £1.00  25 each, 3 for £10.00 me Pye £2.75 each 00 each, 5 for £12.50 £3.00 each lug00 each, 2 for £5.00 reds of £3.00 each lug00 each, 3 for £5.00 plug. £3.00 each and .00 each, 3 for £5.00 plug. £3.00 each and .95 each, 3 for £5.00 todes 60 each, 3 for £5.00 ec .20 each, 3 for £5.00 blodes 60 each, 3 for £1.50 60p each, 3 for £1.50 cach, 3 for £1.50 60p each, 3 for £1.50
	4.7µf 63v 4µf 350v 10µf 400v 22µf 16v 100µf 25v 160µf 25v 330µf 25v 400µf 40v 470µf 25v 1000µf 12v 1000µf 12v 1000µf 12v 1000µf 12v 1000µf 12v 1000µf 16v	20 fi 20 fi 20 fi 20 fi 8 fi 20 fi 2	or £1.00 for £1.00 fo	3.3μf 40v .47μf 40v .47μf 40v .47μf 40v .48μf 40v .2μf 40v .3μf 16v 2 of each value ack of 20 Assorted, ur selection SPECIAL O 00 Assorted Polyests fullard C296's and o 60v-400v only 00 Assorted Mullard osmetic imperfects e 00 Mullard Miniatur lectrolytics Cosmetic, ACK OF EACH TRANSIST C154, BC149, BC15 F495, PBC108, BF3 2 of one type 2 of each N3055H D181 D131 D132 CONVERGEN (Ω, 10Ω, 20Ω, 30Ω 00Ω, 1K, 8 of one ty each type £6.00.  "3500" Focus 4 "8500" Focus 4 "8500" Focus 4 "8500" Focus 6 "8500" Focus 6 "8500" Focus 6 "1500" Bias Ca	12 for £ 12	1.00   10 of one, va   10 of each   1.00   1.3 watt. 12   1.00   1.3 watt. 12   1.00   1.0 of one va   10 of each   1.20   10 of one va   10 of each   1.20   10 × SKE 4   (6000 2a fa: 12 × BY12: 10 × BA15   1.00	DIODES 12. 13v, 18v salue  DIODES 12. 4F2/06  st switching) 7 8 (600v 400ma) 200v 8 for 1,750v 5 for Bridge Recifier. 80p ea. 3 for 1.C.'s £1.00 6 for £1.00 1 for £1.00 6 for	£6.60 £1.00 £2.50 £1.00	Line output tra ITT VC200 4P and Philips sets Decca Bradfor UHF Modulata L**2**\**\** co With connectio Video Game Br GEC Hybrid 2! VDR rod Convergence P GEC 2010 Tra leads Bush CTV 25 C TU25 3QK PYE 697 Line a components mi Grundig UHF/ Grundig UHF/ Anti Corona C 4.433 Mhz CT' Cassette Main and CT' Cassette Main and CT' Cassette Main and CT' Cassette Main and CT' Cassette Main GT' Cassette Main CT' Casse	MISCELLANEOUS ansformer for RBM 823A	6 for £1.00  25 each, 3 for £10.00 me Pye  £2.75 each  00 each, 5 for £12.50  £3.00 each  102.00 each, 2 for £5.00 reds  103.00 each, 3 for £5.00 plug.  £3.00 each, 3 for £5.00 each  and  £3.00 each, 3 for £5.00 each  £3.00 each, 3 for £5.00 each  £3.00 each, 3 for £5.00 for £5.00  £50 each, 3 for £1.50  £50 each. 2 for £5.00
	4.7µf 63v 4µf 350v 10µf 400v 22µf 16v 100µf 25v 160µf 25v 330µf 25v 400µf 40v 470µf 25v 1000µf 12v 1000µf 12v 1000µf 12v 1000µf 12v 1000µf 12v 1000µf 16v	20 fi 20 fi 20 fi 20 fi 8 fi 20 fi 8 fi 20	or £1.00 for £1.00 fo	3.3μf 40v .47μf 40v .47μf 40v .47μf 40v .48μf 40v .2μf 40v .3μf 16v 2 of each value ack of 20 Assorted. ur selection SPECIAL O 00 Assorted Polyeste tullard C296's and o 60v-400v only 00 Assorted Mullard cosmetic imperfects e 00 Mullard Miniatur lectrolytics Cosmetic. C. ACK OF EACH TRANSIST C154, BC149, BC1: F495, PBC108, BF3 2 of one type 2 of each N3055H D131 D131 D131 D131 D132 CONVERGEN Ω. 10Ω. 20Ω. 30Ω 0Ω. 1K. 8 of one ty ach type £6.00.  "3500" Transdu "3500" Focus 4 "8500" Focus 4 "8500" Focus 4 "8500" Focus 4 "8500" Focus 6 "1500" Bias Ca "1500" Bios Ci "1500" Bios Ci "1500" Bios Ci "1600" Droppe	12 for £ 12	1.00   10 of one, va   10 of each   1.00   1.3 watt. 12   1.00   1.3 watt. 12   1.00   1.0 of one va   10 of each   1.20   10 of one va   10 of each   1.20   10 × SKE 4   (6000 2a fa: 12 × BY12: 10 × BA15   1.00	DIODES 102 103 104 105 105 105 105 105 105 105 105 105 105	£6.60 £1.00 £2.50 £1.00	Line output tra ITT VC200 4P and Philips sets Decca Bradfor UHF Modulata L**2**\**\** co With connectio Video Game Br GEC Hybrid 2! VDR rod Convergence P GEC 2010 Tra leads Bush CTV 25 C TU25 3QK PYE 697 Line a components mi Grundig UHF/ Grundig UHF/ Anti Corona C 4.433 Mhz CT' Cassette Main and CT' Cassette Main and CT' Cassette Main and CT' Cassette Main and CT' Cassette Main GT' Cassette Main CT' Casse	MISCELLANEOUS ansformer for RBM 823A	6 for £1.00  25 each, 3 for £10.00 me Pye £2.75 each 00 each, 5 for £12.50 £3.00 each lug00 each, 2 for £5.00 reds of £3.00 each 100.00 each, 3 for £5.00 plug. £3.00 each and .00 each, 3 for £5.00 plug. £3.00 each and .95 each, 3 for £5.00 coch and .95 each, 3 for £5.00 each .30

GEMINI ELECTRONIC COMPONENTS
Dept. TV, The Warehouse, Speedwell Street, London S.E.8.

Please quote ZED code where shown. Send cheque\* or Postal Order. Add 60p P&P and 15% VAT.

\*Schools etc. SEND OFFICIAL ORDER. Allow up to 28 days for delivery.

ZED PACKS now available for CALLERS at 50 Deptford Broadway, London, S.E.8.

Send Large S.A.E. for list of Quantity, Prices and Clearance Lines etc.

462

# Letters

#### **CLOCK-TIMER PROJECT**

A couple of points gave me trouble with the microcomputer clock-timer project (December 1981 and subsequent issues). When first switched on the clock functioned satisfactorily, but when reading switching data from the memories to find out why this was erratic I found that they contained rubbish. Whilst investigating with a scope I noticed that proper operation was obtained with the probe on the data clock line (pin 11 of IC104). On the basis that the probe's capacitance is about 30pF, I soldered a 33pF ceramic capacitor between pin 11 and pin 39 (chassis). This appears to give reliable operation.

My second problem was that the Sunday, Monday and Tuesday LEDs were much dimmer than the rest, while the respective decimal points came on. I then realised that this was inevitable, as they are all returned to 0V via Tr110 and the decimal points are multiplexed. The latter have a forward voltage of only 1.7V, the figure for the yellow LEDs being 2.2V. A simple cure is to cut the track to pin 15 of the numerical display device and insert a  $47\Omega$ resistor. This still leaves the "illegal" decimal points, but they are somewhat dimmed: the correct decimal point, having nothing in parallel with it, is then more obvious, with the day LEDs at full brilliance. If individual displays (as recommended in the TMS1601 data sheet) had been used this problem would not have arisen, but I appreciate that this would have meant a more complex arrangement. T. C. Churchill,

Lancaster.

#### **EW DIODE MODULATOR**

I feel I should point out an error in your April issue: in the simplified circuit showing the power supply and line output stage arrangements used in the Rank T20 chassis (Fig. 2, page 305) the two diodes 5D6/7 are the wrong way round. These are the EW modulator diodes of course, and must be the other way round for the circuit to work.

Jim Rainey, Bangor, N. Ireland.

Editorial comment. Jim Rainey is quite right. In our haste we got the diodes round the wrong way and failed to spot this when checking the drawing. Simple accounts of the

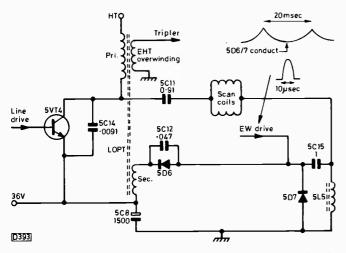


Fig. 1: The Rank T20 chassis' EW diode modulator circuit.

mode of operation of this type of EW diode modulator circuit are not easy to find, so in penance we offer the following – the main bits are shown in Fig. 1. There are two aspects to EW correction. The line scan obviously has to be modulated at field frequency, but the circuit has to be arranged so that the e.h.t. remains constant – we don't want the e.h.t. to vary at 50Hz as well.

Let's consider the forward scan first. The EW drive consists of a field frequency parabola which is fed to the junction of the two diodes 5D6/7. 5D7 acts as a clamp, conducting on the peaks of the negative-going sections of the parabola (at the centre of the screen). The parabola is applied to 5L5 via 5C15, varying the impedance in series with the line scan coils in order to modulate the line scan as required. The width control (in the EW drive circuit) sets the mean d.c. level of the parabola.

As an incidental bonus with this type of circuit, when 5D7 conducts 5D6 also conducts, generating a 36V supply (in this case) across 5C8 – this action also generates the supply for the EW driver transistor. Note that when 5D7 conducts 5C15 is connected in series with the main scan-correction capacitor 5C11. This linearizes the scan at the centre of the screen, a requirement with the 20AX tube.

Now to the flyback bit. During the flyback, 5D6 and 5D7 are both cut off. This means that 5C12 is connected between the secondary winding on the line output transformer and (via 5C15) 5L5. The effect it has on the tuning of the line output stage and thus the e.h.t. depends on the pulse voltages developed - if the amplitudes of the pulses developed across the line output transformer's secondary winding and 5L5 are the same, 5C12 has no effect (it's virtually open-circuit). The net result is that the circuit's LC product and thus the flyback tuning and the e.h.t. are kept constant. This is a little more complicated than it might at first seem, since what 5C12 actually does is to adjust the fifth harmonic tuning of the line output stage. For those new to line output stage operation, the amplitude of the flyback pulse fed to the tripler can be - and is - controlled by adding to it an oscillatory waveform at the fifth harmonic of the oscillatory frequency of the line flyback pulse.

Other chassis that use the 20AX tube generally employ a high-level diode modulator circuit – the diodes are connected between the collector of the line output transistor and chassis. There are differences in the circuit operation, the main one being that the diodes provide most of the shunt efficiency diode action, i.e. their conduction contributes to the initial half of the forward scan, before the line output transistor is driven on to complete the scan.

#### **CORE ADJUSTMENTS**

Twiddling transformer cores is generally to be condemned – the work of bodgers. A judicious half turn this way or that can be a different matter however, and may work wonders where no amount of component changing will. This can be especially so where there's reason to suppose that vibration may have shifted a core – or that an "expert" may have got at it. Unless one's lucky enough to hit the nail first time, more than one core might have to be tried. A core that's hard to move should be left alone or tried last – if you can't move it, vibrations are unlikely to have done so. In addition the core could break, making matters worse.

Where no improvement is obtained the core should be returned to its initial position. It's all too easy to forget what that was however, especially if one is likely to get distracted for some reason or other. The following procedure helps. Twist a short length of copper wire around the trimmer to form a pointer about 1cm long. Insert the tool and when it engages with the core adjust the pointer so that it just clears the can, marking the position with a fine-pointed lead pencil. Where there's no can, a piece of cardboard with a hole in the middle can be fitted to the former to enable a pointer marking to be made. If more than one turn has to be tried, write down the direction and number of turns made.

Victor Rizzo, Msida, Malta.

#### JOB SCENE

I sympathize with Mr. Todd (Letters, June) and his back injury, but would suggest that a more common type of "back injury" is that caused by the knife a fellow TV

engineer or manager wields. All too many TV types seem to take glee in outsmarting the next man – they are their own worst enemies, hence also the reason why trades unions have never had any success in this field. There are great tensions of course, what with all the driving, customer aggro and overwork, often in poor lighting conditions. The average telly man tends to look ten years older than he is, and many snuff it in their early fifties.

Can anyone answer this one? Where have all the video geniuses suddenly come from? Types who could never repair anything properly are suddenly cast as clever video men. Could it be that a VCR is easier to fit into the van than say a 26in. B and O CTV?!

Except in tin-pot firms, TV jobs are certainly scarce here in the N.W. Contractor and video are good buzzwords just now!

K. Wells, R.T.E.B., Liverpool.

# Video Synthesizer Review

Eugene Trundle

THE synthesizer under review this month represents a slight departure from the usual sorts of things that are featured in our test reports. For a start, I've been trying to decide whether it's hardware or software. One oft-quoted definition says that it's hardware if you can kick it. Well, you could certainly kick this box of tricks, but what you're actually buying is electronically generated patterns. The Chromascope C101 video synthesizer is basically an electronic pattern generator which when connected to a TV receiver provides random colour patterns. It uses no tapes or moving parts, a combination of analogue and digital circuitry being used to produce a PAL-encoded signal which is modulated on to a u.h.f. carrier at around channel 38. It's powered from the mains via the 15V a.c. power unit supplied. The synthesizer will invent and display its own patterns, or synchronize them with an audio input via a rear-mounted standard DIN socket. The audio and r.f. connectors have a loop-through facility so that the unit can be integrated with other equipment in a domestic installation without any need to disturb plugs and sockets. Switching the synthesizer on cuts out the normal TV signal, injecting the pattern into the aerial socket instead.

There are five rotary controls on the front panel. Four of these set the "form modification timing" – the rate at

which individual components of the pattern move and change shape and colour. The fifth, called the sequence timer, sets the rate at which new basic patterns are selected. Two press buttons are provided for use in connection with sequence timing: one allows you to freeze or hold the current pattern, while the second enables you to step through patterns manually. The patterns generated contain all combinations of colour, but the display can be biased towards any colour or combination of colours by means of three front-panel slider controls - one for each primary colour. Two further push buttons provide control over audio synchronization. The unit will accept a wide range of audio signal amplitudes at its input socket, and the sound source can be made to modify the pattern form or select a new pattern on each waveform peak, typically a drum beat. A colour-bar generator is also incorporated, mainly for tuning adjustment in the receiver.

#### The Constituents

The unit is housed in an attractive case with a brushed aluminium front panel and silver controls. The top and bottom are made of heavy-gauge aluminium sheet with a leather-effect finish. All the electrical sockets and con-



The Chromascope C101 video synthesizer.

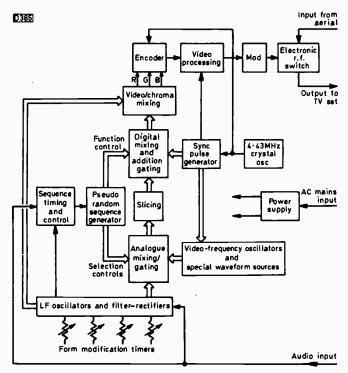


Fig. 1: Block diagram of the Chromascope video synthesizer.

nections are rear mounted.

Inside I found a huge  $(40 \times 27 \text{cm})$  glass-fibre printed circuit board on which 51 chips and a dozen or so transistors are mounted. This is the pattern generator proper: its outputs feed a smaller panel at the rear. This second panel contains four chips and a further twelve transistors, and looks after the functions of PAL encoding, 4-43MHz subcarrier generation, r.f. modulation and u.h.f. switching. Fig. 1 shows a simplified block diagram of the synthesizer.

Although the unit has no audio output, I suspect that the patterns themselves would make music of sorts if one were to filter out the line and field sync pulses and perhaps beat the result with the output of a supersonic oscillator. I never got around to trying this however.

#### Patterns Generated

It's not easy to describe the range of patterns the synthesizer generates. There are geometrical shapes like hour-glasses, cones, ellipses and cogwheels; flickering flames, bars, stripes and a sort of map of Australia; tartan and gingham effects and red herringbones on a blue ground; pulsating Christmas crackers that swell then shrink to nothing; half a dozen eggs changing to a row of distended carrots; and so on! It's not all geometrical shapes and figures however. Sometimes the effect is like a disco oil-wheel projector, or the display may consist of diffused colours that swirl and change.

All the patterns change in colour, size and position at a rate determined by the settings of the front panel controls or by the audio waveform. I've not seen the same pattern combination twice in many hours watching, and I'm told that the possible combinations run to many millions. Sometimes odd basic components of previous patterns repeat themselves, but in different combinations and colours, so that the pattern range is quite random. In fact it's a sort of electronic kaleidoscope – and can be quite hypnotic (I've had to turn it off whilst writing this, as I kept on getting sidetracked!).

The synthesizer certainly generated a lot of interest: at home, at work and at the local technical college. The children were fascinated by it, though the budgerigar seemed totally indifferent. I hooked it up to the audio system to see the effect of Rossini's William Tell and Tchaikovsky's 1812 overtures. The results were sometimes dramatic, sometimes bizarre, especially towards the ends of these pieces, with everyone in the orchestra going full bore, blowing and pounding fit to burst, the pattern throbbing, flashing and gyrating. Although the colours don't specifically relate to the mood of the music or even the audio frequencies, the slider controls enable you to get a "mood" setting, so that modern jazz can be made to appear in suitably smokey blue and so on.

Off I went to see a friend who is an electronic organ enthusiast. We hooked it up and Michael went through his repertoire. The Chromascope responded to every nuance – and with the synthesizer under the organist's control, and the ability to hold a pattern appropriate to the mood, a sort of second dimension was added to the music.

Back in the workshop I hooked the instrument up to a soak testing TV set. This was one that was under the control of my good friend Terry. His face was a picture when he noticed the strange patterns on the screen! "Is it us or them" he muttered, thrashing the tuning buttons on that and several other nearby sets. It took him a few anxious minutes to suss out what was going on!

#### **Conclusions**

The Chromascope is without doubt an electronic conversation piece. One can only wonder at the electronics in this box of tricks, and admire the design. Who will buy it? It's intended for home use, as an adjunct to the domestic audio and video installation, but it's true to say that a synthesizer would come farther down most people's priority list than say a VCR, a disc player or in due course a satellite receiving dish. In conjunction with one or more large monitors or a projection receiver however it would be ideal in a disco, where it could mirror the music, or in other places of public entertainment. It would also make an interesting eye-catcher in a TV dealer's window, as a change from off-air/tape programmes, and one feels that the burgeoning tape/video outlets might find it a useful source of non-copyright video.

Another version of the synthesizer, Model P135, can be used with cameras and other video sources. This facilitates mixing and cutting between the patterns and other video signals. The audio synchronization facility is retained. Small video studios and production units might find this a useful addition to their effects facilities.

Is the C101 worth some £300? That's a difficult question to answer. Certainly a glance inside convinces one that it's money's worth all right, but it would be difficult to assess the Chromascope's likely amount of use under normal domestic conditions once the novelty had worn off.

Finally some technical details. The audio input specification is 0.5-1V into  $100k\Omega$ . The aerial input is the standard  $75\Omega$  coaxial socket, the loss being less than 2dB when "off" and greater than 30dB when "on". The u.h.f. output is 1.5mV at about channel E38 – a v.h.f. option is available. The Chromascope weighs approximately 2kg, measures  $417 \times 68 \times 300mm$ , and is available from CEL Electronics (Harlow) Ltd., River Way, Harlow, Essex CM20 2DA (telephone 0279 418611).

# **Teletopics**

#### STEREO TV SOUND

Suddenly, stereo sound seems to be all the rage in the TV industry, with Grundig, Philips, Salora, Tandberg and Thorn showing stereo sets at this year's CETEX exhibition, the introduction of stereo VCRs by Grundig, JVC and Panasonic, and the stereo capability of the Philips LaserVision disc system. Because of the absence of off-air stereo signals in the UK the TV sets incorporate "synthesized stereo". Contrary to what we said a couple of months ago, this does not mean simply splitting the audio signal into its h.f. and l.f. components and using these as the left and right channel signals – a technique that's been used in the past in the USA. Instead, a second channel for stereo is created by passing the signal through a frequency-dependent phase-delay circuit – and very effective it is. Further details are given in the article on Thorn's stereo TV sets on a later page.

The JVC stereo VHS machine is the HR7650EK, which comes in at the top end of the JVC range and includes other new features such as insert and assemble editing, high-speed shuttle search, and slow-speed search down to between a fifth and a twenty-fifth of normal speed. The machine features front loading, with a five motor mechanism to give a high standard of stability. Grundig's machine is a version of the 2 + 4 Super, while the Panasonic is the NV7800 - a VHS machine of course.

#### VHD LAUNCH POSTPONED

A joint statement from Thorn-EMI and JVC announces the postponement of the UK launch of the VHD disc system until next year – it was previously scheduled for introduction this September. Postponements in the USA and Japan had been announced previously, due to economic and market conditions: the UK postponement has been decided upon so that the eventual launch can go ahead on a world wide basis. Presumably the investment required is more than a single market could support.

#### **EXHIBITION NEWS**

It's back to Radiolypia next year – for the first time in over twenty years! Only this time the event will be known as "The Great Home Entertainment Spectacular" – from September 17-25, 1983. The proposed scheme is to have public and trade-only shows on alternate years, the next CETEX coming in May 1984.

The UK's first cable and satellite TV exhibition and conference – CAST 83 – is due to be held in Birmingham from September 13-15, 1983. The exhibition is being organised by Cable and Satellite TV Exhibitions Ltd., 5 Barratt Way, Tudor Road, Harrow HA3 5QG while the conference is being organised by *The Economist*.

#### **VCRs GALORE**

Competition in the VCR market seems to be hotting up at all levels. Toshiba have introduced a low-cost Betamax machine featuring front-loading — Model V9600B. Panasonic's new "basic" machine is the NV333 — a slightly more complex machine, the NV366, features frame-by-frame advance and a one-hour battery back-up. Another budget-price Betamax machine is the Sanyo VTC5400P, a slightly more sophisticated version of the

VTC5300P. Sony's contender at this end of the market is the C6, which like the Toshiba machine features front loading.

At the top end of the market Sony have introduced the ingenious F1 – a portable machine that's understood to have more features than the C7. It's in two sections of course, the VCR itself and the tuner/timer/mains adaptor. Sony claims that the VCR section is the world's smallest portable.

ITT have added three VHS machines to their previously V2000 only range. The new VCRs are the budget TR3913, top of the range TR3943 and portable TRP3833.

#### **VIDEO PIRACY**

Several successful prosecutions have recently been brought against people involved in the pirate copying of video cassettes. A motion on the subject, calling on the government to stamp out the practice as a matter of urgency, has been introduced in parliament. It's estimated that 65 per cent of the prerecorded cassettes now sold in the UK come from pirate sources. Anyone greedy enough to get involved in large-scale pirating is quite likely to get caught – they have to get a lot of blanks from somewhere – but it's difficult to see how small-scale operators can be detected.

#### TRADE SCENE

According to the latest figures from BREMA, 1981 was a record year for the UK's video/TV trade, with deliveries of VCRs exceeding one million for the first time and deliveries of colour TV sets exceeding two and a quarter million – the only time CTV deliveries previously reached this level was in the boom year of 1973. Whether or not this has meant success for home TV manufacturers is another matter however. CTV imports in the final quarter of 1981 increased to more than twice the equivalent figure for 1980 (up from 208,000 to 417,000). Since then there seems to have been something of a reaction, with demand for large-screen TV sets in particular falling – GEC for example have blamed the present high level of stocks for the decision to work a three-day week at the joint GEC-Hitachi plant at Hirwaun.

#### TRANSMITTER NEWS

The following relay stations are now in operation: Crockerton (Wilts) HTV-West ch. 41, BBC-2 ch. 44, TV4 (future) ch. 47, BBC-1 ch. 51. Vertical polarisation. Patcham (Sussex) BBC-2 ch. 40, TV South ch. 43, BBC-1 ch. 46, TV4 (future) ch. 50. Horizontal polarisation. Portslade (Sussex) TV South ch. 41, BBC-2 ch. 44, TV4 (future) ch. 47, BBC-1 ch. 51. Vertical polarisation.

The BBC have issued a pocket booklet entitled "BBC Television and Radio Stations". This guide to all transmitters that carry the BBC's domestic services is available from the BBC Engineering Information Department, Broadcasting House, London W1A 1AA free of charge on receipt of a 110 × 220mm stamped addressed envelope. The booklet also contains some general information, including a note on satellite broadcasting.

The IBA have issued the following list of planned channel 4 transmitter openings during 1983/4 – high-power stations first.

First quarter 1983: Bluebell Hill.

Second quarter 1983: Craigkelly, Rosemarkie.

Third quarter 1983: Heathfield, Limavady, The Wrekin. Fourth quarter 1983: Beacon Hill, Broughter Mountain,

Darvel, Midhurst, Redruth, Ridge Hill.

First quarter 1984: Rumster Forest.

Second quarter 1984: Keelylang Hill, Knock More.

Third quarter 1984: Chatton, Eitshal, Huntshaw Cross.

Fourth quarter 1984: Bressay, Torosay.

The following relay stations will carry channel 4 programmes by the end of 1983: Bath, Brierley Hill, Brighton, Bristol (Ilchester Crescent), Bromsgrove, Carnmoney Hill, Chesterfield, St. Thomas (Exeter), Fenham, Fenton, Guisborough, Hastings, Hemel Hempstead, Keighley, Lancaster, Luton, Malvern, Milburn Muir, Morpeth, Oliver's Mount, Pendle Forest, Poole, Salisbury, Sheffield, Storeton, Strabane, Stroud, Tay Bridge, Tunbridge Wells, West Kilbride.

Sianel 4 Cymru relays that will come into operation during the same period are: Almwch, Carno, Cemaes, Cerrigydrudion, Cilfrew, Clydach, Dolwyddelan, Fishguard, Llanarmon-Yn-lal, Llanbrynmair, Llandysul, Pen-

cader, Waunfawr.

## REPLACEMENT CHANNEL SELECTOR FOR DECCAs

Alderson-James Ltd. (160 King's Road, Harrogate, N. Yorks) have introduced a channel selector unit specifically designed to replace the seven piano-key unit fitted to certain Decca sets in the 30 and 80 series and other derived models, e.g. Telefunken. The unit (type UPB-30-80) gives six-channel selection, with each position tuned by a multi-turn potentiometer – double-pole switching is used for improved reliability. Individual switches can be replaced if necessary without having to remove the complete switchbank. The original seven-position units are very difficult to obtain, though most of the sets still have plenty of life in them. The price per unit, with fitted fascia and mounting brackets, is £16 plus VAT – quantity discounts are available.

#### LCD SCOPE

There's been much talk of flat-screen TV sets in recent years. Now, from Scopex, comes a flat-screen oscilloscope using a 128 × 256 matrix liquid-crystal display manufactured by an English Electric Valve Co. subsidiary. The Scopex Voyager is a battery portable, all solid-state scope using a 1.25MHz sampling rate. It's intended for use in environments where high voltages would be hazardous.

#### 3-D TV

Following the recent demonstration of 3-D TV – in monochrome via colour sets – during a programme transmitted by TV South, Philips took a group of journalists to see their work on 3-D TV at the company's Eindhoven headquarters. Of particular interest was the demonstration of full-colour 3-D TV. Separate TV channels are required to provide two displays which are optically combined in the manner shown in Fig. 1, using a clear image-mixing "mirror" mounted at 45° to the two

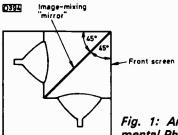


Fig. 1: Arrangement of the experimental Philips 3-D colour TV set.

colour c.r.t.s. Those present report that the results, viewed through special polarised spectacles, were excellent – without the spectacles a "fuzzy" picture is seen. The camera uses similar principles, with two lens systems separated by a 45° glass mirror/screen, the lenses being separated by a distance equal to that between the average pair of human eyes. Philips emphasize that their work in this field is not regarded as having any practical application in the immediate future, since any form of 3-D TV would be incompatible with present TV transmission standards.

#### MAC AND EXTENDED PAL

The IBA MAC and BBC Extended-PAL systems, proposed for satellite broadcasting use, have now been publicly demonstrated. Both systems are capable of providing much enhanced pictures on sets incorporating the extra circuitry required to handle the signals. Contrary to an earlier comment of ours, the MAC system would be suitable for direct broadcasting to individual receivers - the set's decoder would have to be able to store and process a complete line however since each MAC line consists of a sync word followed by  $20\mu$ sec of time-compressed chroma signal and then 40µsec of luminance signal. The IBA system is proposed as a European standard to overcome the problems created by differently coded signals. A major difficulty at present being considered by the EBU is how to get up to six sound channels into each satellite TV channel - the IBA make the point that the presence of several sound subcarriers is likely to cause interference with PAL and SECAM video signals.

The BBC feel that European agreement on anything other than variants of PAL and SECAM is unlikely in the time available before the start of regular European satellite transmissions.

#### ITT SERVICE DEPARTMENT MOVES

ITT's UK TV activities are being reorganised. With setmaking for the European market being increasingly concentrated at the Bochum, W. German plant, assembly and manufacturing operations at Basildon are being cut back. The extra space is to be used for the Service Department, which will be moved from Paddock Wood, Kent – the reorganisation is due to be completed by November.

A new chassis, the Pico, for small-screen portable colour sets is now in production at Bochum. Models using the chassis are due for release in the UK this autumn.

#### IN BRIEF

Some snippets from Sony. The Bridgend plant has been producing NTSC colour sets for export to the USA - the first time UK produced colour sets have been exported to the US. Production of Betamax machines for the European market is due to start shortly at Sony's W. German plant . . . Grundig report that rising sales of V2000 VCRs are helping to restore the company's fortunes. The loss for the year to March 1982 was £9.5m, substantially down from the £45m loss recorded in the previous financial year. Grundig produced a quarter of a million VCRs last year and expect to produce half a million this year. The V2000 system now has some 30 per cent of the W. German market . . . Panasonic expect to produce some three million VCRs this year, while Hitachi are increasing production capacity to one and a half million. It seems that an awful lot of VCRs are now being produced, which could mean trouble for someone sooner or later.

# The Rediffusion Mk. 4 Chassis

Part 1

Stephen Clay

TECHNICALLY the Rediffusion Mk. 4 chassis is probably one of the most advanced to have gone into production in Europe so far. Sets using the chassis are marketed in Rediffusion shops as TVRMs – Television Receiver-Monitors – since all versions being produced at present are fitted with video and audio input sockets for direct video connection to VCRs, video games, computers, etc. This of course means that a fully isolated power supply is used. There is also a new generation decoder i.c. which features automatic c.r.t. black-current control, eliminating the need for separate background (black-level) grey-scale controls. This, together with the self-converging picture tube, minimizes the number of preset adjustments. Careful design has resulted in a low power consumption.

The remote control and teletext versions of the chassis use a frequency synthesis tuning system. This allows up to sixteen programmes to be preset directly – the number is displayed on the screen when a channel is selected. One advantage of this system is that the receiver can be tuned in the absence of a transmission – particularly helpful for example with the present need for tuning to local Channel 4 transmitters. The system is also very helpful for DX reception.

The chassis is British designed and is manufactured at factories in the North of England. Readers will come across it in receivers marketed under the Rediffusion, Doric and other well known brand names.

The accompanying photograph shows a rear view of the chassis fitted into a receiver. A small U-shaped chassis made from a single sheet of metal is employed (see also the front cover), the four main printed circuit boards (signals, decoder/RGB drive, timebase and power supply) being clipped into this. The signals panel, which contains the tuner, i.f. strip and sound channel, is mounted on the outside of the "U" to give short connections to the controls, loudspeaker and input circuitry as well as screening from the RGB, timebase and power supply circuits. The decoder/RGB panel is placed on the inside of the chassis to give short connections to the tube's base panel. The timebase panel is at the bottom, ensuring that the tripler and the output devices run cool. The power supply panel is on the right-hand side, giving short connections to the timebase panel. Fig. 2 shows a simplified block diagram of the chassis.

It will be clear from the above description that the designers did not follow the currently fashionable single-board chassis concept. The modular approach adopted provides easier servicing and allows the receiver to be easily updated or changed to meet different market requirements. Although the majority of receivers are supplied for normal off-air domestic use, a considerable number are manufactured for export (v.h.f./u.h.f., PAL/SECAM, different sound-vision carrier spacing, etc.) and there are cable (including hotel and industrial types) and video monitor versions.

Careful layout, the use of ribbon cable with in-line connectors fitted in a single crimping operation (the IDS – insulation displacement system), clip-fit printed circuit boards and control panel are some of the features which

ensure that the receiver is competitive in terms of manufacturing cost. Automatic component insertion and microprocessor controlled factory test equipment are used in production.

The 22 and 26in. models are fitted with the Videocolor S4 tube. This is an in-line gun, narrow neck (29mm), slotted-mask 110° tube with saddle-wound line and toroidal field scan coils. The tubes are delivered to the factory fully preset for convergence, purity and north-south pincushion correction, requiring only east-west pincushion correction from the chassis. The 20in. models are fitted with the pincushion-distortion free Videocolor 90° S4 tube. The different scan coil impedances and absence of the need for EW correction in the 90° version mean that there are a few circuit changes.

The signals panel is of conventional design, with a Mullard U321 u.h.f. tuner followed by a Plessey SL1430 i.f. preamplifier i.c., a Plessey SW153A surface acoustic wave filter and a TDA2540 i.f. amplifier chip. The ITT TDA1035T 6MHz intercarrier sound/audio amplifier i.c. is also mounted on this panel.

Since the power supply is mains isolated, an aerial isolator is not used. The latest version of the chassis is fitted with a Mullard U341 u.h.f. tuner. This has a MOSFET r.f. amplifier stage, and as a positive a.g.c. feed is required the i.f. amplifier chip is changed to a TDA2541.

Various combinations of v.h.f. and u.h.f. tuners can be accommodated on the panel for export models and sets intended for use with v.h.f. cable distribution systems. Export models also require a different SAW filter, sound bandpass ceramic filter, plus changed alignment of a few coils for 38.9MHz i.f. and 5.5MHz intercarrier sound as appropriate.

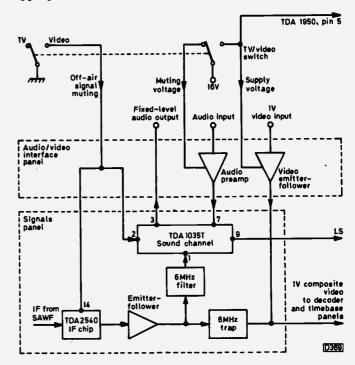


Fig. 1: The video and audio interfacing system.

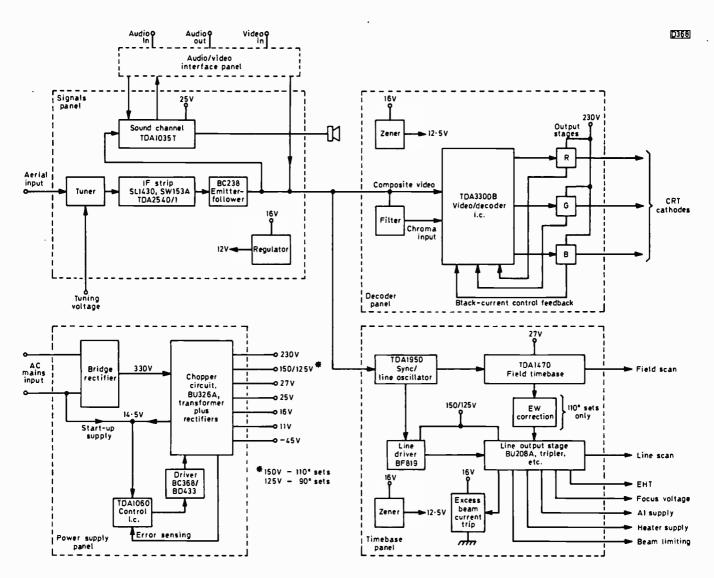


Fig. 2: Block diagram of the Rediffusion Mk. 4 chassis.

Rediffusion have traditionally been associated with cable television, and a special tuner can be fitted (together with the u.h.f. tuner for off-air reception) for use by cable subscribers connected to 8-9MHz h.f. distribution systems. The special tuner converts the 8-9MHz input up to the i.f.


#### Audio/video Interfacing

The small, additional audio/video interface panel is fitted to all retail/rental versions of the chassis – i.e. not to hotel or specialist monitor versions that use different circuitry. The video and audio input sockets enable a VCR to be connected without the difficulty of tuning the receiver to the VCR, and also improve the picture quality since signal modulation and demodulation are avoided. Throwing a TV/video switch at the front of the receiver mutes the i.f. and 6MHz signals and allows the external video and audio signals to be fed in – the video is at 1V into 75 $\Omega$  and the audio 1V r.m.s. into 47k $\Omega$  (nominal).

In addition a five-pin DIN socket (giving 500mV r.m.s.) at the rear enables the user to feed his TV sound, independently of the set's volume control setting, to his hi-fi equipment while a jack socket at the front allows headphones to be connected (the use of this socket also disables the internal loudspeaker).

Fig. 1 shows the video and audio switching arrangements. When the TV/video switch is moved to the video

position several actions occur. (1) 16V is supplied to the video emitter-follower to enable the video to be fed in and to pin 5 of the TDA1950 sync/line oscillator i.c. to adjust the flywheel line sync time-constant for VCR use. (2) Pins 14 and 2 of the TDA2540 i.f. and the TDA1035T sound i.c. respectively are earthed to prevent off-air signals or noise being mixed with the video and audio input



Rear view of a receiver fitted with the Rediffusion Mk. 4 receiver-monitor chassis.

**TELEVISION JULY 1982** 

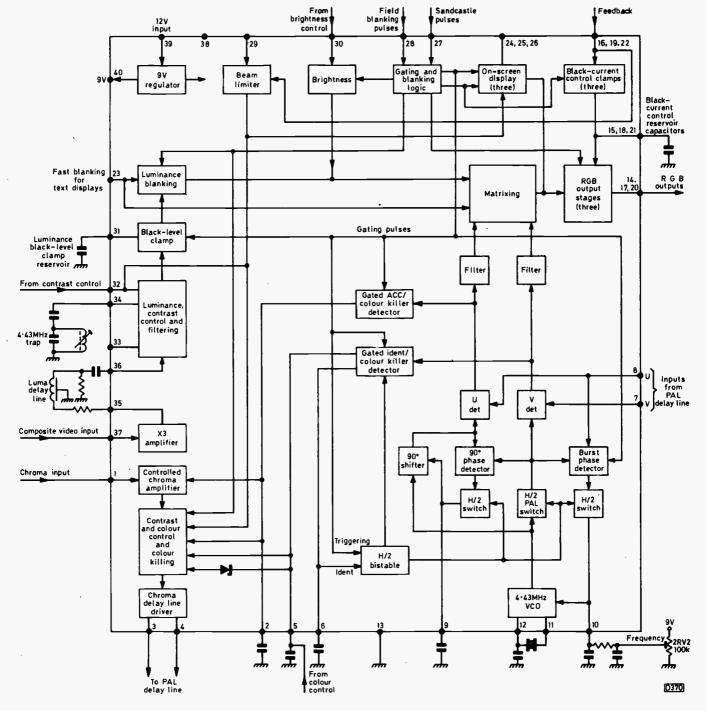


Fig. 3: Simplified block diagram of the TDA3300B decoder i.c.

signals. (3) The 16V feed applied to the emitter of the audio preamplifier on the board to reverse bias it in the TV mode is removed, allowing the audio input to be fed to pin 7 of the TDA1035T i.c.

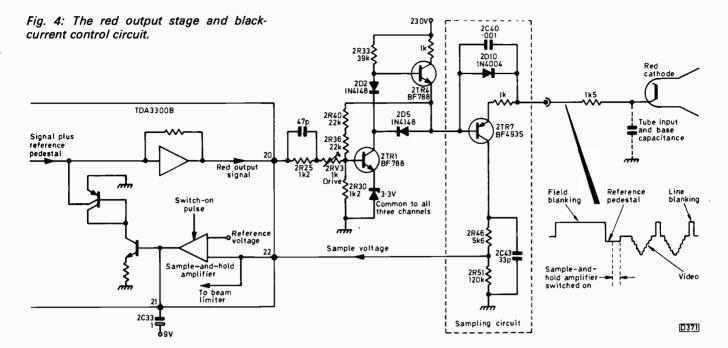
The short flywheel line sync time-constant can also be selected by using button 8 on the tuner control unit. This enables u.h.f. output only VCRs to be used. An odd "quirk" of the design is that in this case pin 5 of the TDA1950 is connected to earth instead of to the 16V supply – it doesn't matter however, as switching this pin to take it to either earth or the supply rail switches the time-constant.

#### The Decoder IC

The centre-piece of the decoder is the Motorola TDA3300B i.c. which carries out all the luminance and

chroma signal processing required. Features of this 40-pin chip include:

- (1) Automatic black-current control via feedback from the RGB output circuits.
- (2) Peak beam current limiting to prevent blooming on highlights in addition to the normal beam current limiting action.
- (3) Separate R, G and B input pins for the injection of teletext/data signals (or on-screen display of the channel number with frequency synthesis tuning). These signals can be varied by means of the user brightness and contrast controls.
- (4) Low dissipation about 600mW.
- (5) By adding a small adaptor panel with a TDA3030A SECAM-to-PAL converter i.c. during production the receiver is given multistandard (PAL, SECAM and NTSC-4·43) capability.



A block diagram of the TDA3300B i.c. is shown in Fig. 3. As with the better known TDA3560 single-chip decoder, both the chroma and the burst pass through the chroma delay line. The U output from this enters the TDA3300B at pin 8, passing to the U detector and to the burst detector. The latter is part of a phase-locked loop, the detector's output being applied via an H/2 (half-line frequency) switch to the 4.43MHz voltage-controlled crystal oscillator.

The 4.43MHz reference oscillator's output is applied to the V detector via an H/2 switch for PAL switching, and to the U detector via a voltage-controlled 90° phase shifter. This shifter is under the control of the 90° detector which compares its output with the oscillator's output coming via the PAL switch: when the phase shift is correct, the output from the 90° phase detector is zero.

The combined effect of the two H/2 switches in the reference oscillator control loop – the two shown on the right-hand side – cancels phase detector offsets. The outputs from the U and V detectors include burst "flag" pulses which are used for a.c.c., ident and colour-killing – there are two colour-killing actions.

#### RGB Output Stages

The RGB output stages are of the class AB type and incorporate extra circuitry for c.r.t. black-current sampling and beam limiting. Fig. 4 shows the red output stage.

Under most conditions transistor 2TR1 acts as a class A amplifier, driving the tube's cathode via 2D5 and 2TR7. A high-value collector load resistor (2R33) is used to reduce the dissipation in 2TR1. The stage gain is set by the ratio of 2R40 and 2R36 to 2R25 and 2RV3, the latter setting the drive level.

For good transient response it's necessary for the tube/base capacitance to be rapidly charged/discharged in accordance with the signal swings. There is no problem when 2TR1 is being driven from off to on, since the capacitance is discharged rapidly via 2D5 and 2TR1. When 2TR1 is driven from on to off however 2D5 will become reverse biased. Under these conditions 2TR4 acts as an emitter-follower so that the capacitance charges rapidly.

Black-level stability is critical for good results. As we've

seen, the TDA3300B chip incorporates circuitry for automatic black-current correction. Making use of this reduces service calls and ensures constant performance despite tube ageing or circuit misadjustment. Feedback is required, and this is provided by the sampling circuit shown in the box with the broken outline.

Transistor 2TR7 acts as an emitter-follower between the video output stage and the c.r.t.'s cathode. It's a low leakage type, the components 2C40, 2D10 and 2C43 ensuring that the circuit has negligible effect on the video signal. Since the beam current flows via 2R51, a voltage proportional to the beam current is produced across this resistor. It's fed into the TDA3300B at pin 22.

#### Black-current Control

For automatic black-current control the important thing is the small beam current that flows when the tube is biased just above cut off. To enable this current to be sampled, the TDA3300B replaces the video signal with a fixed reference pedestal voltage for a couple of lines at the end of each field blanking period (this pedestal can be seen as a grey line at the top of the picture if the height control's setting is reduced). The sample voltage at pin 22 of the i.c. is fed to one input of a sample-and-hold amplifier which is switched on to sample the input for one line only of the reference pedestal period. 2C33 acts as the black-current control reservoir capacitor, holding the charge acquired during the sampling time for the whole field period. This charge is added to the video signal within the i.c., thus maintaining the correct red gun black current.

It's interesting to notice that when a set is switched on from cold there's a momentary screen bright-up with flyback lines as the beam current begins to flow. This is because it takes several fields for 2C33 (and the corresponding capacitors in the green and blue channels) to charge fully.

Since the voltage continuously available across 2R51 is proportional to beam current, it's used within the i.c. for peak beam current limiting during the active line periods. This is in addition to beam current limiting via the contrast control – and a crowbar trip that operates should the beam current exceed 3mA.

# Ah For Yesterday!

#### Les-Lawry Johns

WE seem to be losing our touch. Sets keep coming in that I haven't the parts for or the problem is one that can't be dealt with in the time available. Like the Bush T20 which wouldn't start until I disconnected the left-side signals panel. I thought that would be easy. Just connect each plug in turn until the one with the short is identified, then check the relevant circuitry through. I subsequently found that the set shut down whenever the signals panel earth connection was made. This was so even with all the other connections except those to the tube base removed. The fault remained when the tube base was disconnected, so what was causing the overload? At this point the owner returned. I tried to explain to him what was happening, but he looked as blank as I did.

"If it's going to be trouble, I'll take it back where I got it. It's still under guarantee you know."

It's a fact that a lot of people think that the four year tube insurance is a four year guarantee on the set, but I kept quiet.

"Oh well, if that's the case I'll put it back together so that you can take it" said this coward. Which I did, and he took it. If the person who finally did the job and located the fault reads this, perhaps he'd let us know what it was all about.

Like the Garrard hi-fi music centre with both loud-speakers faulty and the fuses blown. One output pair of transistors was shorted, and I thought they'd be of the ordinary BD203/204 variety. When I looked up the BDX53/54 devices fitted I found that they were Darlingtons. So I did a quick phone around. Not in stock. Sorry don't keep them. I eventually got the npn half, but nowhere could I find the pnp half (TIP135 etc.).

In the meantime I thought I'd check up on the good side with a new speaker fitted. Someone had been there before me, and although the circuit was working from the output stage back to the audio input there were no signals from the radio or gramophone sections due to a mix up of the many interconnecting leads. I surveyed the whole thing and decided to remove the new loudspeaker, replace the old one and call it a day (to be fair, after a few hours of torment and making up a pnp Darlington pair, then finding that this side wasn't working either). I decided to spend the rest of the day sulking, and immediately got into trouble with Honey Bunch. She put her hands on her hips and launched into a bitter tirade.

#### Onslaught

"I don't know what's got into you lately. You don't do anything properly. Most people wash their hands after they've been to the loo. Not you. Oh! no. You have to wash your hands before. How vain can you get? And do you have to put the lead round your own neck when you take the dog for a walk? If you don't pull up those socks you keep mentioning there'll be a change here all right and you'll be sorry."

Well. What an outburst. And so unjustified. Of course I wash my hands before going to the loo. You can't be too

careful. What with all this infection about. And as for the dog's lead, he doesn't want it on and the chain makes it heavy so I put it around my neck to leave both hands free to waive to everyone – and to carry the bottles from the off-licence.

But it was the first bit of the onslaught that gave me pause for thought. Was it a fact that I wasn't doing things properly? I thought it was just a coincidental run of useless jobs that would not have been profitable anyway – and one can hardly be expected to tackle everything that comes along, can one? A tiny voice at the back of my mind said "you used to".

Yes, that's true. I used to work all hours, doing the jobs that didn't pay as well as those that did. Vanity, that was it. I'm not so vain any more, and I'd rather put my feet up for a couple of hours in the evening – and watch television! When I think of all the running around we did in the fifties, working round the clock and actually enjoying it (though we never let on)! We were younger of course, full of vitality and virility. Things were also a lot more straightforward: there was nothing like the almost evil complexity that seems to permeate everything these days. I feel I'm not alone in this weariness of never ending complication, but if anyone feels inclined to disagree I ask one question first – what age are you old chap?

#### Mr. Frisby's Murphy

Anyway, that's quite enough of this depressing claptrap. Let's get on with some work done properly – this time. Mr. Frisby sailed in carrying, with some difficulty, his 26in. Murphy (Rank A823 chassis). He put it down, again with difficulty, and his trousers split at the rear.

"I thought that only happened to me" I consoled him.

"Bloody heavy set that" moaned Mr. Frisby. Ben, our collie, came round to see what was going on and Mr. Frisby went to pat his head. Ben snapped at his hand and Mr. Frisby jumped back in alarm.

"He only bites men" I explained, having ordered Ben out of the shop in disgrace.

"Do you get many customers in here?" asked Mr. Frisby.

"Not many."

"I'm not surprised if you keep a vicious dog that bites everybody."

"He's getting old and grumpy, and it's taken me a long time to teach him to bite men and not women. Now I've got to teach him not to bite anyone during the day, but it's taking a long time."

Mr. Frisby gave up on that one and explained about his set. Apparently the sound was o.k. but there was no picture (raster). With it up on the bench we found that there was h.t. at the top fuse so we moved across to check the c.r.t. base voltages. Plenty of voltage at the first anodes, cathode voltages slightly high, grids slightly negative. Shorting the common grid point to chassis produced a pale raster with no modulation.

"How much are you going to charge me?" asked the anxious Mr. Frisby.

"You'll get about fifty pence change out of fifteen quid, counting the VAT" I estimated, bearing in mind the cost of the SL901B decoder i.c.

"You charged me only a fiver last year."

"This time it looks like a rather expensive chip, but you can hang around if you like while I make sure."

So he hung around whilst I checked the other possibilities, but as I was getting nowhere I started to unsol-

der the SL901B. He watched this operation, fascinated. "Those pins are close, aren't they? You'll have to be careful when you put another one in. Have you got another one?"

I stopped operations. "If you say another word I'll call the dog in." He started to say something, then shut up.

The new chip was fitted and the decoder panel replaced. I was fully prepared to be proved wrong by a blank screen, but the picture appeared, albeit with the green missing. Fortunately the green output stage is the first one in on the top of the panel, so it was no great task to take voltage readings with the panel in place and wedged open with half a reel of used tape. Collector voltage high, base voltage higher than normal, nothing on the emitter. So in went a new BF337 and the picture looked more normal. As I was putting on the back cover, Mr. Frisby started to get his money out.

"Change out of fifteen quid you said."

"That was for supplying and fitting the chip. Not for the extra transistor, and fitting it."

"Just thought I'd try it on" he smiled. "I called in one of those chaps who advertise in the paper. You know, no call out charge and free estimate. He wanted thirty five quid for a new decoder panel and said that was cheap." So Mr. Frisby parted with half of that and went away quite happily.

#### The Vet's G9

Although we've sold more G8s and G11s, plus KT3s and K30s, than I can remember, we've sold only one G9 so far as I can recall. That was to our local vet, and of course we have to keep on the right side of him and his partners. So when he arrived with the set in the back of his car we assured him that he'd be kept waiting no time at all. His description of the fault (sides coming in and going out, then no picture at all) suggested that it was the trouble common to all G9s – the  $2,200\mu F$  electrolytic on the line scan panel. It did look a bit sick, so we changed it. The no picture condition remained however, and there was a familiar acrid smell . . . Surely not. But it was. The line output transformer was hot to touch, and remained dead with the tripler disconnected.

We had lots of G8 transformers, but not a G9. None of our local friends had one, so all we could do was to order one by phone and wait. The best laid schemes . . . I've since learnt that a new wholesaler has opened up not far away, and that I could have obtained one within the hour, but I didn't think. Isn't that where we came in?

#### Mistaken Identity

I was in this queue of traffic waiting to leave a car park and we didn't seem to be getting very far. I noticed the woman in the car in front looking in her mirror – and not at herself. She seemed to be looking at me.

I saw the driving door open, and a pair of shapely legs swung out. An equally shapely lady followed and came straight back towards me – smiling, I was glad to note.

"Hallo darling. How lovely to see you. Just as pretty as ever" she gushed.

"Evergreen" I admitted. The cars ahead then started to move and off she dashed, calling out something about phoning.

I'd never seen her before and can only think I must have a double. Handsome perhaps, on a very dark night, but pretty?!

# next month in

# TELEVISION

#### SERVICING THE RANK Z718 CHASSIS

The Z718 followed the famed A823 series, being the first Rank chassis to use an in-line gun tube. Large quantities were produced over several years, many being distributed by Comet Radio. Part 1 of a detailed servicing guide.

#### • SATELLITE TV INSTALLATION

Earlier this year Steve Birkill installed a demonstration 4GHz satellite receiving terminal at Sonic Sound Audio Holdings. In describing what this involved, Steve provides much insight into the present possibilities and state of the art.

#### VCR MATTERS

Part 4 of our series on the Philips VR2020 describes the elaborate motor control system – the machine uses five separate motors. Also the article on modifying the Hitachi VT8000 originally scheduled for publication last month.

#### • ROUTINE TV SERVICING

S. Simon outlines basic servicing procedures to adopt when confronted with an ailing ITT hybrid colour receiver (CVC5-CVC9 chassis).

#### • WIDEBAND UHF AERIALS

There are two basic ways of obtaining wide bandwidth with a u.h.f. array – the long Yagi and the stacked bowtie. Roger Bunney discusses their relative performance characteristics.

PLUS ALL THE REGULAR FEATURES

#### ORDER YOUR COPY ON THE FORM BELOW:

(Name of Newsagent)
Please reserve/deliver the August issue of TELEVISION (80p), on sale July 21st, and continue every month until further notice.
NAME
ADDRESS
***************************************

# Colour Portable Follow Up

#### Luke Theodossiou

THE colour portable project which we started in May 1981 has to all accounts proved most successful. Many of the sets have been built, no major difficulties have been experienced by constructors, and the picture and sound quality are comparable with those provided by commercially produced receivers.

#### Line Output Device

The project used up to the moment technology, in particular an interesting line output device - the Mullard BTW58-1500R gate-controlled switch. Whilst this has proved to work well enough in our project, and is certainly reliable, it now seems unlikely that it will be adopted by setmakers. The reasons for this are as follows: (1) The voltage across the device when it is conductive varies with temperature, from about 2V to around 5V. This causes an effective change in the h.t. rail voltage, which in turn results in width and e.h.t. changes. Compensation could be provided in our design by means of feedback to the power supply, but since this is of the mains isolated type a transformer would be required. The extra complexity hardly seems worthwhile, the variations being quite tolerable - though one can see that they would be a bit of a nuisance on a setmaker's production line.

(2) The total power dissipation is greater than with a bipolar transistor. The main factors contributing to this are the higher voltage across the device when "on" and the slower switch-off time. This necessitates the use of a more substantial heatsink, with consequent increase in the board area and cost.

(3) The price of a gate-controlled switch is substantially higher than that of say a BU208A transistor.

The next step in commercial designs is likely to be the use of high-voltage Darlington line output devices. This will eliminate the necessity for a driver transformer.

#### Alternative Line Driver Circuit

The line driver stage in our design can be improved upon. Fig. 1 shows an alternative circuit which has the advantages of lower power consumption and better switching conditions for the GCS. One drawback is that it requires a drive pulse of the opposite polarity to the original circuit. The simplest way of providing this is to use a TDA9513 sync/line oscillator i.c. instead of a TDA9503. These two devices are identical apart from the line pulse output stage. Alternatively a simple single-transistor inverter stage can be used with the TDA9503 – a suitable circuit is shown in Fig. 2.

Now let's consider the circuit shown in Fig. 1. When the output at pin 3 of IC1 is in the high state, the base of the BD675 Darlington transistor is forward biased by R10. The transistor saturates, so that the cathode of the gate-controlled switch SCR1 is at a voltage just above chassis potential. At this point it's gate is at 12V, and gate current flows via the  $0.1\mu F$  capacitor so that SCR1 switches on very fast, minimising losses. Gate current is subsequently maintained via the  $56\Omega$  resistor. When the output at pin 3 of IC1 goes low, the BD675 switches off. SCR1's cathode

is now virtually open-circuit, and the stored charge is diverted via the gate, recharging the  $0.1\mu\text{F}$  capacitor. When this has charged to 12.6V, the BA157 diode switches on, any remaining gate current charging C12. The circuit is now ready for the next drive pulse from IC1, with the  $0.1\mu\text{F}$  capacitor charged to ensure rapid switch on.

This mode of GCS drive is referred to as cathode drive. Another advantage is that it uses fewer components than the circuit we originally adopted.

The 12V supply can be obtained from the signals board, i.e. from the 7812 regulator i.c. The value of R9 must be changed from  $100\Omega$  to  $10\Omega$ .

#### **Modifications**

Now for some simple modifications. First, we suggest increasing the value of R4 on the timebase board to  $1k\Omega$ . This improves the loop filter response. Secondly, some constructors have had trouble with field flyback lines on the screen. This is due to the fact that the field flyback blanking pulses, which are superimposed on the sandcastle pulse, are swamped by the low output impedance at pin 5 of IC1. A scope will reveal this. The solution is to isolate pin 5 of IC1 from the field flyback blanking pulse as shown in Fig. 3.

We have heard of instances of the power supply "cogging". This has been traced to the BR103 thyristor. If the device is obtained from a reputable source no problems should be experienced. If an alternative device is used it must have a switch-off time of  $6\mu$ sec or less. The only suitable substitute we've found is the BRY55S – make sure it's the "S" version, since the ordinary BRY55 will not do. The voltage rating for this device is relatively

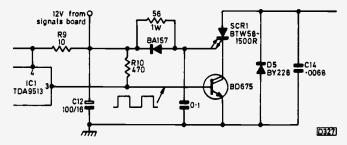


Fig. 1: Alternative drive circuit for the BTW58-1500R line output device.

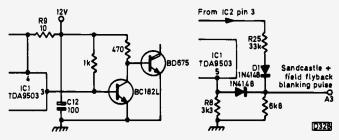


Fig. 2 (left): Inverter stage for use with the TDA9503 line oscillator i.c.

Fig. 3 (right): Field blanking circuit modification.

unimportant: the lowest in the BRY55S series is 30V, which is adequate.

To reduce dissipation in the chopper transistor, a BUX80 can be used in place of the BU326S. To reduce r.f. radiation from the power supply, isolate the transistor from the heatsink using a mica washer and plastic bushes – make sure that a generous amount of heatsink compound is used for optimum thermal efficiency.

Damping the tuner's i.f. output coil provides the broad bandwidth required for the SAWF to perform the necessary bandpass shaping. Unfortunately it also reduces the overall system gain. We now suggest leaving the coil undamped, adjusting the core until the colour burst on the composite video signal is seen just to increase in amplitude. This should provide a good overall response with higher gain.

Some patterning which varies with the brightness and/ or contrast control settings has been observed. It can be eliminated (or at least substantially suppressed) by adding a wire link between the chassis pin of the 7812 i.c. and pin 27 of the TDA3560 i.c. If the problem persists, solder a  $1,000\mu\text{F}$  16V electrolytic between pins 1 and 27 of IC3, on the copper side of the board (do this in addition to fitting the wire link just mentioned).

#### Improved Decoder Chip

Since the start of our project Mullard have announced the availability of the TDA3561 colour decoder i.c. This is pin compatible with the TDA3560 but offers the following improvements:

- (1) The internal peak white limiter is active only when the output exceeds 9.3V. The start of the limiting action is delayed by one line period. This is done to avoid some interference type patterning on the screen during colour to monochrome transitions.
- (2) The brightness control circuit has been modified to provide improved performance.
- (3) The demodulated video signals have been further suppressed when data inputs are selected (this facility is not used on the colour portable).
- (4) There is improved suppression of residual 4.43MHz signal components in the RGB output stages within the i.c.
- (5) Circuit changes have been made in the colour demodulator and burst detector stages to minimise interference.
- (6) High current chrominance output and RGB output stages are used.

We recommend using a TDA3561 in place of a TDA3560 therefore. No circuit modifications are required.

#### Tubes

We understand that JLC Electronics (110 First Avenue, Bush Hill Park, Enfield EN1 1EP) have available supplies of 14, 16 and 20in. pincushion-distortion free tubes.

Finally, we would be interested in any comments from constructors who have either completed the receiver or experienced any problems other than those mentioned above.

# Service Notebook

George Wilding

#### **EHT Lead**

The output lead of an e.h.t. tripler quite often gets damaged by coming into contact with a hot component or cutting edge. A repair is sometimes possible by cutting the lead to expose the minimum of wire, then soldering it up and covering with small sections of large diameter e.h.t. sleeving, but the end result rarely looks professional. The other day we found the ideal answer to the problem – use of the two-piece plastic fitting from a discarded Grundig-type tripler. This fitting covers the small current-limiting resistor just before the cap connector. These two-piece fittings are used on some other types of tripler, and are worth putting aside when the tripler itself has to be discarded.

#### Thorn 1590 Chassis

After about ten minutes the picture on this monochrome portable (Thorn 1590 chassis) would start to roll. The setting of the field hold control was already well past the central position, so it wasn't possible to lock the picture by turning the control further. It seemed that some slight thermal change was affecting the field oscillator's time-constant, and as the two transistors were suspect these were replaced. The symptoms remained the same, so we decided to replace the only reasonably high-value resistor (R79,  $120k\Omega$ , in series with the field hold control) in the

time-constant circuit – it's high-value carbon resistors that most often increase in value. This brought the locking point to about the centre of the control's track, and it was then possible to roll the picture in either direction. The picture would remain locked whilst left on any one channel, but on changing channel the picture would again start rolling – again lockable by means of the hold control. It seemed that although the sync pulse train was reaching the oscillator it was not able to lock the oscillator after a signal interruption. Attention was turned to the sync separator circuit therefore. The first suspect here was the high-value base bias resistor R41  $(3.3 \text{M}\Omega)$  – the specified 0.25 V was not present at the base of the transistor. The resistor was within tolerance however, so the transistor itself was replaced. This restored normal sync stability.

#### Philips G11 Chassis

After a few intermittent crackles and breaks in the sound there was complete silence from the speaker of a Pye colour set fitted with the G11 chassis. The first thing we noticed was a thin wisp of smoke coming from C43, the 470 µF electrolytic which provides the base drive for the "upper" transistor in the output stage. This electrolytic links the collector of the lower BD131 transistor to the base of the upper one, and as the voltage across it is normally only about 1V the lower transistor was the prime suspect. A meter check revealed that it was shortcircuit collector-to-emitter. To be on the safe side we decided to replace both transistors, but on switching on again there was still no output from the speaker. This was simply due to the two  $1\Omega$  resistors R49/51 between the two transistors having burnt out when the lower one went short-circuit.

# VCR Servicing

Part 10 Mike Phelan

OUR subject this month is chrominance circuit faults. Let's first recap briefly on how the system works. Fig. 46 shows in simplified block diagram form the chroma circuits in the record and playback modes. Remember that we are not dealing with a PAL decoder, and that although you'll find stages with similar names, e.g. a 4.43MHz crystal oscillator and burst gates, they are present for quite different reasons. The main purpose of the circuit is to carry out frequency conversion of the chroma signal from 4.43MHz to 626.9kHz on record, and the reverse on playback. The box labelled 5.06MHz carrier generator contains the bulk of the circuitry. Note that although we show one frequency leaving the converter, the signal at this point consists of a mixture of four carriers (at least!), the following filter selecting the wanted signal.

#### No Colour

To get back to fault finding, the most common symptom is no colour – on playback, record or both. Usually on both, as most of the circuitry is common to both modes. It's useful to have a prerecorded tape of colour bars to give a recognisable signal on the scope – chroma from a moving picture can look very much like noise. Don't bother to look for colour faults without a scope – it's an absolute waste of time.

We can split the faults into two categories, those occurring in the chroma signal handling stages and those that cause the 5.06MHz carrier to be either absent, unlocked or of incorrect frequency. The latter type of fault will result in the colour-killer operating on playback, as will any interruption in the signal path up to the point where the 4.43MHz burst is gated out.

The first thing to do is to operate the switch (see Fig. 47) at the back of the machine – note that this switch is present only on earlier VHS machines. Switch from auto to colour and then to black-and-white while watching the picture closely. Switching to colour overrides the colourkiller, and may produce some sort of colour - if it gives perfect chroma, the fault is almost certainly in the killer circuit itself. Usually however there'll be either no chroma or unlocked colour - as if the TV set's decoder is faulty. Unlocked colour will mean a fault in the carrier generator circuitry. No chroma at all could mean the same thing - it depends on the receiver's tolerance to variations in the frequency of the colour signal. If you repair enough machines to have a permanent monitor in use, fit a switch on it to override the colour-killer: doing this as well as overriding the VCR's killer will produce a colour display even if the carrier is at the wrong frequency or unlocked.

If you cannot get any colour by operating the switch at the rear of the machine, watch for the change in definition as the luminance filter is switched by the killer, and note between which two switch positions this occurs. This shows whether the killer is in operation when the switch is in the auto position. Fig. 47 makes the point.

If you find that the killer is not operating (i.e. not kill-

ing) in the auto position, this proves that the 5.06MHz carrier is present and locked and that 4.43MHz chroma is reaching the burst gate. The fault lies between transistor X206 in the chroma channel (see Fig. 31) and the luminance-chroma mixer in IC5, the cause often being that the AN608 amplifier i.c. (IC203) is defective.

If the killer is operating and there's no chroma in any of the switch positions, the fault could be in any part of the circuit preceding X206 – including the carrier circuitry of course.

#### Checking the Converter

A good place at which to start testing is the converter stage - refer to Fig. 46(b). In the machine under discussion, this is in IC202 (AN305) on the Y-C (bottom) board. IC202 contains various things, but the chroma signal input to the converter, the 5.06MHz carrier input and the output should be present at pins 3, 5 and 7 respectively (see Fig. 31 in Part 6). You'll probably find that there's either something present on all three pins, something present on pin 5 only or something on pin 3 only. There is a fourth possibility, namely a distorted and obviously clipped output at pin 7. Before reaching for a soldering iron and a spare AN305, check the amplitude of the signal at pin 3 (or TP203). If this is much more than 300mV peak-to-peak, the a.c.c. circuit in the i.c. is not working. The converter will work normally only with correct amplitude signal and carrier inputs - too much of either and the output becomes severely distorted.

So why might there be no a.c.c. action? The next check to make is at pin 15 of the i.c. – the input to the burst gate in the i.c. There should be a chroma signal of about 0.7V peak-to-peak at this point. Note that this burst gate is used solely to operate the a.c.c. system – there's another burst gate to feed the burst to the a.p.c. detector on playback, and a third one to operate the record colour-killer (the latter two use discrete circuitry). All three burst gates receive a delayed line sync pulse from X219/X220 for switching. This pulse can be seen at TP216, and of course if there's no line sync pulse input from the servo board (check at TP213) there'll be no burst gating.

#### The AFC and APC Loops

This problem will show up as an unlocked carrier however, due to the 2.5MHz voltage-controlled oscillator in IC208 (a.f.c. loop) having no control input. Any other 5.06MHz subcarrier frequency problems that prevent the converted signal containing a 4.43MHz component and thus passing through the following bandpass filter will produce the same effect.

Lack of signal input to the converter at pin 3 should not give headaches, nor should lack of carrier input at pin 5. Remember how the 5.06MHz carrier is produced? To recap briefly, on record a 2.5MHz voltage-controlled oscillator is locked to the line sync pulses, its output, after division by four, giving a 625kHz signal which is mixed with the output from a 4.435MHz crystal oscillator (see

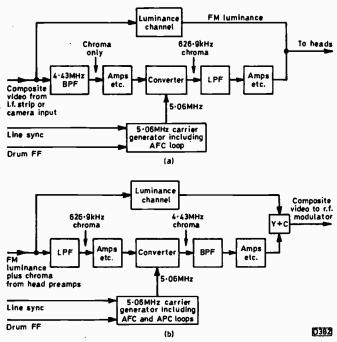


Fig. 46: Block diagrams showing the chroma channel in the record (a) and playback (b) modes. In the record mode, the 5·06MHz carrier is produced by mixing the outputs from a 4·435MHz crystal oscillator and a 2·5MHz oscillator in an a.f.c. loop. Additional circuitry is used in the playback mode — the 4·435MHz oscillator is then contained within an a.p.c. loop, which compares the phase of the off-tape burst signal with the output from a second crystal oscillator working at 4·433619MHz.

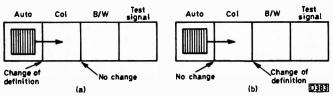


Fig. 47: (a) Killer in operation. (b) Killer not in operation - chroma reaching burst gate.

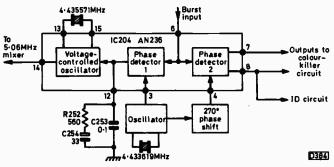


Fig. 48: Block diagram of the a.p.c. loop used on playback. The ID output corrects phase errors greater than 90°.

Fig. 29) – this crystal oscillator is free-running on record. The sum of these two signals is the 5.06MHz carrier. On playback all this happens – and more too (Fig. 31). This time the crystal oscillator is voltage-controlled by means of a phase-locked loop which compares the phase of the up-converted off-tape burst with the output from a free-running 4.433619MHz crystal oscillator (see Fig. 48). The phase detector used in this loop will not work if the phase error is greater than 90°, so a second phase detector, fed with a phase-shifted (270°) reference signal, is used to produce an output (the ID pulse) when the error exceeds 90°. This output momentarily inverts the 625kHz

signal to put things right.

The extra bit that operates on playback only is referred to as the a.p.c. loop, the 2.5MHz oscillator and its control system being called the a.f.c. loop. So a fault in the a.p.c. loop will affect playback only. Such a fault will probably produce running colour when the killer is overridden, because the 5.06MHz carrier will be present but not phase locked. In this event the first thing to do is to ensure that the 4.433619MHz oscillator is actually running. If not, the prime suspect is the crystal. If this oscillator is o.k. and its output is reaching pins 3 and 4 of IC204 (AN236), check for the presence of the burst at pin 6 of this i.c. If this is missing, look around the burst gate transistor X205, ensuring that both the chroma signal and a delayed line sync gating pulse are arriving at its base. Maybe all these things will prove to be in order but IC204 will be running hot (it gets fairly warm in normal operation). Replacing IC204 will then solve things.

There's another little problem that sometimes occurs here. The machine records o.k., but on playback the chroma appears to change phase every ten lines or so (best seen on colour bars). If you look at Fig. 48, the purpose of the three components connected to pin 12 of IC204 should be apparent – this is the sort of network that appears in most TV receiver flywheel line sync circuits and also in decoder reference oscillator control loops. It is of course a time-constant network, and if the electrolytic C254 goes open-circuit we get the fault symptom just described – because there's a ripple on the voltage that controls the 4.435571MHz crystal oscillator on playback.

Faults that affect the 5.06MHz carrier on both record and playback fall into two main categories - failure of the 4.435571MHz crystal oscillator or faults in the a.f.c. loop (not to be confused with the tuning a.f.c., which is a different kettle of fish altogether). Most of this circuitry is in IC207 and IC208. The crystal oscillator itself is in IC204, which as mentioned before can run hot and fail, as can the 4.435571MHz crystal. Note the frequency: we have on occasion found that someone has put a standard crystal in this position. Adjustments to either of the crystal oscillators call for a frequency counter for best results. The MN6061A i.c. (IC207) rarely fails, but the mixer in IC208 can pack up - check the inputs at pins 14 and 15 and the output at pin 12, and don't forget that if either the 2.5MHz oscillator (producing the 625kHz signal) or the 4.433571MHz oscillator is far off frequency there'll be an output at pin 12 but it won't get any further than the following 5.06MHz bandpass filter (BPF203) if there's no 5.06MHz component. BPF203 has been known to go open-circuit, but remember that filters have an insertion loss: there will be only about 0.15V of carrier at the output (TP219) therefore.

Another fairly common fault is unlocked colour caused by lack of line sync pulses (TP213). This leads us to the sync separator on the servo board, and you'll probably find that this would work if it had any video going into it. As it probably hasn't, go back to the Y-C board where the emitter-follower transistor X7 is likely to be opencircuit.

#### Crosstalk Cancelling System

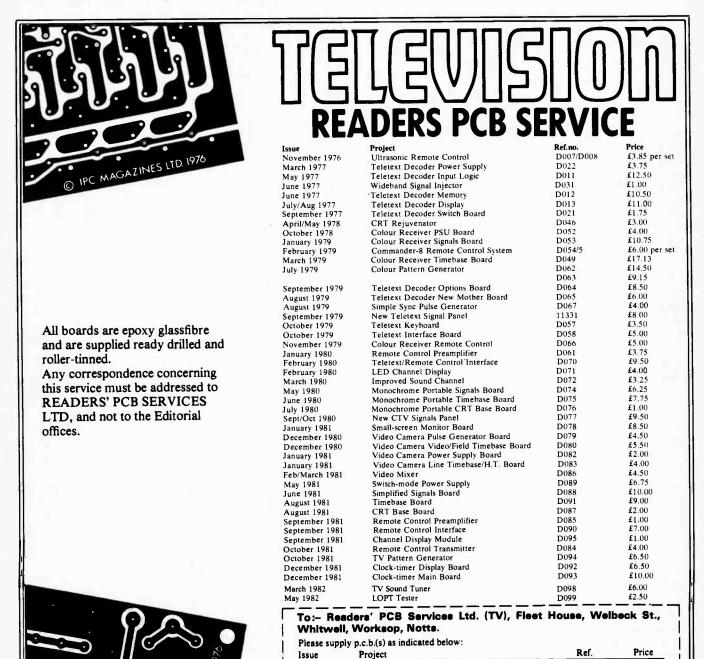
Finally, faults affecting the crosstalk cancelling system. If the machine replays its own recordings with noisy chroma and won't play a prerecorded tape in colour, check for the drum flip-flop signal at the collector of

X216. If this is absent there'll be nothing to tell the MN6061A i.c. to phase shift the carrier on alternate fields. As a result the machine will replay only its own recordings, and these will be replayed without any crosstalk compensation. A similar effect occurs when the video head connections are reversed, i.e. the channel A leads are connected to the channel B head – yes, it happens!

#### Other Machines and Systems

That more or less sums up the approach required for colour fault finding. The colour system used on other VHS machines is similar – in later machines there are fewer i.c.s. As the V2000 system is being covered in these

pages by Brian Dempster, all there is left to do is to mention the Betamax system briefly. This differs in a few respects, mainly in the frequencies used. The down-converted chroma is at 688kHz, so the carrier is at 5·12MHz instead of 5·06MHz. Instead of line-by-line phase shifts on alternate tracks, crosstalk elimination is carried out by using slightly different carrier frequencies on each track. There are still two crystal oscillators, but the output from the a.f.c. loop is at 44 instead of 40 times the line frequency while the other input to the 5·12MHz mixer is at 4·433619MHz. A pilot burst derived from this signal is added during record and used instead of the original, swinging PAL burst: it's removed at the end of the playback process.



NAME\_\_\_\_ ADDRESS

Prices include VAT and post and packing. Remittance with order please.

# Thorn's Stereo TVs

THE latest stage in the development of the Thorn TX chassis is a range of models featuring stereo sound. As Thorn put it, the sound side has long been the Cinderella of TV receiver performance, whilst stereo has become the accepted way of listening to audio signal sources. You might wonder why stereo sound should be included in a TV set when there are no UK TV transmissions with stereo sound - nor any plans at present to start stereo transmissions. There are several answers to this. The need to be able to offer sets for sale in export markets for a start, then the fact that the average life of a modern set is now assumed to be 9-12 years - and we shall almost certainly have stereo sound with our TV transmissions within the next decade. Of more immediate relevance is the introduction of VCRs featuring stereo sound and the fact that stereo sound will be available with the various video disc systems.

Much of the prerecorded material on tape and discs—feature films and so on—is without stereo sound of course. For the present, that is: it seems that much of the material is being reprocessed with stereo sound tracks, something that's not as difficult to do as it might initially appear. You can achieve a great deal with switching and mixing, using sophisticated audio processing equipment.

So Thorn's view is that with domestic audio equipment now all of the stereo variety it won't be long before viewers come to expect the sound from their TV sets to be in stereo as well: now is the time, Thorn feel, to take the plunge and offer stereo TV sets to the public.

They've certainly put a lot of effort into ensuring that the product will be acceptable to the viewing public. Consumer research has been undertaken of course, and on the technical side the aim has been to provide an appropriate "audio package" – appropriate output power and performance, the sort of tone/balance control arrangements users of audio equipment have become used to, and in particular simplified operation (there is no need

for mechanical switching or plugging/unplugging to get things right). Thorn refer to this as the "consumer friendly approach": it's felt that there's no point in confusing the public with a bewildering array of switches, knobs and sockets. The sets in fact detect the type of input being applied, and by means of electronic switching adjust themselves to suit. A synthetic stereo system which Thorn call Supersound is also incorporated – more about this later.

The new range is based on the existing TX9 and TX10 chassis, and there are both manual and remote control versions – the latter include teletext. There are two DIN sockets at the rear to take stereo inputs, at a.f., from a VCR and a disc player – appropriate leads will be supplied with Thorn video products. The channel seven and eight selector positions are dedicated to disc and VCR use respectively.

Let's now see what's used for stereo and Supersound in the new Thorn sets. Stereo versions of the TX10 chassis use the 1550 series board which includes a stereo output stage: stereo versions of the TX9 chassis use the 1044 series board. In both cases the audio output is provided by a single Toshiba TA7227 i.c., which can be driven in either the stereo or mono mode depending on the position of the input plug/socket. In the TX10 chassis the i.c. delivers some 5W per channel, operating from a 22V line: in the TX9 it delivers some 4W per channel, operating from an 18V rail. The performance achieved with the TX10 chassis is as follows: power output 5.2W r.m.s. per channel for one per cent total harmonic distortion at 1kHz; 20W r.m.s. total music power at ten per cent THD; frequency response at 1W 50Hz-20kHz ± 1dB. The TA7227 features both current and short-circuit protection. It's a robust device, whose reliability has been proved by its use in car audio equipment.

An additional stereo audio processing panel, type PC1072, is used in both chassis and provides the follow-

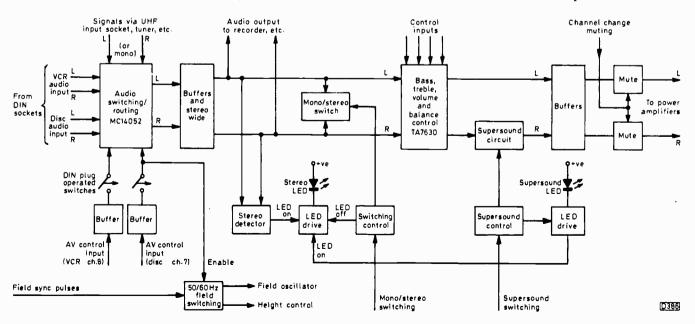


Fig. 1: Block diagram of the circuitry on the stereo audio processing panel.

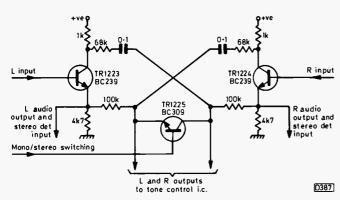


Fig. 2: Stereo wide cross-coupling.

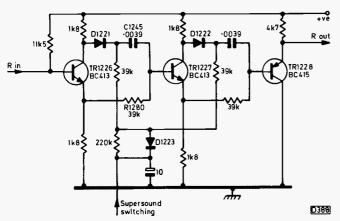


Fig. 3: Method of obtaining synthetic stereo.

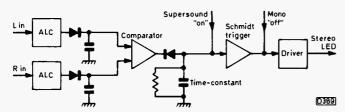


Fig. 4: Stereo sensing system.

ing features: bass, treble, volume and balance control; the audio signal routing and switching; "stereo wide"; mono/stereo switching; synthesized stereo, which is selectable with all input sources; automatic stereo indication; and 50Hz/60Hz field rate switching on the disc channel for playing NTSC discs. Fig. 1 shows a block diagram of the circuitry on the panel.

D.C. bass, treble, balance and volume controls are used to enable remote control to be applied, all these actions being carried out within a single Toshiba TA7630 i.c. The volume control range is 70dB, treble -18dB to +12dB, bass -15dB to +11dB, balance +3dB to -70dB.

Plugging a stereo audio input into one of the two DIN sockets at the rear closes a switch that gives the signal priority, on the appropriate channel, over any sound signal coming in via the aerial socket. Timebase AV switching is carried out simultaneously. The logic system ensures that when a VCR is connected to the receiver conventionally monophonic sound will be obtained; when the same VCR is linked via the DIN socket then this source, with the appropriate channel selected, will be reproduced in stereo. This switching/routing is carried out by an MC14052 i.c. There's a dual input from the i.f. strip to cater for future off-air stereo signals.

There have been suggestions that the impact of stereo TV would be reduced because of the inevitable close

spacing of the loudspeakers at each side of the screen. Subjective tests have shown that some benefit is obtained by incorporating a modest amount of phase-reversed interchannel cross-coupling – the "stereo wide" feature. The relevant circuitry is shown in Fig. 2, where it will be seen that a couple of emitter-followers (TR1223/4) also provide cross-coupled, phase-reversed outputs from their collectors. A switching transistor (TR1225) is connected across the outputs to give monophonic operation.

The synthesized stereo "Supersound" is more effective than we expected it would be. The principle used is to derive two separate outputs from a monophonic source, a frequency-dependent time delay being applied to one output. As Thorn say, this is certainly capable of providing an extra dimension to the sound, particularly when a significant complex or reverberent element is present. The Supersound circuit is under the control of a user switch.

The Supersound circuit is shown in Fig. 3 – it's in the right-hand channel, the signal being subject to two frequency-dependent phase delays when the circuit is in operation. The combination of these delays produces a 180° phase shift at about 1kHz, rising to a 360° phase shift as the frequency increases. This is equivalent to introducing a time delay in the right-hand channel, with the delay varying over the audio bandwidth. Since the delay varies continuously with frequency, the audio image moves.

Transistors TR1226/7 control the phase shifting. The equal amplitude but opposite phase outputs at the emitter and collector of each stage are summed via RC networks – R1280/C1245 in the first stage. The capacitor has a high impedance at l.f., so the output is taken from the emitter with no phase change. At h.f. the capacitor has a low impedance and the anti-phase output is taken from the collector. The Supersound effect is cancelled by biasing diodes D1221/2/3 off.

What you listen to of course is the loudspeakers, and care is required with these. With a fair amount of audio power being delivered at each side of the tube, purity problems could arise at the resonant frequency of the shadowmask. Thorn use a pair of 7W elliptical speakers which have been specially developed by Goodmans for use in these sets. Care is obviously also required with the mounting and acoustics.

Thorn felt that a LED stereo indicator was a desirable feature. The problem here is that with no off-air signals there's no pilot tone - a convenient indication of the presence of a stereo signal. A stereo signal sensing circuit was therefore devised (see Fig. 4), using a TL084 quad operational amplifier i.c. Two of the operational amplifiers are used as automatic level control (ALC) amplifiers to equalize the amplitudes of the left- and right-hand signals. The outputs are rectified and fed to an operational amplifier comparator which detects phase differences between the equalised signals and thus the presence of a stereo source. The comparator's output is detected by a circuit having a fast attack and slow decay, so that temporary centre-stage activity etc. does not cause the indicator to flash on and off. The fourth operational amplifier is used as a Schmidt trigger to provide a degree of system hysteresis. Selection of Supersound automatically biases the Schmidt trigger to force the stereo indicator on there is a Supersound indicator as well to show that this sytem is in use.

The JVC VHD disc system has been arranged so that the players can accept and replay either PAL or NTSC discs. The problem remains that an NTSC disc will deliver signals with a 60Hz field frequency (the line frequency difference is small enough to be catered for by the flywheel line sync system). Since manual adjustment of the field hold and height controls would be tiresome, circuitry is incorporated to enable the sets to adjust automatically.

The circuit used is based on an NE555 timer i.c. which operates as a retriggerable monostable when fed with field sync pulses (see Fig. 5). The monostable's time-constant is such that with an input pulse train at a frequency of above about 55Hz the monostable remains permanently latched. Sync pulses at a lower repetition frequency allow the monostable to reset itself before the next edge arrives to trigger it. As a result the monostable's output is either permanently latched high (60Hz) or consists of a rectangular waveform with a 50Hz repetition frequency. The difference is detected by a diode/capacitor combination whose output drives transistors that in turn adjust the field oscillator's free-running frequency and the height.

The remote control system has to be able to provide all the audio controls in addition to the picture controls and teletext selection. This is beyond the capability of the existing sets of remote control chips, so an 8048 microcomputer i.c. with in-house programming has been brought into use. The processing power of the 8048 is also used to operate "bar-graph" indicators that show the state of the treble, bass and balance controls. In order that these indicators should not distract from the picture, they are illuminated only when the control system is in

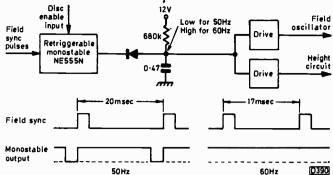


Fig. 5: 50/60Hz field switching.

the audio mode. This arrangement provides a ready indication therefore of the mode engaged, preventing user confusion with the buttons and their operation. The volume and balance controls operate in all modes.

The 8048 chip is used with two simple interfacing i.c.s to extend the capability of the existing Mullard remote control chips. The i.c.s, bar-graph LEDs and associated components are mounted on two back-to-back boards (PC1073/4) at the rear of the left-hand side facia moulding, allowing the LEDs to show through. The whole assembly can be loaded into the cabinet moulding from the front. Thorn comment that the use of the microcomputer i.c. allowed this compact module to be developed in a short time and with a minimum component count. The programme masked into the 8048 is entitled ERIC – Extended Remote I-bus Converter.

# Routine TV Receiver Tests: GEC C2110 Series CTVs

S. Simon

The GEC C2110 series presents us with quite a contrast to the hybrids, being the first solid-state colour chassis from GEC. The circuitry is reasonably straightforward, with a BU108/BU208 transistor line output stage, thyristor regulated h.t. supply and considerable use of i.c.s in the small-signal stages. These sets have their own characteristics however, some endearing and some not. Since the purpose of this series of articles is essentially the initial handling of sets as they come in for repair, we cannot go into the more obscure of the occasional horrid problems that arise. We will however touch upon the more common faults, within the confines of our own experience that is. Note that the tube's heaters are this time supplied from a winding on the line output transformer.

#### **Fuses**

After removing the rear cover the first thing to observe is the position of the mains fuse – on the top left of the main frame. It's a 3·15A anti-surge type. If you find it open-circuit with no apparent cause, its contact with the clip is suspect: a poor contact is sufficient to produce enough heat to melt the fuse internally. When a fuse is replaced, clean and retension the clips to avoid further trouble.

Another thing to note is that there may be a "snub-

ber" network behind the fuse – an  $0.22\mu$ F 350V a.c. capacitor (C58) in series with a 270 $\Omega$  resistor (R69) to chassis. This network is not shown on all circuit diagrams: it was added to protect the thyristor.

The degaussing circuit has its own fuse FS2 (5A, later changed to 2A) on its own little board, on which the  $0.22\mu$ F mains filter capacitor C751 is also mounted. So if C751 goes short-circuit, FS2 will be found blown.

Returning to the 3.15A fuse FS1, if this has blown its appearance will (as usual) give a clue to the cause. If it's severely blackened, the cause is not far away – either the snubber capacitor or the BT106 thyristor, which is on the bottom centre power unit. Check with an ohmmeter to see whether there is a short between the body (anode) and the legs (the long one is the cathode). If it doesn't appear to be short-circuit, take a look at the condition of the two large electrolytics towards the front of the panel. These can cause all sorts of trouble, and it's not a nice job getting rid of all traces of electrolyte from under the components and the multi-pin sockets.

If the fuse is not blackened to any extent, it's more likely that the short-circuit is in the line output stage.

#### Over to the Line Output Stage

This is on the right side (lower) and some caution is

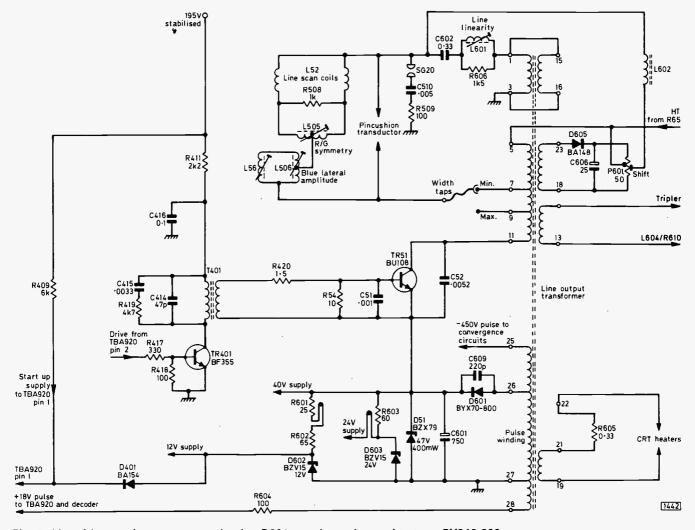


Fig. 1: Line driver and output stage circuits. D601 was later changed to type BY210-800.

required in order to save a lot of time. The BU208 (originally BU108) line output transistor is liable to go shortcircuit and if it does this is not the end of the story. It's a fairly simple matter to expose the transistor by removing the cover plate. The transistor can then be isolated by removing its collector lead. Test it for leaks with the black probe to its collector - there should be no reading. If there is a reading, the transistor should be replaced together with the small 47V zener diode D51 which is wired between its emitter and chassis. Any short through the transistor will spell doom for the zener diode, which is what it's there for (to stop the transistor's emitter voltage rising above 47V). A point to note is that the original cause of the trouble could be that the flyback tuning capacitor C52  $(0.0052\mu F)$  has gone open-circuit. This will certainly kill the diode, and probably the transistor as well. The transistor could just as well have gone shortcircuit on its own account however.

If the transistor is not at fault, check between its emitter and chassis, disconnecting the zener diode to prove whether this is responsible or not, since it's quite likely that the 40V rectifier diode D601 (BYX70) on the board near the line output transformer is short-circuit. Its reservoir capacitor C601 (750 $\mu$ F), the fairly large electrolytic on the rear edge, is also suspect.

It's common in these sets to have a minor burn up on the top of the line output transformer housing where there are two small  $1M\Omega$  resistors (R607/8). These change value and in doing so hasten their own demise

without causing too much trouble. As they fall in value, so the tube's first anode supply falls. Sometimes they stay intact long enough to cause a bit of a burn up (and maybe a blown fuse), but this is not common.

Talking about tube supplies, we should mention the habit of R701 ( $180k\Omega$ ) going high in value. This results in a dark picture since the voltage at the tube's grids is reduced. R701 is situated on the front left of the bottom centre power supply board. Brightness problems are not uncommon on these sets, and the cause of reduced brightness could be in the first anode supply network: check R506 ( $560k\Omega$ ) on the convergence panel in earlier models, or R616 (same value as it replaced R506) on the same panel as R506/7 in later models. In the event of excessive brightness, check R507 ( $300k\Omega$ ) on the convergence panel.

#### The Field Timebase

A major trouble spot is the field timebase, which is on the upper right panel. There are two npn output transistors on separate heatsinks inverted at the front end, and it's here that the causes of inadequate field scan, bottom cramping etc. will probably be found. Power transistors such as the BD203 or TIP31 are suitable replacements for the ON447. The resistors in the emitter circuits of the output transistors (R466, R467, R469 and in later versions R474) should also be checked, while the mid-point voltage preset (P454) requires careful setting (for 23.5V

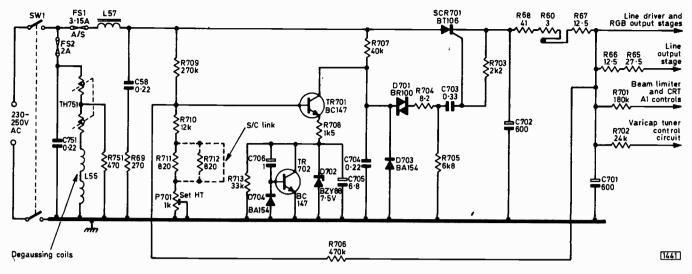


Fig. 2: Power supply circuit. In later versions R714 (270 $k\Omega$ ) is added in parallel with R710.

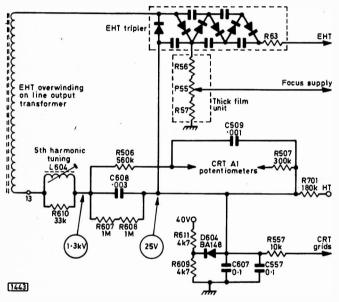


Fig. 3: Tripler, focus, c.r.t. first anode supply and beam limiter circuits.

at the emitter of TR454).

Excessive scan should direct attention to the field charging capacitors C457 (47 $\mu$ F) and C458 (22 $\mu$ F) which can lose capacitance. In the event of field hold problems check C452 (4.7 $\mu$ F).

#### **Around the Line Timebase**

There are two fusible (sprung) resistors on the line output transformer housing. One (R601) is for the 12V supply and the other (R603) for the 24V supply. Either can spring open for no apparent reason, but if they do overheat check the associated zener diode (D602 and D603 respectively) before looking elsewhere. Whilst the 24V line feeds the audio output chip only, the 12V supply feeds the small-signal stages and the TBA920 sync separator/line oscillator chip. The latter obviously requires a start-up supply, which comes from the h.t. line via R409 (6k $\Omega$ ). These two items are on the centre right side panel, along with the line driver stage. The BF355 transistor used in this stage is a possible trouble spot, and attention should be paid to it and its h.t. feed resistor R411  $(2.2k\Omega)$  in the event of the no results symptom where the h.t. supply is present. Whilst we're in this neck

of the woods, line sync problems should be dealt with by replacing the TBA920, whilst striations on the left-hand side could well cause head-scratching if you don't know that C414 (47pF) across the primary winding of the line driver transformer can be responsible.

A quick idea of the state of things can be gauged from the condition of the thermal resistor R60 on the top of the frame with the other droppers. If it has sprung open, it's a pretty safe bet that some sort of short is present on the h.t. line and that it's something to do with the line output stage. Don't quote us on this however, since when it happens to you it'll probably be for some other reason...

#### Fault Round Up

The SN76013ND-07 audio chip is fairly reliable. The reason why these chips give a lot of trouble in some audio units but not here is because of the supply voltage. In these sets the voltage is 24V and the chip runs fairly cool: in an audio unit the voltage is more towards 30V and the audio is generally run at a higher level. The usual cause of distortion is the 24V zener diode D603.

The colour decoder is pretty reliable apart from very occasional chip failure. The real villains here are the small preset controls which tend to become intermittent, either at the wiper or at one end of the track. Before delving too deeply, check their operation with a meter, ensuring that they are returned to their original settings (mark them) once passed o.k. Most colour defects originate around the RGB output transistors and are easy to trace by checking and comparing the voltages in the three stages – these are identical apart from the drive controls incorporated in the red and green stages only.

The tuner unit is of the varicap type, the tuning voltage being derived from the h.t. line via R702 ( $24k\Omega$ ) on the power supply unit. If you can't tune in, check this resistor first.

We're back where we started then, at the power supply. The h.t. should be set (P701) for 186V at the junction of R58/59 or R66/67 (earlier or later power supplies respectively). In the event of low/high h.t., check the values of R706 and R709. Low h.t. can also be caused by D702 or C705 being leaky. Picture jitter is sometimes a problem. Try replacing the trigger diac D701 first (ITT V413M or RCA 17000 are recommended types). If this fails to improve matters, replace the thyristor.

## Long-distance Television

#### Roger Bunney

THERE was a wide selection of long-distance TV reception of all types during April. With the approach of the Sporadic E season, there's been an increase in the number of short-duration receptions, European signals being noted on most Band I channels. Tropospheric conditions have been similarly active, following on from the good openings in March. F2 and TE signals have also been received at times. It's been interesting here at Romsey (Hants) to monitor the early evening period from 1700-1900BST: TE video information has been present most evenings on ch. E2, arriving from the south, generally weak but at times rising to give recognisable pictures. The signals are certainly height conscious, and I suspect restricted to along the south coast: a signal present at 52ft cannot be resolved with an aerial at 30ft:

30/3/82 TSS (USSR) ch. R1, 2; TVP (Poland) R1, 2.

The log for April is as follows. First SpE reception.

31/3/82 TSS R1, 2; CST (Czechoslovakia) R1.

4/4/82 SR (Sweden) E2, 3, 4.

10/4/82 SR E2, 3, 4; NRK (Norway) E2, 3, 4.

11/4/82 TSS R1, 2; RAI (Italy) IA.

23/4/82 SR and NRK E2 and 3.

1/5/82 TVP R1.

TE/F2 loggings were as follows:

31/3/82 ZTV (Zimbabwe) E2; GBC (Ghana) E2. Both

1/4/82 ZTV E2 (F2 with PM5544 pattern); GBC E2 (TE); Dubai E2 (F2).

5/4/82 ZTV E2 – very strong PM5544 pattern via F2.

6/4/82 Similar to 5/4/82.

9/4/82 GBC E2 (TE).

10/4/82 Dubai E2 (programme material, very strong, via F2); TE signals from ZTV and GBC on ch.

12/4/82 ZTV and GBC E2 (TE).

13/4/82 GBC E2 (TE).

16/4/82 GBC and ZTV E2 (TE).

18/4/82 As 16/4/82.

23/4/82 ZTV E2 (TE).

A sustained high-pressure system gave tropospheric reception during much of the month. Conditions were not as good as they can be, but were nevertheless good enough to enable W. German u.h.f. stations to be received in the Midlands on some days. The first period of tropospheric reception extended from the openings of late March, the best days perhaps being the 5/6th and the 17/18/19th of April. DR (Denmark) was received on the 18th, in Band III.


There was particularly marked MS (meteor shower) activity on the 7th. Cyril Willis noted RTVE (Spain) using a new identification – "TVE" rotating on a "roundabout".

My thanks to the following who contributed to the log and sent comments this month: Cyril Willis (Cambridge), Arthur Milliken (Wigan), Mark Baldwin (Canterbury), Garry Smith (Derby), Hugh Cocks (Sussex), Reg Roper (Torpoint), D. Moller (Eastbourne), Roger Hazelden (Bishops Stortford) and Ryn Muntjewerff (Holland).

Good F2 conditions have continued in Australia. Anthony Mann reports signals as high as 55·42MHz – a Japanese f.m. link – on some days in late March, also ch. R2 vision. April 4th was particularly good, with TDF (France) ch. F2 audio (41·25MHz). Robert Copeman (Melbourne) received strong signals from Lanchow (China) and Vladivostok (USSR) on ch. R1 on the same date. A reader in Dhahran (Saudi Arabia) reports reception of an unlisted Iranian ch. E21 transmitter, using the Fubk test pattern and a colour pattern with a broad horizontal band of colours (four) at the bottom.

#### 4GHz Satellite Terminal

Work is continuing on the development of a home constructed satellite TV receiver for the 3.7-4.2GHz spectrum, in which signals can be received on three Russian channels - one relatively strong. The terminal illustrated last month works, but with insufficient gain in the aerial system to resolve signals. I'm now awaiting the arrival of a larger dish. A fellow enthusiast has got the basic system shown working with a 6ft dish, and reports excellent results - using a Chapparel horn feeding directly into the mixer/i.f. amplifier arrangement described. The low i.f. (70MHz) with single conversion from 4GHz has resulted in a selectivity/image problem however. As a result, a design with an initial i.f. at u.h.f. and a second conversion to a lower i.f. is being tested. As soon as a basic design giving reliable results is achieved, information will be given - including sources of supply. A two metre dish with supporting structure is available from Harrison Brothers of 22 Milton Road, Westcliffe-on-Sea, Essex - send s.a.e.



Six foot/two metre dish aerial of petal construction – available from Harrison Brothers (see text).

with enquiries, and note that they do not have electronics items available at present.

During April I visited the CAI Exhibition at the IBA's Brompton Road headquarters. One of the most striking features was a bank of SECAM monitors displaying noise-free colour signals from the Russian Gorizont satellite, the 3-8GHz signals being picked up by a 6ft dish atop the building. Tuning to other channels revealed two weaker Russian TV signals. The equipment is understood to be available from Megasat Ltd. of 8 Poland Street, London W1 – send s.a.e. with enquiries and note that the prices for complete terminals run to several thousand pounds.

#### **New EBU Listings**

Portugal: Valencia do Douro RTP-1 ch. E4, 35W horizontal – a possible via SpE.

Syria: Nabi-Saleh SRT-1 ch. E3, 180kW e.r.p. horizontal – this one has already been received in W. Europe.

#### Channel E1

At the end of my account of the history and demise of the American ch. A1 last month I raised the question as to whatever happened to the European ch. E1? Mr. R. Gressmann of the EBU, Brussels, has kindly provided the answer. The spectrum that had been allocated for TV broadcasting at the Atlantic City ITU Conference in 1947 was 41-68MHz. The first European TV channel plan was agreed at the Stockholm ITU Conference in 1952. At that time there were only twelve W. European transmitters in operation - one French transmitter was using a 441-line standard. Only three 7MHz bandwidth channels could be accommodated in the 41-68MHz spectrum, and these were defined as 47-54, 54-61 and 61-68MHz. This left the spectrum 41-47MHz unoccupied, though assignments were made for three Yugoslavian stations in this spectrum. As far as is known no system B transmitter has ever operated in this part of the spectrum, and the plan following the 1961 Stockholm Conference deleted any mention of it. It's assumed that setmakers had regarded this unused part of the spectrum as channel 1, hence to this day we start at ch. E2 in W. Europe. Not quite such a lengthy saga as the story of ch. A1, but our thanks nevertheless to Mr. Gressmann for clearing up the mystery.

#### From our Correspondents . . .

Roger Hazeldon (Bishops Stortford, Herts) was very successful in both Band III and at u.h.f. during the recent good tropospheric conditions. He had noise-free colour from Holland and Belgium, and good quality Band III signals from Denmark. April 1st was a red letter day, when he received Dubai ch. E2 via F2. Roger is using a Telerection wideband short-backfire u.h.f. array, a Jaybeam ABM11 Band III aerial and an Antiference MH308 covering both Bands I and III. The short-backfire gives high gain, especially when the optional director extension is fitted. Unfortunately few were produced; since Telerection ceased aerial manufacture shortly after introducing their version. The receivers Roger uses are an "ageing" and heavily modified (for variable bandwidth switching and varicap tuning) Cossor dual-standard set, a Pye hybrid colour receiver and a Thorn 1690 monochrome portable.

Paul Barton (Harrogate) has built a DX system similar

# SOUTH WEST AERIAL SYSTEMS

10 Old Boundary Road, Shaftesbury, Dorset, SP7 8ND tel. 0747 4370



Ultra High Gain at an economic price — and it's made in Britain! Wolsey's HG36 'Quicksilver' UHF aerial features a peak 18dBd gain (and a low 15dBd) within its designed Group coverage. This multiple director system with effective reflector provides for extreme gain, superb directivity =  $\pm\,15^{\circ}$  @ 3dB points and maximum front/back performance = 25–30dB. Coupled with the Labgear CM7066 (26dB gain, 1.8dB noise figure) the combination is perhaps the hottest single boom aerial system now available in the UK at remarkable £ per dB value.

We provide a comprehensive service at competitive prices for all types of TV/FM aerial systems and are the respected DXing experts. Coverage of all proprietary UK and European manufacturers is complimented with our own in-house' range of Band 1,2, Air/Marine/'phone/UOSAT aerials (Leaflets SAE). Customer consultancy is available to resolve reception difficulties.

Wolsey HG36 'Quicksilver' Group UHF aerial	
(state group — A.B.C/D)	£28.95
Labgear CM7066 High gain, low noise aerial h (matching 12v/mains PSU £13.50)	nead amplifier £19.75
SWAS WB3 wideband Band 1 (47-68MHz) 3	element -
TVDXing aerial	£27.75
Labgear CM6022/RA Upconverter, +4dB gain	
Polytron RSPK4/5 UHF single in-line notch f (depth +23dB), state group	£6.30
The above prices include VAT, post, packing Please include SAE with ALL enquiries. Acce	

# LOOK! Phone: LUTON BEDS. 38716 OPPORTUNITIES TRADE SALES

ALL SETS GUARANTEED
COMPLETE

OVER SIX HUNDRED SETS ALWAYS IN STOCK

Philips G8; Pye
Thorn Sets i.e.
3000 series, 8000 series, 9000 series
Murphy, Bush, Decca, GEC
All from
£20.00

Mono's from:


£2.00 ALL MODELS

All include VAT


## **OPPORTUNITIES**

9A, Chapel Street, Luton, Beds. LUTON 38716

9.30-6.00 p.m. Weekdays, 10.30-1.00 p.m. Sundays.



EBU bar test pattern used by Madras ch. E4 – photo courtesy T. S. Nanda Kumar.



Vertical bar test pattern used by Madras ch. E4 – photo courtesy T. S. Nanda Kumar



Gorizont satellite reception showing a Moscow/Berlin link via the hemispherical beam. Photo courtesy S. Birkill.

to that described in these pages recently (i.f. processor etc.) but making use of G8 panels. He reports that the gain and selectivity are both good. Paul is also considering a 4GHz satellite receiver system . . .

Nanda Kumar (Madras) has sent in two shots of local

ch. E4 test patterns. He's made a high-gain 16-director ch. E5/8 Yagi array which, with an Indian made 45dB v.h.f. only preamplifier, enables the new Sri Lanka TV to be received. Nanda mentions that Stat-T is still operating on ch. 51 (714MHz), not 754MHz as previously reported.

# The LaserVision Disc System

Part 2 Vivian Capel

THERE are two types of LaserVision record, the CAV (Constant Angular Velocity) and CLV (Constant Linear Velocity) types. Philips also use the terms active and long play respectively. With the CAV disc the speed of rotation is constant, at 1,500 r.p.m. (25 r.p.s.). As this is the same as the frame frequency, it follows that one complete frame is recorded per revolution. Thus all the field sync pulses and flyback periods are lined up in the same positions across the disc.

Track jumping can thus be easily performed without affecting picture quality by arranging for it to occur during the field flyback period, of which there are two per revolution. This is accomplished by open-circuiting the loop that controls the radial mirror, kicking it in the required direction by means of a large pulse, braking it rapidly with another pulse of the opposite polarity, then closing the control loop so that the servo picks up the centre of the newly selected portion of the track.

#### Special Effects

A number of effects can be obtained according to the direction and frequency of the jump (see Fig. 9). For example, a jump backwards once per revolution gives a still picture by repetition of the frame. A jump backwards every half revolution gives reverse motion at normal speed, while a jump forward every every two revolutions gives half speed forwards. To get reverse at half speed the spot must jump two tracks every one and a half revolutions. For fast forward one forward jump per revolution gives three times normal speed.

Hence by changing the polarity and varying the frequency of the pulses a range of playing modes is possible. The controls provided and their effects are as follows:

Freeze frame: There are two buttons. Pressing one gives

the next frame while pressing the other gives the previous frame.

Slow motion: Either forward or reverse can be selected by two buttons, while a linear potentiometer varies the speed from normal to four seconds per frame.

Normal speed: Two buttons give forward or reverse.

Fast forward: Three times normal speed as long as the button is depressed.

Search: Two buttons for forward or reverse search. In this mode the disc rotates at a very high speed, about 75 times normal, which means that a complete side is scanned in 24 seconds. This continues as long as the relevant button is pressed or until the end of one section (called a chapter) of a programme is reached and the next is ready to start.

So how does the machine know where the chapters end? For this purpose codes are included on lines 16-20 and 329-333 during the field blanking period. These identify not only chapter divisions (if included) but also the numbering of every frame. Either of these numbers

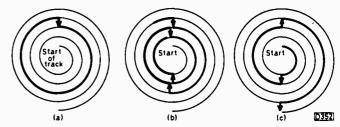


Fig. 9: Examples of the effects possible with the CAV type of disc. (a) One jump back per revolution gives a still picture. (b) One jump back per half revolution gives reverse motion at normal speed. (c) One jump forward per half revolution gives three times normal speed.

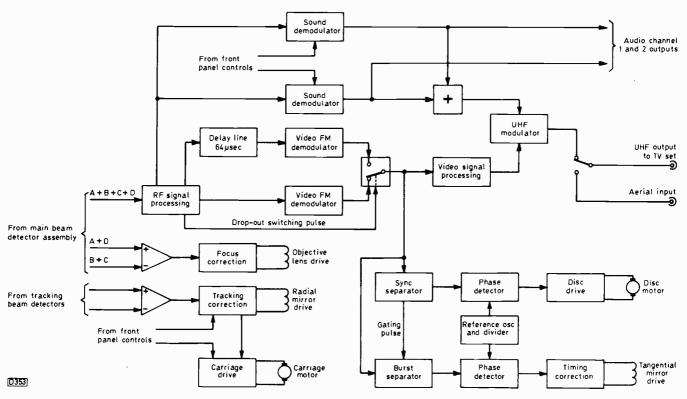


Fig. 10: Block diagram of the player.

can be displayed on the screen by pressing the index button. A stop code may be included with some instructional material to freeze the frame automatically when the code is reached – this can be overridden if not required.

These features are all available with the CAV disc. There's a drawback however. As with an audio gramophone record, maximum use is not made of the space available on the disc. While the information packing density approaches the theoretical maximum for the system at the inner parts of the track, it becomes less as the track diameter increases: at the outside, where the track length per rotation is two and a half times greater than at the centre, there is much wasted space. This means that the playing time is only half an hour per side.

Hence the CLV disc. With this, the linear scanning velocity and hence the information density remain the same from the inside to the outside of the disc, which in turn means that the playing speed is not constant. It starts at 1,500 r.p.m. and gradually slows, to 750 r.p.m. half way across and 500 r.p.m. at the finish. This enables the playing time to be doubled to an hour per side.

This gradual slowing down is not difficult to arrange. Since the motor speed is controlled by the off-disc line sync pulses, it will adjust to give the normal  $64\mu$ sec per line. This method of recording means that the field blanking periods do not line up across the disc in the same direction, so track jumping is not possible. A special code is included on the lines previously mentioned to disable the various speed controls. Instead of the chapter and frame number codes, a time code is recorded. This gives the elapsed time on the screen in hours and minutes when the index button is pressed.

The type of record depends on the type of programme material. Instructional and documentary features would normally be recorded on CAV, but with feature films, where the playing time is more important than the provision of still picture and slow-motion facilities, CLV discs will be used. No switching is required by the user to select the appropriate mode.

#### Block Diagram: Outputs Provided

Since (unlike a VCR) little signal processing apart from demodulation/remodulation is required, the circuitry used in the player is fairly straightforward (see block diagram, Fig. 10). As we've already seen, loss of signal due to surface blemishes is unlikely. It may occur however as a result of other factors such as imperfect metalising or tiny bubbles in the plastic coating material. These are taken care of by including drop-out compensation. A  $64\mu$ sec delay line stores the signal from the previous line and, if a drop-out is detected, a switch selects the output from the delay line (via a separate f.m. demodulator), thus filling in with the corresponding portion of the previous line until the signal is restored.

Two buttons are provided for the sound channels, so that either or both can be switched in. There are two output sockets so that the audio signals can be taken out directly and fed to a stereo amplifier (output is 1V at  $1.5k\Omega$ ). There's also a 2V video output. The normal output is provided via a u.h.f. modulator on channels 31-43, at 2.5mV.

#### In Conclusion

So there it is, the latest addition to the world of video/TV. The performance, as far as we've been able to judge from demonstrations of prototypes, is excellent, the technology neat and sophisticated. As to whether the system will be successful commercially, the problems include the launch of the rival VHD System next year and the dominant position already achieved by VCRs – in addition to selling the whole idea of discs of course. Discs and tapes have coexisted for many years in the audio field – but in that case the discs came first.

## VCR Clinic

#### Ferguson 3V23

A Ferguson 3V23 came in with the complaint that it wouldn't accept a cassette. When the machine was set up and a cassette was inserted the threading motor was energised, but no sooner was the tape threaded than it was ejected again. A different tape, which was not fully rewound, was then inserted. The machine went into the rewind mode, stopped, rewound etc. until the tape was fully rewound. The cassette was then ejected.

This gave us the required clue. On the 3V23, JVC HR7700 etc., an end sensor (cassette lamp shining through to a phototransistor) is activated when the tape has come to the end of play. The tape is then automatically rewound. The end sensor phototransistor (X4) has a collector voltage of 9.9V for no light input, the end sensed reading being 2V. The faulty machine gave the end sensed reading regardless of the light conditions. As a result, the tape was rewound: when a rewound tape was inserted both the start and end sensors were activated, producing a mechacon eject command. Replacing the phototransistor (mounted on the servo-2 board) completely cured the fault.

M.J.C.

#### Ferguson 3V16

Intermittent play key tripping was the problem. As the drum and tape transport system seemed to be working normally we monitored the inputs to the MSM5830 i.c. on the mechacon (mechanism control) board. The input to pin 20 from the take-up spool sensing Hall effect i.c. was found to be low when the machine stopped, a new Hall effect i.c. completely curing the trouble.

M.J.C.

#### Ferguson 3V23

There were two problems with a Ferguson 3V23. The first was a squeaking noise during rewind and was overcome by replacing the take-up tension brake assembly — with the modified version. The second problem was more complicated — no colour on playback, and no servo lock on record. What was common to these symptoms? We found that IC4 (HA11703) contains a sync separator stage which is used to supply the servo-2 panel and the sync gate in IC202 (HA11717). There was video information at pin 2 of IC4 but no sync output at pin 1: replacing the i.c. cured the fault.

M.D.

#### Hitachi VT5000

Customers sometimes do stupid things. In this case a cassette had been put in a Hitachi VT5000 and the play button pushed. The tape had threaded, and then almost immediately unthreaded again. The customer had convinced himself that the only problem was failure of the play key to latch, so he'd tried to get the machine to play by holding the key down. When I called I was told that he'd tried this for nearly an hour, after which the machine had given up and gone dead.

We decided to take the machine back to the workshop. On removing the top cover we found that F952 (3·15A, anti-surge) had failed and that the bridge rectifier D951

was short-circuit. After replacing these items the machine came to life, so we inserted a cassette and pressed play. The machine threaded up and the head drum started to rotate but the tape failed to move. This was because the capstan motor had seized up – the cause of the tripping play key.

After fitting a replacement motor the machine threaded up and the tape moved along nicely in play. We then connected the output to a TV set, but all we got on the screen was noise. The machine worked normally in the E-to-E mode and we knew that the tape had a recording on it, so we checked the f.m. waveform at TP215. It was almost non-existent, indicating the need for a new drum – which restored normal operation. The customer must have ruined the heads by keeping the tape threaded around the original rotating drum for such a long time.

M.D.

#### **Grundig 4000**

The customer brought in a Grundig 4000 VCR and explained that the tape had got jammed inside. He'd managed to remove the tape, but the machine now refused to go into the play mode. We lifted the top cover off and inserted a tape: the machine threaded up, but when play was selected the head drum failed to rotate. Checking the voltages around the commutator module revealed that the 26V supply was missing, and tracing this back to the power supply brought us to R471 which was opencircuit.

M.D.

#### Ferguson 3V23

The fault label attached to a Ferguson 3V23 machine read "intermittent record". An initial check revealed that everything was in order, so the machine was left for a few hours in the E-to-E mode to see whether the fault would develop. At the same time the waveform at TP1, the f.m. output from the Y-C board to the pre-rec board, was monitored. After about three hours the amplitude and symmetry of this waveform were seen to vary. We checked back to TP2 (see Fig. 1), where the pre-emphasized video is present, and found that the waveform was constant. The output at pin 9 of IC1 was seen to vary, so it seemed a clear case of a defective HA11701 i.c. We didn't have one in stock however, so the remaining possible components were checked. Cold resistance tests revealed that C4 was leaky, shorting down the f.m. waveform.

M.J.C.

#### Ferguson 3V30

No colour on playback was the fault on a Ferguson 3V30. As a start, a prerecorded tape was tried, establishing that the fault was indeed present on playback. We decided to

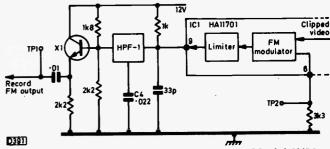


Fig. 1: Record f.m. output circuit, Ferguson Model 3V23.

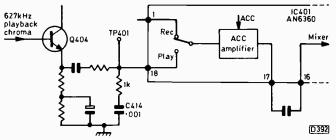


Fig. 2: Part of the chroma playback circuit, Ferguson 3V30.

start checking around IC401 (AN6360) which carries out conversion of the chroma signal from 627kHz to 4.43MHz (on playback), automatic chrominance control, record/playback switching etc. (see Fig. 2). The 627kHz chroma signal was present at TP401 (pin 18), the playback chroma input to the i.c., but was absent at pin 17 – after passing through the record/playback switch and the a.c.c. amplifier. The record/playback switching voltage was correct, so the i.c. came under suspicion. Further checks revealed that the voltage at pin 18 was only 2.6V however instead of the specified 3.4V. The culprit turned out to be C414  $(0.001\mu\text{F})$  which was leaky, a replacement returning the voltage and the colour to normal.

#### Toshiba V8600B

The problem with a Toshiba V8600B was intermittent colour when recording – playback was not affected. The machine would run for several hours at a time without the fault occurring. Heating with a hairdryer and cooling with freezer helped us to find the culprit – IC202 (CX130). This i.e. is used for switching the pilot burst into the horizontal sync section of the waveform when recording. We proved the point by interchanging IC202 and IC203 (both type CX130), when the colour remained stable.

M.D.

#### Panasonic NV2000

A stock/demonstration Panasonic NV2000 came into the workshop from one of our branches, the problem being that the cassette was jammed in the machine – it wasn't possible to push the eject button down to release the cassette carrier. Removing the two screws from the cassette carrier cover didn't help since it couldn't be removed in the carrier down position. Removing the bottom cover and swinging open the servo panel gave us access to the cassette lock lever unit, and after removing this with a few twists and turns the cassette carrier was released. The tape was still threaded however, and had to be removed and wound back into the cassette.

This left the machine in the play position, so it was going to be necessary for us to carry out the adjustment of cam gear and mode select switch procedure given in the manual. This procedure and the description in the manual are exactly the same for the NV7000 and NV7200, but there's a difference between the diagram of the cam gear hole (A) shown and the machine – in the manual it's shown close to another hole in the cam gear, with a single hole at 90° clockwise to it, but the cam in our machine had a single hole (A) with a double hole at 90° clockwise

from it. Anyway, the full alignment was carried out, but when we switched on and inserted a cassette the machine threaded up just like a Beta machine! We went through the mechanism alignment again, and this time removed the belt from the threading motor before switching on: pushing the carrier down immediately switched on the threading motor.

We decided to investigate the threading motor circuit. Pin 25 of the microprocessor i.c. was telling the motor to start, but there were wide variations in the voltages on many of the other pins of the i.c. compared to those given in the manual. Changing the i.c. (IC6001) failed to cure the trouble, so Panasonic were consulted. They suggested that the gating i.c. (IC6002) might be fault, but changing this also failed to cure the problem.

We next started to investigate the incorrect voltages around IC6001. The voltage on the reset pin 27 was only 0.12V instead of 5.1V. This pin is connected to the collector of transistor Q6002, so this was removed to see whether the voltage would rise. It didn't, so pin 27 was isolated, giving us a reading of 5V. What else was there? Pin 27 is connected to the microprocessor's stop output pin 33 via the  $0.01\mu$ F capacitor C6002 which, when checked out of circuit, read 68 $\Omega$ . The machine worked perfectly when this capacitor was replaced – but I guess it'll be some time before I come across another low-resistance C6002!

#### Panasonic NV7200

A Panasonic NV7200 we had in was stuck on channel "18". As with all machines that have microprocessor control, the first test is to make sure that all voltages, including back-up circuits, have been discharged, since when spurious mains pulses are received by the microprocessor it can produce erroneous instructions. To remove the back-up voltage on this machine, unplug P7053. After getting the no voltage condition and then switching the machine on again the fault was still present however.

Since the machine was displaying 18 and not a correct number (it goes up to channel 12), it seemed more than likely that the microprocessor itself was defective. I first checked the clock oscillator, which was o.k., then for the switch pulse at pins 14 and 15 – this pulse is derived within the microprocessor i.c. from the clock pulses, and is used to check the state of the pins sequentially. As it was not present the microprocessor i.c. was changed, clearing the fault:

M.S.

#### Panasonic NV2000

We've had four Panasonic NV2000 machines in recently with low gain due to the aerial amplifier. M.S.

#### Hitachi VT8700

A small point concerning the Hitachi VT8700. A couple of customers have complained that the battery back-up for the clock has not worked. The system maintains the correct time and programme memory for up to fifteen minutes in the event of a power cut – but only when the machine is switched to the timer mode. It differs in this respect to the previous VT8500, and in fact to most other machines with a battery back-up facility.

D.S.

Reports from Michael J. Cousins, T.Eng. (C.E.I.), Mick Dutton, R. J. Fox, Mike Sarre and Derek Snelling

# Service Bureau

Requests for advice in dealing with servicing problems must be accompanied by a £1.00 postal order (made out to IPC Magazines Ltd.), the query coupon from page 491 and a stamped addressed envelope. We can deal with only one query at a time. We regret that we cannot supply service sheets nor answer queries over the telephone.

#### THORN 9600 CHASSIS

The problem with this set is lack of width – the picture is about two and a half inches in at each side of the screen. On investigation I found that W810 in the diode modulator circuit had burnt out, but I can't read its type.

The trouble is almost certainly confined to the diode you mention – it's type BY298. An improvised heatsink could be fitted to increase its reliability.

#### SONY KV1320UB

There's a green raster when the set is first switched on. A white raster without noise then appears while the sound, low when you switch on, fades away. The final i.f. transistor seems to be defective with 5.7V at its emitter and 4.4V at its base. Any suggestions for a replacement?

The 2SC1128 transistor you mention definitely seems to be defective. Replacing it with a BF199 or BF224 should restore normal results. The preceding 2SC1129 transistors could be replaced with a BF198, BF225, BF310 or BF367 should the need arise.

#### PHILIPS G11 CHASSIS

The problem we have with this set is repeated failure of the h.t. fuse due to the line output transistor going short-circuit. Replace both items and the set works perfectly – for a time. The line scan panel has been investigated thoroughly for dry-joints, leaks etc. but no fault can be found. The h.t. is correct.

The h.t. reservoir capacitor C4029 on the power supply panel can be the cause of this sort of thing, due to defective riveting. The recommended Philips replacement type is part no. 124 47056. Other things worth checking are the screening of the line drive cable between the timebase panel and the line output stage panel (it should be earthed at both ends) and the foil on the line output transistor's heatsink (could be punctured). If necessary, try replacing the  $0.91\mu F$  scan-correction capacitor C3135 on the line output stage panel.

#### **TELETON TVC20**

The sound and picture suddenly disappeared. The set was switched off and the back removed, and on switching on there was good, clear sound. The e.h.t. then came up and the sound went. A raster appeared but no picture. Retuning gives very distorted sound but no picture.

Since the sound comes through clear when the set is first switched on it would appear that the tuning voltage

(approximately 30V) applied to the channel selectors is correct. Confirm that it does not vary as the line timebase warms up – the voltage is obtained from the main h.t. line, with a shunt stabiliser on panel CP083 for regulation. If the tuning voltage does not vary, check whether the a.g.c. system is working properly – there should be 3.7V at the a.g.c. input to the i.f. preamplifier subpanel. From there you will have to check through the main i.f. strip if necessary – the voltage at the base of the first transistor (TR1), which is also gain controlled, should be 2.2V.

#### KUBA FLORENCE

There's no colour and the bottom corners of the raster have gone like a triangle. Before this the colour would flash on and off, with slight pulling on the left-hand side of the screen – not all the time. The line output valve fitted is a PL509, though the details suggest that it should be a PL519.

The line output valve in this chassis should indeed be a PL519, and one of reputable make at that. It sounds as if the valve has developed a heater-cathode leak. Fit a new PL519 and replace the  $100\Omega$  and the  $10k\Omega$  resistors above the valve – you will probably find them burnt (they are in the screen and suppressor grid circuits respectively). Lack of chroma with this chassis occurs when a fault reduces the line output.

#### THORN 3500 CHASSIS

There's a peculiar focus fault on this set. Originally the focus would become incorrect momentarily, then revert to normal, but after a time the situation was reversed, the focus being poor most of the time, reverting to correct only occasionally. The focus control can be adjusted for good focus during the fault condition however. The tripler has been checked by substitution, the focus spark gap cleaned and the focus control itself checked. What next?

This fault can be caused by leakage across the c.r.t. base panel. Increasing the focus spark gap with a file sometimes provides a cure, but on occasion it's necessary to fit a complete new panel. Before going to this length however check for corrosion and poor contact at the c.r.t.'s focus pin (9). It's also possible for the c.r.t. to be the cause of the fault, in which case a microammeter connected in series with the focus pin will show a current flow.

#### RANK T22 CHASSIS

The line output stage ceased to work and on checking the h.t. feed at 5Z2 this was found to be low at 90V. Disconnecting 5Z2 restored the h.t. to 200V, so the power supply is o.k. The line output transistor's base feed resistor 5R8 reads o.k. but has obviously been running hot. With it disconnected at one end and 5Z2 reconnected the h.t. remains at 200V. As the line output transistor seemed to be all right a new output transformer was fitted. This has restored the picture, but there's horizontal waving of the picture from the sides. A steady picture can be obtained by turning the contrast down, but the picture breaks up when the contrast or brilliance control setting is advanced.

The most likely cause of your problems is a defective e.h.t. tripler. Other things worth checking if necessary are the EW modulator diodes 5D6/7 and the  $1\cdot 2M\Omega$  sync separator bias resistor 4R50 associated with pin 5 of the TBA950 line oscillator/sync separator i.c.

#### PHILIPS G9 CHASSIS

There's a fault in the NS correction circuit. The NS amplitude control R7114 has to be left turned completely anticlockwise otherwise R7118 overheats. As a result, there are downward and upwards curves at the top and bottom of the screen respectively.

This fault will arise if there's an open-circuit somewhere between pin 6 of socket Q and the junction of L7111 and R7113. Check the print, L7115 for being open-circuit or dry-jointed, and C7112  $(0.15\mu F)$  for being open-circuit.

#### ITT CVC5 CHASSIS

The problem with this set is that the channels change. The tuner, tuner head and tuning voltage stabilizer have been replaced but the trouble persists.

You've dealt with most of the usual causes of drift in this chassis. Further possibilities are the a.f.c. amplifier transistor T6d, the tuning source preset R41d, the a.f.c. discriminator assembly, and R47P which feeds the stabilizer. First however check the goodness of the plug and socket connections between the tuner and the station selector potentiometer bank and ensure that the anode of the stabilizer D11 is properly earthed.

#### PYE 169 CHASSIS

The field sync is o.k. but the line sync is weak – and when locked in it's false, with a 2-3in. displacement at the right-hand side. The TBA550 sync i.c. and the PCF802 line oscillator valve have been changed and various components in the line sync department checked, but the displacement remains.

The trouble is usually in the line oscillator stage itself. The coil could have short-circuit turns, but the offending component is usually one of the polystyrene capacitors. These are C64  $(0.001\mu\text{F})$ , C65  $(0.0033\mu\text{F})$  and C67 (820pF).

#### PHILIPS G8 CHASSIS

The transductor and its associated  $120\Omega$  resistor R4484 on the field timebase panel caught fire. These have been replaced, restoring the picture and sound, but after about ten minutes the resistor smokes and burns out.

After replacing the transductor in a G8 it's advisable to soak test the set while watching to ensure that the h.t. voltage does not rise above 205V. It's not unknown for the thyristor in the power supply to have developed a gate-cathode short-circuit, as a result of which some 300V appears across the h.t. line, damaging R4484 again. For test purposes the line drive to the transductor can be removed by disconnecting plug H. An OT112 is the recommenced thyristor replacement: R4484 must be replaced with an identical type to the original.

#### THORN 8000A CHASSIS

There was a bang and the overload cutout came into operation. Upon investigation I found that the line output transistor was short-circuit. This was replaced, but the new one burnt out within a minute.

Replace the line output transistor using a BDX32 if this is the type originally fitted or a BU206 if the original was a BU105/02 (note that the BDX32 and BU206 are not equivalents). Then check the h.t. rectifier thyristor W703

and the resistors in the line output transistor's base circuit (R406, R407, R466 and, if the transistor is a BDX32, R478/9). Replace the flyback tuning capacitor C406, using the correct Thorn approved type, and before switching on disconnect the tripler. If failure again occurs, the line output transformer could be faulty. If not, reconnect the tripler.

#### ITT CVC8 CHASSIS

The raster collapsed to a very narrow vertical line consisting of red, green and blue parts. This then disappeared. There is no voltage at the c.r.t. first anode pins, and only 1kV instead of 4.5kV at the focus pin. The fusible resistor R380 in the h.t. supply to the line output stage keeps opening.

First check the PL509, PY500A and PCF802 line timebase valves. If these are in order, remove and check R403h ( $180k\Omega$ ) which supplies the line oscillator from the boost rail once the timebase has started up. This resistor may be open-circuit or high in value. If these measures fail, disconnect the scan coil plug and check for -76V drive at pin 1 (control grid) of the PL509. If this voltage is low concentrate on the line oscillator stage. If the voltage is present however the tripler and line output transformer are suspect – in that order.

#### GEC 2040 SERIES

The fault on this single-standard hybrid colour set is a vertical strip of red about three quarters of an inch in from the left-hand side of the raster – the strip is not present with the colour control turned down. Someone had turned up the set e.h.t. control to mask the effect, but as a new tripler has had to be fitted and the focus spark gap had been disconnected to prevent sparkovers I think the fault should be dealt with instead! The strip is about a quarter of an inch wide and varies in intensity with the colour control setting. It appears to pulse from the top of the screen to the bottom, looking like a colour version of the rope effect you get with a Thorn 950 when the line output valve's screen grid decoupling capacitor has gone open-circuit. If the red gun is turned off the strip is seen to have green and blue components, but red is by far the predominant colour.

First make sure that C74 is fitted – it was omitted in early production. This is an  $0.001\mu\text{F}$ , 400V capacitor connected from the anode of the boost diode to chassis. Then if necessary investigate the decoder panel and particularly the colour-difference/luminance output panel. Check the lead dressing, especially to PC9 and PC11 on the output panel. Ensure that the print is properly earthed, and check C353 (8 $\mu\text{F}$ ) which decouples the supply to the ident stage and the colour-killer reservoir capacitor C352 (12.5 $\mu\text{F}$ ).

#### **QUERY COUPON**

بعده وخطت فينوع بيدوي ووي في الأولان الأولان ال

Available until 21st July, 1982. One coupon, plus a £1-00 (inc. VAT) postal order, must accompany EACH PROBLEM sent in accordance with the notice on page 490.

**TELEVISION JULY 1982** 

أركا كالتال إلى إليان ببراي بوج الاجاب الأكال والمناوات

#### LUXOR 90° HYBRID CHASSIS

The 2.5A anti-surge mains fuses keep blowing on this set (Model RT531/22). I suspect the h.t. bridge rectifier – can you suggest suitable replacement diodes? Also what is the voltage rating of the associated protection capacitors? There's an unusual valve, type PC92, in the chassis. What function does it perform?

The fuse blowing is almost certainly due to one of the bridge rectifier diodes going short-circuit as you've guessed. The BY127 is a suitable replacement. The protection capacitors C603-6 are  $0.005\mu F$  ceramic types rated at 750V and do sometimes fail. The mains filter capacitors used in these sets on the other hand are very reliable. If two of the bridge diodes fail when the valves in the line output stage warm up, check the PY500A for heater-cathode leakage. The PC92 valve is used in the e.h.t./width stabilizer circuit and works in conjunction with the 16V zener diode D901. This is a noted trouble spot in these sets – failure of either or both of these items results in a small picture.



235

Each month we provide an interesting case of television servicing to exercise your ingenuity. These are not trick questions but are based on actual practical faults.

It's not often that a set fitted with the Thorn TX10 chassis comes our way: there are a lot of them about, but they are very reliable. No colour faults are also rare nowadays, especially in modern receivers. So we were surprised to find a new, stock Ferguson set on the bench with a note to say that it had no colour. We've learnt to be a bit sceptical about most of what comes along from our sales and delivery departments, but that's another story... Anyway, with the set on the operating table and tuned to a transmission there was indeed a beautiful monochrome picture — complete with subcarrier dot pattern to show that chroma was getting through the i.f. strip.

We next tuned the set to a locally generated colour-bar signal, and soon found the colour-killer test points on the readily accessible decoder panel. The chassis uses a TDA3560 jumbo chip for colour decoding – it undertakes all the operations required without the need for any external active devices. With the colour-killer overridden we were greeted with rainbow colours, indicating that the reference oscillator was not synchronised to the burst. The circuit uses an 8.86MHz crystal, with a trimmer (CV601) for setting up. But no way would the trimmer bring the crystal on to the correct frequency, i.e. the

colours running through, either with or without a link across the reference oscillator test points. So the crystal was suspect number one and a replacement, held in stock by our far-sighted stores department, was fitted. No change. The trimmer maybe? Another one was hooked in, but again without any effect. After some deliberation we decided to order a new TDA3560, and the set was put on one side to await its arrival.

A week or two later the device came in and there seemed little doubt that our problems would be over. No such luck. When it was fitted we had the familiar rainbow pattern when the colour-killer was overridden, and as before adjusting CV601 failed to produce the correct frequency.

At this point we noticed that the monochrome picture was a little on the blue side, with moving horizontal lines corresponding to the bars of unlocked colour when these were present. We checked the sandcastle pulse input at pin 8 of the i.c. and found the pulse to be present and correct. The chroma input at pin 3 was also correct. The 11V supply was present at pin 1 and fully decoupled. What next?

The internal workings of the i.c. are not shown in any great detail, and there are few voltage readings to go by. We couldn't find anything obviously amiss and had no luck with replacing the electrolytics C609, C620 and C624. All relevant resistors were then checked and found to be o.k. The decoder was finally tamed after we'd made oscilloscope checks on the i.c.'s pins and then carried out a simple repair job. Any ideas? Watch this space!

#### ANSWER TO TEST CASE 234 - page 437 last month -

Our somewhat demoralised field technician got through to us on the workshop phone. You'll remember that he'd called to attend to an Ekco set fitted with the Pye 725 solid-state colour chassis, and that the h.t. fuse blew each time the set was switched on. But not with the e.h.t. tripler disconnected. A new tripler had been fitted therefore, and as this failed to provide a cure the conversation ran along the lines that the so-and-so stores had supplied duff goods. Not so however!

The workshop man had come across several cases of this sort, and suggested replacing the c.r.t.'s first anode supply reservoir capacitor C563. This turned out to be the culprit, measuring dead short when checked with the ohmmeter. The overload occurs because C563 is normally charged to over 1kV by the clipper diode in the e.h.t. tray. Thus when the capacitor goes short-circuit there's a heavy load on the line output transformer, with the result that the h.t. fuse blows. The replacement capacitor should be rated at 1.25kV, or better 1.5kV.

Whilst in this part of the circuit it's worth checking the resistors in the c.r.t.'s first anode supply network – they often fall in value. This applies to the potentiometers (RV564/6/8) as well as the fixed resistors (R565/7/9 and R642/3).

Published on approximately the 22nd of each month by IPC Magazines Limited, King's Reach Tower, Stamford Street, London SE1 9LS. Filmsetting by Trutape Setting Systems, 220-228 Northdown Road, Margate, Kent. Printed in England by The Riverside Press Ltd., Thanet Way, Whitstable, Kent. Distributed by IPC Magazines Ltd., Lavington House, 25 Lavington Street, London SE1 0PF. Sole Agents for Australia and New Zealand – Gordon and Gotch (A/sia) Ltd.; South Africa – Central News Agency Ltd. Subscriptions: Inland £10, Overseas £11 per annum payable to IPC Services, Oakfield House, Perrymount Road, Haywards Heath, Sussex. "Television" is sold subject to the following conditions, namely that it shall not, without the written consent of the Publishers first having been given, be lent, resold, hired out or otherwise disposed by way of Trade at more than the recommended selling price shown on the cover, excluding Eire where the selling price is subject to currency exchange fluctuations and VAT, and that it shall not be lent, resold, hired out or otherwise disposed of in a mutilated condition or in any unauthorised cover by way of Trade or affixed to or as part of any publication or advertising, literary or pictorial matter whatsoever.

# S.S. COLOUR TVs FROM £12

Most Makes – All guaranteed complete.

Good working sets from £35.00

5 free with every 50 purchased.

Discount for bulk purchase.

#### **PANELS**

Ex equipment – complete, untested. All makes £7.50 + p.p. Immediate delivery to all parts of UK.

### **TESTED PANELS - MOST MAKES**

From stock on sale or exchange basis Immediate delivery all parts UK. Please telephone for quote.

CRTs, all types from stock.
Reguns & ex-equip. Japanese inc.
Export specialists. Visit our 10,000 ft modern warehouse.

# COLOUR TELEVISION & MUSIC CENTRE

21A MOORLAND ROAD, WESTON-SUPER-MARE, AVON. TEL: 0934 413537.

TELEVISION JULY 1982 493

## **COLOUR TUBE EXCLUSIVE**

Brand new full-spec colour tubes for the Television colour portable project at unbeatable prices:

14" £60 16" £70 20" £80

+£6 p&p + VAT on totalPlease allow 21 days for delivery.

#### **SEMICONDUCTORS**

MC14493	£2.50	TDA2006	£1.50
SAA1250	£2.75	TDA2151	£1.70
SAA1251	£4.00	TDA2540	£0.75
TAA550	£0.25	TDA3561	£6.00
TIL38	£0.50	7805	£0.75
TIL100	£1.25	7812	£0.75
TIL702	£1.50	7815	£0.75

Chroma delay line: Sylvania SDL445 £3.00

Add 60p p&p + VAT.

### **COLOUR PORTABLE** PROJECT KITS

(excluding P.c.b.s)

£2.60 C.r.t. base £40.00 **Timebase** £23.50 **SMPS** 

#### SPECIAL OFFER

MODULE 39-13-09 specified by the magazine) only £15.50

Free delivery – just add VAT.

JIG electronics

TRIANGLE BUILDINGS, 234R GREEN LANES, PALMERS GREEN, LONDON, N13 5UD TEL. 01-882 3531

13 WORCESTER ST., WOLVERHAMPTON, WV2 4LJ

Tel: (0902) 773122 Telex: 336810



#### Telepart **Pattern Generator**

\* Exceptionally light and durable
\* Pocket size for outside service
\* PP3 battery power source
\* Five different test patterns for colour
and mono TV \* Cross hatch grid \* Dot matrix
\* White raster
\* Horizontals \* Verticles

A lightweight, extremely portable and versatile pattern generator for black/white and colour T.V. alignment and service at the customers home. At the turn of a switch, the generator can provide five essential test patterns for correct installation, fast checks and repairs. Pattern stability is first class and compares favourably with other more costly bulky generators only suitable for bench work. The generator is pocket size measuring 10x7.5x4 cm and weighs only 190 grams.

#### PRICE £14.95 (Subject to V.A.T.)

POST & PACKING £1.15



#### Telepart **Colour Bar Generator**

\* Exceptionally light & durable
\* Compact 13x17.5x5.5 cms
\* Battery powered for mobility \* Cross hatch

grid
\* White raster
\* Grey scale \* Colour bars
\* Sound

A Versatile Generator for Servicing or aligning mono or colour TV receivers. Lightweight and very compact for outside service. Features sound facility often not found on more costly generators.

#### PRICE £49.95 (Subject to V.A.T.)

POST & PACKING £1.15

#### **Power Supply**

A Power Supply can be supplied for the Telepart COLOUR BAR GENERATOR. This compact unit mounts by 2 screws into the Battery compartment and converts the unit to a bench instrument.

#### PRICE £5.50 (Subject to V.A.T.)

Allow up to 28 days for delivery

## **PROGRAMME SELECTOR**


**REPLACES 7 PIANO KEY TYPE** AS USED IN DECCA - TELEFUNKEN etc.

DIRECT FIT

NO DRILLING **NO CUTTING** NO MODS

**POST FREE** 

**ORDER AS UPB-30-80** 



UK Redg design No 1006611 (pending).

#### ALDERSON-JAMES LTD

160 Kings Road, Harrogate, N. Yorks HG1 5JG. Tel. Harrogate (0423) 60058

# POST A PARTEERINGS.

SEMICONDUCTORS   10p BD131   25p BU126   1.00p BD131   1.00p ME0404   7p BD171   7p BF137   20p ME0404   7p BD171   7p BF137   20p ME0404   7p BD172   7p BF240   8p ME6002   7p BC237   10p BF256c   35p NKT276   20p BC238   7p BF256c   35p NKT276   20p BC238   7p BF256c   35p NKT276   20p BC238   7p BF256c   35p NKT276   20p BC231   7p BF256   35p NKT276   20p BC231   7p BF256   35p PN107   7p BC250   7p BF257   30p R2010B   1.00p BC251   7p BF259   40p R2443   25p BC307   10p BF274   10p R2540   1.00p BC347   7p BF391   25p R2781   1.25p BC347   7p BF394   8p T1590   20p BC455   7p BF394   8p T1590   20p BC455   7p BF394   8p T1591   20p BC455   7p BF89   80p T1591   20p BC455   7p BF887   25p 2N3703   20p BC556   7p BU108   1.00p R26346   7p BC595   7p BU108   1.00p R2636   7p BC595   7p BU108   1.00p R2656   30p BCX34   10p BU208   1.00p R2265   1.35p BCX34   10p BU208		10-16 pin Quil IC socket 20 assorted T.V. knobs 10-16 pin Quil to Dil IC socket 90p 100 mixed diodes 50 mixed mica washers 300 mixed resistors & capacitors 1.00	DIODES   AA112
General purpose mono scan coils Thorn etc 3 40 Tube base ITT CVC32 85p Thorn 4000 red green blue static controls and blue lateral control 3,75 Thorn 4000 coil (401 55p Thorn 4000 coil (401 55p Thorn 4000 coil (401 75p Philips G9 lum delay line 125 7 segment display red (Toshiba) TLR306 1,45 4 segment display red (Toshiba) TLR307 1,10 4 push button switch assy 20K resistance2.55 3500 6 push button unit plus knobs. Thorn vicap 1,00 Most values of presets available Horizontal or vertical, miniature or standard 10 of any value 1,00	E.H.T. TRAYS	TRANSFORMERS/LOPT	3000, 8500 Thorn focus pot 9000 Thorn focus pot 1.25 9000 Thorn focus pot 1.00 IC inserters. 16 pin 50p Large IC extractor 50p Crystals 4.433619MHz 50p EHT lead for split diode LOPT 1.00 Litesold 20 watt 240V soldering iron element 65p each or 4 for 2.00 EHT final anode cap 47p 6MHz ceramic filter 30p ITT bridge rec. FXS 244/2A 15p Castors, sets of 4 2.50 Direct panel mounting. 20mm fuse clips pair for 25p
WIRE WOUNDS	8500 IF decoder panel. Ex-equipment, untested 4.75 Mains on off switch, rotary 20p Mains on, off switch, push 20p A1 switch. Thorn 3000:3500 50p A1 pot 5M 3000:3500 70p 100K 40 turn pots for vicap tuners 25p Double fuse holder on small pax board (20mm type) 10p Single fuse holder on small pax. board (20mm type) 5p In line fuse holder (11" type) 50p	Ex: equipment untested 3000/3500 panels any specified panel 3.75 UHF aerial socket & lead. Pye, ITT. Thorn 25p UHF aerial socket & lead. GEC 25p UHF aerial socket & long lead. GEC 35p UHF aerial socket & mounting bracket for Thorn 4000 UHF TV aerial for portable 50p 625 aerials + fittings available. Price list on request Coax plugs 12p Switched flush fitting aerial outlet (white) 1.20	CARBON RESISTORS  12R \ \ \ \ \ \ \ \ \ \ \ \ \ \ \ \ \ \ \
Tusible   30p	CAPACITORS  3.3PF 350V 3000PF 250V 6.8PF 63V 3300PF 400V 10PF 350V .0047MF 500V 11PF 350V .0047MF 500V 22PF 63V .01MF 600V 47PF 350V .01MF 600V 47PF 350V .01MF 600V 47PF 350V .015MF 400V 182PF 63V .02MF 250V .02MF 250V 330PF 63V .02MF 250V 1MF 250V 1MP 250V	Company   Comp	MULTI-SECTION CAPACITORS   175+100+100350V   200+200+100   100+150+50350V   50p   200+200+100+50300V   60p   200+32+300+100   150+50300V   50p   200+100+50300V   60p   150+50300V   60p   200+100+50300V   60p   200+100+50300V   60p   200+100+50300V   60p   200+100+50300V   60p   200+100+100325V   60p   200+100325V   60p   2
39 HIGH ROAD, NO GRAYS, ESSEX (Mail Order Address Only)	K, RM16 1UF.		In 1 with turn

PLEASE ADD 60p P&P, PRICE INCLUSIVE OF VAT, ADD POSTAGE FOR OVERSEAS ORDERS THOUSANDS OF ADDITIONAL ITEMS AVAILABLE, ENQUIRIES INVITED GREAT OPENING

9000 sq. ft. 2000 + CTV.

# CENTREVISION No. 1 IN WALES HAVE MOVED TO BIGGER PREMISES

TOP QUALITY SETS, GOOD CABINETS BY
DECCA – ITT – PHILIPS – GRUNDIG – KORTING – TELPRO – PYE – GEC
IF IT WAS MADE WE'VE GOT IT!

- ★ DECCA 18" VARICAP £22.00. Minimum 10.
- ★ THORN 17" 8000 £22.50. Minimum 11.
- ★ DECCA 22 30 SERIES £18.00.
- **★ FULL SPARES DEPT.**

CENTREVISION HOUSE, SLOPER ROAD CARDIFF CF1 8AB TEL: 0222 44754

ALL PRICES +VAT.

#### **TOP TWENTY T.V. SPARES**

2.	Philips G8 LOPTX (genuine Philips) Decca 30 Series LOPTX (genuine Decca) Decca 100 Series LOPTX (genuine Decca) ITT CVC 25/30/32 LOPTX (genuine ITT) Pye 713/725/731 Vis Gain Module (replaces expensive 212-27327)	£7.50 £7.00 £6.50 £7.00 £6.50
6.	5 x Universal Aerial Socket Kit	£5.50
_	(replaces most UK and Continental skts)	
	10 × BU208	£7.50
	10 × BU208A	£8.50
9.	10 × BT106	£8.50
10.	Pye 725/731 EHT Tray	£3.00
11.	Decca 1730/1830 Doubler	£2.00
12.	Decca 80 Series EHT Tray	£3.00
13.	GEC 2040 (Hybrid) EHT Tray	£3.00
14.	Thorn 1500 (3 Stick) EHT Tray	£3.00
15.	Thorn 1500 (5 Stick) EHT Tray	£3.50
16.	Thorn 8000 Doubler	£2.00
	Thorn 8500 EHT Tray	£4.00
	Thorn 3000/3500 EHT Tray	£4.00
	Philips G9 EHT Tray	£3.50
	ITT Universal EHT Tray	£5.25

All components are A1 quality from prime manufacturers, and are dispatched by post same day as order received together with any refund due. All goods should be delivered within 4 working days.

Please add 15% VAT and 90p P & P

#### QUICK SAVE T.V. SPARES,

Muxton House, Muxton, Telford, Salop.

REG. OFFICE ONLY
CALLERS STRICTLY BY APPOINTMENT

**UK ONLY** 

## THE NO. 1 SOURCE IN THE SOUTH

**COLOUR FROM £8** 

## EXPORT TV'S NOW AVAILABLE IN BULK

1000's OF SETS TO CHOOSE FROM

#### **TELETRADERS**

ST. LEONARDS WAREHOUSE
ST. LEONARDS ROAD, NEWTON ABBOT, DEVON

Telephone: (0626) 60154

#### A.B.C. ELECTRONICS

Rear of 20, HANKINSON ROAD, WINTON, BOURNEMOUTH. TEL: 519542

TRADE TV's BEST PRICES
Colour From £12.00 + VAT
B&W From £2.00 + VAT

#### **DISCOUNT ON QUANTITIES**

ALL MAKES – ALL SIZES – ALL COMPLETE CALL IN OR RING FOR COMPETITIVE QUOTE FULLY REFURBISHED SETS AVAILABLE + DELIVERY SERVICE

#### N7118 PAL COLOUR BAR GENERATOR


An extremely light, compact and durable instrument, designed for mobile Colour T.V. Maintenance in the customers home. The basic model includes a built-in rechargeable battery plus a Power Unit/Charger. (A fully charged battery gives 10 hours continuous use). All patterns and sync. pulses are derived from a single crystal controlled oscillator, producing extremely accurate, stable displays. The patterns available are: Standard Colour Bars, Red Raster, Linearised Grey Scale Step Wedge, Crosshatch and Peak White Raster. A Coaxial Socket on the rear panel provides a modulated UHF or VHF (please specify) signal of approx. 1mV for direct connection to Receiver Aerial Socket. An (optional) integral Sound board is available, producing a Sound Carrier (6MHz or 5.5MHz), frequency modulated by a 1KHz Sinewave. The N7118 will also house a third

board that provides a 1 Volt p to p, 75 ohm Video Signal to a rear panel B.N.C. Socket.

Complete kit, including a professional finished case, screen printed P.C.B., Ready Built P.S.U., and all components - £59.50 inclusive. Sound and Video Boards, add £10.29 per board.

Ready Built - £88.25 inclusive, Sound and Video Boards add £11.45 per board.

S.A.E. for details and specification.



#### **N7121 VIDEO PATTERN GENERATOR**

This Generator, based on the N7118 is designed for the mobile servicing of Colour Monitors and V.D.U.'s. It produces three separate Colour output signals at 1 Volt peak to peak into 75 ohms. Also provided is a separate sync. output which may be adjusted for positive or negative-going sync. tips. The Generator may be operated at 625/50MHz or (by operating a push switch on the rear panel) 525/60Hz

The patterns available are colour bars, crosshatch, 8 step grey scale wedge, peak white plus many other combinations i.e., red raster, blue raster, yellow crosshatch etc., as defined by the three (red, green - blue) beam switches on the front panel. The generator is powered by an in-



Price (Built & Tested) £75.00 + VAT & p. & p.

ternal Ni-Cad battery and is supplied complete with the Charger/Power Unit.

All goods despatched within 14 days.



### INTRACEPT ELECTRONICS LIMITED

203 Picton Road, Liverpool L15 4LG. Tel: 051-733 3042.

### TV LINE OUTPUT TRANSFORMERS

FAST RETURN OF POST SERVICE

**RANK BUSH MURPHY** Z146 A640 A774 A816 A792 A793 A823 A823b A823av colour

1700 2001 2020 2401 MS2000 MS2400 2404 2420 2424 mono CS1730 1733 '30' series BRADFORD colour CS1830 1835 80 100 series colour

**REWIND SERVICE** 

available for most continental types i.e. Cuba, Skantic, Luxor, Korting, Tyne, Berry,

2000 to 2064 dual std mono 2047 to 2105 3112 to 3135 **DUAL STD hybrid colour** SINGLE STD hybrid colour

**PRICES INCLUDE** P. & P. & 15% VAT

COLOURLOPTS £10.50 RETAIL £9.00 TRADE

**MONO LOPTS** £9.50 RETAIL £8.00 TRADE

INDESIT

20EGB 24EGB mono

COLOUR

G8 series

G9 series

VC200 VC205 VC207 KB-ITT CVC5 CVC7 CVC8 CVC9 colour CVC20 CVC30 CVC32 series colour

PHILIPS

170 series dual std mono 210 300 series mono

169 173 569 573 769 series RV293B 368 series

WALTHAM 125

WINDINGS **RANK BUSH MURPHY** 

Colour hybrid quadrupler type

T20a T22 Z719 Z722 Pry & Sec ..... £6.00 Z718 series primary £6.00 Z718 series EHT overwind ......£7.00 **IIITRA THORN** 1690 1691 EHT overwind...... £7.00 1590 overwind \_\_\_\_\_\_£5.00 1615 winding ..... ....£7.50

PHILIPS G6 EHT (exchange basis only) ......£7.00 

691 to 697 EHT overwind \_\_\_\_\_\_£3.00 691 to 697 primary\* ......£4.00

All lopts and windings are new and guaranteed

Open Mon,-Fri, 9 to 5.30 pm Allow 1-2 days for delivery.

> **PAPWORTH TRANSFORMERS**

80 Merton High Street London SW19 1BE

S.A.E. all enquiries Barclaycard and Access welcome



01-540 3955

## ARE YOU

#### USING YOUR SPARE TIME PROFITABLY?

If not, you're losing money. Money that you could be making by selling used colour televisions from home in the evenings. In fact, provided you start correctly and know exactly how to operate, you can easily earn a substantial CASH INCOME with a starting capital of less than £20. Our new unique publication "How to Deal Successfully in Used Colour Televisions" enables you to follow in the footsteps of many experts who have a great deal of combined experience in this lucrative home business, and who have 'pooled' their knowledge to help you. After all, to follow the advice of someone who has travelled the ground before you, is to be given the best possible start. And the hundreds of valuable trade secrets, hints, tips and suggestions in the guide show exactly how anyone of average intelligence can succeed immediately.

Every aspect, from securing the first television right through to rapid expansion of sales, is covered with the detailed knowledge of experts to ensure certain success. Indexed information on almost all makes of television is presented in tabular form, describing performance, reliability, price and service. In particular, the tips on expanding the business are very practical, and are almost automatic when put into practice. Pages of unique advice on advertising ensure that maximum sales are secured, and sources of supply are described in detail – for both televisions and new/used spares. Monochrome sets are also covered, as are invisible" cabinet repairs. Plus FREE on-going advice and FREE regular up-

You can start tomorrow - but you'll need our guide. The latest big illustrated edition is out now, and costs just £4.95 - a small price to pay for financial independence!


ORDER TODAY FROM:

GLOBUS INDUSTRIES LTD., UNIT 18, DARLEY ABBEY MILLS, DERBY.

To: Globus Industries Ltd	d., Unit 18, Darley Abbey Mills, Derby.
	How to Deal Successfully in Used Colour Televisions
I enclose cheque/p.o. for £4	1.95.

NAMEADDRESS

## Access makes regular viewing even easier



If you watch our TELEVISION every month why not take out a regular subscription and have this important magazine delivered direct to your door every month. It's straight-forward, quick and easy because now you can use your Access Card to take out a subscription. Just use the order form below to get your Access card account charged with the price of a subscription or order through Access by phone on (01) 886 6433. If you pay by cheque or postal order, use the subscription order form in the usual way.

Complete this port					sca	rd ac	cou	nt. I	auth	oris	e yo	utod	ebit
My Access no. is		T		Γ	Γ			E	Ι.				
Block letters please)													
Name					-								
Address													

#### **Subscription Rates:**

UK. Isle of Man. Channel Islands and Irish Republic £10

Overseas £11

Unless you are phoning your order, complete and post this order form to: Television 2613 King's Reach Tower, Stamford Street, London SE1 9LS.

#### TELEVISION TUBE SHOP LTD

#### **BRAND NEW TUBES AT CUT PRICES**

A28-14W£21.95	9AGP4	£21.82		
A31-19W/20W <b>19.95</b>	190AB4/C4	23.00		
	230DB4CT468	31.00		
A31-120W/300W <b>17.95</b>	240DB4/240AB4A	22.00		
A31-410/510W <b>17.95</b>	CT507 equiv			
A34-100W/510W <b>18.50</b>	CT512			
A34-514W <b>24.25</b>	310DGB4/DMB4			
A38-160W/170W17.50	310EUB4			
A44-120W/R <b>25.00</b>	310EYB4	18.75		
A50-120W/R <b>19.00</b>	310FXB4			
A59-23W/R21.50	310GNB4A			
	310HCB4			
A61-120W/R <b>21.00</b>	340AB4			
Some Rebuilt Japanese	340AYB4			
& European Types	340AXB4			
Available from	340RB4/CB4			
£14.00 +VAT £2.10	340AHB4	26.00		
Old Bulb required.	RIGONDA 6"	14,00		
COLOUR TUBES				

#### (NEW & MULLARD/THORN COLOREX)\*

(IND III OC III O			٠,
12VARP22	£62.50	A56-120X	£54.00
330AB22	73.50	A56-410X	64.00
A44-271X		A56-500X/510X	63.00
A47-342X		A63-120X	63.00
A47-343X		A66-120X	
		A66-140X/410X	
A49-191X			
†A51-161X		A66-500X/510X	
A51-220X	55.00	A67-120X	65.00
A51-500X/510X	64.50	A67-140X/200X	69.50
A51-570X		A67-150X	75.00
A31-370/A		- 1.6 - 0 - 1 *	

\*Old Bulb Required for Colourex\*
ADD 15% VAT TO ALL THE ABOVE PRICES.
†PRICE ON APPLICATION
ALL TUBES TESTED BEFORE SALE & FULLY GUARANTEED

TELEVISION TUBE SHOP LTD 52 BATTERSEA BRIDGE RD., LONDON, SW11.

Tel. 228 6859/223 5088 CARRIAGE: Mono £3, Colour £10.

#### **COLOUR SETS GALORE**

Hundreds in Stock. From £20. Guaranteed Complete.

Mono's and non-complete sets from £3. Most makes available.

**QUALITY COLOUR TUBES** 

Reconditioned and used tubes. From £10 Guaranteed.

Don't delay, ring today.

#### ALPHA TUBES (DUNSTABLE)

53 Lowther Road, Dunstable. Tel. (0582) 68934

TRADE

### MAIL ORDER ADVERTISING

British Code of Advertising Practice Advertisements in this publication are required to conform to the British Code of Advertising Practice. In respect of mail order advertisements where money is paid in advance, the code requires advertisers to fulfill orders within 28 days, unless a longer delivery period is stated. Where goods are returned undamaged within seven days, the purchaser's money must be refunded. Please retain proof of postage/despatch, as this may be needed.

Mail Order Protection Scheme
If you order goods from Mail Order advertisements in this magazine and pay by post in advance of delivery. Television will consider you for compensation if the Advertiser should become insolvent or bankrupt, provided:

(1) You have not received the goods or had your money returned; and
(2) You write to the Publisher of Television summarising the situation not earlier than 28 days from the day you sent your order and not later than two months from that day.

Please do not wait until the last moment to inform us. When you write, we will tell you how to make your claim and what evidence of payment is required.

We guarantee to meet claims from readers made in accordance with the above procedure as soon as possible after the Advertiser has been declared bankrupt or insolvent.

This guarantee covers only advance payment sent in direct response to an advertisement in this magazine not, for example, payment made in response to catalogues etc., received as a result of answering such advertisements. Classified advertisements are excluded."



Complete with Tested Tubes and Good Cabinets 4 for £75

**PYE 205** Complete 6 for £50 Singles £10

DECCA **BRADFORD'S** Complete 6 for £75 Singles £14

**UNBEATABLE TERMS FOR BULK PURCHASES** 

**FRESH STOCKS** ARRIVING WEEKLY

Above prices plus VAT

VCR Brand New O VCR Re-conditioned ExDemo's Fully Guaranteed for 3months Singles £135 4 for £500 (Any

THORN 3500's Complete

6 for £100 Singles £20



(Formerly Tritel Northern) 1043 Leeds Road, Thornbury Roundabout, Bradford West Yorkshire Tel: (0274) 665670

EMO - EUROSONIC - GRUNDIG - TELETON + ALL BRITISH MAKES ETC., ETC. ● ALL SPARES READILY AVAILABLE ●

#### IMMEDIATE CREDIT AVAILABLE— (Written details on application) -TRADE ONLY

Almost any TV Component supplied by return "off the shelf" e.g. LOPTX -EHT trays - droppers - OSC coils - switches - cans - smoothers - I.C.'s, etc., etc.

YOU CAN BE 95% SURE WE CAN SUPPLY ANY TV COMPONENT BY RETURN IF YOU NEED SPARES FAST - RING NOW!

ACCESS AND BARCLAYCARD ACCEPTED.

Applies to U.K. only.
S.A.E. FOR FREE WALL CHART

E-PART (WTON) THE TELECENTRE, WORCESTER ST., **WOLVERHAMPTON** (0902) 773122

## HIGH GAIN AERIAL BOOSTERS

B45 H/G UHF Television Tunable over the complete UHF band. Gain above 20dB, noise 2.8dBs. B14 - Band 3 VHF Television -

Tunable over the complete Band 3 (Channels (E) 5 to 13). Also covers Aircraft & 2 meter Amateur Bands. Gain above 28dBs. Noise 2.8dB. PRICE each £8.70.

AERIAL AMPLIFIERS
Aerial amplifiers can produce remarkable improvement on the picture and sound in fringe or dif-

B45 - For Mono or Colour this is tunable over complete UHF television band.

B11 - For stereo or standard VHF/FM radio.
B12 - for VHF television band 1 & 3.

All amplifiers are complete and ready to use Battery type PP3 or 8V to 18V DC next to the set type fitting. PRICES £6.70 each.

#### **TELEVISION VALVES**

PL519-PY500A 75p each All mono valves 35p each.

Goods despetched on receipt of order.

All Prices Include VAT at 15%. P & P per Order 30p. S.A.E. for Leeflets, Access Cards.

ELECTRONIC MAILORDER LTD, 62 Bridge St, Ramsbottom, via Bury, Lanca. BLO 9AGW. Tel Rams (070 682) 3036.

### N.G.T. COLOUR TUBES

First Independent Rebuilder with

#### B.S.I. CERTIFICATION

(Certificate No. 004)

2 year guarantee: 4 year option


All Colour Tubes are debanded, high temperature pumped and rebanded using new adhesives and new tension band. 19" £30, 20" £32, 22" £33, and 26" £38.

No exchange tube required on delta types.

N.G.T. ELECTRONICS LTD., 120, SELHURST ROAD, LONDON S.E.25

Phone: 01-771 3535. 20 years experience in television tube rebuilding.

add VAT at 15%



#### **SETS & COMPONENTS**

#### CAMPBELL ELECTRONICS LTD. **COLOUR T.V. PANEL EXCHANGE/ REPAIR SERVICE**

THORN, RANK, PHILIPS, GEC, DECCA, TELPRO, GRUNDIG etc.

90 Day Guarantee on all repairs - same day postal service.

Telephone Telford (0952) 502422 for catalogue and price list.

#### CAMPBELL ELECTRONICS LTD...

Unit 5, Heath Hill Estate, Dawley, Telford, Shropshire.

T/V ENTHUSIASTS here is your opportunity 20", 22" GEC C/TVs fully serviced and working. Buy as seen £33. B/W £9. Unlimited spares. Circuits available for same £1.50. Query service letter only. P.O. £1. If you've got the TV bug visit VOLTOHM ELECTRONICS, 71-73 Barlow Road, Levenshulme, Manchester M19. Tel. 061 248 6590.

#### NEW MONO **PORTABLE TV**

TUBES £19 inclusive
1 year guarantee - £3 delivery including Ireland. State number on tube to:

reland. State number on tube to:
U-VIEW (TUBES)
29 Warmsworth Rd, DONCASTER,
Yorkshire DN4 ORP.
Tel (0302) 855017 ^ALLERS RING FIRST

#### **TELEVISION TUNER REPAIRS ALL TYPES**

BRITISH, EUROPEAN JAPANESE ETC.

MEN-TU ELECTRONICS LTD. SALTERNS LANE. FAREHAM, HANTS.

TEL: 0329-235116

## **SMALL ADS**

The prepaid rate for classified advertisements is 29p per word (minimum 12 words), box number 60p extra. Semi-display setting £5.64 per single column centimetre (minimum 2.5 cms) All cheques, postal orders etc., to be made payable to Television, and crossed "Lloyds Bank Ltd". Treasury notes should always be sent registered post. Advertisements, together with remittance, should be sent to the Classified Advertisement Dept., Television, Room 2612, IPC Magazines Limited, King's Reach Tower, Stamford St., London, SE1 9LS. (Telephone 01-261 5846).

#### **NOTICE TO** READERS

Whilst prices of goods shown in classified advertisements are correct at the time of closing for press, readers are advised to check with the advertiser to check both prices and availability of goods before ordering from non-current issues of the magazine.

#### TRADE ONLY

#### N. W. ELECTRONICS

CLEARANCE SALE LARGE QUANTITY OF GOOD CLASS

#### **COLOUR TELEVISIONS**

BUSH, PYE, GEC, THORN, PHILIPS ETC Excellent Cabinet Condition. Genuine Change Over TV's and Repossessions.

#### FROM ONLY £15!!! DELIVERY ARRANGED

We export large quantities of TV's weekly. Can we help you? **Discount on Quantity Orders.** 

#### OVER 1,000 MONO TV's IN STOCK FROM £5

100's colour tubes suitable for reconditioning. Working colour TV's to order, i.e. Bush 20"/22" 2 I.C. excellent picture, ready to sell. **Only £39.** 

CALL AND SEE OUR SELECTION

#### WHITE GOODS

All types of Washing machines, Vacs, Fridges, Cookers, etc. Hoover Autos, Servis, Hotpoint, Hoover Uprights, Vacs. 500 always in stock. Fully reconditioned Hoover Twin Tubs and Upright Vacs, all models. Phone for details. PAY US A VISIT YOU WILL NOT BE DISAPPOINTED

#### N. W. ELECTRONICS

BOLINGBROKE BUILDINGS, BOLINGBROKE STREET, BRADFORD 5. Telephone 0274 390121 3 minutes from Motorways.

SOLID STATE SETS. Complete Grundig, Nordmende (UHF/VHF) also panels (Tested). 0785

#### **COLOUR AND MONO TV's**

Comp with tested Comp CRT untested Thorn 8/8½K, G8. Grundig etc Bush, Telpro, Decca £30 £25 £25 £20 Pye & GEC Hybrid Korting, A. Bush £15 £10

Good working Decca Bradford £30 each. Good working single standard mono £9 each. Untested 10p, slots £2 each. Thousands of panels (a 50p each. Fully tested tubes - any standard size £10. Tested colour valves Output valves 50p each; Small valves 20p each

#### LAVITE LTD.

Viaduct Mills, Market Street, Milnsbridge, Huddersfield. Tel. 0484 643273.

(Callers by prior appointment)

SECOND HAND COLOUR TV spares and tubes, most makes. Telephone Southport (0704) 74411. Anytime.

**EUROLEC U.K.**Telephone 01-669 2611. Telex 893819 Address for correst

35 Sandy Lane South, Wallington, Surrey SM6 9RF.

(Callers to office by appointment only)

We are pleased to advise delivery of further supplies of Philips VCRs and cassettes.

1502s, sound working order 1502s, requiring attention 1500s, sound £90.00 £65.00 £75.00 £50.00 1500s, requiring attention

(Collection preferred on these) 1700s – please phone for details

Note: Two VC30 supplied gratis with each machine. New VC60/LVC120 £11.00 (Limited supply)

£8.50 £6.00 (Limited supply) £6.00 £4.00 New VC45 New VC30 Used VC45 Used VC30

Used VC15/20 [Minimum order 6 cassettes of which 3 must be used

CCTV equipment, colour cameras: Please write with

CCTV equipment, colour cameras: Please write with specific enquiries.

Lenses: 16mm 'C' mount (no iris) £10.00. Wide angle 'C' mount £30.00. (Regret we have no zoom lenses at present but customers can be advised upon receipt of SAE).

VHS-BETA Cassettes (quantity orders only at present). Please telephone or telex.

We will be pleased to quote for equipment for schools, hospitals and other authorities on both new and second user equipment.

Note: Prices include VAT, packing and postage,

except where stated.

[Existing clients on VCR tapes may deduct 5% from cassette prices shown]

VAT Reg. No. 335 7096 45

IRELANDS LARGEST TV DISTRIBUTOR
THOUSANDS IN STOCK INCLUDING BUSH 2 IC, PHILIPS G8, ITT, DECCA BRADFORD, GEC AND PYE SOLID STATE, GRUNDIG, JAPANESE etc. COLOUR FROM £10 MONO FROM £1.

COLOUR FROM £10 MONO FROM £1.

Delivery can be arranged.

ALSO DISTRIBUTORS OF NEW TELEVISIONS, VIDEOS, MUSIC CENTERS,

(GRUNDIG, HITACHI, GEC etc.)

C.Bs. TELEPHONE EQUIPMENT, AERIALS,

+ AMPS, TUBES, SPARES etc.

TELETRONICS, IRELAND, SESKINORE, OMAGH, CO. TYRONE.

TEI: Eintong 241220

TEL: Fintona 841389 (STD0662)

## SUFFOLK TUBES LIMITED

214 Purley Way, Croydon, Surrey. Tel: 01-686 7951/2/3/4

SUPPLIERS OF MONO AND COLOUR TUBES TO MAJOR RENTAL COMPANIES.

ALL COLOUR TUBES HOT PUMPED AT 385c AND REBANDED TO BRITISH STANDARD. 415 1972 CLAUSE 18-2.

19" and 22" TUBES APPROVED, OTHER TYPES PENDING.

BRITAINS LARGEST INDEPENDENT REBUILDER FOR 21 YEARS.

#### **TELEVISION**

Trade Supplies of Good Quality Colour & Mono TV's. Most Makes available, suitable for Sale or Re-Rent.

GENERAL UNION STREET, **FACTORS** 

DONCASTER (0302) 49583-68416

**GOOD MOTORWAY ACCESS** 

#### LIVERPOOL TRADE TV THORN DECCA PHILIPS BUSH ALL GOOD CABINETS

**LOW PRICES** 

PANEL EXCHANGE FROM £8 110A Beechwood Road, Liverpool 21.

#### **TVDX EQUIPMENT**

VHF-UHF convertor. 12V supply required. Superb DX performance £11.90. Bandi double notch filter, 40dB+ attenuation, state channel £17.50. 48-88MHz Mosfet preamp, 25dB gain, very low noise, mains powered £26.50. Band III model same price. Stay tuned for 4GHz satellite equipment, available very shortly.

H. COCKS, Cripps Corner, Robertsbridge, Sussex TN32 5RY. Tel. 058083-317.

JAPANESE COMPONENTS. Large selection. S.A.E. for list. Horsforth Television Centre, East View, Broadgate Lane, Leeds LS18.

### NETT (NE)LTD.

**UNIT 38A BEDESWAY,** BEDE INDUSTRIAL ESTATE, JARROW, TYNE & WEAR TEL: 896197

Due to shrewd purchase working sets available including Bush, Philips G8, Decca 30 series at £28 singles or down to £20 in 20s, untested sets from £10.

Call in or ring Sam Wilson soon.

#### **CAMPBELL ELECTRONICS LTD.**

Distributors of specialist spares to radio and television service depts.

We stock semiconductors, I/Cs, special T.V. and audio spares, service aids, rebuilt CRTs etc.

Fast off the shelf delivery of stock items. Send S.A.E. or telephone for full catalogue and price list.

#### **CAMPBELL ELECTRONICS LTD.,**

Unit 5, Heath Hill Estate. Dawley, Telford, Shropshire. Telephone Telford (0952) 502422.

## **BILLINGTON**

For TV Valves, Vintage Electronics. See our advert on page no. 461.

TURN YOUR SURPLUS capacitors, transistors, etc., into cash. Contact Coles-Harding & Co., 103 South Brink, Wisbech, Cambs. 0945 4188. Immediate settlement.

## COLOUR T.V.s

PHILIPS G8 COMPLETE 22"-26" from £25 Working Panels from £12.50

> DISCOUNT FOR **BULK BUYERS**

TEL: 965 1230 & 961 3997

SMITH ELECTRONICS 43-43A, PARK PARADE, HARLESDEN, LONDON N.W.10.

T.V. SPARES, PANELS AND MANUALS PHILIPS · GRUNDIG

**TELEVIEW** 01-994 5537 194, Acton Lane, London W.4.

BULK BARGAIN T.V. SERVICE PACK
Contains at least £50 worth of T.V. service components
and accessories. Loads of hard to obtain T.V. spares
and components. Ideal for the service engineer. Only
£12.50, car. £2.50. Ref. Guar. HAVE YOU SEEN THE
£12.50, car. £2.50. Ref. Guar. HAVE YOU SEEN THE
£12.50, car. £2.50. Ref. Guar. HAVE YOU
SEEN THE
£12.50 and electronic items at unbelievably low prices. Probably the cheapest in the country. Send 40p for GREEN
CAT and receive FREE RECORD SPEED INDICATOR.

MYERS £LECTRONICS, Dept. TV2,
12/14 Harper Street, Leeds LS2 7EA.
Callers welcome at our NEW retail premises.
Open 9 to 5 Mon to Sat. Tel. 452045.

#### **COLOUR TUBES £25**

2 for £46 - 22" (A56) 20" (A51) re-gunned to a high standard with one year guarantee. Guaranteed slightly used 20"-22" tubes £15 each. 2 for £28 with 3 month guarantee. All

ig tested. Prices inclusive, plus £6 delivery per tube (UK mainland). No need to spend £6 returning old tube if you buy from us.

CASH & CARRY ONLY 17", 18", 19" £29. 20", 22" £25. 26" £35. In line tubes re-built. New mono tubes £14.

**Callers Ring First** 

U-VIEW (TUBES)

29 Warmsworth Rd., DONCASTER, Yorkshire DN4 0RP Tel: (0302) 855017 (Open 7 days)

•••••

#### T.V. PATTERN GENERATOR

UHF output plugs straight into aerial socket no other connection required.

Crosshatch + 4 patterns Crosshatch - Greyscale UHF Modulator with video £17.25 £18.50

and sound inputs £2

Prices include P&P and VAT. SAE for details:

£22.50

C. L. JERVIS 15 Mercer Grove, Wolverhampton, WV11 3AN. Tel. (0902) 23916.

## REPLACEMENT **PANELS & MODULES** by LEDCo **ALL BRAND NEW!**

#### **TELEVISION**

Philips 570	IF Filter/Gair	it	£6.75
Pye 713/731	Detector Un		£8.00
Philips G8	Convergence		£18.00
Philips G8	AFC Unit		£6.80
Philips G8 Pye Hybrid Pye Hybrid Pye Hybrid etc.	Vision Gain Audio Modu CDA Panel PL802	ıle	£7.50 £7.00 £18.50 £3.05

#### WASHING MACHINE MODULES FOR

Hoover AC & DC	£8.10
Hoover 1100 Series	£10.15
Hotpoint AC	£8.20
Servis DC	£8.10

C.W.O. Add VAT. Qty discounts

#### **Domestic Electronics.**

7 Highlands Road, Badgers Mount, Kent.

CASED ISOLATION TRANSFORMERS 500W max suitable TV work £8.00 + £2.85. Good working Test Equipment P.S.U's. List: Tel. (0296) 841631, or write S.H.E. 5 St. Joseph's Park, Ballycruttle, Downpatrick

#### **SETS & COMPONENTS** CONTINUED

#### RANK BUSH MURPHY TV Panels Repair,

Bv RRI expert engineers. Same day return with 100 days guarantee. 823, Z718, 179, T20, T26 chassis covered. Contact for price list & economise.

T.K. Panels Service, 31 Leaves Spring, Stevenage, Herts. Tel: 0438 61567.

TRIPLERS - PRICES REDUCED

Thorn 3000/3500 Thorn 9000 **£3.65** inc. p.p. Add 55p V AT.

UNIVERSAL l year guarantee The UNIVERSAL TRIPLERcan be used in post G.E.C., I.T.T., Pve. Rank, Decca & Continental

WING ELECTRONICS.

15 Waylands, off Tudor Rd, Hayes End, Middlesex

#### **BARGAIN PACKS!**

New, branded components, incl. res; w.w. res; var. caps; cer. caps; electrolytic can caps; i.c.s; diodes; rectifiers; pre-set pots; slider pots; etc. etc.

1 PACK for £2.50 plus £1 p&p 3 PACKS for £7.50 p&p free. PACK VALUE £10.00 TRADE

Allow 28 days. Trade enquiries welcome. JAYSOUND (HALLIWELL) 16 Hazeldene Close Bury, Lancs. BL9 9SA.

Tel: Northwood 27019	01-845 2036		
RETACH LTD. Rear 78 High St., Northwood, Middx.			
COLOUR SET RANK & 1			
COLOUR TUBES REBUIL	T 2yr guarfrom £28		
RANK PANEL (TESTED	0K)		
DECODER 1 IC ONLY£11	POWER SUPPLY£6		
TIME BASE£11	CONVERGENCE£6		
IF£9	TUNERS		
ALL PRICE + VAT	£2 POST & PACKING		

#### TELFURB TV LTD

FOR THE BEST IN REFURBISHED COLOUR TV. OUR PRICES START FROM £35 + VAT AND ARE READY FOR IMMEDIATE INSTAL-LATION. IDEAL FOR RENTAL COMPANIES WISHING TO **EXPAND ON LOW CAPITAL OUT-**LAY. MOST POPULAR MAKES AVAILABLE.

> TEL: 08677 3849 51-53 HIGH ST. WHEATLEY OXFORD

PROFESSIONAL STICK DE-GAUSSING-COILS

£18 EACH INCLUSIVE & DELIVERED 1 Year Guarantee.

**U.View (Tubes)** 29 Warmsworth Road, DONCASTER, Yorkshire DN4 ORP. Tel: (0302) 855017.

#### **PERSONAL**

TELEVISION ENGINEER REQUIRED, part-time evening/weekend work, Bristol area. Tel. Almondsbury 614136.

NEWLY ESTABLISHED VIDEO SHOWROOM requires part-time or freelance colour video Service Engineer, with own workshop or equipment. Phone Mr. Shaw, Windsor 67774.

#### **VETERAN & VINTAGE**

#### "SOUNDS VINTAGE"

The only magazine for all vintage sound enthusiasts packed with articles by top writers, covering gramophones, phono graphs, 78s, wireless, news, history views etc.

All back-numbers to No. 1 available. Send 75p for sample copy

28 Chestwood Close, Billericay, Essex

#### **FOR SALE**

THORN 3500 22" working, £55. Grundig 3010 26" U/S £30. - Tel. 01-749 6978.

DX TVs SONY TV112UM, Sinclair, both multi standard and first class condition. Best offer. Highcliffe (04252) 3027.

CUSTOM BUILT Teak louvre fronted floor standing cabinet containing "Television" 22" colour TV fully assembled but unaligned and all relevant magazines. £300. QTH Cambridge Box. TV171.

COLOUR TV's - good working, £25 each, any quantity. Most makes, sizes available. Tel. Coventry (0203) 714213

RADIO AND TELEVISION Servicing, 1959-1968, good condition, £24 o.n.o. Bournemouth 36482.

PHILIPS N1502 V.G.C. Tapes £55. Tel. Leicester 738136 between 6p.m. to 8p.m.

#### WANTED

WANTED RADIO & TELEVISION Servicing Books 1970-71, 1972-73, 1973-74. High price offered. 051-677-6668

#### SERVICE SHEETS

Thousands of different full size service sheets

Thousands of different manuals of all kinds in stock.

(Many of above are unique to us and obtainable nowhere else.) Any published single service sheet still only £1 + s.a.e.

British CTV circuit/layouts from dual to latest from Decca, G.E.C., ITT, Philips, Pye, Rank, Thorn, etc.

Continually updated - 3 giant binders only £39.50 - latest update includes Thorn 9200 to 9800.

Revised foreign C.T.V. Repair System in 2 huge binders plus 3 Repair Manuals for £39.50.

Contains chassis from Grundig, Hitachi, Korting, Kuba, Luxor, Mitsubishi, National P., Nordmende, Sharp, Skantic, Toshiba, Zanussi.

Any Repair Manual only £6.50 for the first - £6 each thereafter.

Save £6.50 on complete set of 11 unique TV repair manuals - only £60. Mono + colour from dual standards to recent sets, McCourt & Tunbridge.

NEW Tunbridge Portable Mono TV Repair Manual - Pre Publishing Offer at £5.50 each (save £1).

NEW Full details HOW TO BUILD YOUR OWN TRANSISTORDIODE TESTER - price £1.55 post free.

S.A.E. any quotation, also price its, pargain offers, details of our unique TV repair systems. Service sheets and all stock manuals by return of post.

Phone: 0698 883334, anytime. Callers 4-6 pm. weekdays, Saturdays 11 am.-1pm only.

TECHNICAL INFORMATION SERVICE
76 CHURCH ST., LARKHALL, LANARKSHIRE ML9 1HE

#### 30,000 SERVICE SHEETS IN STOCK. COLOUR MANUALS ALSO AVAILABLE

TV Monos, Radios, £2.00. Tuners £2.00. Tape Recorders, Record Players £2.00. Transistors, Stereograms & Music Centres £2.00 + SAE. Also Colour Available. Car Radios £3.00 + SAE. All Radiograms £2.00. State if Circuit will do if sheets are not in stock. All TV Sheets are full-length 24×12, not in Bits & Pieces.

All other Data full-lengths.

TV Catalogue with order. All Sheets £2.00 except Colour. Old Valve Radios

C. CARANNA, 71 BEAUFORT PARK, LONDON NW11 6BX. 01-458 4882

MAIL ORDER
S.A.E.

SAF	UHDI	<b>RST</b>	<b>PUBL</b>	<b>ICATI</b>	ONS

**Television Service Sheet Specialists** 

Workshop Manuals, large selection of Japanese and European TV Sheets. Callers 5.30-7.00 pm. Send S.A.E. for Catalogue and Enquiries:

49C Yorktown Road, Sandhurst, Camberley, Surrey GU17 7AG.

_	ORDER FORM PLEASE WRITE IN BLOCK CAPITALS  Please insert the advertisement below in the next available issue of Television for				
	insertions. I enclose Cheque (Cheques and Postal Orders	•		made payable to Television)	
				•	
NAME			Send to: Classified Advertisen		
ADDRESS	S		King's Reach Tower, St London SE1 9LS. Rate	ent Dept., Room 2612,	

**JUL 82** 

#### **BOOKS & PUBLICATIONS**

ANY PUBLISHED SERVICE SHEET £1 + S.A.E. Thousands different repair/service manuals/sheets in stock. Repair data your named TV £6.50 (with circuits £8.50). S.A.E. Newsletter, price lists, quotations. AUST. 76 Church Street, Larkhall, Lanarkshire. (0698 883334).

DX.TV

The **2nd Edition** of "Guide to World Wide Television Test Cards" by Keith Hamer and Garry Smith is now available. Over 100 countries are featured with 240 photo's of Test Cards. Clock and Identification captions etc., plus additional information on transmission standards, colour systems and Services. Available price **£2.85** fully inclusive World-wide (Air Mail Europe £3.25; Rest £3.60) from:

HS PUBLICATIONS
Dept. T(F), 7 Epping Close, Derby DE3 4HR.

#### **EDUCATIONAL**

#### **TELEVISION COMPUTER RADIOCOMMUNICATIONS** & RADAR SERVICING

- YEAR full-time Modular Diploma course to include a high percentage of practical work.
- ELECTRONIC PRINCIPLES (1st)
- ELECTRONIC PRINCIPLES (2nd)
- MONOCHROME TV
- COLOUR TV. CCTV & VCR
- MICROELECTRONICS & DIGITAL TECHNIQUES
- MICROPROCESSORS & **COMPUTERS**
- RADIOCOMMUNICATIONS & RADAR

Each of the above Modules are 13 weeks in duration. Individual Modules can be arranged for applicants with suitable electronics background.

Subject to approval, students will be awarded a TEC Diploma in Electronics & Communication Engineering on completion of the full course.

Next session starts September 13th.

Prospectus from:

#### **LONDON ELECTRONICS** COLLEGE

Dept: PP, 20 Penywern Road, London SW5 9SU. Tel: 01-373 8721.

#### COURSES

VIDEO RECORDER TRAINING COURSES. Due to overwhelming demand, Mrs. Beeching has had to quickly organise yet another two more courses. On 24th and 25th July, and 18th and 19th Sept. 1982. Those people who did not get on the April course, please book immediately. All others please contact her at: Newark Video Centre, 108 London Road, Balderton, Newark, Notts. Tel. (0636) 71475.

#### **MISCELLANEOUS**

8mm FILM TRANSFER to any video format. Eurolec - Tel. 01-669 2611. Telex 893819.

BURGLAR ALARM EQUIPMENT. Latest Discount catalogue out now. Phone C.W.A.S. Alarm. 0274

## "TUBE REPLACEMENTS" OFFER

**SPECIAL TRIAL PRICES** 

#### "WELLVIEW" EXCHANGE COLOUR A44-271X A47-342X A47-343X £26 A49-120X £24 A51-110X £24 A51-110LF £26 A55-14X £28 A56-120X £28 A63-120X £33 £33 A66-120X A66-140X £33 A67-120X £33 A67-150X £33 If no exchange glass £4 extra

#### "WELLVIEW" EYCHANGE MONO

AAFFFAIFAA	LACITATIOL MICHO
A44-120 WR	£11
A47-26 WR	£12
A50-120 WR	£11
A59-120 WR	£12.50
A61-120 WR	£13.50
A31-300 NEW	£15
A34-100-510 NE	W £16

If no exchange glass £1 extra All above plus VAT @ 15%. Carriage £5.00 inc. VAT.

TUBES 18 MONTHS ALL **GUARANTEE** 

#### ALSO YOUR VALVE SUPPLIER **NEW AND BOXED**

(inclusive of VAT)

DY802=74p	ECC81=64p	EF183=78p
EF184=64p	ECC82=64p	PCF802=98p
PCL82=78p	PCL84=92p	PCL805=97p
PFL200=£1.15	PCL86=97p	PL504=£1.38
PY800=70p	PL508=£1.30	PY88 = 70p
•		PY500A=£1.52

#### NEWSFLASH

Mullard PL509-19

£5 inc. VAT

Postage and Packing 10p per valve. All orders over £10 Free of charge.

#### Camping - Self sufficiency - Emergencies Be prepared!

Fantastic 200 watt square wave inverter 12v input 200-240v AC output tested but no guarantee £20 + £3 VAT, p&p £3.

24v transistor fluorescent ballast units will run 2×4ft tubes and draw under 2 amps (Philips) £5 each + 75p VAT, p&p 70.

Dynamo torches complete with spare bulb. You need never buy torch batteries again. 2 for £5 inc. VAT, p&p 50p.

Ex rental colour TVs from £10 + VAT.

Allow up to 14 days for delivery.

#### TUBE REPLACEMENTS

Unit No. 1. Monmouth St., Bridgwater, Somerset. Tel. 0278 425690-722816

### **DISPLAY ELECTRONICS**

LEADERS IN TUBE TECHNOLOGY SINCE THE 60's.

#### REGUNNED COLOUR TUBES **2 YEAR GUARANTEE**

Up to 19"	£33.00
22"	£36.00
26"	£39.00

The above prices are for standard 38mm Delta Gun Types. Add £3 Gun surcharge for 20AX Types. Other in-line & P.I.L. Types, prices on application.

#### MONO TUBES 2 YEAR GUARANTEE

20" <b>£</b>	212.00
24" <b>£</b>	14.00

#### **BUDGET CORNER**

Buy any 5 mixed types Cash 'n Collect - Take 20% discount.

#### PRICES EXCLUDE VAT

#### CALLERS WELCOME

Late night Thursdays until 8pm Saturdays until midday.

N.B. Customers intending to collect orders are requested to telephone in advance:— even popular types may be out of stock for short periods.

#### WATERLOO ROAD, UXBRIDGE, **MIDDLESEX**

Telephone: Uxbridge 55800

NEW PHILIPS Infra-red	Thorn Tuner Panel, 6·100K	G11 6 Push Button 50p
Transmitter, 9 c.h. & Vol &	Pots & Components. NEW. NO	8 Core Screen Cable R.S. 35p per metre
THORN Front Panels. 6 slider		Line O/P Transformer
pots & knobs & touch button.	GEC Line O/P Trans & Rec Stick for Portable £3.00	<u> </u>
Ultrasonic transducter & I.C. & components & Mains		ITT CVC9 £7.00
Switch £3.75	RANK TOSHIBA	AT2076/38 ITT CVC40 Split Diode <b>£10.00</b>
GEC C2110 Line OP Transformer £7.00	Tube Base 25p	Philips G8 Line O/P
ZTX 109K 3p BC548 4p	LP1162 O/P STAGE €1.00	Philips G11 Split Diode £12.00
BC307 3p TIP29 10p BC147 4p SN76550/3R	Y933 <b>5p</b>	ITT CVC32 Chassis £30.00
BC148 4p 10p	IN914 5p	ITT PANELS
BC338 4p BFT34 10p BC237 3p IR106A 20p	BA248 5p	CMA10 £2.00   CMF40 £2.00   CMU40 £7.00   CMU30 £7.00
DECCA 80-100 Thyristors 35p	G11 Power Supplies £12	CMN40 £1.00 CMU45 £1.50
TDA1003 15p	REC & TRANS EACH 40 K Transducer 50p	CMC67 £3.75 CMA40 £1.50 CMH31 £2.00
TBA540 <b>40p</b> TDA2540 <b>40p</b>		CMS30 £1.50
TDA2560 <b>50p</b> TBA540Q <b>40p</b>	TIC 126 12 A 800 V 30p BPW41 15p	DIODE
SN76660 <b>30p</b>	BD437 <b>25p</b>	MR856 20 of £1.50
TBA800 30p SN76707 50p	PHILIPS NE511N £1.20	BF470 30p MC78M18 20p BF757 30p SL432 A/T 75p
TBA810 30p	GEC 2040 Line OP	ZTX213 4p CA3094AE 50p
CVC 45 Line O.P. Trans £4	Transformer £5.00	Infra Red Hand Set KT3 £18.00
CVC 45 Triplers £3.50 3500 Triplers £3.50	LD57 CA Infrared L.E.D. 15p	BD437 and BD438 on Heat Sink 50p
KT3 AE Sockets 25p	SAA5010 £2	International Rectifier EHT Diodes G770/HV34 6KV 3 for 8p
G11 Tuner Units £6.00	BD226 <b>20p</b>	6A/600V Stud Diodes 20p
G116 Button Key Switch £2.00	BUX84 <b>50p</b>	6A/1000V Stud Diodes 20p
G11 E/W Coil <b>50p</b>	LM337M Reg. 30p	Bridge Rec KBL02 4 Amp 28p
G11 E/W Transformer 50p G11 Line OSE Tran. 50p	PYE Line O.P. Trans	10 BU126 £6.00
G11.47/250 1Gp	Mono £3.00	10 BU208A
G11 8200pF/2000V 15p	BY229/400 <b>30p</b>	10 BU205 £8.00 10 BU105 £8.00
G11 11000/1500V 15p	Co. Ax. Plugs 10p	-
G11 Transient Suppressors 245V 25p	BYX72/300 <b>20p</b>	DECCA 100 Tripler £4.00
G11 Scan Coils £5.00	2SD180 TO3 80V.6A 15p	BSX 19-20 15p
KT3 AE Sockets 25p	2 SB407 Sanyo TO3 10p	20 Large Red LED £1.00 20 Small Red LED £1.00
G11 Mains On/Off Switch 40p		RANK & ITT Mains Remote On-Off Switch (720R) £1.50
ELC1043/05 NEW on Panel £4.00	Thorn T605 1 V NPN TO66 80 V 6 A 10p	Mains-dropper PYE 3R5+15R+45R 50p
20 BY298 3 Amp fast recovery	50 Mixed High Voltage	Thyristor 600V/4 amp C106M/2 24p
diodes £1.50	Ceramic Condenser £1.00	9500 THORN Tripler <b>£4.50</b>
4000 Thorn Frame Panel £5.00 4000 Thorn Power Supply £3.00	20 GECBlack Spark Gaps £1.00	
4000 Thorn Line OP	Mono Rank Line Trans T704	<u> </u>
Panel £20.00	A £3.50	THORN 3500 175+100+100 350V £2.00
Post £4. 15" T.V. Tube Hitachi; New £6.00	4000 Thorn Mains Dropper 35p	2SC2073 on Heat Sink 150 NPN 1.5 Amps 7p
NPN PNP 80V 6 Amp TO 66	20 I.C. Socket Mixed £1	RANK TOSHIBA Transductors TPC-2011 50p
O.P. Trans Piar 25p  GEC IC CBF16848, SN16861,	G11 Line Driver Transformer 35p each	Ultrasonic G11 Hand Set £12.00
SN1682 <b>50p each</b>		
Mixed Packs, Mounting Kits and Washers for Power	2 SD350A BU208A £1	SENDZ
Transistor 50p	G11 IF Detector £3.00	SEINDL
DECCA I.F. 80-100 £3.50	G11 Teletext Transmitter £19.00	001100115150
BRIDGE REC Wire leads KBP04 15p	G11 Chrome/Lumin Can £3.00	COMPONENTS
G11 Time Base Panel £12.00	G11 Chrome/Lumin Can 23.00	OCIVII CIALIATO
A.E.C. V/cap Resistor Unit	KT3 LOPT £3	_
U.H.F. with I.C. SAS 660 SAS 670 £3.00	BG200/43 Tripler £3	D. Whitworth,
KT3 200×25×25 385v £1	BU208A £1	63 Bishopsteignton, Shoeburyness,
BF458 10 for £1	RCA CA270 40p	Essex SS3 8AF.
Thorn 3500 Frame Panel £1.50 Thorn 900 Sound O.P. Panel.	KT3 2SD 200 Line Transistor£2	Telephone: 0702 32992
NEW £1.00		VA=
U321 T/Unit on Panel Cum 40 ITT £6.00	V.H.F. 3 Transistor Rotary Tuner Units D.X. T/V £1 NEW	VAT 15%, 50p Post.
Thorn 3500 L.F. Panel.	ITT CVC 32 Line O.P.	Goods despatched on receipt of order.

ITT CVC 32 Line O.P. Trans

£6.50

£3.00

Thorn 3500 I.F. Panel. NEW

*3*1

SENDZ (	201	/PON	IFNITC		8/350V	5р	TV 14 EHT REC	40p
		Worth,	AEIA I 2		8/300V	8p	TV 18 EHT REC	40p
63 Bishopste			uryness.		680/40V and 25V	5p	100K 40 Turn Pots G9-G11. Thorn	And <b>20</b> p
Es	sex SS	S3 8AF.	•		47/250V	10p	3500 6 Push Button	£1.00
•		0702 329	92		33/450V	15p	NE 2B6H Small Neon Lamp	
		50p Post.	of order		2200/25V	10p	GEC	
Goods despar	tcnea o	n receipt	or order.		-1/600V	15p	20 small LEDs	£1.00
TUNERS		ITT BG 1	00/41	£3.00	·1/800	10р	TV XTALs 4-433-619KHz	50p
MITSUMI small v/cap tuner unit	ts	BG 100/6		£3.00	·1/1000V	10p	TV XTALs 8867-238KHz	40p
UHF £	£4.00	TBW fits	Autovox, Saba, G		·1/2000V	15p	6MHz Crystal	50p
MITSUMI small v/cap tuner unit VHF £	ts 23.70	Tanber	g	£4.00	·47/1000	30p	Infra Red Emitting Diodes T 30P	TL 20p
	£5.00	TCZ		£2.50	·01/1000V	10p	- JUF	20p
New. ELC 1043/05 Mullard on	-5.00	TAU		£1.25	22/375V	15p		
	£4.00		FOCUS UNITS		·047/1000V	8p	THERMISTORS	
GEC 2040 6 Push Button Units a		THORN		£1.00	-0047/1500V	10p	VA 1104	35 <sub>F</sub>
	£6.50	THORN:	<del></del>	£1.00	1N8-1500V	10p_	ITT PT266 3W12	15 <sub>F</sub>
	£5.00	DECCA I		£1.00	1500M 35V	7p	PTH 451 A or B	10p
<del></del>	£7.00	DECCAS		£1.00	32 MFD 300V 2N2-1500V	10p 10p	PT37P fits Pye, Bush etc.	20p
	£7.00	ITTCVC	40	60p	8N2-1500V	10p	MR 501 3 amp 100V	7p
	£7.00	M	AINS DROPPER	s	6N2-2000V	10p 10p	MR 508 3 amp 800V	12p
<del></del>	£4.50	PYE 69-1	61	40p	ITT CV5 7 Push Button Unit	£7.00	Philips Snips	£1.50
	E5.00	PYE 731	3+56+27R	50p	2040 GEC 6 Push Button Uni	_	B9A Print V/Holder	5p
	£5.00		50R-40R-1K5	50p	v/cap	£3.50	PYE 697 Long V/Holder	15p
<u> </u>	£6.00		opper 50R-17R-1	K5 <b>50p</b>	PYE 6 P/B Unit for v/cap	£6.00	12"TV Tube Hitachi A31/30	00 £12.00
	£6.00	Coax Plug	s	12p	PYE 731 6 P/B Unit for v/cap	£2.00	Line OP Lopt CVC20	£4.00
<u> </u>	£2.50	De-solder		£4.00	4 Push Button Unit for v/cap	50p	V/U Meter	45p
MOSS FIT UHF/VHF DXT Tur Unit	ner <b>£9.00</b> _	_	ket and Lead	35p	THORN 1400/1500 4 P/B Ur		Convergence Panel GEC	£1.00
Small DX Tuner V/capp		Pye, Thor G11 G1	n, ITT, Thyristor,	Philips 60p	Mech	£7.00	Lead Split Diode LOPT	£1.00
175-220MHz auto changeover	£5.00		OSHIBA Tube B		GEC 8 Channel Touch Tune Unit	£4.50	ITT Push Button	25p
V/capp Tuner 50-300MHz auto			- THEAT TWO ES	ascs Jup	XK31234000 THORN Diod		THORN Push Button	20p
	£2.50		SPEAKERS	ŀ	FT3055	20p	MR 856	15p
V/capp Sylvania T/units VHF/		6×4 G11	25 ohm	£1.00	BD116	25p	Mains On/Off Rotary	13p
	£4.00	$5\frac{1}{2}\times2\frac{1}{2}$	3 ohm	£1.00	A1 Dioder 3500	10p	DP Push Button	12p
	£3.00	5×3	80 ohm	70p	BU137T	£1.00	PH1LIPSTuner/Unit UHF	£2.00
F6013 Rank Set		5×3	50 ohm	50p	BUY69 (RCA 1693)	80p	UHFTV Aerial Portable	50p
DECCA Bradford Tuner 5 butto	on £4.00	5×3	35 ohm	70p	THORNTransductor	£1.00	TV Sound Tuner Kit ideal for TV sound	r Hi Fi <b>£9.5</b> 0
SONY KV 1400 Tuner Unit	£4.00	_5×3	15 ohm	80p	Transductor AT404/41	50p	AD 149	80p
VHF Modulator CCIR	£3.00	_6×4	15 ohm	£1.00	Front End Music Centre		KBL005 4 amp 40V	25p
THORN 9000 Tuner on Panel	£7.00	7×3	70 ohm	£1.00	VHF/MW/LW Size 13×3½		LT340T 12V Reg	20p
9000 Frame Panel	£7.00	5×3	8 ohm	70p	Output stage for music centre	-	RANK TOSHIBA Prey from	
SANYO Rotary Tuner	£4.00	7×3	16 ohm	£1.00	Sony 1400kV Chroma Panel	£6.00	control Units Type 0354	£9.50
_		8×5	16 ohm	£1.50	Tuner Unit Sony	£3.50	TCE520	25p
MODULES			MULTI-CAPS	-	Touch Button Sony	£3.50	FUA 78M24UC	20p
	£1.00	2500/2500	0/63V	50p	ORP12	40p_	MC 7724CP	20p
	£2.00	470/470/2		50p		Op pair	MTO 309 THORNE	20p
LP1170 Seconds	50p	385V/330	OM	60p	BY212	10p	TIP 640	£1.00
LP1179 Seconds	50p	150/200/2		70p	NPN PNP 660/661	20p	2SC 2122A	£1.00
LP1162 New PYE OUTPUT STAGE	£1.50	100/200/3		40p	5·5MHz Filters 6MHz Filters	15p 25p	BRC 1693	£1.00
		400/200/2		£1.50	TV 11 EHT REC	25p	Touch Buttons RANK TOSHIBA	10p
TRIPLES		800/250V		40p	TV 12 EHT REC	30p	2SB566	10p
GEC 2028 Tripler	£2.50	700/350V		50p	TV 13 EHT REC	25p	THORN Hearing Aids	£3.00
GEC 2040 Tripler	£2.50		Pye, Bush, GEC		600. THORN Portable TV C	•		£10.00
DECCA 80 Tripler	€2.50	200/200/1		60p			Adaptor. For black and white ca	
PYE TBQ 5	£1.50		.00/32 325V	£1.00	Power consumption: 12V A.	Output vol	tate: 14V D.C. Dimensions 150	mm (w)
DECCA 80	£4.00	100M+30 350V	00M+200+100N	£2.00	$\times$ 80mm (h) $\times$ 120mm (d). A cable (2 metres)	ccessories	Mains lead and video/audio ren	
TBZ fits GEC 1028, 2028, 1040		220M+47	7M. 350V	60p			(pv	
<del></del>	£4.00 £4.00	400/400V	,	40p				
	£3.50	220/450V	,	40p				
	£4.50	4700/25V	,	25p				
THORN 9000	£3.50		CONDENSERS		DE ST. CHERL			
THORN 0500		15M/63	COMDEMBERS	5p	68	1		
				-P			100	
GEC 2110	£3.50			10n				
GEC 2110 4 LP1194 4	£3.50	750/50V		10p		િહ	( )	
GEC 2110 4 LP1194 4 GEC 2100 4			_	10p 5p 5p		ن ا		

INTEGRATED CIRC	THE	SN29848	50p	BD131	30p
CA270CE	50p	SN7472N	20p	BD132	30p
CA270CW	50p	SN75108AN	£1.00	BD135	30p
CA3089Q	50p	SN76001	£1.00	BD136	30p
MC1327	£1.00	SN76003* SN76013*	£1.00 £1.50	BD207	30p
MC1349	50p	SN76023*	£1.50	BC221	20p
MC1352 MC1358	£1.00 £1.00	SN76115	50p	BD228	25p
MC1336 MC14066BCP	£1.00	SN76131	50p	BD238 BD239	20p 12p
MC14069	£1.00	SN76226	£1.00	BD239 BD331	20p
MEM4956PT	£1.00	SN76227	60p	BD331 BD332	20p
M102485	£1.00	SN76530P SN76532	50p 50p	BD253B	35p
MCM2114 SAA1020	£1.00	SN76533	£1.00	BD416	25p
SAA1020 SAA1021	£4.00 £4.00	SN76544N	£1.00	BD595	35p
SAA1024	£2.50	SN76546	£1.00	BD596	35p
SAA1025	£2.50	TBA480Q	£1.00	BD681	25p
SA1130	£2.50	SN76650 SN76660	50p 50p	BD807	20p
SAA5000	£1.50	SN76620AN	50p	BD534 BF127	20p 20p
SAA5040 SAS560	£2.50 £1.00	SN76666	50p	BF137	20p 20p
SAS570	£1.00	SN76707N	75p	BF157	20p
SL901	£3.50	SN76708N	75p	BF180	20p
SL918-SL917 MOD	£2.50	TBA820	£1.00	BF181	20p
TAA320A	50p	ML236E ML237B	£1.50 £1.50	BF182	20p
TAA470	£1.50	ML238	£3.50	BF185	20p
TAA550 SAA570	25p £1.00	BTT822	£1.00	BF195	7 <b>p</b>
TAA700	£1.00	BTT6018-ML237B	£1.50	BF198	7p
TBA120A	40p	BTT8124	£1.00	BF199 BF200	7p 20p
TBA120AS	40p	BTT8224 SAS660	£1.00 £1.00	BF200 BF240	20р 7р
TBA120SA	40p	SAS670	£1.00	BF245	7р 7р
TBA120B TBA120SB	40р 40р	TDA2522	£1.00	BF263P	15p
TBA120U	40р 40р	UA783P3C	40p	BF264	15p
TBA120C	40p	UPC 1365C	50p	BF273	7 <b>p</b>
TBA1441-TBA440	£1.00	EQVTBA810	40p	BF274	7 <b>p</b>
TBA231	75p	SEMICONDUCTO	ORS	BF337	24p
TBA395 TBA396	50p	AC128	25p	BF338	24p
TBA440	75p £1.00	AC153K	25p	BF458 BFR79	12p
TBA440G	£1.00	AC176K	25p	BFT43	15p 25p
TBA510	£1.00	AF139	25p	BFY50	15p
TBA520	£1.00	AF239 AU113	25p £1.20	BFY90	20p
TBA530-	£1.00 £1.00	BA159	21.20 7p	BR100	25p
TBA540 TBA550Q	£1.00	BA182	7 <b>p</b>	BSX20	7 <b>p</b>
TBA560CQ	£1.00	BA248	7p	BT100A	30p
TBA560C	£1.00	BB103	7p	BT106	£1.00
TBA570	£1.00	BB105	7 <b>p</b>	BT109 BT138/10A	£1.00
TBA673 TBA720A	£1.00 £1.00	BC107	<b>7p</b>	BT151/800R	70p 70p
TBA750	£1.00	BC108 BC109	7p	BTY80	20p
TBA800	40p	BC109 BC139	7p 7p	BU105/104	80p
TBA810S	70p	BC147	7р 7р	BU108	£1.00
TBA820	£1.00	BC148	7p	BU124	50p
TBA890 TBA920	£1.00 £1.00	BC149	7p	BU126	80p
TBA920Q	£1.00	BC154	7p	BU137	50p
TDA2541	£1.00	BC157	7 <b>p</b>	BU204 BU205	50p £1.00
TBA950	£1.00	BC158	7 <b>p</b>	BU208	60p
TBA990Q	£1.00	BC171	7p	BU208A	£1.00
TCA270	£1.00	BC173 BC174	7p 7p	BU407	50p
TCA270Q TCA4500A	£1.00 £1.00	BC182L	7р 7р	BU426V	50p
TCA640	£1.00	BC183	7ρ	BU526	£1.00
TCA650	£1.00	BC207	7p	CA3089	50p
TCA660	£1.00	BC212	7p	R2008B	£1.00
TCA740	£1.00	BC213	7p	R2010B	£1.00
TCA800 TCA830S	£1.00 £1.00	BC237	7p	E1222 BDX32	20p £1.00
TCEP100	£2.25	BC238	7p	OA90	7p
TDA1003	£1.00	BC245 BC250	7p 7p	MJE51T	25p
TDA1170	£1.00	BC250 BC251	7р 7р	MJE2801	30p
TDA1190	£1.00	BC251 BC252	/р 7р	BY127	10p
TDA1327A TDA1412	£1.00 30p	BC257	30p	BY133 1600V/1 Amp	10p
TDA2010	£1.00	BC300	30p	BY134	10p
TDA2530	£1.00	BC303	30p	BY176 Type	25p
TDA2540	80p	BC307	<u>7</u> p	BY179 BY184	35p 25p
TDA2541	£1.00	BC308	7p	BY187	25p 10p
TDA2590 TDA2560	£1.00 50p	BC327	7p	BY190	40p
TDA2600	£2.75	BC337 BC338	7р 7р	BY206	10p
TDA2653	£1.00	BC350	20p	Fast Recovery	8p
TDA2002	£1.00	BC365	10p	600 Volt 3 A	10p
TDA2640	80p	BC413	7p	DIODE 2AM 600/80	)Ov
TDA2680 TDA2690	£1.00 £1.00	BC454	7p	BY164	30p
TDA2593	£1.00	BC460	25p	RGP30G	10p
TDA3190	£1.00	BC462	7p	BY210/400	5p
TDA3500	£2.00	BC463	7p	BY210/800	10p
TDA3560	£1.50	BC546 BC547	7р 7р	BY223 BY226	25p 15p
SN168ZAN	£1.00	BC548	/р 7р	BY254	15p 10p
SN16964 A N			· P	- · - · ·	r ob
SN16964AN SN29764	50p £1.00	BC559	7D	BY255	10n
SN16964AN SN29764 SN297728N	£1.00 50p		7p 25p	BY255 BY296	10p 10p

BY298	10p	9000 Thorn O/P Transistors
BY299	10p	with Heatsink T903 8v £1.00
BYF3123	40p	SW150 Surface Wave Colour
BYF3126	40p	TV Filter £1.00
BYX55/350	10p	TiC 126N Thyristor
BYX38/600	50p	
BYX38/300	25p	800v/12A <b>50p</b>
BYX71/350		Mullard Surface Wave Filter
	20p	RW154 Colour T/V Filter 60p
BYX71/600	30p	7 Seg Display, Led, Red 50p
BYX72/300	20p	
2N2222	7р	
2N3055	40p	1800/4KV 5p
2N4444	£1.00	4.7NF/5KV 10p
2SN30A	7р	180/8KV 10p
TIP29C/A	20p	210PF/8KV 10p
TIP31A/B	25p	270PF/8KV 10p
TIP32	20p	330PF/8KV 10p
TIP33B	20р 50р	
		1000PF/10KV 10p
TIP34	50p	1200PF/12KV 10p
TIP35	50p	ITT SPARE PANELS
TIP36	50p	
TIP41	30p	CVC9 Power Supply
TIP42	30p	Board £1.50
TIP100	30p	DECODER PANEL
TIP130	30p	
TIP2955S	40p	ITT CVC20-25 30-32-40
IN60	3р	£7.50
Y716	20p	Audio Amp Driver Mod £1.50
Y827	30p	ITT Control Panel 5 Sliders
BYW562A/1000v	8p	and Mains Lead £1.50
BYV95	8p	ITT 3 Sliders Control
BYV96D	10p	Panel £3.50
BITTOE	тор	2SC1030 £1.00
MIXED PACKS		
20 Convergence Pots	80p	TDA1010 £1.00
100 Mixed Sticks	£1.00	TA7607 £1.00
10 Thermisters	50p	TA7609 £1.00
20 Slider Pots	£1.00	TA7315 £1.00
30 Presets	50p	TDA2653£1.00
40 Pots	£1.50	TDA2560 £1.00
300 Condensors	£1.50	TDA7315 £1.00
300 Resistors	£1.50	Delay Lines TAU80 £1.00
150 Electrolytics	£2.00	TAU80 £1.00
15 Bulbs	40p	DL50 £1.00
100 Diodes	£1.00	DL70 £1.00
100 Fuses	£2.00	DL600 £1.00
100 W/W Res	£1.50	
300 Carbon Film Res	£1.50	
20 Slider Knobs	70p	3.15 AS Fuses <b>5p</b>
8 Mixed Gun Switches	50p	G11 Teletex Panel No.
20 I/C Holders	£1.20	3113-267-1597 <b>£30.00</b>
Red Green L.E.D.	£1.00	THORN R1039 50p
		THORN R1038 50p
DIODES		FE04/1/220/4 3 pin ITT 1
	7-	MFD 4 Amp Mains Filters
1 Amp 1600v	7p	25p
3 Amp 100v	7p	G11 Philips 0.91M/210v Scan
3 Amp 1200v	10p	•
MR856 3 amp diodes	10p	Coil Correction 25p
W004 Bridge	15p	Pots $10$ K $\Omega$ with switch 25p
W005 Bridge	20p	Pots $47K\Omega$ with switch 25p

## SENDZ COMPONENTS

63 BISHOPSTEIGNTON, SHOEBURYNESS, ESSEX, SS3 8AF

Reg. Office Only.

Callers by appointment only.

Add 15% VAT and 50p postage.

All items subject to availability.

Add postage for all overseas parcels.

Goods despatched on receipt of order.