

TELEVISION SPARES

All Makes

All Models

By return of post

LINE OUTPUT TRANSFORMERS FRAME OUTPUT TRANSFORMERS
DEFLECTOR COILS

LINE AND FRAME BLOCKING OSCILLATOR TRANSFORMERS
ALL POTENTIOMETER AND SLIDER CONTROLS
MAINS DROPPERS METAL RECTIFIERS
GERMANIUM DIODES FOCUS MAGNETS
ION TRAPS E.H.T. CONDENSERS

Our Range of Spares is probably the most extensive in the country and includes all Spares for Tape Recorders, Radio and Record Player Units.

Technical Advice Free. Service Manuals supplied on loan.

Terms: C.W.O. or C.O.D. All Components are supplied at list prices, plus 2/6 p.p.

Please enclose S.A.E. with all enquiries.

NEWBURY RADIO

272, ROMFORD ROAD, FOREST GATE, LONDON, E.7.

MARyland 3100



SOLDERING EQUIPMENT

THE INSTRUMENTS CREATED FOR THE DISCRIMINATING USER.

British & Foreign Pats., Regd. Designs, etc.

ILLUSTRATED
Protective Shield
(Cat. No. 68)
Instrument ½ Bit
(Cat. No. 70)
The ideal combination for transistor
and other intricate
work.

Apply direct for catalogues:-

ADCOLA PRODUCTS LTD.,

GAUDEN RD., CLAPHAM HIGH ST., LONDON, S.W.4.

Telephones MACaulay 4272 and 3101



TELEVISION TUBES REBUILT:-

A NEW GUN IN EVERY TUBE BUY DIRECT FROM THE FACTORY!

12 MONTHS' GUARANTEE

12" - - - £5. 0.0 14" - - - £5.10.0

17' - - - £6.10.0

Immediate dispatch on receipt of Remittance
SPECIAL TERMS TO THE TRADE
Carriage and insurance | 12/6 extra

MARSHALLS for TELEVISION LTD.


131 St. Ann's Road, Tottenham, London, N.15. STAmford Hill 3267

A REVOLUTIONARY NEW BRITISH INVENTION!

- ★ Uses standard tapes
- ★ Plays at $7\frac{1}{2}$ "
 per. sec. or 3
 other speeds
- Records direct from radio or microphone
- ★ Erase and fast rewind

£13.12s

Special movingcoil microphone and tape extra. EASY TERMS



Instantly turns any gramophone into a first-class Tape-Recorder and back into a record-player in a moment!

Gramdeck is completely *new*... a revolutionary and ingenious invention that instantly turns your gramophone into a tape-recorder and back into a gramophone at will! Slip the Gramdeck on to your turntable and you have the finest tape-recorder you've ever heard! Lift it off... your gramophone is ready to play records again. There are no motors or valves to go wrong—and

you get a quality that has to be heard to be believed! Everyone is praising the Grandeck.

"The quality is at least equal to that obtained from a good microgroove disc." says a leading professional journal.

"Ingenious—simple . . . why on earth did no one think of it before?"—THE TAPE RECORDER. "Thoroughly recommended." — GRAMOPHONE RECORD REVIEW.

"Quality of reproduction excellent . . . real hi-fi results . . potential is tremendous . . both designer and manufacturer should be congratulated."

—BRITISH RADIO & T/V RETAILERS RE-VIEW.

--BRITISH RADIO & I/V RETAILERS RE-VIEW.
"Better than many so-called hi-fi recorders . . . robust . . . carefully designed . . . excellent value."— AMATEUR CINE WORLD.

Gramdeck GRAMOPHONE TAPE RECORDER HIGH QUALITY TAPE-RECORDING FOR EVERY HOME

WORKS FROM ANY RECORD-PLAYER OR RADIOGRAM

Gramdeck records and reproduces with a wonderful depth and breadth of tone. Because it uses equipment that is already in your gramophone it only costs a fraction of the high-quality tape-recorder you would normally require. Full details, specifications, photographs, easy terms, etc., are given in the Gramdeck Book. Send for your FREE copy, today.

MADE BY THE FIRM THAT MAKES RADAR EQUIPMENT FOR VISCOUNTS & BRITANNIAS

43	R	6	= 19	R	O		1.0		D/	7	ī	и.	u	0	7,	٨	$I \cap$
u				-,	•	•	483	-			4			-	а.	•	

I would like to know how to turn my gramos phone into a first-class tape-recorder . . . please send me the Gramdeck Book—FREE and without obligation.

((Write if you prefer not to cut page)

NAME

ADDRESS

Gramdeck (Dept. PT/807) 29 Wright's Lane Kensington, London, W.8

GRAMDECK TURNS A TURNTABLE INTO A TAPE-RECORDER

BENTLEY ACOUSTIC CORPORATION LTD.

THE VALVE SPECIALISTS. 38 CHALCOT ROAD, LONDON, N.W.I. Telephone: PRIMROSE 9090
EXPRESS POSTAL SERVICE! ALL ORDERS DESPATCHED SAME DAY AS RECEIVED. FOR ONLY 2/6 EXTRA TELEPHONE FOR THAT URGENT ORDER TO BE DESPATCHED IMMEDIATELY BY OUR SPECIAL C.O.D. SERVICE.

0.22 1/4 6 CS	ANY ORDER INSURED AGAINST DAMAGE IN TRANSIT FOR ONLY SIL EXTRA.									
082 1/6 eCcp 1/6 e	0A2 17/									UCHRI 9/6
0.24									10/6	
1A3	OZ4 6/	- 6C10 10/6	6/30L2 10 -	19H1 10'-		EAF42 9/6				
1.55		- 6CD6G 36/6	7A7 12 6		5-pin 23/3	EB34 2/6				
ISS 13/6 606 60 7C5 61 20P1 26.6 DD 36.6 EBC3 23/3 ESP5 10/6 MUI 3 Feb 20/6 23/6 23/6 23/6 23/6 23/6 23/6 23/6 23/6 23/6 23/6 23/6 23/6 23/6 23/6 23/6 23/6 23/6 23/6 23/6 23/6 23/6 23/6 23/6 23/6 23/6 23/6 23/6 23/6 23/6 23/6 23/6 23/6 23/6 23/6 23/6 23/6 23/6 23/6 23/6 23/6 23/6 23/6 23/6 23/6 23/6 23/6 23/6 23/6 23/6 23/6 23/6 23/6 23/6 23/6 23/6 23/6 23/6 23/6 23/6 23/6 23/6 23/6 23/6 23/6 23/6 23/6 23/6 23/6 23/6 23/6 23/6 23/6 23/6 23/6 23/6 23/6 23/6 23/6 23/6 23/6 23/6 23/6 23/6 23/6 23/6 23/6 23/6 23/6 23/6 23/6 23/6 23/6 23/6 23/6 23/6 23/6 23/6 23/6 23/6 23/6 23/6 23/6 23/6 23/6 23/6 23/6 23/6 23/6 23/6 23/6 23/6 23/6 23/6 23/6 23/6 23/6 23/6 23/6 23/6 23/6 23/6 23/6 23/6 23/6 23/6 23/6 23/6 23/6 23/6 23/6 23/6 23/6 23/6 23/6 23/6 23/6 23/6 23/6 23/6 23/6 23/6 23/6 23/6 23/6 23/6 23/6 23/6 23/6 23/6 23/6 23/6 23/6 23/6 23/6 23/6 23/6 23/6 23/6 23/6 23/6 23/6 23/6 23/6 23/6 23/6 23/6 23/6 23/6 23/6 23/6 23/6 23/6 23/6 23/6 23/6 23/6 23/6 23/6 23/6 23/6 23/6 23/6 23/6 23/6 23/6 23/6 23/6 23/6 23/6 23/6 23/6 23/6 23/6 23/6 23/6 23/6 23/6 23/6 23/6 23/6 23/6 23/6 23/6 23/6 23/6 23/6 23/6 23/6 23/6 23/6 23/6 23/6 23/6 23/6 23/6 23/6 23/6 23/6 23/6 23/6 23/6 23/6 23/6 23/6 23/6 23/6 23/6 23/6 23/6 23/6 23/6 23/6 23/6 23/6 23/6 23/6 23/6 23/6 23/6 23/6 23/6 23/6 23/6 23/6 23/6 23/6 23/6 23/6 23/6 23/6 23/6 23/6 23/6 23/6 23/6 23/6 23/6 23/6 23/6 23/6 23/6 23/6 23/6 23/6 23/6 23/6 23/6 23/6 23/6 23/6 23/6 23/6 23/6 23/6 23/6 23/6		- 6CH6 12/6	7B6 21/3		7-pin 15/-			MHLD6 12/6	R19 19/11	UF42 12/6
105 9 -665 12 766 8 2093 23.3 ACSPENT 150 160 171 160 171 160 171 160 171 160 171 160 171 160 171 160 171 160 171 160 171 171 171 171 171 171 171 171 171 171 171 171 171 171 171 171 171 171 171 171 171 171 171 171 171 171 171 171 171 171 171 171 171 171 171 171 171 171 171 171 171 171 171 171 171 171 171 171 171 171 171 171 171 171 171 171 171 171 171 171 171 171 171 171 171 171 171 171 171 171 171 171 171 171 171 171 171 171 171 171 171 171 171 171 171 171 171 171 171 171 171 171 171 171 171 171 171 171 171 171 171 171 171 171 171 171 171 171 171 171 171 171 171 171 171 171 171 171 171 171 171 171 171 171 171 171 171 171 171 171 171 171 171 171 171 171 171 171 171 171 171 171 171 171 171 171 171 171 171 171 171 171 171 171 171 171 171 171 171 171 171 171 171 171 171 171 171 171 171 171 171 171 171 171 171 171 171 171 171 171 171 171 171 171 171 171 171 171 171 171 171 171 171 171 171 171 171 171 171 171 171 171 171 171 171 171 171 171 171 171 171 171 171 171 171 171 171 171 171 171 171 171 171 171 171 171 171 171 171 171 171 171 171 171 171 171 171 171 171 171 171 171 171 171 171 171 171 171 171 171 171 171 171 171 171 171 171 171 171 171 171 171 171 171 171 171 171 171 171 171 171 171 171 171 171 171 171 171 171 171 171 171 171 171 171 171 171 171 171 171 171 171 171 171 171 171 171 171 171 171 171 171 171 171 171 171 171 171 171 171 171 171					AC2PEN/		EL91 \$/-	ML4 12 6	S130 15/-	UF80 10/6
100 104 671 68 708 708 713 715 715 715 715 715 715 715 715 715 715 715 715 715 715 715 715 715 715 715 715 715 715 715 715 715 715 715 715 715 715 715 715 715 715 715 715 715 715 715 715 715 715 715 715 715 715 715 715 715 715 715 715 715 715 715 715 715 715 715 715 715 715 715 715 715 715 715 715 715 715 715 715 715 715 715 715 715 715 715 715 715 715 715 715 715 715 715 715 715 715 715 715 715 715 715 715 715 715 715 715 715 715 715 715 715 715 715 715 715 715 715 715 715 715 715 715 715 715 715 715 715 715 715 715 715 715 715 715 715 715 715 715 715 715 715 715 715 715 715 715 715 715 715 715 715 715 715 715 715 715 715 715 715 715 715 715 715 715 715 715 715 715 715 715 715 715 715 715 715 715 715 715 715 715 715 715 715 715 715 715 715 715 715 715 715 715 715 715 715 715 715 715 715 715 715 715 715 715 715 715 715 715 715 715 715 715 715 715 715 715 715 715 715 715 715 715 715 715 715 715 715 715 715 715 715 715 715 715 715 715 715 715 715 715 715 715 715 715 715 715 715 715 715 715 715 715 715 715 715 715 715 715 715 715 715 715 715 715 715 715 715 715 715 715 715 715 715 715 715 715 715 715 715 715 715 715 715 715 715 715 715 715 715 715 715 715 715 715 715 715 715 715 715 715 715 715 715 715 715 715 715 715 715 715 715 715 715 715 715 715 715 715 715 715 715 715 715 715 715 715 715 715 715 715 715 715 715 715 715 715 715 715 715 715				TOI I NO P				MUI4 9/-	SD6 12/-	
1456 11 6*66 7. 7477 12 2346 11 2346 11 24 24 24 24 24 24 24			, 00							0.00
14.4 6-6 FGGTM 81-787										
1.D5										
INSG 11, 672 10, 672 10, 672 10, 672 10, 672 10, 672 10, 672 10, 672 10, 672 10, 672 10, 672 10, 672 10, 672 10, 672 10, 672 10, 672 10, 672 10, 672 10, 672 10, 672 10, 672 10, 672 10, 672 10, 672 10, 672 10, 672 10, 672 10, 672 10, 672 10, 672 10, 672 10, 672 10, 672 10, 672 10, 672 10, 672 10, 672 10, 672 10, 672 10, 672 10, 672 10, 672 10, 672 10, 672 10, 672 10, 672 10, 672 10, 672 10, 672 10, 672 10, 672 10, 672 10, 672 10, 672 10, 672 10, 672 10, 672 10, 672 10, 672 10, 672 10, 672 10, 672 10, 672 10, 672 10, 672 10, 672 10, 672 10, 672 10, 672 10, 672 10, 672 10, 672 10, 672 10, 672 10, 672 10, 672 10, 672 10, 672 10, 672 10, 672 10, 672 10, 672 10, 672 10, 672 10, 672 10, 672 10, 672 10, 672 10, 672 10, 672 10, 672 10, 672 10, 672 10, 672 10, 672 10, 672 10, 672 10, 672 10, 672 10, 672 10, 672 10, 672 10, 672 10, 672 10, 672 10, 672 10, 672 10, 672 10, 672 10, 672 10, 672 10, 672 10, 672 10, 672 10, 672 10, 672 10, 672 10, 672 10, 672 10, 672 10, 672 10, 672 10, 672 10, 672 10, 672 10, 672 10, 672 10, 672 10, 672 10, 672 10, 672 10, 672 10, 672 10, 672 10, 672 10, 672 10, 672 10, 672 10, 672 10, 672 10, 672 10, 672 10, 672 10, 672 10, 672 10, 672 10, 672 10, 672 10, 672 10, 672 10, 672 10, 672 10, 672 10, 672 10, 672 10, 672 10, 672 10, 672 10, 672 10, 672 10, 672 10, 672 10, 672 10, 672 10, 672 10, 672 10, 672 10, 672 10, 672 10, 672 10, 672 10, 672 10, 672 10, 672 10, 672 10, 672 10, 672 10, 672 10, 672 10, 672 10, 672 10, 672 10, 672 10, 672 10, 672 10, 672 10, 672 10, 672 10, 672 10, 672 10, 672 10, 672 10, 672 10, 672 10, 672 10, 672 10, 672 10, 672 10, 672 10, 672 10, 672 10, 672 10, 672 10, 672				251661 10/-	AC 5G 23/3					
1855 17,6 eFis 16,7 eFis 16,7 eFis 17,6 eFis 16,7 eFis 17,6 eFis 17,6 eFis 18,6 eFis	1000							14200 2017		
184					ACIVES 33	EBI 21 23/3				
184					ATP4	EBL 31 23/3				
155		- 6F14 26/6	802 3/6	2575 10/6	AZ1 18/7	EC52 5/6	EY84 14/-			
174 6. 616 9 (6 98W 6 15); 125 25 GT										
105 617 12/6 902 41 16/7 83/6 24/7 EC92 13/3 E2-40 7/6 PCC68 11 T-H231 20/1 UV9 7/6										
2A7 10/6 6F32 10/6 10C1 12/1-275U 19/11 8L63 7/6 ECC32 10/6 EZ41 7/6 PCE89 14/1- PP22 15/1- UV99 7/6 2P2 24/6 6K56 7/6 10C2 24/6 28D7 7/- CI 12/6 ECC33 26/6 EZ63 7/7- PCE89 14/6 PP23 31/2 UVY3 16/7- 2X2 4/6 6K56 7/6 10C1 10/7- 10/6 10/5 7/- CC 11/6 ECC33 26/6 EZ63 7/- PCE89 14/6 PP23 31/2 UVY3 16/7- 2X3 4/6 6K56 7/6 10C9 11/6 10/5 10/6 10/5 7/- CC 11/6 ECC33 26/6 EZ63 7/- PCE89 11/6 PP23 11/6 UV21 16/7- 2X3 4/6 6K56 7/- 10/6 10/9 10/6 10/5 7/- CC 11/6 ECC3 26/6 EZ63 7/- PCE89 11/6 PP23 11/6 UV21 16/7- 2X3 5/- 10/6 6K56 7/- 10/6 10/9 10/6 10/6 11/6 ECC3 26/6 PP24 12/6 UV21 11/6 UV21 11/6 ECC3 26/6 PP24 12/6 UV21 11/6 UV21 11/6 ECC3 26/6 PP24 12/6 UV21 11/6 UV21 11/6 ECC3 26/6 PP24 12/6 UV21 11/6 ECC3 26/6 EC	IU5 10/	- 6F17 12/6	9D2 4/-		B36 24/7					
2P 24/6 6F33 7/6 10C2 14/6 2807 7/ C1 12/6 ECC33 8/6 EZ80 7/ PCF80 8/ PTS2 19/6 UYIN 18/7 7/ C1 12/6 ECC34 247/ EZ81 7/ PCF80 8/ PTS2 19/6 UYIN 18/7 7/ C1 12/6 ECC34 247/ EZ81 7/ PCF80 14/6 17/7 PCF80 14/6 19/6 19/6 19/6 19/6 19/6 19/6 19/6 19			10C1 12/-		BL63 7/6	ECC32 10/6	EZ41 7/6	PCC89 4/-		UU9 7/6
3AS 10/6 6H6CTM 3/6 10P3 10/6 30PL1 10/7 CBE33 23/3 ECCA 23/3 2/6 PCB4 13/6 10 10 10 10 10 10 10 10 10 10 10 10 10	2P 26/	6 6F33 7/6								UYIN 18/7
3AS 10/6 6H6CTM 3/6 10P3 10/6 30PL1 10/7 CBE33 23/3 ECCA 23/3 2/6 PCB4 13/6 10 10 10 10 10 10 10 10 10 10 10 10 10	2X2 4/	6 6G6 66						PCF82 11/6	TP2620 33/2	UY21 16/6
387 12/6 6/35C 5/6 10/10 3/6 30/1 8 . CCH35 23/3 ECC8 8 . FC13 26/6 PENA 12/6 10/6 12/6 . V/10 . V/10 12/6 . V/10 .										
304 76 615CTG 56 10LDII 30L15 14- CK506 66 ECCB2 76 FC132 16/19 EFNA4 23/3 U16/32 9. VP2(7) 126- 303GT 96 616 56 16 0PI1 15/6 30P16 8. CK63 10/6 ECCB3 16 FV4/800 PENAB 26/6 U22 27/10 16- 303GT 96 616 56 16 0PI1 15/6 30P16 8. CK63 10/6 ECCB3 16 FV4/800 PENAB 26/6 U22 27/10 VP42 23/3 47 66 616 56 10PI1 15/6 30P16 8. CK63 10/6 ECCB3 16 FV4/800 PENAB 26/6 U22 27/10 VP42 23/3 5R4GY 17/6 646GT 8- 12A6 46/8 33/158M CY18 18/7 ECCP3 15/6 G230 10/6 PENAB 26/6 U22 11/1 VP42 23/3 5R4GY 17/6 64KGT 6- 12A6 17/3 35/51 12A6 11/3 135/51 12A6 11/3 13/6 U22 12/4 PPN36C 11/6 64KGT 5- 12A6 11/3 135/51 12A6 11/4 12A6 12A6 12A6 12A6 12A6 12A6 12A6 12A6										
3QST 96 666 56 10913 156 30916 87 CV3 106 ECC83 86 FW4/500 PENRA 26/6 U22 81, VP4/77 157 357 376 66/6 56 61 10913 156/30916 87 CV3 106 ECC83 86 FW4/500 PENRA 26/6 U22 81, VP4/77 157 357 376 66/77 106 61 103 247/31 157 377 378 374 77 16 68 68 37 87 87 87 87 87 87 87 87 87 87 87 87 87										
305GT 9/6 6/16 5/6 10P13 15/6 30P16 8/- CV63 10/6 ECC84 9/6 EVV4/980 9/7 EAMPO 9/7 16/6 E/GT 10/6 1103 247 31 7/6 CV213 10/6 ECC88 28/6 EVV4/980 9/7 EAMPO 9/7 E/GT 10/6 1103 247 31 7/6 CV213 10/6 ECC88 28/6 EVV4/980 9/7 ECC88 28/1 1/6 E/GT 10/6 1103 247 31 7/6 CV213 10/6 ECC88 28/6 EVV4/980 9/7 ECC88 28/1 1/6 E/GT 10/6 1103 247 31 7/6 EV213 10/6 ECC88 28/6 EVV4/980 9/7 ECC88 28/1 1/6 E/GT 6/6 E/G								PENA4 23/3		
354 7 (6 6) 67GT 10; 61 103 247; 30PL1 11; 6 CV271 10; 6 ECCBS 26; 6 FV4/800 7 PENZS 19; 11] VP48 23; 3194 7 (6 6) 67GT 10; 61 103 247; 32PL 27; 32PL 28; 32		• 0330111			CL33 173				V	
3v4 7/6 6/KGGT 8/- 12A6 6/53 33/15BM 7/6 CV38 30/- ECC89 25/6 (230 10/6 PEPISC 19/1 U36 6/07/2 36/6 VGG 8/6 6KGG 8/- 12A6 6/53 33/15BM 30/- CV31 18/7 ECF80 11/6 G230 11/6 PEPISC 19/1 V94 36/6 VGG 8/6 6KGG 5/- 12A65 15/3 35/5 12/6 D1 3/- CF82 10/6 G234 14/- PEPISC 19/1 V94 36/6 VGG 8/- 6KGG 8/- 12A65 13/1 35/5 21/6 D1 3/- CF82 10/6 G234 14/- PEPISC 19/1 V94 36/6 VGG 8/- 6KGG 8/- 12A65 13/1 35/5 21/6 D1 3/- CF82 10/6 G234 14/- PEPISC 13/- PEPISC 19/1 V94 36/6 VGG 19/- V94 36/6			10PI4 19/3							
SRAGY 17/6 6KBGT 8/- 12A6 6/3 3A 15BM CYI 18/7 ECC99 15/6 G230 12/- 10/6 U33 7/6 VP41 6/6 5V4G 11/- 6K7GT 5/- 12A6 17/3 35/5 12/6 DI 3/- ECF90 11/6 G232 12/- 10/6 U33 2/6 VP41 6/6 5V4G 11/- 6K7GT 6/- 12A6 17/3 35/5 12/6 DI 3/- ECF90 10/6 G234 14/- PEN40DD 32/6 VP41 6/6 5V3G 11/- 6K7GT 6/- 12A6 17/3 35/5 12/6 DI 5/0 5/6 ECH3 2/6 H30 5/- 25/- 37/- 2/6 VR105/30 7/- 5/13GT 7/- 6K8GT 6/- 12AH 12/6 SSAW 47/6 D33 5/- ECH31 21/4 H33 12/6 PEN44 2/6 U33 7/- 2/6 VR105/30 7/- 2/6 2/6 VR105/30 7/-					CV428 30/-		1 44 4/ 000			VPI3C 7/-
5V4G III, 6K7GT 6, 12AC6 15/3 30, CY31 16/7 ECF82 10/6 GZ32 14/- PEN40DD 135 24/6 VR15/30 5/54G III, 6K7GT 6, 12AC6 13/11 35/5 12/3 D15 10/6 ECH3 26/6 H30 5/- BENT 12K6 13/11 35/5 12/3 D15 10/6 ECH3 26/6 H30 5/- BENT 12K6 13/11 35/5 12/3 D15 10/6 ECH3 26/6 H30 5/- BENT 12K6 13/11 35/5 12/3 D15 10/6 ECH3 26/6 H30 5/- BENT 12K6 13/11 135/5 12/3 D15 10/6 ECH3 26/6 H30 5/- BENT 12K6 13/11 135/5 12/3 D15 10/6 ECH3 26/6 H30 5/- BENT 12K6 13/11 135/5 12/3 D15 10/6 ECH3 26/6 H30 5/- BENT 12K6 13/11 12K6 7/6 3523 10/6 DAG32 11/- ECH42 10/6 H123 D10/6 PEN45 19/6 U45 9/6 VR150/3 D15/5 PEN45 19/6 U45 9/6 VR150/3 D15/6 U4							G730 10/6		1131 9/4	VP23 6/6
5.746										
573G 8 - 6K8GG 8 - 12A6 13/11 35A5 21/2 D15 10/6 ECH3 26/6 H30 5/- 12A97 8 - 35L6GT 9/- 523 12 6	5V4G 11/	- 6K7GT 6/-	12AD6 17 3	35/51 12/6						
5246 10 6 6 12 6 12 6 12 6 12 6 12 6 12 6 12 6 12 6 12 6 12 6 12 6 12 6 12 12	5Y3G 8/	- 6K8G 8/a	12AE6 13/11	35A5 21/3	D15 10/6	ECH3 26/6				9/-
524GT 12/6 61L 23/3 12AT7 35Z4 60 60 AFF1 7.6 ECH81 13/11 HL33DD 7.6 ECH81 13/11 HL33DD 7.6 ECH81 13/11 ECL80 10/6 ECK81 13/11 ECK81	5Y3GT 7			35L6GT 9/6	D63 5/-			PEN44 26 6	U43 9/6	VR150/30
5Z4GT 12/6 66LG		6 12/6	12AH8 12/6				HABC80	PEN45 19/6	U45 9/6	9/-
6A8 10. 64.6M 12. 64.6M 12. 64. 64. 64. 67. 64. 67. 64. 67. 64. 67. 64. 68. 64. 67. 64. 68. 67. 64. 67. 64. 67. 64. 67. 64. 67. 64. 68. 67. 64. 67. 64. 67. 64. 67. 64. 67. 64. 67. 64. 67. 64. 67. 64. 67. 64. 67. 64. 67. 64. 67. 64. 67. 64. 67. 64. 67. 64. 67. 64. 67. 64. 67. 64. 67. 64. 67. 64. 67. 64. 67. 64. 67. 64. 67. 64. 67. 64. 67. 64. 67. 64. 67. 64. 67. 64. 67. 64. 67. 64. 67. 64. 67. 64. 67. 64. 67. 64. 67. 64. 67. 64. 67. 64. 67. 64. 67. 64. 67. 64. 67. 64. 67. 64. 67. 64. 67. 64. 67. 64. 67. 64. 64. 64. 64. 64. 64. 64. 64. 64. 64		6 6K25 19 11						PEN45DD		
6ABB 8 6.6AGT 12.6 12AV 7 7.6 41MTL 8,- DD41 13/11 ECLBO 10.6 6AB7 8 6.6AGT 12.6 12AV6 12/7 42 23/3 DF33 11- ECLBO 10.6 6AB8 8 6.6AGT 12.6 12AV6 12/7 42 23/3 DF33 11- ECLBO 10.6 6AB8 8 10.6 6.1B 13,- 12AX7 8 43 12.6 DF66 15,- ECLB3 19/3 HL41DD 6AC7 6/6 61.1P 23/3 12BA6 8 .5DCS 12.6 DF70 15,- EF9 23/3 6AC7 6/6 61.1P 23/3 12BA6 8 .5DCS 12.6 DF70 15,- EF9 23/3 6AC8 6/6 61.1P 23/3 12BA6 8 .5DCS 12.6 DF70 15,- EF9 23/3 6AC8 6/6 61.1P 23/3 12BA6 8 .5DCS 12/6 DF70 15,- EF9 23/3 6AC8 6/6 66.1D 2 8/6 12BB6 10,- SDCD6G 16,- EF22 14/- HL42DD 19/3 12/3 12/3 12BA6 14/- U2BB 19/11 X41 15/- 6AC9 6/6 6/1D 13/3 12/5CT 4/6 53KU 19/11 DH30 15/6 EF39 6/- 6AC9 6/6 6/1D 13/3 12/5CT 4/6 53KU 19/11 DH30 15/6 EF39 6/- 6AC9 8/6 6/2B 26/6 12K5 17/11 75 24/7 DH63(Mec) EF41 16/6 KR32 21/11 PLB3 9/- U339 16/7 X65 12/6 6AC9 8/6 6/2B 26/6 12K5 17/11 75 24/7 DH63(Mec) EF41 16/6 KR32 21/11 PLB3 9/- U339 16/7 X65 12/6 6AC9 10/6 6C7G 8/- 12K5CT 18/6 18/2 8 /- BCC 18/6 18/6 18/6 18/6 18/6 18/6 18/6 18/6										
6ABB 1016 64.1B 1316 124AV 127 42 2313 DE33 111- ECLB2 1016 Ht.41 1216 PEN483DD 178 6/16 W9BIM 36.6ABB 1016 64.1B 131- 12AXT 21.4B 14.1DD 331,2 LUID 16.7T W9107 15.13 6AC7 6/6 64.1D 23.13 128A6 81- 50C5 12/6 DE70 15:- EEP 23.74 6AC5 6/6 64.1D 23.13 128A6 81- 50C5 12/6 DE70 15:- EEP 23.74 6AC5 6/6 64.1D 23.13 128A6 81- 50C5 12/6 DE70 15:- EEP 23.74 6AC5 81- 64.1D 2015/11 128H7 21/3 6AC6 DE70 15:- EEP 23.74 6AC5 81- 64.1D 2015/11 128H7 21/3 6AC6 79/6 DE70 9- EE33A 81- 14.1D 201 15/6 6AC7 81- 64.1D 21/3 12/5 6T 14/6 51.6C 17/6 179/6 DE70 9- EE33A 81- 14.1D 201 15/6 6AC7 81- 64.1D 21/3 12/5 6T 14/6 51.6C 17/6 179/6 DE70 9- EE33A 81- 14.1D 201 15/6 6AC7 81- 64.1D 21/3 12/5 6T 14/6 51.6C 17/6 17/6 6AC7 81- 64.1D 21/6 6AC7										
6ABB 10/6 66118 13/2 12AX7 8/- 43 12/6 DF66 15/- ECL83 19/3 HL41DD 33/2 U107 16/7 W107 15/3 6AC7 6/6 66119 3/3 12BA6 8/- 50C5 12/6 DF70 15/- EFP 23/3 HL41DD 4020 33/2 U201 16/7 X24M 24/7 6AK5 8/- 61D20 15/3 11 12BH7 21/3 36/6 DF96 9/- EF36 6/- 19/3 PLAT 21/3 19/3 U201 16/7 X24M 24/7 6AK5 8/- 61D20 15/3 11 12BH7 21/3 36/6 DF96 9/- EF36 6/- 19/3 PLAT 21/3 19/3 U201 16/7 X24M 24/7 6AK5 8/- 61D20 15/3 12/1 12BH7 21/3 36/6 DF96 9/- EF36 6/- 19/3 PLAT 21/3 19/3 U201 16/7 X24M 24/7 6AK5 8/- 64P1 19/3 PLAT 21/3 19/3 U201 16/7 X24M 24/7 6AK5 8/- 64P1 19/3 PLAT 21/3 19/3 U201 16/7 X24M 24/7 6AK5 8/- 64P1 19/3 PLAT 21/3 19/3 U201 16/7 X24M 24/7 6AK5 8/- 64P1 19/3 PLAT 21/3 19/3 U201 16/7 X24M 24/7 6AK5 8/- 64P1 19/3 PLAT 21/3 19/3 U201 16/7 X24M 24/7 6AK5 8/- 64P1 19/3 PLAT 21/3 19/3 U201 16/7 X24M 24/7 6AK5 8/- 64P1 19/3 PLAT 21/3 U201 16/7 X24M 24/7 6AK5 8/- 64P1 19/3 PLAT 21/3 U201 16/7 X24M 24/7 6AK5 8/- 64P1 19/3 PLAT 21/3 U201 16/7 X24M 24/7 6AK5 19/4 6AK5										
6AGC 6/6 6LD3 8/6 12B6G 10/5 50CD6 DF96 15. EF99 23/3 128 141. 42DD3 33/2 1030 16/7 X24M 24/7 6AKS 8/- 6LD20 15/11 12BH7 21/3 36/6 DF96 9. EF36 6. BF37A 8/- HA2DD3 17/3 US1 14/- X31 26/6 6ALS 5/6 6N7 8/- 128 126/5 13/- 128 14/- 128 14/- 128 14/- 128 14/- 128 14/- 128 14/- 128 14/- 128 14/- 128 14/- 128 14/- 128 14/- 128 14/- 128 14/- 128 14/- 128 14/- 128 14/- 128 14/- 128 14/- 128 14/- 128 14/- 128 14/- 128 14/- 128 14/- 128 14/- 128 14/- 128 14/- 128 14/- 128 14/- 128 14/- 128 14/- 128 14/- 128 14/- 128 14/- 128 14/- 128 14/- 128 14/- 128 14/- 128 14/- 128 14/- 128 14/- 128 14/- 128 14/- 128 14/- 128 14/- 128 14/- 128 14/- 128 14/- 128 14/- 128 14/- 128 14/- 128 14/- 128 14/- 128 14/- 128 14/- 128 14/- 128 14/- 128 14/- 128 14/- 128 14/- 128 14/- 128 14/- 128 14/- 128 14/- 128 14/- 128 14/- 128 14/- 128 14/- 128 14/- 128 14/- 128 14/- 128 14/- 128 14/- 128 14/- 128 14/- 128 14/- 128 14/- 128 14/- 128 14/- 128 14/- 128 14/- 128 14/- 128 14/- 128 14/- 128 14/- 128 14/- 128 14/- 128 14/- 128 14/- 128 14/- 128 14/- 128 14/- 128 14/- 128 14/- 128 14/- 128 14/- 128 14/- 128 14/- 128 14/- 128 14/- 128 14/- 128 14/- 128 14/- 128 14/- 128 14/- 128 14/- 128 14/- 128 14/- 128 14/- 128 14/- 128 14/- 128 14/- 128 14/- 128 14/- 128 14/- 128 14/- 128 14/- 128 14/- 128 14/- 128 14/- 128 14/- 128 14/- 128 14/- 128 14/- 128 14/- 128 14/- 128 14/- 128 14/- 128 14/- 128 14/- 128 14/- 128 14/- 128 14/- 128 14/- 128 14/- 128 14/- 128 14/- 128 14/- 128 14/- 128 14/- 128 14/- 128 14/- 128 14/- 128 14/- 128 14/- 128 14/- 128 14/- 128 14/- 128 14/- 128 14/- 128 14/- 128 14/- 128 14/- 128 14/- 128 14/- 128 14/- 128 14/- 128 14/- 128 14/- 128 14/- 128 14/- 128 14/- 128 14/- 128 14/- 128 14/- 128 14/- 128 14/- 128 14/- 128 14/- 128 14/- 128 14/- 128 14/- 128 14/- 128 14/- 128 14/- 128 14/- 128 14/- 128 14/- 128 14/- 128 14/- 128 14/- 128 14/- 128 14/- 128 14/- 128 14/- 128 14/- 128 14/- 128 14/- 128 14/- 128 14/- 128 14/- 128 14/- 128 14/- 128 14/- 128 14/- 128 14/- 128 14/- 128 14/- 128 14/- 128 14/- 128 14/- 128 14/- 128 14/- 128 14/-										
6AG5 6/6 6LD3 8/6 128E6 10/5 SOCDGG 6AK5 8/6 6LD3 15/1 128H7 21/3 36/6 DP96 9/5 EP36 6/6 6AK5 8/7 8/7 128H 30/5 SOLGGT 9/6 DP97 9/5 EP36 6/7 6AH6 5/6 6N7 8/7 128H 30/5 SOLGGT 9/6 DP97 9/5 EP36 6/7 6AH6 5/6 6N7 8/7 128H 30/5 SOLGGT 9/6 DP97 9/5 EP36 6/7 6AH6 5/6 6N7 8/7 128H 30/5 SOLGGT 9/6 DP97 9/5 EP36 6/7 6AH6 5/6 6N7 8/7 128H 30/5 SOLGGT 9/6 DP97 9/5 EP37 8/6 HN702 24/7 PL36 14/5 U281 19/11 X41 15/6 6AH6 5/6 6P3 12/6 12J7GT 10/6 72 4/6 DH63 8/5 EP40 15/5 HN702 24/7 PL36 14/5 U281 19/11 X41 15/6 6AH6 6P38 26/6 12X5 17/11 72 4/6 DH63 8/5 EP40 15/5 HN702 24/7 PL36 14/5 U281 22/7 X61(C) 12/6 6AH6 6P38 26/6 12X5 17/11 72 4/6 DH63 8/5 EP40 15/5 HN702 24/7 PL36 14/5 U381 19/11 X41 15/6 6AH6 12/7 6O/7GT 11/5 12/6 TR8 8/6 DH76 6/8 EF50(A) 7/7 KK132 21/11 PL83 9/5 U3329 16/7 X65 12/6 6AH6 12/7 6O/7GT 11/5 11/5 U381 15/5 DH101 28/6 EF54 5/5 KT2 5/7 PN28 12/6 U3329 16/7 X65 12/6 6BBGT 10/6 6R7G 10/6 12X5 8/6 B33 15/5 DH101 28/6 EF54 5/5 KT2 5/7 PN28 12/6 U4020 16/7 X79 21/3 6BBGT 8/6 6SC4 01/6 12SC5 8/6 BBSA2 15/5 DK30 12/6 EF80 15/5 PN24 12/6 U4020 16/7 X79 21/3 6BBGT 8/6 6SC4 01/6 12SC5 8/6 BBSA2 15/5 DK30 12/6 EF80 15/6 KT33C 10/6 PN124 U4020 16/7 X79 21/3 6BBGT 8/6 12K5 8/6 BBSA2 15/5 DK30 12/6 EF80 15/6 KT33C 10/6 PN124 U4020 16/7 X79 21/3 6BBGT 8/6 12SC7 18/6 12SC7 8/6 BBSA2 15/5 DK30 12/6 EF80 15/6 KT33C 10/6 U4020 16/7 X79 21/3 6BBGT 8/6 12SC7 18/6 12SC7 8/6 BBSA2 15/5 DK30 13/6 EF80 15/6 KT33C 10/6 U4020 16/7 X79 21/3 6BBGT 8/6 12K5 8/7 B/6 12SC7 18/6 12SC7 18/6 EF80 15/6 KT33C 10/6 U4020 16/7 X79 21/3 6BBGT 8/6 12SC7 18/6 12SC7 18/6 12SC7 18/6 12SC7 18/6 EF80 15/6 KT33C 10/6 U4020 16/7 X79 21/3 6BBGT 8/6 12SC7 18/6 12SC7 18/6 12SC7 18/6 EF80 15/6 KT34 18/6 15/6 U4020 16/7 X79 21/3 6BBGT 8/6 12SC7 18/6 12SC7 18/6 12SC7 18/6 EF80 15/6 KT34 18/6 15/6 EF80 15/6 KT34 18/6 EF80 15/6 KT34 18/6 EF80 15/6 KT34 18/6 EF80 1								DEN (DD		
6AK5 8 - 6LD20 5 - 1128H7 21/3 30 - 50L6ST 9/6 DP97 9 - EF36 6 - 6 - 19 - 19 - 19 - 123 14 - X31 26/6 6AL5 5/6 6N7 8 - 1215 30 - 50L6ST 9/6 DP97 9 - EF37A 8 - HN309 24/7 P136 14 - X31 26/6 6AC5 8 - 6P17 19 - 1215 10/6 172 4/6 DH63 8 - EF41 9/6 6AC5 8 - 6P18 26/6 1285 17/11 72 4/6 DH63 8 - EF41 9/6 KF35 8 /6 HVR2 20 - P138 26/6 U301 21/3 X61M 26/6 CAC6 8 - 6P18 26/6 1285 17/11 72 4/6 DH63 8 - EF41 9/6 KF35 8 /6 P182 8 - U319 14/- X63 10 - 6AU6 10/6 6Q7G 8 - 1217 GT 6/6 77 8 - 1217 GT 14 - 78 6 EF41 9/6 KF35 8 /6 P182 8 - U319 14/- X63 10 - 6AU6 11/- 6AU6 11/- 6U7 6/6 EF41 9/6 KF35 8 /6 P182 8 - U319 14/- X63 10 - 6AU6 11/- 6U7 6/6 EF41 9/6 KF35 8 /6 P182 8 - U319 16/7 X65 12/6 6AU6 11/- 6U7 6/6 EF41 9/6 KF35 8 /6 P182 8 - U319 16/7 X65 12/6 6AU6 11/- 6U7 6/6 EF41 9/6 KF35 8 - EF41 9/6 EF41 9/6 KF35 8 - EF41 9/6 E			128E6 10/-							
6AM5 5/6 6PI 9/3 216ET 30/- 50L6GT 9/6 DF97 9/- EF37A 8/- HN309 24/7 PL36 14/- U28 19/1 X41 I5/- 6AM5 6/6 6PI 9/3 216F 12/6 12/7 14/6 53KU 19/1 DH30 15/6 EF39 5/6 KF35 8/6 PL38 24/6 U382 91/4 X41				36/6						
6AMG 5 6 6 PI 19 3 12 5 T 4 6 5 KU 19 11 D H30 15 6 EF39 5 6 HVR2 2 20 - PL38 26 6 6 2282 22 7 X61 C 12 6 6 6 6 6 5 6 6 6 6				50L6GT 9/6						
6AQ5 8 6 6P25 12/6 12/7GT 10/6 72 4/6 DH63 8/- EF40 15/- HVR2A 6/- DE8 12/6 U301 23/3 Xci M 26/6 6AT6 8/6 6P28 26/6 12X5 17/11 78 8/- 17/6 EF41 11/6 K732 21/11 PL83 9/- U339 16/7 X65 12/6 6AV6 12/7 6G7GT 11/- 12X6GT 18/- 12X6GT	6AM6 5/	6 6PI 19/3	12J5GT 4/6		DH30 15/6					
6AT6 6 8/6 6P28 26/6 12K5 17/1 175 24/7 DH63 (Met) EF41 9/6 KF35 8/6 DE2 3/8 U329 T6/7 X65 12/6 6AV6 10/6 6Q7G 11/4 12K8GT 19/4 78 8/6 DH76 6/6 EF50 A) 7/4 KL35 8/6 PL84 12/8 U403 16/7 X65 12/6 6B7 10/6 6R7G 10/4 12K8GT 19/4 78 8/6 DH76 6/6 EF50 A) 7/4 KL35 8/6 PL84 12/8 U403 16/7 X66 12/6 6B7 10/6 6R7G 10/4 12Q7GT 6/6 80 9/4 DH77 8/6 EF50	6AQ5 8	6 6P25 12/6	12J7GT 10/6	72 4/6						
6AV6 12/7 6Q7GT 11/- 12KgGT 18/- 78 8/6 DH76 6/6 EF50(B) 7/- KL35 8/6 PL84 12/6 U403 16/7 X65 12/6 6B7 10/6 16R7G 10/- 12Q7GT 6/6 B0 9/- DH77 8/6 EF50(E) 5/- KLL32 24/7 PL820 18/7 U404 8/6 X76M 14/- 6B8G 4/6 6SA7GT 8/6 12SC7 8/6 B3V 12/6 DH107 13/11 EF73 10/6 KT33C 10/- PM12 6/6 U4020 16/7 X79 21/3 6B8GT 5/- 6SC7 10/6 12SC7 8/6 B3V 12/6 DH107 13/11 EF73 10/6 KT33C 10/- PM12 6/6 U4020 16/7 X79 21/3 6B8G 7/6 6SGTR 8/- 12SG7 8/6 B3V 12/6 DH107 13/11 EF73 10/6 KT33C 10/- PM12 6/6 U4020 16/7 X79 21/3 6B6G 7/6 6SGTR 8/- 12SG7 8/6 B58C 15/- DK32 18/- EF80 7/- KT36 29/10 PM12M 6/6 U4020 16/7 X79 21/3 6B6G 23/3 6SJ7GT 8/- 12SG7 8/6 B58T 33/2 DK91 10/6 EF80 7/- KT36 29/10 PM12M 6/6 U4020 16/7 X79 21/3 6BG6G 23/3 6SJ7GT 8/- 12SK7 8/6 B58TA 33/2 DK92 10/6 EF80 7/- KT36 29/10 PM12M 6/6 U4020 16/7 X79 21/3 6BG6G 23/3 6SJ7GT 8/- 12SK7 8/6 B58TA 33/2 DK92 10/6 EF80 9/- KT61 12/6 PX25 5/8 UBC41 8/6 XFGI 18/-6B0/6 7/6 6SJRGT 8/- 12SK7 8/6 B58TA 33/2 DK92 10/6 EF80 9/- KT61 12/6 PX25 5/8 UBC41 8/6 XFGI 18/-6B0/6 7/6 6SJRGT 8/- 12SK7 8/6 B305 10/6 DL33 9/6 EF92 5/6 KT63 7/- PY31 16/7 UBC81 11/4 XFY12 9/6 6BQ7A 15/-6SVRGT 8/- 12SK7 8/6 B305 10/6 DL33 9/6 EF92 5/6 KT63 7/- PY31 16/7 UBC81 11/4 XFY12 9/6 6BW7 17/-6 6U4GT 12/6 14H7 23/3 807 7/6 DL92 7/6 EK32 5/6 KTW63 8/- PY81 9/- UBL21 23/3 XSG(1.5) 6BW7 7/- 6U4GT 12/6 14H7 23/3 807 7/6 DL92 7/6 EK32 5/6 KTW63 8/- PY81 9/- UBL21 23/3 XSG(1.5) 6BW7 7/- 6U4GT 12/6 14H7 23/3 807 7/6 DL92 7/6 EK32 5/6 KTW63 8/- PY81 9/- UBL21 23/3 XSG(1.5) 6BW7 7/- 6U4GT 12/6 14H7 23/3 807 7/6 DL92 7/6 EK32 5/6 KTW63 8/- PY82 7/- UCC84 14/7 66/6 6SS7GT 8/- 1486 19/3 5/6 KTW63 8/- PY81 9/- UBL21 23/3 XSG(1.5) 66/6 66/6 66/6 66/6 66/6 66/6 8/- 18/- 18/- 18/- 18/- 18/- 18/- 18/-			12K5 17/11	75 24/7	DH63(Met)	EF41 9/6				
68BG 4/6 65A7GT 8/6 125C7 8/6 180 15/2 DH101 28/6 EF54 5/6 KT33 C 10/2 PM28 18/7 E880 18/7 DH101 28/6 EF54 5/6 KT33 C 10/2 PM28 18/7 E880 18/7 DH301 28/6 EF54 5/6 KT33 C 10/2 PM28 18/7 E880 18/7 DH301 28/6 EF54 5/6 KT33 C 10/2 PM28 18/7 E880 18/7 E890 18/7 E880 18/7 E890 18/7 E880 18/7 E890 18/7							KK32 21/11			
688G 4/6 65A7GT 8/6 12SA7 8/6 83 1\$/2 DH101 28/6 EF54 5/2 KT22 S/2 PM2B 12/6 U801 29/10 X78 21/3 688GT \$\frac{1}{6}\$ 65C7 10/6 12SC7 8/6 83V 12/6 DH107 13/11 EF73 10/6 KT33C 10/2 PM12 6/6 U48D2 0 16/7 X79 21/3 68E6 7/6 65C7GT 8/2 12SC7 8/6 85A2 15/2 DK32 18/2 EF85 7/2 KT34 26/6 PM24M 21/3 UAF42 9/6 X109 33/2 68E6 7/6 65C7GT 8/2 12SL7 8/6 15082 15/2 DK40 21/3 EF85 7/2 KT41 26/6 PM24M 21/3 UAF42 9/6 X109 17/3 68E6G 23/3 65J7GT 8/2 12SJ7 8/6 185BT 33/2 DK91 7/6 EF86 12/6 KT44 15/2 PX4 10/6 U801 29/10 PM12M 6/6 U48D2 8/2 PM24M 21/3 UAF42 9/6 X109 17/3 68E6G 23/3 65J7GT 8/2 12SJ7 8/6 185BT 33/2 DK91 7/6 EF86 12/6 KT44 15/2 PX4 10/6 U801 12/4 XD(1.5) 6/6 68H6 9/2 65K7GT 8/2 12SJ7 8/6 185BT 33/2 DK91 7/6 EF86 12/6 KT44 15/2 PX4 10/6 U801 12/4 XD(1.5) 6/6 68B/6 7/2 65K7GT 8/2 12SO7 12/6 30/4 10/6 DK96 9/2 EF99 5/6 KT66 11/2 (6 PX25 59/8 U8C41 8/6 XFGI 18/2 66K7GT 8/2 12SO7 12/6 10/6 UASC8 9/2 EF99 5/6 KT66 11/2 (6 PX25 59/8 U8C41 8/6 XFGI 18/2 68K7 18/2 12SO7 12/6 10/6 UASC8 9/2 EF99 5/6 KT66 11/2 (6 PX25 59/8 U8C41 8/6 XFGI 18/2 68K7 18/2 12SO7 12/6 10/6 UASC8 9/2 EF99 5/6 KT66 11/2 (6 PX25 59/8 U8C41 8/6 XFGI 18/2 68K7 18/2 12SO7 12/6 10/6 UASC8 9/2 EF99 5/6 KT66 11/2 (6 PX25 59/8 U8C41 8/6 XFGI 18/2 68K7 18/2 12SO7 12/6 UASC8 9/2 EF99 5/6 KT66 11/2 (6 PX25 59/8 USC41 8/6 XFGI 18/2 EF99 13/3 KT88 22/6 PX92 7/6 USC8 9/2 XFY34 17/6 68W6 10/6 6557GT 8/2 13SO7 12/6 USC8 9/2 XFY34 17/6 EF99 13/3 KT882 22/6 PX92 7/6 USC8 9/2 XFY34 17/6 EBX6 7/2 EUSC8 9/2 XFY34 17/										
888GT \$										
6866 7/6 65G7GT 8/- 125G7 8/6 150S 15/- DK32 15/- DK32 15/- BK80 7/- KT36 29/10 PM12M 6/6 UABC80 9/- X101 33/2 68B6G 23/3 6517GT 8/- 125H7 8/6 150S 15/- DK40 21/3 EF85 7/- KT41 26/6 PM24M 21/3 UAF42 9/6 X109 17/3 68B6G 23/3 6517GT 8/- 125H7 8/6 185BT 33/2 DK91 7/6 EF86 12/6 KT41 15/- PX4 10/6 UB41 12/- XD(1.5) 6/6 68B6 7/- 65K7GT 8/- 125Q7 12/6 304 10/6 DK96 9/- EF91 12/6 KT41 15/- PX4 10/6 UB41 12/- XD(1.5) 6/6 68B6 7/- 66/6 65L7GT 8/- 125Q7 12/6 304 10/6 DK96 9/- EF91 5/6 KT61 12/6 PX25 59/8 UBC41 8/6 XFGI 18/- 68B7 23/3 6507GT 9/- 1274 10/6 402Pen/A DL66 115/- EF92 5/6 KT66 15/- PY32 17/11 UBF80 9/- XF734 17/6 68B7 23/3 6507GT 9/- 1274 10/6 402Pen/A DL66 115/- EF97 13/3 KT88 22/6 PY30 7/6 UBF89 9/6 KH(1.5) 6/6 68W7 7/- 604GT 12/6 14H7 23/3 B07 7/6 DL92 7/6 EK32 8/6 KTW62 8/- PY81 9/- UBL21 23/3 XSG(1.5) 6/6 6C4 7/- 604GT 12/6 14H7 23/3 B07 7/6 DL92 7/6 EK32 8/6 KTW62 8/- PY82 7/- UCC84 14/7 66C4 7/- 604GT 12/6 14H7 23/3 B07 7/6 DL92 7/6 EK32 8/6 KTW62 8/- PY82 7/- UCC84 14/7 66C4 7/- 604GT 18/- 18/5 727/10 956 3/- DL94 7/6 EL33 12/6 KTW41 8/- PY83 9/6 UCC85 9/- Y63 7/6 6C5G 6/6 6/6 6/6 G7/- 18 23/3 5763 12/6 DM70 7/6 EL34 12/6 KT241 8/- PZ30 19/11 UCF80 16/7 Z63 10/6 6C5G 6/6 6/6 G7/- 18 23/3 5763 12/6 DM70 7/6 EL34 12/6 KT241 8/- PZ30 19/11 UCF80 16/7 Z63 10/6 6C5G 6/6 6/6 GFG 8/- 19AQ5 10/6 7/- 18 23/3 5763 12/6 DM70 7/6 EL34 12/6 KT241 8/- PZ30 19/11 UCF80 16/7 Z63 10/6 6C5G 6/6 6/6 GFG 8/- 19AQ5 10/6 7/- 18/- 18/- 18/- 18/- 18/- 18/- 18/- 18				03						
8BG6 7/6 65H7GT 8/- 12SH7 8/6 150B2 18/- DK40 21/3 EF85 7/- KT41 26/6 PM24M 21/3 UAF42 9/6 X109 17/3 6BG6 23/3 65J7GT 8/- 12SH7 8/6 185BT 33/2 DK91 7/6 EF86 12/6 KT44 -15/- PX4 10/6 UB41 12/- XD(1.5) 6/6 6BH6 9/- 65K7GT 8/- 12SK7 8/6 185BT 33/2 DK92 10/6 EF89 9/- KT61 12/6 PX5- 59/8 UBC41 8/6 XFG1 18/- 68H6 17/6 65L7GT 8/- 12SK7 8/6 185BT 33/2 DK92 10/6 EF89 9/- KT61 12/6 PX5- 59/8 UBC41 8/6 XFG1 18/- 68H6 17/6 65L7GT 8/- 126/8 305 10/6 DL33 9/6 EF92 5/6 KT63 7/- PY31 16/7 UBC81 11/4 XFY12 9/6 6BK7 23/3 65Q7GT 9/- 12Y4 10/6 402Pen/A DL66 15/- EF97 13/3 KT88 22/6 PY80 7/6 UBF80 9/- XFY34 17/6 6BW6 10/6 65SYGT 8/- 1468 19/3 23/3 BM 16/8 18/- EF98 13/3 KTW61 8/- PY82 17/11 UBF80 9/- XFY34 17/6 6BW6 10/6 65SYGT 8/- 1468 19/3 23/3 BM 16/8 EF97 13/3 KTW61 8/- PY82 9/- UCC84 14/7 BM 17/6 BM 18/- PY82 7/- UCC84 14/7 UCC84 14/7 24/- UCC84 14/7										
88GG 23/3 6SJ7CT 8/- 12SJ7 8/6 18SBT 33/2 DK99 7/6 EF89 12/6 KT44 .15/- PX4 10/6 UB41 12/. XD(1.5) 6/6 68H6 9/- 6SK7GT 8/- 12SQ7 12/6 304 10/6 DK96 9/- EF99 5/6 KT61 12/6 PX25 5/8 UBC41 8/6 XFGI 18/- 68H6 7/6 6SL7GT 8/- 12SQ7 12/6 304 10/6 DK96 9/- EF99 5/6 KT61 12/6 PX25 5/8 UBC41 8/6 XFGI 18/- 68H7 23/3 6SQ7GT 9/- 12/4 10/6 402Pen/A DL66 15/- EF99 5/6 KT66 15/- PY32 17/11 UBF80 9/- XFY34 17/6 6BW7 3/3 6SQ7GT 9/- 12/4 10/6 402Pen/A DL66 15/- EF99 13/3 KT86 22/6 PY80 7/6 UBF89 9/6 KH(1.5) 6/6 6BW7 1/- 6U4GT 12/6 14H7 23/3 807 7/6 DL92 7/6 EK32 8/6 KTW62 8/- PY81 9/- UBL21 23/3 XSG(1.5) 6/6 6BW7 1/- 6U4GT 12/6 14H7 23/3 807 7/6 DL92 7/6 EK32 8/6 KTW62 8/- PY81 9/- UBL21 23/3 XSG(1.5) 6/6 6C4 7/- 6U7G 8/6 15D1 26/6 181 16/7 DL94 7/6 EL33 12/6 KTW62 8/- PY83 9/6 UCC85 9/- Y63 7/6 6C4 7/- 6U7G 8/6 15D1 26/6 181 16/7 DL94 9/- EL33 12/6 KTW41 8/- PZ30 19/11 UCF80 16/7 Z63 10/6 6C5G 6/6 6/6 6/6 G/- 1/- 18 23/3 5763 12/6 DM70 7/6 EL33 12/6 KTW41 8/- PZ30 19/11 UCF80 16/7 Z63 10/6 6C5G 6/6 6/6 G/- 1/- 18 23/3 5763 12/6 DM70 7/6 EL33 12/6 KTW41 8/- PZ30 19/11 UCF80 16/7 Z63 10/6 6C5G 6/6 6/6 G/- 1/- 18 23/3 5763 12/6 DM70 7/6 EL38 26/6 L63 6/- QP25 15/- UCH21 23/3 Z66 20/- 6C6 6/6 6/6 G/- 1/- 1/- 1/- 1/- 1/- 1/- 1/- 1/- 1/- 1										
68H6 9 - 65K7GT 8 - 125K7 8 / 6 185ETA 33/2 DK92 10/6 EF89 9 - FT61 12 6 PX25 59/8 UBC41 8/6 KFGI 18-68H6 7/6 65L7GT 8 - 125O7 12/6 304 10/6 DK96 9/- EF91 5/6 KT63 7/- PY31 16/7 UBC81 11/4 XFY12 9/6 68Q7A 15/- 65N7GT 6/6 125K7 8/6 305 10/6 DL93 9/6 EF92 5/6 KT63 7/- PY31 16/7 UBC81 11/4 XFY12 9/6 68Q7A 15/- 65N7GT 6/6 125K7 8/6 305 10/6 DL66 15/- EF97 13/3 KT88 22/6 PY80 7/6 UBF89 9/6 XH(L5) 6/6 68W6 10/6 65SYGT 9/- 1274 10/6 402Pen/A DL66 15/- EF97 13/3 KTW61 8/- PY81 9/- UBL21 23/3 XSG(1.5) 6/6 68W6 10/6 65SYGT 9/- 1274 10/6 402Pen/A DL66 15/- EF97 13/3 KTW61 8/- PY81 9/- UBL21 23/3 XSG(1.5) 6/6 68W7 7/- 604GT 12/6 14H7 23/3 807 7/6 DL92 7/6 EK32 8/6 KTW62 8/- PY81 9/- UBC81 14/7 18/6 EF97 13/6 KTW62 8/- PY81 9/- UBC81 14/7 18/6 EF97 13/6 KTW62 8/- PY81 9/- UBC81 14/7 18/6 EF97 13/6 KTW62 8/- PY81 9/- UBC81 14/7 18/6 EF97 13/6 KTW62 8/- PY81 9/- UBC81 14/7 18/6 EF97 13/6 KTW62 8/- PY81 9/- UBC81 14/7 18/6 EF97 13/6 KTW62 8/- PY81 9/- UBC81 14/7 18/6 EF97 13/6 KTW62 8/- PY81 9/- UBC81 14/7 18/6 EF97 13/6 KTW62 8/- PY81 9/- UBC81 14/7 18/6 EF97 13/6 KTW62 8/- PY81 9/- UBC81 14/7 18/6 EF97 13/6 KTW62 8/- PY81 9/- UBC81 14/7 18/6 EF97 13/6 KTW62 8/- PY81 9/- UBC81 14/7 18/6 EF97 13/6 KTW62 8/- PY81 9/- UBC81 14/7 18/6 EF97 13/6 KTW62 8/- PY81 9/- UBC81 14/7 18/6 EF97 13/6 KTW62 8/- PY81 9/- UBC81 14/7 18/6 EF97 13/6 EF97 13/6 KTW62 8/- PY81 9/- UBC81 14/7 18/6 EF97 13/6 EF97 13/6 KTW62 8/- PY81 9/- UBC81 14/7 18/6 EF97 13/6								1114111		
68D7A 15/- 65N7GT 6/6 12S7 8/6 305 10/6 DK396 9/- EF91 5/6 KT63 7, P33 16/7 UBC81 11/4 XFY12 1/6 6BQ7A 15/- 65N7GT 6/6 12S7 8/6 305 10/6 DL33 9/6 EF92 5/6 KT66 15/- P732 17/11 UBF80 9/- XFY34 17/6 6BW7 23/3 65S7GT 8/- 12/4 10/6 402Pen/A DL66 15/- EF97 13/3 KT88 22/6 P780 7/6 UBF89 9/6 XH(1.5) 6/6 6BW7 1/6 6SS7GT 8/- 1486 19/3 23/3 DL68 18/- EF98 13/3 KTW61 8/- P781 9/- UBL21 23/3 XSG(1.5) 6/6 6W7 7/- 60JGT 12/6 14H7 23/3 807 7/6 DL92 7/6 EK32 8/6 KTW62 8/- P782 7/- UCC84 14/7 6BX6 7/- 60JG 7/6 14S7 27/10 956 3/- DL94 7/6 EK32 5/6 KTW63 8/- P782 7/- UCC84 14/7 23/3 807 7/6 DL92 7/6 EK32 5/6 KTW63 8/- P783 9/6 UCC85 9/- Y63 7/6 6C4 7/- 60JG 8/6 150J 26/6 1821 16/7 DL96 9/- EL33 5/6 KTW63 8/- P783 9/6 UCC85 9/- Y63 7/6 6C4 7/- 60JG 8/6 150J 26/6 1821 16/7 DL96 9/- EL33 5/6 KTW63 8/- P783 9/6 UCC85 9/- Y63 7/6 6C6 6/6 6/6 6/6 6/6 6/6 8/- 18/2 13/3 5763 12/6 DM70 7/6 EL32 5/6 KTW63 8/- P783 9/6 UCC85 9/- Y63 7/6 6C6 6/6 6/6 6/6 6/6 8/- 18/2 13/3 5763 12/6 DM70 7/6 EL34 15/- KTZ63 10/6 QP21 7/- UCH21 23/3 Z66 20/- 6C6 6/6 6/6 6/6 8/- 18/2 13/3 5763 12/6 DM70 7/6 EL34 15/- KTZ63 10/6 QP21 7/- UCH21 23/3 Z66 20/- 6C6 6/6 6/6 6/6 6/6 8/- 18/2 13/4 13/4 15/- KTZ63 10/6 QP21 7/- UCH21 23/3 Z66 20/- 6C6 8/- 6/6 6/6 6/6 6/6 8/- 18/2 13/4 13/4 13/4 15/- KTZ63 10/6 QP21 7/- UCH21 23/3 Z66 20/- 6C6 8/- 6/6 6/6 6/6 6/6 8/- 18/4 13/4 13/4 15/- KTZ63 10/6 QP21 7/- UCH21 23/3 Z66 20/- 6C6 8/- 6/6 6/6 6/6 8/- 18/4 13/4 13/4 15/- KTZ63 10/6 QP21 7/- UCH21 23/3 Z66 20/- 6C6 8/- 6/6 6/6 6/6 8/- 18/4 13/4 13/4 15/- KTZ63 10/6 QP21 7/- UCH21 23/3 Z66 20/- 6C6 8/- 6/6 6/6 6/6 8/- 18/4 13/4 13/4 13/4 15/- KTZ63 10/6 QP21 7/- UCH21 23/3 Z66 20/- 6C6 8/- 18/4 13/4 13/4 15/- KTZ63 10/6 QP21 7/- UCH21 23/3 Z66 20/- 6C6 8/- 6/6 6/6 6/6 6/6 8/- 18/4 13/4 13/4 15/- KTZ63 10/6 QP21 7/- UCH21 23/3 Z66 20/- 6C6 8/- 18/4 13/4 13/4 13/4 15/- KTZ63 10/6 QP21 7/- UCH21 23/3 Z66 20/- 6C6 8/- 18/4 13/4 24/4 23/4 Z6/- KTZ63 10/6 QP21 7/- UCH21 23/3 Z66 20/- 20/- 20/- 20/- 20/- 20/- 20/- 20/-										
6BR7 23/3 65Q7GT 9/- 1274 10/6 402Pen/A DL66 15/- EF97 13/3 KT88 22/6 PY80 7/6 UBF89 9/6 KH(L5) 6/6 6BW7 7/7 604GT 12/6 1447 23/3 807 7/6 DL92 7/6 EK32 8/6 KTW61 8/- PY81 9/- UBL21 23/3 XSG(1.5) 6/6 6W7 7/- 604GT 12/6 1447 23/3 807 7/6 DL92 7/6 EK32 8/6 KTW62 8/- PY82 7/- UCC84 14/7 6/6 6C4 7/- 607G 8/- 1501 26/6 1821 16/7 DL96 9/- EL33 12/6 KTW61 8/- PY81 9/6 UCC85 9/- Y63 7/6 6C5G 6/6 6/6 6/6 6/6 6/6 6/6 6/6 6/6 6/6 6/		6 6SL7GT 8 -	12SQ7 12/6					PY31 16/7		
68W6 10/6 65S7GT 9/- 1274 10/6 402Pen/A					DL33 9/6	EF92 5/6		PY32 17/11		
68W7 7/- 604GT 12/6 14H7 23/3 807 7/6 DL92 7/6 Ex32 8/6 KTW63 8/- PY81 9/- UCC85 9/- Y63 7/6 68K6 7/- 605G 7/6 14S7 27/10 956 3/- DL94 7/6 EL32 5/6 KTW63 8/- PY83 9/6 UCC85 9/- Y63 7/6 6C4 7/- 607G 8/6 15D1 26/6 1821 16/7 DL96 9/- EL33 12/6 KTW41 8/- P230 19/11 UCF80 16/7 263 10/6 6C5G 6/6 6V6GT 8/- 19AC5 10/6/793 5/- EA50 1/- EL38 26/6 L63 6/- QP25 15/- UCC41 23/3 Z66 26/6 6/6 6V6GT 8/- 19AC5 10/6/793 5/- EA50 1/- EL38 26/6 L63 6/- QP25 15/- UCH21 23/3 Z66 26/6 6/6 6V6GT 8/- 19AC5 10/6/793 5/- EA50 1/- EL38 26/6 L63 6/- QP25 15/- UCH21 23/3 Z66 26/6 EBST BRANDS ONLY, MAZDA. MARGONT, MULLARD. PIHLIPS, TELIEFUNKEN. AMERICAN. EUROPEAN, ETC. FREEI TRANSISTOR AND GERMANIUM DIODE DATA AND PRICE LIST. S.A.E. PLEANE. NEW METAL RECTIFIERS—FULLY GUARANTEED DRM-1B 15/4 RM-1 7/- WX3 3/6 14A100 27/- 14RA 1-2-8-2 17/6 16RE 2-1-8-1 8/6 28/6 L63 16/2 RM-2 7/6 WX4 3/6 14A103 35/- 14RA 2-8-3 21/- 18RA 1-1-8-1 4/6 DRM-3B 23/3 RM-3 9/6 WX6 3/6 14A163 38/- 14RA 2-1-16-1 21/- 18RA 1-1-8-1 4/6 DRM-3B 23/3 RM-3 9/6 WX6 3/6 14A163 38/- 14RA 2-1-16-1 21/- 18RA 1-1-8-1 4/6 DRM-3B 23/3 RM-5 9/6 WX6 3/6 14A163 35/- 16RC 1-1-16-1 8/6 18RA 1-1-8-1 1/- 19/6 14A97 25/- 14B261 11/6 16RD 2-2-8-1 12/- 18RD 2-2-8-1 15/- WOLUME CONTROLS All with long spindle and 8 x 8 x 8 mfd., 450 v. 5/9 100 mfd., 275 v. 7/6 8 mfd., 450 v. 1/9 16 x 16 mfd., 450 v. 3/- 2 meg. 2 meg. 60 x 250 mfd., 350 v. 8/16 100 x 220 mfd., 275 v. 9/6 320 mfd., 450 v. 3/- 2/9 32 x 32 mfd., 450 v. 4/- 2/9 32 x 32 mfd., 450 v. 4/- 2/9 32 x 32 mfd., 450 v. 4/- 2/9 x 2 x meg. 60 x 250 mfd., 275 v. 9/6 320 mfd., 275 v. 9/6 320 mfd., 450 v. 3/- 2/9 32 x 32	6BR7 23/	3 6SQ7GT 9/-			DL66 15/4			PY80 7/6	UBF89 9/6	XH(1,5) 6/6
68X6 7/-6USG 7/6 14S7 27/10 956 3/- DL94 7/6 EL32 3/6 KTW63 8/- PY83 9/6 UCC85 9/- Y63 7/6 6C4 7/-6UJG 8/6 ISD1 26/6								PY81 9/-	UBL21 23/3	
6C4 7/- 6UTG 8/6 15D1 22/8 1821 16/7 DL96 9/- EL33 12/6 KTZ41 8/- PZ30 19/11 UCF80 16/7 Z63 10/6 6C56 6/6 6V6G 7/- 18 23/3 5763 12/6 DM70 7/6 EL33 15/- KTZ63 10/6 QP21 7/- UCH21 23/3 Z66 20/- 6C6 6/6 6V6GT 8/- 19/Q5 10/6/193 5/- EA50 2/- EL38 26/6 L63 6/- QP25 15/- UCH21 23/3 Z66 20/- 6C6 6/6 6V6GT 8/- 19/Q5 10/6/193 5/- EA50 2/- EL38 26/6 L63 6/- QP25 15/- UCH21 23/3 Z66 20/- 6C6 6/6 6V6GT 8/- 19/Q5 10/6/193 5/- EA50 2/- EL38 26/6 L63 6/- QP25 15/- UCH21 23/3 Z66 20/- 6C6 6/6 6V6GT 8/- 19/Q5 10/6/193 5/- EA50 2/- EL38 26/6 L63 6/- QP25 15/- UCH21 23/3 Z66 20/- 6C6 6/6 6V6GT 8/- 19/Q5 10/6/193 5/- EA50 2/- EL38 26/6 L63 6/- QP25 15/- UCH21 23/3 Z66 20/- EA50 2/- EL38 26/6 L63 6/- QP25 15/- UCH21 23/3 Z66 20/- EA50 2/- EL38 26/6 L63 6/- QP25 15/- UCH21 23/3 Z66 20/- EL58 26/6 L63 6/- QP25 15/- UCH21 23/3 Z66 20/- EL58 26/6 L63 6/- QP25 15/- UCH21 23/3 Z66 20/- EL58 26/6 L63 6/- QP25 15/- UCH21 23/3 Z66 20/- EL58 26/6 L63 6/- QP25 15/- UCH21 23/3 Z66 20/- EL58 26/6 L63 6/- QP25 15/- UCH21 23/3 Z66 20/- EL58 26/6 L63 6/- QP25 15/- UCH21 23/3 Z66 20/- EL58 26/6 L63 6/- QP25 15/- UCH21 23/3 Z66 20/- EL58 26/6 L63 6/- QP25 15/- UCH21 23/3 Z66 20/- EL58 26/6 L63 6/- QP25 15/- UCH21 23/3 Z66 20/- EL58 20/- EL58 26/6 L63 6/- QP25 15/- UCH21 23/3 Z66 20/- EL58 26/6 L63 6/- QP25 15/- UCH21 23/3 Z66 20/- EL58 26/6 L63 6/- QP25 20/- EL58										6/6
6C6 6/66/6V6GT 8/- 19AQ5 10/6/7193 5/- EA50 1/- EL38 26/61/63 6/- EQ21 7/- UCH21 23/3 Z66 20/- 6C6 6/66/6V6GTG 8/- 19AQ5 10/6/7193 5/- EA50 1/- EL38 26/61/63 6/- EQ25 5/- UCH21 23/3 Z66 20/- BEST BRANDS ONLY, MAZDA. MARCONT, MULLARD. PIHLIPS, TELISFUNKEN. AMERICAN, EUROPEAN, ETC. FREET TRANSITOR AND GERMANIUM DIODE DATA AND PRICE LIST. S.A.E. PLEASE. NEW METAL RECTIFIERS—FULLY GUARANTEED TOWN 1/- EL38 16/2 RM-2 7/- WX3 3/- 14A104 28/- 14RA 1-2-8-3 21/- 18RA 1-1-8-1 4/- 18RA-1-1-8-1 4/- 18RA-1-1-8-1 4/- 18RA-1-1-6-1 18RA 1-1-16-1 6/- 18RA-1-1-6-1 18RA-1-1-6-1 18RA-1-1-6-1 6/- 18RA-1-1-6-1 18RA-1-1-6-1 18RA-1-1-8-1 18/- 18/- 18RA-1-1-8-1 18/- 18/- 18/- 18/- 18/- 18/- 1										
6C6 6/616V6GTG 8/- 19AQ5 10/6 7193 5/- EA50 1/- EL38 26/6 L63 6/- QP25 15/- UCH42 9/6 Z77 5/6 BEST BRANDS ONLY, MAZDA. MARCONI, MULLARD. PHILIPS, TELEFUNKEN. AMERICAN. EUROPEAN, ETC. FREEE TRANSISTOR AND GERMANIUM DIODE DATA AND PRICE LIST. S.A.E. PLEARE. NEW METAL RECTIFIERS—FULLY GUARANTEED DRM-1B 15/4 RM-1 7/- WX3 3/6 14A100 27/- 14RA 1-2-8-2 17/6 16RE 2-1-8-1 8/6 DRM-2B 16/2 RM-2 7/6 WX4 3/6 14A162 28/- 14RA 1-2-8-3 21/- 18RA 1-1-8-1 4/6 DRM-3B 23/3 RM-3 9/6 WX6 3/6 14A163 38/- 14RA 2-1-16-1 21/- 18RA 1-1-8-1 4/6 DRM-3B 23/3 RM-3 19/6 WX6 3/6 14A163 38/- 14RA 2-1-16-1 21/- 18RA 1-1-8-1 4/6 DRM-1B 15/4 RM-5 19/6 14A97 25/- 14B261 11/6 16RD 2-2-8-1 12/- 18RD 2-2-8-1 15/- VOLUME CONTROLS Standard Can ELECTROLYTIC CONDENSERS Wire-ended Tubular VOLUME CONTROLS All with long spindle and 8 x 8 x 8 mfd., 450 v. 5/9 100 mfd., 275 v. 12/6 32 mfd., 350 v. 1/9 16 x 16 mfd., 450 v. 3/- double-pole switch, 4/6 each. 32 x 32 mfd., 450 v. 5/9 100 mfd., 275 v. 12/6 32 mfd., 350 v. 1/9 16 x 16 mfd., 450 v. 4/- 10K, 25K, 50K, 100K, 64 x 120 mfd., 350 v. 8/3 200 mfd., 275 v. 9/6 33 mfd., 450 v. 3/- 10K, 25K, 50K, 100K, 64 x 120 mfd., 350 v. 8/3 200 mfd., 275 v. 9/6 33 mfd., 450 v. 3/- 10K, 25K, 50K, 100K, 64 x 120 mfd., 350 v. 8/3 200 mfd., 275 v. 9/6 38 mfd., 450 v. 3/- 10K, 25K, 50K, 100K, 64 x 120 mfd., 350 v. 8/3 200 mfd., 275 v. 9/6 38 mfd., 450 v. 3/- 10K, 25K, 50K, 100K, 64 x 120 mfd., 350 v. 8/3 200 mfd., 275 v. 9/6 38 mfd., 450 v. 3/- 10K, 25K, 50K, 100K, 64 x 120 mfd., 350 v. 8/3 200 mfd., 275 v. 9/6 38 mfd., 450 v. 3/- 10K, 25K, 50K, 100K, 64 x 120 mfd., 350 v. 8/3 200 mfd., 275 v. 9/6 38 mfd., 450 v. 3/- 10K, 25K, 50K, 100K, 64 x 120 mfd., 350 v. 8/3 200 mfd., 275 v. 9/6 38 mfd., 450 v. 3/- 10K, 25K, 50K, 100K, 64 x 120 mfd., 350 v. 8/3 200 mfd., 275 v. 9/6 38 mfd., 450 v. 3/- 10K, 25K, 50K, 100K, 64 x 120 mfd., 350 v. 8/3 200 mfd., 275 v. 9/6 38 mfd., 450 v. 3/- 10K, 25K, 50K, 100K, 64 x 120 mfd., 250 v. 8/- 10K, 25K, 50K, 100K, 64 x 120 mfd., 250 v. 8/- 10K, 25K, 50K, 100K, 64 x 120 mfd										
BEST BRANDS ONLY, MAZDA. MARCONT, MULLARD. PHILIPS, TELEFUNKEN. AMERICAN. EUROPEAN, ETC. FREET TRANSISTOR AND GERMANIUM DIODE DATA AND PRICE LIST. S.A.E. PLEANE. NEW METAL RECTIFIERS—FULLY GUARANTEED DRM-1B 15/4 RM-1 7/- WX3 3/6 14A10 14										
RECTIFIERS—FULLY GUARANTEED DRM-1B								QF25 15/+	OCH12 9/0	ALL BORNE
NEW METAL RECTIFIERS—FULLY GUARANTEED Technical leaflet on Metal Rectifiers free on receipt of S.A.E.	.,	FREE! TI	ANSISTOR	AND GERN	ANIUM DIO	DE DATA	AND PRIOR	TIET CAT	DIEASE	M, EIC.
DRM-1B 15/4 RM-1 7/- WX3 3/6 14A100 27/- 14RA 1-2-8-2 17/6 16RE 2-1-8-1 8/6 DRM-2B 16/2 RM-2 7/6 WX4 3/6 14A100 38/- 14RA 1-2-8-3 21/- 18RA 1-1-8-1 4/6 DRM-3B 23/3 RM-3 9/6 WX6 3/6 14A163 38/- 14RA 2-1-16-1 21/- 18RA 1-1-16-1 6/6 EW7 21/- RM-5 19/6 14A97 25/- 14B201 35/- 16RC 1-1-16-1 8/6 18RA 1-2-8-1 11/- 14A100 35/- 14A100 35/	NEW M	SETAL PEC	TIELEDS	FILLY	CLIADAN					
DRM-2B	DRM IR									
DRM-3B 23/3 RM-3 9/6 WX6 3/6 I4A163 38/- I4RA 2-I-16-1 21/- I8RA I-1-16-1 6/6 EW7 21/- RM-4 16/- I4A86 17/6 I4B130 35/- I6RC I-1-16-1 8/6 IBRA I-2-8-1 11/- VOLUME CONTROLS All with long spindle and 8 x 8 x 8 mfd., 400 v. 3/6 I00 x400 mfd., 275 v. 12/6 32 mfd., 350 v. 1/9 I6X 275 v. 3/6 I6RD 2-2-8-1 18/- I8RA I-2-8-1 11/- I8RA I-1-16-1 6/6 EWA 1-1-16-1 8/6 IBRA I-2-8-1 11/- I8RA I-1-16-1 8/6 IBRA I-2-8-1 11/- I8RA I-1-16-1 8/6 IBRA I-2-8-1 11/- I8RA I-1-16-1 8/6 IBRA I-2-8-1 III/- IRRA I								KA 1-2-8-2		
LW7 21/- RM-4 16/- 14A86 17/6 14B130 35/- 16RC 1-1-16-1 8/6 18RA 1-2-8-1 11/- VOLUME CONTROLS Standard Can ELECTROLYTIC CONDENSERS Wire-ended Tubular Adouble-pole switch, 4/6 each, 32 × 32 mfd., 450 v. 5/9 100 mfd., 275 v. 12/6 8 mfd., 450 v. 1/9 16 × 16 mfd., 450 v. 3/- 10K, 25K, 50K, 100K, 64 × 120 mfd., 350 v. 8/3 200 mfd., 275 v. 3/6 16 mfd., 450 v. 1/9 18 × 16 mfd., 450 v. 4/- 1/2 meg. 2 meg. 1 meg. 2 meg. 60 × 250 mfd., 275 v. 9/6 100 × 200 mfd., 275 v. 9/6 32 mfd., 450 v. 3/9 8 × 16 mfd., 450 v. 3/9				0/6 14/74						
RM-0 7/11 RM-5 19/6 14A97 25/- 14B261 11/6 16RD 2-2-8-1 12/- 18RD 2-2-8-1 15/- VOLUME CONTROLS All with long spindle and 8 x 8 x 8 mfd., 400 v. 3/6 100 x 400 mfd., 275 v. 12/6 32 mfd., 350 v. 16/9 16 x 16 mfd., 450 v. 3/- 10K, 25K, 50K, 100K, 64 x 120 mfd., 350 v. 8/3 200 mfd., 275 v. 2/6 8 mfd., 450 v. 1/9 16 x 16 mfd., 350 v. 4/- 10K, 25K, 50K, 100K, 64 x 120 mfd., 350 v. 8/3 200 mfd., 275 v. 3/6 16 mfd., 450 v. 2/9 32 x 32 mfd., 350 v. 4/- 10K, 25K, 50K, 100K, 64 x 120 mfd., 350 v. 8/3 200 mfd., 275 v. 9/6 32 mfd., 450 v. 3/9 8 x 16 mfd., 450 v. 3/9	1.W7					14A163			41/- 18RA -	
VOLUME CONTROLS Standard Can ELECTROLYTIC CONDENSERS Wire-ended Tubular All with long spindle and 8 x 8 x 8 mfd., 400 v. 3/6 100 x 400 mfd., 275 v. 12/6 32 mfd., 350 v. 2/6 8 x 8 mfd., 450 v. 3/6 100 x 400 mfd., 275 v. 2/6 8 mfd., 450 v. 1/9 16 x 16 mfd., 450 v. 4/- 10K, 25K, 50K, 100K, 64 x 120 mfd., 350 v. 8/3 200 mfd., 275 v. 3/6 16 mfd., 450 v. 2/9 32 x 32 mfd., 350 v. 4/- 1 meg. ½ meg. 1 meg. 2 meg. 60 x 250 mfd., 275 v. 9/6 100 x 200 mfd., 275 v. 9/6 32 mfd., 450 v. 3/9 8 x 16 mfd., 450 v. 3/9			-5	19 6 14497						
All with long spindle and 8 x 8 x 8 mfd., 400 v. 3/6 100 x 400 mfd., 275 v. 12/6 32 mfd., 350 v. 2/6 8 x 8 mfd., 450 v. 3/6 double-pole switch, 4/6 each. 32 x 32 mfd., 450 v. 5/9 100 mfd., 275 v. 2/6 8 mfd., 450 v. 1/9 16 x 16 mfd., 450 v. 4/-10K, 25K, 50K, 100K, 64 x 120 mfd., 350 v. 8/3 200 mfd., 275 v. 3/6 16 mfd., 450 v. 2/9 32 x 32 mfd., 350 v. 4/-10K 100 x 200 mfd., 275 v. 9/6 32 mfd., 450 v. 3/9 8 x 16 mfd., 450 v. 3/9										
double-pole switch, 4/6 each, 32 x 32 mid., 450 v, 5/9 100 mid., 275 v, 2/6 8 mid., 450 v, 1/9 6 x 16 mid., 450 v, 4/- 10K, 25K, 50K, 100K, 64 x 120 mid., 350 v, 8/3 200 mid., 275 v, 3/6 16 mid., 450 v, 2/9 32 x 32 mid., 350 v, 4/- 1 meg. 1 meg. 2 meg. 1 meg. 2 meg. 60 x 250 mid., 275 v, 9/6 100 x 220 mid., 275 v, 9/6 32 mid., 450 v, 3/9 8 x 16 mid., 450 v, 3/9						00 /				
1 1 1 1 1 1 1 1 1 1 1 1 1 1 1 1 1 1 1	double-pole	ong spindle a	h 32 w 3	o mia., 400	v. 3/6 100 x 4	ou mid., 275 v.	12/0 32 mfd.	, 350 v. 2/6		
1 1 1 1 1 1 1 1 1 1 1 1 1 1 1 1 1 1 1	10K. 25K	50K. IDO	K. 64 v 130	mid., 450 v	8/3 200 mid	0., 2/5 V.	2/6 8 mid.	450 V. 1/5		1., 450 v. 4/-
1 1 1 1 1 1 1 1 1 1 1 1 1 1 1 1 1 1 1	t meg. t me	er. mer. 2 me	g. 60 - 25	mfd 275	9/6 Inn 12	00 mfd 37F	9/6/32 mid.	450 V. 2/	32 x 32 mic	450 V. 4/-
	TERMS OF	P RISINTES.	CASH WIT	H ORDED	/	oo mildig Ar 5	. FO. DE IIIIG.	, 750 4. 31	DE DE MIC	. C.O.T. 2:5

TERMS OF BUSINESS: CASH WITH ORDER OR C.O.D. OXLY. POST/PACKING CHARGES 6d. PER ITEM: C.O.D. 26 EXTRA. ORDERS VALUE 23 UPWARDS POST FREE. ALL VALVES BOXED. FULLY GUARANTEED, AND NEW MANUFACTURERS' STOCKS OR GOVERNMENT STORES SURPLUS, PERSONAL SHOPPERS WELCOME FROM \$30 to 53. SATURDAYS 1 p.m. CATALOGUE OF OVER 1,000 DIFFERENT VALVES, AND COMPONENTS WITH FULL TERMS OF BUSINESS PRICE 60. PLEASE ENQUIRE FOR ANY ITEM NOT LISTED WITH \$4.E.

LOOK!!

A GENUINE UNREPEATABLE OFFER

Absolutely Brand New 12" and 14" CATHODE RAY TUBES

Made by one of England's leading manufacturers

Because of a very special bulk purchase we are able to offer the home constructor and the amateur repair mechanic absolutely brand new 12" and 14"

TV Tubes at the fabulously low prices of:-

12" **£5.5.0** 12"

14" **£6.6.0** 14"

Carriage and Insurance paid

These tubes are not reconditioned, or "seconds," or export rejects, but brand new boxed stock direct from the factory and made available by a special bulk purchase which is unrepeatable

Direct Replacements for MW31-16, MW31-74, C12FM, 121K, 12XP4, etc., and MW36-24, MW36-44, C36-24, C14HM, 141K, 14LP4, 14KP4A, etc., respectively.

Unconditionally guaranteed for full twelve months from date of purchase if returned securely packed.

Take advantage of this special bargain now. Orders executed by return. Send cash, cheques, etc., with order to:

St. James's General Trading and Investment Co. Ltd.

2 SERJEANT'S INN, LONDON, E.C.4

Please note that we are MAIL ORDER only. We regret that we cannot cater to callers.

STOP PRESS .- NEW 10" and 15" Tubes also available at give-away prices. Send your inquiries now.

OSCILLOSCOPE



A.C. MAINS 200-250 VOLTS

SIMPLIFIED SERVICING PROBLEMS WHEN USING

THE

'TESTGEAR' SCOPE

3in. D.C. OSCILLOSCOPE

Engineered to precision standards, this high-grade instrument is made available at the lowest possible price, incorporating the essential leatures usually associated with luxury instruments.

ments.
This "SCOPE" will appeal particularly to Service Engineers and Amateurs. A higher chain of the particularly to Service Engineers and Amateurs. A higher chain of the particular of the pa

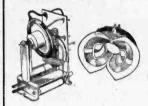
ALGUNDEN

A.C. mains 200/250V. Provides:
"Wobbulator" (Swept
Frequency) operation, for
FMTV aliknment linear (requency sweep up to 12 Mc/s.
From 400 ko/s-80 Mc/s. Capacitance 'Measurement. Two
ranges provided 0-80pF and
0-120pf. Special Facility
enables true resonant (requency of any tuned cot, 1.F.
transformer, etc., to be rapidly
determined. Cash price £8.19.6.
plus 51-P. & P. H.P. terms
251- deposit plus 51-P. & P. and six monthly payments of 21/6



WOLSEY 3-ELEMENT FOLDED DIPOLE I.T.V. Aerial less mounting bracket for External use, complete with 12 yds, of coaxial cable, 15/-; 4 element, 17/6; 5 element, 25/-. P. & P. on above, 3/6.

LINE E.H.T. TRANSFORMER



With built-in line and width control 14 KV. Scan coil.

90' deflection, on ferrite yokes. Frame O.P. transformer F. 18 KV. smoothing condenser. Can be used for 14in. 17in. or 21in. tubes. Complete with circuit discrete. tubes. Compaction cuit diagram. Plus 4/- P. & P.

Focus Magnet suitable for the above (state tube). 10 - Plus 2/6 P. & P.

F.M. TUNER UNIT

by famous German manufacturer. Coverage 28-100. Complete with ECC88, size 4in. x 2in. x 2in. x 2in. 225/s P. & P. Circuit Diagram 1/s-FREE with Unit. 10.7Me/s. L.F. and Discriminator Coil, 4/s bair. Coverage 88-100 Mc/s.

MAINS TRANSFORMERS

All with tapped primaries. 200-250 volts, 0-160, 190, 200 v., 60 ma. 6.3 v. 2 amps. 10/6, 320-0-320 v. 75 ma., 6.3 v., 2.5 amp., 5 v., 2 amp., 10/6, 280-0-280. 80 ma. 6.3 v. 2 amp., 6.3 v. 1 amp., 10/6. Postage and packing on the above, 3/-.

AC/DC POCKET MULTI-METER KIT



Comprising 2in, moving coil meter scale callorated in AC/DC volts, ohms and milliamps. Voltage range AC/DC 0-50, 0-100, 0-250, 0-500. Milliamps 0-10, 0-100. Ohms range 0-10,000. Front panel, range switch, wirewound bot (for ohms zero setting), toggle switch, resistor and rectifier. In grey hammer finish case.

19/6 Plus Built and tested 7/8 extra.


Point to point wiring diagram 1/-, free with kit.

SIGNAL GENERATORS



£6.19.6 or 25/- deposit and 6 monthly payments of 21/6. P. & P. 5/- extra. Coverage 100 Ke/s-100 Me/s on fundamentals and 100 Me s to 200 Me/s on harmonics. Metal case 10in. x 6 in., x 5 in., grey harmore minish. Incorporating three miniature valves and Metal Rectifier. A.C. Mains 200,250. Internal Modulation of 400 c.p.s. to a depth of 30%; modulated or R.F., output continuously variable. 100 milli-volts, variable A.F. output. Incorporating indicator. Accuracy plus or minus 2%

C.W. and mod. switch, variable magic-eye as output indicator.



SIGNAL & PATTERN GENERATOR

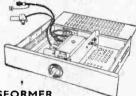


£6.19.6. Or 25; deposit. P. & P. 5; and 6 monthly payments of 21/6. Coverage 7 6 Mc/s. 210 Mc/s. in five bands, all on fundamentals. slow motion tuning audio output. 8 vertical and hori-zontal bars, logging scale. In grey hammer finished case with carrying handle. Accuracy ± 1% A.C. mains 200-250 v.

CHANNEL TUNER


Will tune to all Band I and Band III stations. BRAND NEW by famous manufacturer. Complete with P.C.C. 84 and P.C.F. 80 valves (in series). I.F. 16-19 or 33-33. Also can be modified as an aerial converter (instructions supplied). supplied). Complete with knobs

22/6 Plus 3/6 P. & P.



HEATER TRANSFORMER

To suit the above, 200-250 v., 6/-. Plus 1/6 P. & P.



8-WATT PUSH-PULL AMPLIFIER

COMPLETE WITH CI TAL MIKE AND LOUDSPEAKER

Or 20/- deposit Plus P. & P. 7/6, and 4 monthly payments of 23/-.

RADIO & T.V. COMPONENTS (Acton) LTD.

23, HIGH STREET, ACTON, LONDON, W.3.

All enquiries S.A.E. GOODS NOT DESPATCHED OUTSIDE U.K.

You can't help earning more!

ITH NEWNES

Radio & Television Servicing

PULAR IODELS

,800

Circuit & Component Layout Diagrams

3.750 Pages 2 Years' Free **Postal Advisory** Service

Increases your earnings FOR YEARS TO COME

An investment · for every reader of Practical Television

Ready for instant use are thousands of diagrams—TV receivers from single band sets to latest 13-channel 110°-tube models, including transportables, and combined TV/FM sets. Also radios, including Transistor and VHF/ FM models, Radiograms, Portables, Transistor Personals, Tape Recorders, Car Radios, Record reproducers (including Stereo).

Practical Guidance on Modern Circuit Developments. Fault-finding and Align-Servicing Tape Recorders. Aerial Installation. Electrical and Car inter-ference suppression. Servicing Transis-tor and VHF/FM Radios. Printedwiring sets. Servicing I Salvaging Picture Tubes, etc. Equipment.

960 Edition in 6 volumes

This New Edition of Newnes Complete Library of Servicing Data is exactly suited to your needs. Here in six packed volumes are all the circuits, component and layout diagrams you must have for speedy, efficient repair work, tuning and general maintenance—over 2,300 models pre-1954 right up to 1960. All the famous makes below are included—everything you want for years to come. If you've never seen previous editions he sure to see this one!

TELEVISION, RADIO, RECORD REPRODUCERS, TAPE RECORDERS

All these popular makes—

Ace, Alba, Ambassador, Argosy, Armstrong, Baird, Banner, Beethoven, Berec, Brayhead, Bush, Capitol, Champion, Channel, Collaro, Cossor, Cyldon, Dansette, Decca, Defiant, Dynatron, E.A.R., Eddystone, Ekco, Elizabethan, E.M.I., Emerson, English Electric, Ever Ready, Ferguson, Ferranti, G.E.C.,

Grundig, H.M.V., Invicta, K-B., McCarthy, McMichael, Marconiphone, Masteradio, Motorola, Murphy, Pageant, Pam, Perdio, Peto Scott, Philco, Philips, Pilot, Portadyne, Pye, Pye Telecommunications, Radiomobile, Rainbow, Raymond, Regentone, R.G.D., Robert's Radio, Sobell, Spencer-West, Stella, Strad, Ultra, Valradio, Vidor, Walter, Webcor.

Important Reference Data on Valve and Picture Tube Bases and Equivalents, B.B.C. and Equivalents, TV and VHF/FM Channels and Stations. Battery equivalents. Colour codes etc.



POST NOW No Cost No Obligation

GEORGE NEWNES, LTD., 15-17 Long Acre, London, W.C.99.

Send me Newnes RADIO AND TELEVISION SERVICING without obligation to purchase. I will return it in 8 days or send 11/- deposit 8 days after delivery, then twenty monthly subscriptions of 11/- paying £11 11s. 0d. in all. Cash price in 8 days is £11 0s. 0d.

Name	
Address	
	Tick () where applicable
Occupation	HouseOWNER
Ottopicion	Los constants of the second

Your Signature. (Or Your Parent's Signature if under 21)

RV103

Living with Parents Lodging Address

Transistor Set Parcel



Cabinet as Illustrated — with handle and motifs - 2 gang tuning condenser — printed circuit — tuning scale—full

scale-full circuit diagram showing other necessary Parts-separate value \$3-will all be separate value 2/6 post and in-surance.

Metal Rectifier Bargain

250/300 volt. 250 mA equivalent of R.M.5 will replace many expensive valve types and will last. Price 12/6.

Connecting Wire



P.V.C. covered in 100ft. coils—2/9 a coll or four coils different colours, 10/-, post free.

Now reduced to 9/6



14in. cabinet the latest styling beauti-fully veneered and polished — limited quantity.

9/6 each. Carriage and packing 3/6 extra. Masks 10/- extra.

This Month's Snip" Super Transistor Kit



Makes ideal bedroom radio, uses
one transistor
and one crystal
diode.
Complete with
case 19/6
Post 2/6

For Your Lab.


Resistance substitution boxes are great time savers and you really cannot have too many of them; here then, is an opportunity to acquire these at a very low rate. Our R.S. kit available for only 8:6, plus 1:6 postage, comprises one 50 W. Precision variable resistors one 50 W. Precision variable resistors, one 6-postion switch, one pointer knob and one ordinary knob and instructions. This unit when made up will give an infinite variability over the range 100 ohm to 2 meg.

Exact Replacements

Exact Replacements
Live output transformers available from the following receivers, 59(6 each.
Argosy—12, 73, CTV517.
Raind—2014, 2017, 2114, 2117.
Cussor—30, 9307, 931, 933, 945, 937, 938, 938A, 938F, 939, 939A, 938F, 943T, 946.
Deccar—D14, D17, D17C.
Defant—TR14537, TR1753.
Ferguson—3067, 308T, TR1753.
Ferguson—3067, 308T, 1825, 1825A, 1826, 1826A, 1827, 1827A, 1829, 1829A, 1865, 1869.
Marconi—VT63DA, VT66DA, VT69DA, R.G.D.—6014T, 6017T, 7017C, C54.
Regentone—147, 17C, 17 Comb., 17T.
Sobell—TS17, 7346.
Most_others available at short notice.

Sobell—TSI7, T346. Most others available at short notice. ALSO exact replacement line blocking, frame blocking and frame output transformer—for most makes and types. Post inquiries please, enclose S.A.E.

TURRET TUNERS



Ideal for converting an old or bullding into new TV. These are brand new stock, not surplus, supplied complete with valves and coils for local Band 1 and Band 1 ill stations.

Model 1. I.F. Output 13/38 Mo's series heaters.

Model 2. I.F. Output 16/19 Mo's parallel heaters. With instructions and circuit diagram, 79/6, knobs 3/6 extra, postage and insurance 2/6.

Useful Aids for Your Workshop

Useful Aids for Your Workshop

E.H.T. Sealer. This is a highly insulated preparation
which is applied by means of a hot soldering from
direct to E.H.T. terminals, solder task, etc. It hardens
immediately after being applied and acts as a permanent seal against corona discharge and surface
leaks, 26 per stick.
Polythene Spacer Washers. These are 3in, dameter,
perforated with lin, hole in centre. Specially useful
for the reinsulation of focus coil assemblies. 2/- per
dozen.

periorated with lin. hole in centre. Specially issetul for the reinsulation of focus coll assemblies. 2-per dozen.

Polythene Tape. 2in. wide, 10 thou, thick. Specially designed to replace and/or strengthen insulation of E.H.T. components up to 25kV. 5-per roll.

Sponge Cushloning. This is a sponge rubber strip lin. wide x in. thick. For the flexible mounting of C.R.T. tubes and masks. Also acts as a dust seal. Rubber Cord. Sponge rubber in diameter. For sealing around C.R.T. masks. 1/per foot.

Rubber Cord. Sponge rubber in. diameter. For sealing around C.R.T. masks. 1/per foot.

P.V.C. String. Strong, flexible, this P.V.C. string can be used for cable forming, binding of ends, mariting of wires, etc. 23yd, roll 3/9.

Anti-static Screen Clemer. Specially prepared for TV tubes and screens. Will clean both glass and perspect and its anti-static qualities will delay the collection of dust. 3-per tube.

Cellulose Cement. Specially prepared quick drying cement for the quick and efficient gluing of metal, risks, Geramic, wood, fabrics, etc. When dry it is a very good insulator and is impervious to heat and acid. 4/8 per tin. 4/8 per tin.

The Taylor Meter Model 127A



extral probe, optional extra, Volts A.C.—0-2,500 in six ranges.
Ohms—0-20 Ohm in three ranges (self-controlled).
deposit and 21 fortnightly payments of 10/-. Non-callers add 5/- carriage and insurance.

Band III Convertors

Suitable Wales London Midlands North Scotland etc. All parts the parts



including two EF80 valves, colls, fine tuner, contrast control, condensers and resistors. (Metal case available as an extra.) Price only 19/6, plus 2/6 post and insurance. Data free with parts or available separately, 1/6.
Please send two more kits, the one you sent last week is performing manufacturity worry way of the week, so if you have hest lated because you thought our kits too cheap you need hestiate no longer. cheap you need hesitate no longer.

Building 'A Scope?



3in. oscilloscope tube. American-made type No. 3FP7, octal base. 6.3 v. 0.6 amp. heater, electrostatic deflection, brand new and starran-teed, with circuit diagram of scope. 15/- each, plus 1/6 post and ins.

A.C./D.C. Multimeter Kit

A.C./D.C. Multimeter Kit
Ranges: D.C. volts
0-5. 0-50, 0-100. 0500. 0-1,000. A.C.
volts 0-5. 0-50, 0-100.
100. 0-500. A.C.
volts 0-5. 0-50, 0-100.
D.C. milltamps 0-5
0-100. 0-500. Ohms
0-50,000. with internal batteries.
0-50,000 with external batteries.
Measures A.C./D.C.
volts. D.C. current
and ohms. All the
essential parts including metal
case. 2ln. moving coll metre.
solected resistors, wire for shunts,
range selector. switches, callbrated scale and full instructions,
price 19/6, plus 2/6 post and insurance.

Taxley	Swi	tch	es	
1 Pole 3 way				1/6
1 Pole 5 way			11	2/-
1 Pole 11 way				2/6
2 Pole 2 way cer	ramic			2/6
2 Pole 4 way				2/-
2 Pole 6 way				2:6
2 Pole 8 way	4.5			3/6
2 Pole 11 way			100	3/6
2 Pole 12 way	2.			4/6
3 Pole 3 way				1/6
3 Pole 6 way		4.		3/6
4 Pole 4 way			4/.0	3/-
6 Position short	ing			2 -
6 Pole 3 way				2/6
6 Pole 3 way cer	amie			3/6
8 Pole 2 way		-	*. *	2 -
9 Pole 3 way				2/6
12 Pole 2 way				2 -
				Par .
Mininter	-		- TOP-	

Miniature Microphone

American made, Dynamic type, real bargain at 2.6, plus



ELECTRONIC PRECISION EQUIPMENT LTD. 66, GROVE ROAD, EASTBOURNE, SUSSEX

This is the correct address for post orders and for prompt attention please mark your envelope Dept. 5, also enough for postage. Personal shoppers should use one of the companies below.

Electronics (Croydon) Ltd. 266 London Road, Croydon. Phone: CRO 6558 Half day Wednesday.

Electronics (Finsbury Park) Ltd.
29 Stroud Green Rd.,
Finsbury Park, N.4.
Phone: ARChway 1049,
Half day Thursday.

Electronics (Manor Park) Ltd.. 520 High Street North, Manor Park. E.12. Phone: ILFORD 1011 Half day Thursday.

Electronics (Ruislip) Ltd. 42-16 Windmill Hill, Ruislip, Middx. Phone: RUISLIP 5780, Half day Wednesday.

U.K.A.E.A.

ATOMIC WEAPONS RESEARCH ESTABLISHMENT ALDERMASTON



have vacancies for

ELECTRONIC MECHANICS —

engaged on the prototype construction of a very wide range of electronic equipment.

INSTRUMENT MECHANICS-

engaged on fault-finding, repair and maintenance of electronic and electro/mechanical instruments.

Skilled craftsmen who have had considerable industrial experience of electronics, or who have received equivalent training and experience in H.M. Forces are invited to apply.

HOUSING

Married applicants living beyond daily travelling distance will become eligible for a house within a reasonable period, and lodging allowance will be paid while waiting. Loans to assist house purchase may also be available.

VOCATIONAL TRAINING

Financial and other assistance may be given to craftsmen taking approved technical courses leading to City and Guilds or National Certificates.

Opportunities of promotion occur throughout the Authority for qualified men.

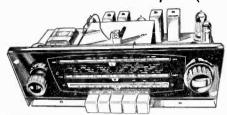
An Illustrated Brochure is available giving details of the above together with:

- * Rates of pay
- * Sick pay
- * Superannuation Scheme
- * Recreational Facilities

If you would like a copy send a postcard quoting Ref: PA471 to:

The Industrial Recruitment Officer, Building F6.1, A.W.R.E. Aldermaston, Berks.

BRAND NEW AM/FM (V.H.F.) CHASSIS AT £13.6.8. (P. & P. 10/-)



Why buy a F.M. Tuner at the same price?
Tapped input 220-225 v. and 226-250 v. A.C. ONLY.
Chassis size 15 x 6\forall x 5\forall in high. New manufacture.
Dial 14\forall x 4 in. in gold and black.
Pick-up. Extension Speaker, Ae., E., and Dipole sockets. Five "piano"
push buttons—OFF, L.W., M.W., F.M. and Gram. Aligned and tested.
With all valves & O.P. Transformer. Tone-control fitted.
Covers 1,000-1,900 M. 200-500 M. 38-99 McS.
Valves EZ80 rect., ECH81, EF89, EABC80, EL84, ECC85, Speaker & Cabinet
to fit chassis, 47:6.
10 x 6 in. ELLIPTICAL SPEAKER, 20/-

TERMS:—(Chassis) £4.16.8 down—10;- carr.—and 6 Monthly Payments of 30;-, or with Cabinet & Speaker £5.9.2 down and 7 Monthly Payments of 32;-.

We are specialists in ITA Converters. Our converters give direct switching ITA to BBC, metal rectifier, co-axial plus, Can be fitted in 5-10 mins, and need no alteration to your set. ALL AREAS. ALL SETS. ALL CHANNELS. 12 months' suarantee (3 months on valves).

"READY TO USE" ITA CONVERTER

Separate gain controls. Valves PCF80 and PCC84. Switch positions ITA (1)-ITA (2)—BBC. Bakelite moulded cabinet 81 x 4 x 6 in. £5.5.0. P. & P. 3/-,





3-VALVE AMPLIFIER (INCL. RECT.) Capable of giving 6 watts. Mains and output transformers. Valves ECC81. EL84 and Rect. 3 Controls. volume, bass and treble on/loff switch. Fully guaranteed. Chassis size 6 is x 2 j in.; with 7 x 4 in. elliptical speak or 6 j in. round (Goodmans); state which.

Only 67/- $(P_1 \otimes P_2)$



STUPENDOUS OFFER! 13-CHANNEL TUNER

34-38 Mc/s complete with valves PCF80 PCC84. Removed from chassis but in working order.

(2/6 P. & P.) Knobs 2/6 extra. Some tuners less valves 7/6.

ITA TABLE TOP AERIAL

An ITA table top aerial with amazing performance. The Wolsey Hi-Q at 19/6 (2/6 post). Gives good reception up to 20 miles, and has cross-over unit in base with socket for BBC aerial.

Same model but very slightly tarnished for ONLY 12/6 (2/6 post).



PERSPEX UNSCRATCHED. (Post 2/- each or 6 post free.) 121 x 91 x 1 in. clear, 4/6; 141 x 11 x 1 in. clear, 5/-; 15 x 12 x 1 in. tinted, 6/-: (Also 15 x 12 in. slightly scratched at 3/-.)

AUTOMATIC RECORD CHANGERS. COLLARO CONQUEST with manual play also. Turnover crystal pick-up. 4-speed. A.C. mains 200-250 v., see Illus


£7.10.0 P. & P.)



For the last 50 ITA Converters of this type (Brand New and Fully Guaranteed) we will accept the "Below Cost" figure of ONLY 60/-. (3/- P. & P.) Reduced from \$24.7.6.

Two valves ECC81—grey

Two valves ECC81—grey hammer finish—Switch posi-tions OFF, ITA, BBC Own Power supply, BUY IT NOW.



60/= (3/- P. & P.)

THE BRAYHEAD TURRET TUNER, £7.7.0 post free. Complete with booklet and fitting instructions. State set and model No. when ordering.

Converts your 5-channel BBC only set to receive ITA as well.



ITA AERIALS clipping to existing mast 1-2 in. dia. 3-element. 19/:: 5-el., 25/:: 9-el., 47/6! Loft mounting. 3-el., 17/:: 5-el., 23/:: Combined single BBC and 5-el. ITA. 75/- with chimney-lashings; Co-axial cable semi-air-spaced, 6d. yd. or 20 yds... 9/- Aerial and cable prices carr. paid.

50 SILVERED MICA AND CERAMIC CONDENSERS, 10/-, 50 RESISTORS, 5/-, ALL NEW.

NEW WAXED TUBULARS, 350 v. or above, 3 of each. .001, .002, .003, .01, .02, .05, .1 mF. Total 21 for 4/6, post paid.



NEW ITA AND BUC TUNER.

By well-known manufacturer for superhet TVs with 39-38 Most 30 channels.

Switch gives BRC and Schammels.

Switch gives BRC and sex BR4543.

Without alteration. Easily adapted as aerial converter, and instructions can be provided free. Has ITA and BBC co-axial wITH VALVES PCF80 and PCG4.

Some without valves at only 12/6 (P. & P. 3/-).

GRAMOPHONE
AMPLIFIER with 5 in.
SPEAKER. On Fabriccovered Baffle 12i* x 5'.
Mains and Output Transtormers. Metal Rectifier.
Volume Controls. On/Off switch.
Guaranteed. Two Knobs supplied.
Stereo.
Ready to play. Useful for
Stereo.

ONLY 57/-, post 3/-

HEREC "PIONEER" RADIO IN MAKER'S CARTON. Valves DK96, DF96, DAF96, DL96, Berec Ever-Ready Battery



B103. 18/6 extra. Two Short Wavebands 2.5 to 7 Mc/s and 6.5 to 17 Mc/s. Cabinet, 12" x 7+" x 6". ONLY £4.15.0 (2/6 p & p) In kit form with instructions and fully wired coil pack. Two Short Wavebands £4. One M.W. and S.W. £4.5.0. Plus 2/6 p. & p. Separate items supplied.

Delivery by return. C.O.D. 2/- extra Terms: Cash with order or one-third down and balance plus 7/8 (up to £7.10.0) in four equal monthly payments. Belance over £7.10.0 add 1-in £1 and extra the second terms for the first second terms for the first second terms for 18-page catalogue.

GLADSTONE RADIO

58A HIGH STREET, CAMBERLEY, SURREY.

Tel. 22791

or callers to 3 Church Road, Bristol 5 Tel. 51207 (Camberley closed Sats.)



ractica



TELEVISION TIMES

Vol. 10 No. 115

EVERY MONTH

APRIL. 1960

Editorial and Advertisement Offices: PRACTICAL TELEVISION George Newnes, Ltd., Tower House, Southampton Street, Strand, W.C.2. (C) George Newnes Ltd., 1960.

Phone: Temple Bar 4363
Telegrams: Newnes, Rand London.
Registered at the G.P.O. for transmission by Canadian Magazine Post.

SUBSCRIPTION RATES

including postage for one year Inland - - £1.2.0 per annum Abroad - - £1.0.6 per annum Canada - -19s. per annum

CONTENTS:

		Page
Editorial		341
Versatile V Aerial		342
Servicing TV Receivers		343
London to Birmingham TV Link		347
Timebase Faults		349
Two into One-2		352
Safe Modifications		353
Interference Limiters		358
A Cathode Follower	1	
Voltmeter	1.4	360
Telenews		362
Make your own Abacs		364
Underneath the Dipole		371
Letters to the Editor		375
Your Problems Solved		376

The Editor will be pleased to consider articles of a practical nature suitable for publication in "Practical Television." Such articles should be written on one side of the paper only, and should contain the name and address of the sender. Whilst the Editor does not hold himself responsible for the manuscripts, every egort will be made to return them if a stamped and addressed envelope is enclosed. All correspondence intended for the Editor should be addressed to: The Editor. "Practical Television." George Neumes, Ltd. Tower House, Southampton Street, Strand, W.C.2.
Owing to the rapid progress in the

Law. Tower mouse, Southampton Street. Strand, W. C.2.
Owing to the rapid progress in the design of radio and television apparatus and to our efforts to keep our readers in touch with the latest developments, we give no warranty, that apparatus described in our columns is not the subject of letters patent.
Copuright in all drawings, photographs and articles published in "Practical Television" is specifically reserved throughout the countries signatory to the Berne Convention and the U.S.A. Reproductions or imitations of any of these are therefore expressly forbidden.

Sound Improvements

OST of the modern developments in the design of TV receivers seem to be concentrated on improvements to the reproduced picture; the quality of the sound, far from being improved with the advent of new models, seems to be deteriorating. The increasing use of cathode ray tubes with deflection angles of 110deg has caused the depth of cabinets to be reduced, and smaller loudspeakers to be used.

Early TV receivers were bulky units and the designer was forced to employ large cabinets to accommodate the chassis. Whilst these receivers are ugly by modern standards, the cabinets were large and made of thick wood. In console models particularly, there was sufficient space to use 8in, or even 12in, diameter loudspeakers and the quality of the reproduced sound was excellent. Now, fashion dictates that TV receivers be as small as possible and large diameter loudspeakers are rarely used. In order to reduce the frontal area of the cabinet many designs position the loudspeaker at the side of the receiver. Whilst this procedure may occasionally permit the use of an 8in. diameter loudspeaker, the improvement in sound quality thereby obtained is offset by the way in which the highly directional top notes are absorbed by the furnishings of the room.

To summarise, the loudspeaker employed in a TV receiver should have as large a diameter as practicable and should be positioned to face the viewer. As we have shown, these two requirements conflict and there are, we think, two solutions to the problem, one for existing receivers, and the other for new models. If the sound reproduction of an existing receiver is poor, it may be improved by using a separate loudspeaker and enclosure. However, if such a course is adopted and the receiver is of the live chassis variety care must be taken to ensure that no dangers are created by the additional wiring.

The solution proposed for incorporation in new TV receiver designs would give little difficulty in execution and would involve little alteration to either appearance or basic design. As we have pointed out, the high notes emitted by a loudspeaker are directional and are lost if it is not facing the viewer but the bass notes suffer little or no deterioration. Thus, provided the high notes are directed towards the viewer, reproduction will generally be satisfactory and certainly improved. This principle can be realised by using a large diameter speaker in the wall of the cabinet, where there is generally a large space available. A small diameter, high efficiency, "tweeter" can be placed at the front of the cabinet in a central position.

It has been said that "A picture is worth a thousand words" but it is surely wrong to neglect the sound section of the TV receiver and concentrate only on improving the vision section.

Our next issue, dated May, will be published on April 22nd

A Versatile "V" Aerial

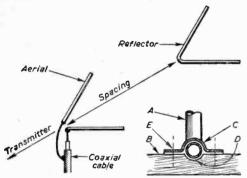
A SIMPLE INDOOR AERIAL

By C. A. Oldroyd

UR TV set was due for retirement; it had given us years of faithful service. The family wanted something new, with a bigger screen. In due course the latest 17in. set arrived, and was installed. Its performance was superb and apart from the TV programmes it also provided the VHF radio broadcasts. The serviceman suggested fitting two additional rods to the existing outside aerial, and a new downlead; but I was thinking of fixing-up a special indoor aerial for the VHF transmissions. We are a long way from the transmitter, and although the built-in aerial brought in a signal, an external aerial was obviously needed.

Polarisation

In addition to the outside TV aerial a loft aerial had been installed. It was a modest "V" aerial consisting of two copper tubes, as shown in Fig. 1. The rods of an aerial for F.M. should lie in a horizontal plane, and since the rods of a "V"



Figs. 2 and 3.—Adding a reflector, and the method of fixing the elements.

aerial slope outwards, and are neither vertical nor horizontal, it was hoped that it would bring in the VHF transmissions. A trial showed that it did so surprisingly well; a special VHF aerial could not have done better. Now neither a new VHF aerial nor a new feeder line was required; and if anything went wrong with the outside aerial, the "V" loft aerial could be used for the reception of the TV programmes. With the new set, the loft aerial worked quite as well as with the outside aerial, despite the fact that we are about sixty miles from Holme Moss.

Dimensions

It will be realised that for stations other than those operating on Channel 2, the length of the elements forming the dipole (see Fig. 1), will be different. An article on aerial design appeared in the January issue and in the table of dimensions on page 185, the figures in the column "a" may be divided by two and used as a basis for the length of the elements of the "V". The remaining dimensions given in Fig. 1 may still be used. The

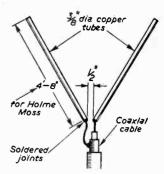


Fig. 1.—The construction.

total length of the reflector (before bending) can be determined from column "b" in the table in the January issue.


Apart from the dipole which has no directional effect, the "V" aerial is perhaps, the most compact and versatile aerial for TV and VHF reception. It is surprising that its design has not been developed beyond the original, simple type. Gain could be increased by fitting a reflector, as suggested in Fig. 2. Even then the double "V" does not take up much room, and is compact enough to be erected in small lofts.

Construction

One point must be borne in mind when making up simple aerials: one cannot afford to lose any energy, and the joints between aerial rods and downleads should be soldered; for this reason the elements were cut from copper tubing. The reflector can be bent from one piece of tube and Fig. 3 shows a suggested method of fixing the reflector to the wooden base. A is the copper tube, and B the baseboard. The clip C clamps the tube to the base B. To provide a good seating for the bend, a groove D is cut into the face of B with a half-round wood chisel. Bolts E are countersunk 3/16in. Whit. There is no need to mount aerial and reflector on a long baseboard; the two elements can be fixed to two smaller bases. This allows the spacing to be altered without having to remount the reflector. For greater selectivity, and increased gain, a director element in front of the aerial may be well worthwhile.

Channel	Leng dipole e ft.	th of lements in.		f reflector bending) in.
1	5	3	10	11
2	4	8	9	8
3	4	2	8	9
4	3	10	8	1
5	3	6	7	5
8	1	2 1	2	7
9	1	$2\frac{1}{2}$	2	61
10	1	2	2	51
11	1	11/2	2	5

Servicing Television Receivers



No. 54-THE PHILIPS 1115U. STELLA ST8314U. etc.

By L. Lawry-Johns

THERE is a very close resemblance between the above receivers and many others in the Phillips, Stella family. The basic design started with the Phillips 1101U 12in. model (console version, the 1200U) and continued with the 1114U 14in. version, 1427U console, to the 1437U, 1726U (17in.). Stella 8314U. Fitted with turret tuners, the Phillips 1446U, 1746U, Stella ST6414U and ST6417U followed.

All models use a double chassis system, the dual band versions having the tuner fitted in the centre. To avoid confusion, it is worth noting that the Philips 1748 and Stella ST8317U are completely different receivers using a much simplified circuit based on the earlier 12in. versions, the Philips 1100U—1236U—1238U—1229U and Stella 1500U.

Intermediate Frequencies

All these receivers use an 8.5Mc/s sound, 12Mc/s vision I,F. with a single 0.3A series heater chain, The Cyldon P10L, Brayhead 10s and similar tuners with PCC84 and PCF80 valves and a low I.F.

output are suitable for conversion. The usual method of fitting is by removing V1, the EF80 R.F. amplifier, inserting the R.F. plug, removing the V2 EF80 mixer and inserting the mixer (1.F.) plug or adaptor. Various other methods suggest themselves, such as wiring all leads to the R.F. plug, altering the V1 and V2 bases so that V2 is retained and used as an extra I.F. amplifier, or wiring the leads to the valve bases instead of using the plugs.

Common Faults

Of the various "usual" complaints, the most common is undoubtedly weak line hold. This shows as persistent loss of hold where the picture repeatedly slips sideways necessitating frequent adjustment of the hold control. In fact, the "hold" circuit is rarely at fault and where it is, a replacement V15 (ECL80) or hold control (0.5M—500k) will most often put things right. In the majority of cases the line sync pulses are too weak to lock the oscillator owing to excessive clipping by the line sync clipper (triode section of V15). The

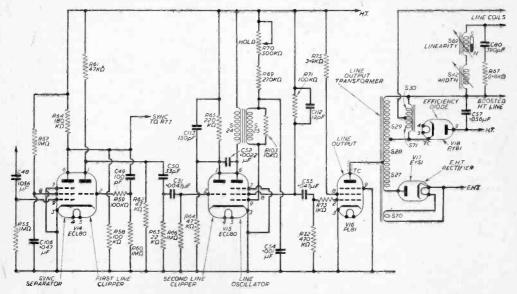


Fig. 1.—Sync separator and line timebase circuits.

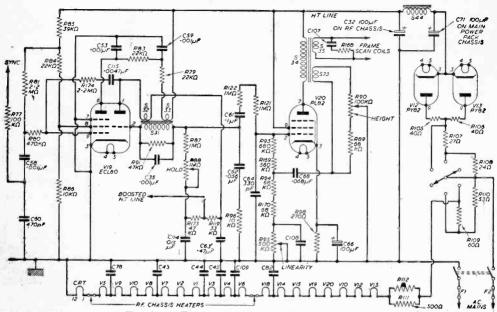


Fig. 2.—H.T. supply and frame timebase circuits.

anode load resistor is R65 (220k-red, red, yellow), this being the resistor wired to pin 1 of V15. This resistor often goes high in value and should be replaced. It will usually be found beneficial to reduce the value to 100k. This results in a much stronger locking pulse and the setting of the hold control becomes less critical. It is sometimes recommended that R64 (47k) be disconnected also but the writer has rarely found this necessary.

Horizontal White Line

Another very common fault is complete loss of height resulting in the appearance of a thin white line. When this fault appears, first check the PL82 (V20) and ECL80 (V19). If these are in order, check for H.T. at pin 1 of V19. If absent, check at the top tags of the frame blocking oscillator transformer (S32 tags). If H.T. is present at one of the upper front tags but not at the other the winding is open circuit. Sometimes the internal connections corrode resulting in a high resistance joint with varying height and intermittent collapse. In cases where doubt exists, sharply tapping the transformer will often confirm the diagnosis. This small transformer has six tags in all; two pairs at the top and one pair under the front. Tags S32—S31 form the oscillator windings and S33 is the frame sync coupling from the clipper stage which is the pentode section of V19.

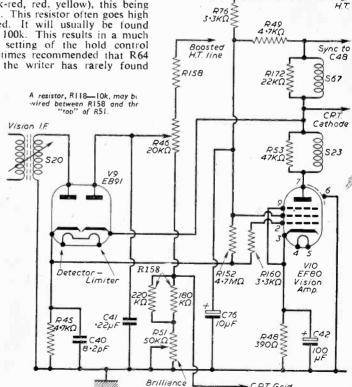


Fig. 3.-Video detector and amplifier stages.

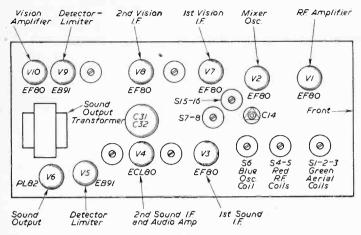


Fig. 4.—Chassis layout.

A Less Common Fault

On occasions, the height control (R90) becomes defective and this produces a rather startling effect, similar to that seen in "the hall of mirrors." The lower part of the screen is vastly elongated and the top compressed. These symptoms would normally lead one to suspect an open-circuited linearity capacitor but in most receivers in this range, a feedback winding is included in the frame output transformer and this feedback is divided and controlled to effect variations for height. When the circuit is working normally, quite a heavy feedback is applied. When a component, such as the height control becomes open-circuited, no feedback is applied and the above effects become obvious. When the bottom of the picture is compressed the PL82 may be fairly suspected but when the bottom is opened out the PL82 grid resistors R93 and R169 should be checked.

on sound showing as a buzz on the sound on white picture content, could be due to misalignment of C14. However it is often the case that C14 is correctly set and the above symptoms continue. This is normally caused by an open-circuited electrolytic capacitor and the C31-C32 can should be checked. A wire ended 32 pF 350VW capacitor is useful to check these sections auickly. The negative side of the capacitor is touched to chassis, the positive end to each tag in turn and the effect noted. A correct replacement should be used (65 + 100μ F).

Weak Frame Hold

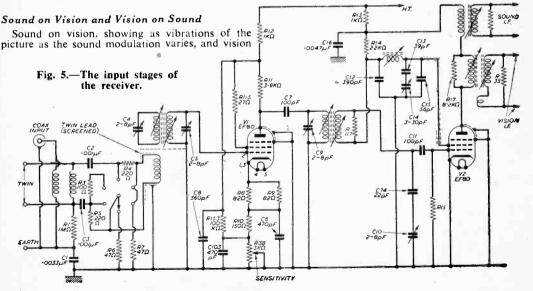
The grid leak R81 (2.2M) is returned to a point of H.T. potential. When this resistor

(red, red, green) goes high in value, the setting of the frame hold becomes critical the picture rolling upward or downward frequently. Weak sync and impaired definition often results as C76 (10µF electrolytic in the H.T. supply to the video amplifier) becomes open-circuited.

White Screen

When the screen is brilliantly illuminated with the brilliance fully down, it can be assumed that the cathode potential of the tube has fallen to a very low level. This D.C. voltage is derived from the video amplifier anode circuit. If the voltage at

Note—Ferrite beads are used in certain parts of the circuit and have been indicated by dotted lines. For an example see the screen grid lead of Y2, below.



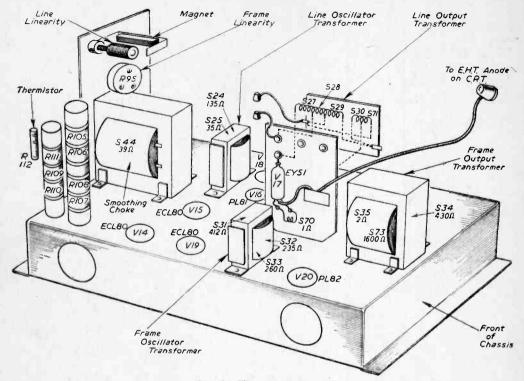


Fig. 6.—The chassis layout.

pin 11 of the CRT base is absent or very low, the most probable cause is a heater to cathode short in the tube itself. Pin 12 of the CRT base is connected to chassis and therefore a heater-to-cathode short results in the anode of the video amplifier being connected to chassis. This absence of cathode voltage on the tube results in a heavy flow of beam current with the brilliance at minimum. As the brilliance is advanced the beam current increases still further resulting in the EHT rectifier being overloaded and the screen darkens. Thus the brilliance control appears to work in reverse.

The cure is quite simple. A 6.3V isolating transformer (with mains primary) may be fitted under the tube neck. Pins 1 and 12 are the tube heater pins. The leads to these are removed, connected together and soldered to one of the primary tags of the transformer to form the chassis connection. The other primary tag is connected to the lower tag of the rear left side mains dropper to pick up the live side of the mains. The secondary tags are connected to pins 1 and 12 of the tube base.

Instability

The tube is not necessarily the cause of excessive brilliance however. Oscillation in the vision I.F. stages would result in the anode voltage at the video amplifier falling to a very low level. If this is suspected, short pin 2 of V10 to chassis.

If the brilliance returns to normal when advanced (there will be no picture, of course) and the anode voltage at pin 7 of the video amplifier

(or pin 11 of the CRT) rises to say 150 to 180, the decoupling capacitors (4,700pF) associated with pin 8 of each vision I.F. stage (V7 and V8) should be shunted with a capacitor of similar value (say 0.003 to 0.005 µF) which is known to be "good".

Other Shorts

Reference to the video circuit diagram will show that the cathode circuit of V9 presents another possible source of a short circuit path from the video anode circuit. Here the symptoms are a little different, however, since a heater-to-cathode short will modulate the cathode very slightly with a low A.C. ripple which will show on the bright raster (with the brilliance at minimum) as light and dark bars with the heaters of V5 and the tube glowing brighter than normal. A very bright raster will also result if C76 should develop a short. In this case, R76 will overheat severely.

No Picture

If the sound is in order but there is no brilliance on advancing the brilliance control, check for EHT as outlined in previous issues of this journal, testing for a spark at either end of EY51, with and without the CRT clip connected. Then check PL81, PY81, ECL80, etc. The symptoms of a low EY51 (picture expands and fades as brilliance is advanced) have also been described so many times that a full description is hardly necessary. This also applies to the symptoms of a failing tube and other common faults.

(To be continued)

London to Birmingham TV Link

A NEW TRUNK CIRCUIT

HE first long-distance trunk TV circuit in Britain to be built, installed and maintained by private enterprise was formally handed over to Associated Television in London recently. circuit carries high quality vision and sound from the Alpha Studios at Aston Road, Birmingham, to the ATV London Headquarters at Marble Arch. It will enable ATV's London management to monitor programmes originating Birmingham and to watch rehearsals and dry runs. It will also enable advertisers in London to see programmes radiated from Birmingham without having to travel to Birmingham as at present.

The new microwave scheme which has been manufactured and installed by Pye Telecommunications Limited has many entirely novel features. Apart from being the first long-distance trunk circuit of its kind to be operated by free enterprise, it is also the first 7,000Mc/s microwave permanent trunk circuit in Great Britain. It makes use of passive reflectors, which eliminate the expensive waveguides normally required by such systems to carry the transmitter power to the aerials. The microwave link carries high quality TV sound addition to the picture.



The microwave aerial system at Cold Ashby between Market Harborough and Rugby.

Barkway

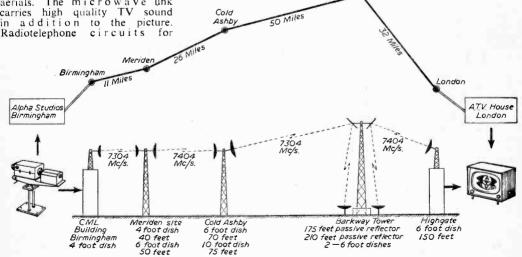


Fig. 1.—A diagram of the route taken by the new TV link.


engineering maintenance have been put on a separate 450Mc/s channel. One of its features has been very low cost—probably a fraction of links previously supplied for the purpose.

The passive reflectors employed at the Barkway Tower and their method of operation is indicated in Fig. 1. At the frequencies used on the link, the radiation can be focused and beamed in much the same way as light waves. The signal is therefore led by waveguide to a dish aerial (as may be seen in the illustration on this page) and this aerial is directed towards a metal sheet at the top of the tower which acts as a mirror to reflect the signal beam in the required direction.

Faults

The circuit, which is routed via automatic radio repeater stations at Meriden, Cold Ashby, Barkway and Highgate, is 135 miles long. The repeater stations are fully automatic and unattended. Apparatus faults occurring at any station are automatically indicated on the London control board by telemetry circuits operating over the 450Mc/s control link

Authority 10 install operate the system was granted by the General Post Office, who have recently made a band of microwave frequencies available



for operations of this kind. The Birmingham to London Link is thought to be the first of many such applications.

FULL POWER AT THRUMSTER

THE Thrumster television and VHF sound broadcasting station of the BBC was brought into full service on 1st March 1960. A temporary television service at reduced power has been in operation at this station since 15th December 1958; on 1st March this was brought into full-power operation and in addition a three-programme VHF sound broadcasting service was opened.

Test transmissions were radiated each weekday from 15th February—on television at full power from 10 a.m. to 1 p.m. and on VHF from 9 a.m. to approximately 11 p.m., and as in the case of other new transmitters, these test transmissions are for engineering purposes and to assist the radio trade in the installation and adjustment of receivers and aerials.

The new BBC station shares the site of the G.P.O. communications station at Thrumster some 3½ miles south-south-west of Wick. The aerials for both the television and VHF sound services are mounted on a Post Office mast which is 325ft. high. The site is 236ft, above sea level,

Thrumster receives its television and VHF sound programmes direct from the BBC transmitting station at Meldrum, Aberdeenshire and special aerials mounted on a separate 150ft, mast are provided for this purpose.

TV Service

Thrumster will radiate the BBC's television service on Channel I (vision 45Mc/s; sound 41·5Mc/s) using vertical polarisation. These conditions are the same as those which have been used for the temporary service. The transmitting aerial is directional giving an e.r.p. of 0.25 to 7kW according to direction. The new station will extend the BBC's television service to almost the whole of Caithness and in conjunction with the BBC's Orkney station the total population coverage will be some 43,000.

VHF Sound Service,

Thrumster transmits the Scottish Home Service on 94.5Mc/s, the Light Programme on 90 1Mc/s and the Third Programme with Network Three on 92.3Mc/s. Polarisation in this case is horizontal. The VHF aerial system, like that for the television service, is directional giving an e.r.p. of 0.1 to 10kW according to direction. The coverage will be almost identical with that of the television service.

Timebase Faults

CHECKING SYNC CIRCUITS

By G. J. King

SOMETIMES a leak develops from the element of a pre-set control associated with the frame timebase circuit to chassis. Such a leak does not always affect the performance of the generator generally. This point was revealed to the writer while investigating an early receiver for an unstable frame. The fault was finally established to be due to a leak between the frame linearity control and chassis—replacing the control cleared the symptom.

No Line Lock-Frame Hold Normal

It is general practice to supply the line generator with sync pulses derived from the anode of the sync separator valve via a series capacitor shunt resistor combination. Such a network is depicted by Fig. 1(a), and is often termed a differentiating circuit. Not only are the line sync pulses subjected to little attenuation by this form of coupling but the pulses also undergo a shaping process, essential for correct "firing" of the line generator. This is illustrated by the waveforms in Fig 1, which show at (b) a positive-going line sync pulse at the anode of the sync separator valve, and at (c) its modified shape developed across the resistor R.

shape developed across the resistor R. The action of the circuit is such that the uncharged capacitor C offers little impedance to the leading edge of a pulse; the current in the resistor R and therefore the volts drop across it are at maximum. As time goes on, however, C charges exponentially and the potential across R falls. A virtual change of input in the negative direction is provoked by the trailing edge of the pulse, and the potential across R is thus changed instantly from a positive to a negative magnitude, which is again followed by an exponential return to zero. For optimum operation of this circuit the value of the time constant formed by RC must be appreciably smaller than the 104s line pulse duration.

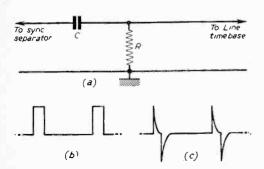


Fig. 1.—A basic differentiator circuit is shown at (a) and line sync pulses af (b), while (c) shows how the pulses are shaped due to the action of (a).

It is easy to see, therefore, that a change in value of any component associated with the line pulse coupling circuit might severely impair the efficiency of line lock. In receivers where a simple differentiating circuit is used, the symptom of no line lock can nearly always be traced to an open circuit differentiating capacitor.

In certain receivers the line generator demands the application of positive-going sync pulses for successful operation, and where a conventional pentode sync separator is employed, providing negative-going sync pulses at its anode, a form of phase reversing section must also be included in the line pulse feed circuit. A triode valve is often used to perform the phase reversing function. Fig. 2 shows the circuit details, and as will be seen the differentiating components, CR, go to make up the grid coupling circuit.

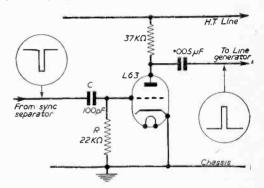


Fig. 2.—A typical line sync inverter circuit using a triode valve.

In a receiver of this type we have, therefore, another factor which could fail and cause a loss of line hold. The sudden occurrence of this symptom should immediately lead one to suspect the triode valve for low emission. On the other hand, an open-circuited anode load resistor would produce a similar effect by blocking the passage of line sync pulses.

Top of Picture Bent to the Right

The repetition frequency of a sawtooth generator in its "free-running" (unsynchronised) state is determined by the time constant in the circuit. For instance, the potential on the grid of the generator valve rises exponentially until it reaches a value which "fires" the valve (flyback). This effect we can illustrate as in Fig. 3 (a).

The repetition frequency of a synchronised generator is wholly controlled by correct injection of the appropriate sync pulses, the effect being that just before flyback would be initiated—should the generator be free-running—a sync pulse arrives and the valve is immediately "fired". We can clearly visualise from this, then, that the correct setting of hold control is such that in the free-running state the generator frequency should be very slightly lower than the sync pulse frequency. A line sync pulse exercising complete control on the repetition frequency of the generator during a normal line scan is shown by Fig. 3 (b).

During the framing pulse period, which generally comprises eight 40 s frame pulses radiated collectively, the line generator is held in synchronism by reason of the differentiated leading edge of every other frame pulse (see Fig. 4). A condition may arise, however, where the pulse—not necessary for line synchronising—which occurs in the middle of a line scan during the framing period fires the generator prematurely. How this undesirable condition may result is depicted at Fig. 3 (c).

Owing to such an occurrence the line generator is momentarily caused to operate at twice its normal frequency, and its output voltage is reduced to one-half of normal during this period. The line

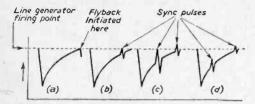


Fig. 3.—Firing points of line generator: (a) freerunning, (b) normal synchronised line scan, (c) fired prematurely in the middle of a line scan during the framing period, (d) normal synchronised line scan during the framing period.

output valve drive, and thus its bias potential diminishes as a result, and the first few full amplitude lines at the top of the screen tend to be displaced to the right-hand side. The top section of the picture bends over to the right and is much more noticeable where excessive vertical picture content exists at the top of the screen. Sometimes the bending over is not stable, in which case the top of the picture appears to waver between the vertical and the bent positions.

It would follow, therefore, that since even the pulses which occur half-way through a line scan-remember these occur only during the framing period—possess sufficient amplitude to fire the generator prematurely, the overall amplitude of the line sync pulses generally must be far too large. This is the normal cause of this symptom, and it can be prevented without much trouble by taking steps to reduce the amplitude of the line sync pulses by the inclusion of a simple attenuator, generally in the form of a potential divider system. Fig. 3 (d) shows the normal relative amplitude of the sync pulses for correct "firing" of the line generator during the framing period.

Top of Picture Bent to the Left

Bending to the left is another common and troublesome fault in the line timebase and, as with the previous symptom, the top of the picture often wobbles in a most disconcerting manner. The bend in this case is caused by a change in the relative amplitude between the pure line sync pulses and those which are used for line synchronising during the framing period. This sometimes results in the line generator momentarily falling out of synchronism during the framing period and giving rise—during its unsynchronised state—to an increased output.

The difference in output voltage of the generator between its synchronised and unsynchronised states is easily realised by considering, for instance, waveforms (a) and (b) of Fig. 3. In (a), the freerunning state, the horizontal scan continues until the potential across the time constant capacitor reaches a value sufficient to initiate flyback. In (b), during synchronisation, the line scan is cut short, however, since the line sync pulse initiates flyback slightly before it would otherwise have occurred.

We can see, then, that the line generator falling out of sync during the framing period—at the top of the screen—will provoke an increase in the bias of the line output valve, and this has the effect of displacing to the left the first few lines of picture following the framing period.

The change in amplitude of the sync pulses during the framing period is often caused by a slight variation in main D.C. level of the composite sync pulse chain when it is conveyed to the line generator through the differentiating network. Although the leading edge of every other frame pulse is differentiated for application to the line generator, the duration of a pure line pulse is considerably less than the duration of a frame pulse.

A sudden occurrence of this symptom should lead one to suspect first of all an alteration in the value of a resistor or capacitor associated with the differentiating, or line sync feed network. A defect in the sync separator stage proper may also cause the symptom. It is, therefore, advisable, particularly in obstinate cases, to check the sync separator

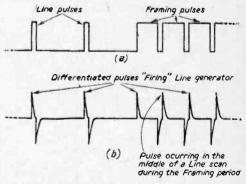


Fig. 4.—The differentiated pulses employed to hold the line generator in synchronisation during the framing period.

valve for emission and the associated components for value and it is important to pay special attention to the insulation property of the sync separator coupling capacitor.

Flywheel Synchronising

Flywheel synchronisation is now in common use in quite a number of the more sensitive—fringe area—receivers. In a large number of cases it represents—from the performance aspect anyway—a desirable inclusion, for as we have already discovered the trouble with most conventional sync separator stages is that the circuits are not able fully to differentiate between a line sync pulse and an interference pulse.

Such differentiation is rendered even more difficult in areas of poor signal strength owing to

the fact that insufficient signal is available at the input to the sync separator to produce a 100 per cent clipping action. Moreover, it often follows that in high interference and weak signal areas, interference level might well exceed that of the signal, and this factor, coupled with valve and circuit noise, provokes premature timebase triggering to give rise to the symptom we have already considered of "ragged verticals"

The relevant circuit details of a form of flywheel sync are depicted in Fig. 5, and though, perhaps, formidable in appearance its mode of operation is quite straightforward and easy to follow.

Operation

Valve V1 constitutes the sync separator valve, to the control grid of which the composite video signal is applied through C1. This section follows conventional design inasmuch as the positive going sync pulses

drive the valve into grid current and the resulting charge across C1 is sufficient to place the video portion of the wave-form below cut-off. The line sync pulses thus appearing in the anode circuit are differentiated by C2 and R1, and phase inverted by the transformer T1 for direct application to the

small metal rectifiers.

Leaving this section for a minute, let us now divert our attention to the ECL80, V2. This valve is primarily employed as the line scan voltage generator, and is wired in the form of a multivibrator using the triode section, and the control grid and screen grid of the pentode section as a second triode with common cathode coupling by R2 and anode to grid cross coupling by C3 and C4. The frequency of operation can be controlled manually by altering the time-constant C4 and R3, where the resistor forms the main line hold control, and the capacitor, also being variable, enables the correct line generator frequency to be adjusted so that it falls in the centre of the range of R3.

The sawtooth voltage appearing across C3 is fed through C5 to the control grid of the line amplifier. Apart from supplying scanning energy to the line deflector coils, the line output transformer also provides a small sampling pulse voltage for application to the metal rectifiers through C6 and C7, and because the winding concerned is centre-tapped, the sampling pulses are in two opposite phases which are balanced about earth potential.

Discriminator

Thus, the two metal rectifiers (discriminating rectifiers) are in receipt of two signals; the sync signal from the sync separator, and the line generator signal from the line output transformer.

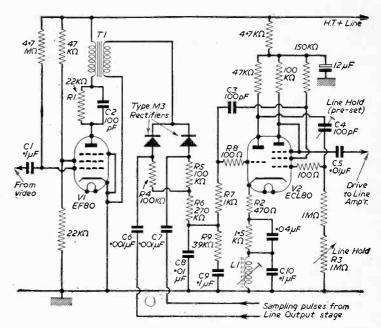


Fig. 5.—The "auto-sync" and associated circuits of a commercial television receiver.

The criterion for accurate line synchronising is, of course, to ensure that the two signal frequencies are matched, and this is where the discriminator takes over.

How this happens can be realised by assuming for the time being that only the sampling signal voltage is being applied to the rectifiers. Each rectifier is, therefore, receiving a voltage differing in phase by 180 degrees. Both rectifiers conduct equally and the currents in the load resistors R4 and R5 are of similar magnitudes. The resulting voltages are added in opposition, and resolve to provide zero potential at the junction R5, R6.

When both signal voltages are applied to the rectifiers the balance is maintained, but only so long as the phase of the two voltages corresponds. Should the generator frequency start wandering, for instance, the balance will be disturbed, and a control potential will exist at the junction R5, R6, the magnitude of this potential depending on the phase difference between the two frequencies. It is this potential which is utilised, by being fed through R6, R7 and R8, and filtered by C8, C9 and R9, to control the frequency of the multivibrator at the grid of the triode section.

Momentum

A momentum or flywheel effect is given to this system by the inclusion of a tuned circuit, L1 and C10, in the cathode of the generator valve. The tuned frequency is in the region of 8,500c/s, and its oscillatory effect tends to maintain line sync even for a brief period, should the sync pulses fail completely, or should they become distorted due to impulsive interference or other reasons.

TWO INTO ONE-2

(Continued from page 242 of the February issue)

old, faulty TV sets can be

serviced to provide one

working receiver.

F. E. Apps explains how two

In the previous article, which appeared on page 239 of the February issue, details were given to enable the H.T. (or power pack), sound section, and R.F. stage to be checked. Before attempting to check the line and frame sections of the receiver the voltages at the base of the cathode ray tube should be measured. If these are normal, turn up the brilliance control and observe whether there is any scan on the face of the tube. If there is no scan, then the tube may be low in emission or there may be no EHT. In the case of the first fault, a microammeter can be wired in the cathode lead and will indicate this fault. The f.s.d. of the meter should be about 500µA and such meters can be obtained as government surplus quite cheaply. If the cathode current of the tube is approximately 30µA it may be assumed that the tube is serviceable.

No EHT

In the case of flyback EHT, which has been in general use for many years now, this fault can be due to a defective EHT rectifier, lack of line oscillation, a faulty line output valve, or a defective line output transformer or component in the line circuit.

EHT Rectifier

These valves are generally of the wired-in type and are very often soldered on to the top of the line output transformer. The single wire end is the anode of the valve and goes directly to a point on the line output transformer where it taps off the high flyback voltage. Even if the EHT rectifier is faulty, a spark can be drawn from this point if a screwdriver (with an insulated handle) is brought near to it. If the line circuit is working and this spark can be obtained, observe if the filament of the rectifier is alight. If it is not, it may be open-circuited. If there is no scan and the valve is alight it may have very low emission. This point can often be checked by rotating the brillience control from minimum to maximum, when a flash of brilliance may appear on the screen.

Line Oscillator

This section too can be responsible for lack of EHT. Line oscillator circuits vary considerably; a blocking oscillator driving a line output valve; a multivibrator consisting of sections of one or two valves; a blocking oscillator output valve, etc. For this part of the work the circuit diagram is required. If the line circuit is working correctly it should be possible to hear the characteristic 10k/s whistle. Absence of this is a clue. Have the valves tested on a valve tester at the local dealers. Check or replace the line blocking oscillator transformer as well as any doubtful components in the line oscillator circuit. Do not forget the various control

components. These consist of line hold, width and line linearity controls. Test them not only for continuity from end to end but also for good contact between the moving arm and the track.

Line Output Transformer

Here again there are various types, check with the circuit diagram. A continuity check can be made although this will not give any indication of breakdown of insulation under the stress of high voltage. It may be necessary to replace the component with the one from the spare set, but it is very important that before you disconnect the replacement you make a careful diagram of the connections. Should it happen that both transformers prove to be faulty, new ones can usually

be purchased through advertisers in this journal, provided the make and model number are stated

when ordering.

When soldering joints in the EHT section (when replacing the EHT rectifier, or the line output transformer, for example) make sure that there are no sharp points on the blobs of solder; if care is not taken in this

© Stire that the points on the if care is no respect corona may be experienced.

Frame Circuit

Here again different methods are used by manufacturers. The two usual ones are a multivibrator oscillator feeding an output valve, or a blocking oscillator feeding an output valve. Lack of frame scan is generally due to a faulty oscillator. faulty components, low H.T. to frame circuit or faulty deflection coils. The latter may be either disconnected, open-circuited or short circuited.

Lack of Height

This can be caused by a low emission output valve, faulty height control or a resistance in series with this control going high in value. Meter checks can be made.

Poor Vertical Hold

This is often due to fault in the frame oscillator circuit. Check all components, but suspect the valve and hold control first.

Fold Over

This is where the frame does not extend over the whole of the screen and is shown by broad white line at the bottom of the screen. Here, check the output valve and especially the electrolytic condenser across the cathode bias resistor of the output valve. Components between the frame oscillator and the output valve should also be checked.

(Continued on page 368)

Safe Modifications

THE SAFETY FACTOR IN SERVICING

By L. E. Higgs

THE Coroner's Court is a formidable place and I hope and trust none of us ever find ourself there—dead or alive as a result of modifications or alterations to television equipment in either

a professional or amateur capacity.

Whether or not changing the design of a receiver is correct depends on the circumstances of each case, and in particular, to whom the set belongs. Some may retort that they may do as they like with their own property, in order to learn by experiment, save money on spares, save time by using substitute parts lying around at hand rather than wait the arrival of the exact items from elsewhere, and in any case the results are often better than the original.

Chances

This is true; nobody minds, nobody cares, nobody knows—unless that one in a thousand chance crops up when a person is accidentally hurt, or worse, killed (one in a million). Then the coroner, police, borough safety officer, several insurance companies, the injured party's solicitors, TV manufacturer (and newspaper men) swarm up and turn the spotlight on our right to do as we like

with our own equipment.
Fortunately such happenings are rare but the safety aspect of alterations must always be kept in mind. Another point with our own receivers is the possibility of it evolving into a "Bitzer"—bits of this and bits of that—with no clear integrated design of section matching into section, an irregular circuit maze that other service men refuse to touch should it break down when the originator is temporarily absent. Finally, remember the loss of value when resale or part-exchange is attempted.

Nevertheless, we all like to have a dabble— "research" the large companies call their dabblings, and it is best to confine it to an old receiver that we intend running to a standstill. (This avoids the wrath of the rest of the family too.)

Policy

The other person's TV that we are called upon to service is quite a different matter from our own. He is entitled to expect a proper workman-like job for his money, executed with the correct parts, and indistinguishable from the original condition of the set. By doing this we ensure safety, reliability, and, above all, our good name. If the set later goes into the hands of another man there can be no report of bad work (right or wrong) because there will be no way of telling the job from the rest of the set.

There come many occasions, though, when the ideal cannot be realised owing to obsolescence, delivery delay, or the customer's poverty. On such problems we can use our skill of improvisation—with the customer's consent—as we have to with conversions (Band III), tube boosts and requested attachments such as 'phones, tape sockets, and

extension speakers.

Dangers

The discovery of an elderly lady, deaf, listening to TV sound with a pair of 'phones framed with bare metal, connected direct to chassis and output valve anode (Fig. 1), quite unaware as she watched her gangster films that she was wearing a similar rig to the condemned man in the electric chair,

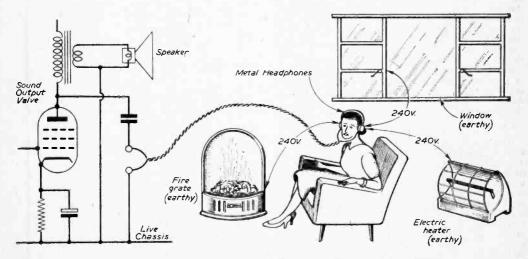


Fig. 1.—The dangers of connecting headphones direct to a live chassis.

first brought home to me the dangers of well meaning modifications by people unaware of the danger. It only needed a leak to 'phone frame by the frayed silk tinsel lead—not designed to withstand mains voltage—to place this lady's head 240V above earth when the mains plug is the

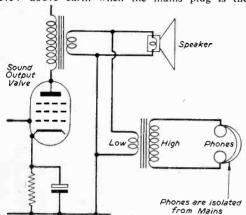


Fig. 2.—Headphones should be wired using an isolating transformer.

wrong way round. All well and good if she stays in her warm dry chair, feet on the carpet, but the moment she leans over to switch off the earthed metal electric heater, or opens the steel-framed windows, or just pokes the fire with the brass fire iron? "Killer TV Strikes Again" will probably be the headline.

All attachments from live-chassis equipment must be via a double wound transformer with insulation adequate to resist mains breakdown (Fig. 2). An extraordinary amount of damage can be produced when a tape recorder with an earthed chassis is fed from the speech coil of a speaker of a TV or radio with a live chassis, when, as often is the case, the coil is taken down to chassis. Recorder input, switch wafers, contacts, and speaker, manage to burn up before the fuses go. Its good policy to "megger" any attachments to the mains plug when finished, in particular the aerial socket on newly fitted ITV converters. Ensure that no bare metal parts can be reached by the customer's fingers. The authorities use a dummy finger (of a specified size) to test guards and shields to ensure protection, and insist on even the grub screws in control knobs being covered with wax.

Ventilation

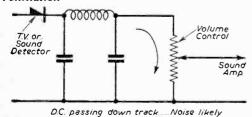


Fig. 3(a).—The usual method of wiring the volume control; D.C. passes through the control.

Another point of care when modifying is to see that any components that become hot are placed in well ventilated positions where no scorching, melting or blistering of cabinet or parts can take place. Wire-wound volts droppers and tube booster resistors are the main offenders. It is a problem to decide whether to replace a whole dropper or just to bridge the o/c section with a small wire-wound resistor. Rightly, replacement of the complete resistor is the best policy, and if more than one section has gone, the likelihood is that other original sections will follow. But where the first section goes and a long delay in obtaining a replacement is expected, it is tempting to wire in a 5W wire-wound and complete a quick, cheap, job. It is legitimate I think as long as the customer is informed.

Improvements

Modifications that result in improved performance are very gratifying, some being the result of using more up-to-date parts on obsolete sets. Contact-cooled rectifiers that prematurely cause reduced H.T. can with advantage be replaced with the earlier air-cooled types. Volume controls that become "noisy" owing to the to and fro on/off switching may be replaced by unswitched types, and a separate toggle switch*for the mains provided in the side of the cabinet. This facility is appreciated by the older folk who dislike turning knobs, and like to control the set in one simple move. Persistently noisy controls are usually caused by D.C. passing through the track. Blocking off

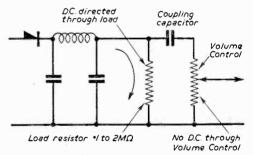


Fig. 3(b).—Fitting an isolating capacitor before the volume control.

the steady current with a capacitor and grid leak (Fig. 3) stops this recurring annoyance for good.

Some of the simpler alterations can be the most effective, especially to improve ease of service. My favourite with those sets which have solid bottoms, such as certain Pye models, is to cut out the slotted cabinet base with a padsaw, making a neat inspection cavity which can be covered with a perforated panel—safety again. The other cabinet improvement that saves much time where it can be applied is the conversion of the fixed viewing glass to a detachable one. Alternatively, after cleaning a tube which was difficult to replace, seal ti off from the air with sponge rubber strip fixed with adhesive crêpe paper (as used in packing departments). The reason for this interest in time saving in my own case is that some of these instances are on rental contracts, and time saved on repeat calls is money saved. The fact that the

Every keen radio man must see it!

NOW COVERS RADIO-ASTRONOMY

FREE FOR T days AND WITHOUT OBLIGATION

The long-awaited New Edition of this practical engineering and servicing work is now ready for you. If you are a Radio Engineer, Technician, Mechanic, Instructor, Student or Keen Amateur, this great wealth of data will prove invaluable. Newest developments and techniques are included—from latest transistors to low noise microwave devices; from advances in quality reception to radio-astronomy and space-probe communication. Be up to date by sending to-day for FREE EXAMINATION. Newnes Radio and TV Engineers' Reference Book is of absorbing interest to you—post coupon below—now!

PACKED WITH DATA FOR DAY-TO-DAY NEEDS—WRITTEN BY 50 SPECIALISTS

Formulæ. Calculations. Communication Theory. Electron Optics. Colour, Projection and Industrial TV. Materials. Studio Equipment. Transmitter Power Plant. V.H.F. Transmitter-Receiver Equipment. Amateur Equipment. Waveguides. Receiver Design. Radio Links. Broad-band Systems. Radio Navigation & Radar. Radio Astronomy & Satellite Communication. Valves. Cathode-Ray Tubes. Transistors. Crystal diodes. Resistors. Capacitors. Inductors. Transformers. Microphones. Gramophone Mechanisms. Loudspeakers. Interference. Recording. Measuring Instruments. Installation & Servicing. Ionospheric Forecasting. Units & Symbols. Developments, etc.

SEE THESE PRACTICAL FEATURES

Latest types of Transistors and their use ● Single-Sideband Transmitters ● V.H.F. Scatter & Meteor Burst Communication Systems ● Travelling Wave Tubes ● Radio-Astronomy ● Modern Car Radio Receivers ● Stereophonic Reproduction and Recording Techniques ● TV. & Radio—latest Practice in Receiver Installation and Servicing ● New Air Navigation Aids.

Broadcasting . Communications . Navigation . Radar, etc.

RADIO AND TELEVISION ENGINEERS REFERENCE BOOK

Over 1,800 Pages
47 Main Sections
2,000 DIAGRAMS,
TABLES, FORMULE &
CALCULATIONS

Many Exciting New Features

Y		GE RS	H	
		+ 1	lou	,
		TEU.	JANA A	7
V	Fre	e7	est	4

Please send me Newnes RADIO AND TELEVISION ENGI	NEERS' REFERENCE
BOOK without obligation to purchase. I will either return days or I will send the first payment of 5/- eight days after de- subscriptions of 10/-, until the sum of 105/- has been paid. days is 100/	clivery, then ten month
Name	***************************************
Address	
	Tick(J) where applica
	HouseOWNER
Occupation	Householder
Your Signature	Living with Parents
(Or your Parent signs if you are under 21) RB39	Traing with a unione

Go buy Suffolk Tubes

they're better!

EVERYTHING IN C.R.T.'s

REBUILT RESCREENED RE-ALUMINIZED





SUFFOLK HALL I-3 UPPER RICHMOND ROAD PUTNEY S.W.15

Tel: VANdyke 5267 and 4304

GOVERNMENT SURPLUS AND MANUFACTURERS CLEARANCE

AND MANUFACTURERS CLEARANCE
METERS. 500-0-500 Microamp. 3 in. dia. 37/6 ea. Dual Range
0-5 v. 0-100 v. FSD 1 m/a. 20/-ea.; 50-0-50 Microamp. 2 in. 30/TV AEIMALS. Combined BBC/ITV. 3 element 32/6, 5 element
37/6, ITV 3 element 22/6, 5 element 27/6,
CO-AX CABLE 6d. yv. 4 MR SPACED 9d. DIPLEXERS 12/CO-AX CABLE 6d. yv. 4 MR SPACED 9d. DIPLEXERS 12/DLUME COVIDOES. Long Spindle Midgst. 10K-2 meg.
Less Switch. 3/- D.P. switch 4/6, Spindle Midgst. 10K-2 meg.
Less Switch. 3/- D.P. switch 4/6, Spindle Midgst. 5/6 ea.
FERRITE TRO DAERIALS M. and L. Wave, Mirs. Surplus 6/6 ea.
METAL BOXES. Well veht. D. packs, etc., 11' x 11' x 7' H. 8/6 ea.
SEL. RECS. 12 v. 1 amp. 5/-. 2 amp. 11/6. 4 amp. 15/-. 500 v.
4 amp. containing 30/35 mm. discs. 10/- ea.
ELECTROLYTICS. Canned. 20+20 mid. 450 v., 2/6 ea. 25/- doz.
VAR. SLIDERS. 10 ohm 30 w. for chargers. trains. 3/- ea.
CONNECTING WIRE. P.V.C. 100 ft. 2/6, various colours.
RELAYS. Large stocks. assorted sizes. from 2/6 ea.
PICK-UP ARM with turn-over cartridge 19/6.
VENNER SILVER-ZINC ACCUMULATORS. H.105. New. 15/-.
VALVES TESTED ON MULLARDS ELECTRONIC TESTER

VAL	ES T	ESTED	ON 1	MULLA	RDS	ELECT	RON	IC TES	TER
1I.4	5/-	6F1	7/6	8D2	4/6	EB41	7/6	PEN4	5 7/6
1T4	6/6	6F6	7/-	9D2	5/-	EB91	5/6	PEN4	6 7/-
1U4	6/-	6F13	7/6	10F1	7/6	ECH42	8/-	PL81	- "
3A4	6/-	6J5	6/-	12A6	7/6	ECL,80	₽/÷		12/6
5Z4	9/-	6J6	6/-	12AH8	8/-	EF36	5/-	PL83	9/-
4D1	4/-	6J7	6/-	12AT7	6/-	EF37	9/-	SP41	4/-1
6AG5	5/-	6K7	4/6	12AU7	7/-	EF39	5/6	SP61	4/-
6AL5	5/-	6L6	6/6	12AX7	71-	EF50	3/6		
6AM5	5/-	6SA7	6/-	12BH7	10/-	EF50	5/-	VR150	
6AM6	6/-	6SC7	4/8	12SH7	5/-	EF80	8/-	H	5/-
6AQ5	6/-	6SJ7	5/-	12SJ7	6/6	EF91	6/-	UL84	9/-
6AU6	7/-	6SK7	5/-	12SK7	5/-	EF92	7/-	VCR9	7
6BA6	8/-	6SL7	6/-	15D2	6/-	EL32	5/-	10100	15/-
6BE6	5/6	6SN7	7/-	50C5	10/-	EL91	5/6	37CD1	
6BH6	5/-	6U5	6/6	807	6/-	EY51	5/-	VCR1	
6BW6	6/6	6V6	6/6	EA50	1/6	EY51	8/-	ı	25/-
6C4	5/-	6X4	7/-	EABC		EY86	9/6	VCR1	39A
600	R/_	6 V 5	Phot I		0/	D61			

5012 07-10.0 (7-1 507-10.0 49-1 207-SECONDHAND VALVES, YOUR CHOICE, £1,0,0 for EIGHT ECL80, 6C4, 6AM6, 6AG6, 6J6, EF50, 6BE6, 3A4, EF50, SP61, P61, 6J5, PY80, PY82, 277, 6AL5, 6K7, 6SJ7, EL32, EF42, 6D2, 2091, 6F13, SP41, EY51, EB91, EF91, EF39, PCL83, EF36, PEN45, PEN46,

ENQUIRIES-S.A.E. PLEASE **HUGGETT'S** LIMITED 2-4 PAWSONS ROAD, WEST CROYDON



TOP QUALITY AT UNAPPROACHABLE PRICES

With I2 Months Full | Guarantee

*This means Completely New Gun Assembly with New Button and Base. Rescreened and Realuminised. VIRTUALLY A NEW TUBE. All Mullard and Mazda and Hardglass Types.

> 12"-14" 15"-17" £6.10.0 21" -£9.0.0

> > Electro Statics 10/- extra.

All carriage and insurance now paid by us, to your address and on return of old tube all by passenger train, inclusive at £1.

All C.W.O. Old tubes must be returned to us, or an extra charge of 10/- will be made on 12 to 17in.

SABRINA C.R.T. COMPANY "ELECTRON WORKS," NORTH BAR BANBURY, Oxon. Phone 2390.

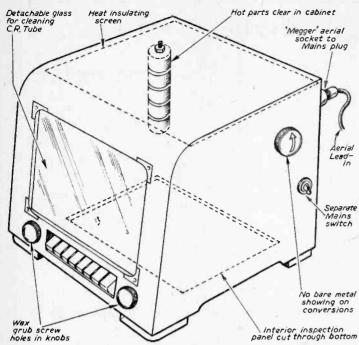


Fig. 4.—Various modifications to improve safety.

property does not belong to the client has allowed circuit modification for simpler and more reliable working. A receiver with flywheel sync, notorious for wobbly verticals and line slip with every slight change in circuit condition or ignition interference

has been given steady line hold permanently just by cutting out the flywheel section and providing plain sync. How this is executed depends on model and circuit; Fig. 5 shows a typical example. The point of interest with this modification is that when the sync is applied in antiphase the line will still hold, but the top of the raster just will not lock at any position, wavering about as the incorrect pulses force the line to start at any point except the right one.

Tuning

Difficulty in reaching tuning points in certain tuners in spaces of restricted access can be overcome by punching or drilling a small hole in the screening cover opposite the oscillator slug path and counting the number of clicks or channels to bring it into coincidence, where it is turned back a fraction, tested by switching back, the difference observed, repositioning

for tuning, etc., until the station is correctly set on its channel.

Common sensitivity controls are troublesome where Band I is strong and Band III weak. here if there can be found spare, unused, contacts on a switch wafer in the tuner, as there are in the Bush TV 43, the sensitivity control can be shorted out on the weak station, or a separate one switched in. Parts that experience and observation show are overloaded and prone to fail - solid carbon screen resistors in line timebases, decoupling resistors in H.T. lines—are worth changing for wire-wound types. To measure one of these over-run parts, hot and then cold, comparing it with the value it ought to be, is a revelation - three different readings.

Polish

Some modern cabinets are constructed of very thin single layer material with consequential cracking of the polish with the grain, flaking, and discoloration owing to the heat developed within the cabinet. The provision of a heat baffle by fitting a false roof of hard

board or similar fibre, inclined up to the rear of the cabinet to deflect out heat, leaving a small air pocket between the two to act as a heat insulator, will prevent this if done in time (Fig. 4).

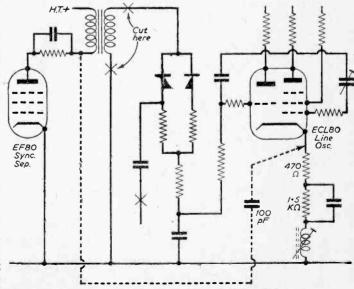


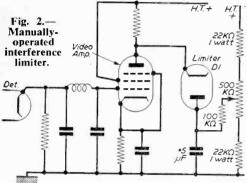
Fig. 5.—Conversion from "auto" to "plain" sync.

Vision Interference Limiters

SIMPLE "SPOTTER" CIRCUITS

VEN with the widespread use of suppressors on all types of electrical equipment, interference is still a problem in many areas and any limiting circuit should be made as efficient as possible. This is particularly important when one is unfortunate enough to be situated near a main road as well as in an area of low signal strength.

In fact, the efficiency of the more advanced "Spotters"—to be described—is such that it is actually beneficial for the interference to be over a certain level with respect to the signal strength. This was borne out in practice, when careful siting of the aerial to reduce ignition interference from a main road resulted in an inferior picture, although the signal strength was-if anything-slightly greater.



By far the most common "spotter" circuit both in commercial and home constructed television receivers is the so-called automatic limiter (Fig. 1). It is, of course, only automatic in the sense that no manual adjustment is necessary-bias for the diode being obtained by setting the time-constant of C and R so that C charges to a mean level approximating to peak-white. Pulses of interference exceeding peak-white level in amplitude cause the diode to conduct—thus shorting the video load and reducing the output, designers who employ this circuit work on the assumption that "what you never see you never miss", for it is virtually impossible to obtain reasonable spot suppression without severely clipping the picture highlights.

Highlights

To avoid losing highlights it is only necessary to provide means whereby the bias potential may be adjusted manually to suit the contrast level (Fig. 2). However, this circuit suffers from the disadvantage that limiting is accomplished by shunting the diode and condenser across the video load and, although the condenser can be made large, the internal resistance of the diode-even is small-is not zero

Instead of using the interference pulse as a switch to short-circuit the video load, it can be used

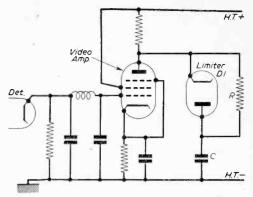


Fig. 1.—Simple automatic type of vision limiter.

(DI is a diode with as low an internal resistance as possible; R1 may have a value of 1-10M according to the level of highlight clipping which can be tolerated and C may have a value of 0.1µF).

in the form of negative feedback to the video grid circuit, and in this form the internal resistance of

the diode is not so critical (Fig. 3). A similar method is to feed the pulse to the grid

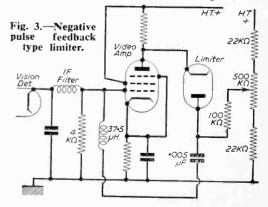
/-/OMΩ of the tube (assuming cathode according to the amount of highlight clipping that can be tolerated shown in Figs. 3 and 4 is only shown in Figs. 3 and 4 is only slightly better than the previous

methods.

C 1 µF

Black-spotters

In America, where negative modulation of the vision carrier is used. with zero modulation corresponding to the white level, interference pulses appear on the screen as black spots, and because of this visitors who have seen American television often think that they have conquered interference problems. This is not really true, of course, but it is a fact that black spots are far less noticeable—at normal viewing distances—than white ones. This is partly due to the light intensity being lower, but also because the average picture is predominantly in shades of grey. If we take the circuit shown in Fig.



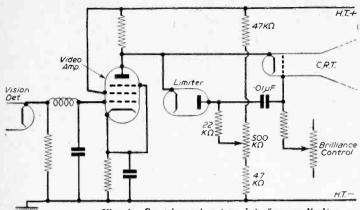


Fig. 4.—Spot inversion type interference limiter.

paragraphs that there is an optimum interference - to - signal ratio.

"black - spotter" The circuit is of no advantage where the prevailing interference level is below peakwhite at the video anode, but, under certain conditions, principally in fringe areas, the reduction in visible interference spots cannot be stressed strongly enough. It is not always convenient, or practical, to add an extra stage to an existing receiver, but the circuit shown in Fig. 6 can be fitted to any receiver which already has some form of diode limiter.

amplify the interference pulse before feeding it to the picture tube grid, its amplitude will be in excess of that on the cathode, and the effect will be to drive the tube to beam current cut-off and the visible effect on the screen will be a black spot instead of a white one (Fig. 5). Thus an interference pulse in excess of peak-white level is no longer limited to that (peak-white) light intensity, but can be reduced to zero (black level). interference Unfortunately pulses which do not exceed peak-white level do not operate the black-spotter circuit and this explains the the opening statement in

H.T.+ 4.7KD I watt Video Amp. CRT ·O/UF Det 000 VI 25 Low Impedance KΩ ₹500 Brilliance Triode Control KO MΩ MT Fig. 5 .- "Black spotter" limiter, using extra triode valve.

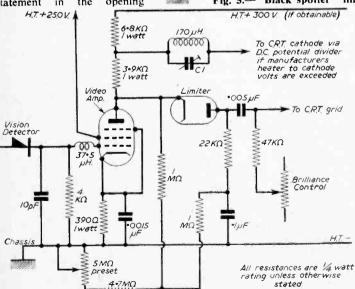


Fig. 6.—Circuit which can be added to any existing receiver.

The modifications are simple to carry out, and in an area where its inclusion is worthwhile, the slight falling off in response, caused by the higher video load, should not be apparent. If necessary a series correcting choke can be added and this will usually more than compensate for any high-frequency loss.

The extra amplification needed for the limiter circuit is obtained by using a tapped video load and it is an advantage to increase the H.T., if possible, to compensate for this additional resistance.

If the potential divider providing the bias for the diode is fed from the video anode, as shown, the circuit becomes semi-automatic in operation and small changes in contrast will not necessitate re-adjustment of the limiter-control.

A Cathode Follower Voltmet

A ONE VALVE CIRCUIT PERMITTING ACCURATE READINGS WITH METERS

HEN using an ordinary voltmeter on television equipment, the readings are often very inaccurate owing to the comparatively large current drawn by the instrument. For example in Fig. 1, the presence of the meter will make the anode voltage about 16 per cent lower than normal. The cathode follower voltmeter will give a considerable improvement in this instance and in many others. This old dodge does not seem to be widely known nowadays among experimenters.

Basic Circuit

The basic circuit is shown in Fig. 2. The voltage under test is applied as an input to a cathode follower and the output of the cathode follower is

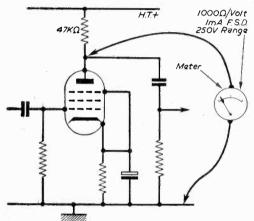


Fig. 1—Using a conventional meter to read an anode voltage; errors may be introduced if the meter takes a large current.

applied directly across the meter (using the same range as would be used directly). The input resistance of the cathode follower is of course very high and so the load on the circuit under test is negligible. There will however be an error because grid bias is required and so the cathode voltage will exceed the grid voltage by this amount. This error will be much less than that caused by loading in a circuit such as in Fig. 1. The heater and H.T. supplies are simply tapped off those of the apparatus under test.

The errors due to bias have been found from the makers curves for ½ 12AX7 assuming a meter having an f.s.d. of ImA as this is probably the most usual meter in the amateur's den. These are plotted in Fig. 3 for two values of H.T. and, for comparison, two error curves for the meter connected directly as in Fig. 1 have been put on the same graph.

Advantages and Limitations

In the example taken, there is a decided gain in accuracy and this will hold for most measurements where the voltage is more than about 25. For lower ranges, where the circuit impedances will usually be lower (e.g. cathode voltages), the meter will often give most accurate results when connected directly.

Even in cases where the error of the cathode follower voltmeter is large compared with the voltage under test, it may still have advantages because of the small loading.

The error due to bias can be determined from curves or by a check using a low impedance supply. On the other hand, the change in voltage which occurs on connecting the meter directly may be difficult or even impossible to calculate.

While the basic circuit is adequate where a "hook up" is used for a few measurements, a leak from grid to earth is desirable if the circuit is made in permanent form to prevent possible meter overloading when the grid is left floating. This can be made very high so that the loading on the circuit under test is still very small (say 4.7M giving a load of 53µA at 250V).

A grid stopper (about 220k) is advisable to limit grid current if excessive voltage is applied.

Naturally the valve must not be worked with the grid positive with respect to the cathode for the loading would then be appreciable. The upper limit of voltage measurement is thus less than the H.T. supply by the drop across the valve at zero bias.

To cater for higher voltages the grid could be shifted to a tap at the mid-point of the grid leak by $a \div 2$ press button as shown in Fig 4.

The heater-cathode insulation might be inadequate but for many valves, this insulation will withstand up to 250V so this point will often not arise. Battery operation of the heater is quite feasible for the short periods for which the instrument will be used or a separate small heater transformer could be used.

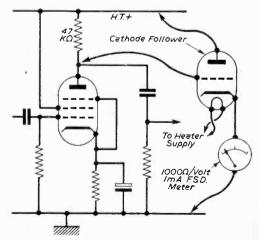


Fig. 2.—Using the cathode follower voltmeter for reading an anode voltage.

By J. COOPER

OF LOW SENSITIVITY

Circuits using valves of different heater ratings may require checking. Battery or separate transformer operation is again the answer.

Choice of Valve

If the valve curves are available, the performance of the circuit with any meter can be checked easily by the usual load line construction. If, however, only a fixed set of operating conditions are given, an approximation to the error curves can be drawn.

The formulae for this purpose are:—

Maximum Error = (V/μ) volts.

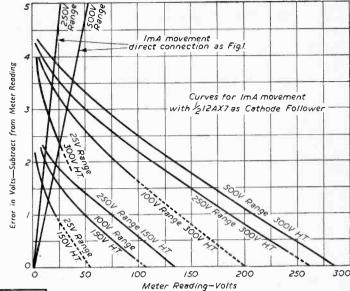


Fig. 3.—Error curves corresponding to the connections in Figs. 1 and 2.

.. Max. Error=300/55=5.5V.

This value of 5.5V should be marked on the error axis—point A in Fig. 5.

To find the maximum meter reading requires ra which is given as 10,000Ω and Rm.

 $Rm = 250V \times 200\Omega/V$. = 50,000 Ω .

Thus, max. meter reading= $\frac{300}{000/50,000} = \frac{300}{1.2} = 250V.$

A point should then be marked at 250V on the meter reading axis (point 'B' in Fig. 5). Then join these points by a straight line.

(Continued on page 380)

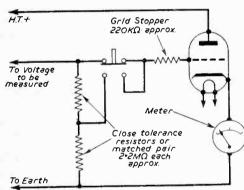


Fig. 4.—A suitable circuit for the cathode follower voltmeter.

Where V=H.T. supply voltage. μ =Amplification factor of valve a=Anode resistors of valve in ohms

(Quoted in operating conditions) Rm=Meter resistance in ohms.

To show the use of these formulae, it will be assumed that $\frac{1}{2}$ 12AT7 is being considered for use with a meter of $200\Omega/V$ (5mA f.s.d.) and an H.T. supply of 300V, the meter range being 250V. Firstly, two axes should be drawn on the graph paper as in Fig. 5. Now the maximum error should be worked out. In the case considered, a value of 55 is quoted for μ .

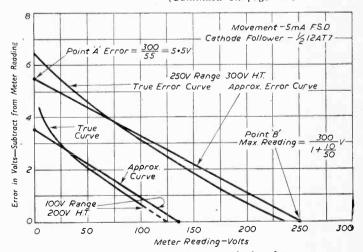


Fig. 5.—Comparison of approximate method and true error.



THE following statement shows the approximate number of Television Receiving Licences in

Television Receiving Licences in force at the end of January 1960 in respect of television receiving stations situated within the various Postal Regions of England, Wales, Scotland and Northern Ireland.

Region				Total
London Postal		. 2		1,773,249
Home Counties Midland	10			1.370,459
	1.4			1,557.496
North Eastern	9.9	**		1,672,193
North Western				1.368,563
South Western				856.502
Wales and Border	Cour	nties		612,711
Total England an	d Wa	les	3.0	9,211,173
Scotland				872,089
Northern Ireland				136,605
Grand Total		4.5		10,219,867

International Festival

THE Swiss television network has now given its full support to the world's first International Festival of Television Arts and Sciences. Announcement of this official backing was made by Mr. Edward Haas, Director of the Swiss Television Authority. He said the network would sponsor the International Festival to be held at Montreux during the second half of May next year, and disclosed that governmental and independent networks from Africa. Asia, Britain, the Commonwealth countries, Europe, the Middle East, Russia, Latin America and the United States have been asked to participate. The first British network to express its interest is ABC Television. Other Networks from Australia, Argentine, France, Germany, Holland, Mexico, Russia, Britain and America are now also in touch with Montreux. The idea of the Festival was first proposed by the Montreux City Council some months ago and was originally scheduled for May this year. Because of the tremendous

interest aroused, it has been postponed to permit maximum world participation.

Amateur TV Convention

THE fifth Amateur Television Convention, organised by the British Amateur Television Club. will be held on Saturday, 10th September 1960. in the Conway Hall, London, W.C.I.

Contract

MADAME Engineer Broadcasting Administration, recently paid a visit to the Marconi Company's Chelmsford Works. Marconi's are currently engaged in fulfilling a £1,000,000 contract for the complete reorganisation of the long wave

broadcasting station at Ankara; this includes the doubling of the existing power output to 240kW and a considerable extension of the existing studio and control facilities.

ITA's Dover Station

THE Independent Television Authority's transmitting station at Dover, which came into full programme service on 3 ist January serves a population of approximately one million. The service area covers those parts of Kent and Sussex which are bounded by Folkestone, Dover, Margate, Chatham, Tunbridge Wells and Eastbourne.

Wells and Eastbourne.

Marconi's Wireless Telegraph
Co. Ltd. have been responsible
for the supply and installation of
the transmitters, the combining
units, the paralleling equipment,
the programme input equipment,



Madam S. Eke, Chief Engineer of the Turkish Broadcasting Administration recently paid a visit to Marconi's Chelmsford Works. Here she is seen discussing the latest Marconi television camera, the Mark IV, with Mr. A. G. Husselbury of Broadcasting Division.

the control desk, the flying spot caption scanner and test equip-

ment.

The two Band III vision transmitters are each of 4kW peak output power whilst the two sound transmitters each have an output of 1kW. Provision has been made at the Dover station for parallel operation should this ever be required, but it is the present intention of the Authority to use one vision and one sound transmitter only for the programme service, with the other two as 'stand by '.

The transmission is vertically polarised, with an effective radiated (vision) power of 100kW in the direction of maximum propagation. The station operates in Channel 10, the vision signals being radiated on a frequency of 199.7135Mc/s and sound on

196-1985Mc/s.

New British Standard

Fixed ceramic-dielectric capacitors Grade 1 for use in telecommunication and allied electronic equipment (B.S. 2133A: 1960) Grade 1 General requirements and tests.

THIS new publication specifies general requirements and tests for fixed ceramic-dielectric capacitors, Grade 1, for use in telecommunication and allied electronic equipment.

The capacitors are suitable for use in tuned circuits or in any other application where low loss and stability of capacitance are essential. They are for radiofrequency currents not exceeding 1A or a reactive power not exceeding 200VAr and having a nominal temperature co-efficient not exceeding, 1500 parts per million. They are not intended for radio interference suppression nor for isolation purposes in telecommunication equipment. (Capacitors for these applications are dealt with in B.S. 613 and B.S. 415, respectively).

Part 1 includes a series of mechanical robustness and climatic and durability tests for the capacitors together with colour codes for indicating capacitance value, tolerance temperature co-efficient.


Part 2 of B.S. 2133A. comprising a list of standard sizes, ratings, etc., for these capacitors, will be published in due course.

Copies of this Standard may be obtained from the British Standards Institution, Sales Branch, 2 Park Street, London W.1. Price 12s. 6d. (Postage will be charged extra to non-subscribers.)

Rehearsal Rooms

RANADA TV's new rehearsal rooms at the Oval. London. are now in use for the first time. The illustration below shows leading members of the cast of "Member of the Wedding" -which was transmitted on Tuesday, 16 February-rehearsing a scene under the direction of Julian Amves. They are (left to

Orthicon Cameras and a zoom lens. The cameras can be fitted with either 3in. or 41in. Image Orthicon pick-up tubes. In this case, they will use 41in. tubes, which can casily be replaced through the lens turret, without opening the side panels of the camera. Four video outputs and four sound outputs from the vehicle are provided to make it possible to distribute signals independently to four monitors.



Granada TV's new rehearsal rooms at the Oval, London. This illustration shows leading members of the cast of the play "Member of the Wedding", rehearsing a scene under the direction of Julian Amyes.

right) Frances Guka, Vinette Carroll and Dennis Waterman. Granada Group Ltd., has acquired the lease of a former factory building at the Oval. It has a total floor space of 2,000sq. ft. and is being converted and modernised at a cost of £25,000. The building is designed as a central depot for servicing more than fifty Granada theatres in London and the Home Counties. It will also provide additional facilities-including the rehearsal rooms for Granada's television operations.

TV Unit for Hungary

A N order has been received from Elektroimpex, Budapest, on behalf of the Hungarian Broadcasting Authority by E.M.I. Electronics Ltd., for one of the Company's latest Outside Broadcast Units. The vehicle, which will be used for televising outdoor events from all over Hungary, will be equipped with four of the latest E.M.I. Image

when the vehicle is used as the control room for a Television Studio

Another interesting feature is the provision of a special position in the Unit for a "Production Chief Engineer". Besides inspecting the picture quality of all four camera channels, he can check the output of a microwave link, the picture received by the off-air monitoring receiver and one external video source.

BBC Appointment
THE BBC has announced the appointment of Mr. W. L. Nicoll, A.M.I.E.E., as Engineerin-Charge of the Kirk o' Shotts Television and VHF sound broadcasting station in succession to the late Mr. J. Cleland. Mr. Nicoll joined the Corporation in 1937 às a maintenance engineer at the Burghead transmitting station. He has held the post of Assistant Engineer-in-Charge of the Kirk o' Shotts station since it was opened in March 1952.

Make Your Own Abacs

SIMPLIFY RESISTOR CALCULATIONS

By T. Pickering

M OST amateur wireless enthusiasts use abacs at some time during their career, but how many of them are able to construct their own? Very few. probably, because abacs (or nomagram) theory is rather complicated and many amateurs have neither the time nor the inclination to master it. For this reason a simple, straight-forward method is given below for one commonly used type of abac.

Equations

The abac to be described will solve equations such as $y = k.x_1^a.x_2^b.......$ x_n^x , where x_1 , x_2^t etc., are variables and k, a, b, etc., are constants. This may look rather formidable at first sight, but a familiar example is the expression of Ohm's Law i.e. voltage = current x resistance or, E = IR. In this case, comparing the expression for Ohm's Law with the general equation given above, y = E, $x_1 = R$, $x_2 = I$ and k, a and k are all equal to one.

To illustrate the principle of construction, an abac will be made to solve Ohm's Law. This will be very handy when resistor values have to be calculated, as once constructed, it is there for good and tedious calculations are eliminated. The materials required in its construction are some

tracing paper (or similar semi-transparent paper), a slide rule or semilog paper and a little patience.

Procedure

The procedure is as follows; first draw up a modulus chart as shown in Fig. 1. using the semilog paper or the centre portion of a five inch or ten inch slide rule to mark off on tracing paper a one-cycle log scale. Draw two lines like this spaced about six inches apart. Number from one to ten then join the numbers with horizontal lines as shown. Then, starting at 1 in the bottom left-hand corner, draw a line connecting 10 in the top right-hand corner, then 1 to 9, 1 to 8 and so on down to 2. The space between 1 and 2 should then be marked off as shown or, preferably, the whole thing re-drawn up to the horizontal lines and then each whole number space subdivided as illustrated in the space between 1 and 2. When the modulus chart (or charts) is completed, the abac can be commenced.

On a sheet of tracing paper draw two vertical lines a few inches apart. Using the modulus chart

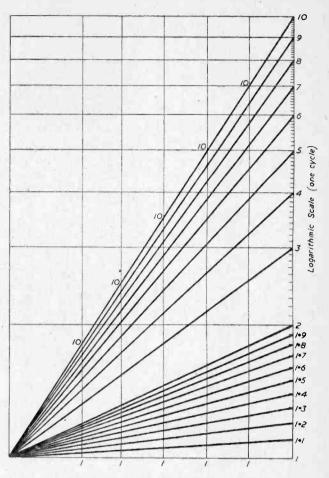


Fig. 1.—Drawing the modulus chart.

of Fig. 1, mark off suitable set of values on the left-hand vertical line as shown in Fig. 2 on the lines marked "milliamps". On the scale in Fig. 2, one and a half cycles has been used. This was done by using one of the smaller scales on the modulus chart and half repeating it. On the right-hand vertical line mark off a set of values for voltage as in Fig. 2. (Note that this is also a small cycle repeated three times but in the reverse direction.) The reason for this is that the equation being solved is another equivalent of Ohm's Law, R = E/I or $R = EI^{-1}$, where I has a negative exponent so that one of the lines (it is immaterial which one) has to be marked off in the reverse direction.

Second Scale

The second modulus chart or the portion of Fig. 1 which has been subdivided (between 1 and 2) may now be used to subdivide the larger spaces on the current and voltage lines. This is most easily carried out by placing the abac over the modulus chart and moving it so that the ten-line

7-VALVE AM/FM RADIOGRAM CHASSIS



Valve Line up: ECC85, ECH81, EF89. EABC80. EL84, EM81, EZ80.

3 waveband and switched gram

3 waveband and switched gram positions. Med. 200 m.-500 m., Long I,000 m.-2,000 m., VHF/FM 88-95 Mc/s.
4 Controls. Vol., On-off, Tone, Tuning, Wavechange. P.U., Ae. and E., and speaker sockets. Magic eye tuning. Philips continental tuning insert with permeability tuning on FM, and combined AM/FM IF transformers, 460 Kc/s and I0.7 Mc/s. Dust core tuning all coils. Latest circuitry, including AVC and Neg. Feedback. 3 watt output. Sensitivity and reproduction of a very high standard. Chassis size 13½in. x 6½in. Height 7½in. Edge illuminated glass dial 11½in. 3½in. Vertical pointer, Horizontal station names, gold on brown background. A.C. 200/250 v. operation.

£13.10.0 Carr. and Ins. 5/-. Complete with 4 knobs walnut or ivory to choice

As previously announced fresh supplies are now being received, but we regret some slight delay may be experienced in fulfilling orders for this popular item.

RE-GUNNED TV TUBES

New Reduced Prices!

And now 12 months' Guarantee!

12in. £6 14in. . . . £7 15in. . . . £7.10.0 17in. £8.10.0 21in. . . . £10.10.0 Carr. and Insur. 10/-.

RECORD PLAYER CABINETS

Contemporary Cabinet Contemporary Cabinet styled, rexine Price styled, rexine Price covered cabinet £3.3.0 fawn and brown, Carr. and or mottled red Ins. 3/6. with white polka dot. Size 184 x 124 x ht. 84in. fitted with all accessories, including baffle fitted with all accessories, including baffle board and ano-dised metal fret. Space available for all modern applicance and anomalicance and applicance and amplifiers



autochangers
etc. Uncut record player mounting board 14 x
13in. supplied.

2-valve AMPLIFIER Mk.2

Latest developed circuit giving a higher fidelity response and greater output (2-3 watts) using twin stage valve ECLS2 and neg. feedback Tone Control. Complete with knobs, etc., wired and tested ready to compete with knobs, etc., wred and tested ready to it in above cabinet.

ONLY \$2.17.6. P & P. 1/-.

6in. speaker and matching transformer, 22/-.
P. & P. 1/6.

SENTERCEL RECTIFIERS. E.H.T. Type Fly-back Voltages, K3/25 2 kV., 5/-; K3/40 3.2 kV., 8/9; K3/45 3.5 kV. 7/3; K3/50 4 kV., 7/9; K3/100 8 kV. 13/6. MAINS TYPES.—RMI, 125 v. 60 mA. 4/9; RM2, 125 v 100 mA., 5/6; RM3, 125 v. 120 mA., 7/6; RM4. 250v. 250 mA., 16/-; RM4B type 270 mA., 17/6; RM4. 250v. 250 mA., 12/-; RM4B type 270 mA., 17/6; RM3, 250 v. 300 mA., 21/-.

SPEAKER FRET.—Expanded Bronze anodised metal 8 x 8tn., 2/3: 12 x 8tn., 3/-; 12 x 12tn., 4/6; 12 x 15tn., 6/-; 24 x 12tn., 9/-, etc. Listed above are only a few items from our very large stock. Send 3d. stamp today for Complete

Bargain List.


	1R5, 1T4	7/6	DAF96	9/-	EF80	9/6	PCF82	10
	185		DF96	9/-	EF86	13/6	PCL83	12
	384, 3V4	8/-	DK96	9/-	EF91		PL81	12
	5Z4	9/	BD L96	9/-	EL41		PL82	9
ı	6K7	5/8	EABC8	0 9/8	EL84	9/6	PL83	11
ļ	6K8	8/6	EBC41	9/6	EM81	8/8	PY80	7
ı	607	8/6	ECC83	9/6	EY51	10/~	PY81	9
	68N7	8/6	ECC84	10/6	EY86	10/-	PY82	7
	6V6	7/6	ECF80	11/6	EZ80	7/8	PY83	10
	6X4	7/6	ECF82	11/6	EZ81	7/8	U25	12
	7C5	9/-	ECH81		MU14		U191	12
	7Y4	8/6	ECL80	10/6	PCC84		UCH42	10
	35L6	9/6	ECL82	11/6	PCF80	10/6	UF41	10

Send for List of more Valve Bargains.

SPECIAL PRICE PER SET		i
1R5, 1T4, 1S5, 384 or 3V4	 	27/6
DK96, DF96, DAF96, DL96	 	35/-
6K8, 6K7, 6Q7, 6V6, 5Z4 or 6X5	 	35/-

COAX 80 OHM CABLE. Stand in diam. Low Loss Semi-Air Spaced Aeraxial. Top grade cable—not to be confused with

SPECIAL REDUCED PRICES SPECIAL REDUCED PRICES
20 yds. 12(6. p. & p. 1/6; 60 yds. 32/6, p. &
p. 3/-; 40 yds. 22/6, p. & p. 2/6; All other
lengths 8d. per yard
Coax Plugs 1/-, Sockets 1/-, Couplers 1/3,
Cable End Sockets 1/6, Outlet Boxes 4/6.



BAND 3 TV CONVERTER

All channels 7-13 (180-205 Mc/s).

Mk. 2 Model. Latest cascode circuit using ECO34 and EF80 valves. 18db gain over standard circuits. Built-in Power Supply 200-250 v. A.C. Size 63in. x Sin. x 4in. Simple to fit—only external plug-in connections. Wired and aligned ready to use. Only 79/6, P. & P. 2/6.

B1-B3 changeover Sw. and BBC Aerial Socket

Band 3 Aerials. Single Dipole with 4 yds. cable, 13/9, 3 Element Beam, 25/-, 5 Element, 32/6, etc. B1-B3 Crossover Units, 7/6.

RECORD PLAYER BARGAINS

FULLY
FULLY
GUARANTEED VALVES
PRICES

6 BSR-UAS Model,—4-speed autochanger with crystal turnover cartridge, etc., wired for stereo. Bargain £6.19.6.

Bargain £6.19.6.
Garrard—Latest RC121/D/Mk. 2—fitted with GCS
Garrard—Latest RC121/D/Mk. 2—fitted with GCS
Xtai cartridge, plug-in monaural head. Auto/
manual selector, etc. The connoiseeur's choice for autio perfection. Bargain 10 gns.
6 Plug-in stereo head GCS/10 22 extra.

/6 All above are brand new, fully guaranteed models. 6 Carr. and Ins. 4/6.

0/- Comprehensive bargain range of Collaro, BSR and Garrard Units in stock. Send for comprehensive bargain lists.

C.R.T. Heater **Isolation Transformers**

New Improved types—mains prim. 200/250 v. tapped:

All isolation Transformers now supplied with alternative no boost plus 25%, and plus 55% boost tabs, at no extra charge.

2 v. 2 A type 12/6 (P. & P. 1/6)
6.3 v. 6A, 12/6 ...
13 v. ... 3A, 12/6 ...
13 v. ... 3A | 12/6 ...

13 v. .3A . 12/6
Other voltages available at same prices. Small size and tag terminated for easy fitting.

TRANSISTOR 'ONE-WATT' 6 v. Battery operated

Latest Push-Pull. 4 Transistor circuit giving full I watt Output into standard 3 ohm speaker. Good sensitivity and improved freq. response. Neg. feedback. Var. Tone and Volume Controls. Chassis Size 6fjin. x 34jin. x 14jin. Current consumption 10 mA quiescent—250 mA at 1 watt. 2 matched tEC GET15 Transistors. 42/pr. pr. Published Control Co

2 GEU GRAD
Driver Trans. (to 3 ohms). 10/6
Complete Kit of Parts incl. circuit de. less speaker.
ONLY 99/6 P. & P. 2/8.
Und mad free.

VOLUME CONTROLS

10,000 ohms—2 Megohms. All long spindles. Morganite Midget type, 1 in. diameter. Guar. 1 year. Log or Lin. Ratios. Less Sw. 3/s. D. Sw. 4/9. Twin Ganged controls, ‡ meg., ‡ meg.,

JASON FM TUNER UNITS (87-105 Mc/s)

Designer-approved kits of parts for these quality and highy popular tuners available as follows.

STANDARD MODEL (FMT)—as previously extensively advertised. COMPLETE KIT, 5 gns., post free. Set of 4 spec. valves, 30/-, post free.

LATEST MODEL (FMT2)-attractively presented helf mounting unit to enclosed Metal Cabinet with Built-in Power Supply. COMPLETE KIT, £7, p. & p. 3/6. Set of 5 spec. valves, 39/6.

NEW JASON COMPREHENSIVE F.M. HAND-BOOK. 2/6 post free. 48 hr. Atignment Service, 7/6, p. & p. 3/6.

TYGAN FRET (Murphy pattern) 12 x 12in., 2/-; $12 \times 18in.$, 3/-; $12 \times 24in.$, 4/-, etc.

SPEAKERS P.M. 3 ohm 2½in. Elac, 16/6. 3½in. Goodmans, 18/6. 5in. R. & A., 17/6. 6in. Celestion 18/6. 7 x 4in. Goodmans, 18/6. 8in. Rois, 20/-. 8in, Special Cone G'mans, 21/6. 10in. R. & A., 25/-.

Terms: C.W.O. or C.O.D. Kindly make cheques, P.O.s etc., payable to T.R.S. Pont/Packing up to 1th. 7d. 1th. 1/1, 3th. 1/6, 5th.2/-, 10th. 2/9 Hours: 9 a.m.-6 p.m. 1 p.m. Wed. Open all day Saturday.



RADIO COMPONENT SPECIALISTS (Est. 1946)

70 BRIGSTOCK ROAD, THORNTON HEATH, SURREY

50 yards Thornton Heath Station.

Buses: 130A, 133, 159, 166 and 190

MAIL ORDER DEPARTMENT 211 Streatham Road, Mitcham, Surrey ALL VALVES LISTED ARE NEW STOCK Terms C.W.O. or C.O.D. Postage 3d. per valve.

MITCHAM 6201.				
AZ31 10/6	EF92 5/-	PCF82	UY85 7/8	6K8G 7/6
B65 8/6	EL42 10/-	11/6	VP4B 17/6	6K8GT
DAF91 7/6	EL84 7/-	PCL82	W81M 5/9	12/6
DAF96 9/6	EL90 8/6	11/6	W142 9/-	6L1 15/6
DF91 5/-	EM80 10/-	PCL83	W719 76	6L6G 7/6
DH719 7/6	EM81 10/-	12/-	W727 7/6	6L18 12/6
DK91 9/-	EY81 10/6	PENA4	X78 21/-	6L19 21/-
EABC80	EY84 10/6	17/6	X79 21/-	6N7G/GT
EAF4210/-	EY86 9/6	PEN4VA	Z21 12/6	7/6
EB91 5/-	EZ35 7-	17/6	Z77 5/- Z152 7/6	6SL7GT
EBC41 9/6	EZ40 7/6	PL36 15/-	Z152 7/6 Z719 7/6	6SN7GT
EBF80 9/6	EZ41 7/6	PL81 14/9	1R5 9/-	5/6
EBF89 9/-	EZ80 7/6	PL82 8/-	5U4G 7/-	6V6G 5/-
EC91 9/6	EZ81 7/6	PL83 10/6 PY80 8/6	5V4G 9/6	6X5GT 5/6
ECC33 8/-	FC2 21/-	PY80 8/6 PY81 7/6	5X5GT 5/6	787 10/6
ECC81 8/-	FC4 17/8	PY82 8/-	5Y3GT 8/6	7Y4 7/6
ECC83 9/6	FC13 17/6	PY83 8/6	5Z4G 10/-	8D3 5/6
ECC84 9/6	FC13C 21/-	R10 21/-	6A8GT	10LC11
ECC85 9/8	GZ32 11/6	R19 19/6	10/-	15/~
ECF80	H30 5/8	TDD4 17/6	6AL5 6/-	12AH8 10/-
ECF82 12/6	H63 9/6	TP22 17/6	6AM6 5/6	12AT6 9/-
12/6	HBC90 9/8 HL92 6/8	U142 8 -	6AN5 7/6	12AT7 8/- 12AU7 9/-
ECH35 9/-		U147 7/-	6AQ5 8/3	12AX7 9/6
ECH4210/-	HL133D	U153 9/-	6BA6 7/6	12BA6 9/-
ECH81 9/-	10/-	UABC80	6BE6 7/6 6BJ6 7/6	12BE6 9/6
ECL80	KT33C	UAF42 9/6	6BR7 15/-	12BH7 15/-
9/-	10/-		6BW6 8/6	12J7G/JT
ECL82	KT66 17/6	UBC41 9/6 UBF80 9/6	6BW7 6/6	9/6
EF37A 8/6	LZ319 12/6 MKT4(5)	UBF80 9/6 UCH42	6BX6 7/-	12K7GT
EF37A 8/6 EF40 15/-	(or 7) 17/6	9/-	6D2 5/-	8/6
EF41 9/3	ML4 15/-	UCH81	6F1 15/6	12K8GT
EF42 10/6	MSP4 17/6	9/-	6F12 5/-	1207 8/8
EF50(A)	MU14 9/-	UCL83	6F13 17/6	12Q7 8/6 12Q7GT
4/6	MX40 17/6	23/6	6J5G 4/6	8/6
EF90 7/-	N142 9/6	UF41 9/-	6J7GT 9/6	35Z4GT
EF85 7/-	N153 11/6	UF89 8/-	6K7 4/6	7/8
EF86 11/-	PCC84 9/6	UL41 9/-	6K7G 4/-	50L6GT
EF89 10/-	PCF80	UL84 9/6	6K7GT	9/~
EF91 5/-	10/6	UY41 7/6	10/6	813 50/-

SEND FOR LISTS.

Quotations given for any types not listed. Obsolete and old types a speciality.

TELEVISION TURES REBUILT

A NEW GUN IN EVERY TUBE Buy direct from the factory! 12 months' guarantee

12 inch - €5-

£5-10-0 14 inch

- £6-10-0 17 inch

Special terms to the trade

Carriage and insurance 12/6 extra

ELECTRONIC

MAINTENANCE

SERVICES

131, St. Ann's Road, Tottenham, London, N.15 STAmford Hill 3267

THE LATEST EDITION OF ENGINEERING OPPORTUNITIE

Have you sent for your copy?

ENGINEERING OPPORTUNITIES is a highly informative 156-page guide to the best paid engineering posts. It tells you how you can quickly prepare at home for a recognised engineering qualification and outlines a wonderful range of modern Home Study Courses in all branches of Engineering. This unique book also gives full details of the Practical Radio & Electronics Courses, administered by our Specialist Electronics Training Division—the B.I.E.T. School of Electronics, explains the benefits of our Employment Dept. and shows you how to qualify for five years promotion in one year.

We definitely Guarantee

Whatever your age or experience, you cannot afford to miss reading this famous book. If you are carning less than £20 a week, send for your copy of "ENGINEERING OPPORTUNITIES" today—FREE.

"NO PASS - NO FEE"

BRITISH INSTITUTE OF ENGINEERING TECHNOLOGY (Incorporating E.M.I. Institutes) (Dept. SE/20), 29 Wright's Lane, London, W.8

WHICH IS YOUR PET SUBIECT?

Mechanical Eng., Electrical Eng., Civil Engineering, Radio Engineering, Automobile Eng., Aeronautical Eng., Production Eng., Building, Plastics, Draughtsmanship, Television, etc.

GET SOME LETTERS AFTER YOUR NAME!

A.M.I.Mech.E. A.M.I.C.E. A.M.I.Prod.E. A.M.I.M.I. A.M.I.M.I.
L.I.O.B.
A.F.R.Ae.S.
B.Sc.
A.M.Britt.I.R.E.
City & Guilds
Gen. Cert. of Education
Etc., etc.

PRACTICAL EQUIPMENT

Basic Practical and Theore-Basic Practical and Theore-tic Courses for beginners in Radio, T.V., Electronics, Etc., A.M. Brit. I.R.E. City & Guilds Radio Amateurs' Exam. R.T.E.B. Certificate P.M.G. Certificate Practical Radio Radio & Television Servicing Practical Electronics

Electronics Engineering Automation

INCLUDING TOOLS!

The specialist Elec-tronics Division of B.I.E.T.(incorporat-ing E.M.I. Institutes) NOW offers you a real laboratory train-ing at home with practical equipment. Ask for details.

B.I.E.T. SCHOOL OF **ELECTRONICS**

POST COUPON NOW

Please send me your FREE 156-page 'ENGINEERING OPPORTUNITIES' (Write if you prefer not to cut page)

NAME...

ADDRESS.

SUBJECT OR EXAM

(SE/20.)

THE LEADING ORGANISA

subdivision just fills one space on the current line, then mark off the subdivisions where they cross the current line. Do the same with each space on current and voltage lines until the spaces become too small to subdivide into ten, then mark off as a half-space (i.e., divide into two instead of ten).

Resistance Scale

When current and voltage spaces are completed, the position of the resistance scale must be determined this must lie between and parallel to the current and voltage scales. In order to do this it is best to use one fixed resistance (say 1k) and remembering that 1A = 1000mA, then 100V/100mA = 1k. Take a ruler and lay it across the current and voltages scales at 100mA and 100V (line 1, Fig. 2) and join the two points. The resistance scale must lie somewhere on this line. Since 50V divided by 50mA also equals 1k, another line (line 2, Fig. 2) drawn from 50mA to 50V will intersect the first line at a point through which the resistance scale passes. To make certain, 10V divided by 10mA equals 1k, so draw a further line between 10mA and 10V and this, again should intersect the first two lines (line 3, Fig. 2). At the intersection of these three lines, draw another line which is vertical and therefore parallel to the current and voltage lines, and this is the line on which resistances are to be marked off.

Having fixed the scale at 1k, the 100Ω mark may be fixed by joining 100mA and 10V (line 4, Fig. 2), since 10V divided by $100\text{mA} = 100\Omega$. Further points may be fixed by lines 5, 6 and 7 (Fig. 2) as shown. It will be noticed that all these cycles are the same length, so all that is now necessary to complete the abac is to determine the points on one cycle, then trace them and mark off on the others. This may be done quite easily as 4V divided by $200\text{mA} = 30\Omega$, and so on for a complete cycle.

11000

The use of the abac, of course, should by now be fairly familiar, as it has been used to determine several points on the resistance scale. It may be used to calculate current, voltage or resistance, providing that any two of the three values are known, e.g., if the voltage drop across a resistance of 300Ω with a current of 90mA flowing is required, simply place a ruler or straight-edge on 90 on the milliamp scale and 300 on the resistance scale and read off the result on the voltage scale, i.e. 27V. Similarly, knowing that the P.D. across a $1\frac{1}{2}$ k resistor is 60V, the current passing may be obtained by placing a straight-edge

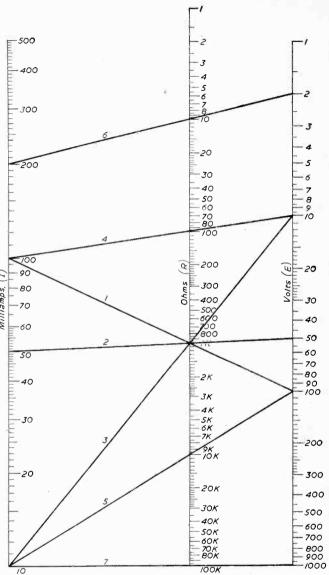


Fig. 2.—An abac for Ohm's Law.

at 60 on the voltage scale, 1.5 on the kilohm scale and reading the result (40mA) on the current scale. It may be found convenient to mark off the current scale in milliams on one side and amps


on the other as can be seen in Fig. 3. This will save time and avoid errors in converting from one to the other. One further abac will be described employing exactly the same technique as before, since Watts = Volts × Amps, two of the scales have been used in the first abac and it is only necessary to trace them on to another sheet of paper. Notice, however, that this time neither scale is reversed.

Power Scale

To find the position of the power (i.e. Watts) scale, proceed as before by using a constant value of Watts. ten being convenient. Now 100V × 100mA = 10W, so draw a line (line 1, Fig. 3) from 100 on the voltage line to 100mA (0.10A) on the current scale and follow this with a 200mA to 50V. line from 250mA to 40V and the inter-section of these lines (1, 2 and 3. Fig. 3) fixes the position of the wattage scale. Draw a vertical line through this and draw lines 4, 5 and 6 (Fig. 3) which intersect the scale at 1, 0.1 and 100W respectively. As in Fig. 2 it will been seen that the cycles are all of equal length, so that fixing the graduations OÍ. one automatically fixes them all. Thus 9W. 100mA X 90V -100mA 80V 8W 70V = 7W and 100mA The lower (decimal) so on. scale of watts may be marked off on the other side as its equivalents in milliwatts, which again will be found rather convenient.

The use of the abac is similar to the previous one: providing any two of the three variables are known, the unknown may be found. It may, for instance, be used for calculating resistor ratings, e.g., if a resistor has a P.D. of 80V across it and a current of 0.025A (25mA) is passing through it, what should the minimum rating of the resistor be? Lay a straight-edge across 80 on the voltage scale and 25 on the milliamp scale and read off the answer, 2W on the wattage scale.

Fig. 3.—An abac for power dissipation.



TWO INTO ONE-2

(Continued from page 352)

Further Procedure

It may happen that a fault not covered in the article may develop. All the faults that may occur could not possibly be covered and if you need advice, write in (observing the Query rules). May I advise, however, that it is much better for you to try and locate the fault yourself. By this means you will teach yourself more than many articles can tell you. In making application for assistance, please state as briefly as possible the stage you have reached, and the snag encountered. Do not forget to give the maker's name and the model number of the set.

Should you succeed in making one of these two sets work both on sound and vision, you can now teach yourself quite a lot as regards faults and their symptoms. Try altering valves of resistors and also capacitors. Make a note of the effect on either vision or sound. Do not expect though, that a certain symptom is always the result of one certain fault. You will find after a short experience, that two or even three different faults will cause apparently the same symptom.

A Final Warning

Please remember the warnings given in Part 1 of this article about the danger of high voltages on a television receiver. Remember that if these receivers are A.C./D.C. the chassis may be alive to the mains voltage. If using screwdrivers, use only those with well insulated handles.

LOTS & LOTS of

TINKERS, TAILORS, *
SOLDIERS, SAILORS,

AIRMEN, APPRENTICES & Ordinary Chaps like You and Me Are Learning BASIC ELECTRICITY & BASIC ELECTRONICS

THIS NEW PICTURE BOOK WAY

Why don't you too?

Now available to Civilian Readers, in eleven illustrated Manuals, is this NEW-STYLE Training Course, developed for the U.S. Navy by the New York firm of Management Consultants, VAN VALKENBURGH, NOOGER & NEVILLE, INC., and adapted to British usage by a special team investigating the most modern methods of teaching Electricity and Electronics at Training HQ of the Royal Electrical and Mechanical Engineers.

IT HAS ALREADY BEEN ADOPTED for Training by:—REME—Royal Signals—Technical Training Command, RAF—N.Z. and S. African Air Forces—Army of Pakistan—National Cash Register Co.—Richard Thomas & Baldwins—Uganda Electricity Board—Addressograph-Multigraph—Mullard.

* To be honest, we're not yet 100% sure of either the Tinkers or the Tailors. But there's no shadow of doubt that they all could learn Electricity and Electronics this wonderfully simple "PICTURE-BOOK WAY" if they wanted to!

1	1	A 100 M	1000	THE RESERVE	H 1			
	01		7 10	- S			W	Г
		- 8	1					С

To THE TECHNICAL PRESS LTD.

1 Justice Walk, Lawrence St., London, S.W.3.

Please send me your FREE prospectus, describing 'BASIC ELECTRICITY' and 'BASIC ELECTRONICS'

NAME

ADDRESS

.....

FROM YOUR POINT OF VIEW...

Midland "New Alumina" rebuilt C.R.T.'s, completely rescreened and aluminised offer you the finest value available today! The ever growing demand for these thoroughly reliable tubes is *your* assurance of satisfaction and service.

Now POPULAR TUBES at POPULAR PRICES . . .

more Midland "rebuilds"—the tubes you can trust, at amazingly low cost

D)

All types carry a 12-month guarantee and are available off the shelf NOW. Contact—

MIDLAND Tubes Ltd. 37, GEORGE STREET, MANCHESTER, I.

Telephone: CENTRAL 4568/9



Name

(821)

Address

BLOCK

CAPS.

We do not employ representatives



UNDERNEATH THE DIPOLE |

A MONTHLY COMMENTARY

By Iconos

"Down-beat" BBC TV?

WHAT has been happening lately to the dignified BBC television service? Why have its standards of good taste been lowered in so many programmes, particularly those of the "inter-view" type? Who has changed the policy of competition with ITV from a defensive one into an offensive one-in more senses than one? Why have the pleasant slightly pompous and smiling announcers become aggressive, and why have new recruits to the ranks of their interviewers included ill-mannered angry angry young men who provoke their victims in front of the TV camera and embarrass the viewers sitting in front of their sets? These are queries which have puzzled many viewers lately and have formed a topic of conversation on the 8.20 a.m. train to town. Even Granada's "Under Fire", notorious for the truculence of

chairman and audience, appears anaemic by comparison with the bad manners of the BBC's angry boys. Worse still is the growing "down-beat" flavour of some of the BBC documentary programmes, which seem to be always ready to give maximum prominence to the views and opinions of none-too-friendly nations. In fact, there have been occasions when I have felt that the great Corporation might well have added the prefix "Anti-" to its honoured title.


Sour Grapes

"Panorama" has always been considered to be a first-class piece of television journalism. It is still first-class, but it is no longer high-class. In an effort to become contemporary, provocative and lively, some of its items have become merely sour. Naturally, the lower journalistic standards may attract more viewers, even if it does not please them. There are various degrees of mudslinging, third degrees and candid

interviews, but none of them are very elevating or constructive.

Ulster and Anglia

HAVE visited several of the ITA's regional stations, the most recent visits being to the Belfast studios of Ulster Television and the Norwich television centre of Anglia. Belfast studios are a compact and very well devised conversion of factory buildings, with a small stage and an excellently laid out technical area and master control. Cameras in the studio are of the vidicon type, requiring more light than image orthicon cameras, but giving particularly pleasing results on close-ups. By contrast, the network vision pictures looked harsh and contrasty to me, after their long journey up the lines microwave links from London. Local programmes are still on a modest scale, yet the small stage is very fully utilised and it can't be long before a second stage will be needed. By comparison, Anglia's Norwich studio seemed lavish, with an immense Master Control Room. four flying spot telecines, a threecamera O.B. truck and an elaborate tape operated programme switching and indicating equipment, known as "TOPSIE". Here, like Ulster, the technical equipment has been most efficiently laid out, though everything is naturally on a bigger scale to cope with a much larger local programme schedule. The conversion of the old Agricultural Hall premises into a television centre has been done very well indeed, and no attempt has been made to patch any modern embellishments on to the exterior of this eighty years old building of the Alexandra Palace type of architecture. The interior decor has a dignified modern appearance which blends surprisingly well with the elaborate decorative patterns of the original ironwork supporting the roof. Full marks for all concerned with



Phase IV of the Granada TV Centre in Manchester (a £460.000 ten-storey office building) is now being built. The new building, which will be linked with the existing television studios, control rooms, technical departments and offices, is expected to take 20 months to complete.

the planning and design of both Ulster and Anglia stations!

Image Orthicons Galore

While in East Anglia, I took the opportunity of visiting the great Marconi works at Chelmsford and was privileged to see some of the latest types of studio cameras and ancillary equipment being tested. Dozens of the new lightweight Mark IV image orthicon TV cameras were coming off the assembly line for delivery in all parts of the world. The English Electric 4½in. image orthicon camera tube is used in these cameras, which have been found superior to the American 3in. camera tube, even by the Americans themselves! I was able to see the prototype of a most ingenious automatic slide changing apparatus, part of the latest Marconi vidicon telecine equipment. The sound side of television had not been neglected. There was a most elaborate 18 channel sound mixer with quadrant faders-an ultra-modern version of the BBC's original dramatic control panel. Very great improvements have been made in the sound equipment, including provision of com-pressor amplifiers, so necessary in these days of "naturalistic" dialogue, throw-away lines and end syllables dropped by the actors. It was disillusioning to think of the degradation sound will subsequently receive on so many modern television receivers, with tiny little loud speakers fitted in the side or the back.

Spot Wobble

THE better the picture at the transmitting end, as seen on high-class monitors, the more conscious one is of the degradation it receives at the receiving end, by maladjustment or by poor design. Unfortunately, it is true to say that probably the most important selling point of a television receiver is the styling of the cabinet. Two or three years ago, one mass-production set manufacturer turned out a fine console set which included spotwobble, to reduce the visability of the lines on the picture. This device is no longer available on the same maker's current setsand I haven't yet found the reason why. It is true that spotwobble is not always successful in areas where aerials are grouped together on roofs, due to

interference effects. In such circumstances, the resultant picture becomes broken up by a tweedy kind of interference pattern, which disappears when the spot-wobble device is switched off. But where there is no such interference, spot-wobble improves the quality of a picture very considerably. I hope some enterprising makers will revive the use of this worthwhile refinement.

The Church on TV

THERE have been many fine live outside television broadcasts from cathedrals and churches during the last few years, particularly from the BBC. Probably the best and most moving outside broadcast of this type from an ITA contractor was made by Anglia, quite recently, when this regional station taped the solemn ceremony in Norwich Cathedral of the enthronement of Rt. Rev. William Scott Fleming as the 68th Bishop of Norwich. The impressive dignity of the ancient ritual, the wonderful sounds of the choir and the R.A.F. trumpeters and also the interpolated shots of the huge congregation, were skilfully picked up by the Anglia cameras. I saw a replay of the Ampex tape on closed circuit during my recent Norwich visit and was particularly impressed with the quite thrilling and delicate handling by the Anglia producer, Geoff Rimmer. Anglia are particularly well equipped with Ampex, two fixed equipments being set up in the very large master control room. Ampex taping is no longer regarded as an expensive luxury—it has become a "must" for all stations. Japan has just produced its own video tape recorder, working on an entirely different system—not just the usual Japanese copy. But I have the feeling that the Ampex standards are now so firmly established that there is little likelihood of alternative methods being generally accepted.

Production Grammar

MANY years ago, in the days of the silent films, a primer on film production techniques was written by a film producer, L. C. McBean. Mr. McBean died some years ago. His films are forgotten. The silent film has become a talkie, with colour, cinemascope and all the gimmicks. But though techniques have progressed and changed, the McBean book is still a valuable reference work for all the elements of kinematography, especially of trick photographic work. The equivalent primer for television production has now appeared — "The Grammar of Television Production" by Desmond Davis, a front-rank television director who recently died. This work was sponsored by the Guild of Television Pro-ducers and Directors and is profusely illustrated with sketches and diagrams. Like McBean's primer, it is a reference book which should be studied by all producers, directors, lighting men and engineers connected with television. Certain parts of it should even be learnt off by heart, especially the fundamental principles of reaction shots and camera angles. Would-be script writers should keep it always at their bedside, for constant consultation.

PRACTICAL WIRELESS Chief Contents of April Issue Now on Sale, 1/6

A QUALITY OCTET
IMPROVING THE 19 SET
A REPETITIVE TIMER
RECORD PLAYER AND CABINET
TRANSISTORISED MORSE PRACTICE OSCILLATOR
TRANSISTORISED SUPER-REGENERATOR
FREQUENCY METER BC 221
MODEL CONTROL CIRCUITS
ETC. ETC. ETC.

TURES

DIRECT FROM OUR FACTORY, New low prices. New top quality guns. ALL GUARANTEED

Carriage and Insurance 12/6 REVACUUMED REGUNNED	NEW
CRM92, MW22-7, MW22-14, MW22-14C, \$2-10 £4-10	TYPE5 MW31/74
	£4-15
MW31/16, MW31-18. MW31/74 £3-5 £5-5	MW36/24
CRM143, MW36-24, MW36-44	£7-19
TABLA AWAR-RO CLARM CLTRM CRM151 PA E CC E	M W43/64
	£8-10

NEW 108K (SUB- TUBES SPECIAL OFFER: 59/-PLEASE NOTE: Many other types not listed available. S.A.E. euquiries

13 CHANNEL

TABLE MODELS, FAMOUS MAKERS. Complete with all to huge purchase direct from source. They are untested and are not guaranteed to be in working order. Carr. Free.

£3.19. -£12.10.

12" 5 CHANNEL TV'S 55/-

Complete Table Models as Above, Carr. Free.

B.S.R. MONARDECK TAPE DECKS £9.10.0. 12in. TV'S 5 channel table models including speaker, line traus, cabinet. Top makes requiring only valves and tube to complete, your choice if available 15/(carr. 4/-). (Or 28 per dozen, carr. free.) 14in. TV's 5 channel as above 35/-

100 CONDENSERS 10/-A must for your spares box. A well-balanced assortment of minlature silver mica and ceramic condensers. 3-10.000 PF. List value over £5.

Ě

100 RESISTORS: **sortment 7/6 W.A. FOCUS MAGNETS

Standard type, focus and centring controls, with mount unused, 9/6. Ditto, latest double magnet type, 12/6. ION TRAPS, 3/6.

magnet type, 12/6. ION TRAPS, 3/6.

CO-AX standard and low lose, 25 yds., 12/6.
Co-ax Plus 1/3. Wall outlet bores, 3/6.
VALVES ALL GUARANTEED 3 MONTHS
PL81 SOILED AMAZING 4/6
EY51 SHORT 4/6 U25 SHORT 8/-

BSR UAS AUTOCHANGERS, £6.15.0.

RED TRANSISTORS: 4/6 SPOT I.F., L.F. and Output up to 800 kc/a. (486-dozen). WHITE SPOT. R.F. and I.F. 2.5 Mc/s, 6/6 (89/- per dozen). XA103, 15/-; XA104, 17/6; XB104, 10/-; GET15, 25/-.

DIODES General purpose, famous make, 9d, GEX44 type, 3/9,

RECTIFIERS: For Chargers, selen-ium, full wave bridge, 12 volt 3-4 smps. 9/8, (Carr. 1/-.) 25 per doz. 250 v. 80 m.a., 5/-. RM, 66; RM2, 8/-; RM3, 9/-: RM4, 15/6; RM5, 21/-; 14A86, 17/-; 14A97, 23/-; 14A10, 25/-; 16RC1-1-61-, 7/9; 15RA1-1-16-1, 7/9; 18RH2-2-3-1, 14/-; 14RA1-2-8-2, 17/-; 14RA1-2-8-3. 20/-1-16-1, 7/9; 18RD2-2-17/-; 14RA1-2-8-3. 20/-

TURRET TUNERS

TURRET TUNERS

38 Mc. I.F. Standard Fainous Make with coils listed g7. Complete with PCF80 and PCC84 valves, boyed (carr. 3/-). Ditto complete except for 1 oscillator coil. 35/EXTERNAL I.T.V. CONVERTERS WITH INTERNAL POWER PACK. Finished in hammered gold. Very compact. Truming controls. Gain and Trimming controls. Listed £3/10 at £7.7.0. Our Price, carr. 2/6. £3/10

COLLARD CONQUEST CHANGERS £7.10.0. PM SPEAKERS Standard 3 ohms, ex-equipment, top makes,

performance guaranteed Sin. 8/-10in. 13/bin. 11/-

TV PROJECTION UNITS

Complete Standard Philips optical units with Mullard MW6-2 projection tube (untested) at a fraction of cost,

25 kV. LINE TRANSFORMERS In sealed cans including 3 EY51 valves, 45/-

CONNECTING WIRE

25 FT. P.V.C. Insul., excellent (5 coils, diff. colours, 4/8) 1/CRTs ECR30 (VCR139, 4), 15/- 5FP7, 19/ECR35 (VCR138), 9/-, VCR97, 12/6.
B9A (6/6 doz., 12/- 2 doz.). 8d.

BBC/ITA Aerials, famous make 9/6 Plugs into set, var. attenuator, listed 276. 14in. Table cabinets, mask glass 12/6.

RETURN POST VALVES

10% DISCOUNT SPECIAL OFFER TO PURCHASERS of any SIX VALVES marked in document Post 1 valve side 2011 1/2

NEW LOW PRICES **GUARANTEED 3 MONTHS** FREE TRANSIT INSURANCE. All valves are new or of fully guaranteed ex-Government or ex-equip-ment origin. Satisfaction or Money Back Guaran-tee on goods if returned unused within 14 days

in doze	48). Fost: 1	valve, 6d.; 2								ermined amane		care y o.
OZ4	5/6 6AT6	7/-16K6GT	6/6/7A7	10/6 12K8GT	12/- 50CD8G	16/- DF91	4/9 ECC82	6/6 EM34	8/6 N108	18/- T41	7/6 UCH81	
1A5GT		8/6 6K7		12/8 12Q7GT			8/3 ECC83	7/8 EM80	9/8 N352		12/8 UCL82	11/3
1A7GT	12/6 6B7	8/6 6K7G	2/3 7B6	9/6 12807		10/6 DH63	6/9 ECC84	8/9 EM81	9/3 P41	4/6 U14	8/- UCL83	13/6
	11/6 6B8G	3 6 6K7GT	5/- 7B7	7/3 128.17	5/6 54KU	8/9 DH76	6/- ECC85	8/3 EM84	9/9 P61	2/3 1118	8/6 UF41	8/8
1D5	9/6 6BA6	6/- 6K8G	6/- 7C5	7/6 128 57	5/6 618PT	11/- DH77	7/- ECF80	10/3 EM85	10/8 PABCE	011/- U22	6/9 UF42	7/9
1D6	9/9 6BE6	6/8 6K8GT		7/3 12SN7G2		8/- DK32	12/6 ECF82	9/9 EN31	16/- PCC84	7/9 U24	7/6 UF80	9/-
1H5GT	9/9 6BG6G		7/6 7E7	9/8 12 Y4	9/6 77	6/6 DK91		14/- EY51	PCC85	9/3 1 25	13/6 UF95	9/- 1
114	3/9 6BH6		12/6 7H7		14/9 78	7/8 DK92	8/8 ECH35	7/8 HMAT	L 9/- PCC88	19/- U26	12 - UF86	14/6
1LD5	3/6 6BJ6	6/- 6L6	9/9 7K7	8/- 19AQ5	7/6 80	6/8 DK96	8/3 ECH42		9/- PCC89	13/9 U31	8/3 UF89	7/3
1LN5	4/8 6BR7	10/8 6L6G		10/8 19BG6G		9/6 DL33	8/9 ECH81		6/8 PCF80	7/6 U33	13/- UL41	7/6
1N5GT	9/9 6BW6	-8/9 6L7	9/- 787	9/6 20DI	9/6 90AV	4/6 DL35	11/8 ECL80	8/3 EZ40	7/3 PCF82	9/a U35	8/9 UL44	12/6
1R5	6/9 6BW7		9/- 7V7	7/9 20F2	8/6 11727	10 6 DL82	9/6 ECL82		7/6 PCL82	9/3 U37	26/6 UL46	9/9
184		6/6 61.19	11/8 7Y4	7/6 201.1	9/6 185BT	16/- DL91	8 9 ECL83		6/9 PCL83	11/6 U43	9/- UL84	8/-
	8/9 6BX6		8/6 7Z4		11/6 723A	35/- DL92	6/6 EF22	12/- EZ81	7/8 PCL84	9/9 1/50	6/- UM80	9/6
185	6/- 6C4	3/6 6LD3			12/8 807 A	5/- DL94	7 6 EF36	3/3 GTIC	7/- PEN25	4/6 U52	5/6 UU6	12/6
1T4	4/9 6C5	5/8 GLD12	7/6 8D3				8/3 EF39	4/3 GZ32	8/9 PEN45	7/8 U76	6/- 007	9/6
2D21	4/8 6C6	4/3 6LD20			17/- 807 €	3/9 DL96		13/6 GZ34	12/6 PEN46	5/8 U78	6/- UUS	18/6
3A4	5/6 6C9	9/6 6N7			16/- 808	15/- EA50	9d. EF40			9/a U191	9/6 UY1N	11/-
3Q4			14/- 10C14	9/- 25 A6G	8/- 955	3/9 EABCS	0 7/6 EF41	8/9 GZ37	10/6 PL33		9/6 UY21	11/8
3Q5GT	8/9 6CH6	9/3 6P25	9/- 10F1	6/9 25L60	6/9 956	2/9 EAC91	4/9 EF42		30 9/6 PL36	12/- U281		
384	6/6 6D1	9d. 6P28		10/3 25L6GT		3/6 EAF42		R 2/- HL41D		14/6 U282	15/- UY41	6/6
3∀4	7/6 6D2	3/9 6Q7G	8/9 10L14	8/- 25 Y5G	9/- 5763	10/- EB34		JSA HVR2	7/6 PL81	10/8 U301	14/- UY85	7/-
5 R 4 G	11/- 6D3	11/6 6Q7GT	9/3 10LD3	8/3 25Z4G	8/- 9001	4/- EB41	7/-	2/6 KL35	7/9 PL82	7/9 U309	12/6 VR 150	
5U4G	5/6 6D6	4/9 6R7G	9/8 10LD12	8/9 25Z5	8/- 9003	4/- EB91	3/9 EF54	3/3 KT32	6/9 PL98	8/- U329	12/6	5/6
5V4G	9 9 6F1	6/9 6SA7	5/9 10P13	9/6 2526	9/- ATP4	2/9 EBC3	9/- EF80	5/9 KT33C	6/6 PL84	11/- U339	11/- W61M	11/-
5 Y 3 G	6/- 6F6G	6/3 6SG7	4/9 10P14	9/6 278U	16/- AZ31	9/- EBC33	5/- EF85	7/- KT36	9/- PX 25	16/- U403	9/6 W76	6/
5 Y3GT	8/6 6F6M	7/- 6SH7	4/6 101 18	8/- 30C1	7/8 B86	8/6 EBC41	8/6 EF96	11/- KT44	9/6 PY31	8/3 U404	6/6 W77	4/9
5Z4G	8/6 6F12	3/9 6837	6/- 12A6	5/3 3075	7/- 865	4/9 EBC81	7/9 EF89	8/- KT45	8/6 PY 32	11/- U801	17/- W81	5/9
5Z4GT	11/- 6F13	6/9 68K7	5/3 12 A H 7	6/9 30FL1	9/6 CB L31	23/3 EBF80		3/9 KT61	9/- PY80	7/- UABC8		12/8
6A7	11/- 6F14	9/6 68L7GT	6/6 12AH8	9/9 30 LI	7/9 CCH35	7/6 EBF89		4/9 KT63	6/6 PY81	7/- UAF42	9/- X63	9/6
6A8G	9/8 6F15	9/6 68N7GT	4/9 12AT6	7/9 30P4	12/6 CL33	13/- EBL31	14/- EF95	6/9 KT66	12/6 PY82	7/- UB41	8/- X65	11/-
6A8GT	13/6 6F16	8/9 6807	6/3 12AT7	6/- 30P12	8/- CY31	9/9 EBL31	16/- EK32	7/9 KT61	14/- PY83	8/- UBC41	8/3 X66	11/-
6AB8	8/3 6F33	6/9 6887	6/6 12AU7	6/8 30 P16	7/9 1363	1/6 EC52	3/9 EL32	4/8 KTW6	1 5/6 PZ30	12/- UBC81	10/→ X76M	9/6
6AC7	4/3 6H6	2/- 6U4GT			10/8 D77	3/9 EC90	3/6 EL33	9/- KTW6		12/6 UBF80	8/9 X78	14/8
6AG5	4/3 6J5	4/3 GU5Q	6/3 12BA6	8/- 35L6GT		6/6 EC91	4/6 EL35	11/6 KTZ63	5/- R19	12/6 UBF89	8/6 X79	16/6
6AG7	8/8 6J5G	2/9 6V6G	5/9 12BE6	8/9 35W4	6/9 DA30	12/6 ECC31	9/8 151.37	11/6 L63	2/9 8D6	9/- UBL21	14/6 Y 63	6/3
6AK5	6/9 6.15GT	3/9 6V6GT		12/- 35Z4GT	6/- DA90	2/6 ECC32	4/- EL38	12/6 LN152	8/6 SP6	3/9 UCC84		5/8
6AL5	3/9 636	4/- 6X2	9/- 12C8	6/8 35Z5GT	8/6 DAC32	9/9 ECC33	4/9 EL41	9/- LZ319	7/9 SP41	2/6 UCC85	8/- Z66	9/6
6AM5	4/6 6.17	7/9 6X4		12/6 42	7/6 DAF91	6/- ECC34	9/- EL42	9/6 MU14	8/- SP61	2/6 UCF80		3/9
6AM6	3/9 637G	5/3 6X5G	5/8 12J5GT		7/8 DAF96	8/3 ECC35	6/9 EL84	8/- N37	11/- SU25	15/- UCH21		5/9
6AQ5	6/- 6J7GT	7/9 6X5GT	6/8 12K7G7		9/6 DF33	9/9 ECC81	6/- EL91	4/9 N78		A4/6 UCH42		5/9
0240	07-1037131	MOUNT	0/0-12K/0/1	01-10000	arv. 171 00	0/0.20001	Ol. TITOL	310.0110	201- 170 0100			

TECHNICAL TRADING CO.

Post: 2 ibs. 1/6 4 ibs. 2/-, 7 ibs. 2/9, 15 ibs. 3/6 etc. No C.O.D. ALL ITEMS LESS 5% & POST FREE IN DOZENS. (Callers always welcome). LIST OF 1000 SNIPS 6d.

P.O. BOX 21 (W) 350-352 FRATTON ROAD, PORTSMOUTH

Multi-Purpose VALVE FILAMENT TESTER

Model VT41

- Pocket size
- Battery operated

CIVES INSTANT CHECK OF:

- * All TV and Radio Valves
- * All pilot lamps.
- * Circuit Continuity.
- * Built-in 7 and 9 pin valve straighteners.
- + Built-in Battery Test.

Finished in black hammer case with gold front panel.

Complete with 30/internal batteries and ready for

use.

P. & P. 2/6.



With this revolutionary instrument you can test all current Valves, Fuses, Continuity and other radio parts. All components tested are shown "good" or "faulty" on panel indicator.

From your local dealer or if in difficulty order direct:

EAGLE PRODUCTS (Dept. P.T.1) EAGLE WORKS, COPTIC ST., LONDON, W.C.1.

The Finest Tubes.

Completely Remanufactured as new

Complete New Gun Assembly -Aluminized New 😭 Base--New Screen New Getters Regraphited.

COMPLETELY NEW TUBES EXCEPT THE GLASS

ALL MAKES AND TYPES FROM STOCK 12" £5 19 0 14" £6 10 0 15"-17" £6 19 0

12 months **NEW** tube guarantee. C.W.O. or C.O.D. Carr. & Ins. 10/- (passenger) 20/- refunded on your old tube when returned in our container.

LAWSON TUBES 156 PICKERSLEIGH ROAD, MALVERN WORCS. MAL 3798

SERVICE SAME DAY

NEW! TESTED! **GUARANTEED!**

\$\ \begin{align*} \be

1D5 1H5GT		6L18 12/3 6P25 9/-	25Z4G 8/- 25Z6GT 9/6 30C1 8/-	EBC41 8/6 EBF80 8/- EBF89 8/9	EZ40 6/9 EZ41 7/6	PZ30 17/- SP61 3/6 T41 15/6
1N3GT	10/- 6/9	6Q7G 6/9 6Q7GT 9/6	30L1 8/- 35L6GT 10/-	EBL21 20/6 EC92 11/-	EZ80 6/3 EZ81 7/-	U25 12/- U26 12/-
184	9/-	6SL7GT 6/3	35Z4GT 6/-	ECC81 5/9	EZ81 7/- FW4/500 8/-	U26 12/- U50 7/6
185	5.9	6SN7GT 4/9	35Z5GT 8/6	ECC82 6/6	GZ32 9/-	U76 6 -
1T4 1U5	4.9	6U4GT 11/-	43 8/-	ECC83 7/-	KT33C 7/-	U78 6/-
3A5	6/6 10/6	6V6G 5/- 6V6GT 8/6	50CD6G 26/9 50L6GT 8/9	ECC84 8/9	KT41 14 6	UABC80 7/9
3Q4	8/6	6X4 5/-	AZ31 9/6	ECC85 8/3 ECF80 10/-	KT61 10/- KT63 6/6	UAF42 9/6 UBC41 7/9
384	6/9	6X5GT 5/6	B36 8/9	ECF82 10/-	KT71 8/6	UBF80 9/6
3V4	7/6	7B7 7/6	CL33 13/-	ECH21 20/6	MH4 6/-	UBF89 8/6
5U4G 5V4G	5/3	7C5 7/6	DAC32 10/-	ECH35 6 9	MU14 8/-	UBL21 20/6
5Y3GT	9/6 6/9	7C6 7/6	DAF91 5/9 DAF96 8/3	ECH42 8/9 ECH81 8/6	MX40 12/6 N18 8/6	UCC84 12/9 UCC85 8/-
5Z4G	9/6	7S7 9/9	DCC90 10/6	ECL80 8/-	PCC84 8/-	UCF80 14 -
6AL5	3/9	7Y4 7/-	DF33 10/-	ECL82 10/-	PCC89 12/-	UCH21 20/6
6AM5	5/-	10C1 14/8	DF91 4/9	EF39 4/6	PCF80 8/-	UCH42 9/-
6AM6 6AQ5	3/6 6 -	10C2 17/6 10F1 15/6	DF96 8/3 DH76 6/6	EF41 8/9	PCF82 9/3	UCH81 8/6
6AT6	7/3	10F1 15/6 12AH8 10/6	DH76 6/6 DH77 7/3	EF42 11/6 EF80 6/6	PCL82 9/3 PCL83 11/9	UCL82 11/6 UCL83 13/-
6BA6	6/-	12AT7 5/9	DK32 12/-	EF85 6/9	PCL84 8/-	UCL83 13/- UF41 8/9
6BE6	6/-	12AU6 7/6	DK40 14/-	EF86 10/6	PENA4 11/-	UF42 8/6
6BH6	5/9	12AU7 6/6	DK91 6/9	EF89 8/-	PEN36C 9/6	UF89 7/6
6BJ6 6BR7	5/9 10/-	12AX7 7/- 12BA6 8/-	DK92 8/6 DK96 8/3	EF91 3/6 EF92 4/6	PEN45 8/- PEN46 5/8	UL41 8/-
6BW6	10/-	12K7GT 5/6	DK96 8/3 DL33 9/-	EF92 4/6 EL33 10/-	PEN46 5/6 PL36 11/9	UL84 8/- UR1C 8/-
6BW7	6/6	12K8GT 11/6	DL35 10/6	EL38 21/6	PL38 14 6	UY21 14/-
6CD6G	22/6	12Q7GT 5/6	DL92 6/9	EL41 9/-	PL81 9/6	UY41 6/6
6F1 6F6G	14/6	12Z3 7/6	DL94 7/6	EL42 10/6	PL82 7/6	UY85 6/9
6F13	6/6 12/6	14S7 16/9 19AQ5 7/-	DL96 8/3 EABC80 7/-	EL84 7/- EM34 8/6	PL83 8/- PY32 12/-	VP4B 9/6 VP41 6/-
6F14	17/6	20F2 17/6	EAC91 4/6	EM80 9/-	PY80 7/6	W76 6/6
6K7G	3/9	20L1 17/6	EAF42 8/6	EM81 9/-	PY81 6/9	W77 4/6
6K7GT	6/-	25A6G 11/-	EB91 3/9	EM84 10/-	PY82 7/-	X76M 11/6
6 K 8G	6/9	25L6GT 9/-	EBC33 5/-	EY51 9/-	PY83 7/9	Z77 3/6

READERS RADIO

24, COLBERG PLACE, STAMFORD HILL, LONDON, N.16. STA. 4587 Post 6d. per valve extra.

Any Parcel Insured Against Damage in Transit 6d. extra.

Any C.O.D. Parcel 2/8 extra. JUST PUBLISHED

USING AN OSCILLOSCOPE

The Fastest Service

By D. W. Easterling 6/6 Postage 6d.

TELEVISION SERVICING Vol. 4, (Practical Servicing and Fault Finding.) By G. N. Patchett. 7/6. Postage 6d. TELEVISION ENGINEERS'
POCKET BOOK. By J. P. Hawker. 12/6. Postage 8d.

SHORT WAVE RECEIVERS FOR THE BEGINNER. A Data Pub 6/-. Postage 6d.

MODEL RADIO-CONTROL, By E. L. Safford. 21/-. Postage 1 A BEGINNER'S GUIDE TO TELE-VISION. By F. J. Camm. 7/6.

Postage 6d.

THE HOME ELECTRICIAN. By F. J. Camm. 12/6. Postage 8d.
GUIDE TO BROADCASTING STATIONS. Compiled by "WW". 3/6. Postage 6d.

BRIMAR VALVE AND TELETUBE MANUAL. No. 8. 6/-. Postage I/-. RADIO VALVE DATA. Compiled by "WW". 6th Ed. 5/-. Postage 9d. NEW 1960 CATALOGUE.

BRITAIN'S LARGEST STOCKISTS of British and American Technical Books

19-23 PRAED STREET, LONDON, W.2.

Phone: PADdington 4185. Open 6 days 9-6 p.m.

Letters to the Editor

The Editor does not necessarily agree with the opinions expressed by his correspondents.

SPECIAL NOTE: Will readers please note that we are unable to supply Service Sheets or Circuits of ex-Government apparatus, or of proprietary makes of commercial receivers. We regret that we are also unable to publish letters from readers seeking a source of supply of such apparatus.

TRENDS IN TV DESIGN

SIR,—There is one point I should like to make about a recent article and a letter in reply published in the December issue. Whilst it is true that the controls may be dispensed with—a fact which would probably lead to better reception and fewer trips to the serviceman—certain items are essential for ideal reception. Granted that if these are provided the customer will try and find a better setting, but why not fit them underneath the chassis, say, mounted on brackets or a strip of insulating material. All such variables should, in my opinion, be so placed, and then the serviceman could find the best setting, by using a proper television servicing instrument, and the customer could not get at them without taking the chassis out of the case, and I think this would be a suitable deterrent.—H. R. MALIN (S.E.1).

625 LINE DEFINITION

SIR.—I am fully sympathetic with Mr. Jenkins in his problem set out in the January issue. I, too, want to experiment and try and find an arrangement which I can adopt when (and if) the new definition starts up. Unfortunately, there are no transmissions on which one can experiment. I believe Band IV and V transmissions have taken place, which gave some an opportunity of trying out tuners, but why cannot the BBC or ITV give us some high definition pictures on the vacant Saturday morning period? I think that if the BBC can spare the transmitter for stereo experiments, they must surely be able to spare it for high definition transmissions which I think are very much more important, as stereo may come eventually but will not use two transmitters.—F. L. KERRISON (Ramsgate).

SYNC SEPARATION

SIR.— I recently had a fault which caused much comment and hours of fault finding, but which eventually turned out to be a simple matter to cure. I would like to pass on the hint in case other readers may be similarly placed. The trouble was poor frame hold. Line seemed to lock perfectly, but the frame would periodically slip, sometimes locking with a bar across the centre of the picture. The power supply was provided with improved smoothing, and everything was checked, even to the extent of replacing the valves and components in the clipper and oscillator stages, but still the trouble persisted. One night, whilst adjusting the

signal strength I noted that a reduction of signal caused the slip, but at the strongest position, the hold was best. This made me think that the sync separator might be at fault, and this was checked. To cut a long story short, it was finally found that the grid leak from the sync separator to earth was open-circuited. The wire end was detached *inside* the moulded component and could be pulled without coming adrift, but enabled the resistor to be rotated about the wire. Replacement of this cured the trouble.—R. Murray (Belfast).

CRITICAL LINE LOCK

SIR,—In "Your Problems Solved" in the February issue a reader described the fault of critical line hold with a shift to the right in a Cossor 946. Having cured this fault in a set recently I am in a position to give advice. If, after replacing the 12AU7, and the 6AB8, there is no cure I suggest the replacement of C47 which has a value of 0.002µF. This is a cathode bypass capacitor of the 12AU7 line multivibrator. In my particular set this capacitor varied with the temperature and caused lateral picture shift.—S. WITTON (Buckingham).

AN ACORN VALVE TV BOOSTER

SIR,—In your January issue you gave a constructional article on the above and in the list of parts there is a small slip. There are three condensers used in this and they are all 0.01 µF, but not 250 VW as given. They should, of course, be 250 VW.—F. TREEBY (Eastbourne).

LENGTHENING TUBE LIFE

SIR,—I was recently given, in all good faith, a "tip" which may eventually reach other viewers. I was told that by turning round my tube at monthly intervals, the scanning would come at a different place on the screen, and thereby give prolonged life to the tube. Surely, this is a fallacy. It might prevent a residual spot from appearing always in the same place and thus prevent a burn, but with modern tubes provided with an ion trap, I fail to see how rotation of the tube can have any effects whatsoever. It will, of course necessitate readjusting the scanning coil unit, and any magnets fitted to the tube.—K. L. PEARSON (Tiverton).

TV SCOPE

SIR,—I believe I have read somewhere that it is possible to use a television receiver as an oscilloscope. The idea is that the timebases are altered slightly and the modulation of the signal is removed, with the result that one can obtain a series of waveforms on the tube, not only of the signal with and without sync but also of the response curves of the tuned circuits. If this is practicable, I wonder if any reader can provide the necessary data.—E. W. GIRLING (Portsmouth).



Whilst we are always pleased to assist readers with their technical difficulties, we regret that we are unable to supply diagrams or provide instructions for modifying surplus equipment. We cannot supply alternative details for constructional articles which appear in these pages. WE CANNOT UNDERTAKE TO ANSWER QUERIES OVER THE TELEPHONE. The coupon from p. 380 must be attached to all Queries, and if a postal reply is required a stamped and addressed envelope must be enclosed.

FERGUSON 992

This set has been converted to ITA with the makers' own converter type "A". The BBC is perfect but I cannot get sound or vision on ITA. When a probe is placed on L2 of the converter heavy 'mush' results on sound and vision. There is no response whatever when tuning pedals are pressed. All valves have been checked by substitution. The gain control is in order but valve voltages are not stated on the service sheet. Is it possible that the oscillator is not working? When the switch on the converter is turned, usual loud clicks and flashes on the screen are evident. —F. Johnson (London S.W.6).

It would appear that the oscillator stage is not working although a defective aerial or aerial plug could give rise to similar symptoms. We mention this since the probe at L2 does promote "mush." The suspects are the 8.2k triode anode feed receiver, its 800pF decoupling capacitor and the grid components. Upon inspection it may be found that the 8.2k resistor is overheating owing to the capacitor having developed a short circuit.

PHILLIPS MODEL 1115U:15

I cannot receive either vision or sound. Could you please tell me where to look? The tube shows a raster—F. Mitchell (Rinon).

a raster.—E. Mitchell (Ripon).

The fault will be located on the front of the right side R.F. chassis. Check first the two EF80 valves on the front left side of this chassis and the components associated with them. See that the coil cans are properly fitted.

ENGLISH ELECTRIC TV63 3360M

I get a fairly good picture on this receiver, but only about three-quarter size. If I try to get it larger it goes out of focus. I have renewed the SU25 and the 185 BTA in the cage. I am unable to get a service sheet to help me to check H.T. voltages. If you can suggest the parts most likely at fault will you please state their positions in the set. Another thing that may have some bearing

on the fault is I get a light flick on the screen about 6in. from the top every few seconds—something like car interference, but much too slow for that.—W. Ayre (Kettering).

You should replace the metal rectifier situated in the centre of the lower pack chassis. Check the 185BT frame output valve on the front left side.

MURPHY V216C

There are striations on the left hand side of the picture; line output valve (20P4) appears to be glowing blue and the cathode is glowing red. I would be grateful if you could tell me if the CRM153 tube has an equivalent or if it could be replaced by any other make. If so, what modifications would be necessary.—S. Bryant (Weybridge, Surrey).

Although the striations are often due to a faulty 20P4 they may also be caused by a faulty 4.7k resistor which is wired across one half of the width control and is located on the adjacent tagstrip. There is no direct equivalent for the CRM153.

ULTRA VT917

The trouble began with a short between chassis and voltage adjustment. It blew the fuses and I have not been able to obtain EHT since. I have replaced U25, and all valves light up except U25. Sound is OK. Could you tell me the damage and what extent has been caused, and how to put this right.—G. K. Southwick (Brierley Hill, Staffs).

There is no reason why a short from the voltage adjustment to chassis should cause a loss of EHT. You must assume that this is a separate fault. First check the H.T. from the U801. If low, check U801 and its surge resistors, 100 ohms each. If the H.T. is in order check 20P4 and U329 valves on right side and all associated components. Check voltages: 20P4—pin 4, 125V, pin 8 10V, boosted H.T. 450V.

DEFIANT TR1252:TA

The tube is soft, and I am going to replace it with a new one, but could you tell me if it will take a larger tube? Will it take a turret tuner, or will it need one that runs off the mains, for converting to ITA Channel 8 and BBC Channel 5?—R. E. Perrett (Peterlee).

Although the CRM152a 15in, is strictly speaking a wide-angle tube, the deflection angle is only 67 deg., and the existing scanning circuits should be able to fill it. A duodecal base is required. A turret tuner can be used and the Cyldon U10L or Brayhead 10s (with "U" series valves) is recommended.

FERRANTI 14T3

The first problem is serious overheating of the line output valve PL81, which becomes almost red hot after a few minutes. When I remove anode cap of either PL81 or PY81 it cools immediately to normal. The EHT transformer had short to heater winding of EY51, but otherwise no faults, but I have ordered a new one.

Could you give me wiring details for transformer, also which one of two leads on the transformer tag board should go to PL81 and PY81? There is also a frame fault, causing foldover at bottom and loss of height; height control is at limit.—G. Callin (Stirlingshire, Scotland).

NEW! TAYLORMETER Model 127A

20,000 o.p.v. POCKET SIZE!

Performance equal to a high priced instrument OUTSTANDING FEATURES:

- ★ Sensitivity 20,000 o.p.v. D.C. 1,000 o.p.v. A.C.
- ★ 20 Ranges.
- ★ D.C. Current 50µA, to 1 Amp.
- ★ D.C. Volts 0.3 v. to 1,000 v. (25 kV by probe).
- ★ A.C. Volts 10 v. to 1,000 v.
- ★ 3 Resistance Ranges from 0-20 megohms (self-contained).
- ★ Meter 40µA 3¼" arc.
- ★ Accuracy D.C. 3%, A.C. 4%.
- **★** Dimensions 5¾" x 3¾" x 1¾".

Price: £10.0.0

Credit Sale Terms available 9 monthly instalments of £1.4.4d.

Complete with Instruction Manual and Interchangeable test prods and clips.


High quality leather case, if required, €1.12.0.

H.V. Probe for 25 kV £4.15.0. Write for full details and catalogue.



TAYLOR ELECTRICAL INSTRUMENTS LIMITED

MONTROSE AVENUE, SLOUGH, BUCKS.



Telephone: Slough 21381 Cables: Taylins, Slough.

Unrepeatable Offer

COSSOR 10" TUBE 108K - BRAND NEW

EQUIVALENT H.M.V. 3/16

Twelve months guarantee **NOT A RE-GUN**

- we have a few only

2l/- each

Plus 12/6 Post, Packing & Insurance

HARVERSON SURPLUS LIMITED

48 Beddington Lane **CROYDON. SURREY**

THOrnton Heath 2577

S YOUR TY TUBE DIMMING YOU CAN EXTEND THE LIFE OF THAT TUBE AND IMPROVE THE PICTURE



PRICE 30'=

Packago & Postage 2/6

NO SOLDERING NO WIRING

JUST PLUG IN IT'S AUTOMATIC

(Postal Orders.
C.W.O. C.O.D.)

One of the most common TV Tube faults is low emission, resulting in loss of brightness, contrast, definition and focus. The Sinclair Unit restores the cathode emission and corrects the above faults for a very low cost. Applicable to all sets operating off A.C. mains.

IMPORTANT, State make and model No. of set and tube in block capitals, please. If not satisfied money refunded if returned within 7 days.

ELECTRONICS SINCLAIR 33 BERWICK STREET, LONDON, W.I.

Phone: REGent 5520

New TV Tubes

RESCREENED NEW GUN C.R.T.S.
EXACT PLUG-IN REPLACEMENTS
CATHODES TRIPLE COATED
LATEST SILVER SCREEN FOR
BRILLIANCE

LARGE GETTERS FOR HIGH VACUUM FULLY GUARANTEED 12 MONTHS

We can supply replacements for-

Mullard, Mazda, Cathodeon, G.E.C., English Electric, Emiseone, Emitron.

12", 14"-£6/15/0

15", 16", 17"—£7

21", 24"-Extra

Carriage Free.

Trade Discount, 20 Weeks' Credit available,

Express Electronics

281 PARLIAMENTARY RD., GLASGOW, C.4
Telephone: BEL 4569 BRI 7296

VIDIO 'REBUILDS' COST LESS—BECAUSE THEY'RE BETTER!

TOP QUALITY and NEW GUN UNITS

'NEW ALUMINIA'- a special service

Right up to Vidio-high standards, all types of re-screened and aluminised tubes are available now—immediate free delivery.

ALL TUBES
GUARANTEED FOR ONE YEAR
Get full details NOW from

VIDIO



Replacements Ltd.
HALES STREET
DEPTFORD HIGH STREET
LONDON, S.E.8
Tel.: TID 4506

FIRST-CLASS TELEVISION and RADIO COURSES.

GET A CERTIFICATE!

After brief, intensely interesting study —undertaken at home in your spare time—YOU can secure your professional qualification or learn Servicing and Theory. Let us show you how!

FREE GUIDE-

The New Free Guide contains 132 pages of information of the greatest importance to those seeking such success compelling qualifications as A.M.Brit.1.R.E., City and Guilds Final Radio, P.M.G. Radio Amateurs' Exams, Gen. Cert. of Educ., London B.Sc. (Eng.), A. M.1.P.E., A.M.I.Mech.E., Draughtsmanship (all branches), etc., together with particulars of our remarkable Guarantee of

SUCCESS OR NO FEE

Write now for your copy of this invaluable publication. It may well prove to be the turning point in your

FOUNDED 1885 OVER

NATIONAL INSTITUTE OF ENGINEERING (Dept. 462), 148, HOLBORN, LONDON, E.C. J.

S. Africa: P.O. Box 8417, Jo'burg. Australia: P.O. Box 4570, Melbourne.

54 Gns. - ' 17'



A full specification 17in. Television Receiver to Spencer-West standards now available at your Dealers. Remarkable performance and priced at 54 Gns. only, complete.

For Leaflet apply to :-

SPENCER - WEST LTD. Quay Works, Great Yarmouth Norfolk

Phone: Great Yarmouth 4908/9 Grams: Spencer-West, Great Yarmouth

NEW VALVES!

Guaranteed Set Tested
24 HOUR SERVICE

1R5, 1S5, 1T4, 3S4, 3V4, DAF91, DF91, DK91, DK92, DL92, DL94, SET of 4, 21/6. DAF96, DF96, DK96, DL96, SET of 4, 27/6

100	The second	170			-
1D5	8/-	DL33	8/6	PCL82	8/9
1R5	6/3	DL35	10/6	PCL83	11 6
1S5	4/9	DL92	6/3	PENA4	
1T4	4/-	DL94	7/3	PEN360	
354	6/3	DL96	6/11	PL36	11/6
3V4	7/3	EBC41	7/11	PL38	146
5U4G	5/3	EBF80	8/2	PL81	9/-
5Y3GT	6/-	ECC81	5/6	PL82	7/6 7/6
5Z4G	9/6	ECC82	6/-	PL83	7/6
6K7G 6K8G	2/-	ECC83	6/6	PY32	11/-
6K.SCr	5/6	ECC84	8/3	PY80	7/-
6Q7G	6/3	ECC85	8/4	PY81	6/3
6SL7G7	Г 6-	ECF80	9/9	PY82	6/9
6BN7G		ECH35	6/9	PY83	7/3
6V6G	5/-	ECH42	8/6	U25	11/-
6V6GT 6X5GT	6/B	ECL80	7/9	U26	11/6
12K7GT	5	EF41 EF80	8/6	U52	5/3
12K8GT	11.6	EF85	5/-	UABC8	
12Q7G1	5/6	EF86	6/6	UAF42 UBC41	9/-
DET COT	9/-	EF89	10/3		7/9
35L6GT	5/6	EL 41	7/6	UBF80	8/6
35Z4GT AZ31	8/9	EL41 EL84	7/3 6/9	UCC84 UCC85	12.9
B36	8/6	EY51	8/6	UCF80	7/-
CL33	12/6	EY86	8/4		14/-
DAC32	9/9	EZ40		UCH42	7/9
DAF91	5/6	E240	6/9	UCH81 UCL82	8/-
DAF96	6/11	EZ41 EZ80	6/3	UCL83	10/6
DF33	9/9	EZ81	7/-	UF41	12 6
DF91	4 6	GZ32	9/-	UF42	8/3
DF96	6/11	KT63	8/6	UF89	7/6
DH77	676	MU14	7/9	UL41	76
DK32	12/-	PCC84	7/6	UL84	
DK91	63	PCC89	11/6	UY21	7/6 13/6
DK92	8/=	PCF80	7/6	UY85	6/9
DK96	6/11	PCF82	8/6	VP4B	9'6
Postage		er valve			arcel
Tirenten	ABRILL	st Damag	and ale	ansitba.	extra
	Office	O.D. Par	fint 3/0	exura.	
	CHICA	address	, no car	ners.	

GERALD BERNARD 90 CARR MANOR AVENUE, LEEDS 17

Check $1.8k\Omega$ resistor to pin 8 of the PL81. The heater winding of the EY51 could be hand wound with well-insulated wire, such as coaxial inner.

The L.O.T. should be numbered as follows: 6 to PL81 anode top cap; 5 to PY81 cathode top cap; 3 to scan coils, $0.5\mu\text{F}$ capacitor, $4.7\text{M}\Omega$ resistor (to pin 10 of CRT), $15\text{K}\Omega$ to $33\text{k}\Omega$ (height circuit); 2 to resistors to horizontal holds: 1 to $22k\Omega$ resistor to $4.7k\Omega$ and P181 control grid.

K.B. CONSOLE KF40:F

I bought this TV with an o/c filament in C.R. tube. I had it rebuilt and fitted it myself but picture is very dim. I improved it by altering all the slugs in the coils and managed to get a fairly good picture, but if I turn up the brightness to get a good picture, it expands and the screen goes blank. Also when set for a good picture and a brighter scene is set on screen, the screen goes blank and I have to turn the brightness down again to get a picture. I have to keep on doing this during a programme, and also the focus is not very good.-E. Brookes (Castle Cary, Som).

You should replace the R12 (EHT rectifier) valve which is wired on the top of the line output transformer, which is situated inside the left side screened section.

The R12 (EY51) is soldered into position, and this soldering must be carefully done. No sharp ends or edges of solder must be left and the connecting wires must be kept short and direct.

H.M.V. 1807A

The fault is as follows, most of the time the picture is perfect, but suddenly the picture will go, leaving a blank screen but for a small amount of fluorescent light around the edge of the screen. This light is fluctuating as though it was rolling downwards. If I turn the brightness up, all signs of life leave the screen, and on turning brightness down as far as it will go, bright bands appear which roll downwards. They are quite bright.—J. Redmond (Blackheath, S.E.3).

The fault could be due to a heater-cathode short in the tube or perhaps in the video amplifier 277. It is always, however, good practice to replace the B36 valve, which often gives rise to misleading

symptoms.

PHILLIPS PROJECTION TG 1800 A:15

The picture has collapsed to a thin line across the screen. I cannot get height by adjusting the height or frame hold controls. What valve or component do you advise checking or replacing in the frame section? I have no service sheet for this receiver.—L. Blackburn (Oldham).

The first component we would advise you to check is the frame blocking oscillator transformer. This is a small black component with four tags, secured by two screws under the rear centre of the chassis. Check the continuity of each pair of tags: normally, one winding will be found open circuited. The thin line should not be observed on the screen unless the protection circuit is inoperative or the frame scanning coils are disconnected or defective. We presume, therefore, you have observed the line on the face of the actual tube.

MARCONIPHONE VT53DA

There are two distinct pictures with a black band down the middle.-F. Ellis (Criccieth, N.

You should change the B36 valve and check the 330k resistor situated on the small tag panel near the KT36 valve base. This resistor is connected to the horizontal hold control at one end, to the line blocking oscillator transformer at the other. Colours-orange, orange, yellow. You may find a 390k fitted (orange, white, yellow).

MURPHY 12 in. V118

The picture on the above set is good but when switching on with full volume the sound is very faint. After about 10 minutes it gradually becomes louder, it reaches maximum volume, which is quite loud, and then remains. One way to obtain full volume when switching on is to adjust what must be the oscillator screw, which stands proud through the frame on the right hand side of the set when viewed from the back. This unfortunately has the opposite effect because while getting full volume at the start it gradually gets fainter, until after about ten minutes again it is necessary to readjust the oscillator to obtain audible sound.-K. E. Frost (Walton-on-Thames).

Your fault is frequency drift in the local oscillator and we suggest you first try replacing the local oscillator valve, which is the 6F12 nearest to the oscillator tuner, and if not successful proceed to check by substitution the condensers and resistors

in the associated circuit.

FERRANTI 17K3

When the picture is set, as I think, correctly there are about 12 vertical white bars through which the picture can be seen down the left-hand side. If I move the width control I can remove these, but then the picture is mis-shapen. Another fault is the top 3in, of the screen are elongated, giving an egg-like appearance to circular objects. I have replaced ECL80, PL81, PY81, but can see no visible improvement in either the height or width faults .- G. Metcalf (Mixenden, Halifax).

You should check the 6.8k resistor across the linearity coil and the 2.7k associated with the width coil. Check the setting of the vertical linearity control, the value of the 2.2M grid leak resistor of the ECL80, and the resistors associated with the

linearity control.

PYE V4

For the last two years I have been feeding the heater of the tube, which was weak, or appeared so, with a 6V transformer. There is a fair picture but it is grey or blue, and if I advance the bril-liance up too far the picture goes negative. Also if I increase the heater voltage to eight, after ten minutes the picture gradually shows only the whiteness till finally it disappears altogether, but on first giving it 8V it is a fairly good picture. I have to hand a Brimar tube type C14BM. Can I use this instead of the MW36-24? The only difference I can see myself is that the 36-24 is a tetrode and the C14BM a triode, in which case the screen pin would not be in use.—R. A. Demin (Ramsgate).

Two other difficulties that we can foresee are focussing and the ion trap. A triode tube needs a greater focusing field, but since the V4 magnet is nearly always set at its minimum it should be able to cope. The ion trap will probably end up in the bakelite tube base, where its function will be that of coarse picture positioning.

KB MV100

This set is approximately $3\frac{1}{2}$ years old and has just started to give me trouble. The picture broke up, giving poor linearity. The set now shows a \(\frac{1}{2} \) in. white line across the centre of the screen. I have replaced valves 6BW6 and 12AU7 with no effect, and checked PCCP4 and PFC82, which have been reported OK. The only exception being that the emission on PFC82 is down a bit. — G. Mason (Chesterfield).

You will have to check the 6BW6 valve base voltages, ensuring that H.T. is present at the anode and screen (if absent at anode only, suspect frame output transformer). Check the voltage at the cathode. The H.T. should be about 200V or more, cathode about 15V. Then check 6SN7GT as the blocking oscillator transformer may be o.c., resulting in no voltage being present at the triode anode.

FERGUSON 988T

The above set is for five channels, London, Holme Moss, Kirk O' Shotts, Wenvoe, and Sutton Coldfield. It is in perfect order and I am thinking of using it in the N.E. of England (Pontop Pike). Would I have any difficulty in tuning in the set to that station?—W. T. Elwell (Sutton Coldfield).

There are only three adjustments to make. First unscrew the rotary capacitor in the rear right side square can (only a little), using a plastic tool, until Channel 5 sound is heard. Then adjust the two brass threads on the rear edge for optimum vision and sound. Retrim the oscillator capacitor for optimum sound and freedom from sound and vision. Make no other adjustments.

STRAD 12in. TA1414

I would like some help regarding foldover on my TV set which has a cathode ray tube 14KP4A. The picture is about 2in. in depth with foldover at the top. There is a continuous plopping sound from inside the tube. The valves have been tested and found to be satisfactory. I have changed the height control. The line whistle is audible.—T. Porter (Southport, Lancs).

We would suggest that you check the 6AB8 (ECL80) frame output valve and the capacitors associated with it, including the 100µF 12V cathode decoupler. If the noise described from "inside the ube" could be more accurately described as coming from the scanning coils, the frame coils may well be at fault.

PORTADYNE T237

Can you please oblige me with details on how to set up the above set for service?—A. Moxoy (London E.3),

Setting up is quite simple and a rough outline is as follows: Switch on and allow 4-5 minutes to warm up. Advance brilliance with aerial plug removed to show a blank raster. Reduce brilliance just enough to fade this out. Replace aerial plug, set to desired channel and advance volume and set

fine tuner for maximum sound. Advance contrast half-way. Advance sensitivity to show modulation on the screen. Lock with frame hold and line hold. Adjust height and width as required.

ULTRA Y84NF

When switching on the set all I get is a horizontal line across the tube face about ½in. wide. The sound is still very good. Please can you help me to locate the trouble.—W. Burrell (King's Lynn, Norfolk).

Check the 6K25 and UL46 on the front right side of the chassis. If these valves are in order, check the wire-wound anode resistor of the UL46. This has a resistance of 3K and no H.T. will reach the anode pin of the UL46 if it is open circuit.

DECCA DM14

After switching on the set a bright, defocused raster appears, unaffected by the brilliance control. After about 10 minutes a normal picture appears. Sometimes after switching on there is a very, very faint picture, but low brilliance. The picture will jump back to normal itself, or by switching the set off and on again. I have replaced the PL81 and H.T. smoothing condenser with no results. When fault is on H.T. is 180 volts, when picture is normal H.T. is 205 volts. The sound is OK all the time. Am I right in thinking C.R. tube is faulty?—R. G. Dunn (Sutton Coldfield).

You describe two distinct faults. One, a bright defocused raster indicates a tube fault, probably a heater-cathode short, which occurs intermittently. The faint picture could be due to a partially shorted heater in the tube, but the fact that the H.T. falls to 180V at the same time seems to point to a different cause, such as variation in the mains supply yoltage. Both effects could be due to a defective on-off brilliance control and we would suggest you replace this item first $(250 \mathrm{K}\Omega)$ with D.P. switch).

CATHODE FOLLOWER VOLTMETER

(Continued from page 361)

The same process has been carried out for another set of conditions and together with true error curves has been plotted in Fig. 5. The true and approximate curves agree within about ½V over the effective range on the meter.

These results show incidentally that, providing the H.T. can supply 5mA, this high consumption meter can be used for serious work in conjunction with a cathode follower whereas it would be almost useless when used directly.

When sufficient heater power is available, two in parallel will be advantageous as the effective value of ra is then halved (but μ is unchanged).

QUERIES COUPON

This coupon is available until APRIL 22nd, 1960, and must accompany all Queries sent in accord with the notice on page 376.

PRACTICAL TELEVISION, APRIL 1960.

LASKY'S RADIO

ASKYS RECORD VALUE!

12-channel TURRET TUNER

MAKER'S SURPLUS COMPONENT BARGAINS

Frame Output Transformer 6/6
Frame or line block osc.
Transformer 4/6
Focus Magnets Ferrox-core 19/6
P.M. Focus Magnets iron
Cored 19/6
Duomag Focalisers 22/6

300 m/a Smoothing Chokes 10/6 STANDARD 35 mm.

Line Output Transformers
6.9 kV. E.H.T. and 6.3 v.
winding, Ferrox-cube...... 17/6
Scanning Coils. Low imp.
line and frame........ 7/6

 Without Vernier
 12/6


 With Vernier
 17/6

 200 m/a Smoothing Chokes
 7/6

Complete with PCCb4 and PCF80 valves, I.F. 33-38 Mc/s. Complete with coils for five Band I channels and channels 8, 9, 10. Band III. New and unused.

TO-DAY'S VALUE OVER £7

LASKY'S PRICE
Post Free
39/6



SEND FOR OUR NEW COMPONENTS CATALOGUE

OVER 100 ILLUSTRATED PAGES, SIZE 8 x 5½in...

Never before has such a comprehensive and useful components catalogue been made available to the home constructor, and our prices will save you pounds! Price 2/- post 6d.

Our latest 12 page BARGAIN BULLETIN free with every copy, or separately price 6d, post free.

CO-AXIAL CABLE, 80 ohms impedance, 9d. per yard. 12 yards or more, 7id. per yard. Post extra.

20.000 VALVES in stock including new and manufacturers' surplus, also imported Valves. Send for our new list and save money. Large stocks of TRANSISTORS.

C.R. TUBES

NEW, UNUSED

& GUARANTEED

16in. Metal Cone, famous make, Type T901/B. 6 volt. .3 amp. heater, ion trap, 12-14 kV. E.H.T., wide angle, standard 38 mm. neck. LIST £16.

LASKY'S PRICE Carr. & Insur. 21/-.
Masks. Anti-Corona, Bases and Ion Traps available.

FERRANTI 9in.. T9/3, 4 v. heater. triode. octal base, standard deflection. LIST £9. LASKY'S PRICE 50/-

FERRANTI 12in., T12/44 and T12/54, LIST £12.

LASKY'S PRICE 84/-

FERRANTI 17in, type TR17/10, 6.3 v., .3 amp. heater.
LASKYS PRICE **£7.19.6**Carr. & Insur. 12/6, **£7.19.6**

RE-GUNNED C.R. TUBES
14 in. £6.10.0 ... Carr. 12/6.
17 in. £6.19.6. ... Carr. 21/-,
21 in. £7.19.6 ... Carr. 25/-,

LASKY'S (HARROW ROAD) LTD.

Open All Day Saturday. Early Closing, Thurs. Mail Orders to Dept. P.T., Edgibare Road, 42, TOTTENHAM COURT ROAD, W.1. 207, EDGWARE ROAD, LONDON, W.2. Telephone: MUSeum 2805.

REGUNNED TV TUBES

Supplied from stock and despatched by British Railways, same day. COMPLETE NEW MULLARD or SUPERIOR ELECTRON GUNS fitted in every tube, and fully guaranteed for 12 MONTHS FROM DATE OF INSTALLATION.

Mullard AW AND MW types available.

MazdaMullard 12 in. £5.0.0 £5.0.0 14 in. £5.0.0 £5.0.0 £6.0.0 15 in. £6.0.0 £6.0.0 17 in. 21 in. £8.0.0 £8.0.0 Carriage 5/- extra.

Other types available; Brimar, E.E., G.E.C.etc. C.W.O. to:—

CLARKSONS

(Distributors)

120 Commercial Road, LEEDS 5

Phone: Leeds 56916



Under the ELECTROVAC process at our fully equipped factory of over 6,000 sq. ft., all tubes are opened, ALL expendable parts removed, a Brand New Electron Gun fitted and a vacuum produced to give a performance and life AS NEW. Progressive picture and vacuum tests over five days ensure the utmost reliability in service. Each tube carries an unconditional Twelve Months' Guarantee. The following are prices for the most widely used types, ex stock:

12" Mullard, Mazda, Ferranti, Emitron Cathodeon, G.E.C., Cossor Types 46.6.0 46.6.0 46.6.0 47.7.0 47.7.0 47.7.0 47.7.0 47.7.0 47.7.0 47.7.0 47.7.0 47.7.0 47.7.0 47.7.0 47.7.0 47.7.0 47.7.0 47.7.0 47.7.0 47.7.0 47.7.0 47.7.0 47.7.0 47.7.0 47.7.0 47.7.0 47.7.0 47.7.0 47.7.0 47.7.0 47.7.0 47.7.0 47.7.0 47.7.0 47.7.0 47.7.0 47.7.0 47.7.0 47.7.0 47.7.0 47.7.0 47.7.0 47.7.0 47.7.0 47.7.0 47.7.0 47.7.0 47.7.0 47.7.0 47.7.0 47.7.0 47.7.0 47.7.0 47.7.0 47.7.0 47.7.0 47.7.0 47.7.0 47.7.0 47.7.0 47.7.0 47.7.0 47.7.0 47.7.0 47.7.0 47.7.0 47.7.0 47.7.0 47.7.0 47.7.0 47.7.0 47.7.0 47.7.0 47.7.0 47.7.0 47.7.0 47.7.0 47.7.0 47.7.0 47.7.0 47.7.0 47.7.0 47.7.0 47.7.0 47.7.0 47.7.0 47.7.0 47.7.0 47.7.0 47.7.0 47.7.0 47.7.0 47.7.0 47.7.0 47.7.0 47.7.0 47.7.0 47.7.0 47.7.0 47.7.0 47.7.0 47.7.0 47.7.0 47.7.0 47.7.0 47.7.0 47.7.0 47.7.0 47.7.0 47.7.0 47.7.0 47.7.0 47.7.0 47.7.0 47.7.0 47.7.0 47.7.0 47.7.0 47.7.0 47.7.0 47.7.0 47.7.0 47.7.0 47.7.0 47.7.0 47.7.0 47.7.0 47.7.0 47.7.0 47.7.0 47.7.0 47.7.0 47.7.0 47.7.0 47.7.0 47.7.0 47.7.0 47.7.0 47.7.0 47.7.0 47.7.0 47.7.0 47.7.0 47.7.0 47.7.0 47.7.0 47.7.0 47.7.0 47.7.0 47.7.0 47.7.0 47.7.0 47.7.0 47.7.0 47.7.0 47.7.0 47.7.0 47.7.0 47.7.0 47.7.0 47.7.0 47.7.0 47.7.0 47.7.0 47.7.0 47.7.0 47.7.0 47.7.0 47.7.0 47.7.0 47.7.0 47.7.0 47.7.0 47.7.0 47.7.0 47.7.0 47.7.0 47.7.0 47.7.0 47.7.0 47.7.0 47.7.0 47.7.0 47.7.0 47.7.0 47.7.0 47.7.0 47.7.0 47.7.0 47.7.0 47.7.0 47.7.0 47.7.0 47.7.0 47.7.0 47.7.0 47.7.0 47.7.0 47.7.0 47.7.0 47.7.0 47.7.0 47.7.0 47.7.0 47.7.0 47.7.0 47.7.0 47.7.0 47.7.0 47.7.0 47.7.0 47.7.0 47.7.0 47.7.0 47.7.0 47.7.0 47.7.0 47.7.0 47.7.0 47.7.0 47.7.0 47.7.0 47.7.0 47.7.0 47.7.0 47.7.0 47.7.0 47.7.0 47.7.0 47.7.0 47.7.0 47.7.0 47.7.0 47.7.0 47.7.0 47.7.0 47.7.0 47.7.0 47.7.0 47.7.0 47.7.0 47.7.0 47.7.0 47.7.0 47.7.0 47.7.0 47.7.0 47.7.0 47.7.0 47.7.0 47.7.0 47.7.0 47.7.0 47.7.0 47.7.0 47.7.0 47.7.0 47.7.0 47.7.0 47.7.0 47.7.0 47.7.0 47.7.0 47.7.0 47.7.0 47.7.0 47.7.0 47.7.0 47.7.0 47.7.0 47.7.0 47.7.0 47.7.0 47.7.0 47.7.0 47.7.0 47.7.0 47.7.0 47.7.0 47.7.0 47.7.0 47.7.0 47

Plus carriage, packing and insurance 10/-, refundable in fullon receipt of old tube in our carton supplied. Cash with order. Regret no C.O.D.

ELECTROVAC MANUFACTURING CO. LTD (Dept. P.T.14) Chapel Works, Sunnyside Road, Chesham Bur

HOLIDAY ACCOMMODATION

LOOKING for a lazy holiday? Try RECULVER LODGE (PT), Beltinge, Kent

SETS & COMPONENTS

H.M.V. 151N., English Electric 15in., Ultra, etc., Televisions not working, originally £175 each, £5/10/-TOMLINS, 127, Brockley Rise, Forest Hill, S.E.23.

TV TUBES. Factory rebuilt. Top quality with brand new gun assembly. 12 months' guarantee. 12 inch. £5/17/6; 14, 15, 16, 17 inch. £6/10/0, carriage 12/6. R. HAINSWORTH (Dept. C2), 31 Airedale College Mount, Undercliffe, Bradford 3, Yorks.

AERIALS AT TRADE PRICES
For Example DOUBLE FIVE ARRAY
COSTS ONLY 60.
Band III Self-contained Pre-Amplifiers
Only 23.15.0. Band III Converters. 100.
Turet Tuners, 94. Complete Rebuilt T.V.
Tubes from 25. Revacuumed ones, All Sizes,
22.10.0. All Tubes are Guaranteed,
Super Low-loss Coaxial Cable, 1/1 vd.
Standard, 64. yd. Diplexers, 8/8 each.
S.A.E. FOR FULL LISTS.
G. A. STRANGE, Broadfield, North
Wraxall, Nr. Chippenham, Wilts.
Tel.: Marshfield 236.

SELLING UP. Must clear. 17 inch TVs, Test Gear and S. Sheets, Chassis, Cabinets, Components, Valves. Tuners, etc. Your Price Bargains. A. PHILLIPS, 8 Fettes House. N.W.8. PRI 7085. Evenings, Sundays.

MULLARD TUBES, reclaimed, 6 months' guarantee, 9in., 30/-, 12-14in., 59/6, 17in., 79/6, All picture tested. FTTTED FREE. Picture shown to callers. Other makes, types, cheap. Salvaged spares for modern and obsolete sets. Prices from: LOT 17/6, FOT 7/6, Osc. Tr. 6/-., Mains Tr. 10/-, Valves: 1,000 types in stock. EF91. EB91, 615, 2/6. EF80, 10F1, UF42, 3/6. Save money. Send a S.A.E. with enquiries or for free list. "ST. JOHN'S RADIO," 156 St. John's Hill, S.W.11. (BAT9838). reclaimed 6 S.W.11. (BAT9838).

17 INCH tubes £5, new guns. all sizes available, guaranteed. STAR TUBES, Brief Street, Bolton.

RECLAIMED VALVES, tested and perfect. Huge stocks. Any type. price 5/-, plus 6d. postage each; delivery by return. LEWIS. 57. Chalford Walk, Woodford Green,

RENFREW **ELECTRONICS** ANDERSON DR., RENFREW **REN 2642**

YOUR GUARANTEE TO CHEAPER VIEWING

17" Mazda Tube with new
American Gun-mount £7/15/-
14" Mazda Tube with new
American Gun-mount £6/10/-
17" Mullard Tube with new
American Gun-mount £7/15/
14" Mullard Tube with new
American Gun-mount £6/10/-
One Year's Guarantee. Cash with
Order. 7s. 6d. allowed on old tube
returned in carton supplied.
Dealers' Inquiries Invited.
Less than 1 per cent, returns.

RATES: 4- per line or part thereof, average five words to line, minimum 2 lines. Box No. 1/- extra. Advertisements must be prepaid and addressed to Advertisement Manager, "Practical Television." Tower House, Southampton St., Strand, London, W.C.2.

NEW TUBES

	2 Years' Guarantee	
14 in. Type M.W	£10.10.0	£8. 0.0
17 in. Type M.W	£12. 0.0	£9. 0.0
17 in. Type C.R.M	£13.10.0	£10.0.0
and Equivs.	Carriage	5s.

12 in. NEW I year Guarantee tubes ONLY £5.19.6 LINE OUTPUT TRANSFORMERS

Direct Replacements for 500 sets. Compare these prices (add 2s. 6d. post):

Pye. LV30, 16T, CS17, etc	50/
18T, V4, etc., LV21, Luxury 17	60/-
Cossor. 930, 931, 933, 934, etc	60/-
Baird. T29, T163	53/-
T164, T167, T172, 2014, 1712	60/-
Ferguson, 990T to 997T; 103T to	
145T, 203T to 246T	66/6
Ekco. TS46 ; TS113-114 ; T161, 164;	
T222, 231; TSC311, etc., etc	55/-
Invicta. T108 to T110	52/-
TI01 to TI04; TI14 to TI26;	
TI33 to TI42	60/-
Bush. TV 11A, B; 12A, B; TVF 12A,	
TUG 12A, B; TRG12A, B	45/-
TV12AM; TV22, 24; TRG24,	
TUG24	60/-
G.E.C. and H.M.V. mostly 55/- to	

WESTWAY RADIO

5 Westward Way, Harrow, Middlesex,

TELEVISION TUBES

NEW TV TUBES. TWELVE Months' Guarantee

					£.s.d.
12" MW	31-74	 			6. 0.0
14" MW			4007	***	7. 0.0
17" MW	43-64	 			8. 0.0
17" MW	43-69	 ***		200	8. 0.0
Carriage		 		***	10/-

FULLY Rebuilt TV Tubes TWELVE Months' Guarantee

			£.s.d.
12" MW 31-74 CRM 123	* * * *	***	5. 0.0
14" MW 36-24 CRM 141			5.10.0
14" AW 36-21 CRM 142			5.15.0
17" MW 43-64 CRM 171	112		6.10.0
17" MW 43-69 CRM 172			6.15.0
17" MW 43-80 CRM 173			6.15.0
21" MW 53-20 CRM 211			8.15.0
21" MW 53-80 CRM 212			8.15.0
15" CRM 152 CRM 153			6.10.0
Carriage p	aid		

CATHODE RAY TUBE SERVICE

35 Broomwood Road, St. Paul's Cray, Orpington 21285 Battersea 6859

SETS & COMPONENTS (continued)

TV TUBES

New: M.W. 36-24 £7/17/6. M.W. 43-64 £8/17/6.

M.W. 43-64 £8/17/6.
Re-gunned and re-screened:
14in. Mullard £6/5/-.
17in. Mullard £6/15/-.
All tubes guaranteed for one year.
Carriage and insurance 10/-. Orders
despatched by Passenger train.
KIRKGATE RADIO
82 Kirkgate, Huddersfield. Tel.: 9601.

CALLING 9in. Television owners. Brand new factory fresh. 9in. Ferranti Tubes, originally £14/10/-, will replace Mazda, Brimar, G.E.C. etc. £4/10/- each. 6 months' guarantee. TOMLINS. 127, Brockley Rise. Forest Hill, S.E.23.

VALVES from 1/6. All guaranteed. Radio. T/V Components. List₈ 3d. HAMILTON RADIO (T), 237, Sedles-combe Rd. N., Hastings.

12 INCH TVs, £2/10/-; 9in., £2/5/-, complete. Carr. Paid. COOPER'S, 53 Church Road, Birmingham 13.

TV TUBES from stock. 17in. new gun. £4/15/-, new gun and rescreened. £5/15/-. 12 months? guarantee. TV ELECTRIC & CYCLE CO., 1 High Street, Chalvey, Slough, Bucks. Tel.: Slough 2160 Slough 21860.

REBUILT TV TUBES

FULLY GUARANTEED 12 MONTHS

ALL MAKES - 12" to 21"

BLANE & MARTIN ELECTRONICS SANDOWN LANE LIVERPOOL

Details on request.

Tel. SEF. 3428

BRAYHEAD TURRET TUNERS for any area. Will convert over 600 models. Complete with booklet and fitting instructions. State set and model No. when ordering. Carriage paid. 10 m/c models 95/-, 16 m/c and 35 m/c. 120/-, C.W.O. or C.O.D. DURHAM SUPPLIES. 175 Durham Road, Bradford 8, Yorkshire.

TELEVISION TUBES! Rebuilt. new guns, 12 months' guarantee, 12/14 in., 70/-, 17in., 78/6. Quantity discounts 3 Park Avenue, New Barnet, BAR3185.

T/V SPARES LARGESTRANGEOFNEW AND USED SPARES

Line Outbuts our Speciality. Used from £1, New from 45/-, Also breaking hundreds of T/Vs for Spares, All Coils. Transformers, Chassis. Valves. etc. No Lists, Send S.A.E. and State Requirements for Immediate Quote.

VALVE KITS. A complete Kit for YOUR set (one of each type) from 50/-. Quote Model Number for exact price.

T/V BARGAINS. Reconditioned All-channel Models at New Low Prices, 14inch from 22 gns., 17inch from 29 gns. Fully guaranteed. Terms available.

T.C.S. LTD., 112 Camberwell Road, S.E.S. Phone RODney 7917

SETS & COMPONENTS (continued)

C. EDWARDS

1070 HARROW ROAD LONDON, N.W.10. LADBROKE 1734

Offers
S/H TV in
First-class
Condition.
12in. £5. 0.0.
14in. £7.10.0.
17in. £15. 0.0.
(all 5 channel)
+15/- carriage.
G u ar an te ed
tubes, all sizes,
12° 30/-, 14° £3,
17° £4.



in stock: PYE, FERGUSON, EKCO

CASH ONLY. 15/- Carriage.

Trade Enquiries Welcome.

AERIAL "GEN" in the January issue. We have the "pukka" materials. Band III folded dipole, fitted insulator. 8/-; elements 1/8 exch. post 1/6. Stacked arrs; element kits, July issue, still available, 30/-, S.A.E. price list. AERIAL SUPPLY, 165 Beoley Road, Redditch, Worcs.

SALVAGED VALVES

All at 2/6 each

	TATE INC DIO CO	acii.
EF91	U31	10F1
DH77	6F1	B36
Z77	6F13	KT33C
EB91	6P25	EF50
	6P28 -	& Many Other

Minimum Order fl. S.A.E. for List. All Valves Tested on Mullard High Speed Valve Tester. C.W.O. to—

ARION TELEVISION, 4 Maxted Rd., S.E.15

T.V. TUBES, factory rebuilt (regunned), fully guaranteed, 14in. £4, 17in. £5, p. and p. 10/-. 24, Bristol Rd., Brighton.

LONDON TELEVISION

OFFER THE FOLLOWING BARGAINS. RIGIDLY TESTED EXEQUIPMENT TELEVISION VALVES. Individually Boxed. 3/- to 7/6 each.

WIDE ANGLE SCANNING TELE-VISION CHASSIS, Complete less valves. 30/- each. Most makes in stock.

TELEVISION COMPONENTS at Bargain prices. Please write for your individual requirements. Carriage extra.

The undermentioned Televisions for Personal Callers Only.

14in. TELEVISIONS. Working, £4.0.0 to £8.0.0. 17in. TELEVISIONS. £9.0.0 to £14.0.0. Trade enquiries invited.

4, HENDERSON RD., EASTNEY, PORTSMOUTH.

FOR SALE

VALVE CARTONS at keen prices. Send 1/- for sample and list. J. & A. BOXMAKERS, 75a, Godwin St., Bradford, 1.

SATISFACTION ASSURED. — 12in. Televisions, £9/10/-; 14in. £16; 17in. £19/10/-. Write for quotation, stating requirements. We guarantee satisfaction. TOMLINS, 127, Brockley Rise, Forest Hill, S.E.23.

FOR SALE (continued)

ASTOUNDING VALUE.—9in. Televisions. 45/-; 12in. Televisions. 70/-; 14in. £9/10/-; 15in. £5/10/-; 17in. £14. Complete but not guaranteed working; as received in part exchange. TOMLINS. 127. Brockley Rise, Forest Hill. London, S.E.23. All famous makes available; carriage 7/6.

SERVICE SHEETS; also Current and Obsolete Valves for sale. JOHN GILBERT RADIO 20. Extension, Shepherds Bush Market London, W.12. (Phone: SHE 3052.)

MAKING YOUR OWN TELESCOPES, Enlargers, Projectors, Viewers, Microscopes, Episcopes, etc.. then our booklets "How to Use Ex-Gov. Lenses and Prisms." Nos. 1 and 2, 2/8 ea., will show you easily and quickly how to achieve the finest possible results at lowest possible cost. The most comprehensive lists of optical and scientific equipment in the British Isles is free for s.a.e. H. W. ENGLISH. Rayleigh Rd., Hutton. Brentwood. Essex.

1,000 TELEVISIONS, all makes, from £3 working, 10/- not. Callers only, 9 till 6, including Sats. 39. White-horse Lane, Stepney, London.

100 BAYS of brand new adjustable steel Shelving, 72in. high x 34in. wide x 12in. deep. stove enamelled dark green; sent unassembled, 6-shelf bay, £3/15/-; sample delivery free; quantity discounts. N. C. BROWN LTD., Eagle Steelworks, Heywood, Lancs. (Tel.: 69018.)

TELEVISIONS. 12in., 14in., 17in. and Projections. Require attention, from £3. In working order—12in. BBC from £7. 14in. BBC/ITA with regunned CRT from £18. 17in. from £25.

Send for Lists. Carriage Paid.

CADMAN'S Service Department, Bryan St., Hanley, Stoke-on-Trent.

WANTED

NEW VALVES WANTED. — EY51. ECL80, PCC84, PCF80, PCL83, PL81, PCL82, PY81. R19, U801. 30P4, etc. Best cash prices by return. DURHAM SUPPLIES, 175, Durham Rd., Bradford 8, Yorkshire.

WANTED—VALVES. Modern TV and radio types. Large or small quantities. Box No. 22.

WANTED, Service Sheets and Manuals. No quantity too large or too small; highest prices pald. SULTAN RADIO, 2 Stanley Road, Tunbridge Wells, Kent.

NEW TV VALVES WANTED. Send valves. cash by return to: P. J. F. ANDREWS. 61-63. Rosemary Rd., London, S.E.15.

A PROMPT CASH OFFER for your surplus Brand New Valves, Speakers. Components. Test Instruments, etc. R.H.S., 155, Swan Arcade, Bradford, 1,

MISCELLANEOUS

LOUDSPEAKERS, Electric Clocks and Shavers repaired promptly. MODEL LOUDSPEAKER SERVICE. Shipton on Cherwell. Oxford.

PROTECT YOUR CAR AT NIGHT "LITON" PHOTOELECTRIC PARKING LIGHT SWITCH

will switch your lights on at dusk—off at dawn, automatically, while you are at work, in bed, or away from home. Controlled by light. Transistorised. Avoid accidents, lines. Save your battery.

battery.
KIT OF PARTS.
HULLT AND TESTED, 57/8
Pat.Pending. Send 6d. stamp for pamphlet.
"St. John's Radio," 156, St. John's
Hill, S.W.II.
BATtersea 9838

EDUCATIONAL

INCORPORATED Practical Radio Engineers home study courses of radio and TV engineering are recognised by the trade as outstanding and authoritative. Moderate fees to a limited number of students only. Syllabus of Instructional Text free. "The Practical Radio Engineer," journal, sample copy 2/- 6.000 Alignment Peaks for Superhets 5/9, Membership and Entry Conditions booklet 1/-, all post free from the SECRETARY, 1.P.R.E., 20, Fairfield Road, London, N.8.

"HOW AND WHY" of Radio and Electronics made easy by a new, non-maths, practical way. Postal instructions based on hosts of experiments and equipment building carried out at home. New Courses bring enjoyment as well as knowledge of this fascinating subject. Free brochure from: Dept. 12 P.T., RADIO-STRUCTOR, 40, Russell St., Reading, Berks.

STUDY RADIO, TELEVISION AND ELECTRONICS with the world's largest home study organisation—I.C.S. Courses for the enthusiast and for those seeking examination qualification. Brit.I.R.E., City and Guilds, R.T.E.B., etc. Build your own equipment with Practical Radio Course. Write to-day for free book. INTERNATIONAL CORRESPONDENCE SCHOOLS, Intertext House, Parkyate Road (Dept. 516), London. S.W.11.

*LEARN *

RADIO & T/V SERVICING

for your OWN BUSINESS/HOBBY

by a new exciting no-maths system, using practical equipment, recently introduced to this country.

FREE Brochure from :-

RADIOSTRUCTOR
DEPT. G78, 46, MARKET PLACE
READING, BERKS. 1/60

AERIALS

MAKE YOUR OWN AERIALS

SAVE £££s TV aerial manufacturer offers "do-it-yourseli" kits. 50 components include castings, pressings, mouldings, tubes, brackets, can be utilized to make 100 differ-ent models, TV, V.H.F., amateur. Broonure gives full illustrations, element dimensions and prices. Discounts for quantities.

THE RICHARD MAURICE EQUIPMENT CO.,

Portsmouth Road, Cobham, Surrey.

SERVICE SHEETS

FAULTFINDER FILES (TV) showing common faults that each receiver is prone to and other useful servicing information, 2/- ea. List 9d. plus postage. S.P. DISTRIBUTORS, 11. Old Bond St., London, W.1.

SERVICE SHEETS. TV 4/- ea. Radio 3/- ea. List 1/- All orders dispatched on day received. C.O.D. if required. Also manuals for sale and hire. Mail Orders Only. SULTAN RADIO. 29 Church Road, Tunbridge Wells, Kent.

SERVICE SHEETS (continued)

SERVICE SHEETS for sale, all types, from 1/. Free Fault Finding Guide with all service sheets. 100 T/V Service Sheets covering 330 popular vice Sheets covering 330 popular models, 18/6. Radio T/V, Electronic, Books, S.A.E. lists / enquiries. HAMILTON RADIO (T). 237, Sedles-combe Rd. N., Hastings.

SERVICE SHEETS. Radio, T.V., 5,000 models. Lists 1/*, S.A.E. enquiries. TELRAY, 11, Maudland Radio, T.V., S.A.E. Bk., Preston.

SERVICE SHEETS. — We have the largest stock of Radio and TV Sheets in the country for sale at 4/-ea. Why tolerate delay in obtaining your supplies when we will dispatch by return? 1960 Radio and Television Service Sheet List Now Ready. 1/-. Also Manuals for sale and hire. List 9d. S.A.E. please. Mail Order Only. S.P. DISTRIBUTORS, 11 Old Bond Street. London W.1.

SERVICE SHEETS.—Hage stock at 4/- ea. List 1/-. Immediate delivery, GLOBE SUPPLIES, 33 Fairfield Close, Sidcup, Kent.

APPOINTMENTS

WANTED 677 Trainee Engineers

The Electricity Supply Industry has vacancies this year for 677 recruits to its engineering training schemes. They are required both by the Central Electricity Generating Board and by the 12 Area Electricity Boards.

83 university graduates are needed as graduate trainees. They should possess a degree in electrical or mechanical engineering of a British university.

73 technical college graduates are required as engineering trainees. They should possess a Diploma in Technology, a College Diploma, a Higher National Diploma or a Higher National Certificate in electrical or mechanical engineering.

521 school-leavers are needed as student apprentices. There are two levels of entry: for those who possess a good Ordinary level G.C.E., including passes in maths and science, and for those who have taken G.C.E. at " O level and have also obtained passes in maths and physics at Advanced level.

Training for university and technical college graduates is by means of a planned two-year course of practical experience,

satisfying the requirements of the professional institutions.

Training for school-leavers is by means of a five-year apprenticeship, including day-release or a Sandwich Course, leading to a professional engineering qualification.

On satisfactory completion of training, all trainees are guaranteed employment in this essential, expanding industry. A wide range of careers is available in many types of engineering - generation. transmission, distribution, commercial and research. Because the demand for electricity doubles every ten years, the prospects of promotion are good.

For further information write to:

The Education and Training Officer, The Electricity Council, 154 Winsley Street, London, W.1

EDDY'S (Nottm.) LTD.

116-118 ALFRETON ROAD, NOTTINGHAM

HUGE PURCHASE! TRANSISTORS

RED SPOT 4/9 each. Doz. Lots 4/3 each WHITE SPOT 7/- each. Doz. Lots 6/6 ea. Postage and Packing 6d.

LUXEMBOURG EXPANDING AERIALS. Compact and easy to fit. No technical knowledge required. Greatly improves reception. 3/11. Post 6d.

ACOS MIKES, 40-1, 25/6, Post 1/6.

NIFE ACCUMULATORS. Size $3 \times 2\frac{3}{4} \times \frac{3}{6}$ in. 7 amp 1.25 v. Weight 13ozs. 1/11. Post and Packing 1/6 one only, add 9d. cell.

SPECIAL OFFER!
CARRADIO KITS. Seven Transistors.
Long and Medium Waves 2 watts output. R.F. stage and automatic gain control. Complete kit with cabinet 10½gns. Speaker extra 17/11. Post and Packing 5/-. Please state voltage.

JACK PLUGS. Standard I/II. Post 6d. 2000mfd. CONDENSERS. 6 volt working 1/6. Post 6d.

DIMMER SWITCHES. Ideal for train speed regulators. I/II. Post 9d.

GERMANIUM DIODES. I/- each, 9/6 Dozen. Post 4d.

HEADPHONE CORDS. High Quality 6ft. lengths. I/II Pair. Post 6d.

SPEAKER GOLD GRILL. 61 x 4in. 1/each. Post 6d.

VIBRATORS. 12v. 4 pin. 4/11. Post 1/-.

CO-AXIAL CABLE. Air spaced suitable for TV fringe area V.H.F. etc. $7\frac{1}{2}d$, per yard. Cut to any length. Post 1/3 Doz. yards. ACOS CRYSTAL PICK-UPS. Turnover Head (2 sapphire styli). 29/11. Post 2/6.

THROAT MIKES. I/-. Post 6d. Could be used for electrifying musical instrument. RECTIFIER/STABILISER for 1.4v. valves Midget. 3/-. Post 6d.

10mfd. PAPER CONDENSERS. Block. Ideal for cross over networks. 3/11. Post and Packing I/-.

ALL ABOVE ARE NEW AND GUARANTEED

Surplus New and Guaranteed Valves

ı						
Į	IA7GT	12/6	6K8G	6/6	B36	8/6
į	IC5GT	10/6	607G	7/6	DAF96	8/3
Į	ID5	9/6	65A7M	6/-	DK96	8/6
i	IH5GT	9/9	65G7M	5/-	DL96	8/3
ļ	IL4	3/9	65N7G		DM70	7/6
	IN5GT			5/9		
ĺ		9/9	6V6G		EB41	7/-
ı	IR5	6/6	6V6GT	6/6	ECC81	6/-
ı	155	6/6	6X5GT	6/6	ECC82	7/-
١	1T4	4/9	10F9	7/6	ECC83	7/6
ı	3Q5GT	8/9	12A6	5/6	ECC84	8/9
ı	5U4G	5/9	I2AT6	8/6	ECC85	8/6
	5Z4G	9/-	EB91	4/-	ECF80	10/6
ı	6AM6	4/-	20D1	9/6	ECF82	10/6
	6B8G	2/11	25A6G	8/-	ECH42	8/9
	6BA6	6/6	25L6GT		ECL80	9/6
ı	6BE6	6/6	25Z4G	7/6	ECL82	.10/6
l	6C4	3/6	35L6GT		EF41	8/6
ı	EL84					
ı		8/3	35W4	6/9	EF42	7/6
ı	6C6	4/3	35Z4G	7/6	EF50	1/9
	6CH6	9/3	807(B)	3/9	EF80	6/6
	6FI	6/6	954	1/6	EF85	7/-
	6J5GT	3/6	955	3/11	EF86	11/-
ı	6J5M	4/3	956	2/11	EF89	8/-
ı	6K7G	2/3	AZI	12/6	EL41	9/3
1		, -				- ,-

Any parcel insured against damage in transit for only 6d, extra per order. All uninsured parcels at customers' risk. Postage and packing 6d, per valve extra. Over £3 Free C.O.D. or C.W.O. only. C.O.D. charge 3/* extra. S.A.E. with all enquiries.



Balance at 2/11 per week for 19 weeks. A beautifully styled cabinet. Made by a famous manufacturer. In polka dot cloth with clipped lid and carrying handle. Size 16 x 14½ x 8½ in. deep. Will take a B.S.R. Monarch

4-speed Autochanger and 7 x 4in. elliptical speaker and most of the modern portable amplifiers. Carr. & Ins. 4/6. Cash price 59/6

EXTENSION **SPEAKERS**



DEPOSIT

STEREO RECORD PLAYER CABINET with extension speaker cabinet at the amazing offer of 99/6

Portable 1960 show model in two tone colours. Extension speaker cabinet secured in lid. Size 18 x 14 x $18 \pm in$, high. This stereophonic player retails at 35gns. in the shops today. A must for teenagers, and an essential for the enthusiast. Carr. & Ins. 5/6 with order. OR 6/1 initial payment and balance at 4/11 for 19 weeks.

Many other types and sizes of beautifully designed cabinets in stock at prices from 29/6 to 79/6

U.A.B. B.S.R MONARCH 4-SPEED AUTO-CHANGER 8/1 initial payment and 19 weekly payments of 6/11 (Cash Price £6.19.6.)

Tau.9 B.S.R. 4-SPEED SINGLE PLAYER 89/6 Carr. & Ins. 5/6 COLLARO CONQUEST 4-SPEED AUTOCHANGER

payment and 19 weekly payments of 6/11 (Cash Price £6.19.6) PORTABLE AMPLIFIER MK DI 59/6 P&P 3/6

RECORD PLAYER CABINET

DEPOSIT

Balance at 3/5 per week for 19 weeks. A delightful looking cabinet. Size 14½ x 17½ x 8½in. in two-tone leatherette. Will take a B.S.R. Monarch 4-speed autochanger and 6in. round speaker. Carr. & Ins. 4/6. Cash price 69/9

MODERN 17" TV CHASSIS MODERN 17 13 Complete and working 22 gns.

A chassis including 17in, tube, permanent magnet speaker, 13 permanent magnet speaker, 13 channel Turret Tuner (any two selected channels fitted). Other channels supplied on request at 7/6 each. 13 valves. Chassis and valves guaranteed for three months. CRT. 12 months' full guarantee. Sound 1.F. 19.5 Mc/s Vision 16 Mc/s. A.C. only. Ready and working to fit into your own cabinet. Carr. & Ins. 25/-. As above with 14in. tube, complete and working £19.19.0. and working £19.19.0.

NO DEPOSIT-INTEREST FREE-20 OR 36 WEEKS TO PAY DUKE & CO. (Dept. E.4), 621
Tel.: ILF 600/3 (Dept. E.4), 621/3 Romford Road, Manor Park, E.12 Send for a FREE catalogue

"AS-NU" Regunned TV Tubes

Supplied from stock, and despatched by British Railways same day.

COMPLETE NEW GUNS

fitted in every tube and fully guaranteed for TWELVE MONTHS.

			Mullard	Mazda	
12 in	***	•••	€4.15.0	£5.0.0	
14 in.	•••	•••	€5.0.0	€5.10.0	
15 in.	•••		-	£6.5.0	
16 in.	***		€6.10.0	-	
17 in.	,	•••	€6.0.0	€6.5.0	
21 in.	• • •		£8.10.0	€8.10.0	
	Plus	10/-	Carr. & Ins.		

Other types available. Please contact:

J. P. WRIGHT

Ic Shotton Street, Doncaster

Sole Distribution Agent Phone: DON 2636 or 66252

BRAND NEW GUARANTEED VALVES

CHECK THESE PRICES AND SEE HOW WE CATER FOR THE CITIZEN'S POCKET

DAF96	8/-	EF86	11/-	PY82	6/
DF96	8/-	EL41	9/-	PY83	7/
DK92	8/3	EL84	8/-	UAF42	9/
DK96	8/3	EY51	9/6	UBF89	9/
DL94	7/3	EY86	8/9	UCC85	7/9
DL96	8/-	PCC84	7/6	UCH42	9/
EBC41	8/3	PCC85	11/-	UCHBI	8/
ECC81	5/9	PCF80	7/3	UF41	8/
ECC82	6/3	PCF82	9/-	UF89	7/:
ECC83	6/9	PCL82	9/-	UL41	8/
ECC84	8/6	PL36	14/-	U25	11/
ECC85	8/6	PL81	9/9	185	6/
ECF80	10/10	PL82	8/-	155	6
ECL80	8/3	PL83	7/9	IT4	5/
EF80	6/3	PY81	6/6	354	6/

Postage 6d. valve extra.

May we quote for obsolete and transmitting types? (S.A.E. please.)

CITIZENS' VALVE SERVICE

(REGD.)

Office Address-No Callers:

103, GANTSHILL CRESCENT, ILFORD, ESSEX.

A SUPER SPECIAL TUBE OFFER

Why buy rebuilt or reconditioned tubes why buy rebuilt or reconditioned tubes when we can supply you with a brand new 17in. tube to replace the MW 43-64, 43-69, 17iK. 172K. 17 ASP4, 17 AXP4, C17-1. C17-A. CR17-22. C17-FM. MW 43-80, Made O17-A, CR17-22, O17-FM, MW 43-80, Made by world-famous manufacturers com-plete with 12 months' maker's guarantee. Our Unibeatable Price 28, 10.0, Also avail-able brand new 14m, to replace 36-24, 36-44, TR14-21 TR14-22, 14 KP4A, 41-LP4, 14K, C36-24 or for AW 36-20, 36-21 12in. brand new 31 MW 31-74, all at 27 cach. Also Cossor 55K 15in. 4 volt filament equivalent to TA15 or 55K by fitting 6 volt filament transformer 10 gns. Cossor 108K 10in. equivalent to EMI 3/16 26.10.0. Ferranti 9in. T9/54 volt filament 50/-, Post, packing & insurance 10/- extra.

NEW MAX ELECTRONICS

for London's Finest Bargains in electronic and radio equipment. Also Largest Selection of Tape Recorders in the U.K. Also in stock 500 shop soiled and H.P. repossessed TV sets in all sizes. All Guaranteed.

220, Edgware Road, London, W.2. Tel. PAD 5607

TRANSFORMERS

Suppliers to B.B.C., I.T.A. and leading radio manufacturers, single or long runs, prompt delivery, home and

Rewinds to all makes. H.W.FORREST(Transformers)Ltd. Shirley, Solihull, Warwickshire Tel.: SHirley 2483

R. S. C.

(BRADFORD, LEEDS) and MANCHESTER

54-56 MORLEY ST, (Nr. Alhambra) BRADFORD. 5/7 COUNTY ARCADE, BRIGGATE, LEEDS, 1. 8/10 BROWN St. (Market St.), MANCHESTER. Mail orders to Dept. N., 29-31 Moorfield Rd., Leeds, 12.

(Leads) T td

Post Terms C.W.O. or C.O.D. No C.O.D. under 21. Postage 1/9 extra under 22. 29 under 25. Open to callers 9 a.m. to 6 p.m. Wednesdays until 1 p.m. S.A.E. with enquiriels, please. Trade supplied.

R.S.C. TRANSFORMERS

Fully Guaranteed
Interleaved and Impregnated
Primarles 200-230-250 v 50 c/s screened Primaries 200-230-250 v 50 v/s screened
TOP SHROUDED DROP THROUGH
250-0-250 v 70 ma, 6.3 v 2 a, 5 v 2 a . 17/9
350-0-350 v 80 ma, 6.3 v 2 a, 5 v 2 a . 18/9
250-0-250 v 100 ma, 6.3 v 4 a, 5 v 3 a . 23/9
350-0-350 v 100 ma, 6.3 v 4 a, 5 v 3 a . 23/9
350-0-350 v 100 ma, 6.3 v 4 a, 5 v 3 a . 23/9
350-0-350 v 100 ma, 6.3 v 4 a, 5 v 3 a . 23/9
350-0-350 v 100 ma, 6.3 v 4 a, 5 v 3 a . 29/9
PULLY SHROUDED UPRIGHT
250-250 v 60 ma, 6.3 v 4 a, 5 v 3 a . 25/9
350-0-350 v 100 ma, 6.3 v 4 a, 5 v 3 a . 25/9
350-0-350 v 100 ma, 6.3 v 4 a, 5 v 3 a . 25/9
350-0-350 v 100 ma, 6.3 v 4 a, 5 v 3 a . 27/9
350-0-350 v 100 ma, 6.3 v 4 a, 5 v 3 a . 27/9
350-0-350 v 100 ma, 6.3 v 4 a, 5 v 3 a . 27/9
350-0-350 v 100 ma, 6.3 v 4 a, 5 v 3 a . 27/9
350-0-350 v 100 ma, 6.3 v 4 a, 5 v 3 a . 35/9
425-0-425 v 200 ma, 6.3 v 4 a, 5 v 3 a . 35/9
425-0-425 v 200 ma, 6.3 v 4 a, 5 v 3 a . 35/9
425-0-425 v 200 ma, 6.3 v 4 a, 5 v 3 a . 35/9 CHARGER TRANSFORMERS 200-250 v 0-9-15 v 14 a, 12/9; 0-9-15 v 3 a, 16/9; 0-9-15 v 5 a, 19/9; 0-9-15 v 6 a, 23/9. ohms ... 18/9
Push-Pull 10-12 watts 6V6 to 3, 5, 8 or
15 ohms ... 19/9 .. 19/9 SMOOTHING CHOKES 100 ma 10 h 250 ohms 80 ma 10 h 350 ohms 60 ma 10 h 400 ohms .. 8/9 .. 5/6 .. 4/11

75 ohms 14/36 75 ohms 14/36 Twin-screened Feeder 8d. yd.

ALL DRY RECEIVER BATTERY ELIMINATOR KIT:—All parts for the construction of a unit (metal-case 61-41-2in.) to supply Battery Portable receivers requiring 90 v and 1.5 v. Fully smoothed. From 200-250 v 50 c/s mains, Price, inc. point-to-point wiring diagrams. 39:9. Or ready for use, 48:9.

grams. 39/9. Or ready for use, 46/9.

D.C. SUPPLY KIT.—Suitable for Electric Trains. Consists of mains trans.
200-250 v 50 c.p.s. A.C. 12 v 1 a Selenium F.W. Bridge Rectifier. 2 Fuseholders, 2 Fuses, Change Direction Switch, Variable Speed Regulator. Partially drilled Steel Case, and Circuit.

33/9

TELEVISION RECTIFIERS
250 v 200 ma. Size 3 x 11ins, Brand
New, 6/9.

EX-GOVT. MAINS TRANSFORMERS All 200-250 v 50 c/s input. Removed from New ex-Govt. units, 22/9 270-0-275 v 100 ma. 6.3 v 7 a, 5 v 3a 22/9 300-0-300 v 60 ma. 6.3 v 2a 11/9 285-0-265 v 150 ma. 6.3 v 11 a, 5 v 3 a, 5 v 30/1

AUTO 0-110/120-220/240 v. 50 watts .. 8/11

EX-GOVT. SMOOTHING C	HOKES-
60 ma 5-10 h 250 ohms	2/11
80 ma 10 h 150 ohms	6/9
100 ma 5 h 100 ohms Tropicalised	1 3/11
100 ma 8-10 h 100 ohms Parmeko	6/9
120 ma 12 h 100 ohms	8/9
150 ma 10 h 150 ohms	9/9
200 ma 3-5 h 100 ohms Parmeko	7/9

EX-GOVT. CASES. Well ventilated, black crackle finished, undrilled cover. Size 14 x 10 x 8iin. high. IDEAL FOR BATTERY CHARGER OR INSTRUMENT CASE, OR COVER COULD BE USED FOR AMPLIFIER. Only 8/9, plus 2/9 postage.

BATTERY CHARGERS For 200/250 v 50 c/s A.C. mains. 12 months guar-antee. Attractive, well mains. 12 months guarantee. Attractive, well ventilated hammer finished cases, 6 v or 12 v 4 amp. with meter and variable charge rate selector, as illustrated carr. 5/- 09 /9 corr. 5/- 00 /9 corr. 13/3 and 5 monthly payments of 13/3. 6 v or 12 v 1 amp type. Also suitable for electric train power supply. Only 29/9 post 2/9.



INRAXIA LTD.

The Name for High Grade REBUILT TUBES

> ALL TYPES OF 12" to 17" only £7/15/0

CARRIAGE FREE £I allowed for old Tube

12 MONTHS' GUARANTEE

INRAXIA LTD.,

65/66 Coleshill Street, BIRMINGHAM, 4.

'Phone: ASTON CROSS 4815

CHALMERS & JOY

TELEVISION ENGINEERS 79 HILLTOWN, DUNDEE

Telephone No. 6298

Terms: C.W.O, or C.O.D. Callers welcome NEW VALVES! BOXED! 12 MONTHS, GUARANTEE!

6X4	8/2	EY51	10/-	PL81	12/6
6V6	13/6	EY86	10/-	PL82	9/6
EB91	7/6	EZ40	7/9	PL83	12/6
EBC90	10/-	PCC84	12/-	PL84	9/6
ECC84	12/-	PCF80	13/-	PY81	9/11
ECF80	12/-	PCL82	13/-	PY82	7/4
ECL80	10/6	PCL84	13/-	UL41	10/6

EF91 14/- | P. & P. 1/6, any quantity.
NEW TUBES! 12 MONTHS GUARANTEE

MW 43-69 £9.0.0

P. & P. 12/6, incl. insurance. SEMI AIR-SPACED COAXIAL CABLE 7d. per yard. P. & P. 1/- per 20 yards. P. & P. 1/- per 20 yards. P. & P. 1/- per 20 yards. y. or 13 v., prim. 200-250 v. A.C. 14/- Sound Output Transformers (multiratio) 10/-Transistor Transformer (Driver OC71 into OC72's) 10/6

Transistor Transformer (Output OC72's into 3 ohms)

10/Midget Volume Controls, D.P. Switch
10k, 25k, 50k, 100k, 250k, 500k, 1M, 2M,
P. & P. 1/6.

REBUILT TV TUBES

FULLY GUARANTEED 12 months Complete New Gun fitted in every Tube

12 in.		•••		₹5.0.0
14 in.,	15 in.	•••	•••	£5.10.0
17 in.		•••	•••	£6.10.0
21 in.	•••	•••	•••	£9.0.0

Immediate Celivery

Carriage & Insurance 10/- extra

NU-GUN TELETUBES Limited

3 The Mews, Duckett Rd. Harringay, London, N.4. Telephone: MOUntview 2903

The book for every practical model maker . . .

RADIO-CONTROLLED MODELS

This practical book is the result of numerous experiments and long research on the subject and includes information already published in the nationally read "rectical Mechanics" plus additional material. Contents include steering control gear; receivers; transmitters; control box; tuned reeds; model actuators; tuning transmitting aerials; details for model battleship and aircraft, etc. Fully illustrated with circuit details, diagrams and photographs, etc. 12s. 6d. FROM ALL BOOKSELLERS

... or in case of difficulty 13s. 6d. by post from C. ARTHUR PEARSON LIMITED, Tower House, Southampton Street, London W.C.2.

by F. J. CAMM



Safety first every time with these patented springloaded AVO Prodelips.

Cleverly designed for use as insulated prods, they are invaluable for reaching and holding test points which are difficult of access. Post Free Suitable for use with AvoMeter, Multiminor 15/-

and Avo Electronic Test Meter Leads.

DITID . AVOCET HOUSE, 92-96 VAUXHALL BRIDGE ROAD, LONDON, S.W.I.

A MEMBER OF THE METAL INDUSTRIES GROUP OF COMPANIES.

STOP!

Don't waste time and MONEY looking any further

per pair.

SENSATIONAL offer direct from the factory. to you the public.

REBUILT TELEVISION TUBES

12" 14" 16" 17" £5.0.0 £6.0.0

Carriage and Insurance 12/6 extra FULL 12 MONTHS' GUARANTEE. C.W.O.

S.A.E. will bring you full data on the "BROMLEY" tape recorder which is hand built for the Connoisseur at only 49gns.

EASY H.P. TERMS

IMMEDIATE ATTENTION ASSURED

MAYDAY ELECTRONICS (MAIL ORDER) 9, MAYDAY ROAD, THORNTON HEATH, SURREY

Tel.: THO 7805



RADIO and TELEVISION SERVICING **ELECTRONICS**

EXAMINATION COURSES FOR: -

& G. Radio

Servicing Certificate

(RTER)

fees include all books.

C. & G. Radio Amateurs' Exam.

(Amateurs' Transmitting Licence)

British Institution of Radio Engrs., etc. Whether you plan to have your own business,

to become an electronics engineer or to take

up a career in industry, an I.C.S. Course will help you to success. You learn at home in your own time, under expert tuition. Moderate

YOU-BUIL

Practical Radio Course

A basic course in radio, electronic and electrical theory backed by thorough practical training. You build a 4-yalva T.R.F. and a 5-valve superher radio receiver, signal generator and multi-tester

Other Learn-as-you-Build radio courses are available





MULTI-TESTER (Sensitivity 1,000 ohms per volt)

SUPERHET RECEIVER

RF/AF SIGNAL GENERATOR

Post this Coupon TODAY! for FREE book on careers in Radio, etc., and full details of I.C.S. Courses.

				ce Schoo	
(Dept.	164B),	Intertext	House,	Parkgate	Road,
i		London,	S.W.11	•	

Please send book on Name and Address Age

Occupation.

INTERNATIONAL CORRESPONDENCE SCHOOL

REGUNNED Television Tubes, 12 months' guarantee, 12' to 14' £5.10.0, 15' to 17' £6. Carriage and insurance 10s. extra.

SCOTCH RECORDING TAPE 1200'Reels—Standard 23/-. 1800' Reels—Extra Play 37/6.

DUBILIER TYPE "C" CONTROL \$500K 6/6 each.

CO-AXIAL CABLE, semi-airspaced, 75 ohms, 6d. yard,

RECTIFIERS RM1 5/3, RM2 6/9, RM3 7/6, RM4 13/6, RM5 19/6, 14A85 19/6, 14A97 19/6, 14A100 19/6, LW7 17/6, 18RA.1-1-16-1 6/-, FC31 (14RA 1-28-3) 22/6, RC10L (14RA 1-28-2) 16/6.

METERS Moving Co	Panel Mou	ınting	(R	ound)
F.S.D. Weston (U.S	Res.	Scale	Size	Price
1 mA	150 ohms	0-100	31"	27/6
Weston (U.K	75 ohms	0-100	31"	22/6
W.D. (U.K.)- 5 mA	0.0037 ohms	0-20	2-	9/-
W.D. (U.S.A 500 micro	i)—	0-600	21-	15/6

COSSOR BATTERY ELIMINATORS
Two separate units identical in size to the
B126 and AD35 batteries 1.5 v. L.T., 90 v.
H.T. Suitable for the latest low consumption valves, fully stabilised, New in
original cartons, Listed at 63/-. Price 37/6.

OSMOF	t JIF	FΥ	PU!	NCH		
Type 1	Hole	size	1"	• •	• •	 7/-
Type 2	.,	**	<u>*</u>	• •		 8/-
Туре 3			+-			 59/33

ALPHA RADIO SUPPLY CO

	AZ1 AZ31 DAF96 DF96 DK96 DL96 EAF42 EBC33 EBC41 ECC82 ECC83 ECC84 ECF80 ECF80 ECF80 ECF80 ECF80 ECF81 ECH81	10/- 10/- 8/9 8/9 8/9 10/6 8/- 7/6 9/- 10/- 13/- 9/6 9/- 10/-	GZ32 PCC84 PCC85 PCF85 PCF80 PCL82 PCL83 PL38 PL81 PL81 PL83 PY32 PY32 PY812 PY82 PY82 VZ5 VZ5 VZ5 VZ5 VZ5 VZ5 VZ5 VZ5 VZ5 VZ5	12/- 9/- 9/6 9/6 12/- 14/6 12/- 12/6 11/6 17/6 8/6 7/- 19/11 10/- 12/6	3S4 3Y4 5Y3G 5Z4G 6AL5 6F1 6F15 6J7G 6K8G 6K8G 6L6M 6AM6 6Q7G 6V6G 6V6GT 7B6	7/6 8/6 8/- 9/- 4/6 14/- 14/- 6/6 3/6 6/6 19/11 9/6 4/6 6/- 7/9 7/- 10/6
	EF39	5/9	U37	26/6	7H7	9/-
	EF41 EF80	9/9 8/-	U281 U801	19/11 29/10	7S7 7Y4	9/6 8/-
.	EF86 EL33	13/- 14/-	UAF42 UBC41	9/6 9/-	10F1 10P13	15/- 15/-
	EL41 EL42 EL84	10/6 10/6 9/-	UCH42 UF41 UL41	10/6 9/- 10/-	12AT7 12AX7 12AU7	7/6 8/- 8/-
	EM34 EM80	9/6 10/-	UU8 UY1N	26/6 12/6	20P1 25A6G	26/6 10/6
	EY51 EY86	10/-	UY41 1R5	7/6	25Z4G 27SU	9/6 19/11
	EZ40 EZ81	7/6	1S5 1T4	6/6 6/-	35L6G1 35Z4G1	10/-

OSMOR CHASSIS CUTTERS
Type 1 Hole size † x † ...
Type 2 ... 1 x 1 t ...
Type 3 ... 1 x 1 t ... 19/9 21/6 24/9

CONVERT YOUR RADIOGRAM with one of these Modern Automatic Record Changer Units

Monarch UA8 4-speed automatic record changers with Ful-Fi turnover crystal cartridge, £6.19.6. Carriage 3/6.

cartriage, 26.19.6. Carriage 36. Collaro Conquest 4-speed fully mixing changer complete with Studio "O" crystal cartriage, 27.19.6. Carriage 3/6. Garrand RC120/D Mark II, 4-speed unit manual control to enable records to be played singly 28.19.6. Carriage 3/6. Garrard RC121, the latest 4-speed automatic record changer, £10.19.6. Carriage 3/6.

REPANCO TRANSISTOR AMPLIFIER and FEEDER UNIT CIRCUITS. Envelope 1/6. Post 4d.

WIRELESS WORLD, Guide to Broad-casting stations. Twelfth Edition, 3/6. Post 4d.

HIGH RESISTANCE HEADPHONES 400 ohms. 13/6 pair. LOW RESISTANCE HEADPHONES, 120 ohms. 7/6 pair.

RESISTORS, Assorted, 100 for 12/8,

SPECIAL VALVE OFFER For Limited Period

Postage 4d. per Valve.

Air-Spaced Coaxial Cable, 75 ohms, 8d. yd. Ion Traps, 5/-; Midget 2 Gangs, 6/6; 2in. Flush Meters, 0-100 mA and 0-500 mA.

TV AERIALS: We carry large stocks; send S.A.E. with your requirements and we shall reply and send leaflets by return.

MAIL ORDER ONLY - NO CALLERS Terms: C.W.O. or C.O.D., minimum C.O.D. 3/-; post age packing other than valves, under £2, 1/6; under £5, 2/-; aerials 2/6.

ELECTRO SERVICES & CO.

221 BATTERSEA PARK RD., S.W.11

Mac. 6833/4

B.B.C. - I.T.V. - F.M. AERIALS B.B.C. (BAND 1). Telescopic loft, 19/6. External, S/D. 26/3.



I.T.V. (BAND 3), 3 Element loft array, 24/-, 5 Element, 32/8. Wall mounting, 3 Element, 33/9, 5 Element, 41/3.

COMBINED B.B.C. + I.T.V. Loft 1+3 Element, 41/3. 1+5 Element, 48/8. Wall mounting, 1+3 Element, 56/3. 1+5 Element 63/9. Chimney and mast

mounting units also available.
F.M. (BAND 2). Loft 'H', 28'. 3 Element loft, 52'.6. SrJ loft, 12'6. External SID, 28'3. State channel when ordering. C.W.O. or C.O.D. P. 26. Coaxial cable. 8d. vd. Coaxial plues, 13. Send 6d. stamps for illustrated lists.

K.V.A. ELECTRONICS (Dept. T.P.) Godstone Road, Kenley, Surrey

A 3d. stamp will bring you a copy

of our latest **RADIO & TELEVISION** COMPONENT Catalogue

JAMES H. MARTIN & CO. FINSTHWAITE, NEWBY BRIDGE, ULVERSTON, LANCS.

RES/CAP. BRIDGE p. 37/-

Checks all types of resistors, condensers 6 RANGES

Built in I hour. Direct reading READY CALIBRATED Stamp for details of this and other kits.

RADIO MAIL (Dept. VX) Raleigh Mews, Raleigh Street, Nottingham Still available — a comprehensive, practical "basic" course in TV transmission and reception..

A BEGINNER'S **GUIDE TO TELEVISON**

by F. J. CAMM. Covers:

Persistence of Vision and Scanning · Cathode-ray Tube · The Timebase · Receiving and Transmitting Systems . The Aerial . Tracing the signals through the Receiver · Video Section . The Television Camera The tuning Signal, Test Card C, and tracing faults Colour * The N.T.S.C. System—Tricolour Tubes explained Telecine—Video Tape Recording · Stereoscopic Television · Technical Terms · Index.

With 61 illustrations

ONLY 7s. 6d. FROM ALL BOOKSELLERS

... or in case of difficulty send 8s. 6d. to GEORGE NEWNES LTD., Tower House, Southampton St., London, W.C.2.

Build your own Aerials...



AERIAI, FITTINGS FOR BAND
III, BAND 1 & RADIO F/M.
Useful formulæ and hints for
constructing your own aerial
quickly and cheaply. Catalogue
illustrating our increased range of
Diccast Alloy Fittings, including
Band III to Band I Mast Couplers,
Rod
And "H" Upes), Masthead Fittings, Masts and Elements, Chimstamps for the above, to:—

Pringevision Ltd.

MARLBOROUGH, WILTS. Phone: 657/8



AS ADVERTISED ON TELEVISION

Save £££

12 Months' Guarantee

FACTORY REBUILT ...

TELEVISION TUBES

ALL TYPES AND SIZES—Immediate Delivery
FITTED WITH COMPLETE NEW GUN

Price

12" £5.12.6 14" £5.17.6 15" £6.5.0 17" £7.0.0 21" £9.10.0

TERMS TO THE TRADE

Plus 10'- carriage and insurance. Cash with order or C.O.D.

RE-VIEW (LONDON) LTD.

10 High Street - Colliers Wood, S.W.19

Telephone: Liberty 3272

C.R.T. ISOLATION TRANSFORMERS TYPE A. OPTIONAL 25% and 50% BOOST. 2 V. OR 4 V. OR 6.3 V. OR 10.8 V. OR 13.3 V. 12/6. TAPPED MAINS INPUT. TYPE A2 HIGH QUALITY, LOW CAPACITY, 10/15 pF. OPTIONAL BOOST 25%, 50%, 76%, 16/6. TAPPED MAINS INPUT. TYPE B. MAINS INPUT. MULTI OUTPUT 2. 4, 6.3.7.3, 10 AND 13 VOLTS. BOOST 25% AND 50%. LOW CAPACITY. 21/-. ISOLATION TRANSFORMERS

15,000 ohma-50,000 ohms, 5 w., 1/9; 10 w., 2/3.

PLASTIC RECORDING TA	PE	
Long Play 7in. Plastic reel, 1,700ft.		35/-
Long Play 57in. Plastic reel, 1,200ft.		28/-
Long Play 5in. Plastic reel, 850ft.		21/-
Long Play 3in. Plastic reel, 225ft.		7/8
Standard 7in. Plastic reel, 1.200ft.		24/-
Standard 5in. Plastic reel, 600(t.		15/-
"Instant" Bulk Tape Eraser and	Head	De-
fluxer, 200/250 v. A.C., 27/8. Leaff	et. S.	

O.P. TRANSPORMERS. Heavy Duty 50 mA, 4/6.
Multiratio, push-pull, 7/6. Miniature, 384, etc., 4/8.
L.P. CHOKES 15/10 II. 60/65 mA 5/- 10 Multiratio, push-pull, 7/8. Miniature, 384, etc., 4/8. L.F. CHOKES 15/10 II., 60/65 mA, 5/-; 10 H, 85 mA, 10/6; 10 H., 150 mA, 14/-.

MAINS TRANSFORMERS 200/250 v. A.C.
STANDARD, 250-0-250, 80 mA. 6.3 v. 3.5 a.
tapped 4 v. 4 a. Rectifier 6.3 v. 1 a. 5 v.
2 a. or 4 v. 2 a. ditto, 350-0-350
MINIATURE 200 v. 20 mA, 6.3 v. 1 a 10/6
MIDGET, 220 v. 45 mA. 6.3 v. 2 a 15/6
SMALL, 250-0-250, 100 mA, 6.3 v. 3.5 a. 19/6
STD., 250-0-250, 65 mA, 6.3 v. 3.5 a 17/8
HEATER TRANS. 6.3 v. 14 amp 7/6
Ditto, tapped sec. 2, 4, 6.3 v., 1; amp 8/6
Ditto; sec. 6.3 v. 3 amp

Ditto, sec. 6.3 v. 3 amp. 10/8

ALADDIN FORMERS and core, 1in. 8d.; 1in. 10d. 0.3in. FORMERS 5987/8 and Cans TV1/2; 1in. 8t. x 21 and 1in. 8d. x 1in. 2f. ea., with cores. 24 and 1in. 8d. x 1in. 2f. ea., with cores. 25 and 27 a

n. wide, 5/- ft. Samples S.A.K. New and Boxed VALVES 90-day Guarantee.

1R5	7/6 6K8G	7/6/EABC	80 8/6/HABC80
185	7/6 6L6G	10/6 EB91	6/6 10/
IT4	6/- 6N7M	6/6 EBC33	8/6 HVR2A 6/1
2X2	3/6 6Q7G	7 6 EBC41	8/6 MU14 9/
384	7/6 68A7	6/- EBF80	10/6 P61 3/6
3V4	7/8 68J7M	6/- ECC84	9/6/10084 9/0
5U4	7/6 68N7	6/8 ECT 80	9/6 PCF80 9/0
5 Y 3	7/6 6 V 6 G	7/- ECH42	10/6 PCL82 11/6
5Z4	9/6 6 X 4	7/8 ECL82	10/6 PEN25 6/6
6AM6	5/- 6X5	6/6 EF39	5/6 PL82 10/6
6B8	5/6 12AT7	8/- 10141	9 6 PYS0 7/6
6BE6	7/8 12AU7	8/- 121/50	5'6 PY81 9'6
6BH6	10/6 12AX7	8/-1111100	7/6 2001 76
6BW.	10/6 12 BE6	10/0	
6D6	6/- 12K7	6/6 EF91	5 - BC4 10/6
6F6G	7 6 1207	6/6 EF92	5/6 (01142 10/6
6116	3/6 351/6	9/6 EL32	5/6 (1941 9/6
6.15	5/6/3524	7/8 EL84	8/6 1 L41 9/6
5J6	5/6/80	10/6 EMS1	9 6 1 7 41 8 9
6J7G	6/6 807	5/8 EZ40	7/6 1 22 8/6
6K6GT	6/6 954	1 6 EZ80	7/6 VR105 8/6
BK7G	5/8 E A50	1/6 E1148	1/6 VR150 8/6

TELEVISION REPLACEMENT LINE OUTPUT TRANSFORMERS

70/- ea. from stock.

For Makes and Models

Argosy: T2, CTV517. Decca: DI7 & C. Defiant: TR1753. 6017T, 7017C, C54. RGD: Regentone: 17C, 17T, 17

Argosy: 13. Decca: D14. Defiant: TR | 453T. Regentone: 14T. RGD: 6014T.

Marconi: VT63DA.

Baird: 2014, 2017, 2114, 2117.

Cossor: 930 & T, 931, 933-4-5, 937, 938 & A. & F. 939 & A & F. 943T. 946.

H.M.V. 1824 & A, 1825 & A, 1826 & A, 1827 & A, 1829 & A, 1865, 1869.

Marconi: VT68DA, VT69DA.

Sobell: TS17, T.346.

Ferguson: 306T, 308T. Other makes available (7 days). S.A.E. with enquiries.

LINE BLOCKING TRANS-FORMERS, 10/- to 16/6.

FRAME BLOCKING TRANSFORMERS, 13/6to21/-

FRAME OUTPUT TRANS-FORMERS, 27/6 to 39/-Most makes available (7 days).

S.A.E. with all enquiries. TV and RADIO SERVICE SHEETS. 1,500 models. Send 26, your Model No. and S.A.E.

HIGH GAIN TV PRE-AMP KITS BAND I BBC

Tunable channels 1 to 5. Gain 18dB. ECC84 valve. Kit price 29/8 or 49/8 with power pack. Details 6d. (PCC84 valves if preferred.)

BAND III ITA-Same prices channels 8 to 13. Gain 17dB. ECC84 valve.

CRYSTAL MIKE INSERT by Acos, precision engineered. Size only \$\frac{3}{4}\$ in. x 3/16 in. 6 6.

TELETRON "TRANSIDYNE"
MIDGET SUPERHET PORTABLE 6" x 4" x 13" 6 transistors, printed circuit, Ferrite acrial. All parts and cabinet, £11.19.6. We include Ediswan Transistors for maximum performance. Details 9d.

BBC TRANSISTOR RADIO. Med. and Long Wave. Complete kit, 32/6, phones 7/6 extra. Deaf Aid Earpiece with Special Lead 15/-.

GARRARD TA MK II SINGLE PLAYER

AUDIO PERFECTION

Designed to play 16, 33, 45, 78 r.p.m. Records 7in., 10in., 12in. Lightweight Xtal pick-up, GC8 plug-in head. Auto stop. Stereo-wired. OUR PRICE £8.10.0 each.

Post Free (Sterco ligads £2 extra).

Model 4HF TRANSCRIPTION QUALITY. With Plug-in Normal Heads, £18.0.0. (Stereo Heads £2 extra).

Long spindles. Guaran-5K ohms No Sw. 3/- 4/9 Linear or Log Tracks.

Volume Controls 80 challe COAX g spindles. Goaran1 year. Midget ohms to 2 Mec. o Sw. D.P.Sw. 50%;
314/9 ar or Log Tracks.

Linear or Log Tracks. Air space. | /* yd. COAX PLUGS | 1/- LEAD SOCKET | 2/- PANEL SOCKETS | 1/- OUTLET BOXES | 4/6 BALANCED TWIN FEEDER yd. 6d. 80 or 300 obms. DITTO SCREENED per yd. 1/6. 80 obms. obms. DITTO SCREENED per yd. 1/6. 80 obms. obms. JULY Type. All value 25 obms. to 25 K. 3/- ea. 30 K., 50 K. 4/- (Carbon 30 K., to 2 meg. 3/- 20 WIRE-WOUND | 4 WATT. Pots Lung sylbidle values 100 obms. to 50 K., 6/6. 100 K., 7/6. CONDENSERS. New Stock. 0.001 mfd. 7 kV. 7 C.C. 5/6. Ditto, 20 kV., 8/6. 0.1 mfd., 7/kV., 8/6. Tubular 300 v. 0.001 to 0.05 mfd., 8/d. 0.1, 1/- 0.4/, 1/6/0.5/80v., 1/9: 0.1/330 v., 9d., 0.01/2.000 v. 0.01 kV., 1/6/0.3/80v., 1/9: 0.1/330 v., 9d., 0.01/2.000 v. 0.05 mfd. 200 v. 0.05 mfd. 200 pt. 1/6/0.3/80 kV., 1/9: 0.1/330 v., 9d., 0.01/2.000 v. 0.05 mfd. 200 v. 0.05 mfd. 200 pt. 10 mfd. 3/6. CERAMIC CONDENSERS. 10° 5. pt. to 3/10 pt. 1/- 1/- 1/9 to 47 pt. 1/6/1. 1/9 to 47 pt. 1/6/1. 1/9 to 47 pt. 1/6/1. 1/9 to 5/00 pt. 15. Close tolerance 1/4 pt. 1/6/1. 1/9 to 47 pt. 1/6 pt. 1/6 pt. 1/6/1. 1/9 to 5/00 pt. 1/6 pt. 1/6 pt. 1/6/1. 1/9 to 5/00 pt. 1/6 pt. 1/6/1. 1/6/1. 1/6/1. 1/6 pt. 1/6/1. 1/6/1. 1/6/1. 1/6/1. 1/6/1. 1/6/1. 1/6/1. 1/6/1. 1/6/1. 1/6/1. 1/6/1. 1/6/1. 1/6/1. 1/6/1. 1/6/1. 1/6/1. 1/6/1. 1/6/1. 1/6/1. 1/6/1. 1/6/1. 1/6/1. 1/6/1. 1/6/1. 1/6/1. 1/6/1. 1/6/1. 1/6/1. 1/6/1. 1/6/1. 1/6/1. 1/6/1. 1/6/1. 1/6/1. 1/6/1. 1/6/1. 1/6/1. 1/6/1. 1/6/1. 1/6/1. 1/6/1. 1/6/1. 1/6/1. 1/6/1. 1/6/1. 1/6/1. 1/6/1. 1/6/1. 1/6/1. 1/6/1. 1/6/1. 1/6/1. 1/6/1. 1/6/1. 1/6/1. 1/6/1. 1/6/1. 1/6/1. 1/6/1. 1/6/1. 1/6/1. 1/6/1. 1/6/1. 1/6/1. 1/6/1. 1/6/1. 1/6/1. 1/6/1. 1/6/1. 1/6/1. 1/6/1. 1/6/1. 1/6/1. 1/6/1. 1/6/1. 1/6/1. 1/6/1. 1/6/1. 1/6/1. 1/6/1. 1/6/1. 1/6/1. 1/6/1. 1/6/1. 1/6/1. 1/6/1. 1/6/1. 1/6/1. 1/6/1. 1/6/1. 1/6/1. 1/6/1. 1/6/1. 1/6/1. 1/6/1. 1/6/1. 1/6/1. 1/6/1. 1/6/1. 1/6/1. 1/6/1. 1/6/1. 1/6/1. 1/6/1. 1/6/1. 1/6/1. 1/6/1. 1/6/1. 1/6/1. 1/6/1. 1/6/1. 1/6/1. 1/6/1. 1/6/1. 1/6/1. 1/6/1. 1/6/1. 1/6/1. 1/6/1. 1/6/1. 1/6/1. 1/6

I.F. TRANSFORMERS 7/6 pair 465 Kc/s Slug Tuning Miniature Can. 2;in. x lin. x lin. High Q and good bandwidth. By Pye Radio. Data sheet supplied.

Wearite M800 I.F. 465 Kc/s, 12/6 per pair. Wearite 550 I.F. 465 Kc/s. 12/6 per pair.

NEW ELECTROLYTICS. FAMOUS MAKES NEW ELECTROLYTICS. FAMOUS MAK
TUBULAR
TUBULAR
CAN TYPES
1/350v. 2/- 50/350v. 3/- 5(8/350v. 3/2/450v. 3/2)
1/495v. 2/- 150/350v. 3/- 100/25v. 2/- 16/500v. 3/- 100/270. 3/- 100/270. 8/500v. 3/- 100/270. 3/- 100/270. 8/500v. 2/9 8 + 8/450v. 3/- 100/270. 8/500v. 2/9 8 + 8/450v. 3/- 100/270. 8/500v. 1/2 8 + 8/450v. 5/- 50/00/4v. 16/500v. 4/- 8 + 16/450v. 5/- 8/5- 8/32/350v. 3/2450v. 5/6 8 + 16/50v. 5/- 8/5- 8/32/350v. 3/2450v. 5/6 8 + 16/50v. 5/- 8/5- 8/32/350v. 3/250v. 3/250v. 3/250v. 3/250v. 3/250v. 4/20v. 5/- 8/5- 8/32/350v. 3/250v. 3/250v. 3/250v. 4/20v. 5/- 8/5- 8/32/350v. 3/250v. 3/ 5/8 4/6 7/6

LATEST EMI. 4-SPEED SINGLE RECORD PLAYER. Accs 73 hi-fi stereo and normal crystal pick-up. Silent motor, heavy turn-table. Special Offer, 28,19.6. Post 3/6.

MAINS TYPE SELENIUM 300 v. 85 mA. 7/8.

CONTACT COOLED 250 v. 50 mA. 7/8. 10 mA. 8/6;

85 mA. 9/8; 200 mA. 21/-: 300 mA, 27/8.

COLLS Wearite "P" type, 3/- each. Owner Midget
"Q" type adj. dust core from 4/-. All ranges.

TELETRON. L. & Med. T.R.F., with reaction, 3/6.

FERRITE ROD AERIALS. M.W., 8/8; M. & L., 12/8. W., 8/9; M. & L., 12/6. H.F. CHOKES, 2/6. T.R.F. COILS A/fif. 7/- pair. H.F. C FERRITE ROD, 7in. x lin., dia., 2/8.

JASON F.M. TUNER COIL SET, 26/-. H.F. coil, serial coil. Oscillator coil. two J.F. trans. 10.7 Mc/s. Ratio Detector and heater choke. Circuit book using four 6AM6, 2/6. COMPLETE JASON F.M. KIT WITH VALVES. £6.5.0 Model FMT1.

FULL WAVE BRIDGE SELENIUM RECTIPIER: 2, 6 or 12 v. 14 amp., 8/8: 2 a., 11/3: 4 a., 17/8. CHARGER TRANFORMERS. Tapped input 200 v. for charging at 2, 6 or 12 v. 14 amps., 15/8. 2 amps., 17/6: 4 amps., 22/8. Circuit included. VALVE and TV TUBE equivalent books. 5 TOGGLES WITCHES. S.P. 2/-, D.P. 3/6, D.P.D.T. 4-WAVERHANGE SWITCHES.

TOGGLE SWITCHES. S.1. 2/-. D.P. 3/6, D.P.D.T. 4-WAVECHANGE SWITCHES
5 p. 4-way 2 water long spindle
2 p. 2-way, or 3 p. 2-way short spindle
2 p. 6-way, 4 p. 2-way, 4 p. 3-way long spindle
3 p. 4-way, or 1 p. 12-way long spindle
3 p. 4-way, or 1 p. 12-way long spindle
3 p. 4-way, or 1 p. 12-way long spindle
3 p. 4-way, or 1 p. 12-way long spindle
3 p. 4-way, or 1 p. 12-way long spindle
3 p. 4-way, or 1 p. 12-way long spindle
3 p. 4-way, or 1 p. 12-way long spindle
3 p. 4-way, or 1 p. 12-way long spindle
3 p. 4-way, or 1 p. 12-way long spindle
3 p. 4-way, or 1 p. 12-way long spindle
3 p. 4-way, or 1 p. 12-way long spindle
3 p. 4-way, or 1 p. 12-way long spindle
3 p. 4-way, or 1 p. 12-way, and 1 m. 0ct., 6d.
67c. B8A, B8G, B9A, 9d. B7G with ean. 1/6,
B9A with can. 1/9, CERAMIC EF50, B7G, B9A, Int. Oct., 1/-, SiCANS B7G, B9A, 1/- ea.

OUR ONLY ADDRESS 337 WHITEHORSE RD.,

RADIO COMPONENT SPECIA

WEST CROYDON

Post and Packing 1/-, over £2 free. (Export post Extra.) C.O.D. 1/6. (Wed. I p.m.) THO 1665. Buses 133 or 68