



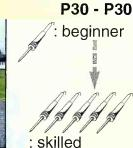
#### VELLEMAN KIT IS HAVING ITS 25TH ANNIVERSARY!

We would like to thank you, dear customer, for the trust in our products. During these 25 years we have tried to please all electronic freaks with a broad range of different applications. We always assure full service, not only for our new Mini Kits, simple and easy to construct but also for our more specialised kits, such as our excellent Hand -held oscilloscope and the Digital Storage scope.Velleman Kit, the way to electronics... Lets make it together.



: recommended adaptors





P2 - P3

P4 - P4

P5 - P5

P5 - P9

P14 - P16

P17 - P19

P20 - P20

P21 - P22

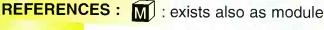
P23 - P26

P27 - P28

P29 - P29

ve emon

P4, P28, P31



#### **MINIKITS**

#### CHRISTMAS TREE WITH BLINKING LEDS

Stefaan Santens

Never was Christmas so congenial 4 16 blinking LEDs. Very low power consumption: max. 4mA. Power supply: 9V battery\*

\* Battery not included.

MK100



The Mini-kits are a whole new series in the big family of already existing Velleman kits. They are small, easy and simple to build, without losing quality and performance. This new serie is specially designed for peopleb who are making their first steps in the big fascinating world ofelectronics, but they can also be used by professionals.

It's now up to you to try them?



Show your love in an original way that your heart still beats faster for him or her. 28 LEDs form 2 blinking hearts. Consumption: ± 8mA.
Power supply: 9V battery\*

WK101

Verbruik Voedina 9V batterij\*

\* Battery not included





#### FLASHING LEDS

For different applications (such as model construction), and recreational. Adjustable flashing speed with two potentiometers.

> Consumption: ± 8mA. Power supply: 9V battery\*

> > \* Battery not included





#### **ELECTRONIC** CRICKET

Can be used for fun or to simulate a hot summer night. Automatically comes on when it gets dark. Cricket repetition (time between two crickets), effect, light sensitivity and tone adjustable.

MK104 Adjustable light sensitivity. Consumption : ± 5mÁ.

\* Battery not included

Power supply: 9V battery\*



#### SOUND-TO-LIGHT UNIT

Four high-intensity LEDs light up and react simultaneously on every sound. For different funny and practical applications, such as : sound indicator, simple sound-to-light unit for music, for the hearing impaired : can be used to indicate the telephone, doorbell.

MK103

Adjustable sensitivity with potentiometer. Built in microphone. Consumption: 0.5mA min. / 12mA max. Power supply: 9V battery\*

\* Battery not included



#### SIGNAL GENERATOR

Signal output : sine wave, triangle, square wave and integrator (selectable through jumper). Signal frequency: about 1KHz (fixed). Output level : adjustable from 0 to 100mVrms (LEVEL potentiometer).

MK105

Power supply \$9V battery\*

\* Battery not included



#### METRONOME


Incorporated speaker included. LED beat indication. Adjustable volume and beats / minute with potentiometers. On / off switch

MK106

Power supply: 9V battery\*

\* Battery not included.

MINIKITS



#### LED RUNNING LIGHT

8 LED's. Different LED running effects are selectable (PROG push button). Adjustable effect speed (SPEED potentiometer). Power stand-by push button (OFF push button).

MK107

Power supply: 9V battery\*

\* Battery not included



WATER ALARM

Gives alarm sound when water is detected. Incorporated alarm buzzer. Water sensor can be placed at a distance by cutting the board and using wires to connect the sensor.

Power supply: 9V battery\*

\* Battery not included



#### **ELECTRONIC DIE**

Electronic die with LED indication. Rolls slowly out when the push button is released.

Power supply: 9V battery\*

\* Battery not included

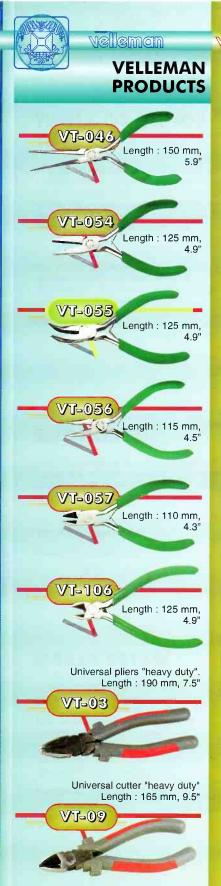


#### SIMPLE ONE CHANNEL LIGHT ORGAN

With loudspeaker input. Modulates a lamp according to the music signal at the input.

Optical isolated loudspeaker input. Adjustable sensitivity: 2W to 60W. Maximum load: 120W at 120VAC and 230W at 230VAC.





VT-SET

Set of 5 small, high quality pliers, made of special steel. It has been tampered specially

to get unique cutting characteristics and an great durability. The edges are specially designed to cut copper and other mild metal.

The spring ensures that the jaws return

Set of 5 precision tools: Diagonal cutter, Cutter, Bent nose pliers, Flat nose pliers, Long nose pliers

to the open position.



K4601

#### VIDEO APPLICATIONS

#### **AUDIO / VIDEO MODULATOR**

If it is desired to connect a video signal originating from a camera or other video source to a normal TV set, you will need this modulator. The audio and video signal is converted into a UHF TV signal so that the signal can be received through the TV antenna input. In certain countries (find out from your national telecommunications authority) it is permitted to use this modulator as a mini-transmitter by connecting a small antenna to it. With this facility it is possible to receive the signal from the video recorder or camera elsewhere within your home (range 30m, 98', approx.). The kit comes complete with housing and antenna connector.

Input : audio and video · Output : UHF channel 21 (450-500MHz adjustable) · Supply voltage : 12 to 15VDC / 100mA · Dimensions : 70 x 104 x 30mm, 2.8" x 4.1" x 1.2"

1 : PS1203

#### VIDEO DIGITISER FOR IBM COMPATIBLE PC

This is a real time video digitiser card intended to use with IBM compatible personal computers (PC) with VGA or higher video-monitor. The card can be plugged into any expansion slot within the computer. The digitiser converts video signals supplied by a TV set, a camcorder, a video recorder, or a video camera into digital data that can be processed by the PC. The video signals (PAL compatible) are converted into 512 x 512 pixels and 256 grey levels; still RGB signals (colour) are converted into 16.7 million colours. The digital image is converted into a TIFF (Tagged Image File Format) or BMP (Bitmap) file that can be processed further by almost any graphics program that runs under MS-DOS or Windows. High quality pictures are achieved by using rather high (10MHz) sampling rate and using

a built-in phase locked loop.

K8100

System requirements : PC 286 or higher VGA video card or higher · Free XT

slot · Windows 3.1 or higher

Sidt - Writdows 3.1 or higher

Black / white : Resolution : 512 x 512 pixels - Grey levels : 256 - Sample frequency : 10MHz
- Input signal : composite PAL video (15625Hz line frequency)
- Output file format : TIFF (8 bits) or BMP

Colour : Resolution : 512 x 512 pixels - Colour input signal : RGB - Number of colours :

16.7 million - Output file in colour : TIFF (24 bits) or BMP

#### VIDEO RGB CONVERTER/PROCESSOR

To process a PAL colour video signal it first has to be converted back into the original Red, Green and Blue signals. In this way the colours can be adjusted separately along with, the colour intensity, brightness and contrast. After processing, the signal can then be converted back into the PAL video signal. A choice can be made between PAL Video or RGB outputs. In addition a place has been provided on the VIDEO and RGB PROCESS PCB for a UHF modulator (our type RFMOD), such that the antenna input of the TV or video can also be used. It is also possible to connect a SVHS input signal. The RGB output is highly suitable for controlling our K8100 video digitiser card, so that PAL video signals can also be digitised in colour.

Colour system: PAL (CCIR) · Controls for brightness, contrast and saturation · Separated controls for Red, Green and Blue · Composite video input (RCA-connector) · RGB input (option) · Input level : 1Vpp · Input impedance : 75 ohm Composite video output (RCA-connector) · RGB-output : 9-pin SUB-D (suited for Velleman digitiser card K8100) · Output level : 1Vpp · Output impedance : 75 ohm · RF antenna in/output (in option RFMOD) · Housing included · Power supply : 16VDC / 0.5A unregulated PCB dimensions : 170 x 140mm, 6.7" x 5.5' Dimensions : 200 x 67 x 170mm, 7.9" x 2.6" x 6.7'





**VIDEO APPLICATIONS** 

K4600

HOUSEHOLD APPLICATIONS

#### **DUAL ELECTRONIC DICE**

Board game provide an excellent source of pleasant and healthy entertainment. However, the dice can be a constant source of distraction: they fall off the table, allow cheating, one or more players don't see the results properly and so on. There can be no doubt at all about the result displayed on this electronic dice module, and cheating is out of the auestion.

Everybody who owns a shortwave receiver may already have tried to decode those mysterious K2659

Alphanumeric LC-display · 1 line of 16 characters · Power supply : 2 x 7 to 8VAC / 150mA or 9 to 12VDC / 100mA · PCB dimensions : 70 x 115mm

morse messages. Unfortunately, intensive training is required to follow experienced signallers or automatic stations. This decoder

easily keeps up with the fastest signallers,

a display. All messages can be easily read

without any prior knowledge of morse code!

and neatly "notes" everything on

: WCAH2851

: 2090050M

: PS1203

Two fully independent dice · At your choice you can play with one or two die · Displays are switched off automatically after 30 seconds to save battery power · Power supply : 8 to 12VDC or 6VAC / 60 mA · PCB dimensions : 76 x 70mm, 3" x 2.8"

: BA4

: 1060012M

**MULTI-TONE CHIME** 

Electronic tones can be generated simply and

cheaply using the device. This kit is primarily

intended for use as a replacement for the

traditional mechanical doorbell. Of course,

it can also be used for many other types

of applications. The number of tones

may be selected up to a maximum of

hree, each of which is output one after

locate the place being called. Volume

the other. This can be used to help

and tone can also be set. The existing bell transformer can be

used as a power supply.

PS905AC

· PS905

#### **ELECTRONIC RECORD/PLAYBACK MODULE**

Excellent sound quality is what characterises this module. How many applications are there were a short message has to be repeated many times? Think of the doorbell: let the visitor know that you will be with him in a moment. Or welcome your customers with a cheerful greeting. Make it clear to would-be burglers that although you are not a home, your alarm system will alert the whole neighbourhood if they make any attempt to gain entry. And then of course there are the less serious applications: in toys, ice-breakers at parties, etc.

K4400

Recording time : approx. 12 seconds per module · Possibility for multiple modules to be connected in cascade Up to a maximum of 5 different recordings can be selected (at 2.4 s/message, with optional rotary switch) even without power · Loudspeaker output : 8 ohm · Supply voltage 9 to 12VAC or battery supply 6VDC (4 x 1.5V)

Dimensions: 125 x 71mm, 4.9" x 2.8"

: WCAH2851

1 : PS1205AC



**SUPER MINI 2.5W** 

**AUDIO AMPLIFIER** 

Small PCB for both pre-amplifier and

power amplifier, which may be used separately. No adjustments required.

#### AUDIO/HIFI

Adjustable tone and volume control · 1, 2 or 3 tones selectable · Loudspeaker output : 0.3W / 8ohm · Supply : 6 to 9VAC / 0.2A or 4.5V battery (3 x 1.5V) · Idle current less than 10µA ·

1090025M

## **7W AMPLIFIER**

Dimensions: 53 x 59mm, 2.1" x 2.3 Usable battery housing: BH331B

This small amplifier is constructed around the TDA2003 IC, capable of delivering 4Wrms at 4ohms. The IC is completely thermally and short-circuit protected. A conventional direct current can be connected as supply.

<4001

K3400

K6600

: WCAH2851, G416, G410

Music power output: 7W / 4ohm · RMS output: 3.5W Adhm and 2W / 8ohm · Total harmonic distortion : 0.05% (1W / 1KHz) · Frequency response : 20Hz to 20KHz (-3dB) Signal/noise ratio : 86dB (A weighted) · Input sensitivity : 40mV / 150Kohm · Overload and short-circuit protected · Supply voltage : 15VDC (8 to 18VDC possible) / 0.5A Dimensions : 55 x 35mm, 2.2" x 1.4"

M: M4001 7W amplifier module

PS1208 of PS1508



Power supply : 4.5 to 15VDC · Input sensitivity - power amplifier : 150mV / 20Kohm - pre amplifier : 20mV / 200Kohm · Frequency response : 60Hz to 15KHz · Max. output power : 2.5W (40hms / 12V)

Dimensions: 42 x 32mm, 1.7" x 1.3

M2637 Supermini 2.5W audio amplifier module ₩ :1120050M

() : PS1205

directly connected to the unit.

Short circuit protection.

**AUDIO/HIFI** 

This small amplifier is constructed with the TDA1521 IC, with a maximum supply capability of 2 x 15Wrms (4ohm) of 2 x 10Wrms (8ohm). The IC is thermally and short-circuit protected. Additional rectifier and smoothing filter are unnecessary, as alternating current can be

STEREO AMPLIFIER K4003

: 1150080M

2 X 30W

Music power output: 2 x 30W / 4ohm · RMS output: 2 x 15W / 4ohm or 2 x 10W / 80hm · Total harmonic distortion: 0.07% (1W / 1kHz) · Channel separation: 70dB Frequency response: 7Hz to 60kHz (-3dB) · Signal/noise ratio : 98dB (A Weighted) Input sensitivity: 300mV / 20Kohm · Transient suppression on switch on/off Overload and short-circuit protection (max. 1h) · Supply voltage : 2 x 12VAC / 2A (50W transformer) · Dimensions : 69 x 51mm, 2.7" x 2

M: M4003 2 X 30W amplifier

: 212048 of 8012



K4040B





#### STEREO VALVE AMPLIFIER

For most of us a high power valve amplifier is unaffordable. This kit changes that, so that now everybody can enjoy that sublime "valve sound". The sound of valves has never been surpassed, nor by transistors, nor by FETs. In the course of developing this amplifier, special attention was given to the housing so that the expensive valves are on display in a way that is very pleasing to the eye. The weakest point of an valve amplifier are the output transformers; that's the reason why we use ultra-linear and over-rated output transformers (toroidal) to guarantee a rich bass response. To extend the life of the precious valves, the amplifier is provided with an switch on delay, so that the high voltage is switched on when the valves are warmed up.

#### **BLACK VERSION (K4040B)**



One big main PCB, for easy mounting and wiring, use of high quality capacitors and components.

Output power: 2 x 90Wrms music power for loads of 4 or 8 ohms
Up to 2 x 15Wrms in class A
Power bandwidth: 15Hz - 40KHz
(-3dB ref. 50W)
Frequency range: 8Hz 80KHz (-3dB ref. 1W)
Harmonic distortion: 0.08%
(1KHz / 1W) / 0.7%
(1KHz / 90W)
Signal-to-noise ratio: > 105dB
(A-weighted ref. 90W)
Channel separation: >75dB (ref. 90W)
Input impedance: 34Kohms
Input sensitivity: 1Vrms at 95W
Damping factor: >10 (100Hz)
Weight: 17Kg
Dimensions: 425 x 130 x
350mm, 16.7" x 5.1" x 13.8"

TECHNISCHE SPECIFICATIES




FEATURES: - Pure valve sound with high quality EL34 valves - High quality black and chrome housing - Chrome valve socket covers Easy bias adjustment with LED indication Removable bottom for easy access and service High quality capacitors and components - Gold plated input and speaker terminals - Standby function "Soft start" circuit for power transformer



High quality gold plated speaker terminals:



Easy bias adjustment behind front panel, with LED indication.



Removable bottom cover for easy access and service.

Available in black finish (K4040B) or in chrome finish (K4040) Also available mounted : M4040B (black finish) and M4040 (chrome finish)







#### K4004/5 UNIVERSAL MONO/STEREO AMPLIFIER

Universal, robust and compact are the words to describe this amplifier.

#### UNIVERSAL:

A stereo or a mono amplifier. Three input sensitivities are selectable.

#### SOLID:

Overload and short-circuit protection, protection against incorrect power supply polarity and thermally protected too (option for K4005). Speaker transient suppression.

The PCB housing also functions as the heat sink. The amplifier may be used as a built-in module, or as a free-standing unit using one of our enclosures

#### 200W MONO/ STEREO **AMPLIFIER**

For installing a single amplifier an HB220921 plate set and ALP210 front panel can be used, together with an APS200 power supply and a 16020 or 22520 transformer. For installing two amplifiers the HB330922 plate set can be used with an APS200 power supply and 30020 transformer.

RMS output power: 2 x 50W / 4ohm; 2 x 40W / 8ohm · RMS mono-bridged power: 100W / 8ohm · Total music output: 200W · Harmonic distortion: 0.01% at 1KHz · Signal-to-noise ratio: 102dB (A weighted) · Stereo channel separation : 85dB · Damping factor (at 100Hz) : > 1000 · Input impedance : 22Kohm · Input sensitivity : 300mV, 550mV or 1V switchable · Thermal protection (max. 1h) · Short-circuit and overload protection (max. 10 sec.) · Power supply : + 28VDC and - 28VDC max. · Consumption : 2 x 4ohm or mono-bridge 8ohm : 4A max. Consumption 2 x 80hm : 2.5A max. Dimensions : 210 x 85 x 64mm, 8.3" x 3.3" x 2.5'

M : AMP100

AUDIO/HIFI

#### **APS200 POWER SUPPLY FOR** K4004 AND K4005

77	Needs tran	sformer:		
	Kit Nr.	Speaker	Power supply	Transformer
	K4005	2 x 8ohm	2 x 30VAC / 225VA	type 22530
	K4005	2 x 4ohm	2 x 22VAC / 300VA	type 30022
	K4005	1 x 8ohm	2 x 22VAC / 300VA	type 30022
ı	K4004	2 x 8ohm	2 x 18VAC / 160VA	type 16018
٩	K4004	2 x 4ohm	2 x 18VAC / 225VA	type 22518
	K4004	1 x 8ohm	2 x 18VAC / 225VA	type 22518

AP\$200

#### **400W MONO/STEREO** AMPLIFIER

For installing a single amplifier an HB360928 plate set and ALP350 front panel can be used. For installing two amplifiers, the HB430936 plate set can be used. A power supply module APS200 (without transformer) and a special power supply to use the amplifier in the car (K3508 or SPS200) are also available.

#### K4005

see tabel

OPTIONAL

RMS output power: 2 x 100W / 4ohm; 2 x 75W / 8ohm · RMS mono-bridged power: 200W / 8ohm · Total music output: 400W · Harmonic distortion: 0.003% at 1KHz · Signal-to-noise ratio: 96dB (A-weighted) · Stereo channel separation: 76dB · Damping factor (at 100Hz): > 2000 · Input impedance: 22Kohm Input sensitivity: 150mV, 300mV or 950mV switchable · Supply voltage for 8 ohm: + 40 to 45VDC and - 40 to 45VDC / 2.5A · Supply voltage for 4 ohm or mono: +30 to 35VDC and - 30 to 35VDC / 5A · Dimensions: 350 x 62 x 85mm, 13.8" x 2.4" x 3.3"

M : AMP200



K3508

K3510

#### IN-CAR POWER SUPPLY FOR AMPLIFIER

This Power Supply Unit allows a conventional amplifier or amplifier module to be used in a car. Our K4005 amplifier or the AMP200 module are ideally suite for this purpose. The advantage of a separate supply-module is that the thick connecting wires to the battery can be kept very short, reducing power-loss to a minimum. The amplifier can be placed as close as possible to the loudspeakers (car-boot), maintaining optimum damping giving an excellent bass response. To avoid interference the 0V output is separated from the car chassis. The unit comes with its own case.

Input voltage K3508: 10 to 15VDC / 30A max. · Input voltage K3510: 20 to 28VDC / 15A

Output voltage: + 35V and - 35V symmetrical (non-regulated) · Maximum output power: 300W

· Efficiency: 90% max. · Separate 0V output · Switched by remote control (12V)

· Only suitable for music loads · Dimensions: 210 x 84 x 50mm, 8.3" x 3.3" x 2"







#### 600W MONO/STEREO MOSFET AMPLIFIER

This audio power amplifier meets the strictest standards for quality and robustness. Using a very special circuit the end stage is always set to CLASS A, without any unnecessary loss of power. That is why it is called "EFFICIENT CLASS A". It is made up of two separate mono amplifiers. By switching both channels into a bridge configuration, a mono amplifier with double power is obtained.

A major advantage of this amplifier kit is that NOT A SINGLE ADJUSTMENT is needed to any of the settings! It comes complete with heat sinks, transformers, housing and front panel. Optionally, a K4021 LED power meter is available.

K4020

Music power: 2 x 300W / 40hm; 2 x 200W / 8ohm · RMS power : 2 x 155W / 4ohm ; 2 x 100W / 8ohm · Bridged power : 600W music power: 300Wrms / 80hm · Harmonic distortion: 0.005%

Damping factor: > 600 · Input sensitivity: 1Vrms · Signal-to-noise ratio: 112dB (A-weighted) · Frequency response: 3Hz - 120kHz · Speaker switch-on delay and protection · Thermal and short-circuit protection · Dimensions : 425 x 90 x 355mm, 16.7" x 3.5" x 14" · Weight : 11Kg, 24 lb

#### LED POWER METER FOR K4020

This is built into the K4020 MOSFET amplifier in order to display amplifier power output. The meters are mounted behind the correct scale, which is also illuminated, according to the speakers connected to the amplifier (4 or 8 ohms). When the amplifier is switched into a bridge configuration, then both meters may



AMPLIFIER This amplifier is the mono version of

**300W MONO MOSFET** 

the K4020 amplifier, but comes without a housing. Heat sink and transformer are included. Ideally suited for installation in disco bars and active speaker systems.

If the assembly should be enclosed in a housing, a number of panels are available which, together with the heat sink, form the complete enclosure. Mono (1 x K4020) panel set HB360928 Stereo or bridged (2 x K4020) : panel set HB430936

K4010

see K4020 but mono · Dimensions (without transformer): 350 x 140 x 90mm, 13.8" x 5.5" x 3.5'

K4021

Stereo scale (vertical): 0.001 to 100W / 80hm; 0.002 to 200W / 40hm, divided over 12 LEDs Scale distribution with mono bridge configuration (horizontal) : 0.001 to 400W / 8ohm divided over 24 LEDs · 2 x 16 LEDs for scale llumination · Supply voltage : + and - 40V from K4020

#### DIGITAL SYNTHESISER FM TUNER



This high-quality FM receiver is the ideal complement to our K4100 pre-amplifier. It can be used with other amplifiers also. The idea behind is to make adjustments as easy as possible, without special measuring equipment. The high-frequency end is therefore assembled and pre-set in the factory.

Comes complete with housing.

each preset · 2 antenna inputs (selectable) · Automatic each preset · 2 anienna inputs (serectaire) · Autorinatorecognition of stations already stored during tuning · Signal strength indication · K4101 remote control unit in option · Dimensions : 425 x 50 x 350mm, 16.7" x 2" x 13.8" · Weight : 5kg, 11 lb

Functions: 40 presets · Station name input for

#### DIGITALLY CONTROLLED PRE-AMPLIFIER

A pre-amplifier is an indispensable device for controlling a power amplifier, such as e.g. our K4040 valve amplifier or K4020/K4010 MOSFET amplifiers. When developing this pre-amplifier we opted for DIGITAL control of all functions, so that it contains no potentiometers at all ! All functions, such as volume, tone control, balance and input selection can be operated using push buttons and a LED display gives a clear indication of all settings. All functions may be operated with a remote control unit (K4101 available as option). A switched mains power output has also been provided, which allows the rest of the installed equipment to be switched on and off using the remote control unit. Your own priority settings can be programmed in, which become the default setting when the unit is switched on, and can be recalled at any time.

K4100

Input sensitivity: PHONO: 5.5mV / 50kohm; CD: 500mV / 32kohm; TUNER, TAPE1 & 2: 360mV / 22kohm · Output level: LINE: 1V · Signal-to-noise ratio (A weighted): PHONO: 75dB; TAPE, CD, TUNER: 100dB · Total harmonic distortion: 0.01% · Frequency response: 8H0z - 150kHc (-3dB) · Channel separation: 90dB · Crosstalk: -99dB · Headphones output: 280mW / 32ohms · Mains output: 5A · Consumption: 6W max. · Dimensions: 425 x 50 x 350mm, 16.7" x 2" x 13.8" · Weight: 5kg, 11lb

#### 15 CHANNEL INFRARED TRANSMITTER FOR K4100 / K4500

This IR transmitter may be used to remotely operate our pre-amplifier (K4100) or tuner (K4500). A special key has been provided, which allows the memory content (or stations in the case of the tuner) to be preserved. Not only its versatility, but also its aluminium housing and the special VELLEMAN tactile keyboard makes this remote control unit kit unique.

K4101

Transmitter/receiver range: +/- 30m, 98' · Supply voltage: \*9V battery · Dimensions: 50 x 22 x 175mm, 2" x .9" x 6.9"

K4500

#### **AUDIO SPECTRUM ANALYSER**

An audio equaliser to display the composition of an audio signal. For this purpose the spectrum is divided into 10 frequency bands, to each of which a type of VU meter is connected. This analyser can be used together with a good microphone (flat response from 20Hz to 20KHz) and a pink noise generator to adjust the equaliser in accordance with the acoustic behavior of the room and the speakers, or simply connected to your amplifier.

Number of bands: 10 · Center frequencies: 32, 64, 125, 250, 500, 1K, 2K, 4K, 8K, 16KHz · Frequency range: 20Hz .. 20KHz (+/-2dB) · Range: 20dB · Resolution: 2dB / LED · Sensitivity: Line input: adjustable between 1000mV and 2Vrms / Microphone input: adjustable between 1000mV and 201ms/
Microphone input: adjustable between 1mV and
20mVrms - Input impedance: Line input: 100Kohm /
Microphone input: 10Kohm - Power supply: 2 x 9V
transformer or 12-15VDC / 0.75A





#### PINK NOISE GENERATOR

To analyse the acoustic properties of a room (usually a living room), a good pink noise generator together with a spectrum analyser (e.g. kit K4300) is indispensable. Moreover, a microphone with as linear a frequency characteristic as possible (from 20Hz to 20KHz) is needed. If you have an equaliser (e.g. kit K4302) available, then the response can not only be checked but also corrected. Easily adapted to produce "white noise"

> Pseudo random digital noise · Regulator sliding length: 33 bit · Clock frequency: adjustable between 30 and 100KHz · Pink noise filter: 3dB / octave (20Hz ... 20KHz) · Output voltage : 150mVrms · Output impedance : 1Kohm · Power supply : 9 - 12VAC or 12 - 15VDC / 5mA · PCB dimensions : 72 x 43mm, 2.8" x 1.7"

> > 19: G410



**AUDIO/HIFI** 

#### 10 BAND GRAPHIC **EQUALISER**

This equaliser enables you to adjust the entire audio spectrum to suit your own taste, octave by octave. The equaliser is built in such a way that it can be easily extended to stereo applications (2 x K4302).

K4302

K4301

Number of bands: 10 · Centre frequencies: 32, 64, 125, 250, 500, 1K, 2K, 4K, 8K, 16KHz · Frequency range (controls set to zero): 5Hz ... 100KHz (-3dB) · Gain (controls set to zero): 0dB · Control range: -10dB to + 10dB · Total harmonic distortion (1KHz / 0dB): <0.02% · Signal-to-noise ratio (controls at zero): >110 dB (A-weighted) · Channel separation (1KHz / 0dB): >95dB · Max. output voltage : 2.5Vrms · Input impedance : 4.7Kohm · Power supply : 10VDC / 10mA regulated · PCB dimensions : 140 x 80mm, 5.5" x 3.1"





#### POWER SUPPLY AND SWITCHING MODULE

This kit consists of 2 parts: 1. Power supply and connection module (on the back panel). This consists of : power supply for all modules (transformer 2 x 12VAC / 1A not included; equaliser connections: EQUALISER IN - EQUALISER OUT - TAPE OUT.

 Switching module for all functions of the spectrum analyser and the equaliser. This consists of : mains switch ON / OFF +

LED indicator: Equaliser input PINK NOISE/LINE; Tape output : LINE/EQUALISER : Analyser input : LINE/EQUALISER ; Level control for the spectrum analyser.



K4300

= : 2120250M'ST of 1512

#### FRONTPANEL FOR VELLEMAN **EQUALISER SYSTEM**


This front panel has been designed for the following Velleman kits, to provide a complete unit : - K4300 : spectrum analyser display - K4301 : pink noise generator (command button) - K4302 : 10 band graphic equaliser (two required for stereo)

- K4303 : power supply and switching module (the switching module is mounted onto the front panel)

This front panel has been developed for mounting in a standard 19" rack, 2 units high. A corresponding knob for the sliders is available (KNSLEQ) (20 knobs required).

F4302

K4303





# TECHNICAL SPECIFICATIONS OF THE VELLEMAN AUDIO MIXER

	INPUT IMPEDANCES
- Phono	47Kohm / 180pF
- Stereo line	47Kohm
- Mono line	100Kohm sym. /
	47Kohm asym.
- Microphone	10Kohm sym. /
	5.6Kohm asym.
- Effect return	47Kohm

- Ellect return	4/NOIII
	INPUT SENSITIVITIES
- Phono	5mV80mVrms
- Stereo line	100mV1.5Vrms
- Mono line	50mV1.5Vrms
- Microphone	1mV30mVrms
- Effect return	775mVrms

	(A-weighted)
- Phono	80dB
- Stereo line	83dB
- Mono line	81dB
- Microphone	80dB
	EDECLIENCY DESDONSE

	I HEGOLING I HESPONSE
- Phono	RIAA curve ± 1dE
- Stereo line	20Hz - 100kHz (-3dB)
- Mono line	20Hz - 100kHz (-3dB)
<ul> <li>Microphone</li> </ul>	20Hz - 15kHz (-3dB)

**OUTPUT IMPEDANCE: 1 Kohm** 

SIGNAL-TO-NOISE RATIO

#### AUTOSTART OPEN COLLECTOR OUTPUT: 24VDC / 50mA(max.)

- Per channel BASS 50Hz ± 12dB MIDDLE 1KHz ± 15dB TREBLE 15KHz ± 12dB

- Master BASS 50Hz ± 15dB TREBLE 15KHz ± 15dB - Monitor Center frequency : 100Hz - 10KHz Q-factor 0.4 - 2.5

Attenuation 0dB - 30dB

OUTPUT LEVELS

- Master	0.775 / 1.5 / 2.5Vrms
- Monitor	0.775 / 1.5 / 2.5Vrms
- Effect	0.775Vrms
- Tape rec.	0.775Vrms
- Headphones	0.1W (4ohm) / 0.2W
	(8ohm)
0.4W/(1	60hm) / 1 25W (320hm)

0.4W (16ohm) / 1.25W (32ohm) 0.5W (100ohm) / 0.1W (400ohm)

OVERLOAD LIMIT: 7dB
OVERLOAD INDICATION: 3dB
TOTAL HARMONIC DISTORTION: 0.05%
CROSSTALK: (1KHz) 45dB
FADER RANGE: 90dB
AUTOSTART TRIGGER LEVEL
10% of slider hub ON

The front consist of two parts:
- a blank 3mm, .118 in, thick aluminium
panel, with all the necessary

25% of slider hub OFF


holes and slots.
- a self-adhesive polyester film (black with white text), with windows for the VU meters and peak indicators, and with all the necessary perforations for switches and potentiometers.

They are available in two sizes: F/S: 6 channels of 267 x 482mm, 10.5" x 19"

F/L: 12 channels of 428 x 800mm, 16.9" x 31.5" For both versions one set of knobs is available:

KN/MIXS: for the 6 channel version KN/MIXL: for the 12 channel version

#### PROFESSIONAL MODULAR MIXER PANEL



#### MAKE YOUR OWN MIXING PANEL

# DUAL INPUT AMPLIFIER MODULE

Two input amplifiers, each may be built as:

- Mono microphone input, symmetric
or asymmetric
- Mono line input;
symmetric
- Stereo line input
- Stereo phone
input
Each amplifier
has one gain control
(±25dB)



#### Needed modules:

nr.	6-channels	12-channels
K2661	3	6
K2662	3	6
K2663		6
K2664	1- 12-14	1
K2665	A: / K	1
K4306		1
K2667	1 7000	1
K2668	3	6
F/S	1600007	-
F/L	5-0	1
KN/MIXS	Total Street	-
KN/MIXL		1
3018	1	
5018		1

K2661

K2662

Two stereo channels Gain adjustment : 25dB · Signal to noise ratio :
> 80dB · Total harmonic distortion : <0.05%
· Frequency response : 20Hz - 20KHz (0.5dB)
· RIAA correction : >1dB
· PCB dimensions : 63 x 98mm, 2.5" x 3.9"



# DUAL FADER MODULE

By using high-quality, DC controlled electronic volume controls, crackling from slide potentiometers has been completely eliminated. For each channel a PFL (Pre-fade listening) switch, a peak indicator (+3dB) and an auto start output for turntables (pulse or continuous) is available.

Two stereo channels · Peak indication : +3dB · Signal to noise ratio : >90dB · PCB dimensions : 138 x 98mm, 5.4" x 3.9"







#### **DUAL TONE CONTROL MODULE**

Two stereo channels on a single PCB: Independent control of: - balance and panning-bass, medium or treble tone- monitor level- effects level

The monitor and effects signals coming from the different tone control modules respectively are converted by the K2665 monitor and effects module, to a mono monitor output (for stage) and a mono effects output (for echo chamber etc.)

K2663

K2664

Two stereo channels - Tree tone controls (50Hz, 1KHz, 15KHz, + and -12dB) · Signal to noise ratio: >92dB · PCB dimensions: 203 x 98mm, 8" x 3.9"

> **MASTER AND HEADPHONE** MODULE

Stereo mixer amplifier with controls for output level, balance, treble and bass tones. Mono/stereo switch.

Smal VU meter with two rows of 5 LEDs Headphone amplifier with volume control and selector switch for PFL, master output, monitor and effects · Three output levels: 0.775, 1.55 and 2.5Vrms · Signal to noise ratio : >90dB · Bass : +/- 15dB · Treble : +/- 15dB · PCB dimensions : 148 x 143mm, 5.8" x 5.6"

MONITOR AND EFFECTS MODULE

Monitor mixer amplifier (mono). Parametric equalizer with controls for attenuation, center frequency and bandwidth to prevent microphone "howl". Effects mixer amplifier with output level control. Effect return control to mix the processed signal directly into the master output, without using an additional input

> Two stereo channels · Three band tone control : 50Hz, 1KHz, 15KHz (+ and - 12dB) Signal to noise ratio: > 92dB
> PCB dimensions: 58 x 203mm, 2.3" x 8"

#### **POWER SUPPLY** MODULE

Ideal for both types of mixer panels, up to 12 channels. Transformer not included. (Toroïdal core 2 x 18V / 30VA for 6 channels, or 2 x 18V / 50VA for 12 channels)

Symmetric voltage output : + 24VDC and - 24VDC / 2A max. PCB dimensions : 60 x 60mm, 2.4" x 2.4"

for 6-channel mixer: 3018 : for 12-channel mixer : 5018

#### **DUAL STEREO VU METER** MODULE

AUDIO/HIFI

If all inputs of the mixer panel are to be viewed or pre-adjusted, then this is indispensable. This module contains 2 stereo VU meters with 2 x 5 LED indicators and can be used with the 6 or 12 channel mixing panel. May also be used with other equipment, to indicate the output level of an amplifier.

K2668

K2665

Indication: -13, -8, -3, 0, +3dB Sensitivity: 0dB = 0.775Vrms (easily adjustable) · Supply voltage: 14 - 18VDC / 62mA · PCB dimensions: 28 x 98mm, 1.1" x 3.9"



K2667

This stereo speaker protection prevents switch-on clicks and DC components on the output of the amplifier connected

K4700

Switch-delay: +/- 6 seconds DC protection: +1V/-1V · Max. input voltage: 200Vpp + DC · Max. switching current: 10A · LED indication for: WAIT (switch-on delay) and ERROR (DC on speaker output) · Supply voltage : 220VAC · PCB dimensions : 55 x 125mm, 2.2" x 4.9"

: WCAH2851

#### DC PROTECTION FOR LOUDSPEAKER

Burn out of a power amplifier's output stage nearly always results in a dangerous direct current to the loudspeaker's terminals. In turn, this results in loudspeaker burn out. This protection unit, requiring no supplementary supply, is simply mounted between the amplifier and the speaker in the speaker cabinet and disconnects the speaker as soon as a direct current appears. Also ideally suited for use in the car.

Maximum input voltage : 90VDC · Maximum contact current : 10A · Minimum safety voltage : 10VDC· No external supply needed · Dimensions : 40 x 67mm, 1.6" x 2.6"

M4701A: Loudspeaker DC protection up to 30W max. M4701B: Loudspeaker DC protection up to 300W max.



K470

K4305



K4304

K4306

#### MONO 10 LED **VU METER**

VU meter with a scale consisting of 10 LEDs and an adjustable input. Dot or bar indicator. Supplied with 1 front panel suitable for horizontal or vertical mounting.

Range: -20dB to +3dB
 Power supply: 10 - 15VDC / 250mA
Input sensitivity: low input 150mV to 6Vrms
(47K), High input 1.5V to 60Vrms (470K)
 Dimensions: 37 x 68mm, 1.5" x 2.7"

: 1120007M

: PS1203

**PRECISION** 

TEREO VU

Precision VU meter.

2 x 15 LEDs. Bar or spot

indicator. Can be used for the Velleman Audio Mixer.

Scale from: -23dB to +5dB (linear scale between -4 and +5dB) · Precision : ± 0.5dB (1KHz) · Input impedance : low input : 150mV · 5Vrms ; high input : 1.5V · 50Vrms · Frequency range : 20Hz · 30kHz (-3dB) · Power supply : 12 · 15VDC

/ 300mA · Dimensions : 150 x 57mm, 5.9" x 2.2

METER

**LEDs** 

2 X 15



Stereo VU meter with 2 x 10 LEDs (dot or bar indicator) and an adjustable input. Included in package: 1 front panel suitable for horizontal or vertical mounting.

Range: -20dB to +3dB · Power supply: - 15VDC / 250mA · Input sensitivity : low input 150mV to 6Vrms (47K) / High input 1.5V to 60Vrms (470K) · Dimensions : 37 x 68mm (x2), 1.5" x 2.7" (x2)

(D : PS1203

#### **AUDIO POWER METER**

10 LED scale, up to 2000Wrms power measurements. Does not need a special power supply, because it is supplied directly from the speaker output. Ideal for car audio systems and PA systems. Also usable for bridged amplifiers. The unit can be used both horizontal and vertical. The kit comes with a front panel and four attractive front stickers, for the different scales. K4307

Four different scales :

- at 4 ohm load in low power mode: 0.3 to 400Wrms
- at 4 ohm load in high power mode: 10 to 2000Wrms
- at 8 ohm load in low power mode: 0.15 to 200Wrms
- at 8 ohm load in high power mode: 5 to 1000Wrms

Minimum input sensitivity :1.1Vrms (low power mode) · Maximum input voltage : 130Vpeak (high power mode) · Current consumption : 25mA at full scale - Luminous intensity: 8 to 20mcd / LED

Dimensions: 120 x 40 x 28mm, 4.7" x 1.6" x 1.1"

M4307A: 8 ohm load in low power mode: 0.15 to 200Wrms M4307B: 4 ohm load in low power mode: 0.3 to 400Wrms M4307C: 8 ohm load in high power mode: 5 to 1000Wrms M4307D: 4 ohm load in high power mode: 10 to 2000Wrms

#### SOUND GENERATOR

The ideal device for DJ's, jingles for radio stations or just to attract attention. With one output for direct connection to a speaker and one line output for connecting to a mixer panel or amplifier. The following effects may be generated directly by means of a push button: Machine gun

European siren · Phasor gun

: WCAH2851

Racing car with motor howl Screeching of car tires on a curve Explosion Mortar fire followed by explosion Music : "Wild charge tune" or "Snake charmers tune" · US siren

Supply voltage : 8 - 10VDC / 100mA or 9V battery Line output : 1Vrms · Speaker output : 1W · PCB dimensions : 75 x 75mm, 3" x 3"

**端**: 109003OM

: PS905



may be used as a free-standing amplifier with speaker, e.g. to listen to a telephone conversation, or the output may be connected to an amplifier or mixing panel (e.g. radio stations). The circuit is ideally suited for integration with the Velleman modular mixing panel.

**TELEPHONE** 

AMPLIFIER

This telephone amplifier

Input: isolation transformer interface · Speaker output : 0.5W / 8ohm · Line output : 0dB (0.775Vrms) · Power supply : 7 - 9VAC or 9 - 12VDC / 150mA PCB dimensions: 63 x 52mm, 2.5" x 2.1

== : 2090060M : PS1203

: G416 or WCAH2853




K4401









#### UNIVERSAL STEREO PRE-AMPLIFIER

Universal low-noise stereo pre-amplifier.

Frequency range: 40Hz - 30kHz (-3dB) · Gain: 40dB · Max. input voltage: 50mVrms · Adjustable gain: 40dB max.

Output impedance : 1Kohm
Power supply : 10-30VDC / 5mA
PCB dimensions : 44 x 65mm, 1.7" x 2.6"



K2573

#### STEREO RIAA CORREC-TION

RIAA stereo pre-amplifier for md pick-ups.

Supply voltage: 10 -30VDC / 5mA regulated · Gain (1KHz): 35dB · Input signal: Input impedance: 47Kohm · Adjustable output voltage · PCB dimensions : 44 x 65mm, 1.7" x 2.6"

**> : 1150007M** 



K2572

#### AM/FM ANTENNA AMPLIFIER

The K2622 provides 22dB gain wherever you need it. DC power supply directly or via the coax cable. Metal housing included.

K2622

Gain: 22dB · Power supply: 12V to 15V / 3mA · Input- and output impedance: 50 - 75ohm · Frequency range: 10MHz to 150MHz · Dimensions: 86 x 36 x 24mm, 3.4" x 1.4" x 1"

**端**: 1120007M

**AUDIO/HIFI** 





Mini FM modulator (100-108MHz). Integrated pre-amplifier, to which any type of microphone may be connected. Family broadcasts, babyphone, security. May be received by any portable FM radio or tuner.

K1771

Power supply : 9 - 12VDC · Input sensitivity preamplifier : 5mV PCB dimensions : 45 x 70mm, 1.8" x 2.7"

: G410 of WCAH2853

#### UNIVERSAL MONO PRE-AMPLIFIER

This kit has been developed as pre-module for a number of audio applications where there is insufficient input signal. Applications as a microphone pre-amplifier or for level correction.

K1803

Power supply: 10-30VDC / 10mA Output impedance : 1Kohm · Adjustable output level · Frequency range : 20Hz to 20KHz ± 3dB · Max. input signal : 40mV PCB dimensions : 30 x 44mm, 1.2" x 1.7

Options for power supply: 1120007M + K1823

#### **GUITAR PRE-AMPLIFIER WITH** HEADPHONE OUTPUT

An electric guitar cannot be connected to just any amplifier or audio installation. This pre-amplifier has been designed for this purpose and provides

you with a headphone output, allowing you to practice without disturbing others. Moreover, it is fitted with a special device for tone adjustment, allowing anyone to create their personal sound.



Tone adjustment. Adjustable input sensitivity · Low noise · Headphone output : max. 2 x 50mW / 32ohm · Housing included · Power supply : \*9V battery Dimensions: 70 x 30 x 105mm, 2.8" x 1.2" x 4.1



Enter the world of amazing electronic sounds and noises. Create or imitate sirens of all kinds by adjusting three trimmers. Powerful sound with an additional 2W amplifier on the PCB.

K2604

Required power supply: 8 - 14VDC / 1A Speaker not included PCB dimensions: 79 x 57mm, 3.1" x 2.3'

: WCAH2851

: 112012OM









#### **ELECTRONIC IGNITION** SYSTEM FOR CARS

Gives your car the feel of an expensive luxury car. Better starting and smoother running, particularly at very high and very low RPM. Lower fuel consumption, less pollution, lower servicing costs. Drive economically, drive electronically. Only for petrol/gasoline engines. Only for cars with negative ground.

K2543

· Connection current: 4A Connection speed: up to 500KHz
 PCB dimensions: 70 x 35mm, 2.8" x 1.4"

: G304



MULTIFUNCTION CAR INTERIOR ILLUMINATION UNIT

If, like most of us, you do not have infrared eyesight, then at times you have probably found yourself fumbling for the ignition switch or seat belt in the dark. For people like you we have developed this solution, our car interior illumination unit. With extra control and battery protection.

K3500

Switch-off delay adjustable for 0 to 60 seconds · Power consumption : 13mA · PCB dimensions : 45 x 70mm, 1.8" x 2.8"

: WCAH2855

#### 2 X 100W CAR BOOSTER **AMPLIFIER**

At last a kit that enables you to build an affordable high power amplifier for your car. Thanks to its universal connections, this power amplifier may be connected to any equipment. For trucks, it can be adapted to be supplied from a 24V source. Complete with heat sink and housing.



#### ANTI SPEAKER PLOP FOR **K3503 CAR BOOSTER**

This kit was developed to prevent any annoying plop occurring in speakers when switching the K3503 car booster on and off. In addition, it provides protection for the MOSFET transistors and the car battery (monitoring the voltage drop). The entire circuit can be built into the car booster housing

Soft start of the switched mode power supply Switch-on delay of the speakers: +/- 2 seconds Immediate switch-off of the speakers when switching off the booster · Voltage monitor : switch off at +/- 10V Only suitable for VELLEMAN K3503 2 X 100W car booster · PCB dimensions : 57 x 51mm, 2.3" x 2

K3503

Out<mark>pu</mark>t power:2 x 100W max. · Power <mark>supply</mark>:14.<mark>3V</mark>DC (10 - 16VDC allowed**) · Adjustable to 24VDC (20 - 30VDC** allowed) · Double switched mode power supply (PWM) with MOSFET transistors · CD/LINE/LS input, selectable · Frequency response : 10Hz - 100KHz (CD input) · Input impedance : 47K or 135ohm · Supplied with housing · Dimensions : 250 x 190 x 50mm, 9.8" x 7.5" x 2"

K3506

#### PARKING RADAR

K3502

IF you have problems in parking then this kit is for you. Using (ultrasonic) sound aves, whose f<mark>requency is beyond our</mark> range of hearing, we can "measure" a distance. Consequently, a sensor mounted at the back of the car can give an indication of the distance between your car and the car parked behind you or other obstacles (only at the same height as the sensor). When the preset minimum distance is crossed, an audible signal is generated.

Detection range: 5cm - 1.5m (adjustable) Detection angle: 5° · Supply voltage: 10 - 15VDC /
16mA · Sensor PCB dimensions: 28 x 95mm, 1.1" x 3.7", base PCB: 48 x 125mm, 1.9" x 4.9"

19 : G416

#### CAR ALARM

The alarm detects sudden voltage drops of the battery when the interior, trunk, or hood lights are switched on. To ensure correct operation, a number of control indications have been included, such as: flashing LED to indicate that the alarm is in standby mode after a set time (after you have left the car). Pre-alarm (built-in buzzer) to indicate that the alarm is activated, so that you will not forget to switch it off. The alarm is easy to switch on and off, either automatically or by means of the ignition switch or a

remote control unit. such as the

> K6706A/K6707 K6708/K6709



Detects voltage drops of the battery · Entry delay time : 2 to 30 seconds with buzzer indication · Exit delay time : 2 to 180 seconds with LED indication · Alarm period 60 seconds with automatic reset · Power supply : 12V · Standby current : 25mA · Relay output : 5A · PCB dimensions : 62 x 100mm, 2.5" x 4"

: WCAH2853

#### HEAD LIGHT INDICATOR

This head light indicator may be set for one or two functions. To indicate that the head lights (or the side lights) should be switched off after switching off the ignition contact (battery protection). Or to indicate that the head lights should be on once ignition contact is switched on (obligatory in some countries).

K3505

Continuously repeated alarm tone for lights ON (may be disabled) - Repeated alarm tone for lights OUT Only 3 wires are required for hook-up · Supply voltage : 12V battery · PCB dimensions : 48 x 57mm, 1.9" x 2.3"








WARNING < PROTECTED

#### K3511(RF) / K3512(IR) REMOTE CONTROLLED CAR ALARM SYSTEM



This outstanding car alarm is full of potential, able to connect up with and operate a variety of sensors. In addition, the remote control facility (infra red for K3512) allows the central locking system to be operated together with the alarm.





- Microprocessor technology Multi-functional remote control operation Audio and visual on/off indicators
- Multifunction dashboard mounted LED
- Automatic reset after alarm
  Adjustable voltage drop (reaction to interior lighting)

- Adjustable voltage drop (reaction to interior lighting)

  Voltage drop detection active immediately, or after 5 minutes

  Direct alarm trigger input (direct alarm after triggering)

  Warning alarm trigger input (2 triggers within 15 seconds = alarm)

  Warning input can be switched off with the remote control

  Adjustable shock detector (can be switched off with the remote control)

  Detector input for ventilator in order to avoid false alarms

- Contact switches for bonnet and boot Internal siren for on/off signal and alarm
- Output for external siren and pager (5A)
- Alarm time: 30 seconds Starter interrupter for ignition or diesel fuel pump (15A) Special starter motor interrupter relay (30A) supplied
- Switch on protection if contact is on Output to hazard lights (2 x 6A max.)
- Output for central locking (100mA)
- Selectable code for remote control transmitter and receiver (8.748 codes)
- An unlimited number of remote control transmitters can be used (K6706A, K6708)
- Automatically resets in the event of accidental switch off (60 seconds)
- Connection for extra starter interrupter via security code lock module,
- Special output for triggering record-play module K4400
  Diagnosis facility to identify a triggered sensor at a later time
  Supply voltage: 12VDC, Consumption: 50mA in standby
  Temperature range: -40 to +85°C
- Battery for remote control unit: 12V type V23GA, GP23GA





#### IN OPTIE:

#### **ULTRASONIC** DETECTOR

Detects glass breakage or other movements within the car.



AM959

Professional design · Separate detectors · Adjustable sensitivity
Easy installation · LED indication Power supply: 12VDC



#### ULTRASONIC DETECTOR

Detects glass breakage or other movements within the car.

Adjustable sensitivity · Easy installation LED indication · Power supply : 12VDC

#### RADAR INTRUSION DETECTOR

This model emits a high frequency field that immediately detects intrusions. Ideal for open cars, boats, etc. The detector is not affected by wind, temperature, sound or vibrations. Can be installed out of view.

LED indication · Adjustable sensitivity
· Power supply : 12VDC



This set consists of a illuminated keyboard and a relay. Can be armed/disarmed with a personal 4 digit code. Special key for disarming. Ignition cut-off system will be automatically armed after 15 sec. A flashing red LED indicates that the alarm is armed.

**IGNITION CUT-OFF** SYSTEM WITH KEYPAD

Power supply : 12VDC · 20A STST relay · Dimensions : 55 x 45 x 18mm, 2.2" x 1.8" x 0.7"



15

# SP150





#### WINDSHIELD WIPER CONTROL

Up to 3 different time intervals (2 - 10 - 15 seconds) can be selected for the windshield wipers of your car. It can also be used for used for automatic slide projection. Manual includes installation instructions for most cars.

Relays on PCB Power supply: 12 - 15VDC
PCB dimensions: 82 x 56mm, 3.2" x 2.2"

: WCAH2853

**జ**∷ 112001**2**Μ

#### DIGITAL TACHOMETER

For cars or motorcycle with a petrol engine. May be used as a general purpose revolution counter.

K2625

CODELOCK

Range: 100 - 9900 revolutions/minute · 2 digit display · Easy calibration · Required power supply : 10 - 15VDC / 200mA · PCB dimensions : 80 x 45mm(3.1" x 1.8") + 80 x 60mm(3.1" x 2.4") Front panel dimensions: 0 x 90mm, 2.8" x 3.6"

**> 112002SM** 



Drive more safely in freezing weather. This kit uses a flashing LED to indicate a road temperature close to freezing point; below that point the LED is on continuously. A reliable temperature sensor with mounting stud is included.

K2644

Power supply : 10 - 15VDC / 25mA PCB dimensions : 56 x 42mm, 2.2" x 1.7"

: G404 of WCAH2855

**ﷺ ∶ 1**12<mark>000</mark>7M

# CODE LOCK

This code lock may be used to switch an alarm (e.g. car alarm K3504) on and off, or to open a door lock. An LED on the operating panel indicates the position of the 'lock'. The code is easy to define. Because the operation panel is completely enclosed, it may be used inside and outside the house.

K6400

More than 3000 codes (4 digits)
Relay output: 5A / 220V - Time limit for code entry:
5 seconds - Power supply: 9 - 15VDC or 8 - 12VAC Power consumption: output on: 40mA, output off: 0.3μA · Front panel dimensions: 80 x 80, depth 40mm; 3.2" x 3.2", 1.6" depth

: 1120007M

everything that

is a faithful

comes near it. It

watchdog, which never sleeps and

never has to be

taken out for a walk.

#### 12V OR 24VDC TO 220VAC CONVERTER

For use in cars, trucks, boats caravans or other places where only 1<mark>2 or 24 volt battery power is</mark> available. For supplying audio equipment, video recorders, television, computer, electric shaver, etc.

K3501

ALAKIVIO AINU CAKO

300W output power at 24VDC input 160W output power at 12VDC input · 50Hz crystal oscillator · FET power transistor (heatsink included) Output voltage monitor · Battery voltage monitor · Quiescent current : 0.5A · Not suitable for motors · Transformer available separately (for 12 or 24V) · PCB dimensions : 82 x 110mm, 3.2" x 4.3"

: 80255

**端**: 1609(12V) of 30022 (24V)

#### **ELECTRONIC WATCHDOG**



Power supply: 2 x 8VAC or 9 - 12VDC / 500mA · Choice of two different "dog sounds" · Reacts to surrounding noise with adjustable sensitivity · Speaker output : 2W at 4ohms · PCB dimensions : 142 x 75mm, 5.6" x 3"

: WCAH2851

**端** : 2090120M

D: PS1205

#### **K3507 250W 12VDC TO 230VAC INVERTER** K3509 250W 24VDC TO 230VAC INVERTER

Very compact considering the continuous power of 250W. Light weight (1.4kg, 3.1 lb) and therefore perfectly suitable as travel luggage. Automatic shut-off if battery power is too weak. Electronically protected against short circuit and overload. May start up on short term overloads when connecting difficult loads, such as television, drill, computer, etc. High efficiency and low consumption in case of no-load (0.2A). Fuse protection. Not suitable for refrigerators.

> Input voltage: 10.5 to 12VDC for K3507 (20.5 to 28VDC for K3509) · Maximum current consumption : 25A for K3507 (13A for K3509) · Output voltage : 230VAC (-10%) (possibility of 110V) · Continuous output power : 250W (150W with 110V) · Peak output power : 500W · Output frequency : 50Hz crystal quartz (possible 60Hz frequency) · Output voltage wave : modified sine wave · Size : 270 x 60 x 85mm, 10.6 x 2.4" x 3.4"


K3507

3509





#### Do you want more information about the Velleman High-Q kits? Ask your distributor for the kit catalogue on CD ROM. This handy Dbase can be



KIT DB

activated under Windows 3.1 of higher and gives you not only a comprehensive description but also a picture, technical specifications and some useful tips. Only an English ersion is available

Visit our website: http://www. velleman.be for more

information about our kits.



#### 2 WIRE REMOTE CONTROL RECEIVER

This receiver works together with the 2-wire transmitter, K6700, and allows you to open or close 8 (extendible up to 16) different contacts. For use in model building, model trains, or wherever you want to establish

several connections with only two wires. Easy to connect to K6714.

K6701

Power supply: 6-16VDC · Transmitter and receiver are extendible up to 16 channels · Open collector outputs with LED indications (max. 200mA) · Tested up to 50m, 164' · Dimensions: 95 x 45mm, 3.7" x 1.8"

: WCAH2851 or G416

| : 1 120007M



K6700

#### 2-WIRE REMOTE CONTROL TRANSMITTER

This transmitter K6700 allows you to open or to close 8 (extendible up to 16) different contacts from just two wires. For use with K6701. For use in model building, model trains, or wherever you want to establish several connections with only two wires. Connection of several receivers on one transmitter is possible (several transmitters on one receiver is NOT possible !)

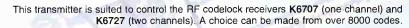
Power supply of the transmitter over the data line . Transmitter and receiver are extendible up to 16 channels · Tested up to 50m, 164' · Dimensions : 45 x 37mm, 1.8" x 1.5'

: WCAH2855 or G404

REMOTE CONTROL UNITS

#### **NEW APPROVED DESIGN**

#### TWO CHANNEL RF CODELOCK TRANSMITTER



K6706A

Two channels · Range transmitter / receiver : +/-30m, 98' · LED on / off and battery indication · Keyholder housing · Power supply : 12V battery type V23GA, GP23A · Dimensions : 35 x 15 x 57mm, 1.4" x .6" x 2.3"



#### TWO CHANNEL RF CODELOCK RECEIVER

This two channel RF codelock receiver forms the ideal remote control of all kinds of applications, where 2 different devices can be controlled on a distance. A choice can be made from over 8000 codes. It is also possible to use several receivers with one transmitter or vice-versa. Our housing WCAH2851 is perfectly suited for the receiver. Works with K6706A RF transmitter.

K6727

Two channels · Easy to assemble : no coils to be made · LED on/off and receive indication for each channel · Two relay outputs : 10A toggle or momentary contact · Separate output to switch on off an car alarm · Power supply : 2 x 9VAC of 12 to 16VDC / 120mA max.

: WCAH2851

#### ONE CHANNEL RF CODELOCK RECEIVER

This two channel RF codelock receiver works with K6706A and forms the ideal remote control of all kinds of applications where a device can be controlled from a distance. Some

applications : garage doors, car alarms (e.g. K3504) and / or central door locking systems, as well as for wireless operation of in-door or out-door lighting, etc. A choice can be made from over 8000 codes. It is also possible to use several receivers with one transmitter or vice versa. Our housing WCAH2851 is perfectly suited for the receiver.

K6707

Easy to build : no coils to be made -

LED on / off and receive indication - Relays output : 10A toggle or momentary contact . Separate output to switch on / off an car alarm · Power supply: 2 x 9VAC or 12 to 16VDC / 100mA max.



: WCAH2851 (K6707)





K6708



INFRARED

CODE LOCK

TRANSMITTER

This transmitter is suitable to control the

can be made from over 8000 codes.

infrared code-lock receiver K6709. A choice

One channel · Distance transmitter / receiver : ± 7m, 23' · LED on / off indication and

Dimensions: 35 x 15 x 57mm, 1.4" x .6" x 2.3"

battery level indication · Keyholder housing · Power supply : 12V battery type V23GA, GP23A, 23, 23M, VR22

#### ONE CHANNEL INFRARED CODE LOCK RECEIVER

If you consider mechanical locks to be difficult and old-fashioned and you keep forgetting the combination of your keyboard code lock or combination padlock, this kit, combined with kit K6708 (infrared code lock transmitter). will provide the ideal solution. In addition, this lock offers the

advantage of remote control. The device can be used for a wide variety of applications, such as opening garage doors, securing buildings or houses, activating or deactivating your car alarm (e.g. K3504) and/or central door locking system, as well as for the wireless operation of in-door or out-door lighting, etc. A choice can be made from over 8000 codes. Moreover, it is possible to combine several receivers with one single transmitter or vice versa. Among others, our WCAH2851 can be used as a housing for

the device

K6709

eccoceae

Works with the K6708 infrared code lock transmitter · One channel · 8748 possible codes Distance transmitter/receiver : ± 7m, 23' · LED on/off indication · LED indication of reception strength · Relay output : 10A pulse or changeover contact · Separate output to activate or deactivate car alarm · Power supply : 2 x 9VAC or 12 to 16VDC / 100mA max. · Dimensions of the main PCB : 76 x 84 x 30mm, 3" x 3.3" x 1.2

#### CALL CODE ACTIVATED SWITCH

This remote control system requires no authorization from network operators as there is no connection to the telephone line. The receiver is switched on and off by letting the phone ring several times (number of rings is adjustable). There are many applications: turning lights on and off at irregular intervals during a long absence, turning on the heating before you drive home or to your weekend residence, and so on ..

K2650

Coded: 42 different codes can be set · Switch-off timer: can be set from 3 seconds up to 56 hours Relay output: 240V / 3A max. · Power supply: 12VDC regulated / 90mA · PCB dimensions: 140 x 73mm, 5.5" x 2.9"

: 1120012M



#### REMOTE CONTROL BY TELEPHONE

This kit makes it possible to turn up to three devices on or off over the telephone. It is also possible to check the condition of a switch (open or closed). Example : when you are away on holiday, you may switch the lights on and off from time to time, check the alarm or turn on the heating before returning home. A major advantage of this circuit lies in the fact that audio signals are used to tell whether a specific output has been turned on or off. Operation is protected by a user defined code, which is simply keyed in from the telephone keypad. If you do not have a DTMF telephone, our separate DTMF generator type PD888 may be used.

A relay is included for one output: 10A / 250VAC · Automatic pick-up can be selected for ± 8 or ± 3 rings · Automatic hang-up if no code is entered within 20 seconds · Supply voltage : 12VAC / 300mA · PCB dimensions : 105 x 130mm, 4.1" x 5.1" · Housing type D30 not included

: D30B

: 1120038M

: PS1205AC



#### THERMOSTAT WITH REMOTE CONTROL VIA THE TELEPHONE

The thermostat is used as any other one, but with the added facility of choosing the day or night temperature setting by means of a telephone. The remote control facility is operated via the telephone keypad, thus a DTMF type phone is required. From audio signals sent down the line, the user receives a report back on how the thermostat is set. Switching is protected by a security code, set by the user, which is keyed into the telephone in a simple manner. If a DTMF phone is not available, then the separately supplied available acoustic DTMF generator (our type PD-888) can be used. This unit is simply held against the telephone

mouthpiece and the appropriate codes are then made. A already built version is available, ordercode: TT2000.

K6502

Separate settings for day and night temperature with
LED indication · Relay output with LED indication : 5A / 240VAC (1200W) · Telephone pick-up after ± 8 rings · Report when the temperature has fallen below 3°C · Automatic hang-up if no code is received within 40 seconds · Possible security codes : from 000 to 999 · Day temperature : from 14°C to 26°C, 57°F to 79°F · Night temperature setting : from 6°C to 18°C, 43°F to 64°F · Hysteresis (allowed temperature swing) : 0.1°C · Local manual control · Supply voltage : 220VAC

18

3E 94RD0645



#### vellemon

#### 15-CHANNEL INFRARED **TRANSMITTER**

This IR transmitter can be used together with the K6711 universal 15-channel receiver and/or the K6712 / K6713 single channel receivers. One of the keys on the keyboard allows all outputs to be reset at once. Not only its versatility but also the aluminium housing and special VELLEMAN keyboard make this remote control kit unique.

K6710

15 independent channels
Distance transmitter / receiver : ± 7m, 23'
Power supply : 9V battery
Housing dimensions : 50 x 22 x 175mm, 2" x
9" x 6.9"

#### 15-CHANNEL INFRARED RECEIVER

The receiver has 15 independent outputs. Each output can be operated separately and every output carries the option of being used as a change-over switch or pulse contact. The receiver is built around a microprocessor, allowing two output states to be stored in memory, which can be recalled at all times.

K6711

15 open collector outputs: 50V / 100mA LED indication for every output Change-over or pulse contact selectable per output
Power supply: 8 - 14VDC or 2 x 12VAC / 150mA
PCB dimensions: 70 x 145mm, 2.8" x 5.7"





REMOTE CONTROL UNITS

#### SINGLE CHANNEL IR RECEIVER WITH RELAY OUTPUT

This single channel IR receiver works together with the K6710 15 channel IR transmitter. The receiver code can be set to 1 of the 15 transmitter codes, so that 15 receivers can be operated (K6712 and / or K6713) independently of each other. Fits into adapter housing



K6713

Transmitter / receiver range : up to 9m, 29.5' · Relay output : 240V / 5A (switch or pulse contact) · Supply voltage : 220VAC (110VAC possible)

: B6713



works together with the 15 channel IR transmitter (K6710). The receiver code can be set to 1 of the 15 transmitter codes so that 15 receivers can be operated (K6712 and/or K6713) independently of each other. Thanks to its compact design this kit fits into a standard light switch housing

K6712

Max. load : 2A (4A with heat sink) Supply voltage : 220VAC 50/60Hz (110VAC possible) · Transmitter / receiver distance : max. 7m, 23' · Not suitable for halogen lights

#### UNIVERSAL RELAY CARD

If you want to switch large electric currents using an electronic control and require control isolation at the same time, then this card is a valuable asset. This card is ideally suited for connection to our K6711 kits (15 channel IR receiver) one or even two K6701s (8 channel 2 wire receiver). For these two kits the power supply may be taken directly from the relay card. It can also be used in other applications

> 8 relays included (extendible to 16) Relay switch-over contact: max. 5A at 220V · Output voltage: 12V / 250mA for power supply of K6711 · Power supply: 220 or 115VAC / 12VA · PCB dimensions: 150 x 212mm, 5.9" x 8.3"









# COMPUTER INTERFACE CARD

To enable a computer to communicate with the outside world, it is usually fitted with a keyboard, a display and perhaps a mouse. If however it is to be used in certain control applications, or certain control functions are to be carried our, then an interface is needed The interf<mark>ace card here exce</mark>ls in its simplicity of use and installation. The card is connected in a very simple way to the printer port (there is no need to open up the computer). Likewise there is no need to install an extra printer port, even if a printer is to be used. This can be connected to the card in the usual manner. Connection to the computer is optically isolated, so that damage to the computer from the card is not possible. Works under Dos, Win3.11, Win95 and Win98. The card is controlled in a simple way using Turbo Pascal, Qbasic, Visual Basic or C++ procedures. These procedures are pre-programmed and are provided along with a number of test and example programs on the diskette supplied. The card itself has 16 optically isolated digital connections, which can be freely chosen as either inputs or outputs (eg. 6 inputs and 10 outputs) according to how they are set up by the user. Furthermore, the card has 9 analogue outputs, of which one is high precision, and 4 analogue inputs. If this capacity is not sufficient for a particular application then up to 4 cards can be connected together (1 master and 3 slaves), such that an enormous potential exists. The card can be used with many of our other kits such as : K6714, 16 channel relay card, K6710 and K6711 15 channel remote control, K2607 thermometer adapter, K6700 and K6701 two wires communication (max. 16 channels),



If it is desired to use the interface card independently, without connecting to a computer, it can be done using this module. The module can be easily connected to the K8000 card, once

to the K8000 card, once programmed it can be decoupled from the computer and the system can continue to work independently. Programming is done using its own instruction set (± 2500 steps) developed for this purpose. Not suitable for use with the K8005 stepper motor card.



K8001

Dimensions: 149 x 73mm, 5.9" x 2.9"

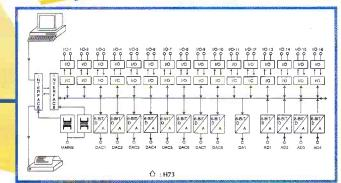
## DC CONTROLLED DIMMER

This small but handy circuit is ideal for replacing an existing dimmer or switch, in order to be able to control a lamp, set of lamps or even a motor via an adjustable DC voltage. One obvious application is control via the K8000 interface board, thanks to its optically isolated input.



K8003

Supply voltage: 110V or 220-240V, 50 or 60Hz · Also suitable for 24VAC supply · Max. load: 3.5A · Stepless control · Control voltage from 0 to 10VDC · Dimensions: 48 x 74mm, 1.9" x 2.9"





K8000

Dimension PCB: 237 x 133mm, 9.3" x 5.2"

# For bi- and unipolar motors (maximum 1A). Easy to connect with K8000. Up to 16 stepping motor cards can be connected with one

PC. A high power card can be connected to drive motors with a maximum current of 5A. High precision possible (up to 0.9°, or even more when using a motor with reduction). While

the motor turns you can simultaneously check the status of switches using K8000, or drive another motor. You can always give an emergency stop signal.

Test program included. Manual test buttons to test the card without K8000 interface. Can be used in every application where positioning is needed (for example a plotter, a printer, a valve, ...). High precision motor included (12V).

P<sup>2</sup>C controlled via K8000 · Communication address of the card (from 0 to 15) selectable via DIP-switches on the PCB · Adjustable drive speed · Programmable in TurboPascal for DOS, Quick Basic and Visual Basic · Emergency stop can be sent to one or all cards · Power supply : 7 to 25VDC or AC / 1.5A (Maximum current depends of the motor type) · Dimensions : 100 x 90mm, 3.9" x 3.5"

# DC TO PULSE WIDTH CONVERTER

This control circuit is ideal for the accurate control of DC motors, lighting levels, small heaters as well as other

applications. The circuit converts a DC voltage into a series of pulses, such that the pulse duration is directly proportional to the value of the DC voltage. The great advantage of such a circuit is that almost no power is lost in the control circuit. Protected against overload and short circuit.





Operating voltage: 8 to 35VDC

Maximum output current: 6.5A · Input
voltage: between 2.5 and 35VDC

Dimensions: 85 x 48 x 45mm,
3.4" x 1.9" x 1.8"







Create fantastic light effects for disco, photographs, signalisation ... Two operation modes. The first operation mode flashes on power down, for use in combination with light computer K5201, running lights K5200 or K2602, or other light effect generator. The second operation mode flashes continuous with adjustable speed. Simple two-wire connection. High power flash tube. Power on LED. Reflector included.

Power supply: 230VAC / 50Hz Power consumption : 20W max. / 3W standby
 Max. flash rate : 20 flashes per second Dimensions: 70 x 120 x 50mm, 2.8" x 4.7" x 2

#### SUPPRESSED 3.5A DIMMER

Due to its small size, this small dimmer easily replaces an existing switch, permitting you to vary the brightness of a light or group of lights. The dimmer may also be used to adjust the speed of a motor, vacuum cleaner, or any other motor with carbon brush. A mains suppresser is provided eliminating undesirable RFI. It is not suitable for halogen lamps.

K5001

Isolated triacs Protected against induction voltage peaks Load: 3.5A: 750W at 200V and 380W at 110V
PCB dimensions: 45 x 47mm, 1.8" x 1.9"

: WCAH 2853

#### STROBOSCOPE

Flashing light effects for discos. Make your own snapshots and "lightning" light effects. Flash frequency adjustable from 2 to 20Hz.

Required power supply: 220V - 240VAC PCB dimensions: 87 x 65mm, 3.4" x 2.6"

: WCAH2853

#### HALOGEN LAMP DIMMER

This small circuit may be used to dim lighting as well as inductive currents, such as transformers for halogen lamps, motor power, etc. The dimmer can easily replace a switch, and can do so without additional wiring. The switch may be controlled by means of an ordinary push-button. It is possible to mount an unlimited number of push-buttons in parallel, which means you can control the device from different locations.

K5002

Mains voltage: 110 or 220-240VAC, 50 or 60Hz · Maximum power: 750W / 220V or 380W / 110V · Isolated triac · Dimming duration: approx. 3.5sec. · Three dimming functions with memory function · Dimensions : 45 x 48mm, 1.8" x 1.9"

> : WCAH 2853 10

#### GIANT VU METER

This kit drives 12 lamps mounted in a row to provide a giant VU light column. Interfaces to all equipment (electrically isolated, adjustable input).

K2601

K5203

K2620



Input sensitivity: 100mV - 3V · 12 triac outputs 24 to 240VAC / 2A · Required power supply: 9VAC / 0.5A · PCB dimensions: 170 x 85mm, 6.7" x 3.3"

: WCAH2852

PS905AC

#### SLOW ON / SLOW OFF DIMMER

This dimmer could be called a "soft switch": the lamp does not go on or off instantly, but slowly. Dimming times are adjustable within a wide range, while the number of possible applications is increased by the following two modes of operation :a) Dimming slowly. Dimming on and off times

adjustable independently (2 seconds up to 1 hour). b) Timer / dimmer. Timer and dimming speed adjustable independently (1 sec. up to 30 min.). Can be used as a staircase light control. It is NOT suitable for halogen lamps.

K2657

Mains voltage : 110 - 125V or 220 - 240V, 50 or 60Hz · Max. load : 2A (400W at 220V or 200W at 110V) · PCB dimensions: 70 x 95mm, 2.8" x 3.8

: WCAH 2851 or G416

MUSIC CONTROLLED RUNNING LIGHT

> Get your running-lights to keep time with your favourite disco hits. Compatible with all sound equipment.

K2602

The electrically isolated input is adjustable (100mV - 5V) · Speed adjustable from 0.25 to 3Hz Required power supply 220 - 240VAC · Four 2A Triac outputs PCB dimensions : 155 x 113mm, 6.1" x 4.5"

: WCAH2505









# ADVERTISEMENT LED DISPLAY WITH RED OR GREEN LEDS

Create your own message for personal advertisements. Can be used for home, shop, car or truck... 12 self definable characters, which are made by de customer.

150 bright LED's supplied with the kit.

Many spectacular light effects on the message, (scrolling, blinking, rolling, panning...). Adjustable effect speed. Vertical or horizontal position possible. Fixed displaying is possible (no effects). Different displays can be synchronised, to create longer messages, or to create giant advertisements. Special housing available ordercode: B5600 Extra LED's available,

: B5600 : PS1208

ordercode : K/LEDHR (red) and K/LEDHG (green)

Ordercode . NCEDAR (ted) and NCEDAR (green)

LED DISPLAY WITH RED LEDS

12 character positions · 5 x 7 LED matrix for each character · Bright LED's, 60 to 80mcd (max.) · Microprocessor technology
· Oscillator output for synchronisation with other display(s) (master / slave configuration) · Power supply : 12 to 28VDC
· Reverse polarity protected · Consumption : 760mA · Dimensions : 80 x 473mm, 3.2" x 18.6"

: B5600 : PS1208

K5600G

K5600R



#### ADVERTISEMENT LED DISPLAY WITH GREEN LEDS

# K5200

# 4 CHANNEL MULTI-FUNCTION RUNNING LIGHT

This circuit does more than an ordinary running light: it not only runs in both directions, but it also flashes with two groups of lamps (flip-flop) and with all the lamps at the same time.


The four light effects follow each other automatically.

4 triac outputs: max. 2A each (400W at 220V or 200W at 110V). Can be synchronised to mains or can work asynchronously. Running speed: adjustable in asynchronous mode, fixed speed in synchronous mode. Suppression of radio interference in synchronous mode. Supply voltage: 220VAC. PCB dimensions: 110 x 85mm, 4.3\* x 3.4"

: WCAH2851

₩ : 2060012M

Sixteen different programs and seven outputs make this light computer a unique showpiece. This kit can find applications in party lighting, discotheques, advertisement lighting, signalling, etc. To be able to view the



K5201

7 triac outputs: 1.5A max. · Supply voltage for the lights: 24VAC to 240VAC · Supply voltage of the circuit: 7.5 - 9VAC / 250mA · 16 programs Speed controllable · Input for external clock · PCB dimensions: 134 x 79mm, 5.3" x 3.1"

: PRG 1 of WCAH2852

: 1090030M



#### **3-CHANNEL SOUND TO LIGHT**

This sound to light unit contains 3 outputs, that can be separately controlled. Each output reacts to different parts of the music spectrum (bass, midrnage, and treble). A combined control is also provided to control the overall sensitivity.

The great advantage of this sound to light unit is that because of its built-in microphone, no electrical connection to a source of music is required (although a

source of music is required (although a line input is provided). The kit is complete with housing, knobs and connectors. Not suitable for halogen lights!

K5202

Triac outputs: 2A (440W at 220VAC)

Place for interference filter on the PCB · Adjustable sensitivity per channel · Control circuit and outputs are optically isolated · Power supply: 230VAC or 110VAC · Dimensions: 167 x 42 x 140mm, 6.6" x 1.7" x 5.5"

### Ve emon

#### **GEIGER-MULLER** COUNTER

This kit provides an acoustic measurement of radiation levels. The sensitivity is at its highest for gamma rays and high energy beta rays. The assembly is compact and may be mounted into a small box, together with the 9V-battery.

K2645

Life of 9V battery : approx 2 months at continuous use and normal radiation levels · Dimensions : 99 x 54 x 25mm, 3.9" x 2.1" x 1

: G416

#### K2567 20CM DISPLAY "COMMON ANODE" K2568 20CM DISPLAY "COMMON CATHODE"

This kit contains a 7-segment display consisting of 12 LED's per segment and 4 LED's for the decimal point. Using an additional power supply, which does not have to satisfy any strict standards, it may be easily connected to existing circuit

K2567 K2568

Power supply: 22-26VDC non - regulated Segment current: 40mA, multiplex: 75mA · Total current in static mode: max. 400mA · PCB dimensions: 150 x 252mm, 5.9" x 9.9"

ﷺ : 1240120M

**MEASURING INSTRUMENTS** 

#### UNIVERSAL CRYSTAL TIME BASE

In many clocks and circuits mains frequency is used as the time base, because of its high accuracy. If these devices are to be supplied by batteries (e.g. in the event of power failure) another time base should be provided to prevent the clock from stopping This kit provides the standard 50Hz mains frequency, 100Hz (for devices operating with hundreds of seconds) or 400Hz signals (selectable).

K2656

Output frequency : 50, 100 or 400Hz Adjustable to 1Hz · Supply voltage : 5 - 25VDC / 5mA · PCB dimensions : 50 x 45mm, 2" x 1.8"

: 1120007M

#### SIGNAL TRACER/INJECTOR

This signal tracer /injector has been designed to inject or detect a specific signal into an audio circuit in need of repair (such as amplifiers, radios, tone controls, ...) so as to detect the fault. In this way problems can be traced more easily. The signal tracer may also be used as a simple monitor or amplifier

Independent injector/tracer - Injector : 0-2.5Vrms output (adjustable) · Output impedance : 1.5Kohm · Frequency : ± 1KHz · Tracer : 3.5mV to 10Vrms sensitivity (adjustable) · Gain : 40dB · Input impedance: 50Kohm · Output power: 0.5W / 8ohms · Power supply: 7-9VAC or 9-12VDC / 150mA . Dimensions: 60 x 53mm, 2.4" x 2.1"

: WCAH2853

# : 2090050M

#### METAL DETECTOR

To come up against an electric cable while drilling a hole in a wall can have catastrophic consequences. Likewise, drilling into gas, water pipes or central heating pipes can be extremely hazardous. With a handy metal detector it can now be determined beforehand whether there are metal objects to be found in a wall, ceiling or floor. An LED indicates if a metal object is in the vicinity. If an audio signal is also desired, space has been provided on the PCB for buzzer type SV4/12 to be connected. The PCB has been specially constructed to fit entirely into to the separately available box type G407.

K7102

K2032

Metal detecting distance adjustable (up to 8cm, 3.15") · Battery supply : 9V · LED indication (optional buzzer SV4/12) · Dimensions : 56 x 64mm, 2.2" x 2.5

: G407

### DIGITAL PANEL METER

This panel meter is an almost ideal replacement for the traditional moving-coil type instrument. Not only is its price about the same, but its accuracy is many times better. The high precision and stability offered by this meter are illustrated in the technical specifications. As it is very compact, this unit can be built into all kinds of housings or even into existing equipment.

## MAINS VOLTAGE

for mains voltage. It can be used to search for wires installed in or behind walls or to trace interruptions in wiring. A flashing LED indicates whether or not voltage is present. The flashing speed indicates how close by the wire is. If an audible signal is also desired, space has been provided on the PCB for buzzer SV4/12 to be connected. The PCB has been specially constructed to fit entirely into the separately available box type G407.

Detection of mains conducting cables · LED indication (buzzer optional) · Adjustable detection distance (max. 10cm, 3.9") · Distance indication · Supply voltage : 9V battery · Dimensions : 56 x 64mm, 2.2" x 2.5"

(G407

Supply voltage: 5VDC / 250mA · Display: +999mV and -99mV full-scale · Overload indication (positive and negative) · Resolution: 1mV · Input impedance: 100Mohms · PCB dimensions: 33 x 65mm, 1.3" x 2.6"

1060018M

# DETECTOR With this device wires can be very easily checked

B37000





ve emon



#### LCD PANEL METER

A digital meter is a lot easier to read and much more precise than its analogue equivalent. Moreover, this panel meter is comparable to an analogue one because a regulated power supply is no longer needed; in many cases, an ordinary 9V battery is sufficient. As a result of the compact meter construction, there will never be problems finding a place to install it. It can easily be combined with an adapter circuit or sensor.

K2651

Range adjustable: - 200mV to +200mV or - 2V to +2V 3 1/2 digit LCD display · May be used as a thermometer from -50 to +150°C (KTY10 sensor not included) · Power supply : 8 - 15VDC or 9V battery · PCB dimensions : 50 x 72mm, 2" x 2.8"

: 1120007M

· PS905

#### DIGITAL STORAGE SCOPE FOR PC

The K7103 is a digital memory oscilloscope that is operated from any IBM compatible computer, using the computer screen as the oscilloscope display. The oscilloscope software is available from

DOS program supplied. Operation seems like a normal oscilloscope, with one difference that most operations are performed using the mouse. Connection is via

the parallel port of the computer. This digital storage scope has standard 1 channel with a sampling frequency of 32MHz (in option: K7104 second channel). Any waveform on the screen can be stored in TIFF format so that it may be retrieved later for use in documentation or for comparison to other waveforms.

DOS & WINDOWS. **NCLUSIVE SPECTRUM** ANALYSER AND RECORDER OR WINDOW

K7103

GENERAL INFORMATION

- input impedance : 1Mohm // 30pF - maximum input voltage : 100V (AC + DC) input coupling : DC, AC and GND

power supply: 9 to 12VDC / 800mA max. (PS1208) - charging circuit for battery provided SYSTEM REQUIREMENTS

- IBM compatible PC using 386 or higher microprocessor - VGA display card and mouse

- 460kb conventional memory available

 math co-processor required for True RMS and Spectrum Analyser (if not present, these functions will not work) (software Spectrum analyser and Transient recorder not included) - works with DOS, Windows 3.11, Win95 and Win98

Option K7104 : SECOND CHANNEL FOR K7103

Upgrade software (Spectrum analyser and Transient recorder): US7103

Zie ook P 26

#### **UNIVERSAL 4 DIGIT UP/DOWN** COUNTER WITH COMPARATOR



K2574

K2607

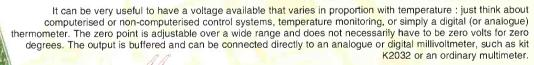
Compared to conventional TTL counters, this CMOS version has a lot of advantages and potentials. A reset is available to reset the entire counter to zero and to generate a signal every time the counter passes zero. Moreover, using a BCD switch, a number may be set which is compared continuously to the contents of the counter.

Supply voltage : 5VDC / 150mA regulated Input impedance : 15Kohm · Carry output (cascade possibilities) · Output signals : 5V max. / 50mA · Max. counting frequency : 2MHz PCB dimensions : 120 x 90mm, 4.7" x 3.5"

: PRG1

: 1060018M

#### THERMOMETER ADAPTER



Sensitivity : selectable 10, 20 or 40mV per degree Celsius.

Range : -25 to +85°C · The sensor may be located remotely · Supply voltage : + and -12 to 15VDC, non-regulated

· PCB dimensions : 65 x 35mm, 2.6" x 1.4"

: 109003<mark>0M</mark>

#### LIQUID LEVEL CONTROLLER

Forgotten to turn off the tap, leaking washing machines, water level dropping in your aquarium, rain tank or water tank suddenly dry or over flowing, water in your cellar, etc. Such situations are often the cause of trouble and financial burden. Prevention is better than cure. So use this fluid detector. This multifunctional device is easy to use in a variety of applications: 1) LED control of set fluid level: LOW, MIDDLE, HIGH;

2) Controller: the relay automatically switches a pump and/or valve to keep the fluid level between

the LOW and HIGH marks

3) Alarm: if the sensor detects a level which is too high or too low (selectable), the relay will operate a bell or other alarm device.

Supply voltage: 12-14VAC or 16-18VDC / 100mA · Relay output: 240V / 3A max. Dimensions: controller PCB: 104 x 60mm, 4.1" x 2.4"; sensor PCB: 104 x 25mm, 4.1" x 1"

: 1120038M

: PS1203



HANDHELD SCOPE

NDHELD SCOPE

This handheld scope features options never seen in its category. It is packed with handy features which enables you to perform on-the-spot measurements quick, easy and accurate. Its high-contrast, wide viewing angle LCD screen enables

operation under normal daylight conditions. All functions are accessible by means of a tactile keyboard with a pleasant touch feeling. The current operating mode is displayed on-screen. If desired, auto-setup mode takes care of all scope settings for instant visualisation of waveforms. The marker function enables you to make accurate measurements of voltage, time and frequency. Acting as a DVM, it displays True rms, dB, peak-to-peak and DC volts. With its built-in

HOLSTER EXCL.

variable gain sine generator, it allows easy service of audio equipment, etc.... Probe transient response can be adjusted using the calibration output. Finally, a RS232 port enables screen data to be sent to a PC for use in different applications.

A charge circuit with indicator led for rechargeable batteries is provided.

HANDHELD SCOPE

slope indication

volt/div indication

dot or join indication

.5ms/div - time/div indication

0.49998

Store/ Join

(a)

 $\sim$ 

(0)

time between markers trequency 1/dt

trequency 1/dt voltage between markers Markers trigger level indication Ruto Slope/ Join D.94Vr true RMS readout

Grid

1. LED indication when charging

2. 9Vdc power supply connection

4. Sine wave amplitude adjustment.

3. RS232 and sine wave output

5. Fixed square wave output

9. BNC connector signal input (max. 100V peak AC + DC)

10. AC or DC input selection

(these are simulated screen shots)

6. Contrast adjustment.

7. LED on/off indication.

8. GND push button.

SPECIFICATIONS

- SPECIFICATIONS:

   Maximum sample rate for repetitive signals: 5MHz

   Maximum sample rate for single shot events: 0.5MHz

   Input impedance: 1Mohm // 20pF

   Maximum input voltage: 100Vp (AC + DC)
   Input coupling: DC, AC and GND

   Vertical resolution: 8 bit (6 bits displayed on LCD)
   dB range from -73dB to +40dB
   Linearity 1 bit (of 8 bit data)
   LCD: 64 x 128 pixels

   Timebase: 2µs to 20s / div in 22 steps
   Input sensitivity: 5mV to 20V / div in 12 steps

K7105

- Timebase: 2 µs to 20s / div in 22 steps
  Input sensitivity: 5mV to 20V / div in 12 steps
   Sine wave generator: 400Hz / 1Vrms // 1Kohm (adjustable)
   Square wave output: 400Hz 3.5Vpp
   Supply voltage: 9VDC / 300mA
   Rechargeable battery: 6 x type AA / 800mAh
   Charge current: 90mA
   Charging time: 14 hours
   Autonomy: 5 hours
   Operating temperature: 0 to 50°C (32 to 122°F)
   Dimensions: 130 x 230 x 43mm (5.1" x 9" x 1.7")

#### **FEATURES**

- True RMS or peak to peak read-out
- dB measurements
- Markers for voltage and time
- Auto setup function
  DC readout with zero reference function
- Frequency readout through markers Dot join function
- Screen hold function Grid or ruler function

- Grid of Tuler Interiori Adjustable trigger level Trigger mode : normal, auto or single Trigger edge : rising or falling Waveform memory (1 location only) RS232 data output to computer Auto power off (can be disabled)

#### OPTIONS

- OF TIONS:
  Carry case: BAG13X24
   Probe: PROBE20 or isolated probe: PROBE60S
   AC adapter: PS903
   HOUSTER = PCASE

- OPTRS232

HHS5 incl. : - PCASE


Dot mode

Dot join mode

NiCd batteries Exists also in assembled version: HHS5A incl.

- PCASE NiCd batteries

adaptor



# PROBE20

PROBET00



PROBE20, PROBE60S, PROBE100, PROBE150

High quality probes, suitable for almost any scope. Both probes have a slide switch for X1 and X10. PROBE60S has an insulated BNC plug and satisfies IEC-1010 standard.

PROBE

PROBEGOS

trigger information

peak-peak

readout









Besides using the K7103 as an oscilloscope, it can also be used as spectrum analyzer up to 16MHz or as a transient signal recorder for recording voltage variations or for comparing two voltages over a longer period (up to more than 1 year!). The oscilloscope includes True RMS read-out capability.

Minimum system requirements: \* IBM compatible PC \* VGA display card \* Mouse \* Free printer port LPT1 \* 460Kb free conventional memory \* Math processor needed for RMS readout and spectrum analyzer

US7103

ve emen

#### PCS64i DIGITAL STORAGE SCOPE FOR PC

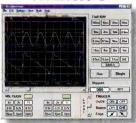
The PCS64i is a digital storage oscilloscope, using an IBM compatible computer and its monitor to display waveforms. All standard oscilloscope functions are available in the DOS or Windows program supplied. Its operation is just like a normal oscilloscope with the difference that most operations can be done using the mouse.

The markers for indicating voltage and frequency also provide considerable ease of use and can be operated without difficulty using the mouse. Apart from being used as an oscilloscope, the unit can also be used as a spectrum analyser up to 16 MHz, and as a transient signal recorder, for recording voltage variations or for comparing two voltages over a longer period (up to more than 1 year!).

Connection is through the computer's parallel port, the scope is completely optically isolated from the computer port.

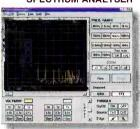
The oscilloscope and transient recorder have two completely separated channels with a sampling frequency up to 32 MHz in real time, oversampling of 64MHz is possible in the Windows software. Any waveform displayed on the screen can be stored for later use in documents or for comparison of waveforms.

#### OSCILL OSCOPE





#### SPECTRUM ANALYSER

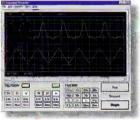




PCS64i

#### - ASSEMBLED DEVICE : IS NOT **AVAILABLE IN KIT-VERSION**

#### TRANSIENT RECORDER



#### **OPTICALLY** ISOLATED FROM PC

**DOS & WINDOWS** 

#### **GENERAL INFORMATION** two separate channels

- input impedance : 1 MOhm/30pF - input bandwidth : 13MHz - maximum input voltage: 100V (AC + DC) - maximum readout error: 2.5% - input coupling: DC, AC and GND vertical resolution: 8 bit real time sampling frequency: 32MHz (max.)
 oversampling: 64MHz (only in Windows)
 memory: 4Kb/channel

- supply voltage: 9 - 10VDC / 800mA - charger circuit for rechargeable batteries: 90mA AC/DC adapter included

- dimensions : 225 x 165 x 40mm, 8.9" x 6.5" x 1.6"

#### SYSTEM REQUIREMENTS

- IBM compatible PC - Windows 95 or 3.11 or MS-DOS - VGA display card (min. 800x600 for Windows) mouse

- free printer port LPT1

- 480Kb free conventional memory (Dos software) - arithmetic coprocessor needed for RMS readout and spectrum analyser

#### OPTIONAL ACCESSORIES

battery pack : BP9

oscilloscope probes (2x): PROBE60S (isolated)

carry case : BAG21X19

SCOPE-IT

Technical extended

Software for Windows95 / 3.11

Digital storage oscilloscope and spectrum analyser

or the PCS64I DIGITAL OSCILLOSCOPE.

#### OSCILLOSCOPE

- timebase : 100ns to 100ms per division - trigger source: CH1, CH2 or free run - trigger edge: rising or falling - trigger level: adjustable in steps of ½ division - step interpolation : linear or smoothed markers for voltage and frequency - input sensitivity: 10mV to 5V/division pre-trigger function (not in 64MHz mode)true RMS readout (only AC component)

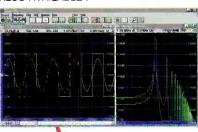
#### SPECTRUM ANALYSER

- frequency range: 0 .. 800Hz to 16MHz linear or logarithmic timescale - operating principle : FFT (Fast Fourier Transform) - FFT resolution : 2048 lines - FFT input channel : CH1 or CH2 - zoom function - markers for amplitude and frequency

#### TRANSIENT RECORDER

- timescale : 20ms/Div to 2000s/Div - max record time : 9.4hour/screen automatic storage of data automatic recording for more than 1 year - max. number of samples: 500/s - min. number of samples : 1 sample/20s - markers for time and amplitude - zoom function - record and display of screens data format : ASCII

#### ALSO AVAILABLE :



# for the K7103 DIGITAL STORAGE OSCILLOSCOPE

SCOPE-IT

#### VELLEMAN **PRODUCTS**







**ELECTRONIC SOLDERING STATIONS** 





#### UNIVERSAL START/STOP TIMER

Miniature timer for all applications requiring a delay of up to 60 minutes. The control range may be adjusted. K2579

Power supply: 15VDC / 55mA · Relay: 3A / 220V switchable · Time interval (without modifications) adjustable from 0 to 15 minutes · PCB dimensions : 38 x 69mm, 1.5" x 2.7

: WCAH2853 : 1120012M of 1 : PS1 203

#### MICROPROCESSOR TIMER

This timer is used to program four independent outputs from min. 1 minute to max. 1 year. 336 steps (including on/off, 2 sleep functions and enable/disable) may be stored in memory. The sleep times may be programmed independently from 1 second to 99'99". In addition, memory is protected against accidental deletion, and can be internally

protected. The kit comes complete with housing, keyboard and relays (transformer TR2603 not included).

> Flat keyboard with key beep and visual LED control · C-MOS memory for 336 functions (560 without date) · Memory back-up with Ni-Cd batteries, protected memory and clock for several months · 4 relay outputs : 3A / 240V · Power supply : 8VAC / 1A or 12VDC / 1A non-regulated · Dimensions : 242 x 116 x 59mm, 9.5" x 4.6" x 2.3"

> > ## : TR2603

TIMERS & CONTROLLERS



Designed to control AC motors with carbon brushes (drilling machine, vacuum cleaner, saw, ...). High torque, even at low r.p.m. May also be used for low voltage loads (24V). Supply and load circuit electrically isolated from one another.

K2603C

Required power supply: 220-240V · Load voltage: 24-240VAC / 5.5A max. · Adjustable minimum r.p.m. · Low interference level · Range: 5-95% · PCB dimensions: 130 x 75mm, 5.1" x 3"

If a device has to be switched off after a specified

Because of the large range of the timer, it may be used in almost any applications, such as switching off television and hifi-equipment, lights (staircase

amount of time, then this timer is the ideal solution.

lighting), safety timer for coffee machine, dark-room

buttons are provided for starting and early stopping,

but it is also possible to control the circuit by means

of a relay or an open collector (e.g. our 15 channel

remote control receiver K6711

timer, providing a short ringing signal, etc. Push

: D40 of D40B

#### 0 TO 60 HOURS THERMOSTAT WITH LCD DISPLAY START / STOP TIMER

K6200

Wide range : -50°C to +150°C (-60°F to +300°F) Adjustable hysteresis: 0.2 to 10° (0.5°F to 20°F). Can be calibrated in degrees Celsius or in degrees Fahrenheit. Resolution 0.1° or Connection for economy switch, e.g. to lower the temperature by a few degrees

K2636

K2649

(also possible through a timer).

Transformer included.

Relay output: max. 3A / 240V Dimensions: 124 x 62 x 65mm, .9" x 2.4" x 2.6" · Corresponding plastic housing (B2649) also available · Power supply : 230VAC

Relay output: 5A / 220V · Range from  $\pm$  3 seconds to  $\pm$  60 hours Supply voltage: 24VAC / 50mA, 220VAC or 110VAC · Fits in adapter housing B6713 (optional)

(E) : B6713



TIMERS & CONTROLLERS





This marvellous controller does not just have the features of a conventional week/day timer; it can also be used to control temperature independently with one or all four outputs. For temperature measurements the K6001 or K6003 sensor is required for each measuring point (max. 4). The advantage of these sensors is that temperature may be measured far from the actual controller. The controller displays a message when a sensor is out of order and will switch off the


corresponding output. The controller/timer is equipped with an LCD display, where all data, such as output number, temperature or on/off, day and time are displayed. Housing type B6000 is optional



AN A V EATER FRA

4 noise-free relay outputs : max. 5A / 220V 4 optocoupler inputs for temperature sensors K6001 or K6003 · 50 program steps per output (total 200) · Week or day programming possible · Supply voltage : 220VAC · Memory back-up : 24 hours with 9V battery / 8 hours with 4.8V NiCd battery · Dimensions (front panel) : 234 x 120mm, depth 50mm; 9.2" x 4.7", depth 2" · Transformer included

1 : B6000




#### TEMPERATURE SENSOR

This kit has been developed especially to be combined with the K6000 or K6002 to build a temperature regulation and control system. The advantage of a separate sensor lies in the fact that the distance between the actual controller and the sensor is of no importance.

K6001

Sensor temperature range -40°C(-40°F) to +150°C(302°F) · Pulse width modulation : 200µsec/°C · Linearity from 10°C(14°F) to 50°C(122°F) : better than 0.5% · Tested up to 50m, 164' (distance between sensor PCB and controller) · Supply voltage : 12VDC (± 2V) non-regulated · Current : 20mA max. · PCB dimensions : 45 x 47mm, 1.8" x 1.9"

: MODEL AI of G404



**TEMPERATURE** CONTROLLER

Unlike a normal thermostat, this kit has two inputs, one for "high" alarm, e.g. to switch on the air conditioning, and one for "low" alarm, e.g. to switch on the central heating. Both alarms are adjustable independently, each with their own hysteresis. Sensor K6001 included.

K6002

Relay outputs : 5A / 220VAC switch-over contact · Resolution : ± 220VAC switch-over contact · Resolution : ±
0.1°C(0.2°F) · Display from -40°C(-40°F) to
+150°C(302°F) · 24-hour clock (50Hz mains
frequency) · Alarm setting from -50°C(-58°) to
+154°C(309°F) · Separate optocoupled sensor input
(for K6001) · Power supply : 9VAC / 300mA
· Front panel dimensions : 60 x 117mm, 80mm depth; 2.4" x 4.6", 3.2" depth

: 1090025M

₩ : PS905AC

#### DAY / NIGHT THERMOSTAT

Very easy operation combined with great versatility and low cost were the design targets with this thermostat. Both day and night temperature may be set by means of easy-to-use rotary knobs Switch-over time from day to night is repeated automatically every day once programmed

Manual switch-over from day to night temperature is also possible by means of a push button. A one hour sleep function is also available, which may be of interest in the bathroom or other rooms which are only used occasionally.

As an option, the thermostat may be switched from day to night temperature by means of an external switch, e.g. our K6501 telephone remote control. The thermostat also has an alarm

output for when the

It comes complete with aluminium housing

temperature drops below 5°C (41°F). This output may also be connected to the K6501 remote control, to allow the user to check the condition of the heating from anywhere.

K6004

Memory for day of night switch-over time (19 steps) · Minimum time between two steps: 4 seconds · Adjustment range : 5°C (41°F) to 30°C (86°F) · Relay output : 10A, 250V toggle contact · Alarm output (open collector 55V / 50mA) at 5°C (41°F)

Clock accuracy: 50 or 60Hz mains frequency Connection for telephone remote control K6501 Hysteresis: ±0.2°C (±0.4°F) or ±0.4°C (± 0.7°F) Supply voltage: 9 to 12VAC / 100mA Dimensions: 170 x 50 x 23mm, 6.7" x 2" x .9

#### **TEMPERATURE SENSOR WITH** LED DISPLAY

This temperature sensor has the same features as the K6001. In addition, it has an LED display, showing the following three items:

1) Current temperature reading;

2) Minimum temperature setting

Maximum temperature settina.

A splendid aluminium housing with front sticker is included.

K6003

thermometer · Sensor temperature range : -50°C (-58°F) to +150°C (302°F) · Can be set to degrees Fahrenheit · Display : 3 ½ digits (0.1° display resolution) · Supply voltage : 12 to 15VDC / 150mA · Dimensions : 144 x 50 x 22mm,

5.7" x 2" x .9



Min. and max

#### **POWER SUPPLIES**

#### 1 AMP POWER SUPPLY

This small power supply provides a regulated voltage adjustable between 1.5 and 35 Volts at 1 Amp. With the LM317 regulator remarkably better ripple and regulation characteristics are given than with conventional regulators. Current limiter and thermal overload protection are included in the chip Supplied without heat sink

Output current : 1.5A max. · Max. dissipation : 15W (cooled) · Max. input voltage : 40VDC · PCB dimen-sions : 52 x 52mm, 2.1" x 2.1"

: 80105

፟፟፟፟፟፟፟ : 2120250M'ST

#### 0..30V / 0..10A POWER SUPPLY

A laboratory power supply is no doubt a valuable device both for the professional and amateur electronics

engineer. Both a digital voltmeter and a digital ampere-meter are provided. Because of the integrated fan the power supply is capable of operating at full load for an extended time. Supplied complete with

housing, knobs, transformers and K7201 digital display.

K7200

K7202

K1823

Output voltage continuously adjustable Output voltage continuously adjustable from 0 tot 30V . Output current limitation adjustable from 0 tot 10A .LED indication for current limitation . Output current : 8A continuous, 10A peak . Ripple max. : 0.5mVrms . Short-circuit protection . Technical specifications for display : see K7201 . Power consumption : 300W max. . Power supply : 220VAC . Dimensions : 330 x 90 x 215mm, 13" x 3.5" x 8.5"

#### 0..30V, 0..5A LABORATORY **POWER SUPPLY**

This power supply is short-circuit protected and continuously adjustable from 0 to 30V and from 0 to 5A. A connection is provided for both a voltmeter and an ampere-meter. Our special K7201 digital volt/amp meter is ideally suited for this purpose.

A front transfer film and accompanying knobs are included, to give the housing a professional look. Housing a + heat sink (HB270928 + HSP265) and transformer (2 x 15V 160VA) are

Output voltage continuously adjustable from 0 to 30V · Fine adjustment over 1V · Output current limitation continuously adjustable from 0 to 5A · Fine adjustment between 0 and 1A · LED display of current limitation · Output current 4A continuous; 5A peak · Short-circuit protection · Ripple : max. 0.5mVrms · Input voltage 2 x 15VAC / 5.3A · Connection for K7201 digital volt/amp meter

#### UNIVERSAL **BATTERY CHARGER**

not included.

Many battery chargers are available on the market, but few of them are universal chargers. Using our kit, NiCd and NiMH batteries of different voltages and capacities can be charged both quickly (52 minutes) and normally (14 hours). In order to ensure that the battery is fully discharged prior to charging and thus has a longer life cycle, an automatic discharger is also fitted.

K7300 Charge current : from 15mA to 750mA (selectable)
Charges both of NiCd and NiMH batteries · Usable battery
voltage : 1.2V, 2.8V, 3.6V, 4.8V, 6V, 7.2V, 8.4V and 9.6V · Quick
charge in 52 minutes · Normal charge in 14 hours · Automatic
discharge and charge cycle · Usable mains adapter : 15VDC /
800mA (PS1508) · Dimensions : 85 x 78mm, 3.4" x 3.1"

: G311 : PS1508



#### UNIVERSAL **POWER SUPPLY** 5-14VDC / 1A

vellemen

Suits all Velleman kits requiring a regulated power supply between 5 and 14VDC, and no more than 1 A

Input voltage : 7-16VAC / 1A · Output voltage : 5-14VDC, regulated · Output current : max. 1A · Power limitation and thermal overload protection · Max. dissipation : 7W · PCB dimensions : 77 x 61mm, 3.0" x 2.4"

: D40 of D40B

> : 2070250M'ST

#### **DOUBLE DIGITAL** PANEL METER

Digital (i.e. accurate) read out of both voltage and current is by no means an unnecessary luxury in a laboratory power supply. This display was designed especially for connection to our 0..30V, 0..5A power supply K7202. Naturally, it may be used for other purposes as well, provided the required resistors or shunts are connected. Power supply transformer included.

K7201

K2570

3 digit LED display · Display one from 0 to 99.9 (0.1 resolution) (e.g. for voltages) · Display two from 0 to 99.9 (0.01 resolution) (e.g. for currents) · Full-scale input sensitivity : 99.9mV · Automatic reset · Input impedance : 100Mohms · Overload indicator for current display · Supply voltage : 125 or 220VAC · Dimensions : 170 x 70mm, 6.7" x 2.8"

#### 3 TO 30VDC / **3A POWER SUPPLY**

his kit is meant as an auxiliary or as a permanent power supply for all common Velleman kits based on a stabilised DC voltage between 3 and 30V provided that the consumption does not exceed 3A. Of

course this power supply unit can also be used for other purposes. By replacing the trimmer by a potentiometer, it may even be used as an adjustable power supply unit. Supplied with heatsink

K7203 =

Output voltage: adjustable from 3 to 30V, stabilised · Output current; max. 3A · Output ripple voltage: 0.5mV · Short circuit stable · Overload protected · Input voltage: 9 to 30VDC (depending on the desired output voltage) · Transformer not supplied · Dimensions: 130 x 91 x 50mm, 5.1" x 3.6" x 2" · Suitable for the housings of type: L750, L760 and MODELB1

: L750,L760, MODELB1

#### LOW COST BATTERY CHARGER

Charges NiCd or NiMH batteries. Ideal for in car use. Transforms a mains adapter into a charger (adapter socket included). Charge cellular phone, toys, portables, video batteries Selectable charge current. LED charge indication

Charge current: 50mA, 100mA, 200mA, 300mA, 400mA. (selectable) · Supply voltage: from 6.5V to 21V (depending on used battery) Supply current: same as charge current · Power supply polarity protected · LED function indication · Dimensions : 40 x 60 mm, 1.6" x 2.4"











#### **HIGH END CLASS A MONO POWER AMPLIFIER WITH** KT88 VALVES

Mono bloc class A amplifier, in a very attractive housing

K8010

60Wrms class A (85W max.) at 4 or 8 ohm · Input sensibility : 1Vrms · Response of 4Hz to 90KHz



**MONO VALVE POWER AMPLIFIER MODULE 90WRMS** 

For everyone who wants to integrate a valve amplifier in his applications. Comes in a very attractive housing. Ideal for use as guitar amplifier or as part of an high quality Hifi sound system.

K3011

90Wrms at 4 or 8 ohms · Input sensibility : 1Vrms · EL34 end valves



#### DIMMER MODULE

K8007

Several dim-possibilities.



With date & temperature indication, chronometer, count function to a specific date, scoreboard function.

dimensions: 255 X 80 mm, 10.0" x 3.1"

K3006

K8009

Power supply: 24Vac / max. 2.5A per module · Voltage: 110V - 230V · Bus print comes with no modules

**MULTIFUNCTIONAL CLOCK** 

With remote control.

MINIKIT

ADJUSTABLE TIMER

WITH RELAYS OUTPUT

Pulse adjustable between 0.5 and 5 seconds Pause adjustable between 2.5 and 60 seconds.

#### TIMER ON/OFF MODULE

K3003

Timer on/off module for bus print, adjustable delay.

#### LEAD BATTERY CHARGER

K8012

4 different sounds are selectable.

SIREN SOUND **GENERATOR** 

#### MK113

**LOW VOLTAGE LIGHT ORGAN** 

12 to 24V AC or DC.

#### MK114

With loudspeaker input.

#### **POCKET VU METER**

#### MK115

With microphone input. Ideal as gadget.



MK111

Advertisement led display



#### VELLEMAN **PRODUCTS**



#### LOW COST 3 1/2 **DIGITS DIGITAL** MULTIMETER

Automatic polarity indication. Low battery indication. Transistor and diode test. DC current max. 10A. AC voltage max. 600V. Max. resistance measurements: 2Mohm

**DVM830** 



#### 3 1/2 DIGITAL MULTIMETER

Automatic polarity indication. LCD display with character height of 21mm. Diode and audible continuity test. DC / AC current measurements: max. 20A. Voltage measurements : DC (max. 1000V) and AC (max. 750V). Resistance measurements : max. 20Mohm. With protections holster.

DVM92



**VELLEMAN PRODUCTS** 

Voltage measurements: DC (max. 1000V) and AC (max. 700V). Capacitance measurements: D00pF to 20pF. Frequency measurements up to 20kHz. Temperature test range from 0 to 40°C by built-in sensor (-50° to 1000°C with K-type thermocouple). With projection beletor With protection holster

DVM890

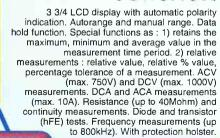


#### TRUE RMS **MULTIMETER WITH** 4 1/2 LCD

True RMS digital multimeter with 4 1/2 LCD display. 10 different functions and 32 ranges.
Data hold function. DC and AC voltage measurements : DC (max. 1000V) en AC (max. 700V). DC and AC current measurements : max. 10A. Resistance (up to 200Mohm) and continuity measurements. Diode- and transistortest. Capacitance measurements up to 20µF. Frequency measurements up to 20kHz. With protection holster.

DVM98

#### **DUAL DISPLAY** DMM WITH RECORD **FUNCTION**



DVM66

	AMP100	200W mono/stereo amplifier	P7	K5600G
	AMP200 APS200	400W mono/stereo amplifier Power supply for K4004 and K4005	P7 P7	K5600R
	F4302	Front panel for Velleman	P9	KJOOON
	UCCE Hand	Equaliser System	P25	K6000
	HSS5A	-held oscilloscope (mounted)  Hand-held oscilloscope (mounted)	P25	K6001 K6002
	K1771	FM oscillator	P13	K6003
	K1803 K1823	Universal mono preamplifier  1 Amp power supply	P13 P29	K6004
	K2032	Digital panel meter	P23	K6200
	K2543 K2567	Electronic ignition system for cars	P14 P23	K6400 K6501
	K2568	20 cm display "common anode" 20 cm display "common kathode"	P23	K6502
	K2570	Universal power supply 5-14Vdc / 1A	P29	K6600
	K2572	Universal stereo pre-amplifier	P13	K6700
н	K2573 K2574	Stereo RIAA correction amplifier	P13	K6701
	N20/4	Universal 4 digit up/down counter with comparator	P24	K6706A
	K2579	Universal start/stop timer	P27	K6707
	K2599 K2601	Screen wiper robot Stroboscope	P16 P21	K6708
	K2602	Music controlled running light	P21	
	K2603C K2604	Microprocessor timer Kojak siren	P27 P13	K6709
	K2607	Thermometer adaptor	P24	K6710
	K2620 K2622	Giant vu meter AM/FM antenna amplifier	P21 P13	K6711 K6712
	K2625	Digital tachometer	P16	K6713
	K2636	Speed controller	P27	V0714
	K2637 K2639	Super mini 2.5W audio amplifier Liquid level controller	P5. P24	K6714 K6727
	K2644	Frost indicator	P16	K7000
ı	K2645 K2649	Geiger-muller counter Thermostat with Ic display	P23 P27	K7101 K7102
	K2650	Call code activated switch	P18	K7103
	K2651 K2655	LCD panel meter Electronic watchdog	P24 P16	K7105
	K2656	Universal crystal time base	P23	K7200
П	K2657 K2659	Slow on / slow off dimmer  Morse decoder with LC-display	P21 P5	K7201 K7202
П	K2661	Dual input amplifier module	P10	K/202
	K2662	Dual fader module	P10	K7203
	K2663 K2664	Dual tone control module  Master and headphones module	P11	K7300 K7302
Н	K2665	Monitor and effects module	P11	K8000
	K2667 K2668	Power supply module  Dual stereo vu meter module	P11 P11	K8001
П	K3400	Dual electronic dice	P5	K8003
П	K3500	Multifunction car interior illumination unit	P14	K8004 K8005
	K3501	12V or 24Vdc to 220Vac converter	P16	K8006
	K3502 K3503	Parking radar 2 x 100W car booster amplifier	P14 P14	K8007 K8008
	K3504	Car alarm	P14	K8009
	K3505 K3506	Head light indicator Anti-speaker plop for K3503	P14 P14	K8010
П		car booster	ME	K8011
П	K3507 K3508	250W 12Vdc to 230Vac inverter In-car power supply for amplifier	P16 P7	K8012
П	No. of Co.	(12V)	Ε/	K8100
П	K3509 K3510	250W 24Vdc to 230Vac inverter	P16 P7	M2637
П	K3310	In-car power supply for amplifier (24V)	F/	M4001
П	K3511	Remote controlled (RF)	P15	M4003
	K3512	car alarm system Remote controlled (IR)	P15	M4040 M4040B
۱	K4001	car alarm system		MK100
	K4001 K4003	7W amplifier 2 x 30W stereo amplifier	P5 P5	MK101 MK102
۱	K4004	200W mono/stereo amplifier	P7	MK103
	K4005 K4010	400W mono/stereo amplifier 300W mono mosfet amplifier	P7 P8	MK104 MK105
١	K4020	600W mono/stereo mosfet amplifier	P8	MK106
۱	K4021 K4040	Led power mono mosfet amplifier Stereo valve amplifier	P8 P6	MK107 MK108
۱	K4040B	Stereo valve amplifier	P6	MK109
١	K4100 K4101	Digitally controlled pre-amplifier 15-channel infrared transmitter	P8 P8	MK110 MK111
Н	K4102	Guitar pre-amplifier with	P13	
۱	K4300	headphones output Audio spectrum analyser	P9	MK113 MK114
	K4301	Pink noise generator	P9	MK115
г	K4302 K4303	10 band graphic equaliser	P9 P9	OPTRS2
	114000	Power supply and switching module	7.5	PC\$64i
	K4304	Mono 10 leds vu meter	P12	SCOPE-
١	K4305 K4306	Stereo 2 x 10 leds vu meter Precision stereo vu meter	P12 P12	TT2000
١	K4307	2 x 15 leds		
١	K4400	Led audio power meter Electronic record/playback module	P12 P5	US7103
	K4401	Sound generator	P12	
١	K4500 K4600	Digital synthesizer FM tuner Video RGB convertor/processor	P8 P4	
	K4601	Audio/video modulator	P4	
	K4700 K4701	Speaker protection DC protection for loudspeaker	P11 P11	
J	K4900	Telephone amplifier	P12	
	K5001 K5002	Suppressed 3.5A dimmer Halogen lamp dimmer	P21 P21	
	K5200	4 channel multi-function	P22	
	K5201	running light Light computer	P22	
	K5202	3 channel sound-to-light	P22	
١	K5203	Dual function stroboscope	P21	

200	400W mono/stereo amplifier	P7		with aroon lade	
3200			KECOOF	with green leds	
	Power supply for K4004 and K4005		K5600R	Advertisement led display	P2
02	Front panel for Velleman	P9		with red leds	
	Equaliser System		K6000	Microprocessor controller/timer	P2
35 Hand	-held oscilloscope (mounted)	P25	K6001	Temperature sensor	P2
35A	Hand-held oscilloscope (mounted)	P25	K6002	Temperature controller	P2
71	FM oscillator	P13	K6003	Temperature sensor	P2
03	Universal mono preamplifier	P13		with led display	
23	1 Amp power supply	P29	K6004	Day/night thermostat	P2
32	Digital panel meter	P23	K6200	0 to 60 hours start/stop timer	P2
43	Electronic ignition system for cars	P14	K6400	Code lock	P1
67	20 cm display "common anode"	P23	K6501	Remote control by telephone	P1
68	20 cm display "common kathode"	P23	K6502	Thermostat with remote control	P1
70	Universal power supply	P29	71000=		٠.
70		F25	140000	via the telephone	
	5-14Vdc / 1A		K6600	Multi-tone chime	P5
72	Universal stereo pre-amplifier	P13	K6700	2-wire remote control transmitter	P1
73	Stereo RIAA correction amplifier	P13	K6701	2-wire remote control receiver	P1
74	Universal 4 digit up/down	P24	K6706A	Two-channel RFcodelock	P1
	counter with comparator			transmitter	
79	Universal start/stop timer	P27	K6707	One channel RF codelock	P1
			10707		
99	Screen wiper robot	P16		receiver	
01	Stroboscope	P21	K6708	One channel IR code lock	P1
02	Music controlled running light	P21		transmitter	
03C	Microprocessor timer	P27	K6709	One channel IR code lock	P1
04	Kojak siren	P13		receiver	
07	Thermometer adaptor	P24	K6710		P1
				15-channel infrared transmitter	
20	Giant vu meter	P21	K6711	15-channel infrared receiver	P1
	AM/FM antenna amplifier	P13	K6712	IR remotely controlled dimmer	P1
25	Digital tachometer	P16	K6713	Single channel IR receiver	P1
36	Speed controller	P27		with relay output	
37	Super mini 2.5W audio amplifier	P5	K6714	Universal relay card	P1
39		P24			
	Liquid level controller		K6727	Two channel RF codelock receiver	P1
44	Frost indicator	P16	K7000	Signal tracer/injector	P2
	Geiger-muller counter	P23	K7101	Mains voltage detector	P2
49	Thermostat with lc display	P27	K7102	Metal detector	P2
50	Call code activated switch	P18	K7103	Digital memory PC	P2
51	LCD panel meter	P24		oscilloscope	
55	Electronic watchdog	P16	K7105	Hand-held oscilloscope	P2
56	Universal crystal time base	P23	K7200	030V / 010A power supply	P2
57	Slow on / slow off dimmer	P21	K7201		
				Double digital panel meter	P2
59	Morse decoder with LC-display	P5	K7202	030V / 05A laboratory	P2
61	Dual input amplifier module	P10		power supply	
62	Dual fader module	P10	K7203	3 to 30Vdc / 3A power supply	P2
63	Dual tone control module	P11	K7300	Universal battery charger	P2
64	Master and headphones module	P11	K7302	Universal battery charger	P2
65	Monitor and effects module	P11	K8000	Computer interface card 20	
67	Power supply module	P11	K8001	Independent programmable	P2
68	Dual stereo vu meter module	P11	110001	control module	
00	Dual electronic dice	P5	K8003		P2
				DC controlled dimmer	
00	Multifunction car interior	P14	K8004	DC to pulse width converter	P2
	illumination unit		K8005	Steppermotor card	P2
01	12V or 24Vdc to 220Vac converter	P16	K8006	Domotica light system	P3
02	Parking radar	P14	K8007	Dimmer module	P3
03	2 x 100W car booster amplifier	P14	K8008	Timer - on/off module	P3
	Car alarm	P14	K8009	Multifunctional clock	P3
05	Head light indicator	P14	K8010	High end class A mono	P3
06	Anti-speaker plop for K3503	P14		power amplifier	
	car booster		K8011	Valve poweramplifier mono	РЗ
07	250W 12Vdc to 230Vac inverter	P16	10011	90Wrms	гэ
- 1			140040		
08	In-car power supply for amplifier	P7	K8012	Lead battery charger	P3
	(12V)		K8100	Video digitiser for IBM	P4
09	250W 24Vdc to 230Vac inverter	P16		compatible PC	
10	In-car power supply for amplifier	P7	M2637	Super mini 2.5W audio amplifier	P5
	(24V)		M4001	7W amplifier	P5
11	Remote controlled (RF)	P15	M4003	2 x 30W stereo amplifier	P5
	car alarm system		M4040	Stereo valve amplifier	P6
		P15			
	Remote controlled (IR)	1 13	M4040B	Stereo valve amplifier	P6
	car alarm system	P5	MK100	Electronic Xmas tree	P2
	7W amplifier		MK101	Beating Heart with 28 leds	P2
	2 x 30W stereo amplifier	P5	MK102	Flashing leds	P2
04	200W mono/stereo amplifier	P7	MK103	Led light organ	P3
05	400W mono/stereo amplifier	P7	MK104	Electronic cricket	P3
10	300W mono mosfet amplifier	P8	MK105	Signal generator	P3
	600W mono/stereo mosfet amplifier	P8	MK106	Metronome	P3
	Led power mono mosfet amplifier	P8	MK107	Led running light	P3
40	Stereo valve amplifier	P6	MK108		P3
		P6		Water alarm	
	Stereo valve amplifier		MK109	Electronic dice	P3
	Digitally controlled pre-amplifier	P8	MK110	Simple one channel light organ	P3
01	15-channel infrared transmitter	P8	MK111	Adjustable interval timer	P3
02	Guitar pre-amplifier with	P13		with relais output	
	headphones output		MK113	Siren soundgenerator	P3
00	Audio spectrum analyser	P9	MK114	Low voltage lightorgan	P3
	Pink noise generator	P9	MK115	Pocket vu meter	P3
	10 band graphic equaliser	P9		Optional cable + software	P2
	Power supply and switching	P9		for K7105	
	module		PCS64i	Digital memory oscilloscope	P2
	Mono 10 leds vu meter	P12	SCOPE-IT		
			300FE-II		P2
	Stereo 2 x 10 leds vu meter	P12	TTOOOC	memory oscilloscope	
	Precision stereo vu meter	P12	TT2000	Thermostat with remote control	P1
	2 x 15 leds			via the telephone	
	Led audio power meter	P12	US7103	Update software for K7103	P2
	Electronic record/playback module	P5			
01	Sound generator	P12			
00	Digital synthesizer FM tuner	P8			
	Video RGB convertor/processor	P4			
	Audio/video modulator	P4			
	Speaker protection	P11			



#### **ORDER 24 HOURS A DAY 365 DAYS A YEAR**

Send written orders to: MAPLIN ELECTRONICS, FREEPOST SMU 94 PO BOX 777, RAYLEIGH, ESSEX SS6 8LU

> Maplin on the Internet: http://www.maplin.co.uk

> E-mail us at: <recipient>@maplin.co.uk

TELEPHONE ORDERS:

01702 554000

01702 556751

CASH TEL: **01702 552941** 

FAX ORDERS: 01702 554001

Customer Services: **01702 554002** 

TECHNICAL HELPLINE: 0897 501353
Calls charged at £1 per min

01702 556001

SALES LEDGER QUERIES: 01702 554187

**EXPORT ENQUIRIES:** 

TEL: +44 (0)1226 751180

FAX: +44 (0)1226 270692

EMAIL: maplin.exports@mail.com

EXPORT ORDER LINE:

TEL: +44 (0)1702 554000

FAX:+44 (0)1702 551229