

SIGN

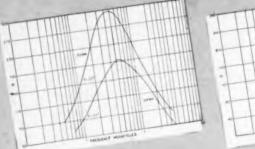
Standard - type modular wafer circuits are now commercially available.



PRODUCTS OF **OUALITY - DEPENDABILITY** RESULTS OF EXTENSIVE ENGINEER

HIGH FREQUENCY **TOROIDAL INDUCTORS**

featuring very high Q, temperature stabilization and low pickup utilizing the latest materials and techniques.



TI-235 TI-205

14 stock values from 0.05 Mhy. 15 stock values from 10 Mhy. to 700 Mhy. to 4.5 Mhy.



TI-215

15 stock values from .01 Mhy. to 1 Mhy.


TI-225

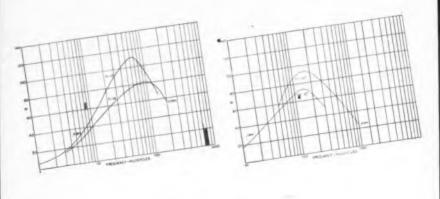
10 stock values from 10 Mhy. to 150 Mhy.



	OD	H
TI-20	1"	%16
TI-21	5/8	5/16
TI-22	7/8	3/8
TI-23	7/8	3/8
c .	11 1 1	. •

Can be supplied hermetically-sealed, encapsulated or in a metal can. .





TI-16

20 stock values from .1 Mhy. to 100 Mhy.

TI-17 18 stock values

from .1 Mhy. to

100 Mhy.

TI-18 18 stock values from .1 Mhy. to 100 Mhy.

13 stock values from .1 Mhy. to 5 Mhy.

THESE TOROIDS ARE FEATURING HIGH Q AND SUBMINIATURE SIZE. Our unique winding and impregnation process insures very low distributed capacity and consequently self-resonant frequencies far removed from the operating range.

NOW AVAILABLE FROM STOCK FOR IMMEDIATE DELIVERY

TRANSFORMER CO.. INC.

> 1727 WEIRFIELD ST., BROOKLYN (Ridgewood) 27, NEW YORK Phone: EVergreen 6-1300

Edward E. GrazdaEdit ar M. Mandell Associate Editor J. A. Lippke Associate Editor D. S. Viebig Assistant Editor R. Graham Contributing Editor J. M. Montstream Contributing Editor G. F. Zuckert Editorial Assistant M. L. Bradley Editorial Assistant S. Lynch Art Director M. P. Hedrick. Assistant Production Manager P. L. Canfield Business Manager J. B. Gilchrist Circulation Manager Co-Publishers T. Richard Gascoigne James S. Mulholland, Jr.

Advertising Representatives

New York:

Blair McClenachan B. Wesley Olson Owen A. Kean

Edi

En

Fe

ELE

19 East 62nd St. New York 21, N. Y. TEmpleton 8-1940

Chicago Thomas P. Kavooras 664 No. Michigan Ave.

Chicago II, III. SUperior 7-8054

MAdison 9-2681

Los Angeles: Robert E. Ahrensdorf 1140 Wilshire Blvd. Los Angeles 17, Calif.

Subscription Policy

ELECTRONIC DESIGN is circulated only to qualified electronic design engineers of U. S. manufacturing companies, industrial consultants, and government agencies.

If design for manufacturing is your responsibility, you qualify for subscription without charge provided you send us the following information on your company's letterhead: your name and title; your company's name, address, and main product. Electronic, research, development, project, electrical, and chief engineers are typical qualifying titles.

If you have a design responsibility not indicated by your title, add a description of those responsibilities. Job changes require requalification.

Hayden Publishing Company, Inc. 19 East 62nd Street New York 21. New York

ELECTRONIC DESIGN is the fastest growing of all business publications. Advertising increased 667 pages during first eleven months of 1955 over the same period of 1954.

≺CIRCLE 1 ON READER-SERVICE CARD



New Literature .

Advertisers' Index ./

tor tor itor itor itor ant

ger

10DI 10DI

vice

Jr.

F.

uly to U. S.

Itants.

nsibil

charge mation to and

main pment, rs are

licated

espon-

cation.

itest

dur-


ELECTRONIO DESIGN is published monthly by Hayden Publishing Company, Inc. at 19 E. 62nd Street, New York 21, N. Y., T. Richard Gascoigne, President; James S. Mulholland, Jr., Vice-President & Treasurer, and David B. Landis, Secretary. Printed at Publishers Printing Company, New York, N. Y. Acceptance under section 34.64 P. L. & R. authorized/ Copyright 1955 Hayden Publishing Company, Inc. 24,000 copies this issue.

. 140

Standard and Specs

. 165

. . . 169




headquarters for digital magnetic and perforated tape handlers

Model 902 Magnetic Tape Handler treats the tape gently while providing a start/stop time of 5-milliseconds. Fully reversible without stopping.

Model 903 Perforated Tape Reader provides a 5 millisecond start time and stops on the character at 300 characters per second and on the character following a stop code at 600 characters per second.

The Potter Digital Magnetic Head eliminates "digit drop-outs" due to oxide collection. Phosphor bronze head mount provides close tolerances insuring complete interchangeability of tape from one machine to another.





Whether your data processing requirements call for perforated or magnetic tape handling, Potter offers a complete line of high-speed equipment to meet your needs . . . for either intermittent or continuous playback with speeds of up to 60 inches per second and start/stop times of less than 5-milliseconds!

Serve-controlled tape drives permit fast starts and stops without tearing or spilling tapes. At 30 inches/second speed, less than 1/4" of tape is consumed in a start/stop cycle!

For complete specifications on Perforated Tape Readers, Magnetic Tape Handlers and Digital Magnetic Recording and Playback Heads, write TODAY:



POTTER INSTRUMENT CO., INC. 115 Cutter Mill Road Great Neck, New York

CIRCLE 2 ON READER-SERVICE CARD FOR MORE INFORMATION

Size has nothing to do with accomplishment



Inside these fully encapsulated miniature precision wire wound resistors. Daven the solution to problems presented by space limitations. A new motion technique permits the use of extremely fine sizes of resistance wire to obtain two or three times the resistance value previously supplied on a miniature bebbin. This new development more firmly establishes DAVEN'S leadership in the field of miniature and standard size precision wire wound resistors.

Types and Specifications

Туре	Dia.	Length	Max. Res.	Wattage Rating	Terminals
1273	1/4	5/16	400K	.1	One End #22 Gauge
1283	1/4	5/16	400K	.1	Axial #22 Gauge
1274	3/16	3/8	100K	.1	Axial #22 Gauge
1284	1/4	27/64	.5 Meg.	.25	One end #20 Gauge
1192	1/4	1	1.0 Meg.	75	Axial #22 Gauge

- Fully encapsulated
- Meet and exceed all humidity, salt water immersion and cycling tests as specified in MIL-R-93A, Amendment 3.
- Operate at 125°C continuous power without de-rating.
- Can be obtained in tolerances as close as $\pm 0.05\%$.
- Standard temperature coefficient is ±20PPM/°C.

Special coefficients can be supplied on request.

For maximum resistance in minimum space:

Daven's new winding technique cuts giants down to size



Editorial

Maturity

Sooner or later, every industry reaches the point where statesmanlike actions and decisions must be taken to insure future growth. The quantity and quality of such decisions and actions is a measure of the maturity of the industry. In this light, just how mature are the electronic industries? Well, let's see . . .

Take the matter of tubes. Both tube manufacturers and users decry the bewildering and excessive variety of tube types on the market. The circuit designer has to live with wide tolerances and cases where tubes with the same RETMA type number from different sources vary all over the lot.

Take the matter of standardizing components for automatic assembly methods—printed circuits and the like. Work has been going on in this field for some time—but we are far from reaching effective compromises.

These are only two of the many matters that require mature deliberation and action by the electronic industries. It can be argued that the industry is young and inexperienced. The problems are being considered and will be resolved "in due time".

The trouble is that "due time" is not soon enough. The sheer size and rapid growth of the electronic industries makes mature decisions mandatory and they must be reached now.

We must exert more effort in this direction. If committees studying some of these problems meet once every two months—let's have them meet once a month. If we need more people to serve on these committees, let's make the need known, explain the problem, and get the needed people. If it takes money to tackle these problems, let's make an appeal to industry through RETMA, IRE, AIEE, or independent groups and get the money. The dollars are there and the need is urgent.

Without concerted, intelligent, and immediate efforts the present rapid expansion will not produce healthy electronic industries, but chaos.

← CIRCLE 3 ON READER-SERVICE CARD

Engineering Review

For more information on developments described in "Engineering Review", write directly to the address given in the individual item.

We May Fall Behind in Nuclear Power . . . The United States may fall behind England and West Germany in nuclear power development because those nations are so much closer to the point at which atomic power becomes economic. W. Kenneth Davis, Director, Div. of Reactor Development, Atomic Energy Commission, raised this possibility in a recent speech. England has started importing coal for the first time. Under greater pressure to develop atomic power, power-hungry nations may progress technically faster than the United States.

y

ke

ns

nt,

oth

ry

ety

:ir-

ide

ith

om

lot.

ing

bly

the

this

far

ses.

any

era-

in-

the

ced.

ered

and

nda-

now.

this

lying

once

them

more ttees,

plain

these

al to

IRE

and

there

t, and

rapid

ealthy

Russian Scientist Visits U. S. . . . The first Russian physical scientist to visit the United States since World War II attended the recent World Symposium on Applied Solar Energy in Phoenix, Ariz. He is Professor V. A. Baum, head of the Heliotechnical Laboratory, G. M. Krhizhanovsky Power Institute, Moscow, U. S. S. R. It is hoped that the current lowering of the Iron Curtain will permit American engineers to visit Russia and learn what Russian scientists are doing in the applied sciences.

Increasing Tube Reliability . . . By giving up a little in performance, electronic design engineers can grealty increase tube reliability. This point was made by M. A. Acheson, Sylvania Electric Products Co., New York, N. Y., in a paper presented at the Fall Radio Show. Mr. Acheson also stated that the gain

Electronics Aids Carrier Operations

The world's largest ship, the U. S. S. Forrestal has been equipped with the latest electronic devices to insure instant communications with and safe return of its air fleet. A TACAN antenna is mounted at the highest point on the carrier (upper circle) and a newly developed u-h-f radio operates through an antenna on the bow (forward circle). This radio has one and one-half times the range of the gear it replaces. The equipment was developed by Federal Telecommunications Laboratories, Nutley, N. J.

in tube reliability through the use of series-string heater arrangement more than offsets other factors tending towards lower reliability introduced by this system of tube arrangement.

The series-string tubes are more reliable because their heaters are heavier, Mr. Acheson stated. Hs also urged designers to give more attention to conservatively rated tubes rather than the latest "hot" tubes to achieve greater reliability.

Automation Evolution Not "Revolution" . . . A leading industrialist has objected to the frequent labeling of the trend towards automatic manufacturing as "The Second Industrial Revolution". "Evolution", is the proper term according to Henry F. Dever, President, Brown Instruments Div., Minneapolis-Honeywell Regulator Co., Philadelphia, Pa. In

the same speech, given recently in Los Angeles, Mr. Dever objected to some of the science-fiction type of discussion of automatic developments. He considered this type of publicity a disservice to an important technical trend, which is giving the public a false and misleading picture.

Committee to Study Frequency Allocation . . . The Radio-Electronics-Television Manufacturers Association has announced the appointment of a special committee to make an immediate examination of the TV frequency allocation problems before the Federal Communications Commission and to submit its recommendations to the FCC. The committee will be called the Frequency Allocation Study Committee and will be primarily concerned with the place of u-h-f in the TV system. Dr. W. R. G. Baker will be chairman of the committee.





microwave tubes and components

GAS SWITCHING TUBES — Bomac produces the most extensive line of TR, ATR, Pre-TR, attenuator tubes, duplexers and shutter tubes available, for all frequency bands and power levels.

HYDROGEN THYRATRONS — Bomac offers a complete line for use as switch tubes in line type modulators for pulsing magnetrons in radar equipment. Also used for precise triggering at high power levels.

PRESSURIZING WINDOWS — Bomac has windows available for all wave guide sizes, broad band characteristics with low insertion loss, temperature range

-55°C to 100°C and 30 lb./sq. in. pressure differential either direction.

SILICON DIODES — Bomac diodes are manufactured to high standards to assure electrical uniformity, high burnout and humidity resistance.

MAGNETRONS — Bomac has available tunable and fixed tuned magnetrons with high peak RF powers for pulsed service in the higher frequency bands.

REFLEX KLYSTRONS — Bomac now offers X band klystrons having improved local oscillator performance and dependability.

We invite your inquiries regarding

- ENGINEERING
- DEVELOPMENT
 PRODUCTION

Bomac Laboratories, Inc.

BEVERLY, MASSACHUSETTS

Offices in major cities:—Chicago · Kansas City · Los Angeles · Dallas · Dayton
Washington · Seattle · San Francisco · Toronto

Expert:—Maurice I. Parisier, 1860 Broadway, N. Y. C.

Catalog on request. Write (on your company letterhead) Dept. ED-11BOMAC Laboratories, Inc. Beverly, Mass.

Electronic Pilot Holds 'Copters Still

operations, an electronic control has been developed that can hold helicopters in hovering position or fly them forwards or backwards like an autopilot. The device can be used to fly the plane by remote control without a pilot.

A product of Aeronautical Equipment Div., Sperry Gyroscope Co., Great Neck, N. Y., the device should be available in 1956. The transistorized equipment weighs 60 lb and occupies less than two cubic feet Should the helicopter engine fail, the system remains operative during the glide down on a small fraction of the reserve electrical power from the craft's battery.

closed-circuit TV camera helps protect a giant 35,000-ton forging press from the effects of off-center loads. The camera is fixed on a hydraulic mechanism that indicates eccentric loading. This mechanism is located at the foundation of the press. The monitor is located at the operator's station. The equipment is used at the Cleveland, Ohio, plant of the Aluminum Co. of America.

Transistor Transponder . . . A miniature transponder has been developed to be worn on a pilot's uniform. If his plane crashes or he is forced to parachute, the transponder will guide radar-equipped rescue parties to him. The device was developed in Great Britain for use by NATO naval forces.

Cars Soundproofed Electronically?

been soundproofed electronically are predicted for the near future. Such use of electronic sound absorbers, which consist of a microphone, an amplifier, and a loudspeaker, was predicted by Mones E. Hawley, Radio Corp. of America, at the National Noise Abatement Symposium. Mr. Hawley also revealed that RCA has undertaken two contracts to apply such equipment to military problems.

▼CIRCLE 6 ON READER-SERVICE CARD

Complicated and expensive electronic office machinery is forcing employers to hire more men for office work. According to a survey made by the Drexel Institute, Philadelphia, Pa., the increase in office machine operators since 1950 has mainly been made up of men. The number of women operators has remained the same. The survey also revealed that employment of machine operators will double every ten years for the next few decades.

Still

scue

has

heli-

fly

an

d to

vith-

uip-

Co.,

ould

stor-

and

feet

. the

the

the

the

. A

pro-

ress

ads.

aulic

atric

ated

The

tor's

t the

umi-

nini-

oped

n. If

d to

ruide

him.

Freat

naval

ally?

have

are

Such

bers,

, an

was

Radio

ional

Mr.

has

pply

lems.

Any further economic upswing will produce a shortage of office machine operators. The survey was made for the National Office Management Association.

30-Hour Week . . . "The intelligent development of automation in industry will result in giving the average worker a 30-hour week within the next five to ten years, with no reduction in pay or standard of living." This prediction was made by Dr. Arnold O. Beckman, president, Beckman Instruments, Inc., in a recent speech.

Lead Room for Tube Study . . . A room with solid lead walls for X-ray study of tubes has been constructed at the Newton plant of Raytheon Manufacturing Co. Twenty tubes will be inspected at a time by a 300,000v X-ray machine. The X-ray photos will be studied for welding flaws in the elements. This type of inspection goes beyond the microscope inspection of tubes that is now standard in the industry.

Sheen President of ISA... Robert T. Sheen, president, Milton Roy Co., Philadelphia, Pa., has been elected president of the Instrument Society of America. Dr Lee de Forest was presented with the society's first Achievement Award at its last annual convention

Another recent recipient of an honor is Dr. Harold S. Osborne, president, International Electrotechnical Commission. Dr. Osborne was awarded the 75th anniversary medal of the ASME for his work in promoting international standards.

CIRCLE 7 ON READER-SERVICE CARD >



PROPERTY AND APPLICATION DATA ON THESE VERSATILE ENGINEERING MATERIALS: "ZYTEL," "ALATHON," "TEFLON," "LUCITE."

NEWS

Interlock plugs insulated with ZYTEL® easily crimped for solderless connections

Interlock Type B plugs are now available with jackets of Du Pont "Zytel" nylon resin to prevent shocks and shorts. This insulation of "Zytel" protects the complete plug except contact points — allows plugging in or disconnecting with greater safety.

"Zytel" has excellent crimping properties — the terminal can be crimped tight enough for a good connection without any danger of the insulation cracking and exposing the live portion of the plug.

Use the coupon below for complete property information on this tough, durable insulating material — Du Pont "Zytel" nylon resin.



This interlock Type B plug insulated with Du Pont "Zytel" nylon resin can be easily crimped and has excellent dielectric properties. Plug manufactured by Harvey Hubbel, Inc., Bridgeport, Connecticut.

Laminations of TEFLON® for printed circuit bases

Typical uses of glass-cloth laminations of "Teflon" tetrafluoroethylene resin include:

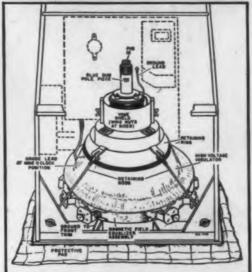
- Conductor insulation, slot and phase insulation and slot wedges (motors and generators).
- 2. Conductors and ground insulation, coil separators and layer insulation (transformers).
- 3. Hookup wire, power cables, ignition wire.
- 4. Printed circuit bases.
- 5. Structural parts.

The laminations combine the dielectric properties, chemical inertness and heat resistance of "Teflon" with the tensile strength, resistance to cut-through, and resistance to creep of woven class fiber.

An informative free bulletin describing the preparation and uses of laminations and impregnations of glass cloth employing "Teflon" is now available. Write for a copy of Bulletin X-64.

Picture-tube shield of ALATHON® used in new RCA color-TV receiver





Shield of Du Pont "Alathon" serves as insulator for both the deflection yoke and kinescope retaining assembly on RCA Victor's new 21-inch color-TV set. (Kine shield molded of Du Pont "Alathon" polyethylene resin for RCA Victor by Sinko Manufacturing & Tool Co., Chicago, Ill.)

ALATHON® has high dielectric strength, is strong and lightweight

The picture tube in the new RCA Victor color-television receiver operates at 25,000 volts. To provide insulation for this tube, RCA Victor engineers needed a material that could be readily and inexpensively molded into the complex shape of a kinescope shield . . . yet had high dielectric strength. Du Pont "Alathon" polyethylene resin proved to be an ideal material for the shield on all counts. In addition to providing the needed insulation, the shield of "Alathon" gives mechanical protection to the tube when it is shipped or handled.

"Alathon" not only has excellent insulating properties but is strong, lightweight and flexible. It is chemical-resistant, as well as odorless, tasteless and non-toxic. Because of these properties, and the ease with which parts can be molded, extruded or fabricated, "Alathon" has helped engineers solve many design and operating problems.

Get complete property and application data on "Alathon," and on the other Du Pont engineering materials. Each has unique properties suited to a wide range of cost-saving applications. Clip and mail the coupon below.

NEED MORE INFORMATION?

CLIP THE COUPON for additional data on the properties and applications of these Du Pont engineering materials.

"'Teflon," "Alathon,"
"Zytel" and "Lucite" are
registered trade-marks of
E. l. du Pont de Nemours
& Co. (Inc.).

E. I. du Pont de Nemours & Co. (Inc.), Polychemicals Departme	n
Room 4111, Du Pont Building, Wilmington 98, Delaware	
In Canada: Du Pont Company of Canada Limited,	
P.O. Box 660, Montreal, Quebec.	-:

Please send me more information on the Du Pont engineering materials checked: "Zytel" nylon resin; "Teflon" tetrafluoroethylene resin; "Alathon" polyethylene resin; "Lucite" acrylic resin. I am interested in evaluating these materials for

POSITION
STATE

BENDIX-PACIFIC SPECIALIZES IN AIRBORNE RADAR

WHICH IS YOUR RADAR REQUIREMENT?




engineer to visit you at your convenience.

Bendix Aviation Corporation

EAST COAST OFFICE: 475 5th AVE., N.Y. 17 • DAYTON, OHIO-1207 AMERICAN BLDG., DAYTON 2, OHIO • WASHINGTON, D.C.-SUITE 803, 1701 "K" ST., N.W. CANADIAN DISTRIBUTORS: AVIATION ELECTRIC, LTD., MONTREAL 9. EXPORT DIVISION: BENDIX INTERNATIONAL, 205 E. 42nd ST., NEW YORK 17

CIRCLE 8 ON READER-SERVICE CARD FOR MORE INFORMATION



Cable Winder

Custom cable winding costs can be cut as a result of the development of this "Planetary Cabler". Made by Douglas Roesch, Inc., Los Angeles, Calif., it handles thin wire, co-ax cable, and heavy power conductors at the same time.

pu lon

Human Brains Better Than Computers . . . To build a computer with the overall capabilities of the human brain would involve a machine of such tremendous complexity that it hardly seems practical today, Dr. D. E. Wooldridge, president of Ramo-Wooldridge Corp., Los Angeles, Calif., declared. "After all", he admitted, "in electronic terms, the human brain is the equivalent of a billion trillion electron tubes. Compared with that, as someone has observed, our best computer is still a low-grade moron."

Coast-to-Coast Electronic Train Reservations . .

By contracting to rent its electronic reservationmaking system to the Santa Fe Railroad, the Teleregister Corp. announces that a coast-to-coast reservations network can now be set up. The new system can be linked to similar systems to be rented to the New York Central and New Haven Railroads, respectively. A customer in San Francisco, for example, could make a reservation within seconds on trains running between Boston and New York. The Central and the Santa Fe meet in Chicago.

If this all-electronic system is rented to all the major railroads, it would be possible to make reservations on any American train from any sizable town in the United States, or even Canada. However, the equipment will not be able to choose between competing lines; the customer must do that.

The Stamford, Connecticut, firm has also rented its reservation equipment to many air lines. The possibility of linking overseas ticket offices with the American reservation memorizing devices is of interest. Renting a transoceanic cable to link the system is prohibitively expensive. We suggest as a possible solution the installation of compact relay transmitters in transoceanic aircraft. If enough air lines

cooperate in the venture, then there would always be a plane every few hundred miles over the Atlantic relaying the pulse signals. Such flying relay stations have already been used to relay a TV program from Florida to Cuba. At present, it is not likely that 'over-the-horizon" microwave transmission will soon be developed to the point where it can bridge the Atlantic at its narrowest point—1900 miles.

Electronically Controlled Camera Compiles Books

. . . The laborious task of compiling directories has been put on a semi-automatic basis by means of electronic controls. A camera rapidly photographs punched cards bearing the desired information on a long spool of film. The listings are therefore in the columnar form common in most business directories and telephone books.

result

bler"

Calif.

power

build

uman

ndous

7, Dr.

lridge

l", he

in is

tubes.

our

ation-

Tele-

reserystem

espec-

trans-

lines

1955

The device is known as the Listomatic Camera Model 1, and it was developed by Eastman Kodak Co., Rochester, N. Y. The information on the cards should be typed with a justifying typewriter for even lines in the space where holes are not punched. By typing on punched cards, the information can be arranged in alphabetical or other groupings by machine. The next operation that could be done automatically is to develop a typewriter that prepares the punched cards according to spoken or handwritten instructions.

The device photographs 230 cards per minute. The unit is loaded with 400' reels of film. After all the cards for a particular directory have been photographed, and the reels developed, the reels are cut by hand to the correct column length and mounted on forms for photolithography. This device represents an advance for the printing industry through electronic means. A number of other electronic aids to the printing industry, or even electronic printing itself, are now under investigation.



The working parts of an electronically controlled camera that helps prepare directories.

ELECTRONIC DESIGN • November 1955



Function	Type	Primary Element	Excitation Voltage 400 cy.	Imput Current (ma.)	Input Power (Watts)	Primary Impedance Secondary Open (Phase)	Primary Resistance (line)	Secondary Element	Output Voltage	Secondary Impedance Primary Open (Phase)	Secondary Impedance Primary Shorted	Secondary Resistance (line)	Phase Shift Degrees	Sensitivity mv /deg.	Accuracy Minutes Max.
Transmitter	CGC-8-A-7	Rotor 1 Phase	26	100	.50	54 + 1260	37.0	Stator 3 Phase	118	12+ 145	15+ 13 5	11 8	8	200	7
Control Transformer	CTC-8 A 1	Stator 3 Phase	118	90	230	28 + 1110	24 7	Rotor 1 Phase	23 6	220 + 1740	246 + 160	143	8.5	400	7
Control Transformer	CTC-8-A-4	Stator 3 Phase	11,8	37	.091	67+ J270	59 5	Rotor 1 Phase	24	508+ 11680	640+ 1190	381	9 2	400	7
Resolver	CSC-8-A-1	Stator 2 Phase	11_8	84	.268	38+ 1136	27 0	Rotor 2 Phase	23.2	280+ 1600	344+ 175	230	11	400	7
Kezoivei	(30.9-4-1	Rotor 2 Phase	26	39	.430	280 + 1600	230.	Stator 2 Phase	10.6	38 + 1136	70+ 129	27 0	20	180	7
Repeater	CRC-8-A-1	Rotor 1 Phase	26	100	.50	54+ j260	37 0	Stator 3 Phase	11.8	12+ 145	15+ 13 5	11.8	8	200	30′ °
Differential	CDC-8-A-1	Stator 3 Phase	11.8	85	.21	27+ 1120	25 0	Rotor 3 Phase	11 8	38+ 1122	47+ 114	36	9	200	7 Rotor 7 Stator
Total Null max	. 20mv for each	unit									•10	rque 2600 n	ngmm./d	legree from	CGC-8-A-7

Also available in 115v 400 cy. primary, 90v secondary Transmitters, C.T.'s, Receivers

50

GMS.

113

GMS

128

WHY USE 1945 SYNCHROS IN 1956 DESIGNS?

Clifton's new Size 8's can take the place of larger units at very significant saving in bulk and weight.

These new Size 8's are now in use in some of the latest and lightest avionic equipment. In equipment which must be flown, why load on extra weight?

> Samples are available from stock, quantities from the production line.

LOOK TO CPPC FOR SYNCHRO PROGRESS

CLIFTON PRECISION PRODUCTS COMPANY INC.

CLIFTON HEIGHTS

PENNSYLVANIA

CIRCLE 9 ON READER-SERVICE CARD FOR MORE INFORMATION

enant

in guided missile, military and all other critical applications means

RAYTHEON RELIABLE

SUBMINIATURE TUBES

RAYTHEON MAKES ALL THESE:

RELIABLE SUBMINIATURE AND MINIATURE TUBES SEMICONDUCTOR DIODES POWER RECTIFIERS AND TRANSISTORS . NUCLEONIC TUBES MICROWAVE TUBES . RECZIVING AND PICTURE TUBES

Raytheon Reliable Subminiature Tubes Now Available

		Mihaatiaa	TYPICAL CHARACTERISTICS								
TYPE	DESCRIPTION	Vibration Output mVac*	Не	ater	PI	ate	Grid Volts	Scr	een	Amp.	Mut
1172	DESCRIPTION	(max.)	Volts	mA.	Volts	mA.	or Rk	Volts	mA.	Factor	Cond
CK5639	Video Amplifier Pentode	100	6.3	450	150	21	100 ohms	100	4	-	9000
CK5702WA	RF Amplifier Pentode	50	6.3	200	120	7.5	200 ohms	120	2.6	-	5000
CK5703WA	High Frequency Triode	10	6.3	200	120	9.4	_ 220 ohms	-	-	25.5	5000
CK5744WA	High Mu Triode	25	6.3	200	250	4.2	500 ohms	-	-	70	4000
CK5783WA CK5783WB	Voltage Reference	50	HIS	Operating voltage approximately 86 volts between 1.5 and 3.5 ma.					ma.	18	
CK5784WA	RF Mixer Pentode	100	6.3	200	120	5.2	-2	120	3.5	-	3200
CHETETWA	Voltage Regulator	50	37.70	C	perating vo	lage appro	oximately 98 volts between 1 and 25 ma.				100
CK5829WA	Dual Diode	_	6.3	150			Max. I _o = 5.5 ma. per plate				
CK6021	Medium Mu Dual Triode	50	6.3	300	100	6.5	150 ohms	-	-	25	5000
CK6111	Medium Mu Dual Triode	50	6.3	300	100	8.5	220 ohms	-	-	20	5000
GS6[12	High Mu Dual Triods	25	6.3	300	100	0.8	1500 ohms	0 40	-	70	100
CK6152	Low Mu Triode	25	6.3	200	100	10.0	270 ohms	-	-	17.5	5100
CK6247	Los Misrophonis Triode	2.5	6.3	200	250	42	500 ohms	-	-	60	2650
CK6533	Low Microphonic Triode	1.0	6.3	200	120	0.9	1500 ohms	_		54	1750

CIRCLE 10 ON READER-SERVICE CARD FOR MORE INFORMATION

Brighter Color-TV Picture Tube . . . Known as the "Post acceleration" tube, an experimental color-TV tube has been developed that features greatly increased brightness. The tube receives its name from the fact that the electron beams are accelerated after passing a grill located close to the phosphoros screen. As a result of this feature, much lower deflection voltages and simpler convergence controls are required. The 22" tube, which is naturally rectangular, will not be available for use in the 1956 lines of receivers. Further development on this "Lawrencetype" tube is in progress.

The tube gives a brighter image because an electronic shadow mask is employed instead of a perforated metal disc. A new type of shadow mask permits 90% of the electrons to reach the phosphor screen compared to about 15% for metal shadow masks. It is under development by Tube Dept., General Electric Co., Schenectady 5, N. Y.

The shadow mask consists of an array of parallel wires. Three electron guns are employed, but they are mounted in the same plane, as illustrated, instead of in a triangualr arrangement as in present color TV tubes. In normal operation the final gun electrode potential and cone potential are held at about 6500v, the grill is at a potential approximately 200v lower than the gun, and the phosphor screen is maintained at approximately 25000v.


ma

T


rep

exte

The three electron beams corresponding to the three colors enter the grill with a slight angualr separation of less than 1°. Two effects occur. First, the central ray of a particular beam no longer travels in a straight line but assumes a parabolic path. Secondly, a focusing action occurs in which the diameter of the beams reduced from about 35 mils down to 5 mils



The electron beams are reduced in diameter by the grill in the "post-acceleration" tube.



TV

ame

ros

flec

nce

s. It etric

allel

they

stead

color

rode

500v

owei

nined

three

ation

ntra

in a

ndly

of the

LUE EAM

ter by

mils

The three electron guns are mounted in the horizontal plane,

because the beam width is so small in comparison with the vertical phosphor stripe width a guard band is formed on either side of the beams landing area. This allows the beam to move about on a particular stripe without striking an adjacent stripe, and therefore, affecting color purity. This wide guard band allows considerably larger mechanical tolerances in manufacture and electrical tolerances in operation.

The tube has one disadvantage. Because secondary electrons hit the screen in a random manner, there is a loss of contrast compared to present tubes. This loss is most apparent in a completely dark room, but is negligible in the more common partly illuminated room because of the greater brightness of the tube and the high attenuation (50%) in the safety glass face. This glass is also spectrally sensitive.

The earth's magnetic field changes the electron trajectories, and hence, the angle of entry of the beam into the grill region. This effect will cause the beam to strike a different portion of the filed in the absence of an external magnetic field. In the vertical direction color purity can easily be maintained due to the use of vertical continuous stripes of the same color. Therefore, any field which would cause a shift in this direction can be neglected. An axial field would cause rotation in the center of the picture coinciding with the center of rotation. The major cause of color impurity is then due to the vertical component of any stray fields because this will give a horizontal shift. This component includes the earth's magnetic field. This tube has been shielded without the use of expensive shields.


The present tube is a "sandwich" type containing the grill mounted on a frame and an internal flat phosphor plate. The next development will be a tube with the phosphor on the inside and on the envelope face. The designers of this tube believe that it could replace the present color-TV tube without requiring extensive changes in a receiver's circuitry.

Announcing



COMPLETE LINE OF

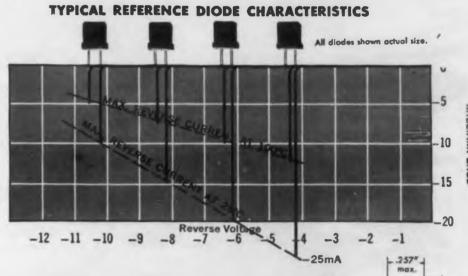
SILICON DIODES



Raytheon Bonded Silicon Diodes provide low reverse current and good stability at high temperature. Every diode receives four temperature cycles of one hour at -55°C and one hour at +150° C, followed by thirty-six hours at 95% relative humidity and 70°C. Exact characteristics are maintained after temperature cycling and stability remains excellent over long periods.

Type	Min. Forward in A at +1.0V	Max. Reverse µA at Volts	Peak Inv. Voits
1N300	8	0.001 at -10	15
1 N432	10	0.005 at -10	40
1N301	5	0.05 at -50	70
1N460	5	0.1 at -75	90
1N303	3	0.1 at -100	125
1N433	3	0.1 at - 125	145
1N434	2	0.1 at -150	180
1N302	1	0.2 at -200	225

Above ratings at 25°C





RAYTHEON MANUFACTURING COMPANY

RAYTHEON MAKES ALL THESE:

CIRCLE 11 ON READER-SERVICE CARD FOR MORE INFORMATION



Color After TV 1

quick

are m

TV a

less 1

ies go Brita

color

Expe

missi

Unite

Audi

Richa

Rang

electe neeri ering

electe

Audi

and

Insti

Intertion chine

Switz

tion

cond

essin

Madi

New

new

ment

in e

catio

the .

ated

cles

State

land

at \$

Acad

New.

Hidden Recorder

Up to eight hours of conversation can be secretly recorded on this tape recorder. It has been built into a conventional briefcase by Amplifier Corp. of America, 398 Broadway, New York 13, N. Y. The complete unit weighs about 12 lb. The on-off switch is cleverly concealed in the clasp.

Charge Accounts for Toll Roads . . . By means of new electronic devices, motorists on the nation's toll roads can charge toll fees instead of paying on the spot. In addition, new electronic equipment has been developed to feed information on toll-booth traffic to the control point from which the toll highway is controlled.

All of this equipment has been developed by Taller & Cooper Co., Brooklyn, N. Y. The charge-account gear has already been installed on the N. Y. State Thruway, the nation's longest toll road. This toll booth equipment is tied into a giant computer for rapid processing of all this information.

The same firm has also developed an automatic toll collector that enables a motorist to direct questions to a supervisor located some distance away. If someone attempts to drive past this device without paying his toll, an alarm bell rings and red lights flash on. If the motorist then continues on his way and does not back up and pay his toll, an automatic camera photographs his license plate and simultaneously records on the film, time, date, and place. All of this automatic toll equipment includes features to safeguard the funds they collect.

The development of the above equipment is part of the nation-wide trend toward replacing all repetitive jobs with electronic devices and releasing workers for jobs that require judgment, such as repairing these devices.

CIRCLE 12 ON READER-SERVICE CARD FOR MORE INFORMATION

SUBSIDIARIES:

The Probman Manufacturing Company, Inc., Miami, Fla.
Nuclear Science and Engineering Corporation, Pittsburgh, Pa.
Vari-Ohm Corp., Amityville, Long Island, N. Y.
Scientific Specialties Corporation, Boston, Mass.

Precision Instrument Makers - write to S. W. Wilson

Color TV Moves Slowly in UK... After observing the failure of color TV to develop in this country as quickly as prophesized, the British are moving very slowly towards color TV according to the September Wireless World (p. 464), the official bodies governing broadcasting in Great Britain are not likely to approve any color TV system in the near future. Experimental compatible color transmissions are now in progress in the United Kingdom.

Audio Engineering Officers...Col. Richard H. Ranger, president of Rangertone, Newark, N. J., has been elected president of the Audio Engineering Society. W. O. Stanton, Pickering & Co., Oceanside, N. Y., was elected executive vice-president and the vice-presidents are E. D. Nunn, Audiophile Records, Saukville, Wis., and R. A. Long, Stanford Research Institute, Stanford, Calif.

International Technical Cooperation... International Business Machines Corp. will establish a research and development laboratory in Zurich, Switzerland. The purpose of the new laboratory is to establish closer contact between the American organization and development activities being conducted by European scientists and engineers in the accounting and processing field. IBM is located at 590 Madison Ave., New York 22, N. Y.

ler

int

toll

for

toll

to:

his

If

not

to-

rds

ito-

ard

t of

tive

for

iese

955

New Electronic Magazine . . . A new periodical dealing with experimental and theoretical developments in electronics has commenced publication in Great Britain. Known as the Journal of Electronics, it is affiliated with The Philosophical Magazine.

The initial number includes articles by scientists from the United States, Great Britain, Germany, Holland, and Switzerland. It is available at \$2.80 (one pound) per issue from Academic Press, 125 E. 23rd St., New York 10, N. Y.

CIRCLE 13 ON READER-SERVICE CARD >



Du Mont multiplier phototubes have become a standard for comparison. Their superior long-term stability, their high cathode sensitivity, their excellent signal to noise ratio and their very high amplification are all well known by critical users of multiplier phototubes.

From 3/4" size used in oil-well exploration and medical research to the 16" giants used for large area counting in astronomy and critical radiation studies, Du Mont multiplier phototubes share the same fine characteristics.

DU MONT

If you aren't familiar with Du Mont multiplier phototubes and want the complete story, just write on your company letterhead to:

Technical Sales Dept. ALLEN B. DU MONT LABORATORIES, Inc. 760 Bloomfield Avenue, Clifton, N. J.





Million Color TV Sets in '57 . . . In 1957, when color TV prices will probably be around \$500, the industry should sell as many as 1,000,000 color receivers, R. W. Galvin, executive vice-president, Motorola, Inc., has predicted. In the same year, blackand-white set sales should reach 6,000,000, he said. This increase in color set sales for the future may be attributed to a reduction in price and the fact that present black-and-white set owners will be looking for replacements for their old sets.

Award Winners . . . Dr. Claude E. Shannon, Bell Telephone Laboratories, Murray Hill, N. J., has been named recipient of the Stuart Ballantine Medal of The Franklin Institute. Philadelphia, Pa. The medal was awarded to Dr. Shannon for his achievements in the field of communi-

Dr. E. W. Engstrom, executive vicepresident, Radio Corp. of America, received the Society of Motion Picture and Television Engineers Progress Medal Award "for his outstanding leadership and vision in sound motion picture and television development".

Mobile TV Projection Gear . . . A mobile projection unit for projecting Science closed circuit TV images in theaters has now been placed on the market. The unit is of value for equipping theaters quickly for special closed expe circuit events such as championship will fights, theatrical performances and operatic performances. The equipment was developed by General Precision Laboratory, Inc., Pleasantville, N. Y., and produces a sharp image on a 50' x 65' screen.

A-M Tuner for Areas Without F-M . . . A high-quality a-m tuner has been developed for sale in areas without f-m stations. Most good tuners available at present are a-m-f-m types. The new tuner is being marketed by Altec-Lansing Corp., 161 Sixth Ave., N. Y. 13, N. Y., at \$99.

← CIRCLE 18 ON READER-SERVICE CARD

*PATENT PENDING - ALL RIGHTS RESERVED

-H-F Transistor to be Mass-Prouced . . . A "diffused-base" transisr that can be mass-produced has een developed. The new germanium pe should be available in volume rom the Phoenix, Ariz., plant of lotorola, Inc., Chicago, Ill., in one r two years. The device can be perated at 1000Mc. This firm has een manufacturing transistors for is own use for some time.

orob-

ıstry

color

ıtive

has

lack-

each

e in

and

vhite

re-

le E.

bora-

been

ıllan-

tute,

was

his

nuni-

erica, Pic-Prog-

and quip-

r has

with-

uners

—f-m

mar-

161

t \$99.

RD

alking with Satellites . . . Rocket nthusiasts attending the Sixth Inernation Astronautical Congress in Copenhagen recently partitioned the nternational Telecommunications Inion to allocate frequencies for use vith satellites, according to the Sepember, 55 issue of the DuMont Dispatch. We are having enough probems for allocating frequencies for ise on earth without considering the vice- new problem of communicating with atellites that don't exist yet.


tand- science Talent Search . . . The fifound eenth annual Science Talent Search will provide \$11,000 in science scholrships for 40 high school seniors. The scholarships are offered by Westnghouse Electric Corp., Pittsburgh, . . A Pa., with the search conducted by cting Science Clubs in America.

eaters Entrants in the search must report arket. In an original science project and oping take an aptitude examination. It is closed expected that about 16,000 students nship will participate in the project.

Pre- Soviet TV System . . . 700,000 sets tville, are in use in the Russian TV system. mage The system is comprised of stations in Tallinn, Baku, Minsk, Sverlovsk, Kuibyshev, Tiflis, as well as those operating in Moscow, Leningrad, Riga, Kalinin, Kharkov, Omsk, and Kiev, it was reported in RETMA Internationul News. The stations broadcast 45 hours of programming each week in addition to community TV and einema relays. TV documentary films re reportedly prepared in 45 centers throughout the U.S.S.R.

CIRCLE 19 ON READER-SERVICE CARD >

A New UHF Mixer Diode Specifically Designed for UHF Tuners



FEATURES

- Low Noise Factor
- Low local oscillator drive requirements
- Stability over long life
- **O** Uniformity of characteristics
- Rugged and compact mechanical construction

New PHILCO IN173A

Production of the Philco 1N173A Diode is a special process!

In dozen lots, or thousands, these mixer diodes have characteristics unexcelled in uniformity. Special Philoo production and control techniques assure a new standard of dependable performance never before available in UHF mixer diodes.

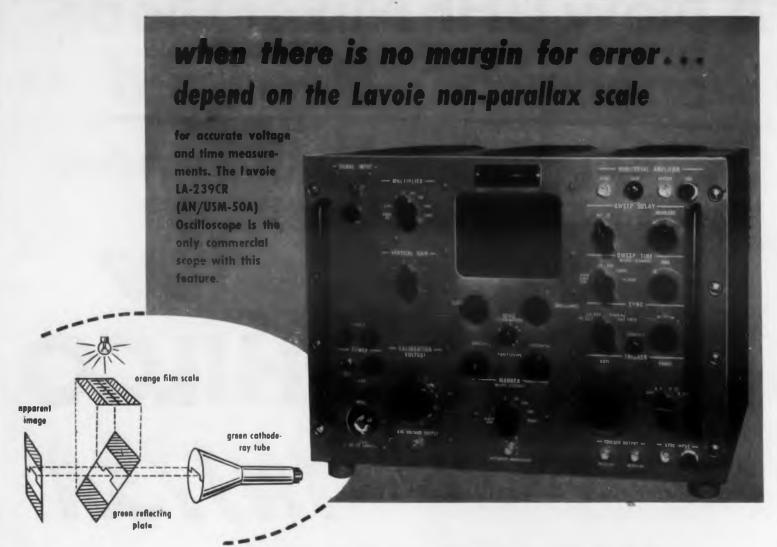
Precise electric pulse "forming" welds the platinum alloy whisker wire and germanium crystal into a complete, integrated unit. Impregnated and sealed in a ceramic moisture-proof case, the Philco 1N173A maintains unusual stability regardless of shock, vibration or wide variations of temperature.

Design engineers find the exceptional uniformity of the Philco Mixer Diode the answer to high performance tuner operation over the entire UHF band. Exact impedance . . . low noise level ... minimum Local Oscillator drive requirements ... all the features that insure optimum performance are designed into the Philco 1N173A...and these diodes are available now! For complete information on the Philco 1N173A Mixer Diode write to Philco, Department ED, today.

PHILCO CORPORATION

GOVERNMENT PENNSYLVANIA

In Canada: Philco Corporation of Canada Limited, Don Mills, Ontario



Parallax can be costly when an error in reading comparative voltage causes engineering changes. The exclusive Lavoie reflecting scale superimposes the reticule on the optical plane of the cathode-ray screen.

... Thus there is no error of parallax. The reflecting scale does not prevent the use of a camera with the Lavoie LA-239CR Oscilloscope. A camera adapter plate is available for use with the Fairchild F-284 or F-286 camera. The same instrument is also available in the conventional flush-face version (model 239CF).

OSCILLOSCOPE DATA

Wider Bandwidth: Complex waves from 5 cycles to 15 megacycles. Sine waves from 3 cycles to 20 megacycles.

Extended Sweep Frequencies: Linear from 10 cycles to 20 megacycles internally synchronized. Triggered sweep, from a single impulse to irregular pulse-intervals up to as high as 6 megacycles.

Square Wave Response: Rise time 0.022 microseconds, only 5% droop on flat-topped pulses as long as 30,000 microseconds duration.

Greater Stability: Electronically regulated power supplies throughout to maintain accuracy and constant operation under varying line conditions or line surges. Surges on the line from which Model LA-239CR is being powered can be displayed without distortion.

Higher Signal Sensitivity: Maximum sensitivity without Probe: 10.4 millivolts. With Probe: 100 millivolts. (Maximum signals, 125 V. Peak and 450 V. Peak respectively.)

Timing Markers: Interval: Markers of 0.2, 1, 5, 20, 100, 500 or 2,000 microseconds may be superimposed on the trace for the accurate measurement of the time base.

Voltage Calibration: Signal amplitude is referenced to a 1,000 cycle square wave (generated internally) the amplitude of which is controlled by a step-and-slide attenuator calibrated in peak volts. (A jack is provided to deliver 30 V. Peak for use in calibrating other instruments.)

Sweep Delay: Any portion of the sweep longer than a 5 microsecond section may be expanded by 10:1 for detailed study of that portion of the signal.

Power Source: 110 to 130 V. AC from 50 to 1,000 cycles. 295 Watts. (Fused at 4 amperes.)

Dimensions: In Bench Cabinets: 19½ in. wide, 15¼ in. high, 16¾ in. deep. In Rack Mounting (with cabinet removed to fit standard relay rack): 19½ in. wide, 14 in. high.

REPRESENTATIVES

ALBANY, J. A. Reagan Co., Albany 4-7676
ATLANTA, Southeastern Industrial Instruments. Exchange 7801
BALTIMORE, Thomas L. Taylor, Belmont 5-9126
CHICAGO, R. Edward Stemm, Columbus 1-2227
DENVER, Allen I. Williams Co., Main 3-0343
ELINIT See Publics Inc. Codes 5-7210

FORT WORTH, Mitchell Speairs Co., Webster 8811 HARTFORD, M. S. Coldwell, Jackson 2-5832 LOS ANGELES, T. Louis Snitzer, Webster 1-5566 MONTCLAIR, Louis A. Garten & Associates, Montclair 3-025' SAN MATEO, R. L. Pflieger Co., Fireside 5-1134 ST. LOUIS, Edwin H. Murty, Evergreen 5-7728

Lavoie Laboratories, Inc.

designers and manufacturers

of Electronic Equipment

JUHF THE

Meetings

sic

sit

Nov. 14-17: Second International Automation Exposition, Navy Pier, Chicago, Ill. The exhibition will feature automatic controls, materials handling devices, etc. The electronic computer clinic will be repeated. For information, write to Second International Automation Exposition. 845 Ridge Ave., Pittsburgh 12, Pa.

Nov. 21-22: Symposium on Aeronautical Communications, Hotel Utica, Utica, N. Y. Sponsored by the IRE Professional Group on Communications Systems. The symposium will stress the communications systems both ground-toground and ground-to-air used in aeronautical activities. Both military and civilian aspects of these systems will be discussed and an exhibit will be held. For information, write to R. C. Benoit, Jr., 138 Riverview Parkway North, Rome, N. Y.

Dec. 12-17: Nuclear Engineering and Science Congress and Atomic Exposition, Cleveland Municipal Auditorium, Cleveland, Ohio. Fifty technical sessions will cover every phase of peace-time uses of atomic energy and its byproducts. Nuclear developments for applications in industry, science, and agriculture will be exhibited. For information, write to Atomic Exposition, 931 Book Bldg., Detroit 26, Mich.

Dec. 14: Operations Research Symposium, University Museum, University of Pennsylvania, Philadelphia, Pa. Sponsored by the IRE Philadelphia Section and Professional Group on Engineering Management and the Delaware Section, Society for Industrial and Applied Mathematics. Subjects of talks will be the scope of operations research, operations research experience in various fields, statistical and forecasting, scheduling and queuing problems, linear programming, inventory and production control with emphasis on the use of computing machinery. For information, write to R. V. D. Campbell, O. R. Symposium Registration, Burroughs Research Center, Paoli, Pa.

Utilization of Recorded Knowledge—Present and Future, Western Reserve University, Cleveland, Ohio. The conference will discuss problems in the processing, dissemination, and utilization of the increasing volume of recorded information in such fields as chemistry, physics, patents, etc. A series of papers is being prepared to summarize the "state of the art". For information, write to Dean Jesse H. Shera, School of Library Science, Western Reserve University, Cleveland 6, Ohio.

Dec. 15-17: Acoustical Society of America, Sheraton-Biltmore Hotel, Providence, R. I. Sessions have been arranged on low temperature acoustics, ultrasonics of liquids, liquids and gases, noise, marcosonics and shock waves, speech and music, and architectural acoustics. For information, write to Acoustical Society of America, 57 E. 55th St., New York 23, N. Y.

211

ji.

ils

er

ite

m,

nı-

m-

m-

288

to-

cal

of

bit

C.

th,

ıce

nd

fty

of

by-

ons

be

nie

ich.

Ininia,

ila-

En-

Sec-

the-

of

eri-

ing,

oro-

trol

ma-D.

Bur-

ical

and

ınd,

s in

1 of

n in

rize

e to

nce.

hio.

1955

A

Dec. 28-30: Conference on Low Temperature Physics and Chemistry, Louisiana State University, Baton Rouge, La. Sponsored by the National Science Foundation and Louisiana State University. Topics for discussion will include liquid and solid helium, superconductivity, ionic and nuclear paramagnetism and magnetic cooling, electronic and thermal properties of metals at low temperatures. Those wishing to attend should write to Dr. J. M. Reynolds, Dept. of Physics, Louisiana State University, Baton Rouge, La.

Jan. 9-10, 1956: Second National Symposium on Reliability and Quality Control in Electronics, Hotel Statler, Washington, D. C. Sponsored by the Professional Group on Reliability and Quality Control of the IRE, American Society for Quality Control, and RETMA. Of particular interest to electronic designers are sessions on "Quality Control and Automation"; "Advances in Tube Reliability"; "Controlling Relay Characteristics"; and "Reliable Capacitors". For information, write to IRE, 1 E. 79th St., New York, N. Y.

Feb. 2-3, 1956: Symposium on Microwave Techniques, University of Pennsylvania, Philadelphia, Pa. Sponsored by the IRE Professional Groups on Microwave Theory and Techniques and Antennas and Propagation and the Philadelphia Section of the IRE. Sessions are planned on radiating systems, guided microwave transmission, components, propagation, and measurements. For information, write to IRE, 1 E. 79th St., New York, N. Y.

April 5-6: Conference on Magnetic Amplifiers, Hotel Syracuse, Syracuse, N. Y. Co-sponsored by the AIEE Committee on Magnetic Amplifiers, the IRE Professional Group on Industrial Electronics, and the Central New York Section of the Instrument Society of America. Special technical papers on the theory and application of magnetic amplifiers. Fifty companies will have exhibits. Those interested in presenting a paper should submit a 200-word summary to Paul Schmidt, Chairman, Technical Program Committee, 3A-104 Bell Telephone Laboratories, Whippany, N. J., by December 31, 1955. For information, write to C. F. Spitzer, General Electric Co., Building 3, Syracuse, N. Y.

ELECTRONIC DESIGN • November 1955







better...

One look tells you 3 ways this new Sylvania socket can help you produce a better printed circuit chassis

I. "It supports"

new collar design supports the metal tube shield isolating it from the printed circuit board and contact tails. Short circuits are eliminated.

2. "It stacks"

designed for foolproof nesting to accommodate automatic assembly techniques. Ground-strap slot keys sockets for proper orientation.

3. "It sits up"

contact-tail barriers keep the socket perched higher off the printed circuit board for greater heat dissipation and freedom from flux contamination.

- Available in 7- and 9-pin types

Sylvania printed circuit sockets offer you all the important advantages you need for design efficiency. You get freedom of layout. Contacts fit through smaller holes in the circuit board. You can arrange your circuits for shortest conductor paths.

Sylvania sockets are all-molded. Moisture traps are eliminated; insula-

tion qualities are higher. Contact characteristics are superior. Printed circuit production is more economical because Sylvania sockets are designed for automatic production methods.

Before you package your printed circuit design be sure you take a close look at these sockets. Write for data or samples. Address Dept. L22S.

SYLVANIA[®]

SYLVANIA ELECTRIC PRODUCTS INC. 1740 Broadway, New York 19, N. Y. In Canada: Sylvania Electric (Canada) Ltd. University Tower Bldg., Montreal

Needed Electronic Devices for the Atomic Industry

V. Lawrence Parsegian

Radiation Applications Inc., New York, N. Y.

Editor's Note: The recent "Atoms-for-Peace" conference at Geneva focussed the World's attention on the growing industry based on nuclear developments. In the spirit of that historic conference, ELECTRONIC DESIGN is publishing this article in hopes of aiding this new industry. Dr. Parsegian is also Chairman of the Engineering Group, Rensselaer Polytechnic Institute, Troy, N. Y.

answers to many of the problems facing the growing atomic industry. This article discusses instrumentation needs of this industry in the hope that electronic design engineers will be stimulated to solve them. Possible solutions to some of the problems and avenues of research are also offered.

Laboratory Needs

The analytic and research laboratories that make use of radioactive isotopes number many hundreds. In all of these laboratories the handling of radioactive solutions and powders is time consuming, and hazardous because the available instrument techniques and equipment were never designed for use with radioactive materials.

For example, the determination of weight, probably the most common measurement of the laboratory, is accomplished by placing expensive balances inside a hood, where it is subject to contamination. The tiny weights and specimens are handled with awkward tongs, reading through window systems that also introduce blasts of ventilating air. The danger of dropping the specimen, of having it blown around, of getting too close to it, and of being in the direct path of the radiation in the case of more active specimens, is always present.

Volume measurement, another most common opera-

tion, is accomplished with awkward tong systems and glassware that were never designed for use with radioactive materials. There is also considerable risk to this operation because they have to be observed closely. The tables give the results of a survey of the analytic techniques and of how they fall short. This field is wide open for ideas and invention. In fact, it offers a much more fruitful area for small companies that want to get into the atomic program than does the field of radiation measuring devices on which so many new firms have concentrated.

Reactor and Processing Plant Needs

The measurements called for in the nuclear reactor and in the associated processing plants are not unlike those required in more conventional plants, the principal ones being flow rate, pressure, temperature, liquid level, and one new variable, namely nuclear radiation.

The conditions under which these measurements have to be taken are so different, however, because of the presence of intense nuclear radiation, that in effect a wholly new set of specifications and performance characteristics and new instruments are needed.

In the reactor proper and in the reprocessing plant the sensing element or detector must do its work behind very thick shielding walls, and must be considered untouchable to human hands when replacement is necessary. Telemetering and operation or replacement by remote manipulating is needed.

The future atomic reactor systems will have to be much more automatically controlled than the early installations, and the majority of the instrument and equipment systems required for this job will have to be electrical and electronic.

In the reprocessing plants there is an intense mixture of gamma radiation, X-rays, and beta radia-

tion emitted by the fission products, and secondarily from the process liquids, process equipment and from the surrounding shields. Alpha particles are also emitted by the product plutonium and from uranium. These same activities are present in the reactor also, with the important addition that the neutron flux is also present to a predominant degree.

These emissions actually constitute important process variables, just as temperature and pressure are process variables for process monitoring. The art of radiation measurement has not yet progressed to the required degree to use them as such.

To meet the needs of reactors and plants, a whole new series of detector elements are required. These must include detectors that withstand the high temperatures of the reactor, and do so with instrument parts that are small and that do not absorb neutrons excessively. Conversion devices that transform neutrons into heat energy for the measurement of neutron flux may not easily fall into this desired category.

The industry needs detectors that can differentiate neutron flux and gamma radiation. The methods whereby one measures total radiation and subtracts from it a measure of gamma flux to determine neutron flux density are far from satisfactory. The measurement of rate of change of radiation flux is important for proper control of reactors. The time-constant must be made short for certain applications. Also the range must be made large so that a few instruments will properly cover the range from say 104 neutrons/cm² per sec. to flux densities exceeding 10¹² neutrons/cm² per sec, a factor from low-to-high of over 108 times when the instruments are used for control of reactors. Gamma-ray flux intensities exceed several hundred roentgens/hr in reactors. Similarly there are needed detectors that can be immersed in corrosive process fluids for the measurement of non-penetrating alpha particles. It would be very

EL

This table shows the result of a survey of how present analytical laboratory techniques using radioactive isotopes fall short. Measurement techniques are given at the top, and manipulative ones at the bottom. The undesirable characteristics are listed from left to right in decreasing order of severity. The diamond symbol indicates that the limitation is not too serious or exists only at high levels of radioactivity. The round symbol in color means that there are severe limitations at all levels of radioactivity.

helpful if alpha particles or if beta particles could be measured specifically in the presence of gamma radiation. Detection of alphas at a rate of 10/sec in a gamma-beta flux of say 50 roentgens/hr could be useful in certain applications.

What directions are likely to achieve these goals? Perhaps we can develop detectors that make use of effects of radiation on solids and liquids, in addition to gaseous discharge. "Radiation damage" in such materials perhaps could be pursued to provide sensitive detectors of the integrating type, while perhaps self-healing detectors will provide the more usual measurement of flux and change of flux.

Another class of radiation-measuring instruments, safety monitoring instruments of the total ionization type are also needed. Such detectors could be used in substantial numbers throughout the plant to guard against the influx of radiation-carrying air and vapors into "safe" areas.

It is important to know the energy spectrum as well as the intensity of neutron fluxes and gamma ray beams. There are no simple instrument techniques available to make these measurements. It would be helpful, for example, to be able to selectively determine the energy spectrum from thermal energies up to several million electron volts in say eight or more energy bands, for both neutron and gamma types of radiation.

In the case of instruments to be used in reactors, the choice of materials is limited both because neutrons are destructive and because absorption of neutrons is expensive. In separation plants, and for most health and safety monitoring instruments, the problem is simpler because gamma-resisting materials are easier to find. The gamma ray intensities involved in health and safety monitoring range from background (0.3 mr/day) to something beyond tolerance level (100 1918 hr day). The gamma ray activities in separation

Measurement

Radioactivity: alpha, weak beta gamme, strong beta: absolute counting monitoring

Temperature

Volume

Weight Density

Electro-conductivity

Surface tension

Viscosity mechanical

flow rate

Refractive Index

pH, electropotentials

Flourescence, colorimetry, and spectrophotometry

Infrared

Emission spectroscopy

Mass spectroscopy

X-ray diffraction

Manipulation

Anglysis gravimetric

volumetric

washing & liquid transfer

Agitations

mechanical

air agitation

Centrifugation and precipitation

Titration

Extractions

batch

column

Distillation

lon exchange

Heating

Sampling

ELECTRONIC DESIGN • November 1955

ily 'om ilso ım. lso,

r is

:0Care art l to hole

iese

em-

ient cons ieu-1e11ory. iate ods acts

ron

ure-

tant tant Also atrn-104 1012

h of for ceed arly rsed

t of very

1955

Undesirable Characteristics

Comments	Conditions satisfactory Conditions satisfactory Severe problem Very severe problem Severe problem	Limited to 0.2 millicurie semples	Hood mandatory	Needs precaution against breakage			
Damaged by radioactivity							
No automatic record		•			•		
Chemical or other preparation	•	•	:				
1	• • • • • • • • • • • • • • • • • • • •	•	:				+
Difficult to decon- taminate or replace		• • •	•	•		•	•
of large unit	• • • •	• • • • •					
Does not permit	• • • • • • • •	•	•				•
Eye observation al	••••	•	• • •	•	•	*	•
Hand prepared		• • • • •	• •				+
Open system				•	•		•
Contact with radive material		• • • •	• • •	•	•	•	•

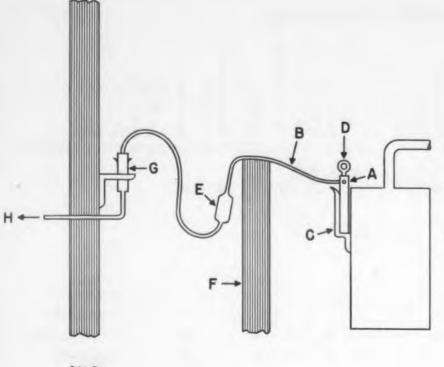


Fig. 1. A simple radiation detector and preamplifier for use in a processing plant.

- Sealed ionization chamber
- B Sealed cable to preamplifier
- Guide frame
- D Lifting eye
- E Preamplifier
- F Local shield
- Gonnector electrical
- H To amplifier and indicator system

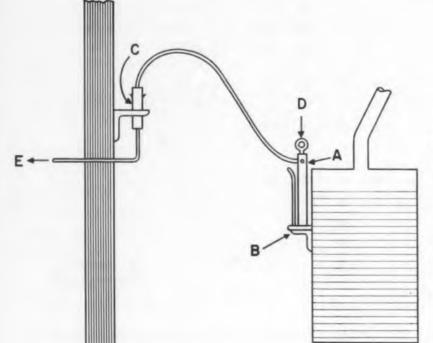


Fig. 2. A liquid-level detector for processing plants.

- A Liquid level detector
- B Guide frame
- C Quick-disconnect electrical connector
- D Lifting eye
- E To instrument panel

plants range from background up to hundreds of roentgens per hr. Fig. 1 illustrates a simple radiation detector and preamplifier. The detector can be simply suspended alongside the vessel containing the radioactive material while the preamplifier is somewhat removed to permit it to be shielded from the most active radiation. A simple quick-disconnect device beyond the preamplifier allows rapid replacement of the entire unit.

Process Instruments

Satisfactory measurement of flow rates is easily achieved in the petroleum industry by the use of orifice-type meters, despite the fact that such meters may require periodic servicing. When such an instrument is used in a nuclear reprocessing plant, its fail-

ure becomes extremely troublesome. Replacement of the unit must be accomplished by remote-manipulating devices, including the manipulation of bolts and nuts that connect the unit to the process pipe lines. Reassembly of the process equipment by remote mechanisms, and refilling, and recalibration of the system, can prove quite time consuming and expensive.

Certain generalizations can be made as to the characteristics one may require of instruments applied to this service. These are:

1. The most important characteristics to be sought for in instruments for these applications are long life and easy replaceability of the elements located in the radioactive areas. This is tantamount to requiring that the detector element be made simple and dependable even at the expense of transferring complexity to the instrument panel. It also places a

premium on instrument systems that do not require contact with radioactive process streams, but can measure from outside pipe and tank systems.

m

m٤

col

ele

in

alc

W

sin

the

ins

do

sel

tro

do

Co

Ha

X-

15

vio

tio

EL

- 2. The detector element of the measuring system presents the most serious challenge because it is the part that is subjected to radiation and to the fluids.
- 3. Telemetering of intelligence to and from the radioactive process areas to distant (100 to 300' away) instrument panels is necessary.
- 4. Adaptability to calibration check by remote means, overall simplicity, stability under variable plant conditions, sensitivity, adaptability to automatic control, absence of moving parts, "packaged" units, resistance to corrosive fumes, ruggedness against plant handling, and sufficient overall accuracy, are perhaps the other characteristics that are desirable in such instruments in roughly decreasing order of importance.

Process Measurements

The measurements of greatest interest in processing are the measurement of liquid flow rate, temperature, liquid level, pressure, radioactivity, and process fluid composition. Of these, only temperature measurement by means of thermocouples can be considered to be in a fairly satisfactory state of development for use in nuclear plants, since thermocouples can be readily protected from process fluids by means of conventional protection wells.

Fig. 2 illustrates a system where the liquid level is determined by a detector placed outside the vessel. and electrical wires and quick-disconnect electrical devices complete the telemetering to the panel.

Metering of fluid flow rates presents a very difficult problem. The conventional orifice of pressure-differential type meters are unsatisfactory, because they usually include moving parts and cannot be depended on to give the required life performance. The problems are often accentuated when one must cope with corrosive liquids that have a wide range of viscosities, densities, and which may even include abrasives or precipitation products.

One attempt to improve this flow problem has been the use of electromagnetic induction methods, as illustrated in Fig. 3. The principle has been demonstrated in certain applications, but the instruments need to become less expensive, simpler, more rugged in the sense of conventional industrial instruments, and adapted to more applications.

Industry has also made some use of instrument techniques for the continuous analysis of stream composition, such as by fluorometers, infra-red analysers, and even with mass spectrometers.

Aside from the mass-spectrometer type of instru-

ment that identify specific atomic and molecular masses, much can be attempted by the use of electromagnetic phenomena, including effects related to molecular dynamics, dielectric properties, inductive coupling, absorption, and transmission phenomena. A number of instruments have been developed that will indicate a meter change with loading of search coils. Less progress has been made in development of electromagnetic detector systems that indicate concurently both changes in a resistive component and in an inductive component of the field coil loading, along the lines developed by Foerster of the Kaiser Wilhelm Institute in Germany. Being able to read simultaneous changes in two components instead of the conventional single meter reading adds greatly to the information that can be derived from the instrument readings. While Foerster has applied this principle largely to metallurgical problems, there does not seem to be any obvious reason why the principle cannot be extended somewhat into liquid processing fields as well.

Suggested Solutions

e,

id

in

in

ly

n-

el

el.

al

if-

re-

ıse

be

ıst

ige

ıde

en

us-

ed

ed

in

ınd

ent

am

na-

955

There are many physical effects due to radiation that might be utilized in new radiation detecting devices. For example, the change in optical density of certain silver-activated phosphate glasses turns out to be fairly useful for measuring radiation dosages. This method requires the use of optical transmission measurements, but other changes might lend themselves to more easy application in simple, all-electronic instruments for measuring either total dosage, dose rate, or to distinguish types of radiation. A brief review of some of these observed changes might lead to much-needed new ideas.

Color Changes: A wide variety of materials change color when subjected to X-rays or nuclear radiation. Halite (NaC1) turns yellow-brown on irradiation to X-rays and sylvite (KC1) turns purple. The change of color disappears when the crystals are annealed at 150°C. Compression changes the behavior somewhat. Dosages of from 10⁴ to 10⁷ roentgen are needed to show these effects clearly.

Glasses show color changes when exposed to nuclear radiation. Soda-lime glass will color in the visible spectrum, going smoothly from the red to the violet end. "Pyrex" is slower to color. Small additions will change the behavior, some reports indicating that the most active additions are iron, titanium, arsenic, antimony, manganese and cerium, decreasing in that order. The phosphorus family of glasses change when there are contaminants such as arsenic or bismuth present. Fine borate glasses discolor when manganese is present. Some organics show changes

that appear to be due to irreversible color changes. Among these are many dyes of the triphenyl methyl, alizarin, thiazine and indige types. Changes in diazo dyes have been suggested for measuring intensity of radiant energy.

Dyed polymethyl methacrylate changes color under X-rays particularly in the case of Sudan III dye. Polythene shows similar effects, becoming fluorescent to ultra-violet excitation after irradiation.

A wide variety of other gems, salts, fluorites, nonprecious gems, and minerals show color changes due as a result of radiation.

Luminescence: The luminescence under radiation of a wide variety of sulfides (particularly zinc sulfide), of halides such as barium halide, chloride, and fluoride, of sodium chloride phosphors, calcium tungstates, zinc silicates, calcium silicates, and germanates, has been studied in great detail because of their importance to X-ray and television screens.

Electrical Conductivity Changes: X-rays will increase the electrical conductivity of polystyrene by a factor of 10⁸; the effect reverses on standing. Other solid dielectrics such as paraffin and sulphur show increases in conductivity when under radiation.

Liquids such as petroleum ether, carbon tetrachloride, carbon disulfide, and benzene all show changes in conductivity. Carbon disulfide has been found useful for radiation measurement. However, in contrast with the solids, Ohm's law is not obeyed by X-irradiated liquids; the current increases in the liquid with increasing voltage to a saturation value that is not exceeded until dielectric breakdown.

Further research may reveal some material that has sufficiently large and reproducible changes in conductivity to allow development of good, simple instruments to make use of this principle for the measurement of radiation.

Other Electrical Effects: Numerous metals show a photoclectric effect when exposed to X-rays. Copper-oxide barrier cells show good proportionality between soft X-ray intensity and the photoelectric current, but the proportionality constant fails for the region below 1 A° ; their usefulness for dose-rate measurement is limited to between 1 A° and 100 A° . Results on selenium cells are inconclusive and contradictory.

Semiconductors are sensitive to nuclear radiation. The conduction of n-type germanium is decreased by alpha particles at a rate of 78 electrons removed per alpha particle. When all the electrons are used up, positive holes are created at the rate of 8.6 per alpha particle, making the germanium a p-type semiconductor. Both n-type and p-type silicon become non-conducting under such bombardment.

Viewing Devices

Viewing devices offer unusual problems, ranging from the simple mirror devices used in laboratories to the complex optical systems used in large production plants. Binocular vision is very important in this connection, particularly in maintenance work in large plants. Television is useful for many of these applications; it would be even more useful if binocular vision were available with it.

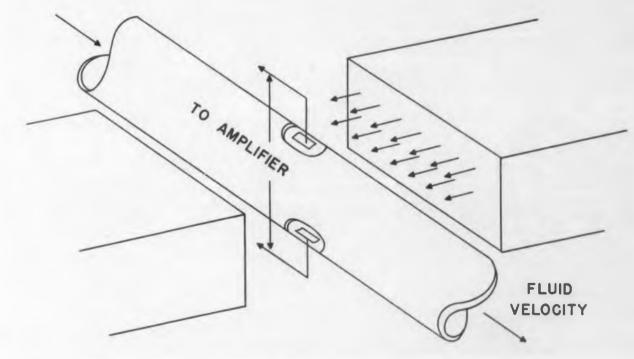





Fig. 3. This diagram illustrates the principle of the magnetic induction flowmeter.



Breadboards such as the one above help the engineer interconnect standard circuit modules into complete electronic subassemblies.





Standard Modular Wafer Circuits

ODULIZED standard circuits are now available in sample lots for circuit-characteristic and production-process evaluation. Prototype circuits and preproduction runs of specific circuits can also be ordered. This program is being undertaken in cooperation with the Department of Commerce to further the development of modular techniques for production equipment. See production sample on cover.

Under contract to the Department of Commerce, the Aerovox Module Div., of Aerovox Corp., 1200 Jefferson Davis Highway, Arlington, Virginia, will also bid on production quantities, contingent on government approval, to supply customer's production requirements. The company will offer the services of their engineering staff to help convert electronic circuits and systems to modular design; these services are available on a consulting or contract basis. The original facilities developed in "Project Tinkertoy" are beng used (ED June, 1955, page 11), and the company is currently expanding their own production plant to mass produce modules (deliveries are scheduled for January, 1956).

This low-level cathode follower circuit, module illustrated top center, is one of many that are available.



sockets for solder/wire or banana plug connection.

Many National Bureau of Standards preferred circuits are currently being made by this modular process of machine-making ceramic materials with adhesive carbon resistors, including printed conductors and mounted miniature components. Individual wafers are stacked into building blocks to perform functions such as video limiting, d-c regulation, intermediate video amplification, low-level cathode follower acton, video driving, and multivibrator action. These circuits represent designs that are well stabilized. As mentioned earlier, modules to customer's specifications can be made. It is expected that the line of modulized standard circuits will include some 40 or more circuits to cover the majority of applications.

on

on

on

p-

ts.

er-

ms

a

de-


ED

tly

6)

955

To aid the engineer in inter-connecting standard circuit modules to form complete electronic subassemblies, breadboard accessories, illustrated, are available. These breadboards for solder or wire interconnection includes scokets for mounting modules. For more information on these currently available wafer modules, turn to the Reader's Service Card and circle 18.



"telephone
quality"*
electrolytic
capacitors

now available for
military electronics
computers
laboratory test instruments
Industrial controls
other electronic applications

HERE ARE CAPACITORS OF THE SAME MAXIMUM RELIABILITY which Sprague has long supplied to the telephone systems . . . now available for your own high reliability electronic applications.

The use of especially high purity materials . . . utmost care in manufacture, constant observation and quality control of all operations have made Sprague Telephone Quality Capacitors outstanding for their long life and faultless performance.

Type 17D Telephone Quality Electrolytics have turret terminals and twist-mounting lugs. A special vent construction is molded right into the cover, as are the numbers identifying each terminal. The aluminum cans are covered with a corrosion-resisting insulating coating.

Nineteen standard ratings, all characterized by low maximum leakage current and remarkable life test capabilities are available in the new series. Complete technical data are in Engineering Bulletin 340, available on letterhead request to the Technical Literature Section, Sprague Electric Company, 347 Marshall Street, North Adams, Massachusetts.

*Long synonymous with the ultimate in quality and dependability

SPRAGUE*

world's largest capacitor manufacturer

Export for the Americas: Sprague Electric International Ltd., North Adams, Massachusetts. CABLE: SPREXINT.

CIRCLE 19 ON READER-SERVICE CARD FOR MORE INFORMATION



PRECISION REGULATED

✓ STABILITY

(Long term Short term 100 ppm-50 ppm per hour)

✓ LOW RIPPLE

✓ LOW IMPEDANCE

Here's a voltage reference that can be depended upon for many laboratory functions, but specifically suited for calibrating meters, powering multi-stage amplifiers and computers.

OUTPUT TOLERANCE for 10% line voltage varia-

VOLTAGE RELIABILITY read on decade dials: .02% or 5 millivalts, whichever is greater.

OUTPUT VOLTAGES: (1) 10 to 310 volts in 1 volt steps @ 150 ma. max. (2) 0-150 volts continuously variable @ 5 ma. max. (3) 6.3 volts unregulated @ 3 amperes CT.



CLOSELY REGULATED

✓ Low Voltage — High Current

✓ DC POWER SUPPLY

A Magnetic Amplifier Power Supply with output at 15 amperes continuously variable from 5 to 32 volts without switching.

REGULATION: ±1% from no load to full load. ±1% from 105 to 125 volts input.

RIPPLE VOLTAGE: 1% RMS @ 32 volts and full load, increasing to 2% @ 5 volts and full load.

Complete specifications and details upon request — write or wire today.

Oregon Floctronics PORTLAND 15, OREGON

2232 EAST BURNSIDE STREET

BElmont 6-9292

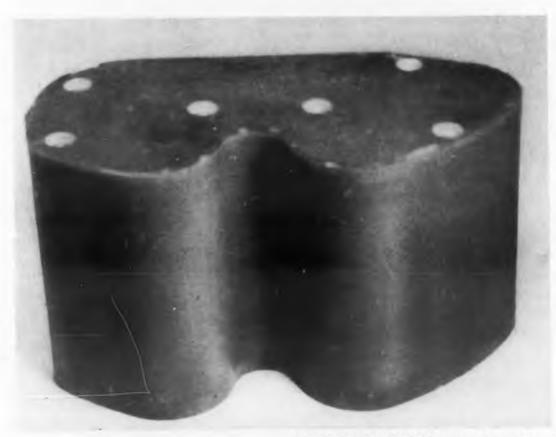
MANUFACTURERS OF SPECIAL ELECTRONIC EQUIPMENT

CIRCLE 20 ON READER-SERVICE CARD FOR MORE INFORMATION

Foaming Potting



High voltage capacitor network before and after potting. Curing takes place in mold at room temperatures. No machining or shaping is necessary.



ELECTRONIC DESIGN . November 1955

p R b

a

CE CE

R El

Compound



Each foamed cube has same weight but varies in density. Samples are 3, 8, 13, and 20 lb/cu. in., left to right.

when poured into a mold, this potting compound obviates need for fabricating preformed insulation. Known as Sta-Fome, its curing temperature and liberated heat can be kept below 80°C so that components such as diodes, transistors, capacitors and so on will not be "cooked" and damaged during potting. Throughout the reaction Sta-Fome releases less than half the heat encountered with some earlier commercial isocyanates. A casting can be completed in 30 min. No toxic acids are released during curing.

This light weight, rigid and elastomeric material with special properties for thermal insulation and chemical agents for foaming during polymerization is made by Eastern Precision Resistor Corp., Richmond Hill 18, N. Y. It can be formulated with varying densities from 2 to 30 lbs per cubic ft. It has a thermal conductivity comparable to standard insulating materials (0.25-0.30 btu/sq.ft./hr./°F/in. at 70°F). It has good adhesion to all types of surfaces without special treatment.

Tensile strength varies with density ranging approximately from 25 lbs psi to 400 psi. Sections regain original shape after compression. Stress to produce a 10% deflection for the 3 lb per cubic ft density material is 4.6psi—475psi as required for density of 20 lbs per cubic ft. water absorption is very low. The compound withstands continuous service up to 212°F and will not crack on repeated heating and cooling cycles which go as low as —80°F. The material can be readily sawed, drilled or sanded with ordinary tools, For more data, turn to the Reader's Service Card and circle number 21.



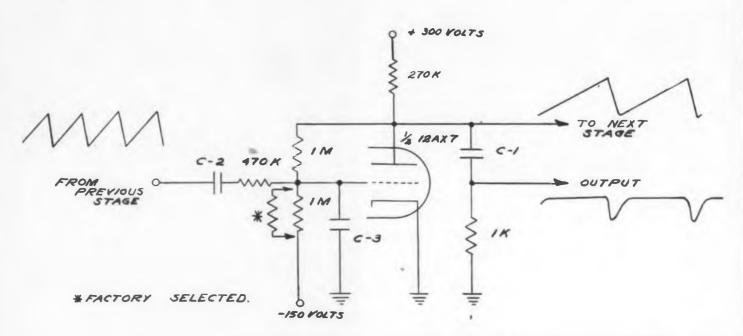
CIRCLE 22 ON READER-SERVICE CARD FOR MORE INFORMATION

Design Forum

Electronic Organ

George H. Hadden, Chief Engineer Minshall Organ Inc., Brattleboro, Vt.





Each tone generator is made up of four of these direct-coupled divider stages.

ESIGNING an electronic device that produces music is a far more challenging task than designing a device that reproduces music. In this article the design of a small electronic chord organ selling for less than \$1000 is discussed with particular reference to evaluating design changes later incorporated in the firm's larger organs. The Minshall Chord Organ was designed to be sold at a minimum price, give pleasure to competent musicians, while remaining simple to operate for the novice.

A major consideration in organ design is the public's standards for reliability. The electronic organ is competing with trouble-free instruments like the piano and conventional organ. Therefore, the designer of electronic organs has a considerable component problem. Present top-quality commercial capacitors, for example, still exhibit initial and long-term instability of an order that can be tolerated in radios and TV receivers, but which represents a challenge when used in quality electronic musical instruments. Since

the cost of hermetically sealed military type capacitors is prohibitive due to the quantity involved and the price structure of the organ market, the design objective has been suitable circuitry and operating impedances that would offset the influence of effect of initial tolerance and subsequent drift of commercial components.

The first step in designing the chord organ was to evolve a block diagram of functions and the sequence of these functions. The chord organ can be broken down into three divisions: the organ section, the chord section, and the pedal division. The method of generating musical notes by these three divisions and the switching problems involved are too complex to be discussed in this article. It is sufficient to say that the latter problem was solved by a buss-bar arrangement. The front panel controls were kept to a minimum at the same time.

The tone generators are the most important electronic element in the organ. We utilized the basic principles of the tone generators from our larger organs and developed a circuit that we have been considering for some time as a future refinement for the more expensive models. This circuit, which is illustrated, is direct coupled.

In order to change from an r-c coupled circuit, a negative power supply closely related to the positive supply was required. Since some regulation was required, we decided to obtain absolute regulation at little added cost by utilizing a VR-150 regulator diode.

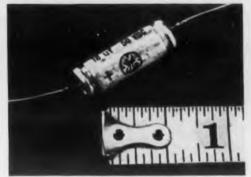
One of the first concessions to cost and complexity in the design of the organ was to limit it to four octaves. Since the new direct-coupled generator does not require a buffer stage to utilize th output of the master oscillator, an additional triode stage was saved. Therefore, two dual-purpose 12AX7 tubes can produce four octaves compared to six triode sections producing five octaves in the older models. The master oscillator is an 1-c Hartley type exhibiting ample stability while affording a rich vibrato when

CAPACITORS by General Electric



MICRO-MINIATURE

For low voltage d-c miniaturized electronic equipment (hearing aids, walkie-talkies, paging systems). Ideal for transistorized assemblies. Ratings 1-8 uf at 4 v. d-c, 1 uf at 8 v. d-c, 0.5 uf at 16 v. d-c. Tolerance -0 to +200%. Temp. range -20 to $+50^{\circ}$ C. BULLETIN GEA-6065.



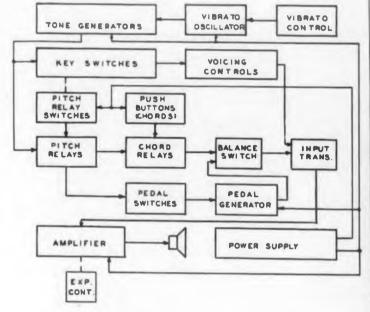
TANTALYTIC*

For electronic equipment requiring small size, low leakage current, long shelf life, wide temperature range. Plain or etched foil, and polar or non-polar types, suitable for a-c or d-c. Rutings 0.25 - 580 uf, 3.75 -150 v. Tolerance $\pm 20\%$ (plain foil), -15 to +75% (etched). Temp. range -55 to $+85^{\circ}$ C. BULLETIN GEC-808.



METAL-CLAD TUBULAR

For d-c uses where reliability under severe operating conditions is required (military electronic equipment). Ratings 0.001-1 uf at 100, 200, 300, 400 and 600 working v. d-c. (Can be applied to a-c circuits with adequate derating.) Tolerances ± 5 , ± 10 , or $\pm 20\%$. Temp. range -55 to $+125^{\circ}$ C. BULLETIN



Block diagram of the chord organ.

ıt

h

at

ty

ne

as

ın

ns

he

ng

en

55



PERMAFIL-IMPREGNATED

Designed to meet requirements of MIL-C-25A, characteristic K specifications, and are suitable for high-temperature operation. Ratings 0.05-1 uf at 400 v. d-c. Tolerance $\pm 10\%$. Temp. range -55 to $+125^{\circ}$ C. BULLETIN GEC-811.



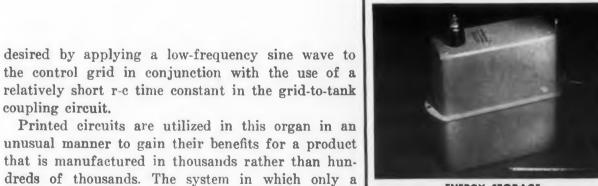
STANDARD COMMERCIAL

For motors, filters, communication equipment, luminous-tube transformers, industrial control. Ratings dual rated units (a-c or d-c) rated at 0.01 - 50 uf, at 236-560 v. a-c, 400-1500 v. d-c. Single rated units also available. Tolerance ±10%. Temp. range -55 to +85° C. BULLETIN GEC-809.



DRAWN-OVAL

For air conditioning and refrigeration equipment, fluorescent lamp ballasts, business machines, voltage stabilizers. Single, dual or triple-section types. Ratings 1-20 uf at 236-660 v. a-c, and 1-15 uf at 600-1500 v d-c. Tolerance ±10%. Temp. range -30 to -30 to +70° C. BULLETIN GEA-5777. Rea. trademark of General Electric Company



ENERGY STORAGE

For use in high magnetic fields and high For guided missiles, aircraft, radar equipintensity are discharge. Ratings: may be Tolerance ±10%. BULLETIN GEA-4646. specifications. BULLETIN GEA-4996.

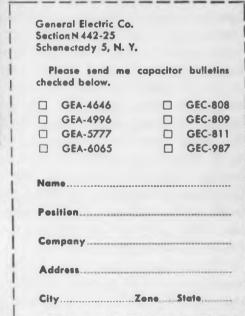


NETWORK

ment. Ratings: built to user specifications.

Temp. range -55 to +125° C, or to user

SEND COUPON BELOW for complete information about G-E capacitors.



NOTE: All capacitance tolerances are given at $+25^{\circ}$ C.

Progress Is Our Most Important Product



1 G. Maisch, "Printed Circuit Design: V-Applications", Electronio Design January, 1955, pp 40, 41.

tain a small stock of replacement subchassis.

ELECTRONIC DESIGN • November 1955

part of the components on the printed circuit board

are dip-soldered and the remaining components that

determine the exact function of the circuit are added

with electronic organs, ease of servicing was a major

design objective. This objective has been achieved by

unitized construction and plug-in harnessing. Servic-

ing can be easily accomplished by dealers who main-

Since few technicians can be expected to be familiar

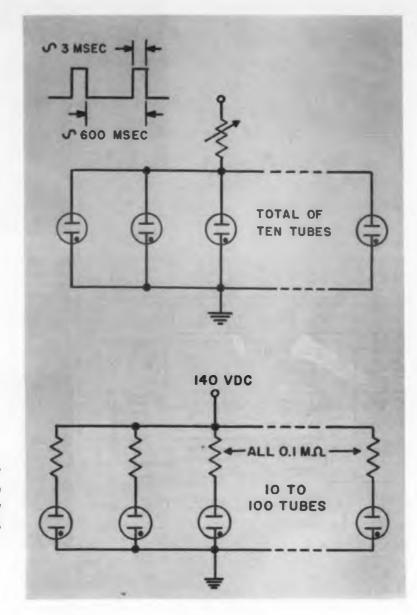
by hand-soldering has been discussed elsewhere1.

CIRCLE 23 ON READER-SERVICE CARD FOR MORE INFORMATION

Background for Designers

Pulse-Aging Gas-Diodes

Gas diodes are processed for improved characteristics in the upper circuit and their stability is checked in the lower circuit.



QUALIZING and stabilizing of the voltage characteristics of cold-cathode gas diodes by an inexpensive method is explained on these pages. The tube characteristics are improved by a process of aging in which pulsed voltages are applied simultaneously to a large number of tubes. Trials of the processed tubes in actual operating circuits show that these aged values are reasonably stable. The method promises to provide an inexpensive, easily available component for many computer circuits. It was developed by D. C. Friedman and W. D. Urban of the data processing systems laboratories, National Bureau of Standards, Washington 25, D. C. The work was sponsored by the Wright Air Development Center, Dayton, Ohio, and the Air Force Cambridge Research Center, Cambridge, Mass.

The cold-cathode gas diode has many qualities that would make it an excellent computer component. It requires little power, but it can handle large currents momentarily. It is small, light, rugged, cool in operation, and inexpensive. Life for normal indicator operation is over 10,000 hr. Its operation may be stated

binary-wise in several ways, so that it provides the "yes-no" statement of a digital computer element.

However, four major defects in the operation of this component have thus far limited its use. Because it is manufactured as an indicator, only one characteristic—the maximum firing voltage—is controlled, and this characteristic may have a large tolerance. This variation leads to the first defect: in a batch of tubes, a wide range in firing and holding voltages is commonly found. Selection might be used to overcome this difficulty, except for the second defect: the characteristics of any one tube vary unpredictably with use. The other two major defects are associated with use and circuitry: the normally long deionization time limits speed of operation, and the need for a continuous path to maintain ionization makes selection circuits difficult to engineer. A means of overcoming the first two defects is discussed here.

It is, of course, possible to obtain special tubes that are stable and generally equal in characteristics. However, these tend to be costly. The aim of this investigation has been to devise a method to obtain high-quality gas diodes by inexpensive processing of low-cost indicator lamps. Therefore, the bulk of the work was done with NE-2 and NE-51 lamps taken from general stock.

The circuit for the equalizing process consists of a large number of tubes in parallel connected to a pulse power source through a common resistor as illustrated. Pulses are continually applied until the firing potentials and holding potentials of all the tubes rise to common terminal values. Further processing produces no additional change. In the stability check, all the tubes are subjected to identical conditions. Providing a separate resistor for each tube minimizes mutual interaction, while the power supply and environmental changes are common to all tubes.

The first characteristic potential to be considered is the firing voltage—the minimum voltage necessary to start conduction in a tube that has been off a long time compared to its deionization time. The second is the holding or maintaining voltage—the voltage drop across the tube when it is carrying its rated current. For the NE-2, these are about 90v and 75v, respectively. For the NE-51, these values are approximately 5v lower. Both tubes are rated at 1/25w.

Since equalizing the tubes consists mainly of operating the tubes beyond their normal operating range, some means of obtaining pulsed operations was required. Two methods were used here. For very large overloads, a relay pulser was employed. The length of the pulse was determined by the break time of a set of relay contacts. When desired, this time could be lengthened by use of an RC circuit, but usually it was held to a minimum. The "off" time was set by a timing relay also operated with a variable RC circuit. Two relays were used to obtain "fail-safe" operation insofar as the tubes were concerned. For tests at higher duty cycles, full or half-wave 60cy voltage was used. To keep the over-all duty cycle low, a clock-driven switch was used to obtain 25- or 75% duty cycles over approximately 100sec periods. In all tests, bulb temperature was checked to make sure it did not rise significantly above ambient temperature.

A set-up was finally devised for equalizing the characteristics of 10 tubes at a time. This arrangement was based on the assumption that at some time during the life of the tubes, when used as indicators, the characteristic voltages must rise, since end of life is indicated by the voltages rising to the point where the tubes will not operate in the circuit. It was also assumed that stability could not be attained until the tube characteristics had started on this rise. The 10 tubes were connected in parallel as illustrated.

At first only one or two tubes would fire because they had much lower firing voltages than the others. However, since these drew a heavy current, they soon aged to the point where other tubes took up a portion of the burden. If the characteristic voltage of any tube should drop when processing started, that tube would carry an excess load and quickly raise its firing voltage back to the level of the others. In this way all 10 tubes were soon made to fire simultaneously. Since the current divided according to the conductances at the holding potential, the characteristic holding potentials tended to become equal because of unequal aging. Thus, equalization of both characteristic potentials was obtained automatically.

Many tubes can be equalized at the same time in this manner, as long as not too much current is drawn by a single or a few tubes. To prevent such an overload, a power supply with poor regulation was used to operate both tubes and relays. A high current load automatically lowered the duty cycle and the pulse voltage. Such protection was especially convenient when the sputtered cathode material formed a conducting path between the electrodes of a tube. In this case the poor regulation of the power supply permitted the path to be evaporated open again without damage to tubes or equipment.

Another method of processing is an automatic "drop-out" technique. Here the source supplying the tubes is a low-voltage pulse whose amplitude is set at

the desired final voltage. As the tubes change characteristics, the firing voltage approaches the pulse amplitude, until finally the tube stops firing. In many cases no limiting resistor is needed since the voltage is so low. Variations in current affects the time to drop out, but the final voltage is unchanged.

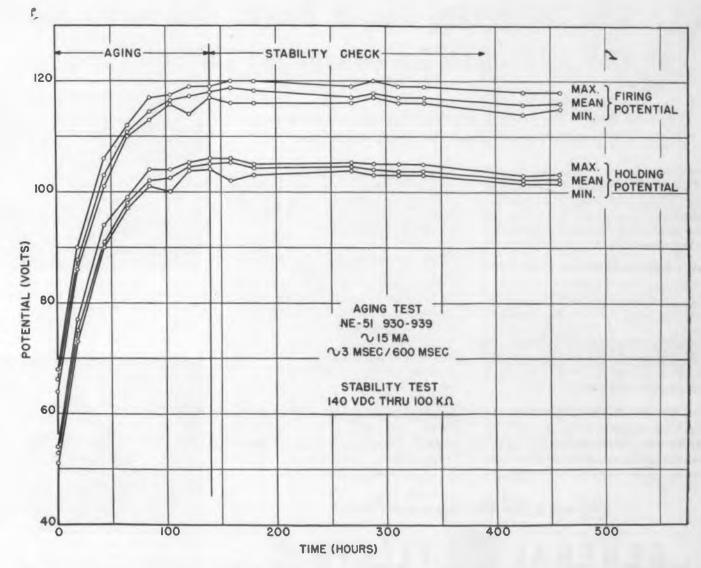
The use of 60cy current as a supply was also investigated. A half-wave rectifier provided the unidirectional pulses. Because of the high duty cycle compared to the pulse method, the current had to be kept to an undesirably low value to prevent overheating, especially at the start of a run, and this increased processing time. Tubes processed in this way behaved much like those processed by relay pulses. The main advantage is the simplicity of the power source.

When a full sine wave was applied to the tubes, however, the results were different. It was found that during the processing the characteristic voltages measured in both directions of conduction changed in a similar manner. However, during a check for stability with unidirectional operation, it was found that the characteristic voltages in the backward direction dropped quickly and became erratic, although those measured in the forward direction seemed to

remain fairly stable. This effect is probably due to deposition of material on the anode. When checked for stability with bidirectional operation, the characteristics seemed to be reasonably stable.

Indications are that the improvement over the usual characteristics of the NE-2 or NE-51 is probably due to coating the glass with material sputtered from the cathode. This coating acts as a selective getter, purifying the gas in the tube, and as a bulb coating that prevents the release of oxygen from the glass itself. It is to be hoped that sufficient stability for the circuits in which visual indication is required may be obtained with a partial coating. Little sputtering occurs toward the tip of the tube, and no tube has been so blackened that its glowing electrode could not be seen in normal room lighting.

Because of the gas clean-up that occurs, the change in characteristic voltages is tied to the processing. By balancing such parameters as time and current, it may be possible to control the final voltage to some extent. This control depends upon the amount of selective gettering that occurs, the normal gas pressure, and the partial pressure of the undesirable gases inside the glass tube envelope.



Results of aging tests of type NE-51 cold-cathode gas diodes. Processing was continued until the rate of change of characteristic voltage dropped appreciable.

5



G.E.'s Thru-Con Printed Circuit Boards have wiring patterns on two sides, positive connection through the board

Thru-Con Boards for printed circuitry lead to cost reductions, and product improvement in many industries

General Electric Thru-Con Printed Circuit Boards offer manufacturers of radio, television, and electronic equipment new opportunities to reduce production cost and substantially improve quality and performance.

G.E.'s Additive Method of Construction

Production techniques developed by G.E. provide two patterns on a single board with a positive through connection-without staking pins. Continuous copper plating through the holes insures positive solder filleting top and bottom, extreme strength, and trouble-free assembly.

Thru-Con In Many Industries

Widening usage in radio and TV receivers and street lighting controls has proven the advantages of printed circuits. G-E Thru-Con Boards not

only offer manufacturing savings, they also make it possible to reduce parts inventories, shorten assembly and inspection time, and save in weight and product size.

Investigate G-E Thru-Con Boards

Your company may be able to profit by using printed circuitry and G.E.'s Thru-Con Boards. The combination of wiring patterns, circuit designs, sizes or shapes, is virtually limitless. Experienced G-E printed circuit engineers and technicians are ready to aid you in developing a printed circuit program. For a discussion of your problem and a sample G-E Thru-Con Board, just call or write today to: General Electric Company, Electronic Components Department, Section X74115, Auburn, New York.



PORTABLE TELEVISION. Printed circuit hoard in this new receiver contains more than 50% of the wiring. Smaller chassis, yet full size screen. G-E Thru-Con Boards reduce as-




COMPACT, LOW COST RADIO. G-E Thru-Con Board permits compact chassis which slips into cabinet and plugs into speaker. Printed circuitry permits savings—cuts retail cost.

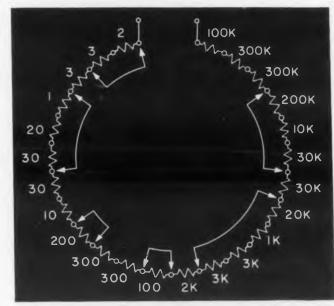


GENERAL (%)



CIRCLE 24 ON READER-SERVICE CARD FOR MORE INFORMATION





Accurate **Pocket Sized** Resistance Decade

ADJUSTABILITY of this resistance-decade permits a resistance of 1 megohm to be approximated with an accuracy of 1 part in a million. Unique design permits the provision of a thermometer well for measurement of temperature rise of the 24 individual resistors. Knowing the temperature coefficient value of each resistance and the temperature rise (from a thermometer), minutest resistance change due to current flow through the decade can be determined without having to disconnect the unit from its voltage supply circuit. The pocket-size unit has a range from a fraction of an ohm into the megohms but measures only 2-3/4" in diameter by 2-1/2" deep. It can be panel mounted.

The unit is adjusted by interlocking, shock and vibration proof, plug-in connectors instead of switches. Small size and flexibility of the decade, manufactured by Consolidated Resistance Company of America, Inc., 44 Prospect St., Yonkers, N. Y., is gained in part by the internal connections of the 24 resistors. The connection pattern is 1-3-3-2. This combination requires the least number of resistances and shorting connectors (jumpers) without becoming too difficult to adjust by unskilled operators. Binary codes and other connection schemes extend the range but complicate connections and computations. The model pictured is known as the "1000" Vari-Plug Resistance Decade and uses 1% to 0.01% resistors encapsulated in epoxy resin. Resistance adjustment can be made in 0.1 or 1 ohm steps in a few seconds.

By knowing resistance change due to temperature rise, as indicated by the thermometer, optimum wattage ratings providing maximum sensitivity for a specified accuracy can be determined. The unit can be used to help set fixed resistance values into analog computer circuits. The standard accuracies for voltage divider connections is 0.005% and 0.002%. For more data, turn to the Reader's Service Card and circle 25.

Silicone Dielectrics

ELECTRICAL AND ELECTRONIC NEWS

SUNBEAM "FRYPAN": CASE HISTORY OF AN ADVANCED DESIGN MADE PRACTICAL BY SILICONE DIELECTRICS

Ingenious design and resourceful use of materials is reflected in the Sunbeam Automatic Frypan, an attractive and original new household appliance, which combines the appeal of a built-in source of controlled heat with the convenience of easy, thorough washability.

These ideal features were made practical through the use of Dow Corning silicone dielectrics. The completely enclosed lead and thermocouple wiring, for instance, is insulated with Silastic*, the Dow Corning silicone rubber. Silicone-glass sleeving is also slipped over the wires to assure maximum dependability at operating temperatures in the range of 450 F. And the terminal block to which they are connected is a heat resistant silicone-glass laminate.

Although the Frypan may be almost totally immersed in water, the electrical connections at the base remain dry and easily accessible inside a terminal box sealed with molded Silastic. Extensive research and testing, including several thousand actual immersions, have proved that this gasket maintains a watertight seal even after prolonged exposure to temperatures in the range of 450 F.



ELECTRIC RANGE CONTROL SYSTEM INSULATED WITH SILICONE RUBBER

The heart of the Westinghouse "Electronic Eye" heat control system for electric range surface units is a thermistor embedded in Silastic*, Dow Corning silicone rubber. Flexible Silastic insulated cable connects the thermistor to exterior wiring, and the Electronic Eye itself is isolated in the center of a flexible diaphragm of Silastic. The Silastic components have stood up under boiling water, oil, grease, coffee and syrup, as well as accelerated life testing equivalent to 15 years of actual service.

Dow Corning 220 Fluid, a special silicone fluid for sound transducers, has sound transmission characteristics similar to those of water, a freezing point below -65 F, and a flat viscosity temperature slope. Dielectric strength is 200 volts per mil; volume resistivity is 1012 ohm cm. No. 11

Silicone Molding Compound Qualifies For Guided Missile Service At 750 F

Light weight, high mechanical strength. good dielectric properties and excellent heat resistance motivate the use of a terminal block molded of Dow Corning 301 Molding Compound with brass inserts in an induction potentiometer produced by American Electronics of Culver City, California. Designed for aircraft and guided missile service, the unit is built to operate in ambient temperatures as high as 750 F.



To qualify for the job, the molded parts withstood five room temperature shock tests at 50 "G's" plus constant vibration in the order of 25 "G's" for 4 hours at 600 F. Finally, the potentiometer was subjected to 1050 F for 15 minutes. The terminal blocks molded of Dow Corning 301 Molding Compound were somewhat shrunken and charred, but the brass inserts were still firmly retained.

Silicone dielectrics most widely used are described in the 1955 Reference Guide to Dow Corning Silicone Products. The brief but comprehensive description of each material includes a review of properties and applications. With increasing demands for high temperature operation, such a guide to these remarkably stable dielectrics should be immediately available to every electrical engineer.

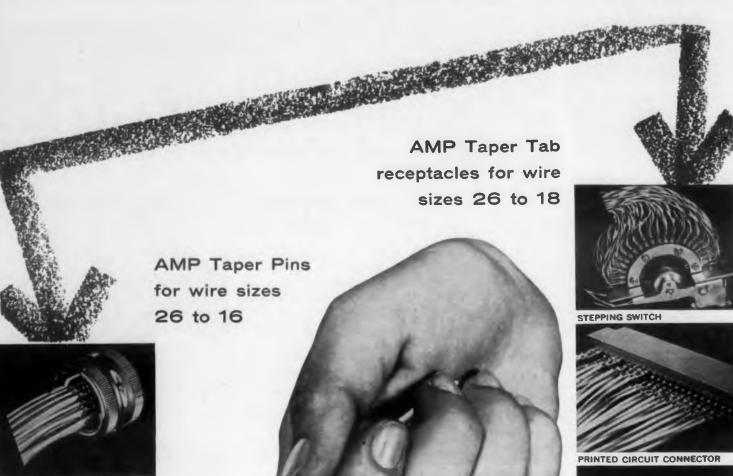
"What's a Silicone?" is the title of a 32 page booklet which answers that often asked question in semi-technical terms. Indexed and illustrated, this booklet has earned an international reputation as the most interesting and informative description of silicones ever published.

Send	Coupon Informat		More
------	--------------------	--	------

DOW CORNING CORP Midland, Michigan	ORAT	ION	- Dep	it. 471	1
Please send me 6	7	8	1	16	-11
NAME					
TITLE					
COMPANY					
STREET					
CITYZ	ONE		STAT	E	

T.M. REG. U.S. PAT. OFF.

ATLANTA . CHICAGO . CLEVELAND . DALLAS . DETROIT . LOS ANGELES . NEW YORK . WASHINGTON, D. C. (Silver Spring, Md.) Canada: Dow Corning Silicones Ltd., Toronto; Great Britain: Midland Silicones Ltd., London; France: St. Gobain, Paris CIRCLE 26 ON READER-SERVICE CARD FOR MORE INFORMATION



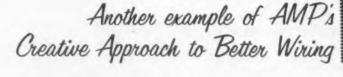




A-MP TAPER BLOK

less cube and cost WITH ADDED RELIABILITY

Cubic restrictions have brought about a whole new concept of wire termination. The AMP Taper Technique with AMP taper pins, tab receptacles, blocks and modified miniature components will help you take full advantage of small wire, small insulation and small space for your wire terminations. AMP Trade-Mark Reg. U. S. Pat. Off. @ AMP





Send today for your copy of our brochure, AMP's Creative Approach to Better Wiring.

AIRCRAFT-MARINE PRODUCTS, INC., 2100 Paxton Street, Harrisburg, Pa. In Canada: AIRCRAFT-MARINE PRODUCTS OF CANADA, LTD., 1764 Avenue Road, Toronto 12, Ontario, Canada CIRCLE 27 ON READER-SERVICE CARD FOR MORE INFORMATION

Transistor Clock

9	9	9	9
8	8	8	8
7	7	7	7
6	6	6	6
5	55	55	5
4	44	44	4
3	33	33	3
12	22	22	2
11	11	11	1
10	00	00	.0
Hour	Min	Sec	onc


Transistor ring-counter actuates lamps to show time.

TRANSISTORS actuate neon lamps in this clock to illuminate numerals which show time to a fraction of a second. The display can be read from considerable distance in daylight or darkness. The indication is in an unambiguous digital form. Timing is based on 60cy line frequency (or a precision oscillator can be used for millisecond display).

First two columns of the clock built by Saunders & Co., 66 Westland Rd., Weston 93, Mass., show hours. The next two columns show minutes and the next two seconds; the last column shows fractions of seconds. Since the indication is by lamps, the time can be recorded on film (even in darkness) with extremely short exposures. Leads added to lamps will actuate external devices at preset times.

Only one lamp in each column is lit at a time. Each lamp is connected to an individual binary cell which is of a new type using single junction transistors. The binary cells are connected in sequence to form registers. Each register actuates one column of lamps. A single positive bit circulates in each register lighting each lamp in turn. The bit steps one place with each input pulse. As the bit returns from nine (or five in some registers) to zero, it pulses the next column. This forms ring counters of six and ten. The ring counter controlling the seconds column is pulsed by 60cy. Seven such registers form the clock illustrated.

Binary cells tolerate large variations in all components, 60 low-voltage binary cells are used. Two transistors forming the pulse for each shift register make the total transistor compliment 74. The total power consumption is about 6w. For more details on this transistor clock, turn to the Reader's Service Card and circle 28.



MARBELITE-

Marbelite capacitors are best known for their physical and electrical ruggedness. Good-All type 503-M provides solid plastic construction at surprisingly low cost. A miniature series is also available for applications in which space is limited.


SERAMELITE

The seramelite family of capacitors is housed in ceramic tubes with end-seals of a tough, dense plastic. Their performance under conditions of high temperature and humidity is outstanding. Various impregnants are available and Seramelite types with "MYLAR" dielectric are becoming increasingly popular.

Get full information by writing GOOD-ALL direct or contacting our nearest sales representative.

GOOD-ALL ELECTRIC MFG. CO. . GOODALL BLDG. . OGALLALA, NEBRASKA

CIRCLE 29 ON READER-SERVICE CARD FOR MORE INFORMATION



mercury batteries can add extra dependability to your products

TODAY, many products are providing greater dependability, thanks to the unique qualities offered by General Mercury Batteries.

General Mercury Batteries have excellent shelf and operating life, have a high ratio of energy to size and they provide a constant source of voltage till exhausted. A nickel-plated steel can makes them resistant to the effects of humidity and corrosive atmospheres. General Mercury Batteries are available in "power packs" in an unlimited number of series, parallel or series-parallel combinations. These packs are made up of individual cells joined together by General's exclusive surge-weld process. This method assures a safe, sound, lifetime connection.

These qualities are being used in many products with transistor or electronic circuits like Geiger counters, tachometers, guided missiles, pocket radios, hearing aids, and numerous test devices.

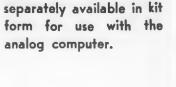
If you need dependable power in small space, you might find that our experience in developing mercury cells and "power packs" can be of valuable assistance. It's at your disposal. Just write and tell us how we can help. We will be glad to send you free data.







CIRCLE 30 ON READER-SERVICE CARD FOR MORE INFORMATION



This function generator is

DESIGNERS of control systems will find this inexpensive analog computer of great value in the rapid development of new systems. By offering the Model ES-400 in kit form, its price is greatly reduced. The computer can also be employed as an auxiliary to existing computer installations to speed analyses.

The large patchboard makes for ease of use and checking. Among the components brought out to the board are 30 coefficient potentiometers, 15 d-c amplifiers, two 10-turn potentiometers, four dual bias diodes, and two relays. Each of the 30 potentiometers can be set to an accuracy of better than 0.1% by means of a dividing network and a null meter mounted in the panel. The purpose of the diodes is to simulate nonlinear functions such as backlash, dead-zone, limits, and stops. One use of the relays is to hold a problem in the midst of solutions, to enter new information, or for recording purposes. This instrument is available from Heath Co., Benton Harbor 15, Mich.

The amplifiers are three-tube units utilizing printed circuits. They may be mounted in the upper portion of the assembled computer, as illustrated, or on a standard relay rack. These low-drift circuits are linear from +120v to -120v. They will deliver 10 mills with a minimum open-loop gain of 50,000. Phase shift when connected as a unity inverter is one degree for 1200 cycles. The single power supply may be mounted in the computer cabinet or on a relay rack. The three dual initial-condition power supplies are mounted inside the cabinet.

A separate function generator, also in kit form, is available for use with the computer. Its break voltages may be varied from 0 to 100v. Frequency response varies with the function generated, but is generally flat to better than 1200cy. Generators built by other firms can be used with the computer as well. For more data, turn to the Reader's Service Card and circle 31.


ELECTRONIC DESIGN • November 1955





The 15 amplifiers are mounted in a thermally and electrically shielded portion at the top of the cabinet.

Analog Computer Kit







GETS_A_VOICE

IN A HURRY...



HUBBELL Interlock Sub-Miniature Plugs

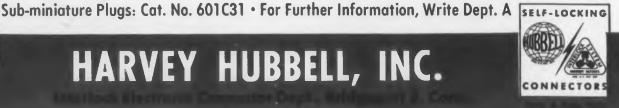
Eliminate Soldering For Fast Installation Of Speaker Kit!

Now, one model takes the place of three in the new Gray Audograph line. These famous dictation machines are designed with built-in eyelets to receive Type "C" Interlock Plugs. When speaker-equipped models are ordered, specially designed speaker kits, wired with the Sub-miniature Plugs, are quickly and easily plugged in. Hubbell Interlock's exclusive automatic lock-

ing-quick disconnect feature makes possible a solderless, low contact resistance connection from the speaker kit to the panel eyelets. The tiny Type "C" Plugs are also easily and quickly disconnected for maintenance or replacement of speaker if necessary. Our Development Laboratory will cooperate with your Engineers to adapt Interlock for your specific applications.




HARVEY HUBBELL, INC.



CIRCLE 32 ON READER-SERVICE CARD FOR MORE INFORMATION



The standard-base type is 1.37" diam x 1.62".



The base diameter of this Rotoprobe for 7-pin miniatures is 0.75". It is 1.87" high measured from the socket.

Socket Adapter with Permanent Probe

CIRCUIT checking of compact equipment is aided by the "Rotoprobe". By removing a tube, plugging this adapter into its socket, and then inserting the tube in the device, the voltage values on all the tube elements can be obtained by simply rotating the device. A permanent cable carries the checking voltages back to the vacuum-tube voltmeter.

In critical tube locations on prototype gear under field test, the device could be installed permanently to speed evaluation. When used with one of the new automatic range-finding vtvm's now coming on the market, circuit checking is practically on an assembly line basis. As illustrated, the number of the connection under test is indicated. Three sizes of Rotoprobes are available: for 7- and 9-pin miniatures, and for octal-base tubes. The device is made by Vector Electronic Co., 3352 San Fernando Rd., Los Angeles 65, Calif.

As the unit is rotated, the spring contact moves off one connector before making contact with the next one, so there is no danger of shorting elements. All voltages are measured to ground. The body of the adapter is made of phenolic, and its socket connections are silverplated beryllium copper. The cable is 3-1/2" long. Tests with the unit can be made blind—without even seeing the tube under test—as long as you can reach it with your hand. For more information on this lab aid, turn to the Reader's Service Card and circle number 33.

THE GREATEST NAMES IN BRITISH ELECTRONICS USE

BURNDEPT VIDOR
ICTA BUSH ALB
BUSH PAMPHO
RAYMOND BUSH PAMPHONIA
EKCO RAYMOND DEPT VIDOR ROBERT
McMICHAEL R.G.D. (RADIO GRAMOPHONE &
LTD.) REGENTONE BUSH PAMPHONIC INVICT
BEREC EKCO RAYMOND TRIX ELECTRICAL RO
FERRANTI McMICHAEL VORTEXION H. J. LEAK IN

British equipment manufacturers are making a vital contribution to the development of electronics in all fields of application.

Their products are being exported to every corner of the world, earning a universal reputation for advanced techniques and excellent performance. The majority of these electronic equipment manufacturers consistently use Mullard tubes. This choice is decided upon because they prefer the greater assurance of efficiency and dependability, and because the vast manufacturing resources of the Mullard organisation guarantee ready availability of Mullard tubes wherever they are needed. Supplies of Mullard tubes for replacement in British equipments are available from the companies

In the U.S.A., International Electronics Corporation,
Department EDII.
81. Spring Street, N.Y. 12, New York,
U.S.A.
Rogers Majestic Electronics Limited.

Rogers Majestic Electronics Limited, Department JC. 11-19 Brentcliffe Road, Toronto 17, Ontario, Canada. TS GRAMPIAN FERRANTI McMICHAEL
RTEXION H. J. LEAK PARMEKO FERG
BUSH ALBA PYE BAIRD EKCO RJ
TANNOY FERGUSON PARMEKO M
MOPHONE DEVELOPMENT CO. LT
'NVICTA DECCA OF ENGLAND
R ROBERTS FERGUSON FERRAI
PHONE DEVELOPMENT CO.
C INVICTA DECCA OF ENGLAND
'CAL ROBERTS FERGUSOI
GRAMPIAN VIDOR PARM





Mullard is the Trade Mark of Mullard Ltd., and is registered in most of the principal countries of the world.

Mullard

mentioned below:-

Electronic Tubes—used throughout the world

MULLARD OVERSEAS LTD., CENTURY HOUSE, SHAFTESBURY AVE., LONDON, ENGLAND

CIRCLE 34 ON READER-SERVICE CARD FOR MORE INFORMATION

5



VERSATILE OSCILLOSCOPE?

Most of the oscilloscope applications you are likely to encounter can now be handled by a single instrument. Tektronix Oscilloscopes of the Type 540 and Type 530 Series have the wide sweep range, triggering flexibility, bright display, and accurate calibration essential to broad application coverage. With one of the wide-band vertical preamplifiers plugged in, the versatility of these oscilloscopes leaves few applications out of range.

Usefulness of these oscilloscopes is further increased by the availability of extra plug-in units for several specialized applications at small additional cost. Conversion is a simple mechanical operation that takes only a few seconds. For instance, if the next job requires sensitivity to a fraction of a millivolt, just remove the plug-in unit previously in use and insert the Type 53/54E unit. You change from one set of requirements to another without handling heavy, bulky equipment.

For complete specifications on these or other Tektronix oscilloscopes, please call or write your Tektronix Field Engineer or Representative, or write us at address below.

Tektronix, Inc.

P. O. BOX 831, PORTLAND 7, OREGON CYpress 2-2611 • Cable: TEKTRONIX

DC TO 30 MC OSCILLOSCOPES

Type 541 Oscilloscope, in combination with the Type 53/54K Plug-In Unit, has a dc-to-30 mc vertical passband, risetime of 12 millimicroseconds, and sensitivity to 0.05 v/cm; 600,000,000 to 1 sweep range is continuously variable from $0.02 \text{ } \mu \text{sec/cm}$ to 12 sec/cm, with 24 calibrated steps from $0.1 \mu \text{sec/cm}$ to 5 sec/div and accurate 5x magnifier. 10-kv accelerating potential on Tektronix precision C-R tube. Type 541-\$1145 plus price of desired plug-in units.

Type 545 Oscilloscope has same specifications plus accurate delayed-sweep circuitry. Sweep delay is continuously variable from 1 μ sec to 0.1 sec; 12 calibrated ranges are accurate within 2%. Incremental accuracy is within 0.2% of full scale. Delayed sweep can be triggered by observed signal for jitter-free display. Type 545—\$1450 plus price of desired plug-in units.

DC TO 10 MC OSCILLOSCOPES

Type 531 Oscilloscope has dc-to-10 mc passband, 0.035-µsec risetime with wide-band plug-in units. Sweeps and accelerating potential same as Type 541. Type 531—\$995 plus price of desired plug-in units.

Type 535 Oscilloscope has same specifications as Type 531 plus delayed sweeps as described for Type 545.

Type 535 — \$1300 plus price of desired plug-in units.

DC TO 5 MC OSCILLOSCOPE

Type 532 Oscilloscope has dc-to-5 mc passband, 0.07-µsec risetime. Sweep range is 0.2 µsec/cm to 12 sec/cm continuously variable, with 21 calibrated steps from 1 µsec/cm to 5 sec/cm and accurate 5x magnifier. 4-kv accelerating potential on Tektronix precision C-R tube.

Type 532 — \$825 plus price of desired plug-in units.

PLUG-IN PREAMPLIFIERS

for Type 540-Series and Type 530-Series Oscilloscopes

Type 53A Wide-Band DC unit	85
Type 53B Wide-Band High-Gain Unit	125
Type 53C Dual-Trace DC Unit	
Type 53/54D Differential High-Gain DC Unit	
Type 53/54E low-level Differential AC Unit	165
Type 53G Differential Wide-Band DC Unit	175
Type 53/54K Fast-Rise DC Unit	125

All prices f.o.b. Portland (Beaverton), Oregon

CIRCLE 35 ON READER-SERVICE CARD FOR MORE INFORMATION



Switches look this way straight down their shafts. Shown actual size.

MINIATURIZATION of portable test equipment and mobile control and communications gear is aided by the utilization of the small multi-deck rotary switches shown on these pages. These Series 7000 switches have a depth behind the panel of only 1.16" for the three-deck version. The units are also available in one- and two-deck models.

Outside diameter for all types including contacts is 1.16". The wafers are made of impregnated glass melamine, which is humidity resistant and tough, without being brittle. Standard contact arrangements from one pole, 12 positions, to four poles, three positions are offered. All have positive indexing with a 1-1/2 in-lb torque. There is continuous rotation for single pole, and stops for multi-pole operation. The silver-alloy wafer contacts are double wiping for low contact resistance. Contact resistance is 0.005 ohms. They are self-cleaning. There are solder lugs on the connection ends of the wafer for ease in wiring. The current-carrying capacity of the contacts is 1amp at 50v, d-c. Current-breaking capacity is 250ma at 50v, d-c. These units are made by International Instruments Inc., P. O. Box 2954, New Haven 15, Conn.

Each switch is furnished with a standard, pointer-type block plastic knob, mounting washers, and a hex nut. Overall depth behind the panel of the single-deck type is 0.6". The rotor contacts are also silver-alloy. Maximum panel thickness is 1/8". Dielectric strength of the insulation is 1000v rms, minimum. For more data, turn to the Reader's Service Card and circle **36**.

EL


Small Multi-Deck Switch







From top to bottom, the switch is made in three-, two-, and singledeck versions

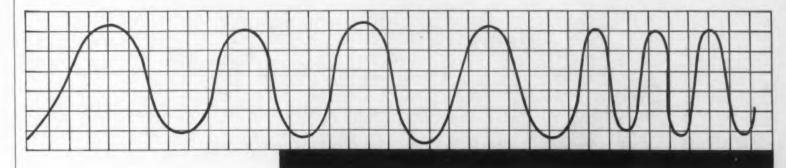


PHOTOGRAPHIC RECORDING EQUIPMENT FOR RESEARCH AND DEVELOPMENT

Pacific Laboratories designed and built the first photographic recording equipment exclusively for research and development data recording, starting with the Type V-10 Camera which was specifically designed for aircraft flight test. Since then, a continuous program of improvement, based on more in-use service and experience than any other organization in this field, has resulted in the development of photographic recording equipment for many other research and development requirements.

The high cost of setting up for tests makes imperative the utmost reliability in the recording equipment used. Complete facilities for manufacturing and assembly enable Pacific Laboratories to maintain close control of precision and quality which assure dependable performance.

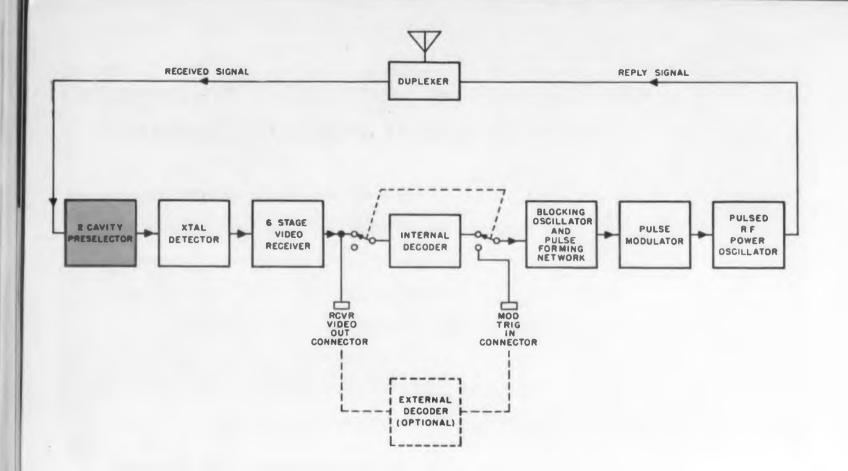
Pacific Laboratories are specialists in photographic recording of electronic and radarscope presentations requiring single and double frame, 35mm recording, with pulse, continuous and motion picture operation.



Inquiries are invited in the field of Research and Development


PACIFIC LABORATORIES
12808 VENICE BOULEVARD, VENICE, CALIFORNIA
EXMONT 8-2579

CIRCLE 37 ON READER-SERVICE CARD FOR MORE INFORMATION



Design Forum

Miniature Transponder



The miniaturized two-stage pre-selector is indicated by the color block. The plastic board is a terminal board and not a printed circuit board.

PY NOT ATTEMPTING to design a transponder that can duplicate all the functions and characteristics of existing transponders, the designers of the unit shown on these pages have produced a much more compact and inexpensive device. As a result the transponder can be installed in aircraft, vehicles, or boats that could not carry the heavier models.

A transponder is a device that sends out a pulse signal when triggered by a signal from a ground radar. Its principle use is in airport operations where it prevents the ground radar crew from ever losing sight of approaching planes. This particular transponder could have great value in the near future when more and more private and executive planes are in operation, greatly complicating airport operations. A transponder can also be employed to identify the plane in which it is installed. The unit discussed here was developed by Radio Receptor Co., Inc., 240 Wythe Ave., Brooklyn 11, N. Y.

The first step in the miniaturization process was the decision to use subminiature tubes—of the reliable type—for the bulk of the transmitter and receiver design. One miniature tube, a 5763, produces over 20w of transmitted power as a pulse modulator. To gain further miniaturization, a power oscillator is employed instead of a crystal oscillator. Instead of the more sensitive superheterodyne-type receiver, a much cheaper crystal video receiver was designed. This receiver has 90db gain with a 2.5Mc bandwidth. Special receiver characteristics have been achieved by using cascaded linear feedback pairs incorporating negative capacity loops in combination with several non-linear feedback loops.

A thermistor is incorporated in the receiver circuit



The separate power supply chassis is mounted on top of the transponder. The device can also be made with an integral power supply.

er

ıc-

of

ch

ılt

es.

lse

nd

re

ng

ns-

ire

1es

ra-

ify

sed

240

vas

ble

ver ver

 T_0

is

of

a

ed.

lth.

ved

ing

eral

cuit

955

varying the receiver gain with temperature to automatically compensate for the increase in noise of the crystal with decreasing temperature. If the noise level rose too high, the transmitter would fire randomly although the transponder is not being interrogated. The receiver can handle a wide variation in input signal without requiring a gain control and without loss of pulse reproduction fidelity. As the input signal level rises, pulse-stretching in the crystal-video receiver is kept to a minimum.

The vibrator power supply has an overall efficiency of 70%. Three supply voltages are required: -24vbias, 150B+, and +1250. The +1250v supply drain varies with duty cycle (the number of interrogations). By utilizing different half cycles of the vibrator, the B+ supplies do not interact and some regulation is gained.

The circuit contains provision to prevent overloading of the transmitter due to excessive interrogation by automatically counting down the number of replies to each interrogation. This transponder contains its own decoder, and provision has been made Transformer Bulletin ST 3505 for external decoding when desired.

The developers of this device are to be commended not only for their skill, but for their daring in developing an instrument based on a concept that has not yet been approved by the cognizant government agency - the Air Navigation Development Board. This concept and the device itself must be approved before it can be sold and installed in civilian aircraft. It also has obvious military applications. This transponder represents another example of how electronic design and development engineers are changing the ways of the world.



Write for: HiperCores SR 205-A



Power Transformers . Distribution Transformers . Step Voltage Regulators . Regulating Trans. formers . Load Tap Changing Transformers . Load Center Transformers . Unit Substations . Network Transformers . Constant Current Transformers . Capacitors . Transfomers For Electronics

SALES OFFICES IN ALL PRINCIPAL CITIES . FACTORIES AT ST. LOUIS 20, MO. AND TORONTO, ONT., CANADA

CIRCLE 38 ON READER-SERVICE CARD FOR MORE INFORMATION

Useful Plots of Transmission Line Relations

Essad Tahan
Air Associates, Inc.
Orange, N. J.

THIS article presents a number of the more frequently used transmission line equations in a graphical form for easy reference. The use of these graphs saves time and allows a clearer treatment of transmission lines.

VSWR—One of the most important measurable quantities in this type of work is the voltage standing wave ratio. In practice, a directional coupler or reflectometer may be used to measure the mismatch on a line. These devices are designed to couple into a line to measure the magnitude of the incident and reflected voltage waves. VSWR can be calculated from equation 1.

$$VSWR = \frac{V_i + V_r}{V_i - V_r} \tag{1}$$

where V_i = magnitude of the incident voltage

 V_r = magnitude of the reflected voltage

and rearranging:

$$VSWR = \frac{\frac{V_i}{V_r} + 1}{\frac{V_i}{V_r} - 1} \tag{2}$$

Now the reflection coefficient at the load end of the transmission line is equal to k_r where:

$$|k_r| = V_r/V_i \tag{2a}$$

thus:
$$VSWR = \frac{\frac{1}{|k_r|}}{\frac{1}{|k_r|}}$$
 (3)

or
$$\frac{1}{|k_r|} = \frac{VSWR + 1}{VSWR - 1}$$
 (3a)

Equations 3 and 3a are of the same form and can be represented as:

$$\rho = \frac{a+1}{a-1} \tag{4}$$

Fig. 1 is a plot of this equation. Two curves are plotted here. Upper curve A is used with the abscissa at the bottom of the graph, and the lower curve B used with the abscissa at the top of the graph. This plot has an interesting property in that either a or ρ can be made the ordinate and the other the abscissa to represent the following: (1) if $\rho = 1/|k_r|$ a will be the VSWR on the line; (2) if $\rho = VSWR$, then conversely a is $1/|k_r|$ or the ratio of incident to reflected voltages; (3) if $\rho = 1/|k_r|$ a will be the value of impedance on the line at a V_{min} or V_{max} which is resistive.

These curves are useful for a VSWR, $1/|k_r|$ or V_i/V_r , and z from 1.0 or 0 db to 100 db. To obtain accuracy the following ranges are set up for use with these curves.

Case a for VSWR's or z's on line having values from 1 to 9, let $1/|k_r|$ be the ordinate of the curves and the VSWR or z the abscissa.

Case b for VSWR's or z's on the line having values from 19db to 100db, let $1/|k_r| = V_i/V_r$ be the abscissa and VSWR or z the ordinate.

Actually for any VSWR in excess of 1.25 or 1.9db, one can use the ordinate as VSWR and the abscissa will give the magnitude of the reciprocal of reflection coefficient directly such as in case b. After a few trials, one can automatically choose the ordinate and abscissa for the best accuracy and speed.

An example of each case discussed above will be presented:

Example 1—Consider a lossless transmission line

having a VSWR equal to 10db. Find the reflection coefficient at the load.

a

li

Now since the VSWR is less than 10db, use curves as specified in case a. Locate the intersection of the vertical line from VSWR = 3.16 = 10db on the ordinate to curve B or point 1. Find $1/|k_r|$ from horizontal projection to the left ordinate, i.e., $1/|k_r| = 5.7$ db which is equal to 1.92. Thus $|k_r| = 0.521$.

If one desires to use the curves as specified in case b, locate the intersection of the horizontal line from VSWR = 10db on the ordinate to curve A or point 2. Find $1/|k_r|$ from the vertical projection to the lower abscissa, i.e. $1/|k_r| = V_i/V_r = 1.92$, and $|k_r| = 0.521$ which checks above value.

Example 2—What is the amount of power reflected on a line having a VSWR of 1.20?

By necessity, one must use the chart with the VSWR as the abscissa and $1/|k_r|$ as the ordinate. Proceeding as in example 1, the magnitude equals 21db or $|k_r| = 0.09$. Thus the power reflected equals $(k_r)^2$ or 0.0081 which equals 0.81%.

Example 3—What is the ratio of the magnitude of the incident to reflected voltage on a line having a 1.06 VSWR?

Using the VSWR as the abscissa and from curve A, V_1/V_r equals 30db.

VSWR Attenuation—Another useful relation is the VSWR at any Point d on the transmission line having a mismatch at the receiving end and an attenuation, αd , between the point in question and the load. The equation is as follows:

$$S_d = \frac{\frac{I}{k_r} + \epsilon^{-2\alpha d}}{\frac{1}{k_r} - \epsilon^{-2\alpha d}}$$
 (5)

ELECTRONIC DESIGN • November 1955

 $S_d = VSWR$ at any point d on the transmission line

 $k_r = \text{magnitude of reflection coefficient at the receiving }$ end

 αd = total attenuation between the receiving end and point d in nepers

This equation is plotted in Figs. 2, 3 and 4 and its derivation is shown in the appendix. Examples illustrating the use of the charts are:

A few examples will be given to illustrate the use of the charts.

Example 4—If the load terminating a line or cable has a VSWR equal to 2, what attenuation is necessary to reduce the mismatch to 1.1? From the curves in Fig. 2 for S_r equal to 6db, locate the intersection of the vertical line from 1.1 on the abscissa and then project horizontally over to 8.4db. This is the necessary attenuation to reduce the mismatch at the load to 1.1.

Example 5—If the VSWR on a slotted line is 2.2, and if a cable is used to connect the line to the load, what is the actual VSWR of the load if the cable has 1.5db of attenuation? The VSWR from the curve in Fig. 2 is 10db or 3.16.

Example 6—What is the VSWR looking into a piece of RG 21/U cable having a total attenuation of 10db if it is terminated in a load having a 10db VSWR? Assume cable connectors have a unity VSWR. The input VSWR from Fig. 2 is 1.11.

The curves plotted in Figs. 2, 3 and 4 cover a range of VSWR at the load from 1.0 to infinity and cable or line attenuation from 0.1db to 30db which for all practical purposes covers all of the cases encountered in use.

The curves shown in Fig. 2 have the following ranges:

$$1 \leq S_d \leq 2.45$$

$$0 \text{ db} \leq S_r \leq \infty$$

$$0.1\text{db} \leq \alpha d \leq 100\text{db}$$

and for Fig. 3:

$$\begin{array}{l}
1 & \leq S_d \leq 100 \\
10 \leq S_r \leq \infty \\
0.1 \text{db} \leq \alpha d \leq 10 \text{db}
\end{array}$$

Fig. 4 is a plot of the relation $e^{-2\alpha d}$ versus ad and is useful for calculations when it is desired to evaluate S_d by equation 5. This applies for cases where the actual VSWR at the receiving end, S_r , is not plotted in Fig. 2. One example of each illustrates the use of Figs. 2 and 3.

Example 7—Find the VSWR looking into a length of

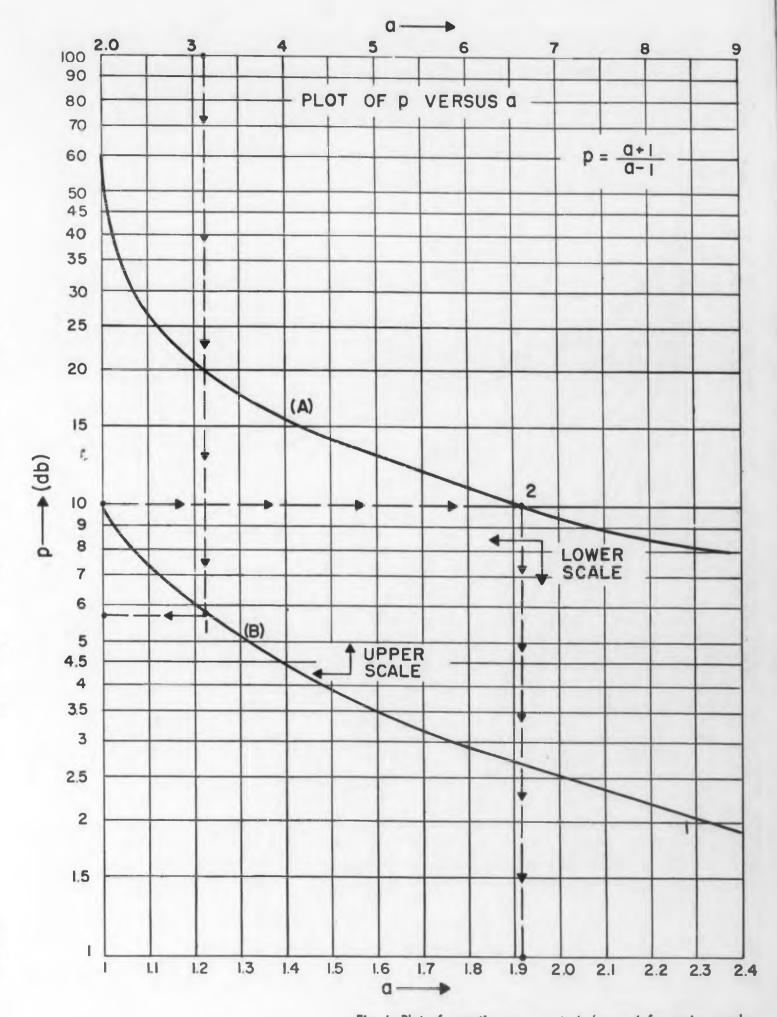


Fig. 1. Plot of equation p = a + 1 / a - 1 for various scales.

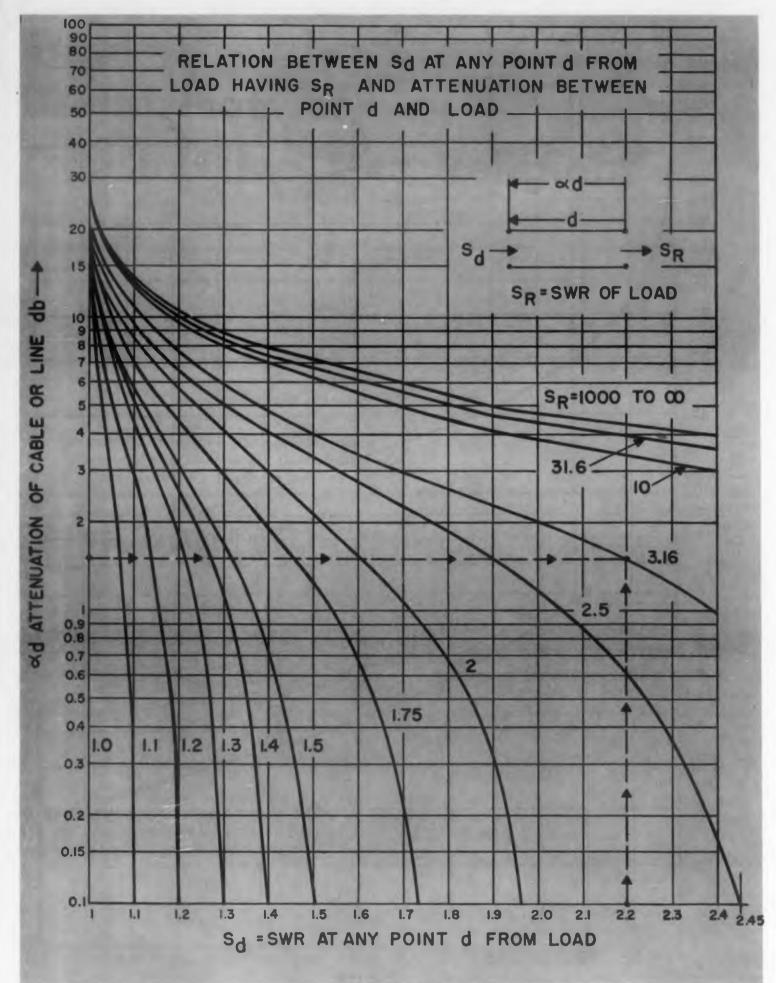


Fig. 2. Relation of standing wave ratio at any point d from a load for various values of SWR of load or attenuation of cable or line.

RG 8/U cable having an attenuation of 1db when the cable is terminated in a short having an S_r equal to 40db. From Fig. 3 project across on the line corresponding to αd equals 1db until it intersects the curve for S_r equal to 40db. The VSWR at a point d or S_d equals 8.

Example 8—Find the actual VSWR load if the S_d on a slotted line is 2 and if a cable having a total attenuation of 0.5db is inserted between the slotted line and the load. Since the intersection of the horizontal projection from the ordinate αd equals 0.5db and the vertical projection from S_d equal to 2 does not occur at a plotted curve, one must calculate S_r using equation 5, Figs. 1 and 4.

By rearranging equation 5:

$$\frac{1}{k_r} = \epsilon^{-2\alpha d} \left[\frac{S_d + 1}{S_d - 1} \right] \tag{6}$$

The value of $e^{-2\alpha d}$ is obtained from Fig. 4 and when this plus the value of S_d are substituted in equation 6, the result is $1/k_r = 2.67$. The VSWR of the load S_r is quickly obtained from Fig. 1 as 6.9db or 2.22.

Also the efficiency of any specified length of a transmission line (TLE) can be calculated from Fig. 4 if αd in db is known.

$$P_r/P_s = I_r^2/I_s^2 = \epsilon^{-2\alpha d} = TLE$$
 (7)

where P_s and P_r is the power and I_r and I_s is the current at the sending and receiving end, respectively when the line is terminated in its characteristic impedance.

$$P.L. = 1 - TLE = power loss.$$
 (8)

See the appendix for the derivation.

Example 9—Find the efficiency of a 200' run of 50-ohm transmission line having a $3\frac{1}{8}$ " outer conductor for TV channel 13. For channel 13, $\alpha' = 0.155 \text{db}/100'$; total attenuation $(\alpha d) = 2\alpha' d = 2 \times 0.155 = 0.310 \text{db}$. From Fig. 4, for αd equal to 0.310 db, $\epsilon^{-2\alpha d}$ is found to be 0.93 or the transmission line efficiency is 93% and the power loss in the line is 7%.

Example 10—What is the efficiency of a 500' length of 15'8'' 50-ohm transmission line for channel 4? For channel 4, $\alpha' = 0.173$ db/100', and $\alpha d = 5 \times 0.173 = 0.865$ db. From Fig. 4 the efficiency is 82 5% and the power loss is 17.5%.

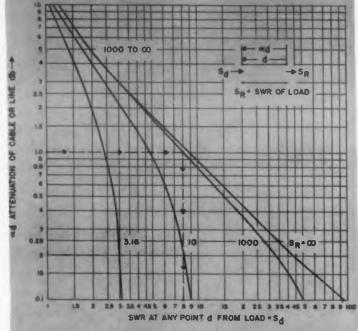
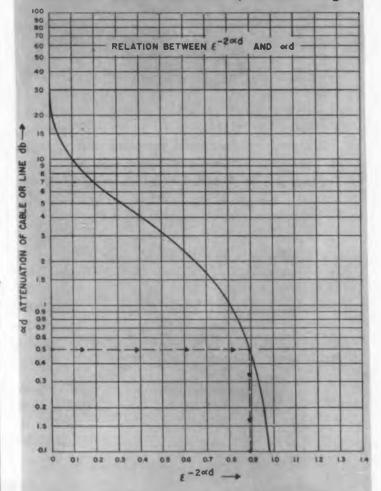


Fig. 3. Relation between S_d at any point d from load for various values of S_r . See also Fig. 2.



ly

8)

of

or

he

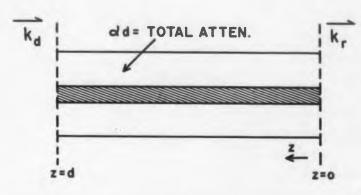
he

955

Fig. 4. Relation between $e^{-2\alpha d}$ and αd , attenuation of cable or line.

Appendix

The derivation of equation 5 is as follows: Consider a length of transmission line having an attenuation per unit length equal to α .



where $K_r =$ reflection coefficient at the load or z = 0.

$$K_r = k_r | \underline{\Psi_r} = \frac{\overline{V_r}}{\overline{V_r^+}} = \frac{Reflected\ Voltage}{Incident\ Voltage}$$

 K_d = reflection coefficient at z = d

$$K_d = k_d | \Psi_d$$

now

$$K_d = \frac{V_a^-}{V_d^+} = \frac{V_r^- \epsilon^{-\alpha_d} \epsilon^{-i\beta_d}}{V_d^+ \epsilon^{\alpha_d} \epsilon^{i\beta_d}}$$

Setting $\gamma = \alpha + j\beta d$ where d is a positive number

$$V_d^- = V_r^- \epsilon^{\gamma d}$$

$$V_d^+ = V_r^+ \epsilon^{\gamma_d}$$

therefore,

$$K_d = (V_r^-/V_r^+) \epsilon^{-2\alpha d} \epsilon^{-i^2\beta d}$$

$$k_d = V_r^-/V_r^+ \epsilon^{-2} \alpha_d$$

thus

$$k_d = k_r e^{-2ad}$$

(since
$$k_r = V_r^-/V_r^+$$
)

Also the VSWR, S_r , at the receiving end from equation 3 equals:

$$S_r = \frac{1 + k_r}{1 - k_r}$$

Thus the VSWR at any point d on the line equals:

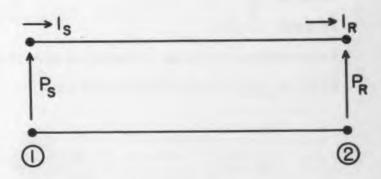
$$S_d = \frac{1 + k_d}{1 - k_d} = \frac{1 + k_r e^{-2\alpha_d}}{1 - k_r e^{-2\alpha_d}} = \frac{\frac{1}{k_r} + e^{-2\alpha}}{\frac{1}{k_r} - e^{-2\alpha_d}}$$

where α equals the attenuation per unit length in nepers.

For a lossless line, $\alpha = 0$, the above equation reduces to:

$$S_d = \frac{\frac{1}{k_r} + 1}{\frac{1}{k_r} - 1} = S_r$$

Derivation of equations 7 and 8:



$$I_r = I_s \in ad$$

and

$$P_{s} = I_{s}^{2}Z_{s}$$

$$P_r = I_r^2 Z'_o$$

The transmission line efficiency (TLE) is:

$$P_r/P_s = I_r^2/I_s^2 = \epsilon \, ad$$

and the power loss, PL, equals:

$$PL = 1 - TLE$$

Completely Insulated for stability under long, hard operating conditions

There's nothing else like

ISO-KAP*

Centralab's New **Molded Disc Ceramic Capacitor**

Only one of its kind! The only molded, completely insulated, ceramic disc capacitor. Breakdown to ground in excess of 3000 V.D.C.

Strong! Unaffected by extremes of vibration; by ozone, salt water, or any known acid or solvent at room temperature.

Accurate! Thickness, diameter, and lead spacing are always exact. And leads are always on perfect center line—never offset. The answer for automatic assembly.

Dependable! New basic ceramic body. Capacitance characteristics are virtually flat over a wide temperature range.

Leads can't pull out! Lead strength is greater than the tensile strength of No. 22 wire.

Clearly labeled! Stamped with capacity, voltage rating, and

Write for engineering bulletin EP-48, for facts and figures on Iso-Kap.

More proof that if it's a job for electronic components, it's a job for Centralab

> Centralab's advanced engineering continues to create the prototypes of the components industry

> > SWITCHES

Actual Size









ELECTRONIC INSULATORS

PACKAGED

CIRCUITS



Electroni-Kwiz No. 9

NEW THIS MONTH!

1st Prize—Two single electric blankets

Don't be fooled! You have a good chance to win. Simply answer this question in 50 words, more or less:

How do you feel personally about the matter of patent rights? Should they belong to the individual inventor — or to the company who employs him?

A leading editor will pick the winner of this month's

Mail your entry to us before November 30.



†Nothing to buy. Employees of Centralab and their advertising agency not eligible. Duplicate prizes awarded in case of tie. Entries become the property of Centralab—none can be returned.

Centralab

CAPACITORS

960K E. Keefe Avenue • Milwaukee 1, Wisconsin In Canada: 804 Mt. Pleasant Road, Toronto, Ontario

SINCE 1922, INDUSTRY'S GREATEST SOURCE OF STANDARD AND SPECIAL ELECTRONIC COMPONENTS

CIRCLE 39 ON READER-SERVICE CARD FOR MORE INFORMATION



The trimmer can be mounted in a diode clip.



For panel mounting, the trimmer is made with a threaded body.



Tiny Trimmer Potentiometer

TRIMMER potentiometers are getting smaller and smaller. The wire-wound unit described here can be cemented into a hole only 0.27" diam or mounted in a diode clip. It only weighs 1.1 gr (0.039 oz).

This high-resolution trimmer is also available in a version with a threaded body for panel mounting that weighs 2.2 gr. The lighter version (Type 101A) can also be supported by its own leads like a resistor. These units have an adjustment knob at one end that can be turned with the fingers or by screwdriver. The knob can be turned 320°. The resistance of the standard unit is 4700 ohm, but special models with resistance from 330 to 3300 ohm can be ordered. This trimmer is made by Carter Manufacturing Co., 23 Washington St., Hudson, Mass.

These trimmers are particularly useful in aircraft and missile applications or in transistor circuits. They are housed in a tough thermosetting plastic. They dissipate 1/4w at 20°C. The leads are 1-1/2" long tinned single-conductor. The temperature coefficient of resistance of the winding is 0.002% per degree C, for resistance values over 100 ohm. For more data, turn to the Reader's Service Card and circle 40.

This unit is being cemented into the hole.



Why spend \$1.04 for this knob?

Sure, you could pay less for an ordinary knob, but the premium price of the Raytheon Standard Control Knob is well worth the difference! Here's why:

Raytheon knobs conform to government specifications for material, high and extreme temperature, humidity, salt spray, vibration, impact and torque. They are handsomely designed and molded of "Tenite II." They have anodized aluminum inserts with dual Allen head set screws. Most important, Raytheon knobs offer the smartly turned professional look that adds so

much to the fine appearance of your product. You put time, skill, money inside your equipment. You incorporate the finest circuitry; you select each component with care—your goal is quality in every detail. Naturally, this means quality outside, too. The right knobs, the finest knobs give the important finishing touch. They help convince your customers that yours is thoughtful, thorough craftsmanship.

Let us send you complete information on the finest control knobs available today. Write Dept. 6120, or see your electronic supplier.

OTHER FINE RAYTHEON STANDARD CONTROL KNOBS

Prices range from 69¢ to \$3.10



Round

Skirted









Skirted

Crank Knob



RAYTHEON MANUFACTURING COMPANY

Equipment Marketing Division Waltham 54, Mass.

CIRCLE 41 ON READER-SERVICE CARD FOR MORE INFORMATION

TWO

NEW PRODUCTS JOIN THE





LFE MODEL 503

ELECTRONIC DIGITAL MULTITESTER

The 503 — a new type of electronic Multitester — presents display digitally — uses electronic counters.

Unique Model 503 uses three decade columns of nean lights for the indication — gives absolute readings — eliminates problems of parallax and ambiguity.

Rugged Model 503 is precise — dependable — lightweight.

And—the skill is in the instrument—so almost anyone can use it—confidently—efficiently—in shop or laboratory!

A PREDETERMINED

COUNTER OF HIGH-SPEED VERSATILITY!

The "genius" of the LFE 502 lies in its ability not only to count a predetermined number of impulses, but also to use these pulses for control. So, when you buy the 502, you're buying both a Predetermined Counter and a control device in one compact instrument. Automatic sorting and packaging, control of motor speeds or machine tools, generation of precision delays, interval measurements — whatever counting and controlling task you assign the LFE 502, you can depend on this accurate, dependable, high-speed instrument to give you perfect satisfaction.

For specifications and more details about these new instruments, write for our free informative bulletins and the name of the LFE Engineering Representative nearest you. Inquiries on export sales should be addressed to: Andrew S. Szucs, Inc., 50 Broad St., New York 4, N. Y.



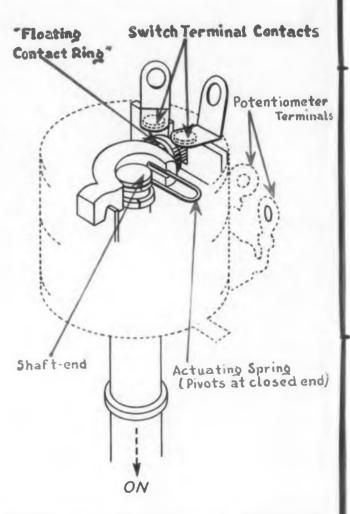


LABORATORY FOR ELECTRONICS, INC.

75 Pitts Street, Boston 14, Mass.

CIRCLE 42 ON READER-SERVICE CARD FOR MORE INFORMATION

Push-Pull Volume Control Switch



Floating contact ring is engaged with terminal contacts as shaft is pushed in. U-shaped spring is pivot. Because ring floats, contact life is long.

E



OLUME controls with push-pull on-off action are a sales feature which radio and TV set manufacturers can now offer to their customers. Once volume is adjusted for the desirable loudness, the listener can turn his set on anytime at the same volume simply by pulling the shaft. There is no need to wait for warm up, no readjusting. In addition to greater convenience to the set owner, the push-pull switch reduces mechanical wear and extends the life of the volume control.

er

ials

nd)


55

Long switch life is achieved by the P. R. Mallory & Co., Inc., Indianapolis, Ind., by using a small floating contact ring made of a special alloy. The ring floats on its retaining pin, and every time the switch is used, the contact ring rotates. Thus, a new surface area makes the actual contact. Arc erosion and wear is spread around the whole circumference of the ring and contact life is substantially increased. The floating ring-contact is moved radially to engage the terminal contacts by the pivoting actuating spring. This U-shaped spring serves as the coupling between the shaft and the contact. Of course, the volume control has longer life because it need not be rotated except for minor volume adjustments.

Controls with resistance values from 200 ohms to 10 megohms are available with the push-pull switch. For more information, turn to the Reader's Service Card and circle number 43.



Double-pole. double-throw basic switch




e are 6 reliable precision switches for multiple circuit control


Whether your requirement is a single switch to control one circuit or an assembly of switches to control many circuits you will find that MICRO SWITCH engineering keeps pace with your needs.


Pictured here are just a few of the many small, sensitive, precision switches MICRO SWITCH has developed to meet specific applications. Push button, toggle and rotary actuators permit extreme versatility of design without any compromise with reliability.

Should your design call for special small switches for use with high temperatures, difficult environments, high inrush currents or unusual circuitry, for instance, MICRO SWITCH engineering can quickly put the proper switch in your hands.

Call MICRO SWITCH engineering today. You'll be glad you did. There are 20 branch offices to bring you quick, intelligent cooperation on every switch problem. There is no obligation.









MICRO SWITCH provides a complete line of extremely reliable, small-size, high-capacity, snap-action precision switches and mercury switches. Available in a wide variety of sizes, shapes, weights, actuators and electrical characteristics. For all types of electrical controls.

A DIVISION OF MINNEAPOLIS-HONEYWELL REGULATOR COMPANY

In Canada, Leaside, Toronto 17, Ontario • FREEPORT, ILLINOIS

CIRCLE 44 ON READER-SERVICE CARD FOR MORE INFORMATION

New Products

Extremely Small Transistors

Volume is 0.0087 cu. in.



These p-n-p fused junction germanium transistors which are one-quarter to one-third the size of former units have a volume of only 0.0087 cu. in. They are designated types 2N130, 2N131, 2N132 and 2N133. The first three are intended for use in audio or low radio frequency applications; the fourth is a

low noise transistor for use in low level audio circuits. The average noise factor of the 2N133 is 6.5db and will not exceed a maximum limit of 10db. This is an improvement over older types having a maximum noise factor of 12db. Maximum ambient temperature is 85°C. These new transistors are electrically similar to and are designed to replace the CK 721 series. Raytheon Manufacturing Co., Dept. ED, 55 Chapel St., Newton 58, Mass.

CIRCLE 45 ON READER-SERVICE CARD FOR MORE INFORMATION

Deposited Carbon Resistors Double Molded Insulation

This new 1/2w molded deposited carbon resistor is designed for applications that require a combination of precision, stability and small physical size along with the added benefits of double insulation.



The double insulation offers complete mechanical protection, longer load life, better electrical insulation, greater moisture resistance and performance that exceeds all electrical requirements of MIL-R-10509A. Electra Mfg. Co., Dept. ED, 4051 Broadway, Kansas City, Missouri.

CIRCLE 46 ON READER-SERVICE CARD FOR MORE INFORMATION

AN Connectors Make Hermetic Seals



HS 2 (AN 3102) receptacles and HS 6 (AN 3106) plugs feature hermetic "Vac-Tite" glassto-metal construction to insure

leakproof performance under conditions of extreme heat and pressure. They are for use in severe instrumentation problems where the vacuum tightness and arc-resistance of glass are necessary during high-temperature operation. Shock and vibration proof, they are corrosion resistant, 100% moisture and pressure repellant, and equivalent to MIL-C-5015. Hermetic Seal Products Co., Dept. ED, 33 S. 6th St., Newark 7, N. J.

CIRCLE 47 ON READER-SERVICE CARD FOR MORE INFORMATION

Cathode-Ray Indicators For Large-Size Displays



These two new units, 17" and 21" indicators, employ television - type cathode-ray tubes and are designed primarily for use in conjunction with low-frequency, laboratory-type oscil-

lographs as well as other electronic amplifying equipment. The 17" instrument, the Type 343, mounts in the standard 19" rack-and-panel or rack cabinet. The larger screen unit, Type 345, is housed in a metal cabinet.

The coupling of the indicator to a master oscillograph is performed through the illustrated cathode-follower adapter (supplied with Types 343 and 345) which alters the impedance of the master oscillograph deflection-plate signals to a value suitable for transmission over lines up to 100' in length. Allen B. DuMont Laboratories, Inc., Dept ED, 760 Bloomfield Ave., Clifton, N. J.

CIRCLE 48 ON READER-SERVICE CARD FOR MORE INFORMATION

Electronic Counter Measures Frequency, Speed, Etc.



The Model 512A is a portable, high - accuracy electronic counter that can measure frequency, speed, rpm, random events, weight, temperature pressure, acceleration, and many other phenomena. It provides direct numerical readings in cy, rpm, or rps, from lcy to 120kc. The period of count is either 1/10sec or 1sec and

the count display time can be varied at will. The instrument uses conventional power line frequency for counting time base; or is available with a plug-in crystal time base for measurements of more precise accuracy. It includes three accessory power supplies of -150 v d-c, +300 v d-c, and a 6.3v a-c filament supply. Connections are also supplied for photocells and an external standard. Weight is 25 lb. Hewlett-Packard Co., Dept. ED, 275 Page Mill Rd., Palo Alto, Calif.

CIRCLE 49 ON READER-SERVICE CARD FOR MORE INFORMATION

Subfractional Motor In 3" Diam Frame



This subfractional motor, in a 3" diam frame, is for instrument, recording unit, and office appliance applications. Most

units will be of the single-value capacitor type, for single-phase operation. Efficiencies of the various ratings run over 30%, which is high for motors of this size; as a result, there is a lower temperature rise.

Units have nominal ratings for continuous duty of: 1800rpm and 3600rpm (synchronous) and 1700rpm and 3400rpm (induction). They are available in a variety of power ratings from 1/50hp to 1/200hp. Holtzer-Cabot Motor Div., National Pneumatic Co., Inc., Dept. ED, 125 Armory St., Boston, Mass.

CIRCLE 50 ON READER-SERVICE CARD FOR MORE INFORMATION

ELECTRONIC DESIGN • November 1955

Uses Solid Thermosetting Compound



The "Royal Cub" paper-dielectric capacitor combines high temperature and high stability operation with mechanical toughness and long-life characteristics, achieved by the

use of "Polykane", a solid thermosetting compound. The capacitor operates over a -55° to $+100^{\circ}$ C range at full-rated voltage. Average capacitance-temperature variation is 5% from the 25°C value, insulation resistance at 25°C exceeds 4000 megohms-mfd, with power factor less than 1%. The capacitor is available in 100, 200, 400, 600, and 1000v d-c working, and capacitances from 0.001mfd to 1.0mfd, depending on voltage. Cornell-Dubilier Electric Corp., Dept. ED, Plainfield, N. J.


CIRCLE 51 ON READER-SERVICE CARD FOR MORE INFORMATION

Printed Circuit Cables New Plastic-Copper Laminate

Unique, flexible printed circuit cables, made by an exclusive process of laminating the versatile plastic Kel-F with copper in thin sheets, are a new concept in multi-conductor cabling.

0.,

55



The new cables have excellent electrical and mechanical properties for operation over a wide range of environmental conditions. Complete encapsulation of the conductors in Kel-F ensures maximum protection against moisture. Glass cloth can also be included in the laminations for increased strength and high temperature stability.

These new cables are lighter and thinner than many conventional cables. They are adaptable to many types of connectors or terminations and are easily secured by clamps, rivets or cement. The design eliminates wiring errors.

Additional conducting and insulating layers can be added to the basic cable to provide a greater number of separate conductors. As many as three conducting layers are possible, depending on the flexibility required. Each layer is made slightly shorter than the layer below to expose all the conductor ends for solder connection. Stacked circuits have been built up to five layers and may go higher depending on the application. Sanders Associates, Inc., Dept. ED, Nashua, N. H.

CIRCLE 52 ON READER-SERVICE CARD FOR MORE INFORMATION ELECTRONIC DESIGN • November 1955



up to 300 ma at 1 volt with excellent stability and fast recovery time.

							Max.	
		Forward		Reve	rse Current	Max.	Average	
		Current		Micro	oamps Max.	Reverse	Anode	
		@ + IV				Working	Current	
		ma min.	-10V	-30V	-50V -100V -150V	Voltage	ma	
								-
	1N447	25	20	60		30	60	
	1N448	25		30	100	100	60	
	1N449	50	10	30		30	60	

100

100

150

100

150

30

100

30

60

60

80

100

100

1N450

1N451

1N452

1N453

1N454

1N455

50

50

100

300

V.L.I. DIODE CHARACTERISTICS @ 25° C

The new Sylvania V.L.I. Diode is a significant development for electronic equipment designers with applications for high current carrying diodes. For the first time, you can expect high forward conductance combined with stable, drift-free performance, and fast recovery time.

The new Very Low Impedance diode is the result of recent technological advances in the diode field by Sylvania research engineers. It's the ideal diode for demanding computer applications in clipper, clamper, and logical circuits. In fact, it's the only diode wherever you want high forward conductance with high back resistance—high current carrying capacity with fast recovery time—and high rectification efficiency. The V.L.I. diode is designed into the Sylvania sealed-in-glass package and is 100% inspected for a positive, protective seal.

There's a full line of V.L.I. Diodes in a range of current-carrying capacity. Write for complete information or samples. Address Dept. L22R.

"another reason why it pays to specify Sylvania"

SYLVANIA ELECTRIC PRODUCTS INS. 1740 Broadway, New York 19, N.Y. In Canada: Sylvania Electric (Canada) Ltd. University Tower Bldg., Montreal

30

30



LIGHTING . RADIO . ELECTRONICS . TELEVISION . ATOMIC ENERGY

CIRCLE 53 ON READER-SERVICE CARD FOR MORE INFORMATION



ELECTRONIC EYES ON THE MOVE

...made of magnesium

Now is the time to get complete details about Dow magnesium-

- ★ It's light in weight, actually the lightest of all structural metals.
- ★ It has high strength and rigidity which permits simplifying your design for even further weight reduction.
- ★ Excellent weldability and formability are just two of the many plus values in fabricating magnesium.

From design to production is a long trip—take the first step with the right metal! Investigate magnesium. Complete engineering and fabricating facilities are available at Dow's Bay City Division as well as from other fabricators located throughout the country. THE DOW CHEMICAL COMPANY, Magnesium Sales Department MA 307E-1, Midland, Michigan.

Subminiature Capacitors Complete Line, Down to 3v

The tiniest capacitor most suitable for any given application can be supplied by this company. Paper, metallized-paper, electrolytic, mica, ceramic, and all the film dielectrics such as: mylar, teflon, polystyrene, etc., as well as types of impregnants are used as required to obtain the tiniest capacitor compatible with the overall specification characteristics required.

Miniatures and subminiatures are available in all capacities from 0.1-mmf to 500mfd, and in capacity tolerances from 0.1 to 20%. Units are furnished in voltages from 3 to 1000v. Operating temperature ranges are available as specified from -65 to 200°C, without derating. Units have high insulation resistance, low power factor, high Q, moisture resistance, shock resistance, etc.

Capacitors can be supplied cased or uneased, flat or round, in ceramic, metal, or plastic types. Leads can be positioned radially, axially, for plugin or any other required position. Leads in all types are plastic anchored and cannot be pulled out. Capcon, Inc., Dept. ED, 25 Willett St., New York 2, N. Y.

CIRCLE 54 ON READER-SERVICE CARD

Power Connectors Meet Amended MIL-C-3767

These miniature armored connectors meet the requirements of the recently amended military specification MIL-C-3767 (Amendment No. 1). The 2-bladed Version, UP120M, and the 3-bladed UP121M conform to the new military standard drawings set forth in MS 91184 and MS 91185 respectively. Equipment manufacturers can therefore specify these components for electronic and electrical equipment referencing the foregoing specs. Plugs are rated for 125-15amp up to 250-10amp, and will accommodate cables from 0.125 to 0.450" diam. The grounding blade on the UP121M is removable. Automatic and Precision Manufacturing Co., Dept. ED. 252 Hawthorne Ave., Yonkers, N. Y.

CIRCLE 55 ON READER-SERVICE CARD

← CIRCLE 56 ON READER-SERVICE CARD

Plastic Foam Cores High Dielectric Constant

Eccofoam Hi Ki combines high dielectric constant and low weight for microwave lens systems, antennas, and the cores in sandwich type radomes. The material has an extremely low dissipation factor and is usable from -65 to 275°F. It is presently available as sheet stock which can be machined readily, or as custom molded shapes of exact dimensions. Dielectric constant for density of 5 lbs/cu ft is 1.1 to 4.0. For 10 lbs/cu ft, it is 1.2 to 7.0. Emerson & Cumming, Inc., Dept. ED, 869 Washington St., Canton, Mass.

CIRCLE 58 ON READER-SERVICE CARD

Behind Panel Meter Features Large Scale

A new plexi-covered indicating instrument with a 6" x 2-1/2" dial face is especially useful where rapid, accurate readings must be made from a distance or where several scales must be combined in one instrument. It is designed for mounting behind the equipment panel. The SS56 meter with its 6" dial arc length is available as a moving coil premanent magnet type in all d-c ranges; nominal 2% accuracy. Although the plexiglass cover allows for exterior or edge lighting, the SS56 is also supplied with provision for internal scale illumination. Marion Electrical Instrument Co., Dept. ED, Manchester, N. H.

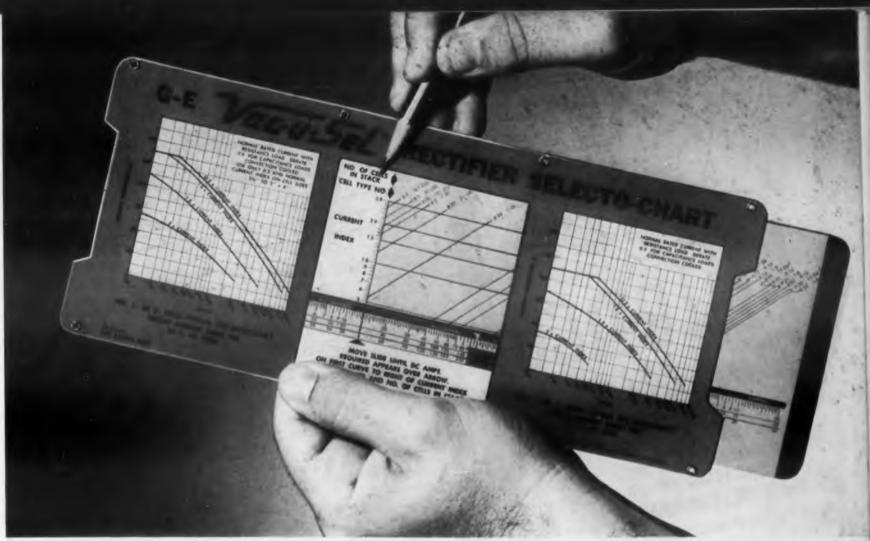
CIRCLE 59 ON READER-SERVICE CARD

Synchronous Motor Has High Torque

This low-priced 430 series reversible synchronous motor measures only 2" x 2" x 2" in overall dimensions. It develops an exceptionally high starting and synchronous torque. Torque is 5in-pounds at 1rpm at rated voltage of 115v. Speed range is from 1800rpm to 10rph. Bristol Motor Div., Vocaline Co. of America, Inc., Dept. ED, Old Saybrook, Conn.

CIRCLE 60 ON READER-SERVICE CARD

CIRCLE 61 ON READER-SERVICE CARD >



THIS G-E DESIGNED SELECTO-CHART, KEY TO THE NEW APPLICATION APPROACH, COMPUTES EXACT VAC-U-SEL RECTIFIER STACK YOU NEED.

NEW G-E APPLICATION APPROACH CUTS DESIGN TIME . . .

The Exact Vac-u-SeL* Rectifier You Need Can Now Be Chosen in Minutes . . . On-the-spot

This new application approach, recently THIS NEW APPLICATION APPROACH developed by General Electric, assures you of getting the correct Vac-u-Sel rectifier to meet your exact requirements. Now you are assured of getting the full advantage from the long life and outstanding technical characteristics inherent in all the many sizes and types of Vac-u-Sel rectifiers. In addition, in practically all cases, the sales engineer can give you the exact identification and price of your stack on the spot, without the inconvenient delay involved in getting data from the factory.

brings top quality to your products by permitting complete and efficient utilization of the outstanding electrical characteristics, dependability, and predictable operation found in the many sizes, housings, finishes, and ratings of Vac-u-Sel component rectifiers.

FOR MORE INFORMATION on this new application approach, or the outstanding Vac-u-Sel line of rectifiers, contact your nearest G-E Apparatus Sales Office, or write Section 461-38, General Electric Co., Schenectady 5, N. Y.



G-E SALES ENGINEERS are able to determine, on the spot, the exact Vac-u-Sel stack to suit your particular application.

*Reg. Trade-mark of General Electric Co.





Wafer Cell Gives High Power in Small Space



This "wafer cell" is designed to make possible a 30% increase in battery power and life, while eliminating traditional hand operations from cell manufacturing. It consists of a sandwich of artificial manganese dioxide mix between tiny disks

of flat zine and carbon electrodes. The carbon rod of round cell batteries has been replaced by a small piece of conductive carbon, and the whole sandwich is wrapped in an airtight pliofilm envelope and heat healed. Welded or soldered wire connections between cells are eliminated by the use of silver wax; a dab of wax on the positive and negative sides of the cell permits the cells to be connected in secies merely by being stacked in a column.

A 2" battery made from 13 cells in a single column develops 22-1/2v. Multiple cell stacks enable this firm to produce miniature high-voltage batteries for heavy-duty electronic applications. The U200 battery for example, provides over 300v in less than 20 cu in. Burgess Battery Co., Dept. ED, Freeport, Ill.

CIRCLE 63 ON READER-SERVICE CARD FOR MORE INFORMATION

Timing Receiver For Missile Test Instrumentation




Designed especially for missile and aircraft test range instrumentation, the Model 2 "PCM" Timing Receiver is a highly sensitive, low-noise figure superheterodyne designed for reception of pulsed signals in

the 152-174Mc range. It accepts and reproduces pulses from 1-20 μ sec long. The receiver noise figure is 6db to 7db, and band width is 1Mc. This receiver is designed to operate completely unattended. Its fully automatic gain control, which maintains essentially constant output with input signals whose levels vary from 5μ v to $10,000\mu$ v, and its frequency stability of ± 0.005 percent, make manual adjustments unnecessary. It mounts in a standard 19" relay rack, and is 10-1/2" high. It requires a power supply delivering 100ma, 200v regulated d-c, and 6.3v a-c. West Coast Electronics Co., Dept. ED, 5873 Jefferson Blvd., Los Angeles, Calif.

CIRCLE 64 ON READER-SERVICE CARD FOR MORE INFORMATION

ELECTRONIC DESIGN • November 1955

Pulse Height Analyzers With 0.2% Linearity



Two pulse height analyzers. Models 3300 and 3301, are of 100 and 256 channels counting capacity and use magnetic core memory circuits. They are based on the Argonne National Laboratory Model 101 design. Rates of accumulation of data may exceed 1.000.000epm, and input pulse rates of as much as 10 times

this rate of actual accumulation can be tolerated without distortion of the spectrum.

Data accumulation is in the decimal mode, and permanent readout is by decimal printer and/or precision linear graphical form by means of a Brown recording potentiometer. Even during the accumulation of data, the content of the memory is displayed in the form of an accurate linear plot of counts versus pulse amplitude on a cathode ray tube. This curve "grows" during the measurement interval.

Several different modes of operation of the analyzer are available, such as: in coincidence with the output of a separate single channel analyzer, or with a "window" effect to permit placement of all the channels into any region of the complete spectrum. Overall linearity is 0.2%. Radiation Instrument Development Laboratory, Dept. ED, 2337 W. 67th St., Chicago 36,

CIRCLE 65 ON READER-SERVICE CARD FOR MORE INFORMATION

Selenium Rectifiers With Vacuum-Processed Plates



5

Two series of high-current lowvoltage power rectifiers have been added to this firm's line. Designated as "XX" and "Z". they are available in 26v a-c ratings.

The "XX" cells measure 6" x 10" and are rated at 10amp d-c in single-phase half-wave and double halfwave circuits, or at 20amp d-c, single-phase bridge or single-phase center-tap circuits. Type "Z" cell's rating (and length) is about +30% greater. Bradley Laboratories, Inc., Dept. ED, New Haven, Conn.

CIRCLE 66 ON READER-SERVICE CARD FOR MORE INFORMATION **ELECTRONIC DESIGN** • November 1955



MEMO

FROM: THE ENGINEERING STAFF AT NJE

TO: DESIGNERS WHO USE HIGH-CURRENT REGULATED POWER SUPPLIES (for computers, aircraft electromechanics, mobile electronics, etc.)

SUBJECT: What is Zero-Lag?

We got tired of defining response time...so we got rid of

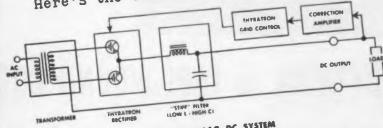
Response time is rarely a problem if vacuum-tube "series regulator" techniques can be used. Correction for it. Here's how: rapid load or line fluctuations is fast, and a small capacitor across the power supply output will "soak up"

Above an ampere or two, however, the series regulator is pretty sad. Too hot. Inefficient. Expensive. Too many tubes. Too much maintenance. It is especially

We say this without prejudice...for we build all seven sad at low output voltages. types of electronic power supplies, including dozens of special series-regulator units every month.

But, when a customer comes to us for a recommendation on, say, a 10-40 volt, 20-ampere unit to actuate a highspeed jet-engine valve...or a 150 volt, 60-ampere unit for a computer plate supply...if he needs freedom from transient lags, we recommend the only system we know that will meet his requirement economically -- NJE Zero-Lag Basically, our zero-lag system exhibits no lag because

the voltage never leaves the regulated region. Here's the circuit:

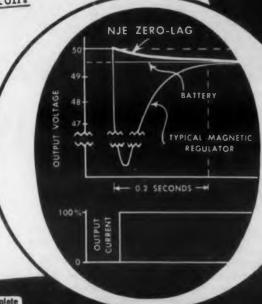


THE ZERO-LAG DC SYSTEM

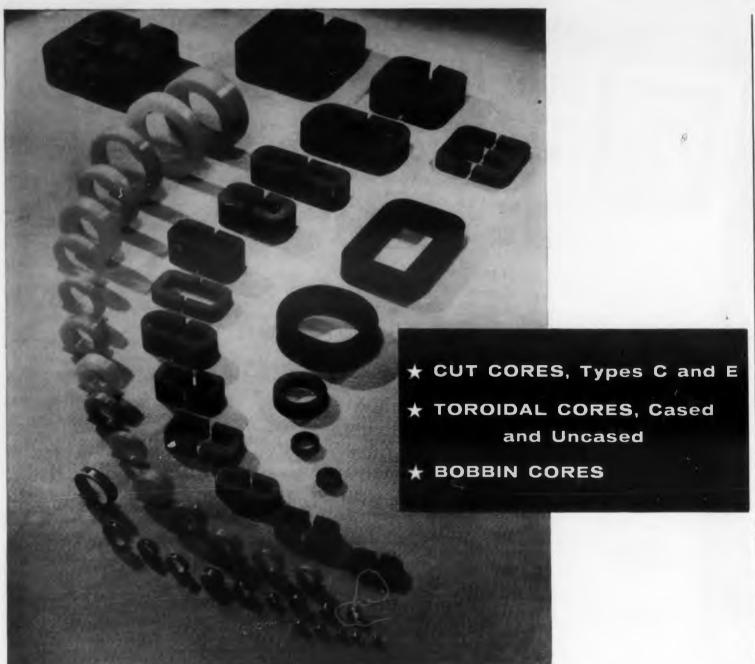
The trick is in the thyratron response speed, and in the value of "C" — which is often as much as a farad. (Don't let anyone ever tell you the farad isn't a practical unit — we have over 80 farads working in the field right now.)

over bu rarads working in the field right now.)

If you have transient problems in the 0-500 volt, 0-100 ampere range—call or write us. The "lag" in our custom quotation depositions in about 200 months. tion department is about one week — but the lag in our power supplies is zero ... absolutely zero.



NJE



It's ARNOLD for EVERYTHING in TAPE-WOUND CORES

Applications

Let us help you with your core requirements for Pulse and Power Transformers, 3-Phase Transformers, Magnetic Amplifiers, Current Transformers, Wide-Band Transformers, Non-Linear Retard Coils, Reactors, Coincident Current Matrix Systems, Static Magnetic Memory Elements, Harmonic Generators, etc.

For Complete Details

Write for Bulletins:

- **★ SC-107—Cut Cores, Types C and E ★ TC-101A—Toroidal Cores, cased**
- and uncased ★ TC-108—Bobbin Cores

ADDRESS DEPT. ED-511

MATERIALS: Deltamax, 4-79 Mo-Permalloy, Supermalloy, Mumetal, 4750, Monimax, Silectron, Permendur: all are available for tape wound core applications. The choice of material will depend upon the specific properties required.

GAUGES: The following standard tape thicknesses are available for Arnold tape wound cores in most of the magnetic materials mentioned above: .012", .004", .002", .001", .0005", or .00025". Bobbin cores are made from tape .001" to .000125" thick.

SIZES: Cores weighing from a fraction of a gram to many hundreds of pounds can be supplied. Toroidal cores are made in 27 standard sizes with nylon cases. Types "C" and "E" cut cores are made in a total of 530 standard sizes. Many special sizes and shapes of both gapless and cut cores are manufactured for unusual requirements. • Let us work with you.

ARNOLD FINGINEERING



SUBSIDIARY OF ALLEGHENY LUDLUM STEEL CORPORATION General Office & Plant: Marengo, Illinois DISTRICT SALES OFFICES . . . New York: 350 Fifth Ave. Los Angeles: 3450 Wilshire Blvd.

Boston: 200 Berkeley St.

CIRCLE 68 ON READER-SERVICE CARD FOR MORE INFORMATION

Vibrators Withstands to 120g



Series 1600 and 1600g subminiature vibrators are 8 - contact, 400cy units designed for either interrupter or self-rectifying (synchronous) operation. They are housed in cylindrical cases meas-

uring 5/8" diam x 1-1/2" long, exclusive of prongs. The plug-in base fits a standard seven-pin miniature socket.

The Series 1600g vibrator has been specifically designed for operation under severe vibration, shock, and sustained acceleration such as encountered in missiles and other airborne devices. The total weight of its moving system is 8 milligrams. On the other hand, the force on the contacts when fully engaged is 250 grams. It shows no appreciable unbalance at a sustained acceleration at 50g, even along its most sensitive plane. It is expected that the amount of unbalance along this sensitive plane at an acceleration of 120g sustained will be low enough to permit normal operation. It can be driven at full amplitude with 450mw.

The Series 1600 vibrator is for use in the commercial field. Its high frequency and low driving power make possible the design of miniature power supplies for compact portable devices, such as electronic flash units, Geiger counters, walkie-talkies, etc. Vibration Research Laboratories, Inc., Dept. ED, 97 Lake Ave., Tuckahoe, N. Y.

CIRCLE 69 ON READER-SERVICE CARD FOR MORE INFORMATION

Alligator Clip Only 1-1/16" Long



"Mini - gator" clips are only 1-1/16" long, with a nose of 11/64"OD and a weight of 1/20 oz. They are manufactured in both steel (cadmium plated) and solid copper. One piece insulators are

available in both red and black. The vinyl plastisol insulators fit skin-tight, do not materially increase the clip's size, and cover it down to the nose to completely prevent shorts and shocks. Mueller Electric Co., Dept. ED, 1580H E. 31st St., Cleveland 14, Ohio.

CIRCLE 70 ON READER-SERVICE CARD FOR MORE INFORMATION

ELECTRONIC DESIGN • November 1955

Moving Coil Forms

With Tolerances to ±0.001"



This line of moving coil forms for the instrument and electronics industries is produced by a new method which virtually eliminates cracked corners, incorrect temper, and failure to hold toler-

ances. The forms are available in aluminum allov (25, 35, and 525) and in copper, with tolerances to ± 0.001 " and walls down to 0.003". Size range is from 5/8" OD down to smallest practicable (dimension refers to OD of tubing from which forms are made). Uniform Tubes, Inc., Dept. ED, Level Rd., Collegeville 2. Pa.

CIRCLE 71 ON READER-SERVICE CARD FOR MORE INFORMATION

Voltage-to-Digits Converter 5 Readings per sec



This compact analog-to-digital converter called the Type P Digi-Coder-converts any process variable that can be represented by an electrical signal into a form suitable for

directly operating electric typewriters, digital printers, tape or card punches, lamp banks, or for initiating process control.

High speed, as many as five readings a second, plus high accuracy, $\pm 0.15\%$ full scale on all readings, makes the unit a versatile building block for data reduction and automatic control. It couples a selfbalancing potentiometer to this company's Digi-Coder.

D-c input signals are amplified by a d-c choppertype amplifier and then fed to a null-balance potentiometer. The potentiometer servo mechanism supplies discrete shaft positions to the Digi-Coder section of the device. The output can be in decimal, binary, binary-decimal, teletype or any special digital code. In addition to coded output, visual readout is provided by dial pointer on a calibrated circular scale. The electrical analog input voltage span may be any d-e signal varying between 0-1mv up to 0-1v d-c. A 1sec full scale potentiometer is normally employed depending on the length of scale travel between readings, readouts at rates up to 5 per sec are possible. Fisher & Porter, Dept. ED, Hatboro 35, Pa.

CIRCLE 72 ON READER-SERVICE CARD FOR MORE INFORMATION **ELECTRONIC DESIGN** • November 1955



New BUILDING-BLOCK CONSTRUCTION

Permits assembly of computer elements in any desired combination to do particular job or expand existing installation.

NEW CONVENIENT PATCHBAY

Available in units of 1632, 3264 or 4896 holes for maximum flexibility. Patchboard changes possible during operation.

NEW POWERFUL AMPLIFIERS

Noise less than 3 my rms in cabinet. Phase shift 0.075° @ 100 cps. in cabinet. Bandwidth over 10 KC in cabinet.

NEW HIGH SPEED RESOLVERS

Vastly improved dynamic performance . . . 35-cycle bandwidth.

- Six gang multiplying potentiometers. Accuracy equivalent to 0.1% linearity potentiometers (over-all multiplying accuracy 0.2% including mechanical non-linearities). Two gangs tapped for function generation.
- Two front panel plug-in turrets for padding or feeding voltages into the tapped pots for function generation. Turrets may be stored for future use.
- High Speed Velocity 1500 v/sec.
- Long Life Carbon film potentiometer gives exceptionally long life even at high velocities.
- **Superior Frequency Response:**

Maximum amplitude rise 1.4 @ 40 cps. Bandwidth over 50 cps.

Dynamic error less than 0.5% of input @ 2 cps.l

Phase shift less than 0.3° @ 3 cps.1

Exceptional low speed performance too - Typical tracking error less than 0.05 volts maximum for ramp input as low as 0.01 v/sec.

EVES INSTRUMENT CORPORATION

A Subsidiary of Dynamics Corporation of America

223 East 91st St., New York 28, N. Y.








Precision RESOLVERS and PHASE SHIFTERS




CIRCLE 73 ON READER-SERVICE CARD FOR MORE INFORMATION

SRVSS



CIRCLE 150 ON READER-SERVICE CARD FOR MORE INFORMATION

Monitoring Indicator Can Replace Bulky Oscilloscopes




The Type 360 Indicator contains a 3" flat-faced cathode-ray tube, accelerating-voltage supply, vertical amplifier with a sensitivity of 0.05v/div, and a calibrated vertical attenuator.

It can be operated from any source of the proper voltages and waveforms, although it was designed to work with the company's power supply and waveform generator.

A type 360 can take the place of a bulkier oscilloscope in single monitoring applications, or several can be used along with other instruments as building block in complex sequence-control and monitoring systems. Features include: d-c to 500kc vertical-amplifier passband; four calibrated sensitivities from 50mv/div to 50v/div, with a 10:1 attenuator for continuously variable sensitivities from 50mv/div to 500mv/div. A horizontal gain control permits sweep calibration. Adapted to rack mounting, the unit has a weight of only 9 lb. Tektronix, Inc., Dept. ED. P. O. Box 831, Portland 7, Ore.

CIRCLE 151 ON READER-SERVICE CARD FOR MORE INFORMATION

Toroid Coil For Printed Circuits



This "Postage Stamp" Toroid Coil configuration was designed specifically for use in printed circuitry. Its tinned No. 20 AWG wire leads are spaced in accordance with the standards recently proposed the RETMA Automation Committee.

The unit consists of a subminiature molybdenum permalloy toroid core with a winding having a residual hole as small as 1/16" diam. Windings

are impregnated with a special compound, and the finished coil is encased in a tough epoxy plastic. Overall dimensions are: $13/16'' \times 13/16'' \times 3/8''$ thick. It is available in any inductance up to 1hy. The useful frequency range covers 1500cy to 150kc, dependent upon inductance value. The unit is capable of withstanding temperatures from -55° to $+125^{\circ}$ C, plus extreme environmental conditions. Hycor Co., Inc., Dept. ED, 11423 Vanowen St., North Hollywood, Calif.

CIRCLE 152 ON READER-SERVICE CARD FOR MORE INFORMATION

ELECTRONIC DESIGN • November 1955

Portable Power Supply Regulated, Lightweight Unit



The 302C is a regulated, portable, low-cost power supply. With a weight of only 12 lb, it features excellent regulation over a wide voltage range with less than 3mv ripple.

A dual-scale meter, stand-by switch, pilot light, and fuse protection are standard accessories. Extra power, over 400v at 90ma, can be obtained for intermittent periods. To double voltage output, two units may be operated in series, or any number may be paralleled to increase current capacity. A separate bias output is also provided. Recovery time is better than 15-millisec.

Three outputs may be obtained: 0-350v d-c at 80ma, continuously variable, with regulation less than $\pm 0.05\%$; 0-150v d-c at 5ma, continuously variable, regulation less than $\pm 1\%$; or 6.3v a-c at 5amp, unregulated, center-tapped. Input is 105-125v 50-60cy 150w max. Allied Engineering Div., Allied International, Inc., Dept. ED, South Norwalk, Conn.

CIRCLE 139 ON READER-SERVICE CARD FOR MORE INFORMATION

Tubular Capacitors For Printed Circuits



d

55


Type 89P "Autocon" one-ended case solid dielectric paper tubular capacitors are designed for printed wiring board assemblies. They are enclosed in a pre-

molded cylindrical shell of non-flammable thermosetting plastic with the capacitor section securely sealed against the entrance of moisture by a plastic resin end seal bonded to the phenolic housing. The two short, straight leads which issue from the end seal are held at a closely controlled distance from each other.

An index key molded in the phenolic housing adjacent to the outside foil lead facilitates identification of the lead for automatic insertion by machinery or hand operators. In addition, three stand-off feet raise the end seal and shell proper above the printed wiring board, avoiding moisture and dust traps. The feet also permit the use of double-sided wiring boards without causing low resistance shorts between top-side conductors through accumulated dust around the circumference of the capacitor. Sprague Electric Co., Dept. ED, 347 Marshall St., North Adams, Mass.

CIRCLE 140 ON READER-SERVICE CARD FOR MORE INFORMATION

ELECTRONIC DESIGN • November 1955



Formica Research perfects sensational new cold punching laminate

Brings 1,000,000 megohms resistance value, precision and translucency to printed circuitry....

Research, an important part of the exclusive new Formica 4-point service, has just perfected a new cold punching paper base laminate offering 1,000,000 megohms insulation resistance and valuable new translucent properties.

Known as XXXP-36, the new grade brings greater accuracy to printed circuitry. Because of its cold punching qualities, XXXP-36 requires no heat cycle. Therefore, the base laminate is not subject to dimensional

change as in grades which must be heated before punching. This means that with Formica XXXP-36, you can now produce printed circuits with new and higher standards of accuracy.

XXXP-36 translucency can be doubly useful. Make this simple test: hold it to the light. You can see (1) the smooth, homogenous structure, the total absence of resin pockets, voids and imperfections that dissipate the insulating properties of ordinary paper base

laminates . . . and (2) how perfectly the circuit on one side registers with that on the other. New XXXP-36 is ideal for terminal boards and tv insulators requiring high I. R. Formica's engineering skill can help you find new materials for new products and processes. For complete information on the new XXXP-36, or on the new "Formica-4" service, use coupon below. The Formica Co., 4642 Spring Grove Ave., Cincinnati 32, Ohio.



FORMICA ®—the most famous name in laminated plastics—Engineered for industry, Beauty Bonded for the home.

circuit. Fill out a coupon today.	and mail
NAME OF THE PERSON OF THE PERS	4.

Make the Formica Trans-

lucency Test. Send for a

CIRCLE 141 ON READER-SERVICE CARD FOR MORE INFORMATION

IAMBDA again is the FIRST CHOICE of engineers who specify POWER SUPPLIES

Once again, Lambda Power Supplies have been rated in top position by engineers in the electronics and allied industries.

Engineers know on the basis of their own experience as well as their observation in other plants that Lambda Power Supplies are *precision* equipment, dependable and built for heavy duty.

The Lambda catalog offers a greater variety of power supply models than ever before.

Stock units are available that can handle almost any electrical or mechanical situation. Where circumstances require, units also may be modified quickly and inexpensively.

Send for your copy of the comprehensive Lambda Catalog of Power Supplies for Laboratory and Industry. If you have a special power supply problem, we will be glad to make recommendations.





To meet the record demand for precision-engineered, factory-assembled power supplies, Lambda has constructed this new manufacturing plant at College Point, New York. The substantial increase in production capacity permits Lambda to ship models from stock under ordinary conditions; assures you of quick delivery.



11-11 131 STREET, COLLEGE POINT 56, NEW YORK

CIRCLE 80 ON READER-SERVICE CARD FOR MORE INFORMATION

Transducer

Pressure-to-Frequency Type



Series P400 Pressure-to-Frequency Transducers are manufactured in absolute (illustrated), differential, or gage types for measuring pressure in noncorrosive liquids and gasses. The

P400 incorporates a temperature controlled variable inductance pressure pickup and an FM oscillator mounted together in the same case.

Mechanical displacement of a diaphragm by the applied pressure produces a proportional inductance in a closely spaced coil-core structure. This inductance change is then converted to proportional frequency by the FM oscillator contained in the transducer and is supplied at constant amplitude across the output terminals. The variable inductance pickup is housed in a small oven which is thermostatically controlled. The Series P400 were specifically designed to be used with standard FM/FM telemetering equipment. They can be supplied on any standard subcarrier frequency between 1.7kc to 70kc, and with deviations at ± 7 -1/2% or ± 15 %. Datran Engineering Corp., Dept. ED, 3613 Aviation Blvd., Manhattan Beach, Calif.

CIRCLE 81 ON READER-SERVICE CARD FOR MORE INFORMATION

Frequency Meters Accurate to ± 1/4cy



The "Arga" Expanded-Scale Frequency Meter is for fast, accurate monitoring of frequency. Offered in two models, it was designed originally for making production inspection measurements on the frequency regulation of motor and engine-driven generating units, but has found

many other applications, particularly where a permanent record of frequency is required.

Input voltage harmonics of 5%, or changes in input voltage of $\pm 10\%$, will not cause errors in frequency indication greater than $\pm 1/2\mathrm{cy}$ for the Model 401, or $1/4\mathrm{cy}$ for the Model 601. The Model 401 has a base frequency of 400cy, and a span of $\pm 25\mathrm{cy}$. The Model 601 has a base frequency of 60cy, and a span of $\pm 5\mathrm{cy}$. Shasta Div., Beckman Instruments, Inc., Dept. ED, P. O. Box 296, Station A, Richmond, Calif.

CIRCLE 82 ON READER-SERVICE CARD FOR MORE INFORMATION

ELECTRONIC DESIGN • November 1955

Miniature Axial Blowers In A-C and D-C Models




This firm offers miniature axial blowers for 60ey, 400ey, or d-c. They consist of a motor and a die - cast aluminum fan mounted in a die-cast aluminum housing. Special provisions can be made so that the a-c blower will meet the radio noise require-

ment of MIL-I-6181. The housing on all blowers provides environmental protection to MIL spees.

These blowers are available with air flow in either direction and also for operation on other frequencies. A high-speed version (up to 50cfm) is available where long life requirements are not of essence. Globe Industries, Inc., Dept. ED, 1784 Stanley Ave., Dayton 4, Ohio.

CIRCLE 83 ON READER-SERVICE CARD FOR MORE INFORMATION

TW Tube Amplifier With 2-8kMc Ranges



The Model 25
Traveling Wave
Tube Amplifier
permits 2-4kMc or
4-8kMc operation
with two readily
interchangeable
TW tubes. The
gain over both
bands is at least
30db, and the maximum power out-

put is at least 10mw. Noise figure is typically 25db. Provision is made for both amplitude and phase modulation of the unit from external sources. R-f outputs ranging from square waves to fractional microsecond pulses may be achieved with appropriate modulating waveforms of modest amplitude. Similarly, phase modulation over bandwidths of several tens of megacycles is readily accomplished. If desired, both types of modulation may be applied simultaneously.

Input requirements are 105-125v, 50-1000cy. Dimensions are 4-7/8" x 7-5/8" x 19-9/16" deep, and weight is 35 lb. Provision is made for mounting in an A1-D shock tray for mobile or airborne use. Westlabs, Inc., Dept. ED, P. O. Box 1111, Palo Alto, Calif.

CIRCLE 84 ON READER-SERVICE CARD FOR MORE INFORMATION

ELECTRONIC DESIGN • November 1955

CHOOSE YOUR 20 SERVO





These high performance 400 cycle servos conform dimensionally with Bu Ord specs in many models. Greater efficiency, minimum air gaps and extremely high torque-to-inertia ratio is attained by precision manufacturing. 60 cycle units can be made available.

		Length Mounting		Minimum Stall Torque in Oz.	No Load Speed Minimum	Power Input at Stall Total Watts	Rated Voltage		
Type Number	Size		Mounting				Fixed Phase	Control	Special Features
1916	10	1 3/16"	Flange	.15	9,000	3.	28	28 ·	
2409	10	13/16"	Flange	.13	9,000	2.3	18	18	HI Temp application
2155	10	31/32"	Synchro	.24	4,800	4.5	52	52	
2162	10	31/32"	Synchro	.24	4,800	5.5	26	26	
2201	10	31/32"	Synchro	.24*	5,000	5.2	26	52	
2442	10	1.156"	Synchro	.13	10,000	3.2	18	18	
3009	10 ,	1.156"	Synchro	.13	10,000	2,5	18	54	1400 OHM cont. ph. 2
3040	10	.975"	Synchro	.149	10,000	2.6	18	54	1400 OHM cont. ph.
3053	10	.975″	Synchro	.15	10.000	2.8	18	18	
3185	10	.968~	Synchro	.3	6,000	6.2	26	26	avail. up to 125°C
2156	.980" OD	965"	Synchro	.15	6.000	5.	27.5	14	125°C
2307	1" OD	1.5"	Synchro	.25	10,000	10.	115	115	
3188	1" OD	1.611"	Flat	.35	10,000	12.6		115	
3199	11	1.703"	Synchro	.63	6,200	7.	115	115	Mark 14 Mod O
3161	15	1.312"	Flange	.45	5,000	5.8	26	50	
3148	15	1.640"	Synchro	1.45	4,800	12.2	115	115	Mark 7 Mod O
2287	15	1.640"	Synchro	1.45	4,800	12.2	115	115	avail. up to 150°C
3159	15	1.640"	Synchro	1.45	4,800	12.2	115	230	
3271	15	1.640"	Synchro	1.0	10,000		115	115	
3272	15	1.640"	Synchro	1.0	10,000		116	230	
3273	18	2."	Synchro	2.35	4,8C0	18.4	115	115	
3217	18	2."	Synchro	2.35	4,800	18.5	116	282	
3270	18	2."	Synchro	1.4	9,800	18.0	115	115	
2094	2" OD	2.718"	Flange	3.5	7,200	40.	115	115	Damping Generate
2237	2 7/8" OD	4.750"	Synchro	23	10,000	130	115	115	1

Many of the above units can be supplied with gear train to your specifications. Other servos to your requirements.

Write for further details, giving type number.

Other products include Actuators, AC Drive Motors, DC Motors, Motor-Gear-Trains, Fast Response Resolvers, Servo Torque Units, Synchros, Reference Generators, Tachometer Generators, and Motor Driven Blower and Fan Assemblies.

HANUFACTURING CO.

Your Rotating Equipment Specialist

avionic division
RACINE, WISCONSIN

CIRCLE 85 ON READER-SERVICE CARD FOR MORE INFORMATION

Electre-Snap Switches Can Be Adapted to Almost Any Job - Quickly, Easily, Economically

Just choose the Electro-Snap Basic Switch that meets your electrical requirements, add the proper actuator — and presto! you have a tailor-made precision switch that exactly fits your application. Electro-Snap makes a wide variety of stock actuators to fit almost any requirement. And our engineering department is at your service if a standard combination "won't fill

For prompt action on your switching problems, send us a brief description and rough sketch of the switch you need.

Switching Problem?



SUB-MINIATURE **SWITCHES** TYPE E-4

S.P.D.T., 1 circuit; 5 amps, 125/250 v. AC **Operating force** 150 grams max. Exceptionally vibration-resistant. Special model E4-7 is stabilized for -65° to + 350° F. operation.




Constan





Double Toggle



TYPE S SWITCHES

Series S1

S.P.D.T., 2 circuit; 10 amps, 125/ 250 v. AC/ 30 v. DC. Ind. Screw or solder terminals on ends or one side of switch. Also available with reset button at bottom of switch or in Type S-100 Make-Before-Break Series where switch completes a new circuit before interrupting old one.





DOUBLE-POLE SIMULTANEOUS ACTION TYPE D-8

D.P.D.T., 4 Circuit 15 amps, 125/250 v. AC. 10 amps, 30 v. DC Ind. Eight terminals and four separate circuits which operate simultaneously permit switch to reverse 3-phase motors, replace expensive relays, etc.



Push Button Actuators





Type J2-4

Toggle Actuator

D.P.D.T., 4 circuit 10 umps, 125/ 250 v. AC/30 v. DC.



Cold Punching Laminate For Printed Circuit Boards

An electrical grade phenolic laminated plastic, Grade XXXP-471 Phenolite, which can be punched at room temperature is particularly suited for copper clad printed circuits where automatic processes require close registration of punched mounting holes. Permitting punching at temperatures as low as 68°F, the new grade assures precise dimensions of holes and hole spacings as no distortion from heating arises.

The cold punching laminate is available in the same thickness range, tolerance, and sheet sizes as the company's other XXXP grades. Its properties of high insulation resistance and low electrical losses, match or exceed values of these properties for the company's hot punching grades. Also, copper clad bond strength and hot solder dip properties of the new product are comparable to other copper clad grades in the line. National Vulcanized Fibre Co., Dept. ED, 1055 Beech St., Wilmington 99, Del.

CIRCLE 112 ON READER-SERVICE CARD

Deposited-Carbon Resistors Used in Matched Pairs

Pure crystalline carbon is deposited on a ceramic insulator by a patented method of thermal decomposition of a hydro-carbon. Higher resistance values are attained by spiral-cutting through the coating. The resistance element is protected either by multiple layers of insulating, moistureresistant varnishes separately baked on, or by hermetic sealing in an impervious steatite shell. On special order, a plated brass shell with glass end-seals can be provided.

"Fixtohm" resistors meet standard! tolerances of ±5% and down to 1%... They are extremely stable, small, and reproducible, with excellent high-frequency characteristics and negative temperature coefficient. Campbell Industries, Inc., Dept. ED, 3806 St. Elmo Sta., Chattanooga 9, Tenn.

CIRCLE 113 ON READER-SERVICE CARD

← CIRCLE 114 ON READER-SERVICE CARD

ELECTRO-SNAP SWITCH & MFG. CO. 4220 West Lake Street, Chicago 24, Illinois MANUFACTURERS OF A COMPLETE LINE OF PRECISION SWITCHES FOR INDUSTRY AND AVIATION

Magnetic Storage Matrix In Kit Form for Mock-Ups

mi-

he-

HIO

for

ere

ose

ing

em-

lew

of

or-

is

ge,

m-

op-

ex-

for

nd

ew

op-

nal

D,

el.

ted

ted

ace

ng

ice

lti-

ced

m-

ial

ass

rd

%.

nd

re-

ive

n-

St.

These components for magnetic storage system mock-ups include a complete set of all of the magnetic elements including driver transformers, matrix switches, and the actual matrices to mock up several different circuit arrangements for evaluation.

Also introduced in this set of storage elements is the M16X16X4-1 storage array which in conjunction with the MS16X16-Si matrix switch is an entirely new arrangement of a digital magnetic storage system. In this system only the selected cores of the particular word being interrogated are disturbed by the readout current pulse. This gives essentially noise-free operation. Valor Electronic Components Co., Dept. ED, 5808 Marilyn Ave., Culver City, Calif.

CIRCLE 115 ON READER-SERVICE CARD

Parabolic Antennas Made From Spun Aluminum

An economy line of spun aluminum type parabolic antennas for the 890-960 and 1700-2110Mc ranges in 2, 4, and 6' sizes is available from this company. They feature highly efficient dipole feed, mounted and adjustable to either horizontal or vertical polarization from the rear of the parabola. Gain, beamwidth, and patterns are identical to those data previously published for spun dishes of the same diameter. Prodelin Inc., Dept. ED, 307 Bergen Ave., Kearny, N. J.

CIRCLE 116 ON READER-SERVICE CARD

High-Q Ferrite For Rod Antennas

This high-Q ferrite, designated as "M" material, is the answer to most antenna rod problems. The magnetic properties of this material are initial permeability at 1Mc of 125; maximum permeability of 450; saturated flux density of 3300, and a residual magnetism of 1050. National Moldite Co., Dept. ED, Hillside, N. J.

CIRCLE 117 ON READER-SERVICE CARD

CIRCLE 118 ON READER-SERVICE CARD ➤



with new

Greatly enlarged facilities now produce high quality, pace-setting AlSiMag Alumina ceramics in quantity lots. Complete range of up-to-the-minute Alumina compositions now permit you to design to higher temperatures and higher strengths. Advantages include improved electrical characteristics at elevated temperatures—beyond the melting point of most metals. Higher tensile and impact strengths. Greater resistance to corrosion and abrasion. Smoothness of texture. Close dimensional tolerances. Custom formulations for special needs.

Volume production
in a complete range of
 precision parts,
including electron tube
shapes processed to be
highly porous,
readily degassed,
thicknesses
as low as .009".

• An outline of your requirements, enclosing a blueprint or sketch, will bring you full details.

strength
quality
production




54TH YEAR
OF CERAMIC
LEADERSHIP

CHATTANOOGA 5, TENNESSEE


A Subsidiary of Minnesota Mining and Manufacturing Company

Branch offices in these cities (see your local telephone directory): Cambridge, Mass. • Chicago, III. • Cleveland, Ohio • Dallas-Houston, Texas Indianapolis, Ind. • Los Angeles, Calif. • Newark, N. J. • Philadelphia, Pa. • St. Louis, Mo. • South San Francisco, Calif. • Syracuse, N. Y. • Tulsa, Okla. Canada: Irvington Varnish & Insulator Div., Minnesota Mining & Mfg. of Canada, Ltd., P. O. Box 757, London, Ontario. All other expertance of the canada: Insulator Div., Minnesota Mining & Mfg. Co., International Division, 99 Park Ave., New York, N. Y.

Wincharger dynamotors help power the nation's defense



Vehicular HF Communication Transmitters





Guided Missile Development



WINCHARGER CORPORATION

Sloux City 2, lowa

A wholly owned subsidiary of Zenith Radio Corporation

Engine Generators • Universal Motors • Dynamotors

nverters • Wind Driven Generators

CIRCLE 93 ON READER-SERVICE CARD FOR MORE INFORMATION

Battery-operated VTVM Covers 20cy to 1 Mc



The Model D-21 is a portable voltmeter covering frequencies from 20ey to 1Mc. Battery powered, it is contained in a 5" high plastic case and weighs only 30 oz complete. It offers stability at all operating temperatures from 0° to 120°F. Accuracy is ±5%. It is designed specifically for measurements where a-c is not available,

or where use of battery-powered equipment is more convenient.

The D-21 is transistorized, and has printed circuits for maximum reggedness, dependability, and uniformity. Peak sensitivity is 0 to 1mv and any of 12 decade (10db) ranges may be switched on the front panel. A 10 megohm input impedance on all ranges prevents disturbances to circuits under test. The front panel meter reads direct in db from -20bd to +2db, or volts from 0 to 1v or 0 to 3v (voltage calibration is linear). Output terminals are provided for use with monitoring devices having input impedances of 10,000 ohms and higher. Alto Scientific Co., Dept. ED, 855 Commercial St., Palo Alto, Calif.

CIRCLE 94 ON READER-SERVICE CARD FOR MORE INFORMATION

Delay Line For Color TV



An inexpensive, distributed-constant delay line, the Type T30036 is designed for use as a compensating delay in the luminance channel of color TV receivers. It has a high impedance of 4300 ohms and uniform response to 4Mc. Phase characteristics also are linear within 5%. Total delay is $0.8\mu \rm sec$, and rise time is only $0.1\mu \rm sec$.

The unit is enclosed in an aluminum can 1-3/8" square x 3-1/8" high, exclusive of terminals. Modifications can be made for quantity users. Shallcross Manufacturing Co., Dept. ED, Collingdale, Pa.

CIRCLE 95 ON READER-SERVICE CARD FOR MORE INFORMATION

ELECTRONIC DESIGN • November 1955

Band-Pass Filters With Wide Adjustability



These variable electronic band-pass filters have a gain of unity in the pass band; gain drops outside the pass band at a rate of 24db/oc-

tave. The use of peaking reduces the attenuation at the corner frequencies by 8db and permits a band width as narrow as one octave without attenuation in the center of the pass band.

Both the high and low cut-off frequencies are independently adjustable from 0.02-2000cy in the 330-A and from 0.2-20,000cy in the 330-M. This provides maximum flexibility of adjustment of both the band center frequency and the band width. By using two electronically regulated supplies, the internal hum and noise is reduced to less than 100μ w in both units. Calibration accuracy is $\pm 5\%$. Size is 17" x 8" x 12" overall. Krohn-Hite Instrument Co., Dept. ED, 580 Massachusetts Ave., Cambridge 39, Mass.

CIRCLE 96 ON READER-SERVICE CARD FOR MORE INFORMATION

Preamplifier Trims Pickup Outputs



ng Ito

ilo

ON

ng

rm

ar

8"

OSS

955

The Model 2614 is a probe-type preamplifier for use with piezoelectric pickups which permits the user to "trim" the selfgenerating pickup output sensitivity to an even or "standard" value

so that direct reading of physical parameters such as acceleration, force, and pressure is possible with standard vacuum tube voltmeters. An input selector switch gives a choice of three input conditions: 1000 megohms for use with this company's vibration pickups, extending the low frequency range of piezoelectrie pickups to 2cy; 1000 megohms with d-c isolation for general uses; and 22 megohms for special shock pickups, and fast recovery from overloads. Amplifier gains of 1, 3, and 10, with stability of 1% or better, a frequency response from 2cy to 15,000cy, and an output of 5v into 2500 ohms (source impedance 50 ohms), make this unit valuable for all measuring installations and convert standard vacuum tube voltmeters into direct-reading meters. Size is only 2-1/2" x 5-1/8" x 1-5/8". Endevco Corp., Dept. ED, 180 E. California St., Pasadena, Calif.

CIRCLE 97 ON READER-SERVICE CARD FOR MORE INFORMATION

ELECTRONIC DESIGN • November 1955











TRU-OHM PRODUCTS, division of Model Engineering & Mfg. Co., Inc., General Sales Office: 2800 N. Milwaukee Ave., Chicago 18, III.

Vol. 80,000,000

1955-56

No. 80,000,000


80 MILLION SOLD!

TRU-OHM is Now the World's Largest Producer of Wire-

Wound Resistors!



Special size resistors: Tru-Ohm's highly skilled factory trained technicians turn out large varieties of special resistors. Complete data of these special size resistors is available.




of finest quality with UL approval; variety from 25 watts up.

High Quality, Speedy Delivery Sets Record

Over 50,000 square feet of the most modern manufacturing facilities, including a brand new furnace, enable volume production . . . assure faster delivery, finer quality, better prices. And TRU-OHM EXPEDITES FOR YOU . . . ships on time.

Inquiries Invited. You can get the complete story of Tru-Ohm's tremendous growth and why, by writing to 2800 N. Milwaukee Ave., Chicago 18. Let Tru-Ohm's experts solve your resistor and rheostat needs

Chicago . . . From Tru-Ohm's general sales office. Since starting just a few short years ago, TRU-OHM PROD-UCTS has grown phenomenally to ten times its original capacity. Having just produced its 80,000,000th wire-wound resistor, Tru-Ohm is now the world's largest growing and largest producers of wire-wound resistors.



Resistor No. 80,000,000. One of many wire-wound resistors which are turned out by the thousands daily.

For Original Equipment or Replacement Needs

A complete line of resistors as well as a complete line of power rheostats are now produced for the finest industrial manufacturers in the world . . . for replacement applications...sold through parts jobbers.

CIRCLE 99 ON READER-SERVICE CARD FOR MORE INFORMATION

Power Supply For Transistor Work



This compact d-e power supply is especially engineered to power resistors, and is also used in designing transistor circuits and in development work on transistors. It is a closely regulated, dual-voltage supply, with both outputs contained in a single chassis suitable for rack mounting or bench use. Cabinet size is 5-1/4" x 19" x 14" deep.

Each output supplies 0-100v d-c continuously variable (without switching), and 0-100ma maximum. No derating of output current is necessary. Voltage is adjustable to 1/10v variations by means of "Helipots" equipped with "Duodials". Ripple is below 1.5mv rms for any voltage or load within the ratings. Recovery time, 0 to full load, is 0.5millisec; full load to removal, 0.25millisec. Drift, after 1-hour stabilization time, is less than 0.1% in an 8-hour period. Dressen-Barnes Corp., Dept. ED, 250 N. Vinedo Ave., Pasadena 8, Calif.

CIRCLE 100 ON READER-SERVICE CARD FOR MORE INFORMATION

Electrolytic Capacitors

For Transistor Circuitry



These tiny hermetically-sealed aluminum electrolytic capacitors, known as "Lyttl-Lytics", are designed as moderately priced highly reliable units. They are


valuable for use in transistorized pocket radio receivers, wireless microphones, personal style wire recorders, and similar equipment. Ultra-low leakage current assures minimum drain and long battery life when the capacitors are used in filtering applications across a battery.

The units are available in a wide range of ratings from 1mfd to 110mfd and in standard working d-c voltages of 1, 3, 6, 10, 12, and 15v. Sizes range from 3/16" diam x 1/2", to 3/8" diam x 3/4". Their construction lends itself to mechanized assembly on printed wiring boards. Maximum operating temperature is 65°C. Sprague Electric Co., Dept. ED, 347 Marshall St., North Adams, Mass.

CIRCLE 101 ON READER-SERVICE CARD FOR MORE INFORMATION

ELECTRONIC DESIGN • November 1955

Mercury Switch Produces Pulse Action



gi.

p-

Sis

net

ri-

m.

ige

eli-

ow

za-

od.

7e.,

ION

ne-

lu-

tic

wn

s",

ced

ole

are

eiv-

rd-

ur-

life

ons

ngs

rom

eon-

on

era-

347

TION

955

In this pulse switch, establishment of a temporary contact as the mercury flows past the electrodes is simplified by mounting the glass

part within a sturdy cartridge. An instantaneous pulse of many amperes is provided. Metallic contact rods protrude concentrically on both sides of the cartridge, and serve both as conductors of electricity as well as the means by which the switch is supported between uprights. They also make possible simple mechanical rotation of the cartridge.

The pulse switch can be turned, tilted or driven by a motor or other means of rotation, whereby electrical contact is established for one pulse every 180°. The rate of fall of the mercury droplet can be influenced to some extent by tilting the axis of rotation.

The unit has many uses in electro-magnetic counters and other relay-operated devices, flashing aircraft beacons, and as a negative speed-governor. Tensitron, Inc., Dept. ED, Harvard, Mass.

CIRCLE 102 ON READER-SERVICE CARD FOR MORE INFORMATION

Log Count Rate Meter Covers Four Cycles

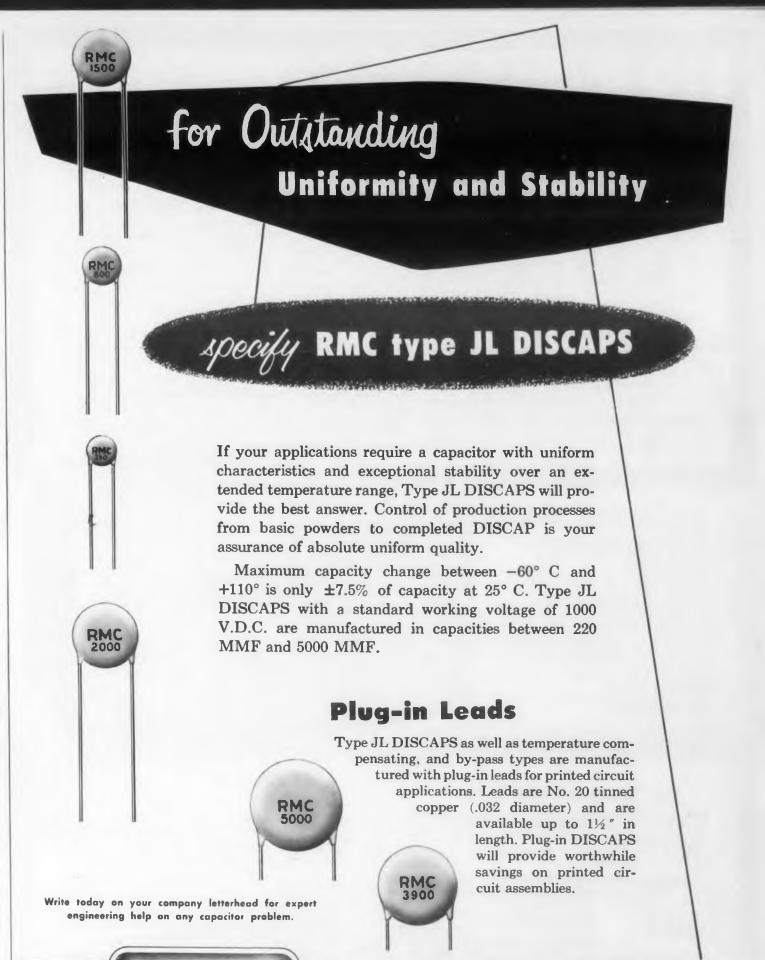


The Model 500 Log Count Rate Meter offers the wide range and reading accuracy of a logarithmic device with the stability and precision of a linear

rate meter. Its principal applications counting, reactor control, continuous sampling, area monitoring, and in other situations where wide range pulse counting is required.

The log function is generated only by R-C elements eliminating the need for tube selection. Accuracy of the unit is $\pm 3\%$ over the entire meter deflection range, with stability ranging from 1% for 1 hour to 8% for 24 hours. For maximum reading accuracy a 1% long scale meter is employed and provision is made for the use of an external recorder. Input sensitivity is 0.25 volts, negative. The standard instrument has a range of 1 to 10,000 counts per minute in four cycles, but the unit can also be supplied with any full range from one to five decades. Operation is from a 117 volt, 60 cycle supply and consumes 100 watts. Devtron Engineering Associates, Dept. ED, 1 Winslow St., Redwood City, Calif.

CIRCLE 103 ON READER-SERVICE CARD FOR MORE INFORMATION ELECTRONIC DESIGN • November 1955





RADIO MATERIALS CORPORATION

GENERAL OFFICE: 3325 N. California Ave., Chicago 18, III.

FACTORIES AT CHICAGO, ILL. AND ATTICA, IND.

Two RMC Plants Devoted Exclusively to Ceramic Capacitors
CIRCLE 104 ON READER-SERVICE CARD FOR MORE INFORMATION

New E-I Frequency Counter has *true* digital in-line read-out!

Here's the answer to your need for an accurate, easy-to-use, events-per-unit-time meter. No other counter has so many convenient features, or is so easy to read. Even the most inexperienced personnel can become proficient in its use in just seconds! Human error and reading ambiguities are virtually eliminated.

Important new features found on no other counter!

Easy-to-read digital in-line read-out—Gives readings in simplest possible form. Eliminates reading errors.

Constant reading during sampling—Reads out instantly at end of sampling. No lost readings. No hold adjustments. No annoying sampling changes or "dead-times."

Decimal coded contacts give simple, direct, print out. No intermediate equipment required. No "dead-time" during print out. Operates all types of printers.

Read-out may be remoted and miniaturized—If space is restricted or if used in console-type equipment, the read-out and controls may be remoted on a standard $1\frac{3}{4}$ " rack panel. $\frac{1}{2}$ " and 1" high numerals are available.

SPECIFICATIONS - MODEL 250

In-Line Events-per-unit-time Meter and Counter.

Display: 5 in-line digits, 1" high numerals. Display held constant during sampling cycle. Accuracy: $\pm\,1$ digit

Frequency Response: 10 cycles to 100 kg

Sensitivity: 0.2 volts rms

Input Impedance: 10 megohms

Time Base: 1 second, crystal controlled. (0.1 and 10 seconds optional)

Controls: Power on-off, sensitivity. re-cycle time, manual time base, manual reset button.

Printer Operation and Remote Read-Out: Optional

Power: 115 volt, 60 cycle Mounting: Rack or bench

Other standard models and Timers, Universal Counter-Timers available.



E-I "CLOSES THE LOOP"

Now, by adding digital, in-line frequency counters to the E-I line of digital instruments, we are able to offer complete system engineering and system solution. Your phone call or letter will start our engineers thinking about *your* problem.

Automatic, single package, precision instrumentation custom engineered to your system requirements

Fundamental Parameters

DC AC Ω

E-I Instruments

DC Digital Voltmeters AC-DC Digital Voltmeters Digital Ohmmeter AC-DC- \Omega Digital testers Digital Frequency counters X-Y Recorders

Automatically gives digitized data In both visual and printed form Your E-I representative has complete information on all models and how they can be applied to your counting problems. Contact him today.

ELECTRO INSTRUMENTS

NC.

3794 Rosecrans Street, San Diego 10, California

CIRCLE 105 ON READER-SERVICE CARD FOR MORE INFORMATION

Bridge Balance Connects Pickups and Recorders



This four-channel bridge balance, the Type 8-110, is designed to provide a control link between resistive-bridge transducers and recording or indicating devices such as direct-writing or photographic oscillographs, chart recorders, analog-to-digital conversion systems, and ordinary meters. It is for use in direct recording of the output of a wide variety of pickups without the use of amplifiers.

The unit can be "stacked" with this firm's 5-117 Recording Oscillograph, or with other 8-110 units. Up to four 120 ohm to 350 ohm strain-gage bridges or strain-gage-type pickups may be connected to the instrument. Voltage across each bridge can be adjusted individually and continuously from the level of the supply voltage, 20.0v d-c max, down to 0v. Consolidated Engineering Corp., Dept. ED, 300 N. Sierra Medre Villa, Pasadena, Calif.

CIRCLE 106 ON READER-SERVICE CARD FOR MORE INFORMATION

Power Supply Miniature Tubeless Unit



A miniature, encapsulated power supply that contains no vacuum tubes and is capable of withstanding the most stringent military environmental specifications, the Model CP is only

 $2-5/8" \times 3-1/16" \times 4-1/4"$ long. Originally designed for this firm's line of miniature vacuum tube voltmeters, it is finding use with packages of one to three-stage tube circuits.

The supply operates from a 115v, 60cy or 400cy line, and provides two unregulated outputs: 150v d-c at 6ma as a plate supply, and 6.3v a-c (centertapped) at 0.6amp as a filament supply. Ripple is kept below 1mv at 400cy, and 5mv at 60cy. The case is completely isolated from all the circuit terminals. Trio Laboratories, Inc., Dept. ED, 3293 Seaford Ave.. Wantagh, L. I., N. Y.

CIRCLE 107 ON READER-SERVICE CARD FOR MORE INFORMATION

ELECTRONIC DESIGN • November 1955



When the gun failed, they used a tablespoon

HE LEARNED acting the hard way, barnstorming frontier towns by barge and stagecoach.

el

d-

st

he

ed

to

cy

0v

is

ON

Once a Texan even suggested the troupe tour through Indian country, carrying their stage weapons for protection. Joe Jefferson declined. He said he shivered when he imagined himself facing a hostile Indian and armed only with a stage pistol whose tendency to misfire had several times "compelled our heavy villain to commit suicide with a tablespoon."

By the 1860's, Jefferson was America's favorite actor. They loved him everywhere for his genius at making people happy. And his sunny outlook still sparkles in the spirit of America. Like Jefferson, Americans still know how to travel a hard road and smile when the going's roughest.

These confident Americans are the real wealth of our nation—the real reason why our country's Savings Bonds rank among the world's finest investments.

That's why, to save for your goals in life, you cannot find a surer, safer way than United States Savings Bonds. Invest in them regularly and hold onto them!

It's actually easy to save money—when you buy United States Series E Savings Bonds through the automatic Payroll Savings Plan where you work! You just sign an application at your pay office; after that your saving is done for you. And the Bonds you receive will pay you interest at the rate of 3% per year, compounded semiannually, for as long as 19 years and 8 months! Sign up today!

Safe as America—U.S. Savings Bonds

The U.S. Government does not pay for this advertisement. It is donated by this publication in cooperation with the Advertising Council and the Magazine



D-C Servo Motor

For Aircraft Applications



The miniature d-c servo motor 5BBY13DJ7 is capable of withstanding a high potential of 1500v and of responding to field currents of 0.0075amp. Suited for aircraft applications on blowers, actuators, tuners, and similar devices, the motor will operate equally well at sea level or at 50,000' and within temperature limits of -65° to 165°F. It is also used as a

prime mover in gun direction computer systems, electronic devices, and can be modified for other aircraft and missile applications.

Weighing less than 8 oz, the motor may be wound as a straight shunt machine when required. It is reversed by a small, dpdt relay. The motor draws maximum armature current of 0.8amp from a 28v line. It is rated 0.002hp at 6500rpm, and can be geared to speeds as low as 130rpm. General Electric Co., Specialty Component Motor Dept. ED, Schenectady 5, N. Y.

CIRCLE 109 ON READER-SERVICE CARD FOR MORE INFORMATION

Limit Switch Can Control Two Circuits



The 1LS1 is a smallsize, heavy-duty limit switch designed for control of two independent circuits. It features sealed construction and high electrical capacity, plus adjustability.

The switch has a roller-arm actuator which can be fieldadjusted through 360°

with positive locking in any position. Actuation can be clockwise, counter-clockwise, or in both directions. The actuator head may be removed in the field and faced at any of four positions at 90° angles. Contact arrangement is two-circuit, double break.

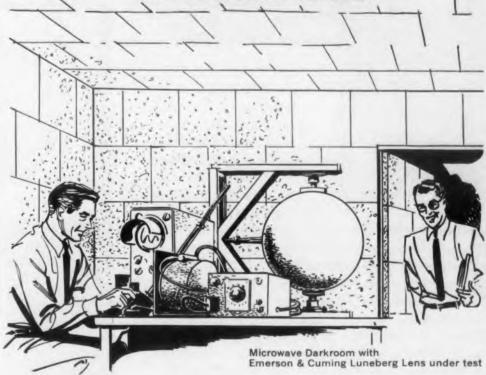
Electrical rating of the unit is 10amp at 120v, 240v, or 480v a-c; pilot duty rating is 0.2amp at 115v d-c, 0.1amp at 230v d-c, and 0.04amp at 550v d-c. Operating force is 3 lb max, full overtravel force is 6 lb max, and release force is 1/2 lb min. Pretravel is 20° max, differential travel is 12° max, overtravel is 30° min. Micro Switch, Dept. ED, Freeport, Ill.

CIRCLE 110 ON READER-SERVICE CARD FOR MORE INFORMATION

Eccosorb CH

Microwave Absorber

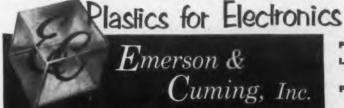
for Darkrooms



Eccosorb CH is a series of broadband absorbers reflecting less than 2% of the energy incident upon its surface. It is composed of enmeshed, rubberized fibers and made in sheets 2 feet by 2 feet in various thicknesses. Eccosorb CH is light weight and flexible. It is easily mounted and its natural, white surface color gives good light reflection.

Free Space Rooms are easily and economically built for indoor antenna measurements. Reflections are eliminated for all practical purposes. You can build your own microwave dark room or we offer you a complete Free Space Room ready to use. Emerson & Cuming engineers design and build special types for unusual conditions. Send us your specifications.

Another absorber, ECCOSORB HF comes in rods, sheets or molded shapes in several volume resistivities for waveguide terminations and similar uses. If you have a problem write for information on . . .



Sales Representatives

869 WASHINGTON STREET, CANTON, MASS

KANSAS CITY ENGINEERING SERVICES COMPANY 4550 Main Street, Kansas City 11, Mo. Jefferson 7765

ENGINEERING SERVICES COMPANY 6635 Delmar Blvd., St. Louis 5, Mo. VO 3-3661 ROBERT G. SIFF & ASSOCIATES
11 W. Monument Bldg., Dayton 2, Ohio
Hemlock 1254
WASHINGTON. D. C.

TED BRITT 1500 Mass. Ave., Washington 5, D. C. Columbia 5-2694

NEW YORK

M. RAYMOND KALLMAN
P. O. Box 104, Roslyn, L. I., New York — Roslyn 3-6511

PLASTIC FOAMS

LAMINATING AND
IMPREGNATING RESINS
PLASTIC-FIBER GLASS
LAMINATES

HIGH DIELECTRIC
CONSTANT PLASTICS
METALIZED PLASTICS
ELECTRONIC

EMBEDMENTS CASTING RESINS

LOW LOSS ROD AND SHEET STOCK

MICROWAVE ABSORBERS

CIRCLE 111 ON READER-SERVICE CARD FOR MORE INFORMATION

Power Supply Test Set

Has Load Modulator and Recorder



This Power Supply Test Set includes the Model 901 Power Supply Regulation Analyzer, the Model 910 Power Supply Variable Load, the Model 920 Line Voltage Adjuster, and a recording potentiometer. These units are available separately.

The regulation analyzer measures applied d-c voltage, percentage change, and rms ripple on the applied d-c voltage of regulated and unregulated power

sources. The voltage test range is 1.018v to 1112v. Three ranges are provided for measuring percent regulation from 0.002% to 10%. Eleven ranges for measuring rms ripple are provided.

The variable load consists of an electronic load and a resistor load, covering 0-600v, 0-600ma. Provision is made for automatically modulating either the resistor load or the electronic load 10sec on and 10sec off. The line voltage adjuster provides for adjusting the line voltage for any fixed input voltage in the range 95v to 135v. The recording potentiometer is included for measuring regulation and stability characteristics. Kepco Laboratories, Dept. ED, 131-38 Sanford Ave., Flushing 55, N. Y.

CIRCLE 86 ON READER-SERVICE CARD FOR MORE INFORMATION

Transformer Unit A Portable Lab Supply



With three-phase 230-250v 60ey input, this portable laboratory power supply transformer unit has two output ranges: 211-640v 31-amp, in 10v steps, and 100-295v 66amp, in 4v steps. Adjustment is by eight fine steps and eight coarse steps with overlap. Taps are changed on three phases simultaneously. It is de-

signed for continuous duty at the rated output, and includes a heavy-duty 115v cooling fan. Parallel 100amp capacity output jacks are provided. The case measures 13-3/4" x 29" x 42" high. The Strong Electric Corp., Dept. ED, 140 City Park Ave., Toledo 2, Ohio.

CIRCLE 87 ON READER-SERVICE CARD FOR MORE INFORMATION

NOW PHELPS DODGE SODEREZE CONTRACTOR SUITABLE FOR ALL



First for Lasting Quality—from Mine to Market!

Reg. U. S. Pat. Off.

GIVES HIGH "Q"... CLASS "A" APPLICATIONS!

- * New materials assure high "Q".
- * All essential properties equal or superior to existing film wires.
- * Positive uniform soldering. No stripping or cleaning necessary.



Phelps Dodge Sodereze represents a new advance in ready-to-solder magnet wire. It's a typical Phelps Dodge development designed to keep pace with industry's growing need for wires that handle easily, reduce over-all cost and satisfy a variety of operating conditions.

Phelps Dodge Sodereze offers a unique combination of improved chemical and mechanical properties with the advantage of high "Q". The versatility of Phelps Dodge Sodereze not only permits its use wherever solderable wires have been proven practical but suggests new applications, particularly in the finer sizes, to replace conventional wires.

Any time magnet wire is your problem, consult Phelps
Dodge for the quickest, easiest answer!



PHELPS DODGE COPPER PRODUCTS CORPORATION

INCA MANUFACTURING DIVISION

FORT WAYNE, INDIANA

CIRCLE 88 ON READER-SERVICE CARD FOR MORE INFORMATION

Trigger Generator An All-Magnetic Unit



The 414-A, an all-magnetic trigger generator, is engineered to trigger hydrogen thyratrons by using saturable reactors instead of electronic tubes. It is a capaci-

tor-type pulser in which electrical energy is stored through a-c resonant charging, although it operates at a much lower power level. Rapid discharge of the capacitor through the reactors releases pulse powers. Acting as static magnetic switches, the reactors are similar in construction and appearance to transformers. The unit, which replaces approximately four electron tubes, has various applications in commercial radar and laboratory testing, as well as in digital and other computers.

Because it is a line-type pulser using a-c rather than d-c power, its pulse repetition rate is that of the line frequency. Input is $12.5v \pm 10\%$ 400cy. Output is 200v peak min, 275v peak max, into 500 ohms resistive load. Pulse rise time is 1μ sec, 20% to 80% amplitude. Pulse width is 4μ sec at 50% amplitude. The simple circuitry is hermetically sealed in a can 1-7/8" x 1-13/16" x 3". Weight is 14 oz. Magnetic Research Corp., Dept. ED, 200-202 Center St., El Segundo, Calif.

CIRCLE 89 ON READER-SERVICE CARD FOR MORE INFORMATION

Deflection Yoke Controls Spot in CR Tube



This deflection yoke is designed for accurate control of the spot position in a cathode ray tube intended for radar application. It has a linearity accuracy in the azimuth direction of better than 1/4%.

Linearity in the range direction is better than 1/2".

In the yoke, orthogonality, or the angle between azimuth and range directions, is held to an accuracy of 1/10°. A cylindrical iron core surrounds the windings for shielding purposes. The entire assembly is pressed into a phenolic cylinder, then completely impregnated and sealed to prevent entrance of moisture. Dimensions are 1-1/2"ID, 3-1/8"OD, and 3-3/4" long. Windings can be made to suit practically any specified requirement. Standard Coil Products Co., Inc., Dept. ED, 2085 N. Hawthorne Ave., Melrose Park, Ill.

CIRCLE 90 ON READER-SERVICE CARD FOR MORE INFORMATION



Kearfott Servo Motor-Generators are characterized by low rotor inertia, low time constants and high stall torque. Motor-Generator combinations provide ½ to 3.1 volts per 1000 R.P.M. with an extremely linear output over a speed range of 0-3600 R.P.M. and useful output up to 10,000 R.P.M.

TYPE	MOTOR		GENERATOR	
	STALL TORQUE	NO LOAD SPEED	OUTPUT FUND. NULL	LINEARITY
SIZE 10	.35 OZ. IN.	6000	21/1	.5%
SIZE 10	.30 OZ. IN.	8500	23/1	.5%
SIZE 11	.63 OZ. IN.	5900	25/1	.5%
SIZE 15	1.5 OZ. IN.	5000	25/1	.5%
SIZE 18	2.4 OZ. IN.	5000	25/1	.5%
SIZE 18	3.0 OZ. IN.	9600	23/1	.5%
RATE				
SIZE 15	.45 OZ. IN.	10,500	170/1	.5%
SIZE 15	1.5 OZ. IN.	4700	350/1	.2%
SIZE 18	2.4 OZ. IN.	4700	350/1	.2%
SIZE 18	3.0 OZ. IN.	8400	350/1	.2%
*INTEGRATOR				
SIZE 15	.70 OZ. IN.	6300	400/1	.1%
SIZE 15	1.25 OZ. IN.	4500	400/1	.1%
SIZE 18	1.35 OZ. IN.	7200	400/1	.1%
SIZE 18	2.4 OZ. IN.	5200	333/1	.05%
SIZE 18	3.0 OZ. IN.	8000	333/1	.05%

Send for Bulletin describing Servo Motor-Generators of interest to you.

ENGINEERS

Many opportunities in the field of Precision components are open. Write for details today.



A SUBSIDIARY OF GENERAL PRECISION EQUIPMENT CORPORATION

KEARFOTT COMPANY, INC., LITTLE FALLS, N. J.

Sales and Engineering Offices: 1378 Main Avenue, Clifton, N. J.
Midwest Office: 188 W. Randolph Street, Chicago, Ill. South Central Office: 6115 Denton Drive, Dallas, Texas West Coast Office: 253 N. Vinedo Avenue, Pasadena, Calif.

Capacitive Probe Rated 60ky Peak



Model JP-325 High Voltage Probe utilizes a vacuum capacitor voltage divider rated at 60-kv peak. The output of the divider is padded with a ceramic capacitor and is fed into three feet of RG-58 A/U cable so that the overall division ratio is 325:1. The input resistance is above 1012 ohms, and the input capacitance is 4mmfd.

Internal resonances are above 200Mc so that the high frequency response is limited by that of

the meter or oscilloscope with which this probe is used. The low frequency response is determined by the input shunt resistance of the measuring instrument. With 10 megohms shunt resistance, the probe will be linear at frequencies down to 60cy. If it is possible to operate directly into the vertical deflection plates of an oscilloscope so that the shunt resistance is above 100 megohms, then the probe frequency response is flat down to 5cy. With this probe it is therefore possible to calibrate an oscilloscope at low frequencies and subsequently use it at frequencies up to 50Mc or with pulses as short as 1µsec without the necessity of recalibration. Jennings Radio Mfg. Corp., Dept. ED, P. O. Box 1278, San Jose, Calif.

CIRCLE 120 ON READER-SERVICE CARD FOR MORE INFORMATION

Wide-Band Amplifier With Gains of 10 and 100

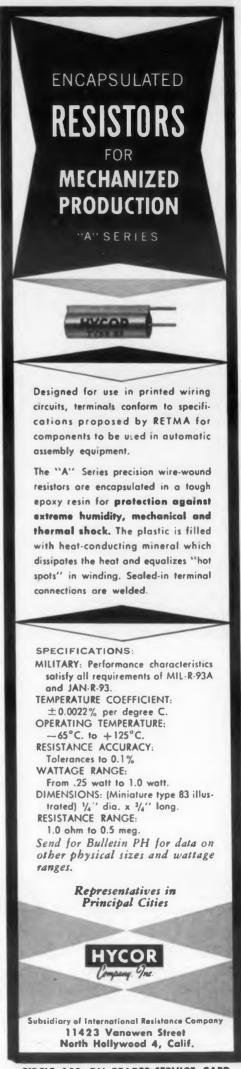


The Model 854A Amplifier provides a choice of two fixed voltage gains, 10 and 100, over the frequency range of 10cy to 1Mc. It is useable to higher frequencies with some slight sacrifice in uniformity of response (±1db, 5cy to 2Mc at a gain of 100).

The circuit used introduces distortion of less

than 1% when operating into recommended loads. Equivalent input noise is $20\mu v$ with gains of 100, and $80\mu v$ with gain of 10. Output voltage is a maximum of 10v into a minimum load of 3000 ohms. The input impedance is 1 megohm shunted by approximately 15mmfd. The unit is also available in standard relay rack mounting $(3-1/2'' \times 19'')$. Shasta Div., Beckman Instruments, Inc., Dept. ED, P. O. Box 296, Station A, Richmond, Calif.

CIRCLE 121 ON READER-SERVICE CARD FOR MORE INFORMATION



ir

tŀ

tr

0

re

tl

p

Ч

CIRCLE 122 ON READER-SERVICE CARD

Fluid Epoxy Resin Has 8 Day Pot Life

Epocast 13 is a new fluid epoxy resin mixed with an appropriate amount of hardener and will have a pot life of eight days, making it particularly useful to assembly operations where numerous pours are to be made. No amine hardeners are employed and the material is relatively toxic-free. Curing temperatures are 200 to 250°F. This economical casting resin is useful for potting and encapsulation of electrical components. It is available in kit quantities, allowing for an easy volumetric resinhardener mix. Furane Plastics Inc.. Dept. ED, 4516 Brazil St., Los Angeles 39, Calif.

CIRCLE 123 ON READER-SERVICE CARD

Mylar-Dielectric Capacitors Extra-Rugged Types

In the form of metal-cased, glass-sealed, hermetically sealed tubulars, these capacitors utilize Mylar dielectric. Over a million capacitor hours of life test have been analyzed before release of this line. Sizes chosen are the minimum consistent for high dependability and long service life at maximum rated conditions. High insulation resistance, low dielectric absorption, and satisfactory operation at temperatures up to 150°C are included with small size. Aerovox Corp., Dept. ED, New Bedford, Mass.

CIRCLE 124 ON READER-SERVICE CARD

Environmental Test Unit Has Temperature-Humidity Control

This environmental test equipment has control from -80 to $200^{\circ}F$ and 20-90% relative humidity. Accuracy of control was held to $\pm 1\text{-}1/2\%$. The control system followed a predetermined cycling time. The cabinet has 6 openings or ports for easy insertion of cable, etc.; electrical terminals are provided inside a specially designed rack for pressure and tensile testing. Webber Mfg. Co., Inc., Dept. ED, 2740 Madison Ave., Indianapolis, Ind.

CIRCLE 125 ON READER-SERVICE CARD

755

CIRCLE 126 ON READER-SERVICE CARD >



Shown here are a few examples of the Franklin C. Wolfe Company's "O-Seal" family of static sealing designs. Whatever your static sealing problem you can depend upon these seals for safer, surer, effective sealing. In fact, we maintain a free design and consultation service to help engineers "Seal the whole assembly at the design stage." This service is used by some of America's greatest industrial firms and designers. Perhaps it can be of service to you, too. Why not ask us about it? Our nation-wide group of field representatives is read to serve you.

Gask-O-Seal, Riv-O-Seal, Lock-O-Seal, Balt-O-Seal, Valv-O-Seal, Stat-O-Seal, Termin-O-Seal, Bant-O-Seal, are copyrighted names by the Franklin C. Volfe Company describing products manufactured under pater numbers 2,396,005, 2,666,805 and other pate its pending.



FRANKLIN C. WOLFE CO., INC.

3644 Eastham Dr. Culver City, Calif.

"Sealing Design Specialist"

new sealing design



This seal is designed for electrical connectors, where land area has been widened sufficiently to provide seal area. Based on the "O-Seal" philosophy of sealing it assures the safest, surest seal for this type of plug and is now available in several standard sizes. Your interest is Invited.





these INDUSTRIAL JOBBERS offer A COMPLETE LINE of PYRAMID capacitors

and rectifiers

In your design development and your pilot production even minutes can be important. For your convenience the jobbers listed at the right carry in stock a complete assortment in adequate quantities of Pyramid's line of highest quality electrolytic and paper capacitors, both commercial and MIL-C-25B types, metallized

of Kool-sel selenium rectifiers, the first new design in over 20 years.

PYRAMID ELECTRIC C

1445 Hudson Boulevard, North Bergen, New Jersey

Allied Radio Corporation

100 North Western Avenue, Chicago, Illinois

Arrow Electronics, Inc.

65 Cortlandt Street, New York 7, New York

Art Electronic Supply Co.

145 South Park Street, Tucson, Arizona

Burstein-Applebee

1012-14 McGee Street, Kansas City 6, Missouri

California Electronic Supply, Inc.

11801 W. Pico Boulevard, West Los Angeles 64, Calif.

Capitol Radio Wholesalers, Inc.

2120 Fourteenth Street, N.W., Washington, D. C.

Cramer Electronics, Inc.

811 Baylston Street, Boston 16, Massachusetts

Dalton-Hege Radio Supply Co. 924 W. Fourth Street, Winston-Salem, North Carolina

Dean's Electronics

969 American Avenue, long Beach, California

Durrell Distributors 222 Mystic Avenue, Medford, Massachusetts

East Coast Radio & Television

1900 N. W. Miami Court, Miami 36, Florida

Electronics Conter, Inc.

211 West 19th Street, New York, New York

Electronic Equipment Distributors

1228 Second Avenue, San Diego, California

Federated Purchaser, Inc.

66 Day Street, New York, New York

Horbach & Radoman, Inc. 1204 Arch Street, Philadelphia 7, Pennsylvanj

Hughes-Peters, Inc.

111 East Long Street, Columbus, Ohio

Interstate Electronica Co.

227 Fulton Street, New York, Ne

Kann-Ellert Electronics, Inc.

South Howard Street, Baltimore, Ma

Kierul Electronics, Inc.
820 West Clympic Boulevard, Los Angeles, California

Lukko Sales Corp. 5024 West Irving Park Rood, Chicago, Illinois

Milgray Electronics, Inc.
120 Liberty Street, New York, New York

Milo Radio & Electronics 200 Greenwich Street, New York, New York

Liewark Electric Co. 233 West Madison Street, Chicago, Illinois

Niles Rudio & Phonograph Co.

1254 Arapahaa Street, Denver, Colorado

Olive Electronian Supply Corp.

6711 Olive Boulevard, University City 5, Missouri

Peerless Radio Distrib

92-32 Merrick Road, Jamaica 33 New York

Fred P. Purcell Company

1221-27 N. Washington Ave., Scranton, Pessylvania

Radio & Electronic Parts Corp. 3235 Prospect Avenue, Cleveland, Ohio

Radio Specialties Company 1946-56 South Figueroa Street, Los Angeles, California

Srepco, Inc.

314 Leo Street, Dayton, Ohio

Standard Electronic Sales Corp.

1505 Main Street, Buffalo 9, New York

Albert Steinberg & Co.

2520 North Broad Street, Philadelphia, Pennsylvania

Sterling Radio Products Co.

1616 McKinney Avenue, Houston I, Texas

Walder Radio & Appliance Co. 1809 North Second Avenue, Miami 32, Florida

Varnish for Printed Circuits **Resilient Coating Is Good Seal**

pl

th

si

st

in

p

80

li

fi

O:

S

n

SI

Т

iı

C

f

A new varnish designed especially as a protective insulating coating for modular assemblies, printed circuits, and printed circuit components is far more flexible than conventional coatings. The No. 642 Printed Circuits Varnish can be baked or air-dried 10 a tough, resilient coating that completely seals the laminate and component leads against arc-producing moisture. A 2-1/2 mil coating of this water-white varnish withstands 1250v after 72hrs exposure at 100% relative humidity. This highly arc-resistant varnish will not support tracking nor will it char. It is completely free from aging characteristics or discoloring and may be readily thinned with Xylol or its equivalent. The Insl-X Sales Co., Dept. ED, 26 Rittenhouse Place, Ardmore, Pa.

CIRCLE 127 ON READER-SERVICE CARD

Airborne Inverter Light Weight, High Output

The 41 lb aircraft inverter, Model, SE-24-1, is rated at 2250v at 35,000' (44°C). The inverter has electronieally controlled carbon piles which regulate power for shunt and exciter fields and both voltage and frequency modulation are low. The output power is ideal for sensitive servo systems. The unit measures 13-1/4" long by 9-1/4" high by 7-1/8" wide. Leland Electric Co., Dept. ED, 1501 Webster St., Dayton 1. Ohio.

CIRCLE 128 ON READER-SERVICE CARD

Battery Megohmmeter Has 500v Test Voltage

Model 2030 Portable Megohmmeter measures leakage resistance from 5 megohms to 10,000,000 megohms in 5 ranges with an accuracy of $\pm 3\%$ A regulated 500v supply is incorperated in the instrument for supplying test potential. The instrument is en tirely self-contained, safe, and rapid to use. Freed Transformer Co., Dept ED, 1715 Weirfield St., Brooklyn 27 N. Y.

CIRCLE 129 ON READER-SERVICE CARD

← CIRCLE 130 ON READER-SERVICE CARD

Cast Plastic Sheets Have Low Dielectric Constant

1

ally

iits,

far

oatuits

1 10

po-

eing

tive

tant

ing,

free

with

sl-X

D

odel ,000'

hich

citer ency

tput

SVS-

long

eland

bster

neter

om 5

+3%

orpe

lying

is en

Dept

n 27

The unique casting process employed by this company differs from the more common processes (extrusion, injection, compression) in that it starts out with a liquid monomer instead of with solid plastic molding powders. The basic raw material is actually poured into the mold as a liquid. This technique results in a finished product of superior mechanical, optical, and fabricating properties.

At the present time, cast plastic sheet material is available in thicknesses from 0.040 to 1" and in the following materials: CR-39, a thermosetting cast resin; acrylic; polystyrene; and Polycast 1, 2, 3, and 4. These latter types have various crazing and abrasive qualities and Polycast 4 is an ultra high frequency material for use in electronics. It has low dielectric constant and power factor. Polycast Corp., Dept. ED, 69 Southfield Ave., Stamford, Conn.


CIRCLE 131 ON READER-SERVICE CARD

Telemetering Transmitter For High-Power Data Transmission

This XT-1 telemeter transmitter is basically a crystal controlled, phase modulated transmitter that accepts low level modulating signals between 900cy and 100,000cy and provides wide-band, frequency modulated output with less than 1% distortion. Particularly economical for use where large channel capacity is required, the XT-1 telemetering transmitter makes available a channel capacity greater than most non-crystal controlled telemetering transmitters. It has a power output of more than 8-1/2w over the band from 215 to 235Mc. The unit weighs only 60 oz and occupies only 144 cu in, and withstands the vibration and temperature encountered in aircraft and missile applications. West Coast Electronics Co., Dept. ED, 5873 W. Jefferson Blvd., Los Angeles 16, Calif.

CIRCLE 132 ON READER-SERVICE CARD

CIRCLE 133 ON READER-SERVICE CARD ➤ |
ELECTRONIC DESIGN • November 1955



G-E aircraft motor specialists help solve drive problem on new Collins automatic pilot

E. H. Fritze, Controls Engineer, Collins Radio Co. (pictured above) says: "In the development of a new automatic pilot system, we were faced with an electric-drive problem. When two other suppliers failed to meet our requirements, we called in General Electric.

"In conferences between our engineers and G-E aircraft-motor specialists brought in by our local G-E Sales Engineer, we arrived at a solution to our problem. Sample motors were delivered in three weeks, saving us considerable engineering time and expense. We find service like this very valuable," Mr. Fritze concludes.

EXTENSIVE TESTING BACKS SERVICE

When G.E. develops a new aircraft or armament motor, extensive environmental testing facilities are

called into play. For example, the G-E motor for Collins was subjected to, and passed an insulation test, vibration test, shock test, and an accelerated life test. Such testing assures conformance with your most exacting requirements.

G-E SERVICE FOR YOUR DEVELOPMENT

If you have a development that calls for an aircraft or armament motor, the same fast, effective service provided the Collins Radio Company can be yours from General Electric. Just contact your local G-E Apparatus Sales Office early in your planning. Or write giving full details to Section 704-57, General Electric Company, Schenectady, N. Y.

Progress Is Our Most Important Product

GENERAL ELECTRIC





SWITCH SUCCESS "SECRET" No. 1

Hetherington Aviation and Industrial Products

High quality pushbutton and snapaction switches in the 15-50 ampere range

Special switch box assemblies

Aircraft control stick grip assemblies

Indicator lights

Switch-Indicator light combinations

Trim tab control switches

Auto pilot, tank
tettison, canopy
release, seat
ejector or seat
positioning
switches

Bomb or rocket firing mechanisms

Microphone circuit switches

Audible signal silencers

Limit switches . . . and many others

This little beryllium device is the heart of Hetherington

push-button and snap-action aircraft-type switches. Its unique, patented design and sturdy construction assure faster, more positive switching action in less space with less weight—and with a life cycle exceeding military requirements. It is a No. 1 "secret" of Hetherington's success in matching or surpassing exacting specifications—military or civilian—for switch dependability in the 15 to 50 ampere field.

HETHERINGTON, INC., Sharon Hill, Pa.

(West Coast Division: El Segundo, California)

HETHERINGTON Switches

CIRCLE 135 ON READER-SERVICE CARD FOR MORE INFORMATION

Power Supplies Have Zero Recovery Time



A group of highcurrent regulated supplies announced by this firm exhibits the unusual characteristic of zero recovery time from a

line or load transient. Designed around a fast-response thyratron rectifier, a "stiff" filter, and a large output storage capacitance, these units have been successfully used in computers, telemetering systems, and aircraft-control applications in which the power supply must be extremely steady.

In the "Zero-Lag" system, the voltage never leaves the regulated region. Standard regulation is 0.5% against static line changes of 20%, static load changes of 100%, dynamic line changes of 10%, and dynamic load changes of 25%. Standard ripple is less than 0.1%. There is no practical limit to size, although the system is most economical in the region from 4-160v, and 4-100amp.

There are 30 stock models, illustrated is Model Z-33, 16-40v, 0-30amp, 0.5% regulation, 0.1% ripple. NJE Corp., Dept. ED, 345 Carnegie Ave., Kenilworth, N. J.

CIRCLE 136 ON READER-SERVICE CARD FOR MORE INFORMATION

Crystal Accelerometer For 10-30,000cy Range



The M-191 accelerometer is a low-cost, lightweight, stable, linear accelerometer which employs an ADP crystal in its construction and is designed for use over the frequency range of 10cy to

30,000cy. The dynamic range is 0.001g to 1000g. This unit is 5/8" diam x 1-5/16" high, weighs 1 oz, and mounts through a tapped hole in the base. An 18" length of special low-noise, coaxial, flexible cable equipped with "Microdot" connectors is supplied.

The accelerometer is sensitive only to the vector component of the vibration lying along its axis. Its sensitivity per unit acceleration (g) is independent of frequency over the entire operating frequency range. It is effectively equivalent to a primary standard, uniformity being such that all units may be interchanged without individual calibration. Massa Laboratories, Inc., Dept. ED, 5 Fottler Rd., Hingham, Mass.

CIRCLE 137 ON READER-SERVICE CARD FOR MORE INFORMATION

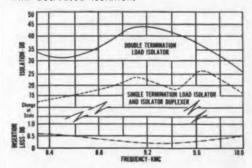
HIGH POWER FERRITE

CIRCULATOR



The Canoga ferrite Circulator is a four port non-reciprocal hybrid junction, which, when used for stabilizing the operation of high power magnetrons, is connected as a Double Termination Load Isolator.

The Circulator may also be used as a combination isolator-duplexer. In this application, it replaces the dual T-R duplexer assembly commonly used in broadband systems. A simplified model uses a single termination, with decreased isolation.



LOAD ISOLATOR SPECIFICATIONS

Frequency		8300-9800 mc
Isolation .		30 db min.
Insertion L	oss	Less than 0.6 db
Input VSW	/R, with 2:1	load VSWR

Less than 1.25:1 over the band Power Handling Ability:

Average Power300 watts
Peak Power
CoolingNone required
Length of Unit8.5 inches
Weight2 pounds
Magnetic Field SupplyPermanent magnet
Input & Output

Flanges UG-51/U, UG-52A/U or UG-39/U, UG-40A/U

Write For Complete Details and Applications

CANOGA CORPORATION



Radar Systems, Receivers, Test Equipment Antennas, Waveguide Components

5953 SEPULVEDA BLVD. VAN NUYS, CALIFORNIA

CIRCLE 138 ON READER-SERVICE CARD

ELECTRONIC DESIGN • November 1955

Pulse Amplifier Variety of Output Impedances



port hen

nigh

ion,

tion.

NS

D mc

valts KW

pired

ches

unds

gnet

'U or

IA/U

ons

ment

L

RD

1955

Pulses at high power levels, with many different characteristics of duration, duty ratio, and impedance level, can be produced by the Type

1219-A Unit Pulse Amplifier. Although designed primarily as a companion instrument for the Type 1217-A Unit Pulser, the amplifier can be driven by any available source of either positive or negative pulses to produce pulses of current with magnitudes ranging from 600ma to 200ma, depending upon dutyratio. This pulse of current can drive internal loads to give either positive or negative voltage pulses, or can be used to drive a load external to the instrument.

The internal load resistors, extending from 50 ohms to 570 ohms, are chosen to terminate a wide variety of transmission lines in their characteristic impedances. The open-circuit output pulse voltage is between 10v and 250v, depending upon the impedance and the available current. The maximum pulse duration is dependent only on the tolerable ramp-off. For a 10% drop the pulse duration is $10,000\mu$ sec for positive pulses and 4000μ sec for negative pulses. The amplifier is only 10-1/2'' wide and weighs 8-1/2 lb. General Radio Co., Dept. ED, 275 Massachusetts Ave., Cambridge 39, Mass.

CIRCLE 77 ON READER-SERVICE CARD FOR MORE INFORMATION

DPDT Relay Weighs Only 1 oz



This sensitive subminiature dpdt relay is for jet aircraft, guided missiles, and other airborne applications. It is hermetically sealed and dry nitrogen filled,

is only 0.656" diam x 1.500" long, and weighs only 1 oz.

The relay is available in contact ratings to 5amp resistive (10amp special) at 28v d-c or 115v a-c. It is manufactured in accordance with MIL-R-5757B and satisfies test requirements of MIL-R-6106A. It functions over an ambient of -65° to $+125^{\circ}$ C.

The unit will withstand vibration of 10g minimum at 10-500cy and withstand 50g minimum shock. Life at rated load is 100,000 operations (minimum). Electro-Mechanical Specialties, Inc., Dept. ED, 6819 Melrose Ave., Los Angeles 38, Calif.

CIRCLE 78 ON READER-SERVICE CARD FOR MORE INFORMATION ELECTRONIC DESIGN • November 1955

Save!

with

Magnetic Focusing of Picture Tubes

...a typical
STACKPOLE
Ceramagnet use



Stackpole Ceramagnet rings used as the "heart" of magnetic picfure tube focusing units in television sets, spell these advantages:

● Lower material costs by comparison with electrostatic focusing. (Material savings alone run from 50c to \$1 in actual instances.)



- Faster, easier, more accurate factory focusing of sets.
- Lower incoming inspection costs because of consistently high quality of magnetic tubes.
- Superior, stable focusing over entire face of large tubes.
- Magnetic focusing readily adapted to use of increased second anode voltages. Less affected by voltage changes.
- Longer tube life.
- Easy service adjustment when tube replacement becomes necessary.

Photo shows unique magnetic focusing unit made by Glaser-Steers Corporation, Belleville, N. J. It uses a single Stackpole Ceramagnet ring 3 1/8" in diameter x 1/2" thick.

CIRCLE 79



Ceramagnet, the unique new Stackpole ceramic magnet, material excels in high resistance, repelling, aging and other essential characteristics. Its cost—well below that of conventional magnetic materials—opens important new engineering horizons wherever positive, highly permanent attracting, repelling or even "cushioning" might be utilized.

Ceramagnet units can be supplied in almost any desired shapes or sizes. Send details of your application for recommendation and samples.

Electronics Components Division

STACKPOLE CARBON COMPANY

St. Marys, Pa.



How expensive are your design ideas?

How accurate are your prototypes?

How quickly can you swing from pilot to production?

Do your design changes run up cost because of prototype "unreliability"? In orders of one or one million, I-S BeCunip springs measure up to one single standard of performance. This allows you to check your design against production tolerances and tests — without the expense of ordering production quantities. Our "Short-Run" department was set up expressly to handle pilot runs and small production requirements as regular output — instead of treating them as costly "special orders".

I-S Short-Run = Same High Performance - Lower Cost



Two Other Important Advantages

- (1) Our ability to produce a better spring faster and usually at a lower cost.
- (2) The specialized ability of our engineers to cooperate with your designers in developing your "problem" springs.

Like many other leading manufacturers, you will find that these I-S facilities can make significant improvements in your manufacturing processes and in your product. And they most likely will save you money! One thing is certain . . . it costs nothing to compare — it may cost considerable, not to!

The design stage normally poses the basic problems of time and unit costs—plus the uncertainties of performance. By utilizing I-S engineering research and advanced spring-making techniques, you save in testing time and development—as well as in elimination of regular production waste. In addition, you are ready to go into million-plus production, without time-consuming engineering usually involved in the transition from bench-made prototypes to full line production.

For more information on BeCu^{mp} Springs, write today to reserve your copy of our newest catalog—No. 8, for Electronic Components, ask for No. 8-A.

Instrument Specialties co. Inc.

270 BERGEN BOULEVARD, LITTLE FALLS, NEW JERSEY Telephone Little Falls 4-0280

BeCums = Beryllium Copper, Micro-Processed

CIRCLE 142 ON READER-SERVICE CARD FOR MORE INFORMATION

JAN Tube Shield Replacement Cooling and Vibration Protection




This new heat dissipating TR series tube shield, designed for direct replacement of JAN-type shields, enables existing equipment to be converted without extensive modification. When this

shield is used, up to 50% reduction of the bulb temperature reached when tube is enclosed in a standard JAN shield is attained. Tube life, and therefore, reliability is improved.

They are directly interchangeable with the JAN shield and fit standard JAN 7 and 9 pin miniature sockets similar to the TS102P01, TS103P01, etc. Other benefits offered by the new TR shield, in addition to lowering of bulb temperature, vibration dampening and longer tube life, are its light weight, greater amount of shield-to-bulb contact with patented liner design, excellent electrostatic shielding properties, positive-attaching design and moderate price. International Electronic Research Corp., Dept. ED, 177 W. Magnolia Blvd., Burbank, Calif.

CIRCLE 143 ON READER-SERVICE CARD FOR MORE INFORMATION

Corona Detector Can Provide Visual Readings



This detector determines the presence of corona in high-voltage rotating apparatus. It consists of a probe mounted on the end of an insulating pole, a control unit, and cables. It is connected to

a standard oscilloscope for a visual corona reading. The equipment is inexpensive, portable, safe, and easy to use, and it is designed to help prevent damage, shutdown, and material spoilage.

The probe is essentially a small capacitor. When placed near a corona source, the variations in charge result in corresponding variations in the voltage on the electrodes of the probe. These variations are applied to a resonant circuit and cause it to oscillate momentarily. These pulse-type oscillations are then amplified and appear on the oscilloscope as a corona indication. Sunshine Scientific Instrument. Dept. ED, 1810 Grant Ave., Philadelphia 15, Pa.

CIRCLE 144 ON READER-SERVICE CARD FOR MORE INFORMATION

SANDERS Model 2 Phase Comparator



...can be used as a modulator, demodulator or switch

E)

SI

This compact, rugged comparator is hermetically sealed in an inert gas and packaged for mounting in a standard octal socket. Two full-wave bridge rectifiers are used to obtain a high degree of stability and balance.

As phase sensitive comparators, these units can be used to measure the amplitude or phase of an input signal with respect to a reference signal. As demodulators, DC output can be obtained either single-ended or push-pull with respect to ground. Suitable for all military applications.

SPECIFICATIONS

Frequency Response: 0 to 5000 CPS; Max. Reference Voltage: 120V. RMS; Max. Output Voltage: ± 50V. DC; Dynamic Range: 46db; Load: Max. 200K ohms, — Min. 20K ohms; Input Impedance: Approx. 200K ohms with 200K ohms load and 1:1 transformer. Size: 1" dia. x 3"; Weight: 2 ozs.

Write for data sheets to Dept. ED-11



CIRCLE 145 ON READER-SERVICE CARD



Genisco Rate-of-Turn Tables facilitate fast, precise calibration and evaluation of rate gyros

Ball-disc integrator drive provides infinitely variable rates from 0.01° to 1200°/sec.

EXTREMELY ACCURATE... constancy of angular velocity of the turntable is within 0.1%, including wow and drift errors, at any rate.

SMOOTH, CONSTANT ROTATION... unique synchronous motor, designed specially for this application, has large diameter rotor; high polar inertia.

EASY TO OPERATE...single handwheel controls turntable speed. Inexperienced personnel can operate machine after few minutes instruction.

IDEAL FOR LARGE VOLUME TEST PROGRAMS... ruggedness, simple operation, repeatability, and versatile mounting facilities make it the ideal machine for production-line testing.

PRECISE REPEAT POSITIONING... within 0.2% in same rotational direction; 0.5% in opposite direction, under 500° per second.

LOW ELECTRICAL NOISE LEVEL . . . better than -55 dbm per slip ring circuit (zero dbm =1 mw in 600 $\Omega).$

UNUSUALLY RUGGED ... built to take years of continuous use; requires only minimum amount of maintenance.

TABLE CAPACITY ... 100 pounds.

d

ACCESSORIES INCREASE ITS USEFULNESS!

SUB-RANGE ADAPTER...extends low range of Genisco Rate-of-Turn Table to 0.0001° per second.

PRECISION STROBE UNIT...for use in areas where accuracy of line frequency is questionable, or for calibration of gyros with accuracies better than line frequency.

MOUNTING STANDS... available in portable and fixed models.

Send today for complete specifications. Please direct your inquiry to Contracts Manager, Genisco, Incorporated, 2233 Federal Avenue, Los Angeles 64, California.



CIRCLE 146 ON READER-SERVICE CARD

Illumination Device For Shadow-Free Photos




The "Type B Hinelight", through use of a graded circumferential tube light arrangement which places the camera lens inside the light source, reduces shadow in complex electronic and mechanical assemblies to the vanishing point. The feature is particularly important when such things as wired devices

and other subjects of irregular or complex construction are to be photographed.

It is especially valuable in the preparation of engineering reports, government manuals, instruction books, visual training and assembly guides, and patent applications. Any high-quality, back-focusing view camera, Land Polaroid camera, or 35mm equipment may be used with the lighting system. The unit illustrated, with appropriate camera and stand, can be supplied as a complete, ready-to-operate assembly if required. Hinelight Corp., Dept. ED, 2500 John St., Fort Wayne, Ind.

CIRCLE 147 ON READER-SERVICE CARD FOR MORE INFORMATION

Dual Switch Operated by Single Lever



The 6AS13 is a single-actuated dual switch designed for a wide range of control and electronic applications. A low-force, double-pole switch with

the ability to switch two isolated circuits at the same time, it consists of two basic switching units operated by a single roller-lever actuator. Operating point of one switching unit is field adjustable to provide either simultaneous actuation or a definite sequence of operation.

The 6AS13 is available with a variety of lever lengths, either straight or formed levers, with or without a roller. Positions of levers can be varied to left or right. A second spdt switching unit can be added.

Basic switching units are listed by UL at 15amp 125v, 250v, or 460v a-e; 1/2amp 125v d-e; and 1/4amp 250v d-e. Other basic switching units can be used to provide higher electrical capacity for d-c circuitry, or for special circuit applications. Micro Switch, Dept. ED, Freeport, Ill.

CIRCLE 148 ON READER-SERVICE CARD FOR MORE INFORMATION



Prototype Lab Reports assure - -

DEPENDABLE, CUSTOM-BUILT ESC DELAY LINES

Every ESC prototype is accompanied by a Laboratory Report which includes your submitted electrical requirements, photooscillograms, which indicate input and output pulse shape and output rise-time; the test equipment used and our conclusions which evaluate the electrical characteristics of the prototype. There's no margin for error!



CONSULT ESC for the most economical solution to your delay line problem.

Typical of ESC custom-built units is #11-12. Design features and specifications include: Impedance: 100 ohms; Delay: .5 \(\mu\)sec.; Rise Time: .035 \(\mu\)sec.; Attenuation: 0.1 db; Thermal Stability: 0.00005 \(\mu\)sec. per \(\mu\)sec. per degree Centigrade delay change; Spurious: low cross talk in minimum space; Temperature: efficient operation from —55°C to +125°C; Phase Shift: linear; Meets all applicable mil-specs.

WRITE ESC for an informative catalog and complete information.



536 Bergen Boulevard, Palisades Park, New Jersey CIRCLE 149 ON READER-SERVICE CARD FOR MORE INFORMATION

your manufacturing operations include potting, sealing, impregnating, laminating, bonding or tooling . . .

Easy to use EPON RESIN

can give improved mechanical and electrical properties . . . plus faster processing

Because of their excellent mechanical and dielectric properties, Epon resins are important materials in electrical and electronic manufacture. Epon resins combine high strength with low shrinkage on curing and extreme dimensional stability.

For potting, sealing and impregnating, Epon resins permit safe enclosure of delicate components, maintain high insulation resistance under extremes of temperature and humidity, and are resistant to chemicals.

Epon resins laid up with inert fibrous fillers produce laminates that have excellent dielectric properties and can be sheared, punched, drilled and bath soldered.

Solvent-free Epon resin adhesives, curing with contact pressure alone at room temperature, form powerful bonds between glass, metal, wood or plastic.


Because of dimensional stability and impact resistance, Epon resins play the key part in making plastic tools such as forming dies, jigs, patterns, templates and fixtures.

Write for "Epon Resins For Structural Uses." Your letterhead request will bring you a sample for evaluation.

(Epon resins are the epoxy polymers manufactured exclusively by Shell Chemical Corporation.)



Miniature electronic components potted in Epon resin by Freed Transformer Company, Brooklyn, New York.



Section of magnetic amplifier coils embedded in Epon resin by Westinghouse Electric Corporation, Pittsburgh, Pennsylvania.



Potting transformer with Epon resin at PCA Electronics, Inc., Santa Monica, California.

SHELL CHEMICAL CORPORATION

380 Madison Avenue, New York 17, New York

Atlanta - Boston - Chicago - Clovoland - Dotroit - Houston - Los Angolos - Newerk - New York - San Francisco - St. Louis IN CANADA: Chemical Division, Sholl Oll Company of Canada, Limited - Montreal - Terento - Vancouver



Digital Voltmeter Will Operate Auto-Typewriter



The Type 33-110 "Sadie" Digital Voltmeter has a sensitivity such that 100mv provides full - scale digital output (999). Controls permit selection of any voltage in either of two ranges

(10-25mv and 20-50mv) for full-scale readout. Digital output appears on an illuminated panel for visual readings, and is also available through contact closures representing three decimal digits. Outputs may be used for operation of automatic typewriters, card punches, and tape punches.

Input signals must be quasi-static in nature—that is, they must remain constant long enough for the unit to attain balance. Strain gages, pressure pickups, load cells, position-measuring potentiometers, thermocouples, analog computers, and mass spectrometers are a few of the devices which may provide this type of signal. The converter measures approximately 9-1/2" x 10" x 18-1/2". It can be used on the bench. Two units will fit side by side in a standard rack. It is also available with a drawer-slide mounting for use in data-processing systems. Consolidated Engineering Corp., Dept. ED, 300 N. Sierra Madre Villa, Pasadena 15, Calif.

CIRCLE 75 ON READER-SERVICE CARD FOR MORE INFORMATION

Distributed Amplifier Highly Applicable to Nuclear Work



This distributed amplifier, Model 500, is designed for use as an oscilloscope drive, or for general laboratory uses. It has particular application in the field of amplification of narrow pulses, such as are found in the nuclear instrumentation field. Size is $13\frac{1}{2}$ " x $23\frac{1}{8}$ " x $5\frac{1}{4}$ " over-all (approx). The power supply is a separate unit.

Bandpass is 200 ke to 250Me. Input and output impedances are 90 ohms and 160 ohms, respectively. Power output is 3w, and gain is 12db. Output voltage is 22v rms, 62v peak-to-peak. Instruments for Industry, Inc., Dept. ED, Mineola, N. Y.

CIRCLE 76 ON READER-SERVICE CARD FOR MORE INFORMATION

ELECTRONIC DESIGN • November 1955

Panel Meters

Have External Magnet Movements

-110

ital

s a

such

pro-

scale

put

ols

n of

ı ei-

nges

)igi-

sual

clos-

may

eard

that the

ickters,

·om-

this

tely

nch.

:. It

for

ngi-

illa.

TION

ned

ora-

l of

l in

" X

is a

put

ely.

olt-

for

HON

955

Rectangular 5-1/2" panel instruments are available in three types: d-c, r-f, and a-c rectifiers. Each of the three types can be supplied with external magnet meter movements, or shallow or deep core magnet meter movements.

The 4-1/2" instruments are available in the same three meter types and can be supplied with either the shallow or deep core magnet meter movement. Instruments can be supplied with sensitivities as low as 10μ amp. All practical ranges can be supplied. Simpson Electric Co., Dept. ED, 5200 W. Kinzie St., Chicago 44, Ill.

CIRCLE 153 ON READER-SERVICE CARD

Copper for Printed Circuits Is Rolled and Hard Tempered

Hard tempered rolled copper specially designed for use with printed circuit wiring boards is available in both 0.0015 and 0.0027 gauges. The Rolled Printed Circuit Copper weighs 1 oz or 2 oz per square foot, depending upon the gauge and is supplied in widths up to 38" in standard 350 lb coils. It is of uniform gauge and density throughout because of the rolling process used in its fabrication. Revere Copper and Brass Inc., Dept. ED, 230 Park Ave., New York 17, N. Y.

CIRCLE 154 ON READER-SERVICE CARD

Pulse Transformer Kit Inductances of 0.5 to 50mh

The kit, No. 100Z1, contains five laboratory-type pulse transformers especially chosen to cover a wide range of practical applications, with primary inductance values from 0.5 to 50mh, and turns ratios as high as 8:1. Each miniature transformer has multiple windings, permitting the engineer to select the characteristics best suited to his application—whether in push-pull driving, blocking oscillator, pulse gating, pulse amplifier, or impedance matching circuits. Sprague Electric Co., Dept. ED, 347 Marshall St., North Adams, Mass.

CIRCLE 155 ON READER-SERVICE CARD

ELECTRONIC DESIGN • November 1955


Standards of Excellence . . .



The measure of quality in a publication is the readership it achieves . . . Your electronics advertising will be read in Electronic Design.



Hayden Publishing Company, Inc.
19 East 62nd Street, New York 21, N.Y.



Fluorocarbon Parts

- ▶ meet exacting specifications . . .
- b cut assembly costs

Profit from precision parts, fabricated from duPont Teflon, Kellogg Kel-F, Bakelite fluorothene resins and other plastics—by United States Gasket Company.

Quality controlled "from powder to part," they assure uniform electrical, chemical and physical characteristics of the highest quality. Uniform density and dimensional stability permit superior accuracy and dependability in the finished part.

Come to USG for all your requirements—Fluorocarbon sheets, tape, tubing, cylinders, rods, bars, beading, electrical spaghetti—as well as molded and machined parts to

your own specifications.

Write for catalog No. 300.

UNITED STATES GASKET COMPANY

CAMDEN 1, NEW JERSEY


USG

FABRICATORS OF FLUOROCARBONS & OTHER PLASTICS

Representatives in principal cities throughout the world

Wire Grid Resistor Dissipates Heat Rapidly

In this high current, electrical resistor, the resistance units are formed of sturdy, self - supporting wire screen. The wires are of Nichrome wire, and the wire screen is



brazed to large copper terminals.

Because the resistance wire is virtually suspended in free air, with no other obstruction to impede the flow of cooling air, the heat dissipating capacity is very high. The construction provides a compact, lightweight unit.

The basic mechanical design, with the wire screen in a V shape, permits expansion and contraction with only minor forces exerted on the insulators. The insulators are ceramic, maintained under slight compression so they cannot vibrate. The resistor is produced in complete grid bank assemblies, either open or enclosed, in 31 standard current capacities from 32amp to 126amp. Schaefer Bros. Co., Dept. ED. 1059 W. 11th St., Chicago 7, Ill.

CIRCLE 157 ON READER-SERVICE CARD FOR MORE INFORMATION

Backward Wave Oscillators Voltage-Tuned Units



A series of four backward-wave oscillators features electronic tuning across the units' respective frequency ranges. Tuning is accomplished by varying or sweeping a single voltage

without any complementary mechanical adjustments. The frequency band may be traversed at microsecond rates. This type of oscillator should find its greatest use as a swept signal source for microwave instrumentation and testing, as a swept local oscillator in superhetrodyne receivers, and as a master oscillator in variable frequency transmitters.

The characteristics of these four tubes span the frequency ranges of 2.0-4.0kMc, 3.75-7.0kMc, 7.0-140-kMc, and 12.4-18.0kMc, with power outputs of approximately 1000mw, 100mw, 50mw, and 10mw respectively. The tuning voltage in all cases is within the range of 300-3300v. Huggins Laboratories, Inc., Dept. ED, 711 Hamilton Ave., Menlo Park, Calif.

CIRCLE 158 ON READER-SERVICE CARD FOR MORE INFORMATION

IN ALL JAN SIZES ALL-ANGL Barry Mounts

Built to handle the new jobs — too tough for MIL-standard mounts — the complete ALL-ANGL line lets you choose the JAN size best suited to your needs — for sure protection against shock and high-frequency vibration in all directions.

Complete information about ALL-ANGL Barry Mounts is given in our free engineering data sheets. You'll find load-deflection curves, transmissibility curves, load-versus-natural-frequency curves, and tables of load ranges — for practical solutions to the shock and vibration problems you meet in designing for jets and missiles.



Now Available

Miniature ALL-ANGL mounts, JAN-size 0, for loads up to 3 pounds per isolator. Data Sheet #455 gives dimensions and performance curves that show how you can use these Barry Mounts.



JAN-size
1 ALL-ANGL mounts for loads from
1 to 10 pounds per isolator. Data
Sheet #1255 giving details of load
ratings, dimensions, and performance
curves also available December 1.



2 ALL-ANGL mounts for loads from 2½ to 40 pounds per isolator. Data Sheet #256 will be available Feb. 1 with load, dimension, and performance data.

Write us today — we'll send the first data sheet at once and the others as soon as they are printed.

When your problem is protection thru all flight attitudes, your answer is the ALL-ANGL. For recommendations, call your Barry Sales Representative.

BARRY CONTROLS

INCORPORATED

775 Pleasant St. Watertown, Mass.

CIRCLE 159 ON READER-SERVICE CARD



LIBRASCOPE READ-RECORD HEADS

Specifically Designed for Reading or **Recording on Magnetic Drum Memory Systems**





808 WESTERN AVENUE . GLENDALE, CALIFORNIA CIRCLE 160 ON READER-SERVICE CARD

ELECTRONIC DESIGN • November 1955

Aircraft Relay

For Overvoltage Protection




This relay can be supplied for incorporation into any aircraft a-c electric system or panel. It is patterned after the ordinary fluorescent tube starter, but can handle a-c and d-c power simultaneously. It is normally

used in conjunction with a slave relay, a transformer, and two resistors for obtaining the desired voltage level and time delay characteristics.

The overvoltage relay is sensitive to the peak voltage and can be used at any a-c supply frequency where the ratio of peak to rms is greater than 1.3:1. Contacts are rated 0.5amp and 28v. The time voltage characteristic is repeatable within 10% of the original time after an elapsed time of 10sec following operation. It will hold time-voltage limits over a temperature range of -55° to $+120^{\circ}$ C (sea level). There are no resonant frequencies up to 500cy. Size is only 0.383'' diam x 2.38'' long, and weight is 0.177 oz. Jack & Heintz, Inc., Dept ED, 17600 Broadway, Cleveland 1, Ohio.

CIRCLE 161 ON READER-SERVICE CARD FOR MORE INFORMATION

Miniature Clutch **Delivers High Torque**



The Model C-130, a small but powerful electromagnetic clutch, is for instrumentation, servomechanism, control, and automation applications where there is need for a simple disconnect. It measures only 1-5/16" diam x 2-5/8" long, weighs 5-1/2 oz, has a

torque output of 7 in-lb, and has a power consumption of only 3w. Price is low.

The clutch has a high speed of response: in the neighborhood of 10millisec to 15millisec. In addition to on-off clutch service, it may be used as a highspeed non-chattering brake, and for slip applications for restricted periods of time. The construction allows for considerable misalignment between the driving and driven members. Dial Products Co., Dept. ED, 7 Bergen Court, Bayonne, N. J.

CIRCLE 162 ON READER-SERVICE CARD FOR MORE INFORMATION



little glaswitch

LIGHTNING RESPONSE . . . SEALED IN GLASS

The magnetically actuated reeds in this tiny Revere GLASWITCH make contact in just 1 millisecond . . . at rates up to 400 cycles per second. Hermetically sealed in an inert, dry atmosphere, with lightning fast snap action, both shelf and contact life are extremely long. Smaller than a cigarette, the GLASWITCH can be located anywhere . . . in any position . . . even in explosive atmospheres . . . individually or in multiples for multi-contact use.

Whenever you need faster, more positive response . . . where extreme sensitivity is a must . . . where light weight is important . . . investigate the Revere GLASWITCH. Write today for complete specifications and suggested uses.

CHARACTERISTICS:

Type—Single pole single throw—normally open—snap action Enclosure—Hermetically sealed glass tube containing inert dry atmosphere

Operating Time—1 millisecond

Operating Rate—Up to 400 cycles per second

Contact Surfaces—Electroplated Rhodium

Contact Resistance (measured terminal-to-terminal)
Closed Circuit—0.050 ohms maximum

Open Circuit—500,000 megohms minimum

Contact Ratings

D.C. Loads at 28 volts

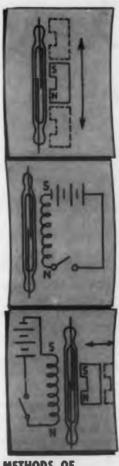
0.5 amps resistive

0.5 amps inductive (L/R-0.026)

A.C. Loads at 115 volts, 60 cycles

10 watt lamp load

Ambient Temperature Range— -85°F to +500°F



METHODS OF **ACTUATION:**

A moving permanent magnet or controlled external electromagnetic field are all you need . . . and the sky's the limit on imagination!

Trademark




oro corporation of america

WALLINGFORD, CONNECTICUT A subsidiary of Neptune Meter Company CIRCLE 163 ON READER-SERVICE CARD FOR MORE INFORMATION

Federal's new germanium rectifier stacks— a mighty handful of DC power!

Smallest, lightest, most rigid... rated up to 565 volts DC and up to 6 amps...1 to 12 fins (Over 100 standardized combinations)





Once in a while a new design is so good that it sets entirely new standards for an electronic component. The *new* Federal germanium stacks are like that. Here are seven of their most important advantages over existing types... advantages that mean a *better* rectifier for *your* equipment:

- SPACE-SAVING—The stacks average one-third shorter in length.
- LIGHTWEIGHT—Light, strong plastic side strips are used instead of heavy axial assembly bolts and insulators.
- RIGID CONSTRUCTION Interlocking of fins and strips builds a "tight" structure unaffected by vibration.
- BETTER HEAT DISSIPATION—Full area of the fin is available for cooling.
- TERMINAL LUGS ELIMINATED—Terminals are stamped out as part of the fin corners, so that wires may be soldered directly to the fin.
- NO PROTRUDING BUS BARS Corners of fins are clipped out for passage of bus bars connecting non-adjacent plates.
- FULLY INTERCHANGEABLE Electrically and mechanically interchangeable with types now on the market.

For detailed information, ask for "Federal Germanium Power Stacks" booklet. Phone NUtley 2-3600 or write to Dept. F-235.

Federal Telephone and Radio Company

A Division of INTERNATIONAL TELEPHONE AND TELEGRAPH CORPORATION
COMPONENTS DIVISION • 100 KINGSLAND ROAD • CLIFTON, N. J.

In Canada: Standard Telephones and Cables Mfg. Co. (Canada) Ltd., Montreal, P. Q. Export Distributors: International Standard Electric Corp., 67 Broad St., New York

CIRCLE 164 ON READER-SERVICE CARD FOR MORE INFORMATION

Microwave Rotary Joint Provides Increased Safety



Although nominally rated at 250-kw, the Model H-250R X-Band Rotary Joint does not break down until approximately 700kw. A maximum vswr of 1.10 is maintained over

the 8.5-9.6kMe band, and variations of vswr and phase with rotation are negligible.

The rotating element consists of a small package readily modified to fit the mechanical requirements for a particular antenna application. Construction permits attachment of special waveguide configurations directly to the joint, thus avoiding the extra flanges or blind solder joints. Shown are two variations of the basic rotary joint designed to solve a particular user's problem.

The joint can be supplied with either a pressure or weather seal or both. Preloaded ball bearings are used, and full 360° rotation is provided. Litton Industries, Components Div., Dept. ED, 336 N. Foothill Rd., Beverly Hills, Calif.

CIRCLE 165 ON READER-SERVICE CARD FOR MORE INFORMATION

Quartz Spring Kit For Experimental Work



This engineering kit contains five precision quartz springs for experimental use. Fabricated of fused quartz to thicknesses finer than a human hair, these helical springs are

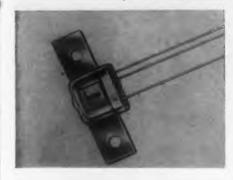
especially suitable for use in complex mechanical systems and exacting instrument applications. Load maximums range from 5gm to 50mg, with maximum extension of 5cm throughout. All springs are supplied with hook and attachments. They are regular stock items available in production quantities.

High resistance to temperature variations, an extremely low coefficient of expansion, and excellent chemical stability make fused quartz particularly suitable in applications where dimensions must be accurately maintained. The material also offers elasticity far exceeding that of conventional spring materials, plus high strength and sensitivity. Houston Technical Laboratories, Dept. ED, P. O. Box 6027, 2424 Branard, Houston 6, Tex.

CIRCLE 166 ON READER-SERVICE CARD FOR MORE INFORMATION

ELECTRONIC DESIGN • November 1955

Medium Power Transistors Up to 750mw at 25°C



D-

r

ts

1-

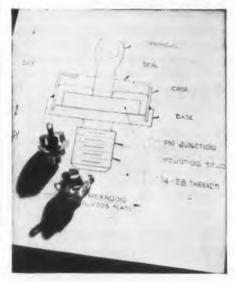
These new transistors are designed for high power dissipation with linear operation over a wide collector current range. They are hermetically sealed with vacuum to in-

sure reliability under the most severe operating conditions. Efficient thermal connections provide greater power dissipating at elevated temperatures (up to 75mw dissipation at 25°C). Maximum dissipation ability of 2N85, 2N86, and 2N87 medium power transistors is obtained by chassis mounting.

These transistors are intended for Class A or B output or driving stages, and will provide high output with a minimum of distortion. Approximately 1.5w output can be obtained from a pair of 2N86 medium power transistors operated in push-pull Class B, even at temperatures up to 70°C when mounted on an aluminum chassis for heat dissipation. Transitron Electronic Corp., Dept. ED, Melrose 76, Mass.

CIRCLE 167 ON READER-SERVICE CARD FOR MORE INFORMATION

Silicon Rectifiers 40amp with Cooling



Silicon rectifiers capable of handling up to several kilowatts of power have been announced by this firm. These diodes have a typical forward voltage drop of only 0.7v at a current of 8amp and a cell temperature of 190°C.

At present, four

voltage classifications are available: 50v, 100v, 150v, and 200v. They have a forward current rating of 8amp with natural convection cooling at 25°C. Higher current ratings up to 40amp can be achieved with forced cooling. Applications include such diverse fields as magnetic amplifiers, rotating rectifiers on the shafts of brushless generators, welders, plating lines, and power packs. Westinghouse Semiconductor Dept. ED, 356 Collins Ave., Pittsburgh 6, Pa.

CIRCLE 168 ON READER-SERVICE CARD FOR MORE INFORMATION
ELECTRONIC DESIGN • November 1955



WORLD'S LARGEST PRODUCER OF QUARTZ CRYSTALS

CIRCLE 169 ON READER-SERVICE CARD FOR MORE INFORMATION



COSTLY DESTRUCTION TESTS DEMAND THE RELIABILITY OF A

FAIRCHILD OSCILLO-RECORD CAMERA

Of course, you can always get another piece of equipment to test, set up your instruments, repair your personnel, relandscape the grounds and start all over . . . but it's really easier and less expensive to get the data the first time. Barring a cataclysm like the one above, the Fairchild Oscillo-Record Camera is your best bet for getting accurate records of the test data you want . . . the first time.

Since Fairchild built the first camera specifically designed for oscilloscope recording, more Oscillo-Record cameras have been used than all other continuous motion oscilloscope recording cameras combined. The Oscillo-Record camera has several design features which contribute to its outstanding reliability and trouble-free operation in obtaining accurate test data. It is ruggedly constructed; its sprocket film drive eliminates slippage, even at high speeds. Rigid, top-of-scope mounting safeguards it against accidental upsetting, maintains the camera in focus at all times and leaves oscilloscope controls unobstructed. Other features include the electronically-controlled continuously variable film speed which permits the selection of the exact rate of film transport for optimum performance.

For any wave pattern . . . continuously varying, stationary or single transient, at all speeds from 1 to 3600 inches per minute, (7200 in/min on special order) the Fairchild Oscillo-Record camera is the reliable means of photographing scope patterns. Industrial Camera Division, Fairchild Camera & Instrument Corp., 88-06 Van Wyck Expressway, Jamaica, L. I., N. Y., Dept. 120-25N.



OSCILLOSCOPE RECORDING CAMERAS

CIRCLE 170 ON READER-SERVICE CARD FOR MORE INFORMATION

Contact Meter-Relay Has Front Adjust Contacts



The Model 255-C ruggedized meter - relay, with shock - mounted movement and sealed metal case, is available with high limit, low limit, or both high and low limit contact arrangements. Sensitivity

ranges are from $0.20\mu\text{amp}$ to 0.50amp, or 0.5mv to 0.500v. External shunts or multipliers are required for higher ranges, and rectifiers or thermocouples are used for a-c or r-f.

Single contacts can be set for operation from full scale to within 1% of the zero point, double contacts to within 2% minimum spacing. The platinum alloy contacts can be adjusted from the front and have a life exceeding 10,000,000 operations; they are provided with a locking feature to assure a positive "make." Standard contact rating is 5-25ma, 75-125v d-c, but other ratings can be supplied. Meter accuracy is 2%, and contact repeatability is 1%. The unit is interchangeable with the regular 2-1/2" round case meter. Assembly Products, Inc., Dept. ED, Chesterland, Ohio.

CIRCLE 171 ON READER-SERVICE CARD FOR MORE INFORMATION

10-440Mc Signal Generator With Multi-Purpose Modulation




This multi-purpose, self-contained signal generator, USM-16, is designed for use where extreme accuracy is required. It provides multi-purpose modulation including CW, AM, FM, PM, and sweep. Over its range of 10-440Mc,

it can be tuned to within less than 1000cy of the desired frequency, with reference to a two-stage temperature-controlled crystal calibrator, without charts or auxiliary equipment.

Automatic frequency and level control assure stability at any desired frequency with drift, after warm-up, held to less than $\pm 0.002\%$ in 8 hours at room temperature. The unit has an output of $0.1\mu v$ to 0.224v (-127 to 0dbm) into a 50 ohm load with the selected output remaining constant over the full frequency range. The output level and modulation percentage or deviation are shown on direct-reading meter. Byron Jackson Electronics, Dept. ED, 492 E. Union St., Pasadena, Calif.

CIRCLE 172 ON READER-SERVICE CARD FOR MORE INFORMATION

TELESYN® 400 CYCLE RESOLVERS from FORD INSTRUMENT



a

on

DI

ur

fo

de

E

- STANDARD RESOLVERS in Sizes 15, 23 and 31
- RESOLVER SYSTEMS incorporating size 23 or 31 resolvers, network box and amplifier.
- and SPECIALS designed to the particular application.

Ford Instrument's *Telesyn* Resolvers — precision-built for the extreme efficiency and accuracy of the Company's computers and control systems — are available to meet your *own* quality requirements.

FREE — Fully illustrated data bulletin gives specifications and performance information, Please address Dept. ED.





FORD INSTRUMENT COMPANY

Division of Sperry Rand Corporation 31-10 Thomson Ave. Long Island City 1, N. Y.

Ford Instrument's standard components







Telesyn Resolvers Integrat

CIRCLE 173 ON READER-SERVICE CARD



NEW...the 400 cycle vernistat*

a.c. Potentiometer you asked for!

The 400 cycle Vernistat is an a.c. potentiometer-type voltage divider that combines high linearity and low output impedance. It is essentially a non-dissipative element adaptable to high temperature operation. Size and mounting dimensions are designed to the BuOrd specification for a size 18 synchro.

Here are the details:

- high linearity, inherent in the design principle, is maintained over the life of the unit.
- low output impedance eliminates need for isolation amplifiers in many applications.
- · high output current capability.
- low phase shift less than 90 seconds, depending on model.
- can be coupled with synchros, resolvers and other components—as well as ganged.
- nonlinear functions can also be generated.

Class 5 ball bearings, centerless ground shaft, and an aluminum housing machined to close tolerances combine to make the Vernistat a precision instrument. Shaft seals will be supplied where they are required by environmental conditions.

check these specifications:

*Trademark

55

vernistat

division

PERKIN-ELMER CORPORATION
Norwalk, Connecticut
CIRCLE 174 ON READER-SERVICE CARD

Control

For Motor-Alternator Sets



The "VF" line of controls is made up of compact, inexpensive, integrated single packages for the precise regulation of both voltage and frequency of motor-alternator sets and inverters. Presently available in two models, VF-60 for 60cy outputs,

and VF-400 for 400cy, the control permits conversion from any d-c source voltage to any a-c output voltage, within the ratings of the controlled machine. Units can be built for any power frequency.

Standard units regulate both output voltage and frequency to within $\pm 2\%$. Special models, which control voltage and frequency to within $\pm 1/4\%$, are available for military and other exacting applications. The control permits operation of acequipment on vehicles, airplanes, ships, and in remote locations, with high reliability. Electric Regulator Corp., Dept. ED, 314 Pearl St., Nowalk, Conn.

CIRCLE 175 ON READER-SERVICE CARD FOR MORE INFORMATION

Geared Motor For Radial Thrust Loads



An open-type geared motor designed for over-hanging or radial thrust loads, this unit offers ruggedness, quietness, and dependability. It uses double - supported gear shafts running in sintered - bronze bearings, heavy-duty gears

and output shaft, and helical pinion and gear in the first step. Bearings are assured long life lubrication through extra-large oil wicks.

A wide selection of base motors is available: synchronous or non-synchronous unidirectional, or non-synchronous reversible. These units offer starting torques up to 75 lb-in and gear ratios from 4:1 to 30,000:1, and they should be of value to manufacturers of recording instruments, timers, office machines, and appliances. Barber-Colman Co., Small Motors Div., Dept. ED, Rockford, Ill.

CIRCLE 176 ON READER-SERVICE CARD FOR MORE INFORMATION

If you need a special component, send a brief statement of your specifications addressed to Bulletin Board, Electronic Design, 19 E. 62nd St., New York 21, N. Y. Include your complete address.

ELECTRONIC DESIGN • November 1955

digital data recording sustems TEMPERATURE

POSITION


PRESSURE

FORCE

WEIGHT

DESIGNED ... DELIVERED ... IN OPERATION*

- . WIND TUNNEL INSTRUMENTATION
- RADAR AND SONAR TRACKING DEVICES
- AUTOMATIC COMPUTER INPUT
- WEIGHT DISPLAY AND RECORDING
- . GAS DYNAMICS RESEARCH
- . ENVIRONMENTAL TESTING
- . ENGINE TEST FACILITIES



FOR PRINTED TAPE, TYPEWRITER TABULATION OR PUNCHED CARD RECORDS



Giannini digital data handling and recording systems can be adapted to many additional processes that require rapid and/or continuous recording of precise information. Utilizing simple, reliable electromechanical instruments, Giannini systems have been chosen for applications requiring extreme reliability and accuracy. Write us concerning your data handling problems - Literature available upon request.

Giannini

DATEX DIVISION

REGIONAL SALES OFFICES:

EMPIRE STATE BLDG., NEW YORK 1, N.Y. . CHICKERING 4-4700 8 So. Michigan Ave., Chicago, Ill. • Andover 3-5272 1307 So. MYRTLE AVE., MONROVIA, CALIF. . ELLIOTT 9-5381

G. M. GIANNINI & CO., INC. . PASADENA I, CALIFORNIA CIRCLE 177 ON READER-SERVICE CARD FOR MORE INFORMATION



RELIABLE CIRCUIT MINIATURIZATION

NEW ASTRON ET ELECTROLYTICS SAVE SPACE AND WEIGHT ...PERFECT FOR PRINTED CIRCUITRY

THEY'RE A HIT! Astron's newest capacitor design puts miniaturization directly in your sights...now it's possible to reduce overall equipment size, significantly—without impairing quality. New ET Electrolytics, available in industry's widest range of values, incorporate Astron's exclusive "SM"* Safety Margin Construction for the extra stamina to withstand surge voltages, ripple currents and high temperatures.

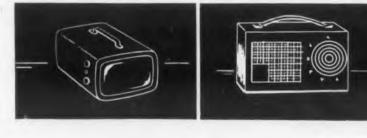
TINY, BUT TOUGH, ET Electrolytics offer a new designing approach whether you're working with printed circuitry, miniature tubes or transistors because here's

a unique capacitor that matches their compactness. Long life...dependable 85°C operation and good capacitance stability result from meticulously controlled production techniques. Surgically-clean assembly of specially etched high purity foil... "regulated" electrolyte formulas for long life under varying conditions... positive hermetic sealing in metal cans for absolute environmental protection.

NEW ET ELECTROLYTICS utilize low-resistance terminal tab construction and exhibit exceptionally low current leakage over their entire operating range. Multiple production tests and 100% final inspection are your guarantee against costly rejects.

EVER BEEN ON A SPOT for chassis space? You'll want full engineering and application information—please request Bulletin AB-22.

PERFECT FOR CONVENTIONAL OR PACKAGED CIRCUITRY WITH MINIATURE TUBES OR TRANSISTORS



Export Division: Rocke International Corp., 13 East 40th St., N. Y., N. Y.

In Canada: Charles W. Pointon, 6 Alcina Ave., Toronto 10, Ontario *Trademark



ASTRON OF THE PROPERTY OF THE

255 GRANT AVENUE, E. NEWARK, N. J.

CIRCLE 178 ON READER-SERVICE CARD FOR MORE INFORMATION

Miniature Relay Withstands Rough Shocks

The Model No. 10 is a miniature sensitive relay suited for both commercial and military applications where either spdt or dpdt relays meeting high shock, temperature, vibration, and minimum space requirements are needed. It has a 10g standard vibration immunity and a 100g non-operating shock resistance. Units are hermetically sealed and conform to MIL R-5757 B.



Contacts are silver, rated 2amp 28v d-e, and 115v a-c; 100,000 operations is the life expectancy at rated resistive loads. Operating power is 40mw for dpdt, and 20mw for spdt. The unit contains a high-efficiency double-coil magnetic circuit with a resistance up to 12,000 ohms, with a maximum dissipation of 1w. Size is (approx) 1" x 1" x 2" long. Magnadyne Co., Dept. MS, 84 S. Water St., Port Chester, N. Y.

CIRCLE 179 ON READER-SERVICE CARD FOR MORE INFORMATION

Instrument Knobs Collet-Fitting Types



The "Dalohm" Type K-1 and K-2 precision collet-fitting instrument knobs are interchangeable among the different knob sizes and accommodate all shaft sizes from 1/8" through 3/8". The knobs fit concentrically on the shaft and can be positioned accurately and easily. They are made of cast aluminum or thermosetting plastic. Dale Products, Inc., Dept. ED, Columbus, Nebr.

CIRCLE 180 ON READER-SERVICE CARD FOR MORE INFORMATION

Total Hour Indicators For 60cy or 400cy Equipment



The Model 7008 Running Time Meter indicates up to 10,000 hr on a dial-type face. It weighs less than 6 oz and has a power drain of approxi-

mately 2w. It is hermetically scaled in accordance with MIL-I-7793 (AER) and meets military shock (25g) and vibration requirements. Haydon Manufacturing Co., Inc., Dept. ED, Torrington, Conn.

CIRCLE 181 ON READER-SERVICE CARD FOR MORE INFORMATION

ELECTRONIC DESIGN • November 1955

Power Supplies In Six High-Voltage Models



fi-

of

ne

Y.

DN

1-1

er-

nt

all

gh

ri-

be

nd

ist

ng

C.,

ON

008

n e

up

a

It

1 6

ver

xi-

ace

ock

ac-

ION

755

The HV and HVA Series of power supplies. each in 60kv, 100kv, and 200kv models, are announced by this firm. Input is 115v a-c; max continuous current output is 1ma, positive or negative polarity.

The IIV Series permits, through use of a suitable

variable transformer, a-c primary voltage to be varied independently of the filament voltage. A powerstat and an associated meter are available, mounted on the unit if desired. The HVA Series consist of a basic HV Supply and a separate a-c control, each housed in a completely enclosed cabinet.

Reversible polarity, 0-230v a-c, and additional current output are available on special units. Microtime Laboratories, Dept. ED, 7247 Atoll Ave., N. Hollywood, Calif.

CIRCLE 182 ON READER-SERVICE CARD FOR MORE INFORMATION

Nylon Fastenings In Strengths to 15,000psi

The "Nylogrip" line of nylon fastenings currently includes screws, nuts, and bolts in a wide range of types and sizes. These fasteners are self-locking, non-corrosive, and insulating, and although they weigh less than one-half a much as aluminum fasteners, they have tensile strengths up to 15,700psi and can withstand continu-



ous heat up to 300°F. Nylogrip Products, Dept. ED, 449 Watertown St., Newton 58, Mass.

CIRCLE 183 ON READER-SERVICE CARD FOR MORE INFORMATION

Lock Nut Seals Against Water, Dust



The addition of a sealing compound to "Palnut" Washer Type Lock Nuts provides a complete seal around threads and nut seat when tightened, to prevent entrance of water, dirt, and dust. A single one of these units does the job of an ordinary nut, lock washer, flat washer, and sealing washer. High speed assembly is achieved with

standard power tools. The nuts are available in Nos. 8-32, 10-24, 12-24, and 1/4"-20. The Palnut Co., Dept. ED, 61 Cordier St., Irvington 11, N. J.

CIRCLE 184 ON READER-SERVICE CARD FOR MORE INFORMATION ELECTRONIC DESIGN • November 1955



LOOK AT THIS RECORD OF GROWTH

A few short years ago, a handful of people pioneered advanced semi-conductor development at Transitron.



Today Transitron employs over 500 people in a modern plant of 65,000 square feet at Melrose, Massachusetts.

AND NOW...FURTHER EXPANSION



A newly modernized second plant of 250,000 square feet is being equipped at Wakefield, Massachusetts.

If you're in search of real opportunity, you'll find your professional horizons unlimited at Transitron. In a few short years this young company has carved out a leading position in the field of semiconductors. It is now undergoing further expansion into a second plant of 250,000 square feet.

Here is your chance to work with stimulating, congenial associates in an atmosphere of progress informal and free of red tape. You'll be located in pleasant, suburban Boston, in the heart of one of America's technical centers - where cultural and educational advantages are found for you and your family. And you're only an hour's drive from New England's vacationland!

So, if your experience is any of these fields:

ELECTRICAL ENGINEERING SOLID STATE PHYSICS SALES ENGINEERING METALLURGY MECHANICAL ENGINEERING PRODUCTION ENGINEERING

... there is an unparalleled opportunity for you right now with Transitron. Salaries are attractive; vacation, insurance and retirement benefits are liberal and your opportunities for professional growth are unlimited.

A letter to Transitron with your resume will receive our prompt attention, and will be held in strictest confidence. Transitron Electronic Corporation, Telephone: MElrose 4-9600.

Trancition electronic corporation molrose 76, massachusetts

"The MARK of Quality in Electronics"



CIRCLE 185 ON READER-SERVICE CARD FOR MORE INFORMATION



CRCLE 186 ON READER-SERVICE CARD FOR MORE INFORMATION

DEPT. 26-ED, BUTLER, PA.

Ionization Gage Controls Are Highly Stable and Linear



Nos. RG-2 and RG-3 Ionization gage controls measure pressures from 1micron to 2 x 10⁻¹⁰mm Hg. High stability and linearity are provided by a new type of circuit using an ion current amplifier

employing 100% negative feedback, similar to those used in "electrometer" amplifiers. The high stability of the circuit makes it suitable for attachment to a recorder. Auxiliary recording equipment is available, or a packaged unit can be supplied.

Type RG circuits are designed to be used with the Type RG-75 "Non-burnout" gage; the circuit also may be used with other gage tubes. The controls are available either with or without a circuit for controlling two thermocouple gages. Units are supplied either in a cabinet or on a panel for rack mounting. Operation is from 110v 60cy. Vacuum Electronic Engineering Co., Dept. ED, 86P Denton Ave., New Hyde Park, N. Y.

CIRCLE 187 ON READER-SERVICE CARD FOR MORE INFORMATION

Woven Heat Elements In Rubber and Plastic



Woven heat elements are available from this firm for a wide variety of applications in aircraft as well as in industry generally. Various materials are used for insulating these tailor-made units. Neoprene rubber is employed where medium heat (200°F) is required, such as for deicing propeller blades and aircraft wings, or as battery, antenna, and rocket tube heaters. Silicone rubber has excellent stability and flexibility for long periods through a temperature range of -80° to 500° F; some of its present uses include gyroscopes, servomechanisms, temperature sensing elements, and heaters for missiles.

This firm is also incorporating heating units within Fiberglas-reinforced plastic; this permits a heater to furnish its own structural support which will withstand the most severe environmental conditions. Safeway Heat Elements, Dept. ED, Middletown, Conn.


CIRCLE 188 ON READER-SERVICE CARD FOR MORE INFORMATION

ELECTRONIC DESIGN • November 1955

fast, f-l-e-x-i-b-l-e breadboarding with SPEED CHASSIS

Linkable chassis units, pre-punched socket plates offer endless lab setups!

SPEED THE JOB and cut chassis costs with Speed-Chassis, the versatile and inexpensive breadboard assembly with the interchangeable, pre-punched socket arrangements. Chassis is preassembled with control holes on both ends. Has four insulated tie-point strips and one grounded tie-point strip. Dust cover and panel available to make successful breadboard assemblies permanent. Units can be mounted on relay rack.



SIZE: 5" wide, 5¼" deep, 16¾" long. Half-size (8¾" long). 20 styles of plates stocked; 17 different, punched, 3 sizes of blanks.



1

1

5

1

t

V

e

S

e

n

0

N

5

A few examples of the many possible arrangements

Stocked by leading jobbers everywhere



14515 DICKENS STREET SHERMAN OAKS 8, CALIF.

CIRCLE 189 ON READER-SERVICE CARD

Time Delay Relay Permits Electrical Interlock



An electrical interlock in a circuit which allows pushbutton control can now be obtained by use of an instant action auxiliary switch in the Model NEL "Agastat" time delay relay.


Time delay is pneumatically-controlled and provides a readily adjusted and accurate timing inter-

val from 0.1sec to 10 or more minutes. Measuring $2-1/2'' \times 3-3/8'' \times 4-1/2''$, the relay is easily mounted. Affixed to the front is a normally closed double-throw micro-switch.

The relay is available for all a-c and d-c voltages, in spdt double-break, and dpdt single-break models. It is rated 15amp at 115v 60cy a-c. A'G'A Div., Elastic Stop Nut Corp. of America, Dept. ED, Elizabeth, N. J.

CIRCLE 190 ON READER-SERVICE CARD FOR MORE INFORMATION

Instrument Cases Of Drawn Aluminum




This firm is tooled for a standard line of drawn aluminum instrument cases. The first one available, the ZIC-2, is 11" wide x 7-3/4" high, with

depth varying as ordered, from 4" to 8-1/4". The cover of the ZIC-2 is recessed to protect knobs and dials to be installed, and all cases have four dimples on the bottom. Zero Manufacturing Co., Dept. ED, 1121 Chestnut St., Burbank, Calif.

CIRCLE 191 ON READER-SERVICE CARD FOR MORE INFORMATION

Diode Clip Holds Pigtail Leads



This springloaded clip securely holds fragile diode pigtail leads from 0.005" to 0.035" diam. It is made of brass and is fin-

ished in 0.0002" bright alloy plate. When mounted, it is 11/32" in overall height. The mounting stud is 7/32" long, hexagonal with a 2-56 thread. Cambridge Thermionic Corp., Dept. ED, 445 Concord Ave., Cambridge 38, Mass.

CIRCLE 192 ON READER-SERVICE CARD FOR MORE INFOMATION

CIRCLE 193 ON READER-SERVICE CARD ➤

ELECTRONIC DESIGN • November 1955



GENERAL ELECTRIC ANNOUNCES . . .

NEW, faster, smaller micro-miniature relay

LIGHT WEIGHT, SMALL SIZE: Weighs only .35 ounces and measures .34" x .781" x .84". This tiny relay utilizes balanced armature and simple design, giving you quality and more reliable operation at a consistently high level.

HIGH CONTACT RATING: For low contact resistance and long life, fine silver is used . . . contact rating is 2 amps resistive load at 30 V d-c or 115 V a-c . . .

contact arrangement is 2PDT.

FAST OPERATION: With rated voltage on coil, operating time is 1.5 milliseconds. By adding series resistance in coil circuit or by applying high voltage pulse to coil . . . pickup time will be less than 1 millisecond!

LOW OPERATING POWER: 300 milliwatts for standard model . . . 150 milliwatts

for current sensitive model.

HIGH SHOCK: VIBRATION RESISTANT: G.E.'s balanced armature and high tip forces withstand shock of over 50 g's and vibration of 10-55 cp's at .12" maximum excursion and 55-500 cp's at 20 g's acceleration.

HIGH TEMP OPERATION: This new micro-miniature relay gives you continuous and efficient operation at ambient temperatures of 125° C.

G.E.'s line of aircraft-type relays will help solve your space-weight problems. Contact your G.E Apparatus Sales office for more application information. General Electric Company, Schenectady 5, New York.

MAIL THIS COUPON FOR G-E RELAY DATA.

	A	 □ A: Micro-miniature Relay—Bulletin GEA-6346 □ B: High Speed Relay—Bulletin GEA-6212 □ C: Miniature Relay—Bulletin GEA-6213 □ D: Subminiature Relay—Bulletin GEA-6211 □ E: Have Sales Engineer contact me.
	В	Section L792-2, General Electric Company, Schenectady 5, New York NAME
To the second	С	COMPANY ADDRESS CITY STATE
	D	GENERAL ELECTRIC



TORRINGTON delivers small precision parts promptly



"On time" shipments of Torrington small precision metal parts will keep your production lines moving.

Special automatic machinery of our own design, plus almost 90 years of precision metalworking experience, enables us to produce your small precision parts faster, better and for less than you can make them yourself. And we follow your specifications exactly on tolerances, temper, hardness and finish.

Send a sample part or blueprint for our quotation. Our Condensed Catalog illustrates many of the parts we can produce for less. Ask for it.

THE TORRINGTON COMPANY

Specialties Division

37 Field Street, Torrington, Conn.



Makers of Torrington Needle Bearings

CIRCLE 288 ON READER-SERVICE CARD FOR MORE INFORMATION

Solenoid

For Limited Space Uses

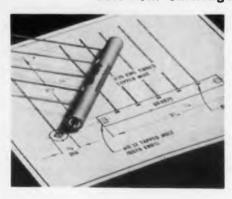


This compact solenoid is now available for limited space applications requiring high power and rugged performance. The shading coil is embedded in the plug for greater efficiency and high seated pull. It operates in any

position and is supplied as standard with solder terminals or can be furnished with flexible leads. Dormeyer Industries, Dept. EDN, 3418 N. Milwaukee Ave., Chicago 41, Ill.

CIRCLE 289 ON READER-SERVICE CARD FOR MORE INFORMATION

Rectifier Selenium Cartridge Type



This selenium cartridge rectifier, Type 60-6979, is for use in instruments requiring high transient peak currents for capacitor charging (such as strobe flash units). It is a single-phase full-

wave bridge selenium rectifier delivering 9.6ma average current, 190ma peak pulse current at 495v d-c capacitative load. It is 3-1/8" long x 3/8" OD, and is supplied with 3-1/2" radial pigtail leads. International Rectifier Corp., Dept. ED, 1521 E. Grand Ave., El Segundo, Calif.

CIRCLE 290 ON READER-SERVICE CARD FOR MORE INFORMATION

Microwave Test Unit For S-Band and X-Band



This Standing Wave Introducer is made for S-Band and X-Band operation, has high power, and has been tested up to 500kw on S-Band frequencies. It allows a duplication of settings and has

Stud Bolts

the ability to reset each time at reliable check points. Microtronics, Inc., Dept. ED, 9 Porete Ave., North Arlington, N. J.

CIRCLE 291 ON READER-SERVICE CARD FOR MORE INFORMATION

Ultra-High Regulation Power Supply Model UHR 225



For the most exacting d-c regulation, the Krohn-Hite Model UHR-225 POWER SUPPLY provides unsurpassed performance. It is low priced and compact (7½" wide x 10" high). It has 0.002% regulation and 100 microvolts ripple over the entire operating range (150-500) volts and 0-200 MA). For line voltages between 105 and 125 volts, full rated current can be drawn continuously with a substantial margin of safety. The internal impedance is less

than 0.02 ohms for d-c and low frequencies and less than 0.1 ohm for frequencies as high as 100 kc. Transient response is 0.001 millisecond. Typical ten-hour drift is 500 ppm. In addition to the d-c output, there are two independent 6.3V a-c outputs, each rated at 5 amps. Price, \$250.00 f.o.b. factory.

For Further Details Write

KROHN-HITE INSTRUMENT CO.

Dept. ED, 580 Massachusetts Ave., Cambridge 39, Mass. CIRCLE 292 ON READER-SERVICE CARD FOR MORE INFORMATION



Write, wire or phone for your copy today!

Stainless Stan says
"Star's screws have
clean, bright-andshiny heads"



Telephone: Little Falls 4-2300
Direct New York phone: Wisconsin 7-9041.

CIRCLE 293 ON READER-SERVICE CARD FOR MORE INFORMATION

ELECTRONIC DESIGN • November 1955

ENGINEERS SCIENTISTS

d

x

d

t-

research
design
development
testing
of ATOMIC
WEAPONS . . .



with SANDIA CORPORATION

A SUBSIDIARY OF THE WESTERN ELECTRIC COMPANY

Sandia Corporation operates Sandia Laboratory under contract with the Atomic Energy Commission. Our task is a challenging one—the design and development of atomic weapons.

To meet this challenge, we offer outstanding professional opportunities to graduate engineers and scientists in the fields of mechanical, electrical, and electronic engineering, physics and engineering physics, mathematics, and aerodynamics.

Sandia Laboratory is located in Albuquerque—a modern city of 160,000, famous for its delightful climate and recreational attractions. Working conditions are excellent and employee benefits are generous. Compensation is competitive with that offered in other industry, and there are many opportunities for advancement. These are permanent positions, and accepted applicants receive moving and travel allowance.

FOR
ADDITIONAL
INFORMATION
OR TO APPLY FOR
EMPLOYMENT
PLEASE WRITE:

PROFESSIONAL EMPLOYMENT DIVISION 557



Albuquerque, N. M.

55

CIRCLE 198 ON READER-SERVICE CARD

Rectilinear Potentiometer In Sliding and Leadscrew Types



This precision miniature rectilinear potentiometer is designed for miniature printed circuitry applications, transistor applications, commercial, or military applications. It can be supplied as shown in the picture with sliding motion wiper, or as a sealed lead-screw type, with a nominal 50 turns covering 90% of the usable resistance length. Both models are available in resistance ranges from 100 ohms nominal to 10,000 ohms, and with Teflon-insulated lead wire. Size is 7/8" x 3/16" x 5/32" high, and 7/8" x 7/16" 5/16" high, respectively. Hubbard Scientific Laboratories, Inc., Dept. ED, 1292 E. 3rd St., Pomona, Calif.

CIRCLE 199 ON READER-SERVICE CARD FOR MORE INFORMATION

Instant Solder Gun Weighs Only 8 oz

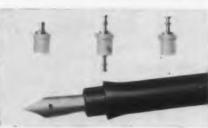
The "Instant Solder Gun" is soldering-hot in a few seconds, without the use of a heavy transformer or fragile thermostats, and it weighs only 8 oz. A special alloy "Lifetime Tip" is provided.



The heating element is in the tip. It is rated at 150w and available for 120v. It operates identically on d-c as well as a-c. Hexacon Electric Co., Dept. ED, 299 W. Clay Ave., Roselle Park, N. J.

CIRCLE 200 ON READER-SERVICE CARD FOR MORE INFORMATION

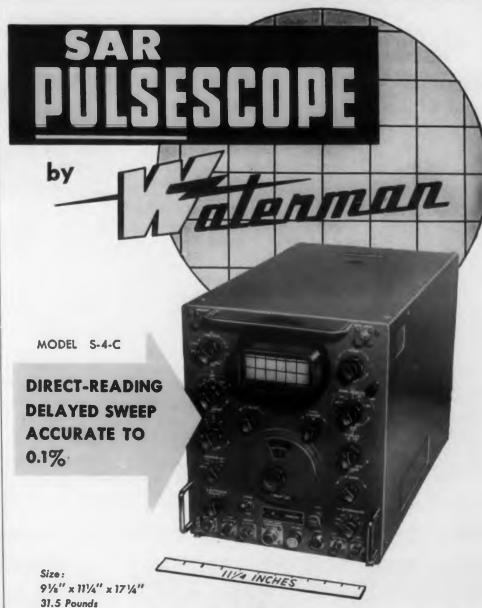
Teflon Terminals Mounted by Press Fit



The X-2182 series of push-in insulated terminals utilizes the properties of Teflon, both as a holding material and as an insulator. The ter-

minals permit a press-fit into mounting panels of 1/16" to 1/8" thickness, with secure seating that keeps them shake-proof and firmly attached. The units feature high terminal pull strength in any direction. Cambridge Thermionic Corp., Dept. ED, 445 Concord Ave., Cambridge 38, Mass.

CIRCLE 201 ON READER-SERVICE CARD FOR MORE NFORMATION



ANOTHER EXAMPLE OF Talerman PIONEERING ...

The SAR PULSESCOPE, model S-4-C, is JANized (Gov't Model No. OS-4), the culmination of compactness, portability, and precision in a pulse measuring instrument for radar, TV and all electronic work. An optional delay of 0.55 microseconds assures entire observation of pulses. A pulse rise time of 0.035 microseconds is provided thru the video amplifier whose sensitivity is 0.5V p to p/inch. The response extends beyond 11 mc. A and S sweeps cover a continuous range from 1.2 to 12,000 microseconds. A directly calibrated dial permits R sweep delay readings of 3 to 10,000 microseconds in three ranges. In addition, R sweeps are continuously variable from 2.4 to 24 microseconds; further expanding the oscilloscope's usefulness. Built-in crystal markers of 10 or 50 microseconds make its time measuring capabilities complete. The SAR PULSESCOPE can be supplied directly calibrated in yards for radar type measurements. Operation from 50 to 400 cps at 115 volts widens the field application of the unit. Countless other outstanding features of the SAR PULSESCOPE round out its distinguished performance.



CIRCLE 202 ON READER-SERVICE CARD FOR MORE INFORMATION

RAYONIC® Cathodo Ray Tubes

and Other Associated Equipment

PRECISION PHASE MEASUREMENT

0.00001 cps to 500 megacycles, accuracy \pm 0.1 $^{\circ}$



Type 405 Precision Phase Meter has its meter reading independent of both signal amplitude and frequency over wide ranges. 0.3 volt to 120 volts rms and 8 cps to

100 kc. The accuracy is $\pm \frac{1}{4}^{\circ}$ relative and $\pm 1^{\circ}$ absolute at any range for symmetrical waveforms of any shape. Price-\$485.00 each.

Type 205 Precision Phase Detector can be used to measure time delay or phase angle with an accuracy of 1% or 0.1° from 100 kc to 15 megacycles. Price-\$445.00 each.

Type 202 Vectorlyzer can be used to measure phase angle, vector sum or vector difference of two voltages, or magnitude and phase angle of an unknown impedance. The frequency range is 8 cps to 500 megacycles. Price-\$445.00 each.

Type 1026 Phase Angle Counter can be used to measure phase angle down to .00001 cps with an error less than $\pm 0.5^{\circ}$ or ± 1 count per 100,000. Price-\$948.00 each. Write Department ED5 for data. ADVANCE ELECTRONICS CO., INC., 451 HIGHLAND AVE., PASSAIC, N. J.

CIRCLE 203 ON READER-SERVICE CARD FOR MORE INFORMATION



CIRCLE 204 ON READER-SERVICE CARD FOR MORE INFORMATION

Plastic Film Capacitors Take -65° to $+165^{\circ}$ C Temperatures



High-temperature "XC" plastic film dielectric capacitors feature high insulation resistance, low power factor, and low dielectric - absorp-

tion. Operating temperature range is from -65° to +165°C. Minimum insulation resistance at 25°C, measured with an applied potential of 100v and an electrification time of 2 minutes, is 75,000 megohmmfds min, but need not exceed 200,000 megohms.

The capacitors are hermetically sealed and also meet moisture resistance and vibration specs of Mil-C-25A. In addition to tubular types, other case styles such as bathtub and rectangular are available. Capacitors are built to withstand a d-c voltage equal to 200% of the rated voltage for 1 minute at 25°C. The Gudeman Co., Dept. ED, 340 W. Huron St., Chicago 10, Ill.

CIRCLE 205 ON READER-SERVICE CARD FOR MORE INFORMATION

Ammeters, Voltmeters Moving-Iron Vane 0.2% Accuracy



These "AEC" (Allgemeine Elektricitaets - Gesellschaft) movingiron instruments are of the 0.2% precision class. Both ammeters and voltmeters are available in a variety of ranges (and in multi-

range units) from 30/60ma to 6 amp, and 15/30/75v to 150/300/450/600v.

Frequency range of all ammeters is d-c and 15-300cy; of voltmeters is d-c and 15-100cy. Units are available with temperature compensation for frequencies to 400cy. Power consumption is low, and the instruments are easily read. Donald C. Seibert, Importer, Dept. ED, Box 281, Wilmington, Del.

CIRCLE 206 ON READER-SERVICE CARD FOR MORE INFORMATION

If you need a special component, send a brief statement of your specifications addressed to Bulletin Board, Electronic Design, 19 E. 62nd St., New York 21, N. Y. Include your complete address.



The unusual flexibility of Gries' die casting techniques may answer your small parts prob-lems. With almost unlimited design latitude, your designs—whether simple or complex—can be cast in zinc alloy, in one automatic operation.

FACT-FILLED BULLETIN

-showing how Gries' ingenious, economical operations can solve your problems.

Send today for your copy, samples and prices.

GRIES REPRODUCER CORP. 1

40 Second St., New Rochelle, N. Y. . Phone NEw Rochelle 3-8600

CIRCLE 207 ON READER-SERVICE CARD FOR MORE INFORMATION

on quantities of 100,000 to many millions.



GRIEVE-HENDRY CO., INC.

1419 W. Carroll Ave. Chicago 7, III. Expert Dept. 306 W. Washington Blvd., Chicago 6, Illinois CIRCLE 208 ON READER-SERVICE CARD FOR MORE INFORMATION

America's most complete line ROTARY **POWER SUPPLIES**

ROTARY POWER IS BEST

The "clop-clop" of "Old Bess" gave Grandma's buggy ride more vibration than the smooth Rotary Power of today's modern au-tomobiles. ROTARY POWER is best for mobile radio, too . . . and for all DC to AC conversion . . . smoother . . . more dependable.





DC TO AC CONVERTERS

For operating tape re-corders, dictating ma-chines, amplifiers and other 110-volt radio-

audio devices from DC or storage batteries. Used by broadcast studios, program producers, utives, salesmen and other "field workers".

DUO-VOLT GENEMOTORS

The preferred power supply for 2-way mobile radio installations. Operates from either 6 or 12-valt batteries. Carter Genemators are standard equipment in leading makes of auto, aircraft, railroad, utility and marine communications.

CHANGE-A-VOLT DYNAMOTORS



Operates 6-volt mobile radio sets from 12-volt automobile batteries . . . also from 24, 32 and 64-volt battery power. One of many Carter Dynamotor models. Made by the world's largest, exclusive manufacturer of rotary power supplies.

BE SURE . . . BE SATISFIED



BE SURE . . BE SATISFIED

AC can be produced by reversing the flow of DC, like throwing a switch 120 times a second. But ROTARY converters actually generate AC voltage from an alternator, same as utility stations. That is why ROTARY power is such clean AC, so dependable . . essential for hash-free operation of recorders from DC power.

MAIL COUPON for illustrated bulletin with complete mechanical and electrical specifications and performance charts. Carter Motor Co., Chicago 47.

CARTER MOTOR CO. CARTER MOTOR CO.
2664 N. Mamplewood Ave.
Chicago 47, Illinois



Please send illustrated literature containing com-plete information on [] Carter "Custom" Con-verters and [] Dynamotor Power Supplies

Address CityState

CIRCLE 209 ON READER-SERVICE CARD

Impedance Comparator Permits Rapid Testing



Impedance Comparator Model 1010 gives percentage deviation of impedance directly in both sign and magnitude on a zerocentered meter. Three full - scale ranges are provid-

ed: $\pm 5\%$, $\pm 10\%$ $\pm 20\%$. The impedance limits are: resistance, 5 ohms to 5 megohms; capacitance, 50mmfd to 20mfd; inductance, 100µh to 80h. Operating frequencies are 1000cy or 10,000cy. The Industrial Test Equipment Co., Dept. ED, 55 E. 11th St., New York 3, N. Y.

CIRCLE 210 ON READER-SERVICE CARD FOR MORE INFORMATION

Glow-Tip Switches Can be Located in Dark



Every switch in this firm's "Quiette Light" switch line ("Lifetime", "Interchangeable", and "Junior") can now be supplied with a radioactive luminous button

situated in the tip of the operating lever. These "Glow-Tip" buttons will glow continuously, since unlike fluorescent-type materials, radioactive luminuos material is not dependent upon daylight to build up luminous properties. The Arrow-Hart & Hegeman Electric Co., Dept. ED, Hartford, Conn.

CIRCLE 211 ON READER-SERVICE CARD FOR MORE INFORMATION

Dynamic Balancer Takes Diameters to 20"



A fully electronic dynamic balancer, Model 5V-6 will handle any rotating body from 4 oz to 100 lb, yet is simple enough that operation can

be learned in less than an hour. A bench model, it needs very little space and a minimum of fixturization. Within its weight-handling range, it will balance such units as fans, armatures, blowers, pulleys, crankshafts, drums, propellers, and impellers. Micro Balancing, Inc., Dept. ED, Herricks Rd., Garden City Park, N. Y.

CIRCLE 212 ON READER-SERVICE CARD FOR MORE INFORMATION



RADAR TRANSFORMERS AND INDUCTORS



SKILLED ASSEMBLERS AND DESIGN ENGINEERS work hand in hand to produce the prototype oil-filled radar transformers and inductors for your system development projects.

SEPARATE DESIGN DEPT. AND MODEL SHOP ASSURE

Quick shipment of prototype radar transformers


Once you've told us what you want, work begins at once. We've pooled design engineers and a team of skilled assemblers in a separate section . . . organized to deliver prototype oil-filled units for your radar experimental or system development projects in a hurry. Small orders are also filled in our high-speed model shop to avoid production-line delays. There's no waiting around for completion of larger projects. You're assured fast shipment on all orders.

Progress Is Our Most Important Product

GENERAL ELECTRIC

SEND ME YOUR NEW RADAR	COMPONENT BULLETIN
General Electric Co., Section 8434-2 Schenectady 5, New York	Market Market
Name	() THAN TOWN POR WALLAND
Address	
City	
State	

CIRCLE 213 ON READER-SERVICE CARD FOR MORE INFORMATION



WESTINGHOUSE NEW SILICON POWER RECTIFIER puts you ahead...

High-temperature operation. Exhaustive tests have shown that these units are capable of operation up to 200°C with no detectable aging in their characteristics.

In rectifier efficiency. Forward voltage drop reaches only 0.85 volts at 40 amperes, 190°C junction temperature. Efficiency is over 99%. Ratings up to 200 volts maximum peak inverse are available in four classifications: 50, 100, 150 and 200 volts.

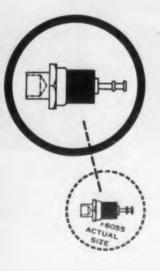
In compact design. Westinghouse silicon power rectifier (shown actual size above) takes only 1/50th the volume of the comparable selenium rectifier.

Write today for your free application Facts Folder describing the full range of silicon power rectifier characteristics. These rectifiers are available for immediate delivery. Call your local Westinghouse sales office, or write: Westinghouse Electric Corporation, 3 Gateway Center, P.O. Box 868, Pittsburgh 30, Pa. J-80002





Terminals Insulated with Plaskon Alkyd



Miniature and standard sizes of Plaskon Alkyd insulated terminals are available from this firm. The terminals, with fiberglass fillers, give high mechanical strength, are and flame resistance, and dielectric qualities. Compared with ceramic insulators, the load life is greatly improved, there is more resistance to moisture, and the terminals have improved temperature characteristics as well as ability to

dissipate heat. Lerco Div., Lynn-Deatrick, Inc., Dept. ED, 501 S. Varney St., Burbank, Calif.

CIRCLE 215 ON READER-SERVICE CARD FOR MORE INFORMATION

Rotary Switch A 30-Point 6-Level Unit



The Type E-RVF is a 30-point, 6-level rotary switch available with either two rows of contacts per level or one row of contacts and one common ring contact. Each wiper consists of two flat bifurcated springs, providing double contact surfaces at each

level. These surfaces are in the form of "feet" at the end of each wiper spring. They make contact at the "heel" and break with a snap action at the "toe". North Electric Co., Dept. ED, Galion, Ohio.

CIRCLE 216 ON READER-SERVICE CARD FOR MORE INFORMATION

Temperature Probes Provide High Outputs



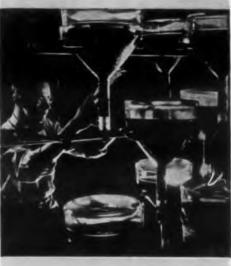
High resistance (20,000 ohms) temperature probes, when used with this firm's "TME" bridge network, provide 5v output signals (without amplification) for as little as 150°

temperature change. Probes are available in varied configurations for measuring fluid, surface, structure, air, hydraulic line, cylinder head, and subminiature component temperatures. Arnoux Corp., Dept. ED-4, Box 34628, Los Angeles, Calif.

CIRCLE 217 ON READER-SERVICE CARD FOR MORE INFORMATION



'dag' Colloidal Graphite improves CRT performance



Coat inside walls of CRTs with a dispersion of 'dag' Colloidal Graphite in de-ionized water to retard secondary emission and adsorb gases. The resulting film also acts as an electrical conductor and a ray-focusing material.

A 'dag' dispersion in lacquer, sprayed onto exterior tube surfaces, dries in one to two minutes and produces a smooth, black, adherent, conductive coating on any type of glass. Once thoroughly dried, the film is resistant to removal by water.

You'll find a surprising number of ways to use 'dag' dispersions described in our free booklet on 'dag' Colloidal Graphite for electronics and electrical applications. Write for Bulletin No. 433-P12.

Dispersions of melyhdenum disulfide are available in various carriers. We are also equipped to do cuetom dispersing of solids in a wide variety of carriers.

ACHESON COLLOIDS COMPANY

- PORT HURON MICHIGAN
...also Acheson Colloids Ltd

ISO ACHESON COLLOIDS LTD London, England



CIRCLE 218 ON READER-SERVICE CARD

In

ELECTRONIC DESIGN

1956

will

reach

your

desk

24

times

Audio Oscillator A Wide-Range Lab Unit




The Model 301A Audio Oscillator is a compact, reliable, wide-range general-purpose laboratory audio oscillator. Covering the range from 10cy to 1.0Mc in five steps, the oscillator is packaged in a unit only 9-5/32" x 8-11/16". Ifum level is less than 0.1% of rated output; and distortion is less than 1%. Shasta Div., Beckman Instruments,

Inc., Dept. ED, P. O. Box 296, Station A, Richmond, Calif.

CIRCLE 220 ON READER-SERVICE CARD FOR MORE INFORMATION

Aluminum Inserts For Molded Plastics



A line of standardized aluminum inserts for molded plastics is offered by this firm. Holes are tapped to maximum depth for overall length with Class II

threads (to meet ASME specifications) in sizes from 4-36 to 12-24. The outside knurl is extremely coarse, affording exceptional holding power against high torque. Yardley Precision Products Co., Dept. ED, 48 E. Afton Ave., Yardley, Pa.

CIRCLE 221 ON READER-SERVICE CARD FOR MORE INFORMATION

Radio Noise Filter Weighs only 7/8 oz



This small, lightweight, dual Pi noise filter for actuator motors consists of four 0.5mfd capacitors and two 0.5mh toroids, and is rated at 2amp 200v d-c. It is only 7/8" x 7/8" x 9/16" in size, and weighs 7/8 oz. The unit brings noise level

far below MIL-I-6181 requirements throughout the frequency spectrum. The dielectric is epoxy resin, for operation at 300°F. Electronic Specialty Co., Miniature Components Div., Dept. ED, 5121 San Fernando Rd., Los Angeles 39, Calif.

CIRCLE 222 ON READER-SERVICE CARD FOR MORE INFORMATION



six-position

TURRET ATTENUATOR

featuring PULL-TURN-PUSH action

FREQUENCY RANGE: dc to 3000 mc.

CHARACTERISTIC IMPEDANCE: 50 ohms.

CONNECTORS: Type "N" Coaxial female fittings each end.

AVAILABLE ATTENUATION: Any value from 1 db to 60 db.

VSWR: 1.2 max., dc to 3000 mc/s, values from 10 to 60 db. As value decreases below 10 db, VSWR increases to not over 1.5.

ACCURACY: ± 0.5 db.

POWER RATING: One watt sine wave power dissipation.

SINGLE "IN-THE-LINE" ATTENUATOR PADS and 50 ohm COAXIAL TERMINATIONS

This new group of pads and terminations features the popular Type C and Type N connectors, and permits any conceivable combination of the two styles. For example, the two connector types, either male or female, can be mounted on the same attenuator pad, with or without flanges, so that it may serve as an adapter as well as an attenuator. Frequency range, impedance, attenuation, VSWR, accuracy and power rating are as designated above. Send for free bulletin entitled "Measurement of RF Attenuation."



STODDART AIRCRAFT RADIO Co., Inc.

C644-J Santa Munica Blvd Hollywood 38 California - Hollywood 4 9294

CIRCLE 223 ON READER-SERVICE CARD FOR MORE INFORMATION



MODEL MA2850



MODEL MA640



MODEL MA65

RUGGED . ACCURATE . TUBELESS

MAGNETIC AMPLIFIER DC SOURCES

Sorensen MA-NOBATRONS* have been designed for industrial applications and unattended installations where the utmost in maintenance-free service is required.

SPECIFICATIONS

	MODEL MA65	MODEL MA 640	MODEL MA 2850
INPUT	105-125VAC,	1Ø, 60 cyclos	190-230VAC, 3Ø, 60 cyclos 4-wire wye
OUTPUT	6VDC, adj. ±10%	4.5-7.7VDC, adj.	23-32VDC, adj.
LOAD RANGE	0-5 amperes	0-40 amperes	0-50 amperes
REGULATION	±1.0% for any	combination of line an	d load conditions
RECOVERY TIME	0.15 seconds under worst conditions	0.2 seconds under worst conditions	0.5 seconds under worst conditions

Contact your local Sorensen representative, or write for further information. If you have special requirements in magnetic amplifier DC sources, write or call the Applications Engineering Department, and your problem will receive prompt attention.

SORENSEN & COMPANY, INC. . 375 FAIRFIELD AVE., STAMFORD, CONN.

*Reg. U.S. Pat. Off.

CONTROLLED POWER FOR



RESEARCH AND INDUSTRY

CIRCLE 224 ON READER-SERVICE CARD FOR MORE INFORMATION

Directional Couplers Cover 225-4000Mc




Four new models of wide-band coaxial directional couplers are valuable for microwave power monitoring and

measurement, or as fixed attenuators. Available in 20db or 30db coupling values, each coupler covers the complete range of the most widely used bands: 225-460Mc, 460-950Mc, 950-2000Mc, and 2000-4000Mc. The coupling variation over the frequency range of each coupler is less than 1db, while the directivity is higher than 20db over the full band. The vswr of the primary arm is less than 1.15 in all models. The Narda Corp., Dept. ED, Mineola, N. Y.

CIRCLE 225 ON READER-SERVICE CARD FOR MORE INFORMATION

Power Rectifiers Parts Under Constant Pressure




Cells range in physical size from 1" x 1" to 5" x 6" and, with convection cooling, are rated from 0.180amp to 10.0amp per cell on a single-phase

full-wave bridge basis. These ratings are in accordance with the latest NEMA approved specifications for standard applications.

Featured is a "solid stack" assembly in which all mounted parts are under constant pressure provided by end springs. Union Switch & Signal, Div. of Westinghouse Air Brake Co., Dept. ED, Pittsburgh 18, Pa.

CIRCLE 226 ON READER-SERVICE CARD FOR MORE INFORMATION

Coupling Uses Collet Principle



This coupling utilizes a modified collet principle for instant locking and unlocking. When engaged, it is free to swivel, yet has 80% of the plug shoulder in com-

plete contact with the collet fingers. This new unit has been in constant service during two years of testing on pneumatic and fluid applications.

Double-valve and straight-thru couplers are available on special order. R. S. Corcoran Co., Dept. ED, P. O. Box 1404, Joliet, Ill.

CIRCLE 227 ON READER-SERVICE CARD FOR MORE INFORMATION



But why MEN over 45?

Our doctors still don't know why, but if you are a man over 45 you are six times as likely to develop lung cancer as a man of your age twenty years ago. They do know, however, that their chances of saving your life could be about ten times greater if they could only detect cancer long before you yourself notice any symptom. (Only 1 in every 20 lung cancers is being cured today, largely because most cases progress too far before detected.)

That's why we urge that you make a habit of having your chest X-rayed every six months, no matter how well you may feel. The alarming increase of lung cancer in men over 45 more than justifies such precautions. Far too many men die needlessly!

Nov

insu

min

Alky

sta

line

eigl

tarı

bas

ical

and

Our new film "The Warning Shadow" will tell you what every man should know about lung cancer. To find where and when you can see this film, and to get life-saving facts about other forms of cancer, phone the American Cancer Society office nearest you or simply write to "Cancer"—in care of your local Post Office.

American Cancer Society




Lerco

electronic hardware

NOW ~ the name

to specify for molded insulated terminals



Now you can select from three types of molded insulation in the new Lerco line of insulated terminals, including Phenolic, Melamine, and the new Alkyd with fibre glass fillers. Select, too, from standard or miniature sizes in this most complete line, ready from stock for immediate delivery in eighteen different types. Standard Lerco insulated terminals are silver plated and treated to prevent tarnish. Other finishes available on request. All bases and hardware cadmium plated. High mechanical strength, outstanding arc and flame resistance, and excellent dielectric constant are guaranteed.

ALWAYS CALL LERCO FOR

- Diode clips Terminals
- Terminal boards
- Taper pin terminals
- Stand-offs Plug assemblies
- Inserts Sockets

955

- Receptacles Bushings
- Printed circuit hardware



CIRCLE 229 ON READER-SERVICE CARD

Power Supply Rated to 20amps at 125v



The Model "GF"
Universal D-C
Power Supply converts a-c to as much as 125v d-c, continuously variable. Rated for loads up to 10amp continuous and 20-amp intermittent, the unit is filtered

to less than 1% a-c ripple at 10amp. Special forcedair cooling increases rectifier life and the margin of continuous operational safety. Electro Products Laboratories, Dept. ED, 4501 N. Ravenswood Ave., Chicago 40, Ill.

CIRCLE 230 ON READER-SERVICE CARD FOR MORE INFORMATION

Crystal Holder For Use with Tripolar Diodes



The miniaturized crystal holder, SL-101, is for use with the new Sylvania Tripolar crystal diodes, types 1N358, 1N369, and 1N-

369A. The holder incorporates a broad-band bead, which provides a minimum bandwidth of 1 to 12.4kMc. When it is terminated in a matched load, the maximum vswr is 1.6 over the specified frequency range. Input is a type N male connector; the output is a 50 ohm "Microdot" receptacle. Sage Laboratorics, Inc., Dept. ED, 38 Guinan St., Waltham 54, Mass.

CIRCLE 231 ON READER-SERVICE CARD FOR MORE INFORMATION

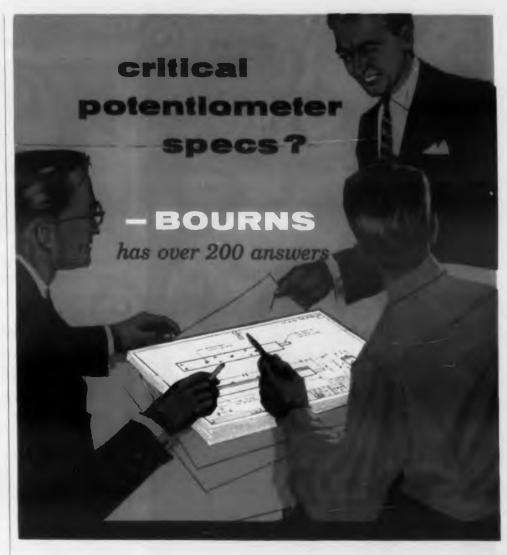
Mercury Vapor Rectifier For High Voltage Uses



The high-voltage mercury vapor rectifier tube, type 6693, is designed for high and medium voltage rectification. The tube will deliver 9amp up to 12kv in a

full-wave, 3-phase power supply. Three tubes, in a 3-phase half-wave power supply, will deliver 6kv at 9amp, using only one filament transformer. Difficulties due to oxidation of the base contact surfaces have been eliminated. Amperex Electronic Corp., Dept. ED, 230 Duffy Ave., Hicksville, L. I., N. Y.

CIRCLE 232 ON READER-SERVICE CARD FOR MORE INFORMATION



To fit numerous applications. Bourns has 200 designs of miniaturized, high-performance sensing instruments on file. These designs are either standard types, or variations made to meet critical electrical and environmental specifications. The pressure potentiometer designs range from $\frac{1}{2}$ to 10,000 p. s. i. Linear motion units provide travels of $\frac{1}{8}$ " to 30", and you can choose from a wide variety of resistance ranges.

The Instrument you need may be among these Bourns designs—ready for production from parts in stock. Or one of the designs now on our boards may meet your specs. If not, we will gladly consider developing the instrument you require. Send us your specifications—your problem may already be solved.





JOURNS LABORATORIES

6135 Magnolia Avenue, Riverside, California Technical Bulletins on Request, Dept. 232

CIRCLE 233 ON READER-SERVICE CARD FOR MORE INFORMATION





Interchangeable DC and Universal AC motor—1500 Series (113" diameter). Horsepower: 0.02. Drives co-axial transfer switches and actuators. Series, split-series, shunt or compound windings. 6 to 30 volts D.C. 115 volts, 60-cycle, A.C. Torque up to 2 az. inch Brake and speed governor optional.

We'll show you a broad selection of standard Motordyne fractionals. Sizes run as small as 11/16 inch diameters ...power ranges from 1/1000 to 1/2 h.p. All types withstand high ambients and altitudes. If your needs are special, we put a veteran design staff at your disposal.

Manufacturers
of Fractional
h.p., D.C.
Motors,
Synchronous
A.C. Motors,
Induction
Motors,
Dynamoters,
Inverters,
and MotorTachometers.

Close engineering traison. Starting with a bare idea, or your specs, Motordyne's able engineering group will quickly design a new motor, or a modification... or suggest compromises that save you money. The prototype is developed in a few weeks. Then Motordyne swings promptly into manufacture. Modern equipment and large capacity assure prompt deliveries.

Catalog will be sent on request.


MOTORDYNE, INC.

2661 SOUTH MYRTLE AVENUE, MONROVIA, CALIFORNIA

CIRCLE 234 ON READER-SERVICE CARD FOR MORE INFORMATION

Dynamic Pickup

For Low Pressure Measurements



This unit measures either gage or differential pressure in the ranges 0.00-0.05psi and 0.00-1.00psi. High accuracy and resolution characteristics make the pickup particularly suitable for sensitive airflow measurements, vacuum equipment studies, precision altimeters, and

medical research equipment. Special construction minimizes acceleration sensitivity. Dynamic Instrument Co., Inc., Dept. ED, 28 Carleton St., Cambridge, Mass.

CIRCLE 235 ON READER-SERVICE CARD FOR MORE INFORMATION

Phenolic Coil Form For Printed Circuitry




This phenolic coil form, Type SPC, is for printed circuitry. It is available in two diameters with four terminals each, and can be dip soldered after mounting.

The coil form comes complete with threaded slug. The terminal collar is securely fastened to the form. The unit mounts through four

holes, as required by the number of terminals. When mounted, the smaller unit is 3/4" high x 0.219" diam, and the larger unit is 3/4" x 0.285" diam. Cambridge Thermionic Corp., Dept. ED, 445 Concord Ave., Cambridge 38, Mass.

CIRCLE 236 ON READER-SERVICE CARD FOR MORE INFORMATION

Drafting MachineOffered at Low Cost



This accurate, Swedish, drafting machine is offered at a low price. It is constructed of cold-drawn steel tubing and accurately machined steel and plastic parts. It

sets and holds any angle. The protractor head reads from 90° through 0° to 45° with automatic quick-set lock every 15°: the head also locks easily at any desired angle between the 15° stops. Walpole Co., Dept. ED, 419 Babylon St., Boston 16, Mass.

CIRCLE 237 ON READER-SERVICE CARD FOR MORE INFORMATION

Need a <u>complete complement</u>* of High Voltage Capacitors for developmental color TV?

Leaders for over two years in experimentation with component parts for color TV, Jeffers Electronics has developed this first complete complement of high-voltage capacitors.

Drawings and additional technical information furnished on request. Complete kits of high-voltage capacitors listed below available at nominal cost.

Each kit includes the following units:

No. per kit	Capacity	Voltage Rating
1	10,000 MMFD	6KV
1	2,000 MMFD	30KV
1	500 MMFD	30KV
2	1,000 MMFD	10KV
3	1,200 MMFD	15KV

• Typical quantities proposed

JEFFERS ELECTRONICS DIVISION SPEER CARBON COMPANY Du Bois, Pennsylvania

Other Divisions: Speer Resistor International Graphite & Electrode

CIRCLE 238 ON READER-SERVICE CARD FOR MORE INFORMATION



CIRCLE 239 ON READER-SERVICE CARD FOR MORE INFORMATION

ELECTRONIC DESIGN • November 1955



TUBE TESTER

Test all types of Voltage Regulator (VR) tubes. Indicates striking voltage, regulating voltage and current

ed.

ed!

- New, Improved Short Indicator Test ly in ohms.
- New, Low Plate and Screen Voltages facilitate testing of miniature or subminiature tubes
- New, Heater Current Measurements to determine the amount of current drawn by the heater of a single tube or in a series-string.
- New, Greatly Extended Micromho Range . . . 600 icromhos to 60,000 micromhos.
- New, Selenium Rectifier and Germanium Diode Test. Tests Series Heater-String (600 MA) tubes.

THE HICKOK ELECTRICAL INSTRUMENT COMPANY 10525 Dupont Avenue • Cleveland 8, Ohio

CIRCLE 240 ON READER-SERVICE CARD FOR MORE INFORMATION



Handle Many Different Jobs

"Diamond H" Series R hermetically sealed aircraft type relays perform outstandingly over such a broad area that they are frequently used to do many different types of jobs in a given application. For example, they give excellent reliability in dry circuits yet will carry up to 10 amperes in power circuits . . . or even 20 amperes for reduced life requirements.

Savings inherent in uniform size and mounting arrangements for one relay family can be multiplied by the lower inventory of spare parts needed when a single model is used for two or more functions. Matching or surpassing requirements of USAF Spec. MIL-R-5757B as well as important provisions of MIL-R-25018, tens of thousands of Series R 4 PDT and DPDT relays are in use, engineered for:

Various brackets of vibration resistance from 10 to 2,000 cps. temperature ranges from -65° to +200° C, coil resistances from 1 to 50,000 ohms, operational shock resistance of 30, 40 or over 50 "G" and mechanical shock resistance to 1,000 "G", contact capacities from 350 V., D. C., 400 MA, to 10 A., at 30 V., D. C., as well as signal circuits.

For complete information, send for a copy of Bulletin R-250.

THE HART MANUFACTURING COMPANY

210 Bartholomew Avenue, Hartford, Conn.

CIRCLE 241 ON READER-SERVICE CARD FOR MORE INFORMATION

ELECTRONIC DESIGN • November 1955

Variable Delay Network Works Between Matched Impedances



Unlike tapped delay lines which must be terminated in a high impedance at the selected tap, the No. 300 Series Variable Delay Network provides a variable delay between matched imped-

ances. Available in ranges of 2µsec and 2000µsec, the network affords flexibility in obtaining long delays, with time delay proportional to angular rotation of the control shaft. ESC Corp., Dept. ED, 534 Bergen Blvd., Palisades Park, N. J.

CIRCLE 242 ON READER-SERVICE CARD FOR MORE INFORMATION

Mechanical Assemblies Vacuum-Tight Units



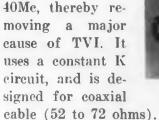
This firm's line of mechanical assemblies, which is comprised of specially designed hermetic "Vac-Tite" seals for

economy and mounting security, has been expanded and now includes color-coded terminal plates, lockring safety seals, attached bracket seals, unit headers, and terminal strips. These units have integrally glassed assembly terminals which eliminate the need for soldering terminals to enclosure covers. Hermetic Seal Products Co., Dept. ED, 33 S. 6th St., Newark 7, N. J.

CIRCLE 243 ON READER-SERVICE CARD FOR MORE INFORMATION

Low Pass Filter Suppresses Radiation Above 40Mc

This low pass filter suppresses radiation of all frequencies a bove



There is negligible insertion loss; and 35db or more attenuation above 50Mc. It will handle up to 200w of r-f power. American Electronics Co., Dept. ED, 1203-05 Bryant Ave., New York 59, N. Y.

CIRCLE 244 ON READER-SERVICE CARD FOR MORE INFORMATION



This new booklet helps you pick the right alloy for special springs

Are you designing a spring that must stay strong to resist fatigue and relaxation above 500°F? Above 700°F?

Do you want a spring that withstands corrosion? One that is non-magnetic or has special electrical properties at high temperature?

You'll find facts that help you in a brand new publication, "Inco Nickel Alloy Helical Springs."

It contains complete information, collected for the first time, on springs of Monel* nickel-copper alloy, Inconel* nickel-chromium alloy, and the age-hardenable Inco Nickel Alloys with favorable spring properties ... design data and formulae . . . facts about corrosion resistance . . . production and properties of spring wire and springs . . . heat-treatment.

Send for your free copy of this booklet - now. Just fill in the coupon and mail it.

*Registered Trademark

The International Nickel Company, Inc.

67 Wall Street, New York 5, N. Y. Please send me a free copy of

E.D. 11-55 "Inco Nickel Alloy Helical Springs."

Name	Title	
Company		
Address		
City	Zone	State

CIRCLE 245 ON READER-SERVICE CARD FOR MORE INFORMATION

here's how to get the fast, precise answers you need

for: audio frequency waveform analysis

ULTRASONIC WAVEFORM ANALYSIS

RF, VHF and UHF SPECTRUM ANALYSIS

☐ MICROWAVE SPECTRUM ANALYSIS

SONIC AND ULTRASONIC FREQUENCY RESPONSE TRACING

...and many other analysis and the pioneer measurement problems...

consult.

the pioneer—
for instruments
designed to your needs.

PANORAMIC

RADIO PRODUCTS, INC.

Shown here are just a few of the many instruments Panoramic has designed to meet your needs for rapid yet accurate analysis and measurement. Send for Panoramic's Catalog and find out how Panoramic can give you the right answer to your research, development and production problems. Our specialists are available for consultation without obligation.

LP-1—AP-1 PANORAMIC SONIC ANALYZER for Audio Frequency Waveform Analysis—20 cps—20 kc.

SB-7a—PANORAMIC ULTRASONIC ANALYZER for Ultrasonic Waveform Analysis—1 kc—300 kc.

SB-8b, SA-8b, SC-8b — PANALYZOR, PANADAPTOR and PANORAMIC INDICATOR for RF, VHF and UHF Spectrum Analysis.

SPA-1—PANORAMIC SPECTRUM ANALYZER for Microwave Spectrum Analysis—50 mc—4000 mc.

SG-1—PANORAMIC SWEEP GENERATOR for Sonic and Ultrasonic frequency response tracing—20 cps—200,000 cps with one instrument.

PIBENN

Write today for complete Catalog and prices. Inquiries invited for development of special Panoramic analyzers.

PANORAMIC RADIO PRODUCTS, INC.

15 S. Second Ave., Mount Vernon, N.Y., MO 4-3970
CIRCLE 246 ON READER-SERVICE CARD FOR MORE INFORMATION



Battery Charger In Variety of Models



The "Style EW" Battery Charger is a "floating type", built to provide continuous service, with current control from a few mils to maximum. The high reverse characteristics of its selenium cells prevents the batteries from discharging through the rectifier.

Models are now avail-

able for 115v and 230v, single-phase input, and outputs of 0-1amp, 0-3amp, and 0-6amp for batteries of 12v, 24v, 48v, and 120v. The Electronic Rectifier Co., Dept. ED, 126 Argyle St., Rochester 7, N. Y.

CIRCLE 247 ON READER-SERVICE CARD FOR MORE INFORMATION

Signal Generator Combined With Sweep Unit



The "Sweepalator" will serve as a combined signal generator and sweep generator. It features decade switching, crystal CW or center frequencies, and wide-

range calibrated output. Specifications include: range, 10ke to 1.5Me; steps, 1ke in 3 decades; interpolation, calibrated 0-1ke; accuracy, 100cy; short term stability, ± 25 ey; harmonic content, 3% max; output, 3v rms; attenuator, 3v, 1v, 0.3v, 0.1v, 0.03v, 0.01v full scale; meter, calibrated 0-1v and 0-3v. Decade Instrument Co., Dept. ED, Box 153, Caldwell, N. J.

CIRCLE 248 ON READER-SERVICE CARD FOR MORE INFORMATION

Vane Axial Fan For Aircraft Electronic Units



This compact vane axial fan is less than 7" x 4" x 5-1/4". The unit delivers 60cfm at 5" pressure water gage, and 112cfm at 1". It is designed and built especially to meet the service re-

quirements of aircraft installations, is oil proof and explosion proof. Ilg Electric Ventilating Co., Dept. ED, 2850 N. Pulaski Rd., Chicago 41, Ill.

CIRCLE 249 ON READER-SERVICE CARD FOR MORE INFORMATION

Bendix

needs
ELECTRONIC
and

MECHANICAL ENGINEERS in

CALIFORNIA

DI

Unusual engineering positions in electrical and mechanical design of radar, sonar and telemetering are available. These positions, which are directly associated with our longrange projects for industry and for defense, are available at all levels.

Now nearing completion at Bendix-Pacific is the new Engineering Center. With more than 100,000 square feet of area it represents the latest and one of the most complete engineering facilities in the nation.

You are invited to consider becoming a member of this vital engineering group — with a forward looking company in Southern California.

Please fill in the coupon or write us for complete information.

W. C. Walker, Engineering Employment Manager Pacific Division, Bendix Aviation Corp. 11606 Sherman Way, North Hollywood, Calif.

Please send information.

I am a graduate engineer with ______degree.
I am not a graduate engineer but have _____
years experience.

Name.

Addres

City.

7--- CA-A-

CIRCLE 250 ON READER-SERVICE CARD

NOW... Noise Free A.C. Power!



NEW CURTISS-WRIGHT DISTORTION ELIMINATING VOLTAGE REGULATOR

- Reduces typical power line distortion to less than 0.3%
- Furnishes 1.4 KVA of distortion-free power
- Electronically regulates 115 V output to ±1%
- Recovery time less than 1/50 cycle
- Provides additional 4 KVA of ±1% electromechanically regulated power

印

D

955

- Electromechanical time constant only 0.6 seconds
- Electromechanical regulator, unlike usual magnetic voltage stabilizer, introduces no distortion or phase shift

Here at last is the ideal solution to the disturbing problem of harmonics and low frequency noise appearing in 115 V., 60 cps power sources. In one compact package, every laboratory can now obtain both

1) distortion-free, regulated power when needed, and simultaneously

2) a large supply of electromechanically regulated power for applications where normal line distortion is tolerable.

In addition to its general laboratory utility, this instrument is ideally suited for preventing instability and inaccuracy in a.c. computer system nulling operations. Many other applications. 230 V. model also available. Immediate delivery. \$1,689 f.o.b. Carlstadt, N. J. Write for details.

Component & Instrument Department



CIRCLE 251 ON READER-SERVICE CARD

ELECTRONIC DESIGN • November 1955

110v Power Supply Portable, Battery-Operated Unit



The "Carter-Pak" is a complete "carry-out" power plant in a package. The carrying case contains a 12v aircraft storage bat-

tery, a frequency-controlled d-c to a-c rotary converter, and a battery charger which can be plugged into any a-c outlet to replenish the battery when required. Output is 110v a-c for operating dictating machines, recorders, amplifiers, laboratory apparatus and similar equipment. Carter Motor Co., Dept. ED, 2644-A N. Maplewood Ave., Chicago 47, Ill.

CIRCLE 252 ON READER-SERVICE CARD FOR MORE INFORMATION

Coil Uses Ceramic Phenolic Covering



A ceramic phenolic covering holds both the coil and leads firmly in place in this unit, eliminating the need for terminals. Various colors may be provided in the covering. The OD of the ceramic form is ground to ± 0.002 " to insure uniform electrical characteristics. The forms are silicon impregnated. All metal parts are alloy plated. The coils meet all applicable MIL specs. National Coil Co., Dept. ED, 3001 N. Main St., Sheridan, Wyo.

CIRCLE 253 ON READER-SERVICE CARD FOR MORE INFORMATION

D-C Supply Output Set with 2mv Accuracy



Designed especially for instrument calibration work, the Model 406 D-C Supply features high resolution and excellent stability. Coarse, fine, and vernier output controls permit setting the output to within 2mv of the value desired over the entire 530v range. Regulation against 20% line

voltage change or 100ma load change is 0.01% or 50mv. Ripple is less than 1mv, and short term stability is better than 0.01%. John Fluke Mfg. Co., Inc., Dept. ED, 1111 W. Nickerson St., Seattle 99, Wash.

CIRCLE 254 ON READER-SERVICE CARD FOR MORE INFORMATION

announces ... IMMEDIATE DELIVERY



of TACHOMETER GENERATORS

Type MG 100 (MK 16 MOD 0) (Size 18)
Type MG 110 (MK 12 MOD 0) (Size 15)

CHARACTERISTICS	MG100	MG110
Voltage excitation at 400 cps	115/115	115/115
No load speed (min. RPM)	4800	4800
Stall Torque (min. in oz.)	2.35	1.45
Power input (nom. watts at stall)	9.5	6.1
R (nom. ohms at stall)	280	490
X (nom. ohms at stall)	575	890
Z (nom. ohms at stall)	640	1030
Reff. (nom. ohms at stall)	1400	2200
GENERAL CHARACTERISTICS		
Voltage excitation at 400 cps	115	115
Power input (nom. watts at stall)	5.4	5.4
R (nom. ohms at stall)	1012	1012
X (nom, ohms at stall)	1210	1210

Power input (nom. watts at stall) 5.4 5.4

R (nom. ohms at stall) 1012 1012

X (nom. ohms at stall) 1210 1210

Z (nom. ohms at stall) 1575 1575

Reff. (nom. ohms at stall) 2440 2440

Output Volts/1000 rpm 3.2 3.2

Phase Shift (nom. degrees) 5 5

Above Units may also be supplied with High impedance control windings in motor sections.

Write today for specifications and prices!



DESIGN, DEVELOPMENT and PRECISION
MANUFACTURING OF ELECTRONIC and ELECTROMECHANICAL COMPONENTS and SPECIALIZED SYSTEMS

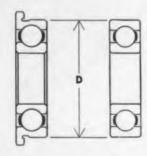
INFRA ELECTRONIC CORPORATION

ROSELAND, NEW JERSEY

CIRCLE 255 ON READER-SERVICE CARD FOR MORE INFORMATION

A NEW COST-SAVING FEATURE of Fafnir Flanged Instrument Bearings

Simplification of housing designs is made possible by the addition of flanged bearings with straight outside diameters in several sizes that match those of Fafnir unflanged or plain radial ball bearings. Now, one-size, straight bored housings may be planned. This new series of flanged bearings is available with or without shields. For additional information, write The Fafnir Bearing Company, New Britain, Connecticut.



FLANGED BEARING NUMBERS	OUTSIDE DIAMETERS	BORE	EXTRA SMALL SERIES RADIAL BEARING NOS.
F33K3	.3750	.1250	33K3
F33K5	.5000	.1875	33K5
FS1K7	.6250	.2500	\$1K7
FS3K	.8750	.3750	S3K



Atomizer Wash

PATHWAYS TO PRECISION

The atomizer wash given to Fafnir Instrument Ball Bearings illustrated at the left is typical of the extremes to which Fafnir will go to assure the maximum of consistent high quality. The operation takes place in air-conditioned areas where the air is slightly pressurized and thoroughly cleaned.



CIRCLE 256 ON READER-SERVICE CARD FOR MORE INFORMATION

D-C Power Supplies In Wide Variety of Ratings



Illustrated is a typical "Sel-Rex Reactronic", a regulated d-c power supply unit for continuous output of 5-amp at 150 v. Static regulation is ±1% from no load to full load. These units are

available from 4 to 300v capacities, current values from 1 to 50,000amp. Bart-Messing Corp., Dept. ED, 229 Main St., Bellville 9, N. J.

CIRCLE 257 ON READER-SERVICE CARD FOR MORE INFORMATION

Non-Abrasive Grommets For Aircraft and Electronic Uses



The S11154 series of non-abrasive one-piece grommets are fabricated of "Kelon-T" (Teflon). Designed for use in aircraft and electronic applications to guide cables and conduits through bulkheads, they resist chemical action and heat. The natural slipperiness of "Kelon-T" and smooth rounded edges minimize abrasion. They can be installed easily in blind

locations. Shamban Engineering Co., Dept. ED. 11617 W. Jefferson Blvd., Culver City, Calif.

CIRCLE 258 ON READER-SERVICE CARD FOR MORE INFORMATION

Thermistor Detectors Can Sense Infrared in 2Millisec



"Optitherm" Infrared Detectors can sense infrared radiation in as little as 2millisec, and are also rugged, stable, and long-lived devices. The sensitive

elements are 0.01mm rectangular flakes of thermistor material. The detectors are available with standard silver chloride or KRS-5 windows, or with special windows on order. Housings are hermetically sealed and do not require a vacuum. Barnes Engineering Co., Dept. ED, 30 Commerce Rd., Stamford, Conn. CIRCLE 259 ON READER-SERVICE CARD FOR MORE INFORMATION



CIRCLE 260 ON READER-SERVICE CARD FOR MORE INFORMATION

A Motor for LOW SPEED OPERATION




If you are now manufacturing a product or developing a product where you need motion at slow speed, here is the motor for you. Hundreds of thousands now in use on cooking appliances, vending, coin operated, amusement, and advertising displays.

These AC gear motors are precision built and are being manufactured in volume for immediate delivery. For further information, send the requirements of your application to us. Special motors are built to meet your new product needs. Write today for data sheet.

TOTORESEARCH COMPHNY
1600 JUNCTION AVENUE
RACINE, WISCONSIN

SPECIAL INDUCTION MOTORS

CIRCLE 261 ON READER-SERVICE CARD FOR MORE INFORMATION



CIRCLE 262 ON READER-SERVICE CARD FOR MORE INFORMATION

INSTRUMENT and CONTROL KNOBS at Interesting Prices! — no Tooling



See us for "best buys" in standard parts



Parts of hard-finish thermosetting plastic Readily available—often in stock



Many more models than illustrated-most in complete size ranges



Send for complete catalog

KURZ-KASCH,INC.

Standard Parts Division 1422 S. Broadway, Dayton 1, Ohio

CIRCLE 263 ON READER-SERVICE CARD FOR MORE INFORMATION

ELECTRONIC DESIGN • November 1955

Variable Speed Reducer

1/3hp Unit Weighs only 5-1/4 lb



The Model 143 "Zero - Max" infinitely variable speed reducer has a constant torque rating of 30 in-lb throughout its speed range of true zero to 1/4 the input speed (0-450-

rpm with an 1800rpm input speed). At about 400 rpm it is rated at 1/3hp. Speed can be changed while running. Heat is not developed at zero speed. It weighs 5-1/4 lb. Revco, Inc., Dept. ED, 2 E. Franklin Ave., Minneapolis, Minn.

CIRCLE 264 ON READER-SERVICE CARD FOR MORE INFORMATION

Tube Test Kit Takes All Radio and TV Tubes



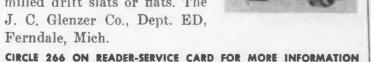
Tube Tester Kit 327A will test all tubes in use in all current-model radio, FM, and TV sets, including color TV. Free point selector system circuitry protects against obsolescense, and double fuse protection for both the meter and transformer gives protection against damage. The tester pro-

vides for reactivating picture tubes. General Electronic Equipment Co., Dept. ED, Mantua and Glendale Sts., Easton, Pa.

CIRCLE 265 ON READER-SERVICE CARD FOR MORE INFORMATION

Adapter Nut With Floating Lock

This adjustable "Glenlock" adapter nut with a "floating lock" has been used on production by one of the "big three" auto companies for over a year and is now available to industry. The "floating lock" is hinged into the nut itself by peening, so it cannot come off. Yet it is a separate piece that moves freely in locking and unlocking. They lock over milled drift slats or flats. The J. C. Glenzer Co., Dept. ED, Ferndale, Mich.







NO CERAMICS NO PAPERS

ONE TYPE REPLACES ALL THREE





HANDLE

600V - 1000V - 1500V OPERATING MIN.

- * 125°-150°C OPERATING TEMP.
- * HIGHLY MOISTURE PROOF
- * IDEAL FOR PRINTED CIRCUITS
- NON-INDUCTIVE . CEMENTED COATED PLASTIC FILM

The Greatest Advance vet made in small capacitors

ANOTHER DUMONT First DESIGNED BY DUMONT ENGINEERS . . .

Send for Descriptive Bulletin #60 Now.

DUMONT AIRPLANE & MARINE INSTRUMENTS, Inc. OFFICE FACTORY

15 William Street New York 5, N. Y.

learfield Pennsylvania

SALES REPRESENTATIVES

George Brent P.O. Box 911 Pittsburgh 30, Pa.

J. G. Bucher & Associates 205 E. First St. Rm. 6, Dayton 2

Los Angeles 6, Cal.

St. Louis, Missouri R. B. Dillon Haggerty-Ludwig 23525 Woodward Ave. Ferndale 20, Mich.

Roland R. Hitchens 323 Homestead Av.

Haddonfield, N. J.

Engineering Services Co. 6635 Delmar Blvd.

J. Duncan How, Inc. Rm. 445 Statler Office Bldg. Park Square Boston 15, Mass.

Knoblock & Malone 4000 W. North Av. Rm. 322 Chicago 39, III. John J. Kopple Assts. 9 W. Prospect Av.

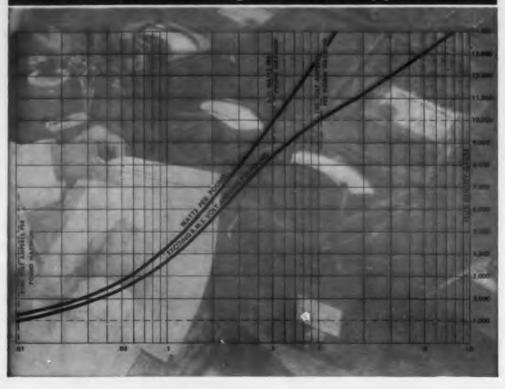
R. J. Miller 45 W. Golf View Rd. Haverstown, Pa.

Jim & Dave Packard P.O. Box 15234 Houston, Texas

Reed-Tollefson Corp. Brighton Station Rochester 10, N.Y.

CIRCLE 267 ON READER-SERVICE CARD FOR MORE INFORMATION

Lamination users can now correlate va. and core loss figures with applications



The above curve shows the maximum va. and watt loss of El 114" 29 gauge Orthosil 3X laminations.

As a lamination user, you will want to know that guaranteed maximum va. and core loss is available for standard EI transformer laminations and that you can correlate the figures for your own applications.

This valuable information is offered exclusively by Thomas & Skinner. For several years, Thomas & Skinner has accumulated data on standard EI laminations. Based upon an analysis of this information, T&S has established maximum va. and maximum core loss values of each EI lamination at 1,000 and 10,000 gauss, **60 CPS.**

A MATERIAL CERTIFICA-TION is furnished with each shipment of T&S laminations, and gives test figures for both core loss and exciting current on each heat annealed.

This CERTIFICATION attests that each shipment meets the specifications set by the customer.

To you - as a lamination user these test figures mean elimination of need for retesting, adding up to important savings in your production.

WRITE TODAY for Technical Bulletin DMF-1 giving test details and tables showing core loss and maximum va. Also request new 40page Bulletin No. L-355 (illustrated below), on special and standard laminations.





SPECIALISTS IN MAGNETIC MATERIALS . . .

Permanent Magnets Q Laminations 🗐 and Wound Cores 🥝







Skinner, &

1157 E. 23rd STREET, INDIANAPOLIS, IND. CIRCLE 268 ON READER-SERVICE CARD FOR MORE INFORMATION

Characteristic-Curve Tracer

For Vacuum Tube Analyses



The Type 570 Characteristic-Curve Tracer displays families of characteristic curves calibrated to permit current and voltage readings directly from the screen. Features include: curves per family adjustable from 4 to 12; ability to plot six different characteristic curves (E_p-I_p, E_g-I_g, E_g-I_{g2},

E_p-I_g, and E_g-I_g), and a variety of ranges. Tektronix, Inc., Dept. ED, P. O. Box 831, Portland 7, Ore.

CIRCLE 269 ON READER-SERVICE CARD FOR MORE INFORMATION

Thyratron Tube Analyzer Provides Actual Operating Circuit

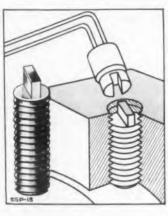


With this unit, a thyratron actually functions in an operating circuit with meters indicating operating points, permitting quick comparison with tube manufacturer's specifications and curves, and automatic indication of critical grid volts. An average

are drop voltmeter provides direct indication. Alectric Manufacturing Co., Dept. ED, 7842 39th Ave., Kenosha, Wis.

CIRCLE 270 ON READER-SERVICE CARD FOR MORE INFORMATION

Set Screw Slabbed Type for Flush Mounting



"Flush-Lok" slabbed head set screws are for applications in which the slab portion cannot extend beyond the tapped hole. In addition, there is a positive locking action that is effectively retained in all positions. Also, being flush with the surface, the screw becomes practically tamper-proof as well as resistant

to accidental removal. A special wrench is provided to use when removal is desirable. Set Screw & Mfg. Co., Dept. ED, Main St., Bartlett, Ill.

CIRCLE 271 ON READER-SERVICE CARD FOR MORE INFORMATION



IF YOU ARE OVER 45 and your wife keeps insisting that you should have two chest x-rays every year... don't blame her. Thank her! Semi-annual chest x-rays are the best "insurance" you can have against death from lung cancer.

The cold fact is that lung cancer has increased so alarmingly that today you are six times more likely to develop lung cancer than a man of your age 20 years ago. Our doctors know that their chances of saving your life could be as much as ten times greater if they could only detect lung cancer before it "talks"... before you notice any symptom in yourself. That's why we urge you to make semi-annual chest x-rays a habit—for life.

To see our new life-saving film "The Warning Shadow" call the American Cancer Society office nearest you or simply write to "Cancer" in care of your local Post Office.



Details on a BRTTTRR PENCI

(MARS TECHNICO with Mars Lumograph lead)

> Mars Technico clutch mechanism: made of brass for longer life. Noiseless, smooth working. almost frictionless. Serrated to lock lead in place. Grips 0.3" of lead.

> > Brass tip: 6 bands of serrations prevent slipping.

Mars-Lumograph lead; ribbed to hold securely. Does not flake or smudge; so opaque. inking-in is unnecessary.

Balance point; located 2.7" from tip for perfect pencil balance.

Mars Technico tubular brass insert; houses the lead. Threaded at base for positive locking of clutch mechanism in place.

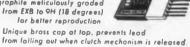
Housing, kiln-dried cedar for light-but-sturdy construction.

Total weight only .47 oz.

Spring; 2" long, made of line steel for proper tension control of clutch mechanism

Mars Technico push button; for instantaneous release or adjustment of lead; with brass lead-sharpener, recessed in push button; easily removable. Keeps lead sharpened without spreading graphite dust in work area.

Mars-Lumograph lead: linest grophite meticulously groded from EXB to 9H (18 degrees)





HACKENSACK, NEW JERSEY

at all good engineering and drawing material suppliers.

CIRCLE 272 ON READER-SERVICE CARD

U-Clamp Eliminates Tying of Wires

A U-Clamp offered by this firm is molded of type FM 10001 Nylon and will withstand constant operation at 250°F. Known as the Type 201, it eliminates tying and facilitates quick changes in the routing of wires.



The clamp is a two-piece assembly consisting of a U shape and keeper plate. The U shape is serrated and designed for permanent attachment to a chassis. The keeper is pushed over the ends of the U and comes to rest in the proper position for retaining the wires firmly in place. To change, add, or remove wires, the ends of the U are simply pressed toward each other and the keeper is removed. Dakota Plastics Co., Dept. ED, 810 N. Mayo Ave., Compton, Calif.

CIRCLE 274 ON READER-SERVICE CARD FOR MORE INFORMATION

Tolerance Indicator For Testing of R-L-C Components




The FT-KZS Tolerance Indicator permits rapid testing of resistors, capacitors, and inductors by comparison with an external standard. Direct readings in per cent are given on a 4" meter with

four tolerance ranges providing sensitivities as high as 2.5% full scale. The wide range of measurements include 10 ohm to 1 megohm, 10mmfd to 1mfd, and $100\mu h$ to 2mh with an accuracy of $\pm 5\%$ of full scale. With a separate accessory meter, sensitivity of 0.01% division is available, equivalent to 0.5% full scale. Size is $12-1/2'' \times 9'' \times 9''$, and weight is 15 lb. The unit is self-contained and easily portable. Instrument Div., Federal Telephone and Radio Co., Dept. ED, 100 Kingsland Road, Clifton, N. J.

CIRCLE 273 ON READER-SERVICE CARD FOR MORE INFORMATION

If you need a special component, send a brief statement of your specifications addressed to Bulletin Board, Electronic Design, 19 E. 62nd St., New York 21, N. Y. Include your complete address.



Action on Standard Items. Choose from a wide variety of in-stock relays, available for immediate shipment from Burbank or Chicago. Light-weight, small and precisionbuilt, ADVANCE relays stand up under rugged service. They're specified by major manufacturers the country over.

Action on "Specials." When you need a specially designed relay, ADVANCE will work closely with your engineers to determine accurately what's needed...develop it in minimum time. You'll find us ready to cooperate with you on any relay problem.

Action on Producing Relays. There's manpower here to build your relays right...on time...and at the lowest prices consistent with top quality. It's our aim to help keep your production rolling...your products operating dependably. Whatever your relay problems-call ADVANCE for action.



ADVANCE ELECTRIC AND RELAY CO.

AN ELGIN NATIONAL WATCH COMPANY AFFILIATE 2435-M NORTH NAOMI STREET, BURBANK, CALIFORNIA

Sales Representatives in Principal Cities of U.S. and Canada

CIRCLE 275 ON READER-SERVICE CARD FOR MORE INFORMATION



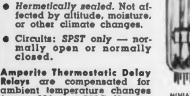


STANDARD

Thermostatic **DELAY RELAYS**

Provide delays ranging from 2 to 150 seconds. MOST COMPACT, HERMETICALLY SEALED

- Actuated by a heater, they operate on A.C., D.C., or Pulsating Current.
- Hermetically sealed. Not affected by altitude, moisture, or other climate changes.
- Circuits: SPST only normally open or normally closed.



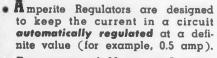
Relays are compensated for ambient temperature changes from —55° to +70°C. Heaters consume approximately 2 W. and may be operated continuously. The units are most compact, rugged, explosion-proof, long-lived, and — very inexpensive!

TYPES: Standard Radio Octal, and 9-Pin Miniature.

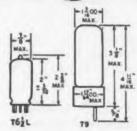
PROBLEM? Send for Bulletin No. TR-81

Also — a new line of Amperite Differential Relays - may be used for automatic overload, over-voltage, under-voltage or undercurrent protection.

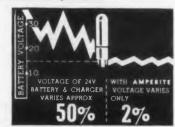
BALLAST REGULATORS



- For currents of 60 ma. to 5 amps. Operates on A.C., D.C., or Pulsating
- Hermetically sealed, light, compact, and most inexpensive.



REGUL ATOR



Amperite Regulators are the simplest, most effective method for obtaining automatic regulation of current or voltage. Hermetically sealed, they are not affected by changes in altitude, ambient temperature (—55° to +90°C), or humidity. Rugged; no moving parts; changed as easily as a radio tube.

Write for 4-page Technical Bulletin No. AB-51

MPERITE CO. Inc., 561 Broadway, New York 12, N. Y. In Canada: Atlas Radio Corp., Ltd., 560 King St., W., Toronto 2B

CIRCLE 276 ON READER-SERVICE CARD FOR MORE INFORMATION

Inductances

With Indented Turns for Tapping



"Air Dux" airwound inductances offer two design features that give them high adaptability in meeting the engineering demands of r-f transmission equipment. They

may be made with a change in the pitch of the winding for higher Q's, and they have indented alternate turns that can be utilized for greater ease of tapping. Illumitronic Engineering, Dept. ED, 680 E. Taylor, Sunnyvale, Calif.

CIRCLE 277 ON READER-SERVICE CARD FOR MORE INFORMATION

Ganged Potentiometer Up to 17 Taps Per Section



The Series Y "Helipot" precision potentiometer is a single, continuousrotation component designed for servo or bushing mounting. As many as 14 sections may be ganged on a common shaft during manufacture, with

as many as 17 taps added to any section. Each tap is spot-welded to a single turn of resistance wire. Helipot Corp., Dept. ED, 916 Meridian Ave., South Pasadena, Calif.

CIRCLE 278 ON READER-SERVICE CARD FOR MORE INFORMATION

Pulse Delay Generator

With 0.1 µsec Increments



The 1000-A is a precision variable time delay generator which provides a positive pulse variable in delay in increments of 0.1 usec. The delay

is obtained by gating a single pulse from an accurately generated train of pulses spaced 1.0 µsec apart. Orbitran Co., Dept. ED, Lakeside, Calif.

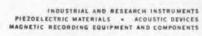
CIRCLE 279 ON READER-SERVICE CARD FOR MORE INFORMATION



NEW FULL-TRACK REDHEADS FOR PROFESSIONAL RECORDING

Now full-track magnetic recording heads join the famous Brush Redhead series. Designed for the best in professional recording, these heads provide improved signal to noise ratio and greater dynamic range. Uniform track width and a 1/4 mil gap assure faithful reproduction over an extended frequency range. Separate full-track heads for recording, reproducing and erasing are available. For information on the complete line of Brush magnetic heads - single and multi-channel-write Brush Electronics Company, Dept. J-11, 3405 Perkins Avenue, Cleveland 14, Ohio.

BRUSH ELECTRONICS BRUSH





COMPANY

red

Division of Clevile Corporation

CIRCLE 280 ON READER-SERVICE CARD FOR MORE INFORMATION



CIRCLE 281 ON READER-SERVICE CARD FOR MORE INFORMATION

Can you make your transformers smaller, lighter... with Class C encapsulation?

Where a higher hot spot is permissible, you can reduce the ounces and the inches of your transformers by 1/4 to 1/2.

How? With silicone rubber encapsulation. This allows operation in the 160°C. to 200°C. range at a reduced

Silicone rubber encapsulation is one of the many services available to the communications industry at Caledonia. (We provide Class C transformers open and in cases, too.) All encapsulation is done in our

For help with this problem, and others involving transformers and related electronic assemblies, contact Caledonia.

When you have a transformer problem, call on

CALEDONIA

ELECTRONICS AND TRANSFORMER CORPORATION

Dept. ED-11, Caledonia, N. Y.

CIRCLE 282 ON READER-SERVICE CARD FOR MORE INFORMATION



G

ıal

se

nd

ed

۱g,

on nd

pt.

IY

5

rs

ls.

nd

h-

7it

n.

ve

ırs

Insulate and Fasten without bushings, washers, etc. In Stock 6-32, 8-32, 10-32.





Black Nylon "NyGrip" Light-weight nonconducting support for wiring, tubing, etc. In Stock 1/16" to

Free samples • write WECKESSER CO.

5253 N. Avandale Ave. • Chicago 30, Ill.

CIRCLE 283 ON READER-SERVICE CARD FOR MORE INFORMATION

ELECTRONIC DESIGN • November 1955

Magnetic Amplifiers A Wide Range of Stock Units



Stock units are available over wide ranges of impedance, power gain, response time, and supply frequency. Toroidally wound reactors are used throughout, and the units are available in hermetically sealed cases or plastic - encapsulated forms.

The Type 402, illustrated, is a two-stage am-

plifier. Power gain is 2,000,000; input impedance 200 ohms; load impedance 3000 ohms; supply frequency 400cy at 115v, and response time 1 sec. All necessary rectifiers are self-contained. Hycor Co., Inc., Dept. ED, 11423 Vanowen St., N. Hollywood, Calif.

CIRCLE 284 ON READER-SERVICE CARD FOR MORE INFORMATION

Glow Transfer Register

Permits Preset Counts to 1 Billion




The GT-6 Glow Transfer register is used in conjunction with this firm's Model 200 Scaler. The register is exceptional in that a preset count of any number from 10 to

a billion may be selected. Radiation Instrument Development Laboratory, Dept. ED, 2337 W. 67th St., Chicago 36, Ill.

CIRCLE 285 ON READER-SERVICE CARD FOR MORE INFORMATION


Voltage Regulators Employ Mag-Amps



A line of magnetic amplifier voltage regulators is built by this firm to customer specifications. The typical unit illustrated takes a 120v single-phase 400cy input and delivers a d-c output of 15-150v at 0.05 - 0.50amp (to fields of exciter); va rating is 50; volt-

age adjustment is $\pm 10\%$, and regulation accuracy is $\pm 1\%$. Dimensions are 13" x 11" x 10"; weight is 35 lb (approx). Perkin Engineering Corp., Dept. ED, 345 Kansas St., El Segundo, Calif.

CIRCLE 286 ON READER-SERVICE CARD FOR MORE INFORMATION



Tubular's Multi-Head Riveters can automatically feed and set six or more rivets simultaneously, depending upon the dimensional limits of the assembly. They infinitely simplify and speed up complex assembly fastening. Basic machines positioned to meet your present needs . . . economically re-positioned when requirements change. Feed and set rivets from 1/8" to 1/16" diameter - all alike or all different. Machine shown sets four rivets at a time, assembles 475 units per hour, reduces fastening costs about 50%.

You can benefit from Tubular's 85 years of fastening experience . . . rapid delivery from ample stocks of rivets ... competent, confidential engineering counsel. Send blueprint or sample assembly to Tubular today.



BRANCH OFFICES: BUFFALO . CHICAGO DALLAS • DETROIT • INDIANAPOLIS
LOS ANGELES • NASHVILLE • NEW YORK CITY
PHILADELPHIA • ST. LOUIS • SAN FRANCISCO

See your local classified directory for phone numbers. CIRCLE 287 ON READER-SERVICE CARD FOR MORE INFORMATION



REVERE ROLLED Printed Circuit Copper



Audio amplifier unit by Photocircuits Corp., Glen Cove, N. Y., using Revere Rolled Printed Circuit Copper.



Now that Revere Rolled Printed Circuit is available, nothing need deter you from switching to printed circuitry. This copper is supplied to laminators in standard coils of 350 lbs., in widths up to 38", and in .0015" and .0027" gauges, weighing approximately 1 oz. and 2 oz. per square foot.

High in conductivity, uniformly dense through and through and side to side, Revere Rolled Printed Circuit Copper is easily etched and soldered.

When ordering blanks from your laminator, specify Revere Rolled Printed Circuit Copper.

REVERE

COPPER AND BRASS INCORPORATED

Founded by Paul Revere in 1801 230 Park Avenue, New York 17, N. Y.

Mills: Baltimore, Md.; Brooklyn, N. Y.; Chicago, Clinton and Joliet, Ill.; Detroit, Mich.; Los Angeles and Riverside, Calif.; New Bedford, Mass.; Newport, Ark.; Rome, N. Y. Sales Offices in Principal Cities, Distributors Everywhere.

CIRCLE 194 ON READER-SERVICE CARD FOR MORE INFORMATION

Delay LineWith 5,000μsec Overall Delay



Model DL 0510-400/125 Delay Line is a precision, low - attenuation unit, developed for correlation measurements and waveform analysis covering sub-audio and audio frequen-

cies. Overall delay is $5000\mu\text{sec}$. Characteristic impedance is 510 ohms.

Taps are available on this unit every $40\mu\text{sec}$. Calibration accuracy at each of 125 taps is $\pm 0.1\mu\text{sec}$, and insertion loss is 1.7db. Cut-off frequency is 9kc, and phase linearity is $\pm 1\%$ up to 5kc. The unit size is 19" x 6" x 6" for relay rack mounting. Epsco, Inc., Dept. ED, 588 Commonwealth Ave., Boston, Mass.

CIRCLE 195 ON PEADER-SERVICE CARD FOR MORE INFORMATION

Tape Resistor Kit Povides MIL-R-11A Ratings



Designed for laboratory use in experimental or development work involving the use of tape resistors, the Type RNP-1C Kit includes 10 each of the 49

standard MIL-R-11A values from 100 ohms to 1 megohms, inclusive, in 10% tolerance. The entire kit is packaged in a compartmented case of heavy-gage polystyrene plastic. Hansen Electronics, Dept. ED, 7117 Santa Monica Blvd., Los Angeles 46, Calif.

CIRCLE 196 ON READER-SERVICE CARD FOR MORE INFORMATION

Cap and Set Screws Miniature Hex-Socket Types



A complete line of miniature hex-socket cap and set screws, in diameters from No. 0 through No. 3, is now produced by this firm. Lengths run from 1/8" to 1/2"; cap and set screws are manufactured in both coarse and fine series, unified threads, except No. 0 and No. 1 diameters, which are standard in fine series only. Allen

Mfg. Co., Dept. ED, Hartford, Conn.

CIRCLE 197 ON READER-SERVICE CARD FOR MORE INFORMATION

ELECTRONIC DESIGN • November 1955

Miniature Oscillograph Has Precision of Larger Units



0-

y

n.

on

or

as-

d

sis

lio

n-

ed-

ec.

ec,

ke,

C.,

ON

ab-

ex-

le-

rk

ise

rs,

1C

10

49

1

kit

ge D,

ON

nd

ers

3,

is

m

set

ed

ne

X-

m-

en

ON

55

This cathoderay oscillograph, Type 331, is particularly suited for field or laboratory testing and servicing of many types of electronic computers, as well as a variety of other equipment. The instru-

ment weighs only 19 lb. Allen B. DuMont Laboratories, Inc., Dept. ED. 750 Bloomfield Ave., Clifton, N. J.

CIRCLE 294 ON READER-SERVICE CARD FOR MORE INFORMATION

Sequence Timer Has 10 Stages

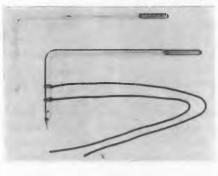


This timer, for use in the controlling of a sequence of events, contains 10 stages of thyratron-controlled time-delay circuits. The length of de-

lay of each stage can be varied from 10 millisec to 2see in 10 steps. Each stage may be controlled either automatically or manually by the use of switches on the front panel. Any of the 10 stages can be switched in or out of the sequence at will. Chicago Electronic Laboratories, Dept. ED, 1214 W. Madison St., Chicago 7, Ill.

CIRCLE 295 ON READER-SERVICE CARD FOR MORE INFORMATION


Thermometer/Thermostat Sets Preset Types



A line of thermometer/thermostat sets is offered specifically for precision temperature control systems. The thermostats are 90° angle form, stem immersion type. Three stand-

ard models are offered, pre-set for operating temperatures of 125°, 190°, and 265°C, respectively. Precision Thermometer and Instrument Co., Dept. ED, 1434 Brandywine St., Philadelphia 30, Pa.

CIRCLE 296 ON READER-SERVICE CARD FOR MORE INFORMATION ELECTRONIC DESIGN • November 1955



a silicon power rectifier

with an overall dimension
of only two inches that will
operate at currents in excess of

and in ambient temperatures up to 200°C with suitable derating

National Semiconductor's new silicon power rectifier is designed to provide high power output and reliability in the extremely high temperature ranges.

The rectifier is housed in a rugged, shock and vibration resistant case measuring only 1 1/8" diameter and 1 1/4" high. Including threaded mounting studs, the unit measures approximately two inches. Total weight is 4 ounces. The light weight, compact design and stable peak inverse voltage characteristics at high temperatures makes this unit especially adaptable for use in supersonic aircraft and guided missiles.

Write for your copy of detailed operating characteristics



SEMICONDUCTOR PRODUCTS

930 Pitner Avenue, Evanston, Illinois Phone: Davis 8-0800



CIRCLE 297 ON READER-SERVICE CARD FOR MORE INFORMATION



13 Laboratories within 1 Organization

To do your testing, E.T.L. maintains thirteen separate well equipped, fully staffed laboratories in these fields:

Electronic* **Environmental Electrical** Chemical

ASESA List No. 100

Mechanical **Physical Photometric** Radioactive Spectrophotometric **Ultrasonic** X-ray

Radiometric

Photomicrographic

*In the Electronic field, for instance, measurements and determinations can be made over extreme high and low range of parameters for the usual characteristics such as Capacitance, Resistance, Frequency (including the microwave region), Power, Power Factor, Interference, etc. Qualification Tests can be made to Military Specifications such as:

Electronic Parts and Materials

MODERA DIGITATE 140	Licensonic i and and malerials
MIL-E-5272	Electronic Equipment, Aeronautical
MIL-E-5400	Electronic Equipment, Airborne
MIL-E-8189	Electronic Equipment, Pilotless
MIL-I-6181	Electronic Equipment, Interference
MIL-STD-108	
MIL-STD-202	
MIL-L-770	Radioactive Material
MIL-L-25412	Luminescent Material—Fluorescent

E.T.L. Services are independent, impartial, and as confidential as your own. Using E.T.L. Services is like finding extra trained talent and extra test equipment without adding to your payroll or capital investment.

> A detailed list of services and facilities will be supplied on request



Testing for Industry for 60 Years

ELECTRICAL TESTING LABORATORIES, INC. 2 EAST END AVENUE . BUTTERFIELD 8-2600 . NEW YORK 21. N. Y.

CIRCLE 298 ON READER-SERVICE CARD FOR MORE INFORMATION

5mm Equipment For Frequency Range of RG-98/U




A complete line of 5mm equipment, operating over the full waveguide frequency range of the RG-98/U waveguide (50.00-75.-00kMc), has been made available by this firm. A slotted

section, flap attenuator, tunable detector mount, E/H tuner, frequency meter, termination, sliding short, horn, harmonic generator, bends, tees, transmission line stand, klystron tube mount, and power supply are available. Equipment is also available for RG-97/U waveguide. Electronics & X-ray Div., F-R Machine Works, Inc., Dept. ED, 26-12 Borough Pl., Woodside 77, N. Y.

CIRCLE 299 ON READER-SERVICE CARD FOR MORE INFORMATION

10-Speed Timer

Operates at 1 rpm to 1 rev/month



This timer and program control instrument is offered at very low cost. It provides 10 instantly selected speeds which move a cam or program disk in one revolution per every 1, 5, or 15 minutes; 1, 4, or 12 hours; 1 or 2-1/3 days; or 1 or 4

weeks. A pick-up gear is merely slid along its shaft to the speed desired. Gorrell & Gorrell, Dept. ED, Haworth, New Jersey.

CIRCLE 300 ON READER-SERVICE CARD FOR MORE INFORMATION

Voltmeters

Accurate to 1/2 %



This line of d-c Expanded Scale Voltmeters for panel mounting is accurate to 1/2% of input voltage. The meters offer a linear scale which includes only the useful portion of

the scale; the rest has been entirely eliminated to give highest readability. Arga Div., Beckman Instruments, Inc., Dept. ED, 220 Pasadena Ave., South Pasadena, Calif.

CIRCLE 301 ON READER-SERVICE CARD FOR MORE INFORMATION



your buying guide to the world's largest stocks of ELECTRONIC SUPPLIES FOR INDUSTRY

Here's how to simplify and speed all your purchasing of electronic supplies and equipment: send your orders to us for fast shipment from the world's largest stocks of electron tubes (all types and makes), transistors, test instruments, audio equipment, electronic parts (transformers, capacitors, controls, etc.). Our expert Industrial supply service saves you time, effort and money. Send today for your FREE 1956 ALLIED Catalog-the complete Buying Guide to the world's largest stocks of quality Electronic Supplies for Industrial use.

one complete dependable source for Everything in Electronics


ALLIED RADIO

100 N. Western Ave., Dept. 69-L-5 Chicage 80, Illinois

FREE CATALOG

CIRCLE 302 ON READER-SERVICE CARD FOR MORE INFORMATION

Gurley Standard Binary Code Discs Now Available in Four Versions



Gurley, manufacturer of the standard binary code disc for the electronics industries, is now able to supply four versions for use in either photo-electric, magnetic or contact types of pickups.

Containing concentric zones of information in the gray (reflected) code, the Gurley discs contain alternate clear and opaque sectors. Thin annular rings separating adjacent zones are opaque. Varying patterns record up to 8192 bits of information (65,536 on special designs!).

Four coatings are available: "Type T"-photoengraver's glue with colloidal (black) silver, essentially grainless; "Type R" with etched metal coating, for reflectivity and transmission contrast; "Type M" with chemically deposited ferrous alloy possessing both magnetic and optical transmission contrast; and "Type C"-metal bonded on glass for electrical contact use as well as in contrast of optical transmission. WRITE FOR BULLETIN 7000.

W. & L. E. GURLEY • 525 Fulton Street, Troy, N. Y.

GURLEY since 1845

CIRCLE 303 ON READER-SERVICE CARD FOR MORE INFORMATION **ELECTRONIC DESIGN** • November 1955



Predetermined Counter (CLOSES SWITCH AT END OF PRE-SET COUNT)

PREVENTS COSTLY OVERRUNS

This SMALL, COMPACT Productimeter has hundreds of applications in all phases of industrial production. Make exact production runs to any predetermined count you set. Extremely rugged, fast and accurate the "SP" Productimeter will eliminate wasteful over- or under-runs. It will turn on a light, ring a bell or stop the machine. Available in ROTARY or STROKE models.

DURANT MANUFACTURING CO.

1993 N. Buffum St. Milwaukee 1, Wis.

193 S. Water St. Providence 3, R. I. Representatives in Principal Cities

PRODUCTIMETERS Count Everything

CIRCLE 304 ON READER-SERVICE CARD FOR MORE INFORMATION



This fastener works through thick and thin!

Spring-Lock works whether panel thicknesses run over or under specifications. Spring wire deflects automatically to handle greater or lesser thicknesses. Made in all-metal and plastic with steel insert, it can be adapted as a shelf-support, washer knob, bracket or any similar panel-mounted device.

Write for 40-page catalog on complete line, containing application examples, specifications, installation instructions and engineering data. Ask for samples, too.

Here's how Spring-Lock Works



INSTALLATION IS:

- . BLIND
- EASY: No special tools needed
- QUICK: Half-turn locks it in
- SECURE: Spring steel locks, resists vibration

SIMMONS FASTENERS

Quick-lock · Spring-lock · Roto-lock · Link-lock · Dual-lock

SIMMONS FASTENER CORPORATION

1763 North Broadway, Albany 1, N. Y.

CIRCLE 305 ON READER-SERVICE CARD FOR MORE INFORMATION **ELECTRONIC DESIGN** • November 1955

Oscilloscopes

Available in Console Cabinets



Electromec Large Screen Oscilloscopes in all 1700 Series Models can be installed in this modern console type cabinet for greater convenience of the operator. The console oscilloscope, utilizing a 17" rectangular tube, is especially useful for test set-ups where work can be placed in front of

the operator during test. The oscilloscopes are designed for detailed observation of data or complex signals. The console makes them easy to use for data plotting, production test, wave form analysis, and display applications. Electromec, Inc., Dept. ED, 3200 N. San Fernando Blvd., Burbank, Calif.

CIRCLE 306 ON READER-SERVICE CARD FOR MORE INFORMATION

A-C Power Source

With Frequency Accurate to 0.001 %



The "Invertron" is designed to provide a-c power outputs of exceptional stability and accuracy. Units are available in a series of models that provide a wide range

of output frequencies and power ratings. The unit shown has a continuous power output of 160va single phase, with output frequency continuously variable from 360cy to 450cy. Behlman Engineering Co., Dept. ED, 114 S. Hollywood Way, Burbank, Calif.

CRCLE 307 ON READER-SERVICE CARD FOR MORE INFORMATION

D-C Relay **Resists Tough Shock, Vibration**

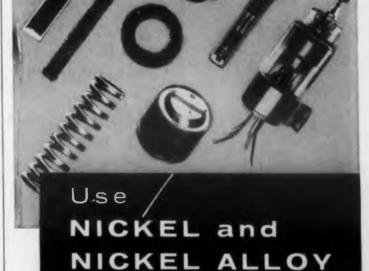


The No. 64-243 Relay has vibration immunity up to 10g between 10-500ey; ability to withstand extreme shock of 30g; and it operates in the ambient range of -65° to $+125^{\circ}$ C.

Contact rating is 25amp resistive at 29v d-c. These characteristics far exceed MIL-R-6106. U. S. Relay Co., Dept. ED, 1744 Albion St., Los Angeles 31, Calif.

CIRCLE 308 ON READER-SERVICE CARD FOR MORE INFORMATION

FOR RELIABILITY AND LONG LIFE IN ELECTRONIC COMPONENTS ...



Wire and Strip

Electron tubes, lamp leads, interference shielding, magnetostrictive components, thermostat parts, fine wire springs, and hundreds of other electronic applications rely on Nickel and Nickel Alloy Wire and Strip for dependable performance and long service life. Good electrical properties, high mechanical strength, excellent resistance to high temperatures and corrosion are the properties that make the Nickel group of metals a must in electronic design. We can supply you with wire and strip in Nickel, Monel, Inconel, Nickel Irons, Incoloy and special processed Gas-Free Nickel and Gas-Free Nickel-Iron Wire for your electronic applications.

Nickel-clad and Inconel-clad copper wire are also available for applications requiring high electrical conductivity plus outstanding resistance to high tempera-

tures. Send today for free 40-page Nickel Handbook.

Ask about our **High-Emissivity** Aluminum-clad Steel Strip.

ALLOY METAL WIRE DIVISION



H. K. PORTER COMPANY, INC. Prospect Park, Pennsylvania

CIRCLE 309 ON READER-SERVICE CARD FOR MORE INFORMATION

MISSILE

PHYSICISTS AND ENGINEERS

Research and development in the technology of guided missiles is not confined to any one field of physics. Broad interests and exceptional abilities are required by the participants. Typical areas at Lockheed Missile Systems Division include:

- Applied mathematics such as the numerical solution of physical problems on complex computers
- Analytical systems analysis of guidance and control problems
- Ballistics and the integration of ballistic type missiles with vertical guidance
- RF propagation, microwave and antenna research and development
- Integration of ground and flight test data to evaluate dynamic performance
- Stress and structures
- Instrumentation and telemetering
- Advanced electronics and radar systems

Continuing developments are creating new positions for those capable of significant contributions to the technology of guided missiles.

Lockheed

MISSILE

research and engineering staff


SYSTEMS

LOCKHEED AIRCRAFT CORPORATION

DIVISION

VAN NUYS . CALIFORNIA

Sampling Switch For Telemetering, Recording



The Model No. 1205 is a high-speed sampling switch for telemetering, data recording, and related applications. It has two synchronized poles, with 30 contacts per pole. Fifteen alternate contacts and collector rings per pole

are tied to individual plugs. The unit has a selfcontained 5cy motor. General Devices, Inc., Dept. ED, P. O. Box 253, Princeton, N. J.

CIRCLE 310 ON READER-SERVICE CARD FOR MORE INFORMATION

Filters High Insertion Loss Types



A complete series of extremely small, high-insertion-loss filters is offered for aviation and mobile electrical and electronic equipment.

These bulkheadmounting interference filters are

available in production quantities in ratings from 0.1amp to 20amp, for both 125v d-e and 125v 400ey service. Sprague Electric Co., Dept. ED, 347 Marshall St., North Adams, Mass.

CIRCLE 311 ON READER-SERVICE CARD FOR MORE INFORMATION

Brake-Motor For 10-Minute Intermittent Duty



This unit is desirable wherever short span power (5 - minutes - on - and - 5minutes - off) is needed. Dimensions are only 8-5/8" OD x 7-5/8'' over - all length.

Starting torques of this brake-motor aro up to 500% of running torque.

This provides sufficient power to overcome starting inertias of heavy loads or those stuck or "frozen". Reuland Electric Co., Dept. ED, Alhambra, Calif.

CIRCLE 312 ON READER-SERVICE CARD FOR MORE INFORMATION

NEED PHOTOTUBES?

A M O U 918, CE-1-C, 1P30, S C E T R

O

N

Q U

A

Phototube Types

IP31, 917, IP41, 923,

CE-23-C, 927, CE-

25-C, 1P32, 929, CE-

29-R. 930. CE-30-C.

1P40, 919, CE-91



Load Sulfide (Photoconductive) CE-701, CE-702, CE-711, CE-704 CE-705, CE-706,

From 10 to 25%

LESS!

Large production of civilian and government contracts plus increased plant operation results in volume inventory of popular phototube types—now offered at big savings.

Available also are thyratrons, rectifiers made to government specifications: 3B22, 3828, C6J, C3P14, 393A, 3C23, 4B26, 4828 etc.

CONTINENTAL ELECTRIC CO. Geneva, Illinois

Please send full particulars:		
Name		_Title.
Address		
Company		
City	Zone_	State

CIRCLE 313 ON READER-SERVICE CARD



American Electric Model 201D HYSTERESIS SYNCHRONOUS MOTOR FOR REFERENCE TIMING APPLICATIONS

This totally enclosed miniature hysteresis synchronous motor develops 5gm. cm. minimum torque, operates at 12,000 r.p.m. synchronous, continuous duty on 115 V., single phase, 400 cycle ac. Ambient temperature range is -55°C to +65°C. Diameter: 1.450" Length: 1.562. Weighs only 5.5 oz. Built to MIL M 7969 specifications.

Many Other Models Fully Developed

American Electric Miniatures are available for operation on 60, 400, 1600, or 2000 c.p.s. or on variable frequencies from 320 to 1200 c.p.s.

TWO TYPES:

INDUCTION — Output torque range from $\frac{1}{2}$ in. oz. to 120 in. oz.

SYNCHRONOUS (Hysteresis or Reluctance Models) Output torque range from .01 in. oz. to 16 in. oz.

Ask for quotations on special requirements!



MODEL 182DA AXIAL FAN MOTOR — Totally enclosed, panel mount, screened intake, high temp, operation 20 CFM N.A.F.M. at free air. O.D. 1.45°, 115 V., single phase, 400 cycle, or variable frequency models.



MODEL 430 AIRCRAFT DRIVE MOTOR—1/12 h.p. 11,000 r.p.m. Teflon insulation. —65° F. to —160° F. Completely qualified to MIL 7969 specs.



MODEL 323 ELEVON ACTU-ATOR - Develops 1/2 h.p. at 11,200 rpm. 200 V. line-toline. 3 phase, 4 wire, 400 cycles. Teflon insulated for -65°F. to +160°F. operation. Meets MIL M 7969 specifications.

55



MODEL 313 COMBINATION DRIVE a BLOWER – $\frac{1}{2}$ h.p. at 7200 r.p.m. 400 cycle, 3 phase, 200 V. Continuous duty. Meets all general MIL specs.

FIELD ENGINEERING OFFICES in all major industrial areas in the United States and Canada.



CIRCLE 314 ON READER-SERVICE CARD



Named "Super-Wizards", these improved electric counters have an average life expectancy of 300 million counts. Rated at 1000cpm, they operate at

Current draw of less than 5w permits dependable operation in the plate circuit of electronic tubes having an output of 5w or

speeds to 1600cpm with

suitable actuation.

more. Production Instrument Co., Dept. ED, 706-34 W. Jackson Blvd., Chicago 6, Ill.

Electric Counters
With Life of 300 Million Counts

CIRCLE 315 ON READER-SERVICE CARD FOR MORE INFORMATION

Impedance-Matching Units Dispell TV Ghosts



The Type MB units are impedance-matching devices for TV equipment. They are balun units which clear up TV pictures by reducing ghosts and reflec-

tions originating in lead lines or through mismatch. They can contribute to picture clarity over the whole range of vhf-uhf frequencies. Lynmar Engineers, Inc., Dept. ED, 1432 N. Carlisle St., Philadelphia 21, Pa.

CIRCLE 316 ON READER-SERVICE CARD FOR MORE INFORMATION

Inductance Bridge Measures from 0 to 180h



The Type 1002-C is a wide-range incremental - inductance bridge that will measure from 0 to 5h, and 5 to 180h at any frequency from 60 to 1000cy. It is used to measure small choke coils, toroids,

relay coils, audio filter coils, and similar applications. Waters Manufacturing, Inc., Dept. ED, 4 Gordon St., Waltham 54, Mass.

CIRCLE 317 ON READER-SERVICE CARD FOR MORE INFORMATION


Solar specials can solve your design problems


We'll build electro-ceramic components and assemblies for any requirement

When chassis space is too small, or ambients too high for standard components—call Solar. Ditto when you need whole circuits condensed into limited-size areas...or many components integrated into a single unit. Solar takes your problem and winds up with the needed special components or sub-assemblies.

Equipped for the job

The Solar research laboratory is amply staffed with personnel experienced in designing specials. Engineering facilities are complete—we even do our own ceramic compounding, which gives us the flexibility to design exactly what you need—or adapt to it. Extensive production facilities, recently expanded, enable us to manufacture your specials in the shortest time possible. No matter how complex your problem, send it in. We'll work with you—in confidence.





"QUALITY ALWAYS"

SOLAR MANUFACTURING CORP.

New York, N.Y.



SALES OFFICES: 46th & Seville, Los Angeles 58, Calif. 4000 W. North Ave., Chicago 39, Ill.

CERAMIC CAPACITORS . PRINTED NETWORKS . PIEZO CERAMICS

CIRCLE 318 ON READER-SERVICE CARD FOR MORE INFORMATION



exciting new ink for printed circuits NAZ-DAR PC BLACK prints hairline circuits perfectly, resists all common etches,



washes off instantly in solvent bath.

> Over 30 years experience in producing the finest quality Screen Process Inks.

INKS VARNISHES LACQUERS SILKS SCREEN PLATES SQUEEGEES FILMS CIRCLE 319 ON READER-SERVICE CARD FOR MORE INFORMATION

Test Meters

Capacitance and Inductance Type



The FT-KARU Capacitance Meter and the FT-LARU Inductance Meter offer such features as portability, complete coverage of commonly encountered component values: high accu-

racy; rugged construction; and error-reducing controls. The controls employ gear-linked selector switches and sliderule dials providing rapid bandswitching and parallax-free direct reading. Selection of a given range on either instrument automatically brings the corresponding scale into the viewing window.

The capacitance meter covers a range of 0.5mmfd to 10mfd in seven steps, holding to $\pm 1\% + 0.5$ mmfd within the entire range. The inductance meter (illustrated) covers $0.1\mu h$ to 1h with accuracy of $\pm 1\%$ $+0.01\mu h$, Both meters measure 12" x 8-3/4" x 8-3/4", and each weighs 16 lb. Instrument Div., Federal Telephone and Radio Co., Dept. ED, 100 Kingsland Rd., Clifton, N. J.

CIRCLE 320 ON READER-SERVICE CARD FOR MORE INFORMATION

Write directly to Dage Television Division of Thompson Products, Inc., Michigan City. Indiana. An experienced industrial TV engineer will be glad to help you . , with no obligation on your part. For complete details on Dage installations write us for Booklet ED3

As an efficient, modern "tool", Dage closed-circuit TV is saving time and money today for almost every type of business, industry and institution . . . keeping materials flowing . . transmitting records accurately and swiftly . . . training personnel . . . safeguarding property ... and doing literally hundreds of other vital jobs.



Its applications are endless — Let our engineers suggest an answer for your problems.

In Conada Distributed by Rogers Majestic Electronics, Limite



DAGE TELEVISION DIVISION A Thompson Product

MICROWAVE announces

LOW-COST FREQUENCY METERS

Now you can obtain reactive type frequency meters for microwave systems, and test applications to cover the majority of microwave bands in the 2.4 - 75 Kmc/s frequency spectrum—available from a single source — Microwave Associates, Inc. All cavities and tuning elements are precision constructed to insure optimum



Model MA-518 for 26.5-39.0 kmc/s

circuit Q. Each model offers precision tuning to an accuracy of $\pm 0.1\%$ over its specified frequency range. Bulletins on any or all microwave frequency meters are available from Microwave Associates upon request.

Model	Conn	ectors Output	Frequency Range (Kmc/s)	Nominal Dip (%)	Approx. Loaded (Q)
MA-1152	UG-385/U	UG-385/U	68.0-73.0	10	2,000
MA-518	UG-600/U	UG-599/U	26.5-39.0	30	4,000
MA-506	UG-600/U	UG-599/U	34-37	30	4,000
MA-588	UG-596/U	UG-595/U	18.0-26.5	20	5,000
MA-582	UG-541 /U	UG-419/U	12.4-18.0	20	6,000
MA-548 Insertion	UG-40/U	UG-39/U	8.55-9.80	20	10,000
MA-549 "T" Mount	UG-39/U		8.55-9.80	20	10,000
MA-547	UG-23/0	UG-23/U	2.4-4.0	40	1,200

Available from stock for immediate delivery, Send for prices and data sheets

CIRCLE 322 ON READER-SERVICE CARD FOR MORE INFORMATION



specify standard

SELF-LOCKING NUTS

FLEXLOC **DESIGN FEATURES**

one-piece, all-metal construction resilient locking segments


controlled locking torques

lock and stop nut in one every thread carries its full share of load

DO YOU KNOW? Standard FLEXLOCS improve the finish of rough bolts. They smooth off rough threads. And the locking threads on all-metal FLEXLOCS are not chewed up when used on rough bolts. FLEXLOCS are stocked by authorized industrial distributors in a full range of sizes from #4 to 2". Write for Bulletin 866. STANDARD PRESSED STEEL Co., Jenkintown 12, Pa.

FLEXLOC LOCKNUT DIVISION

CIRCLE 321 ON READER-SERVICE CARD FOR MORE INFORMATION | CIRCLE 323 ON READER-SERVICE CARD FOR MORE INFORMATION



PRACTICE MAKES Perfect

Consistent quality is a must characteristic with Bliley BH9A units.

Resonant wire supports, precision alignment, controlled soldering and plating, are the fine points that get special scrutiny, under binocular microscopes, in Bliley production. These minute details can determine performance of an otherwise perfect crystal.

Bliley BH9A units, in the frequency range 16kc to 250kc, are supplied to individual specifications as military types: CR-37, CR-38, CR-42, and CR-50.



NC

BLILEY ELECTRIC COMPANY

UNION STATION BLDG. . ERIE, PENNSYLVANIA

CIRCLE 324 ON READER-SERVICE CARD FOR MORE INFORMATION

New kind of catalog

Complete facts on cathodes, anodes, grid cups — their characteristics, uses, variety




For the first time, Superior Tube Company's complete line of cathodes and other vacuum tube components appears in a single catalog. Properties of the new Cathaloys,* plus 19 other alloys, fully covered. A detailed reference for vacuum tube designers on cathode materials, types of cathodes, and fabricated tubular parts. Write for free copy. Superior Tube Company, 2050 Germantown Ave., Norristown, Pa.



All analyses .010" to \%" 0.D. Certain analyses in light walls up to 2½" 0.D. CIRCLE 325 ON READER-SERVICE CARD FOR MORE INFORMATION

ELECTRONIC DESIGN • November 1955

Mixer-Cleaner 1 Mc Ultrasonic Unit



Consisting of a 1-gal capacity transducer driven by an ultrasonic generator, the Mixer - Cleaner Model 1115 is useful for such diverse applications as blind-hole clean-

ing, degreasing, mixing of previously immiscible liquids, and removal of radioactive particles. The transducer, in resonance with the generator at 1Mc, activates the cleaning medium ultrasonically and provides positive but gentle cleaning for small fragile parts such as vacuum tube grids, meters and meter movements, printed and soldered circuits, etc. As a mixer, the unit performs such difficult operations as deglomeration, emulsification, and polymerization.

The unit operates with input of 110v 60cy 2-1/2amp. Power is continuously variable to more than 100w. The entire weight is 60 lb. Alcar Instruments, Inc., Dept. ED, 17 Industrial Ave., Little Ferry, N. J.

CIRCLE 326 ON READER-SERVICE CARD FOR MORE INFORMATION

Maximum Temperature Control In A Minimum Of Space

These miniaturized temperature controls utilize the famous Fenwal THERMOSWITCH® principle. The outer shell is the activating element. That means short heat transfer path, built-in temperature anticipation, control stability and inherent thermostat sensitivity of less than 1°F. That's why they're ideal for such applications as aircraft, guided missiles, antennas, electronic equipment, radar, motors, computers, wave guides, crystal ovens, etc.



MIDGET. Shell is ½" O.D. and is highly sensitive to changes over entire area. Single wire and two wire types; wide range from -50°F to 500°F; units which either make or break on temperature rise for control of gases, solids, liquids.



MINIATURE. Control within 2°F to 6°F is typical, even under 5G acceleration. Fully adjustable ranges of -20°F to 200°F or -20°F to 275°F. Hermetically sealed units -20°F to 200°F.

Get new, helpful facts on small-space temperature control and detection. Write for free bulletin MC-124, Aviation Products Division, Fenwal Incorporated, 911 Pleasant Street, Ashland, Massachusetts.



Controls Temperature
... Precisely

CIRCLE 327 ON READER-SERVICE CARD FOR MORE INFORMATION

You can get rugged, stable Corning Film-Type Resistors

in all these styles



LOW-POWER • In 3, 4, 5, and 7watt sizes, Low-power-and lowcost. High resistance values available. Noninductive. Stocked by Erie Resistor distributors.



STYLE N • Designed for critical tolerance applications, rugged duty. Noise level very low. Extremely stable. Unaffected by moisture.



Stable performance up to 200°C. without encapsulation or hermetic sealing. For HF, test equipment, radio and TV, hi-gain amplifiers where low-noise, stable performance is needed.



WATER-COOLED—STYLE WC5 • For high-frequency, high-power TV, FM, low-reactance uses. Allows mounting on 3" coax line with both water intake and outlet at RF ground potential. Interchangeable resistance elements.



MIGH-FREQUENCY—STYLE H • Combine high-power with excellent high-frequency characteristics. Resistance film is continuous, spiraled or striped according to resistance range or application. Silver metallized bands fired-on ends for termination. Silicone coated; water-cooled types uncoated.



HIGH-POWER—STYLE R • 25 to 1,000,000 ohms; ratings from 7-to 115-watts; non-inductive. Standard tolerance ±2% 10 to 1,000,000 ohms. Exceptionally good noise and frequency characteristics. Superior moisture resistance and overload capacity.

Now • 6 types ranging from 10Ω to $1M\Omega$, ratings from .5 W to 150 W, with these advantages.

Stability • You can cycle the resistive element of Corning Resistors from near absolute zero to red heat without damage to electrical properties.

Moisture-Proof • Wet won't affect them. They pass MIL-R-10509A and MIL-R-11804A moisture resistance tests.

Durable • Rough handling doesn't affect them. The film material is fired on at red heat, makes an integral bond with PYREX brand glass base. No special handling needed.

Qulot • No need to use over-size resistors to avoid noise caused by soldering. Fired-in silver bands give low-load resistance, low-noise terminations.

Compact • Couple them close—without damage or noise.

Important • New products and new prices—news in general—happens fast here. Let us keep you posted with our New Products Catalog and supplements. Send the coupon for your free copy.



CIRCLE 328 ON READER-SERVICE CARD FOR MORE INFORMATION

Stupakoff

CERAMIC MATERIALS

At your fingertips ...



NEW TECHNICAL DATA on Stupakoff CERAMIC MATERIALS

The very latest technical information on a wide range of ceramic materials is given in the new Stupakoff Technical Data Chart. Electrical and physical characteristics and the chemical composition of various grades of the following ceramic materials are included:

ALUMINA ALUMINUM SILICATE STEATITE PORCELAIN STUPALITH CORDIERITE MAGNESIA ZIRCON ZIRCITE FORSTERITE

Valuable design and application suggestions included in the

Stupakoff Data Chart help you engineer your ceramic parts for lowest cost and greatest satisfaction.

Send today for your free copy of the new Stupakoff Data Chart. Arranged for ready reference.



Stupakoff

Write Dept. ED.

Division of The CARBORUNDUM Company

LATROBE, PENNSYLVANIA

CIRCLE 329 ON READER-SERVICE CARD FOR MORE INFORMATION

Oscillograph In 36 and 60-Channel Models



The Series 700C Recording Oscillograph is engineered to centralize all automatic operating controls on a front panel and designed to simplify internal adjustments. Record magazines can be loaded in daylight and handle film or paper up to 12" wide. Record speeds range from 1/32 to 144ips.

Heiland, Div. of Minneapolis-Honeywell Regulator Co., Dept. ED, 130 E. 5th Ave., Denver, Colo.

CIRCLE 330 ON READER-SERVICE CARD FOR MORE INFORMATION

Transistor Transformer Measures 3/8" x 3/8" x 3/8"



Now measuring only 3/8" x 3/8" x 3/8", the redesigned No. 8901 Transistor Interstage Transformer has numerous industrial uses in audio amplifiers,

hearing aids, control circuits, and other transistorized circuitry. Output and input models of this transformer are also available on special request. All three types are readily available in a fractionally larger size. E-A Div., Telex, Inc., Dept. ED, Telex Park, St. Paul 1, Minn.

CIRCLE 331 ON READER-SERVICE CARD FOR MORE INFORMATION

Vibration Mount For Airborne Electronics



The "Finnflex" all-metal vibration mount for airborne electronic equipquirements of MILment meets all re-C-172-B. The basic construction consists of two load-carrying convex

Bellville-type springs in conjunction with a circular coil spring for dampening and wire mesh pads for snubbing. T. R. Finn & Co., Inc., Electronics Div., Dept. ED, Hawthorne, N. J.

CIRCLE 332 ON READER-SERVICE CARD FOR MORE INFORMATION

In

1956

ELECTRONIC

DESIGN

will

reach

your

desk

24

times



You can "miniaturize" a lot smaller with these

ALLEN MINICAPI AND

MINISET

SOCKET SCREWS! #0 THRU #3 DIAMETERS

Whatever you're "miniaturizing," Allen Minicap and Miniset Socket Screws are ready to hold the parts securely. Say the word — and Allen engineers will gladly work with you to show you how Minicaps and Minisets make it possible to scale down sizes even farther in your miniaturization designs.

Allen Minicaps and Minisets are tiny, but tough — true Allens in their accurate and uniform sockets, threads, heads and sizes. They're so strong, you can safely specify fewer screws or smaller sizes.

With precision-fit Allen sockets, the key fits tight — makes starting easier, saves time in assembly. Allen Minicaps are knurled, and trimmed on top and under the heads — fit better and look better.

Your Industrial Distributor has Allen Minicaps and Minisets now. He will show you why Allens hold better and last longer.

Sold Only Through Leading Industrial Distributors.



CIRCLE 334 ON READER-SERVICE CARD

Signal Generator A Low Drift Unit




The Model 162 AM Signal Generator includes all components except the power supply, are in the r-f cavity to minimize leakage. Bands are changed by a rotating turret arrangement. Internal modula-

tion is 400 and 1000ey from 0 to 50%. New London Instrument Co., Inc., Dept. ED, 82 Union St., New London, Conn.

CIRCLE 335 ON READER-SERVICE CARD FOR MORE INFORMATION

Terminal Blocks

1/2" Center-to-Center




Type "MA" and "MAT" Terminal Blocks meet the requirements of many UL standards. They have only 1/2" center-tocenter spacing of terminals while providing a full 3/8" creepage distance between terminals and to ground. The blocks consist of separate molded

bakelite terminal sections held securely in place within a plated steel channel. Curtis Development & Mfg. Co., Dept. ED, 3250 33rd St., Milwaukee 16,

CIRCLE 336 ON READER-SERVICE CARD FOR MORE INFORMATION

Oscilloscope Camera With Fast-Print Feature



The "Recordoscope 1414" is a compact, moderately priced, oscilloscope camera capable of providing accurate, singleframe photographic records of CRT

phenomena 60sec after exposure of the scope image. Based on an adaptation of the small "Polaroid" fastprint magazine, it mounts easily on any standard 3" or 5" scope. Aremac Associates, Dept. ED, 50 S. San Gabriel Blvd., Pasadena, Calif.

CIRCLE 337 ON READER-SERVICE CARD FOR MORE INFORMATION

In CANNON "UA" Audio **PLUGS** gold-plated contacts really pan out! Yes! You get immense satisfaction from gold in any form ... and particu-

larly from the performance of the gold-plated contacts in Cannon's modern "UA" Series of audio connectors.

Contacts are heavily gold-plated over standard silver plate...not just "flashed" with a light coating of gold. You get maximum protection from oxidation and deterioration in vital audio circuits...absolute reliability. Cannon has furnished gold-plated contacts for years.


Cannon "UA" Series of audio connectors

are the result of the combined efforts of Cannon engineers and outstanding RETMA audio engineers of the country. Plug shells are of steel. Plugs feature Cannon's thumb-pressure LATCHLOCK design...no accidental disconnect. Full-floating socket contacts ease strain on insulator-dielectric during engagement...prolong life. Rubber relief collars and bushings provide shock and moisture protection. Flat-top design assures positive polarization. All "UA" units carry three 15 amp. contacts. Grounding contact engages first.

Cannon manufactures the leading lines of audio connectors. In addition to the "UA" Series, you should investigate our "P," "O," "X," "XK," and "XL" lines for all requirements in audio and video equipment. Connect with Cannon! Write for Bulletin POS and RJC Price List!

Refer to Dept. 143

CANNON ELECTRIC COMPANY, 3209 Humboldt Street, Les Angeles 31, Culif., Factories in Los Angeles; New Haven; Toronto, Canada; London, England, Representatives and distributors in all principal cities.





CIRCLE 338 ON READER-SERVICE CARD FOR MORE INFORMATION



Write today for G-M catalogs or consultation on your serva problem.

- . SERVO MOTORS
- . MOTOR GENERATORS TACHOMETER GENERATORS

. SYNCHRONOUS-HYSTERESIS MOTOR

CIRCLE 339 ON READER-SERVICE CARD FOR MORE INFORMATION

G-M LABORATORIES INC

4284 N. Knox Avenue . Chicago 41



CIRCLE 340 ON READER-SERVICE CARD FOR MORE INFORMATION | CIRCLE 342 ON READER-SERVICE CARD FOR MORE INFORMATION

Gaussian Noise Generator In Low Frequency Range




The Low Frequency Gaussian Noise Generator provides a random voltage whose amplitude probability distribution is gaussian to within

1%. The output frequency spectrum is flat to within 1db from d-c to 27cy in the standard model, but the frequency spectrum can be modified upon special request. The output voltage is 5v rms, regulated to within 0.1db, and available from a low source impedance. A continuously adjustable calibrated attenuator permits the output to be decreased from this value. A front panel meter continuously monitors the rms value of the output voltage.

The instrument can be removed from the cabinet and mounted in a standard rack. It is intended for use with analog computers, simulators, servo testing, and many other applications. Automatic Instrument Div., Automation Laboratories, Inc., Dept. ED, 517 W. 207 St., New York 34, N. Y.

CIRCLE 341 ON READER-SERVICE CARD FOR MORE INFORMATION



Get your line into production without delay with immediate deliveries from the world's largest stock of silver plated terminal lugs. Over 21 million pieces! Prompt service also on standard and special terminal boards and etched circuits, including "Wrap-Around," "Plated-Thru" and "Flush" circuits. Write for latest catalog covering our complete line of electronic hardware. Please address Dept. 7.

S. ENGINEERING CO., INC.

A Division of Litton Industries, Inc. 521 COMMERCIAL STREET . GLENDALE 3, CALIFORNIA



ch

CIR

el

CIRCLE 343 ON READER-SERVICE CARD FOR MORE INFORMATION

New Miniature POWER OUTLETS

For Small Electrical and Electronic Units

- SMALLEST MADE
- TAKE STANDARD PLUG
- MOUNT FROM TOP OR BOTTOM OF FLAT BRACKET
- CHOICE PRE-WIRED STYLE OR WITH SOLDERING TERMINALS
- PHENOLIC BLOCK HAS BARRIER TO PREVENT **SHORTS**
- · AC and DC



No. 221 (above) with soldering terminals and steel bracket with #6 clearance mounting holes. Also No. 222 with 6-32 tapped mounting holes. No. 223 (left) with 8" #14 or #16 plastic wire leads and steel bracket with #6 clearance mounting holes. Also No. 224 with 6-32 tapped mounting holes.

SHOWN FULL SIZE

KULKA ELECTRIC MFG. CO., Inc.

Menufacturers of Electrical Wiring Devices MOUNT VERNON, N. Y.

CIRCLE 344 ON READER-SERVICE CARD FOR MORE INFORMATION

R-F Bridge Covers 400kc to 60Mc Range




The Type 1606-A Radio - Frequency Bridge retains all the desirable features of this firm's older Type 916-A, and adds several new ones. A new broadband bridge

transformer efficiently covers a range from below 400kc to 60Mc. New milled-plate variable air capacitors, which have very low losses, are used as reactance standards. General Radio Co., Dept. ED, 275 Massachusetts Ave., Cambridge 39, Mass.

CIRCLE 345 ON READER-SERVICE CARD FOR MORE INFORMATION

Sweep Generator V-H-F Permeability Type



The Model SCA has 14 channels, including 12 TV and two intermediate frequency channels of 21Me and 41Mc. It has a permeability

sweep transformer, with an individual switch-selected core for each channel. It is frequency shift compensated for each channel. Crystal-controlled video and audio markers are automatically provided on each channel with a channel selector. Output is 1v on all channels. Invar Instrument Co., Dept. ED, 1400 N. Mission Rd., Los Angeles 33, Calif.

CIRCLE 346 ON READER-SERVICE CARD FOR MORE INFORMATION

Digital Voltmeter Automatically Measures, Displays




The Model 451 Digital Voltmeter provides automatic measurement and digital display of d-c voltages at low cost. The measured voltages are displayed in a horizontal line of four luminous numerals 1" high, plus the decimal point and polarity sign. Voltage measurements are made in ranges: 0 to ±9.99v d-c; ±09.00 to ±99.99v d-c; and

±099.9 to ±999.9v d-e. Non-Linear Systems, Inc., Dept. ED, Del Mar Airport, Del Mar, Calif.

CIRCLE 347 ON READER-SERVICE CARD FOR MORE INFORMATION

ELECTRONIC DESIGN • November 1955



CIRCLE 348 ON READER-SERVICE CARD FOR MORE INFORMATION

Valuable Engineering Information on BERYLCO BERYLLIUM COPPER

Informative technical bulletins, issued every month by the Beryllium Corporation, world's largest producer of beryllium copper, supply you with information on

- Practical applications of versatile Berylco Beryllium Copper
- Case histories
- How other manufacturers improve their products or lower their costs with this unique alloy
- Properties, characteristics, design considerations

Get your free copy of the Beryllium Copper Technical Bulletins regularly. Send the coupon in today.



FILE IN
THE COUPON
AND MAIL IT
TODAY!

THE BERYLLIIM CORPORATION
DEPT. 51, READING 24, PA.
Please send me the Beryllium Copper Technical Bulletins
regularly.

Rame	Occupation		
Томоону			
Street			
City	Zone State		

CIRCLE 349 ON READER-SERVICE CARD FOR MORE INFORMATION

A MIGHTY MITE FOR FREQUENCY MEASUREMENT...

MINIATURE, SEALED TYPE FRAHM® RESONANT REED FREQUENCY METER



Hermetically sealed construction makes the Frahm Miniature Frequency Meter practically indestructible and foolproof in conditions of heavy moisture or fine dust. Design engineers who try Frahm Sealed Type Frequency Meters specify them repeatedly for land, sea and airborne equipment because they withstand dirt, fungus attack, humidity and other destructive atmospheric conditions. The ''miniature'' is available in $2\frac{1}{2}$ '' and $3\frac{1}{2}$ '' sizes. WRITE FOR BULLETIN 32P2-ED.

ALSO AVAILABLE IN STANDARD OR SPECIAL MODELS FOR PANELBOARD OR PORTABLE USE

Frahm Resonant Reed Frequency Meters are available in a variety of standard shapes and sizes to indicate alternating current frequency from 15 up to 1500 cycles per second. They are applicable to pulsating or interrupted D-C as well as A-C supply circuits. If you have special design requirements for range, methods of activating, scale graduations, etc., we invite your correspondence. We are confident we can meet your specifications.

WRITE FOR BULLETIN 32-ED.



FRAHM RELAYS AND OSCILLATORS

Frahm Resonant Reed Relays and Oscillators open a new era to designers of electro-mechanisms. The transmission of a number of control signals over a single communication circuit of any type is simplified by the use of these components. WRITE FOR BULLETIN 33-ED (FRAHM RELAYS) AND BULLETIN 34-ED. (FRAHM OSCILLATORS).

James G. 1316 Arch		ila. 7, P	a. ED
Please m	ail follo	wing bu	lletins
32P2	32	□ 33	34
NAME			
JOB PUNCTIO	ON	-	
JOB FUNCTIO	ON		
	М		

JAMES G. BIDDLE CO.

ELECTRICAL TESTING INSTRUMENTS
 SPEED MEASURING INSTRUMENTS
 LABORATORY & SCIENTIFIC EQUIPMENT

1316 ARCH STREET PHILADELPHIA 7, PA.

CIRCLE 350 ON READER-SERVICE CARD FOR MORE INFORMATION



a Superior Willingness to ELABORATE

"Elaborate"? Yes, that's exactly what we mean. For, actually, "elaborate" means to work something out. Always, we at Superior are most willing to work out exactly what your application calls for ... the right answer to perform a brand new operation most efficiently, to make your present equipment function more profitably, or to bring down the cost of manufacturing your product. Please turn us loose on that next brush assembly problem.

SUPERIOR CARBON PRODUCTS, INC. 9115 GEORGE AVENUE CLEVELAND 5, OHIO



CIRCLE 352 ON READER-SERVICE CARD FOR MORE INFORMATION 124

Heavy-Duty Vibrator

For Communications Service



The 1700 Series Heavy-Duty Vibrator, designed especially for communications service, incorporates a design which eliminates the usual contact buttons. The spring leaves themselves, made of special contact alloy, act as contacting members, affording greatly increased contact area.

The construction increases vibration life from 50 to 100%, eliminates sticking of contacts,

and provides steadier output throughout the service life, due to the lower rate of erosion at the contacts. Reduction of the mass of the contacts assures flare-proof starting without need for greater driving power. Both split-reed and duplex types (without split-reed) are available for two-way communications equipment and other heavy-duty electrical and electronic applications. P. R. Mallory & Co., Inc., Dept. ED, 3029 E. Washington St., Indianapolis 6, Ind.

CIRCLE 353 ON READER-SERVICE CARD FOR MORE INFORMATION



ARNOLD

TOROIDAL COIL WINDER

sets up quickly ... easy to operate ... takes wide range of wire sizes

SPECIFICATIONS:

- Min. finished hole size: .18 in.
- Max. finished toroid O.D.: 4.0 in.
- Winding speed: 1500 turns/min.
- Wire range: AWG 44 to AWG 26
- Dual, self-checking turns counting system
- · Loading (wire length) counter
- Core range: 1/4" I.D. to 4" O.D. to 11/2" high

LABORATORY USE

Change wire and core size in 45 sec.

PRODUCTION USE

- 1500 turns per minute.
- Insert core and load in 20 sec.



write for literature

ARNOLD MAGNETICS CO. 5962 SMILEY DRIVE, CULVER CITY, CALIFORNIA

CIRCLE 354 ON READER-SERVICE CARD FOR MORE INFORMATION

Precision Potentiometers



dir

ma

inc

Co

tio G-

at Popular Prices

The New G-R 970 Series Wire-Wound Potentiometers Feature

Accurate Resistance Values A High Resolution ☆ Low Capacitance to Ground ☆ Good Linearity Iniform Contact Pressure

☆ Low Electrical Noise

☆ No Pressure Connections

Stable & Repeatable Setting ☆ Uniform Contact Pressure

☆ Stable & Repeatable Settings ☆ Long Life ☆ Seventeen Stock Values: 2 to 500,000 Ohms

☆ Eight Sizes: 2 to 20 Watts ☆ Low Gost: \$3.15 to \$10.00 Before purchasing any precision potentiometer, investigate these new G-R Units. Write for the POTENTIOMETER BULLETIN

GENERAL RADIO Company

275 Massachusetts Avenue, Cambridge 39, Massachusetts, U.S. A.

90 West St. NEW YORK & 8055 13th St., Silver Spring, Md. WASHINGTON, D.C. York Road & Guernsey Avenue, Abington, Pa. PHILADELPHIA 920 South Michigan Ave. CHICAGO 5 1000 North Seward St. LOS ANGELES 38 CIRCLE 355 ON READER-SERVICE CARD FOR MORE INFORMATION



CIRCLE 356 ON READER-SERVICE CARD FOR MORE INFORMATION ELECTRONIC DESIGN November 1955

METER-RELAYS

For Sensitive and Accurate Control



Model 261-C Range 0/200 DC Microamperes. Price \$33.00

RANGES:

0/20 Ua. to 0/50 A.
0/5 Mv. to 0/500 V.
The trip point is adjustable to any point on the scale arc. These meter-relays are sensitive to changes of as little as 1%. One contact is carried on moving pointer. The other is on a semi-fixed pointer. When two pointers the semi-fixed pointer.

ers meet contacts close and lock. Holding coil is wound directly over moving coil. Reset can be manual or automatic. Spring action in contacts kicks them apart forcefully. Three sizes of clear plastic case models, $2\frac{1}{2}$, $3\frac{3}{4}$ and $4\frac{1}{2}$ inches (all rectangular). Two ruggedized and sealed models, $2\frac{1}{2}$ and $3\frac{1}{2}$ inches (round metal cases).

Contact arrangements: High Limit Single, Low Limit Single or Double (both high and low). Contact rating is 5 to 25 milliamperes D.C.

Suggested circuits for meter-relays and complete specifications including prices are covered in new 16-page Bulletin G-6, which you can get by writing Assembly Products, Inc., Chesterland 17, Ohio.

ATOMIC EXPOSITION, BOOTH 423, DEC. 10-16, CLEVELAND, OHIO CIRCLE 357 ON READER-SERVICE CARD FOR MORE INFORMATION



Fresh pyrogen-free distilled water WHEN and WHERE you want it.

At a half gallon per hour rate — trouble-free operation.

Easy to install and maintain.

ION

No plumbing connections required, compact, portable, automatic operation, easily cleaned.

Thousands of applications under varying conditions have proved their utility and performance.

Smaller than a 5-gallon bottle
Tinned copper parts in vital areas
Gas-free water at all times
Low current consumption
Efficient preheating of raw water before entering evaporator.

*The Midget costs only 71/2c per gal. at 3c per kilowatt bour.

AVAILABLE FOR IMMEDIATE DELIVERY
Send for new bulletin No. 912

Precision Scientific Company

3759 West Cortiand Street • Chicago 47
CIRCLE 358 ON READER-SERVICE CARD FOR MORE INFORMATION
ELECTRONIC DESIGN • November 1955

Circulating System

Provides Constant Temperatures



The "Temp-Trol", a portable constant-temperature circulating system used for accurate temperature control of refractometers, spectroscopes, and a wide variety. of other instruments, has been redesigned. A new "Micro-Set" Thermo-Regulator is coupled with an electronic relay to provide faster, more accurate re-

sponse to temperature change; temperature control is accurate to $\pm 0.05^{\circ} F$. Other features include a wide temperature range (from ambient to $210^{\circ} F$), and a built-in cooling coil for operation below room temperature. A submerged pump provides rapid circulation (up to 5gpm at zero head). The system does not require a continuous water supply, since the 2-1/2 gal capacity is ample for continuous circulation. Precision Scientific Co., Dept. ED, 3737 W. Cortland St., Chicago 47, Ill.

CIRCLE 359 ON READER-SERVICE CARD FOR MORE INFORMATION

If you need a special component, send a brief statement of your specifications addressed to Bulletin Board, Electronic Design, 19 East 62nd St., New York 21, N. Y. Include your complete address.



CIRCLE 360 ON READER-SERVICE CARD FOR MORE INFORMATION

HAT EXTEND AND RETRACT Solve MANY DESIGN PROBLEMS

KOILED KORDS retractile cords extend to approximately six times their retracted length. They are neat and orderly and never sag, droop, drag or tangle in moving mechanisms. Write for Bulletin KK-52 showing many uses.



ON MACHINES THAT MOVE

If the machine and power cord move, KOILED KORDS are the most effective and safest power cords to use.



COMMUNICATIONS
DEVICES

KOILED KORDS are most convenient and can be quickly and neatly "stowed" either inside or outside instrument housings.



ON
"IN-A-DRAWER"
EQUIPMENT

KOILED KORDS make it easy to service units that are concealed and they avoid possibility of ungainly straight cords causing mechanical failures.



Box K, New Haven 14, Connecticut

*KOILED KORDS is a trade mark of KOILED KORDS, INC.

Manufactured by Whitney Blake Company.

CIRCLE 362 ON READER-SERVICE CARD FOR MORE INFORMATION

the ONLY instrument in the field that offers ALL these features at



the new

DS-6100-T FREQUENCY-PERIOD electronic counter

A compact frequencyperiod counter designed for direct measurement of any mechanical, electrical or optical phenomena which can be converted to a varying voltage. Read-out in direct digital form. Ideal for use by skilled or unskilled personnel. Price \$700.00.

Write for complete catalog data TODAY!

NO **EXTRA** COST!

- FREQUENCY Measurement
- 1 and 10 SECOND
- PERIOD
- 1 and 10 CYCLE
- PRECISION ACCURACY
- * EASILY PORTABLE Only 28 Pounds
- SMALL SIZE 14¼"W x 7½"H x 13½"D

Booth 424—Automation Show Chicago-Navy Pier



Representatives in all major areas

COMPUTER-MEASUREMENT CORP. 5457 Cleon Avenue, Dept. 76-N

North Hollywood, California

CIRCLE 363 ON READER-SERVICE CARD FOR MORE INFORMATION

Standardized CORD SETS Ready for Your APPLICATION Cords manufactures a complete line of U.L. approved cord sets for any

application. Through their extensive standardization, Cords Ltd. can reduce both your engineering and inventory costs . . . and at the same time furnish quality cord sets at a competitive price. Sales offices in principal cities.

Write Cords today for free catalog outlining complete specifications of standard cord sets...or for Bulletin C442 on new 3 conductor U.L. approved cord sets.



DIVISION ESSEX WIRE CORPORATION 121 DODGE STREET, DEKALB, ILLINOIS

CIRCLE 364 ON READER-SERVICE CARD FOR MORE INFORMATION

Tantalum Capacitors

For Transistor Circuits



Porous sintered anodes, compacted from a special grade of tantalum metal powder of carefully controlled particle size, provide a large surface area

for contact with the electrolyte to permit large capacity in small space. The anodic oxide film is formed electrolytically, after which the anode is inserted, with proper insulating seals, into a fine silver case which also serves as the cathode.

Tantalum capacitors of this type are made in 58 sizes and ratings, ranging from 1.75v d-c (w) to 325mfd at 6v. The normal temperature range is from -55°C to +85°C. Hermetically sealed capacitors, also available from this company, may be operated in temperatures up to 125°C.

D-c leakage is remarkably low, ranging from 1.0 µamp at 6v d-c to a maximum of 8µamp at 125v. Fansteel Metallurgical Corp., Dept. ED, 2200 Sheridan Rd., North Chicago, Ill.

CIRCLE 365 ON READER-SERVICE CARD FOR MORE INFORMATION



bined forming and welding operations that are accomplished on "TWEEZER-WELD" equipment have revolutionized the Electronic and Instrument industries.

Brochure Mailed on Request



Bench Welder with Capacitor



tomatic Welder

Contract Welding Service Available

Millions of small parts have been made on TWEEZER WELDERS

1376 POMPTON AVENUE, CEDAR GROVE, NEW



CIRCLE 366 ON READER-SERVICE CARD FOR MORE INFORMATION

CURTIS "MA" & "MAT" Terminal Blocks particularly designed for applications requiring **UL** approval

"MA" & "MAT" Blocks feature:

- Compactness -only 1/2" center to center space ing of terminals.
- Full %" creepage distance — for excellent insulation between terminals and to ground
- #8 32 Screws (Brass)
- 16 Gauge (.051) Brass Terminal
- Metal Channel Mounting
- Factory assembled with 1 to 24 Terminals.
- Rated 300 volts 25 amps. (67% higher current than the well known Curtis "M" Block)


Curtis Terminal Blocks Make Better Connections - Econemically - Quickly. A Type for Every purpose. Write for Bulletin DS-127. Also ask about wide selection of other Curtis Blocks aveil-

 ${\it CURT/S}$ development & MFG. (o.

3236 North 33rd Street

Milwaukee 16, Wisconsin

CIRCLE 367 ON READER-SERVICE CARD FOR MORE INFORMATION



3 heavy-duty resistors meet high-current needs

Barohm unit is used for continuous-duty battery charging, space heating, load bank, projection arc, similar equipment.

toopohm, another continuous-duty unit, is designed for applications where mechanical shock or vibration prevail, such as crane hoists, welding and other portable equipment. Edgeohm, an intermittent-duty unit, is used in motor starting,

plugging, field discharging and similar applications. Write for Bulletin 35 for complete details. Ward Leonard


Electric Co., 77 South St., Mount Vernon, N.Y.

WARD LEONARD ELECTRIC CO.



CIRCLE 368 ON READER-SERVICE CARD FOR MORE INFORMATION ELECTRONIC DESIGN • November 1955

Temperature Relay Extremely Sensitive



The glow of a cigarette at a distance of ten feet will actuate the "Infra-Ray" Relay. This device can be used to actuate, at a safe distance, any device associated with high temperature operations (turn on cooling sprays, actuate hot strip coilers, stop pouring of molten metal at the correct level, activate recorders of high temperature instruments, etc). It is a self-

contained unit providing contact ratings 250va rms at any time, up to 5amp immediately prior to opening and up to 500v immediately prior to closing. Cabinet is 9" x 12" x 6" deep. Power required is 115v $\pm 10\%$, 60cy, 0.1amp, one side grounded. Industrial Gauges Corp., Dept. ED, Englewood, N. J.

CIRCLE 369 ON READER-SERVICE CARD FOR MORE INFORMATION

Electronic Timer For Industrial Controls




The T-1 Timer is a simple electronic unit with ±2% repeat accuracy. It permits multiple modes of operation including interval, delayed action, re-

peat cycle, and single cycle timing, and it can be supplied with standard time ranges of 0.3-25sec, or 0.5-50sec. The 270° calibrated dial assembly can be removed for remote operation. Ferrara, Inc., Dept. ED, 8106 W. Nine Mile Rd., Oak Park, Mich.

CIRCLE 370 ON READER-SERVICE CARD FOR MORE INFORMATION

Turns-Counting Dial In Four Precision Models



ard

The 900 Series "Duodial" turns-counting dial, which replaces this firm's W series, consists of two coaxial dials: the inner counts hundredths of each turn, and the outer counts the number of completed turns. The dial is integrally mounted with the inner dial and connects di-

rectly to the shaft of the device using it, assuring accurate readings, free from backlash. Helipot Corp., Dept. ED. 916 Meridian Ave., South Pasadena, Calif.

CIRCLE 371 ON READER-SERVICE CARD FOR MORE INFORMATION

ELECTRONIC DESIGN • November 1955

ou can have the advantages of in all these Automatic Electric relays

The "all-purpose" relay for use where first cost is important. Gives long, dependable service. Size: 43%" x 23/6" x 17/6".



CLASS B:

Made for extremes of long service life and dependability - often exceeding 400 million operations! Size: 43/8" x 23/6" x 11/4".



CLASS F:

Low operating power makes this relay especially desirable in a.c. circuits where relays function without specified operate or release time delays. Size: 45/4" x 115/4" x 11/4".



CLASS S:

Made for exacting miniature requirements. Used in aircraft where resistance to shock and vibration is needed in a small, light, reliable relay. (For printed circuit applications—see below.) Size: 2% x 2" x 11/4".



CLASS Z:

Provides maximum timing in a "small-aspossible," low-cost relay. Compact, light, resistant to shock and vibration. Size: 31/4 x 2 1/8" x 113/2".



Design of coil and spring terminals permits direct insertion into printed circuits with

"PLUG-IN" RELAY FOR PRINTED CIRCUITS

high-conductance connections, easily soldered. Bearing design gives up to 120 million operations without readjustment or relubrication. Size: 134" x 15/4"-134" (depending upon number of contact springs) x1".



For any application, you can choose an Automatic Electric relay—a top-quality relay in every way—with the additional advantages of plug mounting:

Minimized inventory—When you standardize on plug-in relays, you can often interchange the same basic relay in many models of your equipment. Thus, you make substantial savings by reducing your inventory costs, speeding assembly.

Fast, simplified inspection and maintenance—Plugin relays permit periodic bench inspections with almost no "down time" involved. Entire banks of relays can be removed for testing, and then replaced, in seconds.

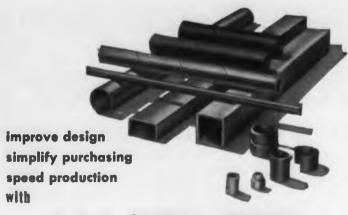
Simplified replacement—Plug-mounted relays can be replaced quickly and easily at otherwise inaccessible points in your equipment. Even an unskilled service man can replace relays in a matter of seconds without

tampering with circuit wiring.
You can select Automatic Electric plug-in relays from five basic types and thousands of individual assemblies.

Send for Relay Circulars 1800-1804-They give complete specifications, dimensional drawings, and helpful information. Address Automatic Electric Sales Corporation, 1033 West Van Buren Street, (HAymarket 1-4300) Chicago 7, Illinois. In Canada: Automatic Electric Sales (Canada) Ltd., Toronto. Offices in principal



CIRCLE 372 ON READER-SERVICE CARD FOR MORE INFORMATION



C-D-F SPIRAL TUBING

Looking for low-cost tubing to reduce unit costs and improve product performance? Consider the use of C-D-F Spiral Tubing, a high strength plastic made from paper or fibre that is spirally wound and cured at high temperatures. In many cases it can replace rolled or molded laminated plastics . . . at a good cost saving. Small sizes, thin walls are not a problem. For many applications, dimensional stability and moisture resistance

is excellent. Coil forms, insulating tubes, paint roller tubes, shipping containers, bushings are just a few applications. Write today for 8-page Technical Folder ST-53, giving properties, sizes, tolerances on impregnated and unimpregnated round, square and rectangular C-D-F Spiral Tubing. Well illustrated. Call your C-D-F sales engineer (offices in principal cities) - he's a good man to



CIRCLE 373 ON READER-SERVICE CARD FOR MORE INFORMATION



A.W.HAYDON PRECISION GOVERNED 5600 SERIES

MOTOR insures performance of America's perimeter defenses.



- SPECIFICATIONS
- SPECIFICATIONS

 1. Voltage range nominal ± 20% at 68°F.

 2. Ambient temp. range minus 65°F to plus 165°F.

 3. Vibration 5-55 cycles per sec. with 10g max. accel.

 4. Tolerance on escapement rate:
- (a) ± 0.1% under condition 1
 (b) ± 0.3% under condition 2
 (c) ± 0.5% under condition 3
- dition 2 ± 0.5% under condition 3 Shock per MIL-E-5272A, Proc. 1 (30g for 11ms)

Rated 30 oz.-in. full load torque at 1 RPM. Torque is limited by materials used in gear train to 20 oz.-in. intermittent or 5 oz.-in. continuous duty at 1 RPM. Special gear trains are available.

Output speeds from 900 RPM down to 1 revolution in 2 hours can be provided.

WHEN TIMING POSES A PROBLEM CONSULT . . .

(General Catalog Sent on Request)



CIRCLE 374 ON READER-SERVICE CARD FOR MORE INFORMATION

Preamplifier

Produces D-C Voltages from A-C




To overcome the limitations of excessive power drain and sluggish response of a meter movement in recording the rms value of a-c voltages and currents. this circuit produces a d-c voltage

proportional to the rms value. Known as the Model 150-2500 RMS Volt/Ammeter Preamplifier, it plugs into an appropriate driver amplifier-power supply unit in any Sanborn "150 Series" system.

Typical specifications, when used with associated Sanborn equipment, are voltage ranges: 25v, 125v, 250v; current ranges: 50ma, 100ma, 250ma, 500ma, lamp; full-scale deflection: 5cm; overall tolerance: +3% of full scale, for frequencies between 50cy and 2kc. The preamplifier is usable to 4kc, and its rise time is 0.15sec. Sanborn Co., Industrial Div., Dept. ED, 195 Massachusetts Ave., Cambridge, Mass.

CIRCLE 375 ON READER-SERVICE CARD FOR MORE INFORMATION

New Differential DC VOLTMETER



- . ACCURACY OF THE NEW MOD. 800 NOW INCREASED TO 0.05%. Highly stable reference supply calibrated against standard cell: 5-dial decade attenuator uses matched, precision wire-wound
- 500-VOLT SEARCH RANGE...establishes value of unknown voltage to within 2% by direct meter reading.
 • 2 CALIBRATED NULL SCALES...10-0-10 and 1-0-1 volt ranges
- give direct reading of deviations from null. High resolution -- 500 volts are spread over 80 ft. of effective scale length.
- INFINITE INPUT RESISTANCE at null.
- PRINTED CIRCUIT . . . light, strong aluminum construction; easy to read illuminated dials.

Electronic Tools JOHN FLUKE MANUFACTURING CO.

for Industry IIII W. Nickerson St., Seattle 99, Wash,

CIRCLE 376 ON READER-SERVICE CARD FOR MORE INFORMATION



CIRCLE 377 ON READER-SERVICE CARD FOR MORE INFORMATION



WIRE-MIKE takes quesswork out of wiring

- pocket size, 41/2'' closed, 2 ox. weight
- heavy-gauge stainless steel inside and outside caliper, cali-brated in 32nds
- precision-etched direct reading scales
- pipe size to i. d. conversion table
 genuine leather sheath

Frankly, we never intended to get into the WIRE-MIKE business. Our engineers designed WIRE-MIKE as a labor of love-because they felt such a tool was long overdue. We made several hundred for our friends, and thought we had heard the last of it. Not so. Before you could say "WIRE-MIKE," we were snowed under with demands for this handy gadget. Since our distributors knew we couldn't keep giving them away, they asked us to put WIRE-MIKE into production at a nominal price. A few improvements make WIRE-MIKE better than ever—now everyone can have this famous precision lifetime tool for instantly measuring conductor size (stranded, solid or ACSR), conduit size (rigid or thinwall), and pipe size. Only \$1.95 at your

BURNDY ENGINEERING COMPANY, Inc., Norwalk, Connect. CIRCLE 378 ON READER-SERVICE CARD FOR MORE INFORMATION

ELECTRONIC DESIGN • November 1955

ELE



CIRCLE 379 ON READER-SERVICE CARD FOR MORE INFORMATION





possible mainly through the use of printed circuits and transistors!

Regency laid out the circuit. Croname, Inc. printed it on Richardson T-725 copper-clad INSUROK, then etched it. Result: Light, compact circuit . . no tedious wiring . . faster assembly.

Ask for bulletin, "INSUROK T-725 Copper-Clad

oz.

ali-

for

ter

R),

our

4-20

RICHARDSON Laminated and Molded Plastics

The RICHARDSON COMPANY


Founded 1858

2682 Lake Street, Melrose Park, Illinois (Chicago District) SALES OFFICES IN PRINCIPAL CITIES

CIRCLE 380 ON READER-SERVICE CARD FOR MORE INFORMATION **ELECTRONIC DESIGN** • November 1955

D-C Power Supplies

For Use In Other Equipment



Power sources up to 500v d-c and 500ma for all types of signal or control systems are built by this firm in various mechanical arrangements to fit original equipment manufacturers' requirements. These units are also ap-

plicable to the excitation of magnetic chucks, small motors, alternators, or dynamometers.

The typical unit shown is used in municipal fire alarm systems. It is a selenium rectifier and serves as a continuous source of d-c power for fire alarm boxes throughout a community. Durable components, good voltage regulation during overloads, and protection against short circuit damage are incorporated. It has low internal impedance, choke-capacitor hum filtering, and needs no warm-up. Slaughter Co., Dept. ED, 170 Nicklin Ave., Piqua 8, Ohio.

CIRCLE 381 ON READER-SERVICE CARD FOR MORE INFORMATION



★ Clarostat-exclusive Series 42-900 is a stock item. Immediately available from distributor or factory. Ideal for prototype assemblies or pilot runs; for lab and instrument usages; for rigid military requirements. Functional outputs obtainable by resistance-loading each side of center tap. Extension rear shaft. Can be coupled to other potentiometers; to switches, servos and other devices. * Descriptive literature on request.

Quality plus. Goldplated terminals, bushings, etc. Anodized end-plates.

Continuous rotation by changing stop screws.

Inserted oil-impregnated bearings for greater rotational life.

Exceeds JAN-R-19 specs where applicable.



CIRCLE 382 ON READER-SERVICE CARD FOR MORE INFORMATION

TINY CONVENIENCE OUTLETS

give your portable appliances, radios, power tools, electronic test gear greater utility and ease of use.

Easy to install - takes absolute minimum of space.



punch-

Drops place

back of



SOLDER TAB Mini-Space Outlet - with solder tabs UL approved for 12 amps @ 125V or 10 amps (a 250V. Specify #402ACE.

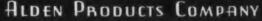
PRE-WIRED Mini-SpACe Outlet - with leads automatically attached to each contact and assembled into molding. #402ACC with 16 gage wire UL approved up to 1100 watts. #402ACL with Leads tailored 14 gage wire, UL app. for 15 amps @ 125V or 10 amps to wire direct @ 250V. Specify part number and lead lengths.

PARALLEL-WIRED Mini-SpACe Outlet - with two leads automatically atached to each contact and assembled into molding. Ideal for parallel wiring of multiple outlets. Specify #402AC2C for 16 gage leads, #402AC2L for 14 gage leads. Give part number and lead lengths.



SROUNDING -- Simply slip Alden Grounding Adapter Plate over any of above Alden Mini-SpACe outlets and adapt it to accommodate the UL 3-prong, parallel blade, grounding plugs. Add "G" to part numbers above (e.g. #402ACEG) or order separately as #CS402ACG.

Order by number - Samples sent free 5139 N. MAIN ST., BROCKTON 64, MASS.



CIRCLE 383 ON READER-SERVICE CARD FOR MORE INFORMATION

Up to 40% higher tightening torques

a feature of new High-Torque Unbrako socket set screws



Compare Unbrako-recommended tightening torques with those of ordinary socket set screws and you readily see why you can set an UNBRAKO and then forget it. The reasons are simple. UNBRAKOS have deeper sockets, which give you better purchase with the wrench; rounded socket corners. which eliminate the sharp corners

where cracks start; fully formed threads, which make them stronger; and knurled cup points, which keep them tight.

Bulletin 2067 tells the complete story—briefly and pictorially. Ask your UNBRAKO industrial distributor for a copy. Or write us today. STANDARD PRESSED STEEL Co., Jenkintown 12, Pa.

STANDARD PRESSED STEEL CO.

UNBRAKO SOCKET SCREW DIVISION



JENKINTOWN

CIRCLE 384 ON READER-SERVICE CARD FOR MORE INFORMATION



CIRCLE 385 ON READER-SERVICE CARD FOR MORE INFORMATION



CIRCLE 386 ON READER-SERVICE CARD FOR MORE INFORMATION

Meter Calibrator

Checks Variety of Instruments



This electric meter calibrator is suitable for checking all the usual electric meters, including voltmeters, ammeters, wattmeters, varmeters, power factor me-

ters, and synchronization indicators. It consists of a power supply panel which has the various required test outputs and an instrument console including twelve precision meters used as standards for comparison with the meters under test. The power supply requires an input of 110v 60ey at a maximum current of approximately 5amp.

The console is also provided with a wheatstone bridge for checking multiplier resistors and with resistors from 10 ohms to 100 megohms for calibrating ohmeters. Overall dimensions of the calibrator are 48" x 28" x 26", with a weight of approximately 500 lb. National Instrument Laboratories, Inc., Dept. ED, 6108 Rhode Island Ave., Riverdale, Md.

CIRCLE 387 ON READER-SERVICE CARD FOR MORE INFORMATION




L SIZES, SHAPES and

- SAFER • TOUGH
- MORE SECURE • ENDURING

For wires, cables, conduits, tubing, light hose. Name the use and Commercial has a clamp . . .

or will design one. Pioneering "know-how" and advanced production methods of CPC offer unmatched quality ... and at a saving, too! Send for sample clamps and prices.

CIRCLE 388 ON READER-SERVICE CARD FOR MORE INFORMATION



Newark 5, New Jersey - Brantford, Canada

CIRCLE 389 ON READER-SERVICE CARD FOR MORE INFORMATION



TOOL AND MANUFACTURING CO. 3650 ALABAMA AVE. • MINNEAPOLIS 16, MINN.

CIRCLE 390 ON READER-SERVICE CARD FOR MORE INFORMATION

ELECTRONIC DESIGN • November 1955

DAP Resin-Base Laminates For Moisture Conditions

Three new grades of thermosetting laminated plastics utilizing a DAP (diallyl-phthylate) resin base answer the need for a number of design problems involving moisture—especially electronic components used in damp, humid climates. The new grades are coded according to filler material. DAP-impregnated canvas (Grade C-104), Orlon (Grade O-104), and woven glass cloth (G-104) all show a number of outstanding electrical properties in laboratory tests. Synthane Corp., Dept. ED, Oaks, Pa.

CIRCLE 391 ON READER-SERVICE CARD

Regulated Power Supply Compact Unit

The Model 702A Power Supply is a regulated power source of conventional circuitry featuring a compact and unique method of mechanical construction which makes efficient utilization of space with no sacrifice in accessibility of components. It provides output voltages from 0 to 600v continuously variable, with currents up to 200ma. Regulation is maintained at 1/4% or better with ripple less than 10mv peak to peak. Shasta Div., Beckman Instruments, Inc., Dept. ED, Box 296, Station A, Richmond, Calif.

HOI

CIRCLE 392 ON READER-SERVICE CARD

Magnetic Heads For Recording/Reproducing

Adequate inter-track shielding and precise gap alignment are features of these multi-track magnetic recording and reproducing heads. Each head stack is cast in plastic and mounted in a metal housing. This guarantees immunity to such adverse conditions as shock, vibration, and wide ranges of temperature and humidity. Complete interchangeability of the various models permits use of a single tape transport for varied operation. From 7 to 21 tracks per inch are available with gaps to 0.00015". The Davies Laboratories, Inc., Dept. ED, 4705 Queensbury Rd., Riverdale, Md.

CIRCLE 393 ON READER-SERVICE CARD

CIRCLE 394 ON READER-SERVICE CARD >



the model 2C CONTINUOUSLY VARIABLE

PASSIVE NETWORK AUDIO .
FREQUENCY FILTER

Another significant
engineering achievement
... the model 2-C Allison Filter
has been designed for telemetering
and general electronics applications in
frequencies ranging from 10kc to 640kc. It
offers unprecedented technical advantages through
precise performance, range and versatility of
application and easy maintenance-free operation.

write for engineering bulletin with complete technical data.

FEATURES

- Low Pass, High Pass and Band Pass with Continuously Variable low cut-off and high cut-off (independently controlled) from 10kc to 640 kc.
- Passive Network . . . No Power Supply, No Vacuum Tubes.
- Low Loss . . . Approximately 1 db. in Pass Band.
- High Attenuation Outside Pass Band...30 db/octave.
- Band...30 db/octave.

 Maximum Input 2 Watts.
- Designed for 600 Ohm Circuits.

AILISON ABS.

allison laboratories

14189 SKYLINE DRIVE . PUENTE, CALIFORNIA

CIRCLE 395 ON READER-SERVICE CARD FOR MORE INFORMATION

Now MALCO AUTOMATIC PIN AND CONTACT INSERTING MACHINE FOR PRINTED CIRCUIT APPLICATIONS

... the Most Important Cost-Saving Advancement Yet Offered

Malco's Automatic Pin and Contact Inserting Machine can materially reduce your assembly costs—and at the same time step up production to practically any desired level.

Operation is completely automatic. Up to 40 or more self-retaining terminals are inserted into the printed circuit board in any symmetrical or non-symmetrical pattern within a 3-second cycle. A special platen engages the self-retaining snap-in feature of the terminals, and the board is ready for immediate further assembly and dip soldering.

Malco Automatic Inserting Machines can be engineered to your particular application or production requirements.



Request Bulletin 551. Better yet, give us the facts about your operation. We'll show you how your costs can be lowered and your production increased.

Malco

CO TOOL and MANUFACTURING CO.

4027 W. LAKE ST.,

CHICAGO 24. ILLINOIS

CIRCLE 396 ON READER-SERVICE CARD FOR MORE INFORMATION

Tape Recorder Portable and Battery Operated

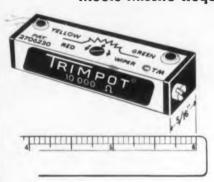


This self-contained tape recorder is housed in a weather-tight aluminum case and it weighs only 19 lb. A VU meter is incorporated to act as a level indicator, and "A" and "B" battery meter. It also simplifies the correct setting of recording

and playback levels to compensate for battery voltage changes. Amplifier Corp. of America, Dept. ED, 398 Broadway, New York 13, N. Y.

CIRCLE 397 ON READER-SERVICE CARD FOR MORE INFORMATION

Trimming Potentiometer Meets Missile Requirements



The Model 160 "TRIMpot" meets aircraft and missile requirements for a subminiature trimming potentiometer having top high temperature and power rating characteristics. A -65° to 350° F range is

provided. Power rating is 0.6w at 100°F and 0.4w at 200°F. Bourns Laboratories, Dept. ED, 6135 Magnolia Ave., Riverside, Calif.

CIRCLE 398 ON READER-SERVICE CARD FOR MORE INFORMATION

Power Meter Measures D-C to 11,000Mc

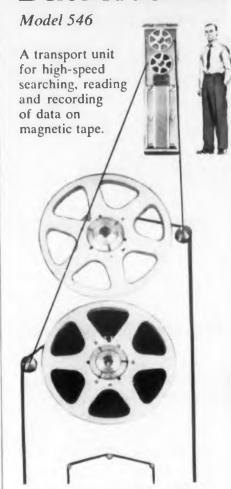


The Model F-2 Power Meter operates over the entire frequency range of d-c to 11,000Mc. Power is measured in three ranges: 0-1mw, 0-10mw, and 0-100mw. Accuracy of readings

may be quickly checked at any time by means of self-contained d-c calibration circuit. Polarad Electronics Corp., Dept. ED, 43-20 34th St., Long Island City 1, N. Y.

CIRCLE 399 ON READER-SERVICE CARD FOR MORE INFORMATION

DataReader



End-of-tape sensing

F

A

A

S

59

SO

RO

SO

C

ELE

Slotted, hollow guide shafts, one adjacent to each tape reel are constantly subjected to a vacuum which is maintained as long as normal tape is passing over, and sealing the shaft openings. Perforated leaders at either end of the tape interrupt the vacuum and stop the tape reels. This feature also provides an automatic stop in the event of tape failure.

PERFORMANCE:

RAPID START—STOP—REVERSE—from stop to full speed in 6 milliseconds. HIGH TAPE SPEED—optional single speed of 30, 40, 50, 60 or 75 in/sec. TWO-DIRECTION SEARCH—either direction, automatically at full speed. REMOTE OPERATION—forward, reverse, stop, rewind and selection of reading and writing.

VACUUM COLUMN TAPE CONTROL provides strain-free tape feed over entire length of tape.

RAPID REWIND -2400 ft. of $\frac{1}{2}$ " or $\frac{3}{4}$ " tape in 3 minutes.

FOR FURTHER INFORMATION WRITE ElectroData Corporation Component Sales Division 460 No. Sierra Madre Villa Pasadena 15, Calif.

ElectroData


An Affiliate of

CONSOLIDATED ENGINEERING CORPORATION
OF PASADENA, CALIFORNIA

ElectroData Corporation maintains a nationwide sales and service organization.

CIRCLE 400 ON READER-SERVICE CARD

ELECTRONIC DESIGN • November 1955



highly trained field SPECIALISTS ALWAYS available in YOUR TERRITORY to give you QUALIFIED ASSISTANCE.

adntly

ain-

sing

ngs.

the

the

ides

tape

rom nds.

ngle /sec.

· di-

reed.

re-

n of

OL-

over

" or

ITE

nation-

CARD

1955

ALPHA METALS, INC. 59 Water St., Jersey City, N. J.



CIRCLE 401 ON READER-SERVICE CARD

Megohmmeter Is Zeroed Once for All Scales




This ohmeter and megohmmeter permits measurement of high resistance values to a fraction of 1%. It has a zero adjustment which compensates for varying battery voltages; once zeroed for one scale, the adjust-

ment is accurate for all scales. Greibach Instruments Corp., Dept. ED, Metuchen, N. J.

CIRCLE 402 ON READER-SERVICE CARD FOR MORE INFORMATION

Strip Chart Recorder Records on 5" Paper



This miniature strip chart recorder, of the null balance potentiometer type, records on 5" translucent paper with a pen speed of 0.5sec full scale

and an accuracy of 0.25%. It is available with input sensitivities of 10, 50, 100, or 500mv d-c. No standard cell or batteries are used; standardization is continuous and automatic. Chart speeds are adjustable for 4, 10, or 20ips. Westronics, Inc., Dept. ED, 3605 McCart St., Ft. Worth, Tex.

CIRCLE 403 ON READER-SERVICE CARD FOR MORE INFORMATION

Servo Valves For 500-3000psi Systems



A line of electrically actuated, high-response, hydraulic servo valves is offered for 500-3000psi hydraulic systems. Controlled maximum output flows are 0 to 9gpm with a time constant of approximately

1-1/2"millisec from input differential current to output flow. Pacific Div., Bendix Aviation Corp., Dept. ED, North Hollywood, Calif.

CIRCLE 404 ON READER-SERVICE CARD FOR MORE INFORMATION

ELECTRONIC DESIGN November 1955

BUILDING SIMPLIFIED FM TELEMETRY SYSTEMS

Assembly of these rugged building blocks into an integrated system is a simple and easy process. Analyze your telemetry requirements, sketch your block diagram, and select the required units from RREP's full line of FM transmitting equipment. You've then got the finest airborne system available.

FM TRANSMITTERS. Crystal Controlled and Var able Reactance

RF AMPLIFIERS for boosting R.F. signal strength

SUBCARRIER OSCILLATORS. Voltage Controlled, Bridge Activated, and Variable Reactance

COMMUTATORS AND DYNAMOTOR-COMMUTATOR GAT-ING UNITS for expansion of system capacity by subcarrier commutation

UNIVERSAL MOUNTING ASSEMBLY:

UNERAC (Universal Regulator, Amplifier and Calibrator) and UNIVERSAL MOUNTING UNITS for mounting all RREP Oscillators

DYNAMOTORS for high voltage supplies

Technical Bulletins giving complete information on these units are available on request.



RAYMOND ROSEN ENGINEERING PRODUCTS, INC.

32nd and Walnut Streets, Philadelphia 4, Pennsylvania Western Regional Office: 15166 Ventura Blvd., Sherman Oaks, Los Angeles, California

CIRCLE 405 ON READER-SERVICE CARD FOR MORE INFORMATION

Erik A. Lindgren Presents . .

the New Look

in Shielded Enclosures parent pending

GUARANTEED HIGHEST ATTENUATION RATINGS 146 DB - Copper 128 DB - Bronze

- pat. pend. 2-handle, completely leakproof door roller bearing bronze hinges
- e screen sections are firmly fastened to wooden frame—then these wooded supports are bolted together at
 - are bolted together at sides, inside and out, for greatest possible strength.

 extra-reinforced floor with cross beams every 12".
 - 1" plywood flooring, covered with 1/8" vinyl tile
 - Lindgren shielded enclosures
 have expanded metal
 "kick plates" for added durability and protection.
 - interchangeable screen panels are held in contact with each other by continuous pressure, without soldering. Easily taken apart for storage or for changing location.

Illustrated
Book—Contains
Specifications
and Performance

WRITE

Meets U.S. Gov't. performance specifications,



ERIK A. Lindgren & ASSOCIATES
Established 1939

4515-17 N. Ravenswood Ave., Dept. N-10, Chicago 40, III. SUnnyside 4-0710

CIRCLE 406 ON READER-SERVICE CARD FOR MORE INFORMATION

TO THE FINE ENGINEERING MIND SEEKING THE CHALLENGING PROJECTS IN



MICROWAVE ENGINEERING

Convair, in beautiful San Diego, now earnestly needs skilled MICROWAVE ENGINEERS AND PHYSICISTS: to solve design problems of an advanced nature in microwave antennas and scanners. Must be experienced in pencil beam and shaped beam designs for guided missile and airborne radar applications. For analytical and experimental work in the design of microwave components for specialized microwave radar systems and test equipment. For experimental development of components in the fields of dielectric and metallic media including familiarity with radome and microwave lens design. Unusual opportunities for senior level engineers with advanced degrees or equivalent experience.

At CONVAIR you will find an imaginative, explorative, energetic engineering department...truly the "engineer's" engineering department to challenge your mind, your skills, your abilities in solving the complex problems of vital, new, long-range programs. You will find salaries, facilities, engineering policies, educational opportunities and personal advantages excellent.

Generous travel allowances to engineers who are accepted. Write at once enclosing full resume to:

H. T. Brooks, Engineering Personnel, Dept. 1011


CONVAIR

A Division of General Dynamics Corporation

3302 PACIFIC HIGHWAY SAN DIEGO, CALIFORNIA

Lovely, sunny, SMOG-FREE SAN DIEGO, ever-growing area of three-fourths million people, offers you and your family a way of life judged by most as the Nation's finest for climate, natural beauty and easy (indoor-outdoor) living. Housing is plentiful and reasonable.

Dipped-Mica Capacitor Meets MIL-C-5 Specifications




A dipped-mica capacitor with parallel leads, the "Dur-Mica" DM-20 was developed especially to meet miniature requirements and all humidity, temperature, and electrical requirements of MIL-C-5 specs. It is available in capacities up to 5100mmfd at 300v d-c(w) and up to 3900mmfd at 500v d-c-(w) with operating temperatures up to

125°C. Typical capacitance drift limits after temperature excursion of 25° to 85° to 25° to -55° to 25°C from the lowest to the highest capacities show performance better than characteristic F limits. Dimensions of this phenolic-coated mica capacitor are 7/16" x 3/16" x 3/4" long. Electro-Motive Mfg. Co., Inc., Dept. ED, Willimantic, Conn.

CIRCLE 408 ON READER-SERVICE CARD

Neon Indicator Replaceable Bulb Type



This neon indicator, Type 1D, features a replaceable bulb and is designed to meet requirements of military and commercial specifications. With a case diameter of only 0.375", it mounts in a 3/8" hole in panels up to 3/8" thick. Overall length is 1.80".

Using a carefully designed lens of high-impact styrene, the unit provides maximum light from an NE-2A bulb. It has low interelectrode capacity (less than 2mmfd). The container is an anodized aluminum case with 3/8" x 32 NEF thread, with lug insulator of compression-molded thermosetting plastic. Bulb removal is made from the front of the panel. Eldema Corp., Dept. ED, 9844 Remer St., El Monte, Calif.

1

S

CIRCLE 409 ON READER-SERVICE CARD

fully engineered packaged power supplies

--ready-to-install components



Model 3-150X Output: 200-300 V.D.C. 0-150MA



Model 4-200X Output: 300-400 V.D.C. 0-200MA



Model 1-20X Output: 150 V.D.C. 0-20 MA

dressen-barnes sub-chassis mounting units

The Model "X" regulated power supplies save designing time... are easily and quickly installed... cost less than units you can build yourself. Quality Dressen-Barnes construction, and freedom from maintenance. Eight stock models available in outputs from 100-500 V.D.C.... current from 20-300 MA—and each model has an adjustable output range. Ripple on all models is below 10 MV. Specials built to your order.



Write for literature on Model "X" units.

dressen-barnes


DRESSEN-BARNES CORP., 250-A N. Vinedo Ave., Pasadena 8, Calif.

CIRCLE 410 ON READER-SERVICE CARD FOR MORE INFORMATION

ELECTRONIC DESIGN • November 1955

Galvanometers

Will Read 200cy Signals



es

et

al

lv

:ls

"

h-

i-

W

1).

m

th

ap-

de

na

El

The first five of a "High-Performance" series of galvanometers, these instruments permit accurate recording of dynamic signals up to 200cy without amplifiers. Several of the galvanometers are electrically interchangeable with this firm's present "7-300" units, but feature extended frequency

response. Other units are distinguished by extremely high sensitivity and are expected to be used where maximum resolution or recording of very low level signals is required. Types are available for direct connection to commonly used 120-ohm, 180-ohm, and 350-ohm strain gages and resistance-type pickups. No circuit revisions are necessary. Consolidated Engineering Corp., Dept. ED, 300 N. Sierra Madre Villa, Pasadena 15, Calif.

CIRCLE 411 ON READER-SERVICE CARD

Pulse Transformer Handles 15,000v 125amp

The D211C4B is an extra-heavy pulse transformer for high power applications. It will handle 15,000v on the primary, delivering 15,000v at 125amp from secondary.



The transformer is designed to operate with pulse widths of $20\mu\text{sec}$ and features a rise time of less than $1\mu\text{sec}$. Duty cycle is 4millisec, continuous. Total maximum variation of output pulse from nominal peak value is less than 5%. Weight is 45 lb, and size is 8" x 6-1/2" x 9", including four stud mounts on the base, but not four 3" feed-through insulators on the primary and secondary sides. The transformer is hermetically sealed, oil filled, and has a bellows-type expansion drum. Fisher Engineering, Inc., Dept. ED, Huntington, Ind.

CIRCLE 412 ON READER-SERVICE CARD

ELECTRONIC ENGINEERS

YOU GAN SHAPE THE TOTAL OF ELECTRONICS

with Sanders Associates, Inc.

Sanders Associates, Inc. offers to Electronic Engineers the opportunity to build careers in the electronic world of tomorrow by creative engineering today. Our goal is to shape the future of the industry—not to follow in the footsteps of others. The impact of Sanders on the electronics industry in four short years has been the result of engineering performance . . . with such "firsts" to our credit as PANAR, tri-scan antenna, and "tri-plate" microwave plumbing.

In guidance systems, weapons systems, countermeasures, in system concepts, basic circuitry, techniques, component development, microwave antenna, electro-mechanical transducers—in every phase of the art, both military and commercial—Sanders needs ambitious, creative engineers who will move ahead, for the success of the company can only be measured in terms of the success of our people.

We would enjoy the opportunity of discussing with you your future at Sanders Associates, Inc. Drop a note to D. H. Johnson outlining your experience and we will advise you promptly. Interviews can be arranged either in Nashua or in your area.



137 CANAL ST., NASHUA, NEW HAMPSHIRE

CIRCLE 413 ON READER-SERVICE CARD FOR MORE INFORMATION

NEW-UNIVERSAL CABINET PAR-METAL RACKS



Adaptable TO GROWTH

PAR-METAL Types "PR" and "FR" Universal* Cabinet Racks are made with Detachable Side Panels in order to assure flexibility for your future needs.

REQUIREMENTS

Because these are STANDARD UNITS, you get custom-quality at economical cost. They may be used singly or in a group arrangement.

Made in these dimensions:

Heights: $48\frac{1}{8}$ ", $67\frac{3}{8}$ ", $76\frac{1}{8}$ " and $83\frac{1}{8}$ ".

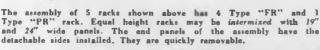
Depths: 18" and 24".

Panel Widths: 19" and 24".

Built for Dependable Service

While incorporating new features of versatile assembly, there has been no sacrifice of structural rigidity. All PAR-METAL RACKS are substant. ally welded and reinforced for diversified industrial use.

STANDARD ACCESSORIES: Vertical Side Supports, Sliding Shelves, Rack Mounting Chasses, Bases, Roller Trucks, etc. are available as standard equipment.



*Universal Cabinet
Racks are also available with fixed side
panels.

chable sides installed. They are quickly removable.

PAR-METAL PRODUCTS CORP.

Metal Housings for Electronic Apparatus

32-56 49th Street • Long Island City 3, N. Y.

Mail this coupon for our Latest Catalog today.

PARMITAL

above unit

our Type "PR" (with

rear door only) "Universal Cabinet Rack".

Type "FR" has both

front and rear doors.

Par-Metal Products Corp. 32-56 49th St., L.I.C. 3, N.Y.

We are interested in "Universal Cabinet Racks."


() Mail a copy of your latest catalog to:—

NamePosition

Address

Company

CIRCLE 414 ON READER-SERVICE CARD FOR MORE INFORMATION



R-B-M DIVISION

Logansport, Indiana

Controls for Electronic, Refrigeration, Industrial, Appliance, Communication and Automotive Industries



Oscilloscope Weighs Only 8-1/2 lb



This portable miniature oscilloscope, Model MO-1, weighs only 8-1/2 lb and takes up less than 1/4 sq ft on the bench. The actual dimensions are 6" x 5" x 9" high.

In spite of its size, the unit is a precision instrument. In-

put impedance is 2 megohms shunted by 15mmfd. It has a 10:1 attenuator; vertical sensitivity of 100mv full scale; and a sweep rate of 20cy to 30kc in five steps. It is valuable for waveform analyzing and quick trouble shooting. The waveform on the 1" cathode ray tube is even sharp and clear. The device is one of the smallest complete oscilloscopes available. It has a gray enamel control panel. The Probescope Co., Dept. ED, 44-05 30th Ave., Long Island City, N. Y.

CIRCLE 416 ON READER-SERVICE CARD

Line-Voltage Regulator

Holds 220v ± 1/2 %



This automatic line-voltage regulator maintains a 220v source of power and holds output voltage within $\pm 1/2\%$. The output voltage may be set at any voltage between 210v and

an

tir

ed

ch

sto

Cc

Ts

EI

240v for variations of the input line voltage between 195v and 280v. This unit is designed to handle up to 8-1/2kva loads at output currents of 22amp. Correction rate is approximately 20v/sec. It will operate from a nominal 230v 3-phase source. Inexpensive and of compact size, it is designed for wall mounting. The unit can regulate a greater variance of load than present regulators and is unaffected by unbalanced loads. Elox Corp. of Michigan, Dept. ED, 740 N. Rochester Rd., Clawson, Mich.

CIRCLE 417 ON READER-SERVICE CARD

designed for the user



Other Shasta Quality Instruments Expanded Scale Frequency Meters and Voltmeters • Log Scale Voltmeters • Audio Oscillators Square Wave Generators • Power Supplies • Wide Band Amplifiers Bridges • WWV Receivers • Decade Inductors.

by Shasta division



MODEL 702A REGULATED POWER SUPPLY

features:

- ★ Regulation ¼% or better
- ★ Ripple less than 10 mv peak to peak
- ★ 0 to 400 v output @ 200 ma; continuously variable
- ★ 0 to 150 v bias output @ 3 ma
- ★ Insulated + and terminals permits use of high voltage with reference to ground
- **★** Exclusive SHASTA chassis construction

brief specifications:

Output voltages: 0 to + 400 at 200 ma 0 to - 150 @ 3 ma 6.3 ac @ 8 amp.

Ripple, peak to peak: 10 mv or less Regulation: Better than 1/4 %, 0 to full load Input: 105/130 v, 50-60 cycles Dimensions: 8" x 12" x 10"

Price (f.o.b. factory): \$205.00

Write today for Technical Bulletin 702A; please address Dept. SE-11.

division

BECKMAN INSTRUMENTS INC.

P.O. BOX 296, STATION A . RICHMOND, CALIFORNIA TELEPHONE LANDSCAPE 6-7730

S-10

CIRCLE 418 ON READER-SERVICE CARD FOR MORE INFORMATION

ELECTRONIC DESIGN • November 1955

Microwave Generator Gives 950-10,750Mc Carrier




The Model B is a code modulated microwave generator with five independently adjustable pulse channels, equipped with four interchangeable r-f microwave oscillator heads, and providing a precision oscilloscope. It is designed to provide code modulated carrier from 950 to 10,750Mc for beacons, missiles, and radar. Each of the five

pulse channels has variable pulse width and delay, and also has an external pulse time modulation input. The repetition rate is variable. The instrument is rack mounted and equipped with casters. The interchangeable microwave r-f heads are self stored in the cabinet. Polarad Electronics Corp., Dept. ED, 43-20 34th St., Long Island City 1, N. Y.

CIRCLE 419 ON READER-SERVICE CARD

Power Rectifiers Germanium Diffused-Junction Types



This series of germanium diffused-junction power rectifiers is now available in production quantities for general industrial use. The rectifiers, 1N91, 1N92, and 1N93, have a reverse current at least 20% lower than RETMA specifications for the type. They are particularly recommended for blocking, magnetic amplifier, and magnetic control applications. They can replace thermionic diodes in computers.

Respective rms input voltages for the 1N91, 1N92, and 1N93 under inductive load are 70v, 140v, and 210v. D-c output currents are respectively 150ma, 100ma, and 75ma, and peak inverse a-c voltages 100v, 200v, and 300v. Components Div., Federal Telephone and Radio Co., Dept. ED, 100 Kingsland Rd., Clifton, N. J.

CIRCLE 420 ON READER-SERVICE CARD

Here's Proof...

OPPORTUNITY IS GREATEST AT RCA, FOR EXPERIENCED SCIENTISTS AND ENGINEERS!

#1—Over 500 experienced design and development engineers and scientists chose RCA careers last year . . . plus additional hundreds of recent engineering graduates, field engineers and other categories of experienced engineers.

#2— Today, RCA progress opens many new, desirable positions in:

SYSTEMS ENGINEERING • ELECTRONIC DATA PROCESSING SYSTEMS

GUIDED MISSILE ELECTRONICS • AVIATION ELECTRONICS • ELECTRON TUBE DEVELOPMENT

Check positions in your field of interest...

Modern employe benefits . . . Relocation assistance

Please send resume of education and experience to:

Mr. John R. Weld, Employment Manager, Dept. A-241, Radio Corporation of America, 30 Reckefeller Plaza, New York 20, New York

FIELDS OF ENGINEERING ACTIVITY		DEGREE REQUIRED		
		Electrical Engineers	Mechanical Engineers	Physical Science
	AIRBORNE FIRE CONTROL	W		W
H	DIGITAL DATA HANDLING DEVICES	С	c	C
YST	MISSILE GUIDANCE - INEETIAL NAVIGATION	MF	MP	MP
-	COMMUNICATIONS	CFO		CFO
	RECEIVING & MICROWAVE TURES	H	И	н
	COLOR TV. GAS, POWER & PHOTO TUBES	L	L	L
NA.	AVIATION ELECTRONICS - RADAR	MCF	MCF	MCF
0	COMPUTERS	MCF	MCP	MCF
DEVELOP	COMMUNICATIONS	MCF	MCP	MCP
	RADIO SYSTEMS	FO	10	FO
DESIGN	MISSILE GUIDANCE	M F	MP	MF
DE	COMPONENTS (COLOR TV)	c	C	С
	MACHINE DESIGN	LH	& H	L 14

Location Codes C—Camden, N.J. F—Florida M—Narrison, N.J. 4—Loncaster, Pa.

M—Moorestown, N.J. Q—Overseos W—Waltham, Mass.



55

RADIO CORPORATION OF AMERICA

Copyright 1955 Radio Corporation of America

CIRCLE 421 ON READER-SERVICE CARD FOR MORE INFORMATION



This remon thyratron is widley accepted for industrial use because it is not affected by ambient temperatures.

CIRCUIT DESIGN **ENGINEERS**



GUIDED MISSILE

So accurate and deadly is the Hughes Falcon guided missile produced in Tucson, Arizona, for the U.S. Air Force, that it has knocked maneuvering drone bombers out of the air even without an explosive warhead. Although its electronic brain can outwit any enemy bomber, it is the smallest guided missile in production.

Because of this small size and consequent extreme miniaturized packaging, new production techniques have had to be conceived. This leads to production testing of individual parts, small integrated units, self-contained components, complete integrated systems, and simulated environmental performance.

The development of equipment for producing and testing of such a missile provides a continuous challenge to engineers experienced in electronic circuit design including the following:

Pulse—Power Supply—Transistor—IF and RF— Clamping—Wave Shaping—Switching—Phase Shift-Input-Output-Modulator-Discriminator-Feedback-Video Circuits.

Write to ENGINEERING STAFF RELATIONS

HUGHES

Aircraft Company

Tucson, Arizona

CIRCLE 423 ON READER-SERVICE CARD FOR MORE INFORMATION

VTVM With 42 Ranges



This vacuum tube voltmeter, the "777" VT-VM, is a completely self-contained, ready-to-use instrument with all accessories fitting easily

into its leather carrying case. Accessories include high-frequency co-axial cable, d-e probe, a-c line cord, and an instruction manual. The unit has 42 unduplicated ranges, illuminated scales, and 3% d-c and 5% a-c guaranteed permanent accuracy. Features of this vacuum tube voltmeter include: a double-shielded 200 microamp movement, color-coded scales, 2 zero center scales for FM discriminator alignment, separate range and function switches, and unbreakable, compact metal case. Phaostron Co., Dept. ED, 151 Pasadena Ave., South Pasadena, Calif.

CIRCLE 424 ON READER-SERVICE CARD

3" Potentiometers Inexpensive Types, Gangable



This series of fully enclosed ganging potentiometers is priced for electronic applications that do not require the extended refinement of more expensive high precision types. The units are 3" independent phasing po-

tl

a

1:

M.

re

S]

h

he

01

F

E

ter tiometers with a power rating of 8w. They feature precise 360° external phasing, adjustable or fixed taps, and linear or non-linear resistance elements. Contacts are made from precious metals. Standard linearity is ±1% of total resistance. Any practical number of units may be ganged on a single shaft by one-piece stainless steel clamp rings. All turret terminals pass through the housing for direct pressure and solder connection. DeJur-Amsco Corp., Dept. ED, 45-01 Northern Blvd., Long Island City 1, N. Y.

CIRCLE 425 ON READER-SERVICE CARD



Cartridge Heating Unit Compact, with Long Life

The "Firerod", a cartridge heating unit, is designed to produce five times more heat than any standard unit of similar size. In actual tests, one unit has been operated



in open air for periods up to 720 continuous hours at a sheath temperature of 1800°F. By contrast, a standard unit of comparable size would last only minutes, even though it may be rated at much lower wattage. There is little difference between resistance wire and sheath temperature.

s

ł

S

e

OP

55

The unit has many applications. It is available in standard, moisture-proof, and special designs. It comes in sizes from 1-1/4" to 12" long and 3/8" or 1/2" diam. Intermediate lengths of this cartridge heating unit is also available on special order. Watlow Electric Mfg. Co., 1376 Ferguson Ave., St. Louis 14, Mo.

CIRCLE 427 ON READER-SERVICE CARD

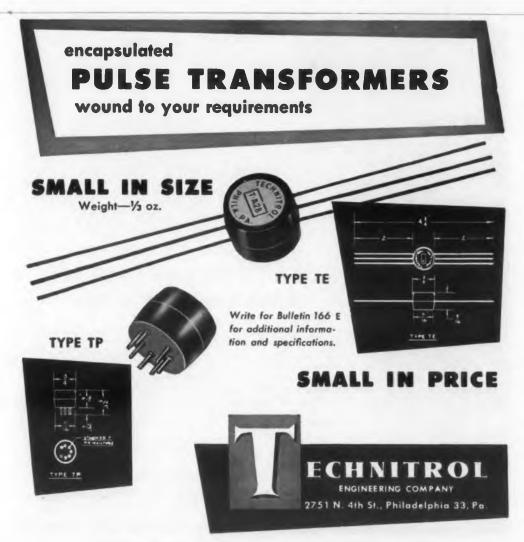
Relay Operates at 10Millisec




Relay 100 MS incorporates a through wiping effect and has the fast operating speed of 10millisec. Available either hermetically sealed or with dust cover, it is designed for d-c applications in contact combination from spst to dpdt.

Capacity is up to 1.5 amp inductive and 5 amp resistive with coil resistance to a maximum of 30,000 ohms. The bounce and chatter are eliminated by a built-in wiping action in the contact movement. Dropout, if desired, can be adjusted to about 65% of pick-up. Wattage requirement is 250 mw per pole. The standard relay is equipped with octal plug-in headers. Hedlin Tele-Technical Corp., Dept. ED, 87 Dorsa Ave., Livingston, N. J.

CIRCLE 428 ON READER-SERVICE CARD



CIRCLE 429 ON READER-SERVICE CARD FOR MORE INFORMATION



how important are these to you?

Time? No other terminals are installed as rapidly as Sealectro self-fastening, self-sealing "Press-Fit" stand-offs, feed-thrus, connectors. And understandably so, because "Press-Fit" technic reflects years of specialized engineering in closest collaboration with designers and assemblers who want the best.



PRESS THEM — FORGET THEM



Money? The original one-piece, ready-for-assembly Teflon terminals minimize labor and materials. No soldering, nuts, washers, gaskets. Just press-fit — that's it.

and No Headaches? None. "Press-Fit" terminals are shatter-proof, heat-resistant, vibration-proof. Immune to humidity, wide temperature range, fungus, etc.

FREE MANUAL! Tells all you want to know about "Press-Fit" terminals. Also lists the most extensive selection of types and sizes. Copy on request.

PRESS-FIT"*

TEFLON*
TERMINALS

*Trade-marks



186 UNION AVENUE . NEW ROCHELLE N

CIRCLE 430 ON READER-SERVICE CARD FOR MORE INFORMATION





The "Magic Mirror" Aluminized Picture Tube creates the brightest, most realistic TV picture ever seen in the American home. The "Magic Mirror" Tube effectively utilizes all the light generated by the phosphor screen.

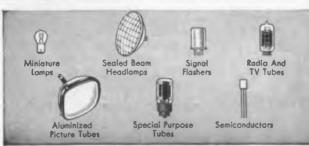
Tung-Sol has developed a unique method of backing the phosphor screen with a mirror-like aluminum reflector: Light is prevented from radiating uselessly back into the Tube. All of the intense detail of which the receiver is capable is brought out by the full light.

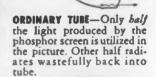
Tung-Sol's exacting standards of quality control, manufacture and testing further guarantee the high uniformity and maximum performance of the "Magic-Mirror" TV Picture Tube.

Let the superior qualities of "Magic-Mirror" Picture Tubes add selling advantages to your set.

TUNG-SOL ELECTRIC INC., Newark 4, N. J.

Sales Offices: Atlanta, Chicago, Columbus, Culver City (Los Angeles), Dallas, Denver, Detroit, Montreal (Canada), Newark, Seattle.







RESULT—A light background within the tube which reduces picture contrast.



MAGIC-MIRROR ALUMINIZED TUBE—Aluminized reflector allows electron beam through. Blocks wasted light from backing up into tube. Reflects all the light into picture.



RESULT—Pronounced increase in contrast to make a bright, clear, more realistic picture.

CIRCLE 431 ON READER-SERVICE CARD FOR MORE INFORMATION

New Literature

Precision Indicators

432

Laboratory Heater

434

Co

lin ne wie

cer cel Gr

PI

Pla

pla

his

jol

Er

N

ter

Al

tiv

ta

clo

an

Y

E

Data Sheet No. 10.02a gives specifications, dimensions, and operating characteristics of the Brown-Rubicon precision indicator. These instruments speed laboratory-type electrical measurements. Industrial Div., Minneapolis-Honeywell Regulator Co., Wayne & Windrim Aves., Philadelphia 44, Pa.

Type RH Heater, a laboratory heater with a built-in rheostat. The bulletin discusses features of the heater, including range, construction, and temperature reproducibility. Precision Scientific Co., 3737 W. Cortland St., Chicago 47, Ill.

Bulletin No. 627 describes this firm's

Plug-In Power Supplies 433

Pressure Gage

435

This data sheet describes a subminiature plug-in power supply for use with small instruments, preamplifiers, etc. Operating requirements and characteristics are provided. C. J. Applegate & Co., 1816 Grove St., Boulder, Colo.

A 4-page illustrated bulletin gives specifications on pressure, vacuum, compound, and test gages. Dimensional drawings and mounting instructions are provided and specifications and standard ranges are tabulated. Instrument and Systems Div., Norden-Ketay Corp., Wiley St., Milford, Conn.

Cuts
hard
brittle
materials
safely
and
accurately





Silbhite Industrial "Airbrasive" unit

A highly concentrated stream of tiny, sharp-edged abrasive particles—traveling at very high speeds—does the work. There's no shock, vibration, heat or pressure. These features make the Unit ideal for cutting, shaping or drilling small parts made of fragile or brittle materials and for controlled removal of deposited surface coatings.

Details in "Airbrasive" Bulletin 5411. Write Dept. 10.

Abrasive stream is directed at the work through a small orifice nezzle, lines as fine as .006" are possible.

THE SUblite DENTAL MFG. CO.

INDUSTRIAL DIVISION



10 East 40th Street New York 16, N.Y.

A-2

CIRCLE 436 ON READER-SERVICE CARD FOR MORE INFORMATION

ELECTRONIC DESIGN • November 1955

Equipment for measuring and controlling solution conductivity is listed in a new catalog. The Catalog No. 22 lists a wide range of standard instruments and conductivity cells including the most recent developments in both bridges and cells. Industrial Instruments, Inc., Cedar Grove, N. J.

Plastics

1

h

S

T.

5

i-

1.

d

d

)-

r-

n.

55

438

A 12-page brochure, "How the Nosco Plant Works To Produce Your Needs In Practical Plastics", describes this firm's plant and manufacturing facilities. Case histories of difficult and unusual molding jobs are included. Nosco Plastics, Inc., Erie, Pa.

Name Plates

439

Modern identification methods and materials are described in an 8-page brochure. All materials discussed are pressure-sensitive self-adhesive. They include roll form tapes of paper, cellophane, acetate, and cloth, sheet and roll form die-cut pickoffs, and metal name plates. Topflight Corp., York, Pa.

A description of the facilities of this firm for certified qualification testing of electrical components is given in a 4-page brochure. Laboratory facilities are available for environmental qualification and reliability testing. Rototest Laboratories. 2803 Los Flores Blvd., Lynwood, Calif.

Gyro Compass

441

A 30 lb, subminiature gyro compass is described in this 24-page brochure. Applications, features, performance characteristics, and performance test results are given. Cutaway drawings illustrate construction of the instrument. Arma Div., American Bosch Arma Corp., Garden City, L. I., N. Y.

Equipment Catalog

442

The 324-page 1956 catalog of this firm lists over 26,000 items of radio and electronic parts and equipment. Special emphasis has been placed on equipment for industrial maintenance, research, and production requirements. Allied Radio Corp., 100 N. Western Ave., Chicago 80, Ill.

CHATHAM ELECTRONICS ULTRA-STABLE REGULATED

.002% REGULATION FOR 10% CHANGE IN LINE VOLTAGE

For those laboratories requiring the utmost in stability and regulation from D.C. power supplies, Chatham Electronics offers a group of ultrastable regulated power supplies. The use of a driftless regulating circuit

and mercury cell batteries as a voltage reference provides the extreme stability attained. These units can be supplied to meet your power requirements. Some typical supplies are listed below:

D.C. VOLTAGE RANGE	CURRENT MILLIAMPERES	MUM	LINE REGULATION 110-120 VOLTS A.C.	LONG-TIME STABILITY*
400 to 1500	180	2	.002 %	20
0 to 400	20	0.5	.005%	10
1500 to 3500	100	3	.005 %	30
290 to 310	500	0.5	.002 %	5
6.3 to 7.3	3 amps	10	.03%	1

*Max. drift in millivolts over 10 min. period

STANDARD REGULATED POWER SUPPLIES



These units are ruggedly built and designed to give long time, trouble free operation. Either positive or negative output may be grounded. All voltages and load currents are metered. Model E-50A (at left) also has a 6.3 volt 10 ampere output available. (Non-Regulated.)



MODEL	VOLTAGE RANGE	CURRENT MA	HUM LINE	VOLT. REG. 105-125 V.
EA-50A	0-500 Volts	0-300 MA	2 MV	1%
EA-48	160 to 1500 Volts	0-125 MA	Less than 20 MV	0.5%
1				

CHATHAM ELECTRONICS

DIVISION OF GERA CORPORATION
GENERAL OFFICES and PLANT: LIVINGSTON, NEW JERSEY

CIRCLE 443 ON READER-SERVICE CARD FOR MORE INFORMATION

aircraft servo

mechanical filters

computors

navigation equipment

MINIATURIZED
NEW JAMES
DPDT CHOPPER

guided missiles

mechanical gating switches

laboratory instruments

d. c. amplifiers

JAMES NSTRUMEN CHOPPER

MODEL

1204



- Dpdt and spdt circuits
- Hermetically sealed removable cover
- Octal header with top coil connections for minimum noise pickup
- Nine pin miniature header for minimum size
- Operating frequencies from 40 to 550 cps
- Contact closures available break before make and make before break
- Minimum contact bounce
- Extreme contact closure stability
- Operating temperature range -55° to +85° C.
- Unique external force cancellation design provides unaffected operation under extremes of shock and vibration

A CHOPPER FOR EVERY APPLICATION AT MODERATE COST

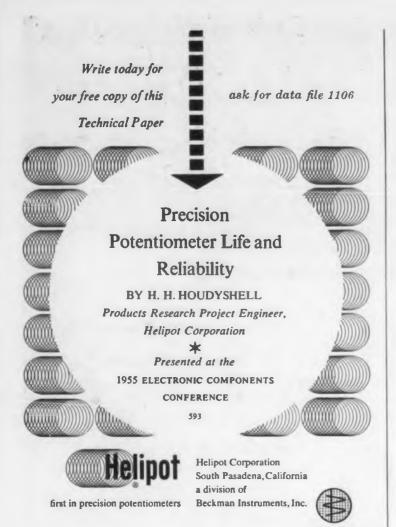
write for engineering specifications and catalog



WWW VIBRAPOWR COMPANY

4036 N. Rockwell St. . Chicago 18, III.

CIRCLE 444 ON READER-SERVICE CARD FOR MORE INFORMATION



CIRCLE 445 ON READER-SERVICE CARD FOR MORE INFORMATION

New CTC Coil Forms can be soldered after mounting

CTC's new phenolic and ceramic printed circuit coil forms type SPC feature a design which allows the units to be soldered after mounting. Both the phenolic and ceramic printed circuit coil forms come complete with threaded slug and the terminal col-



lar of each is securely fastened to the form. Each unit mounts through from two to four holes, as required by the number of terminals.

The phenolic coil form is available in two diameters. When mounted, the smaller unit is $\frac{3}{4}$ " high by .219" diameter, and the larger unit is $\frac{3}{4}$ " by .285" diameter.

The ceramic coil forms are made of grade L-5 ceramic and are available in two mounted heights. One has a mounted height of $\frac{5}{8}$ " and the other has a mounted height of $\frac{13}{16}$ ". The outside diameter of each is a $\frac{1}{4}$ ". Both ceramic forms have a $\frac{19}{32}$ " threaded powdered iron core and collars of silicone fibreglas.

CTC's new phenolic and ceramic printed circuit coil forms are available either as a form alone, or wound to your required specifications. For complete specifications and data on prices, write direct. Cambridge Thermionic Corp., 457 Concord Ave., Cambridge 38, Mass.

CIRCLE 446 ON READER-SERVICE CARD FOR MORE INFORMATION

Bobbin Winder

A data sheet describes a compact front loading multiple head adjustable length bobbin winder. Technical data includes dimensions, weights, types of windings, coil OD and length, maximum distance between winding centers, wire sizes, tension equipment, built-in adjustable cam, gears, slow-start and winding speed, motor equipment, etc. Geo. Stevens Mfg. Co., Inc., Pulaski Rd. at Peterson, Chicago, Ill.

Wire-Wound Resistors

448

This 8-page brochure describes various types of wire-wound resistors. It also includes an alloy characteristics chart listing symbols, alloys, trade names, nominal temperature coefficients, thermal electromotive force on copper, and a guide to proper selection. The bulletin covers fixed, adjustable, tapped multi-section, pigtail terminal, and ferrule terminal vitreous enamel, as well as wire-wound precision resistors. Precision, Inc., 730 Lyndale Ave. North, Minneapolis, Minn.

Production Facilities

449

450

A new 24-page booklet describes facilities and typical products made by this company. Typical products are illustrated with line drawings and photographs showing assemblies and subassemblies; aircraft industry equipment; recording and audio equipment; electronic test equipment; interphone and control equipment; electronic industry equipment; and special products and facilities. Telectro Industries Corp., 35-16 37th St., Long Island City 1, N. Y.

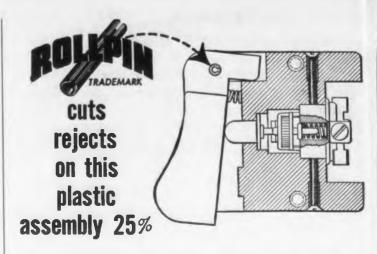
Silicones

A 4-page catalog describes the principal silicones sold by this company. Listed are the various silicones in liquid and solid forms, in the categories of water repellents; oils and oil emulsions; electrical insulating resins; silicone rubber gum stock and compounds; and silicones which make excellent anti-spatter, anti-foaming materials. Linde Air Products Co., Div. of Union Carbide and Carbon Corp., 30 E. 42nd St., New York 17, N. Y.

Oscilloscope

451

The Model 411 Easy-Six, a wide-band, adaptable, precision oscilloscope, is described in a 4-page brochure. The brochure describes method of operation and the six plug-in packages which make it possible to use the oscilloscope as a delayed or undelayed model, a gated marker generator, a TV test instrument, a video switch, and a long sweep generator. Laboratory for Electronics, Inc., 75 Pitts St., Boston 14, Mass.



If your assembly is made of plastics, check up on Rollpin. In applications like the phenolic trigger switch above, it cut production costs and actually reduced, from 25% to zero, rejections due to cracking of the plastic parts during seating of the pivot pin. Rollpin is a slotted, hollow steel spring pin with chamfered ends. Pressed into holes molded or drilled to normal production tolerances, it compresses as inserted. It makes a self-locking, vibration-proof fastener. It is light, easily removable, and reusable. Available in diameters .062, .078, .094, .125, .140, .156, .187, and up to .500 in a broad range of standard lengths.



For detailed information and help with electronic fastening problems, write Dept. R-32-1157.

ELASTIC STOP NUT CORPORATION OF AMERICA

2330 Vauxhall Road, Union, N. J.

DESIGN HEADQUARTERS FOR SELF-LOCKING FASTENERS
CIRCLE 452 ON READER-SERVICE CARD FOR MORE INFORMATION

In 24 Hours-

You now have an opportunity to readily explore the unlimited horizons opened to your designs by using INDIANA permanent magnets in your new product development work. These magnets are immediately available from stock... in a broad range of sizes suitable for experimental work. All magnets are HYFLUX Alnico V... provide uniform, high energy in every application. See what INDIANA permanent magnets can do for your designs. Write or telephone, today.

permanent magnets
in your
laboratories
for your

experimental work

INDIANA PERMANENT MAGNETS

Write for INDIANA Cast Catalog No. M-11

THE INDIANA STEEL PRODUCTS
COMPANY
VALPARAISO, INDIANA

WORLD'S LARGEST MANUPACTURER OF PERMANENT MAGNETS

CIRCLE 453 ON READER-SERVICE CARD FOR MORE INFORMATION

ELECTRONIC DESIGN • November 1955



Contact Combination: Standard, up to 1 Form "C".

Shock: Meets requirements of MIL-R-5757B.

Vibration: 10G up to 500 CPS. Size: 23-32 W., 11/4" L.,

[n

ns

ot ed

m

g, e-6,

1ic

ts

11

ur

for NA

ılog -11

CTS

175

ION

755

13/4" H. with 1 Form C.

Applications: For guided missiles, h.f. communications equipment, etc.

3349 ADDISON STREET CHICAGO 18. ILLINOIS BELAYS . SOLENOIDS . COILS . TRANSFORMERS . SWITCHES . HERMETIC SEALING CIRCLE 454 ON READER-SERVICE CARD FOR MORE INFORMATION

Send For Details

OMAL ELECTRIC CO.







First in Quality Wire for over 34 years PHA WIRE CORPORATION 430 BROADWAY, NEW YORK 13, N. Y

CIRCLE 455 ON READER-SERVICE CARD FOR MORE INFORMATION **ELECTRONIC DESIGN** • November 1955

Receiving-Type Tubes

This 20-page booklet (Form No. RIT-104) contains technical data on 130 small industrial tubes including Special Red tubes, premium-tubes, penciltype tubes, computer tubes, glow-discharge tubes, small thyratrons, low-microphonic amplifier tubes, and other special types. In addition, a chart lists types for government use only. Each tube type is covered by a text description, tabular data, and a base or envelope connection diagram. Representative tube types are illustrated, \$0.20. Commercial Engineering, Tube Div., Radio Corp. of America, Harrison, N. J.

Saturable Reactors

456

An 8-page publication describes applications, models, and ratings of saturable reactors. Designated GEA-6354, the illustrated bulletin describes the theory and application of saturable reactors as control equipment for individual power loads. General applications discussed are control of electrically heated equipment, automatic temperature stabilization, reduced-voltage motor starting, continuously adjustable reactive load banks, and control of X-ray equipment. The publication also contains wiring diagrams, ratings, model numbers, dimensions, and list prices. General Electric Co., Schenectady, N. Y.

Vacuum Tube Voltmeters

457

An 8-page brochure describes the outstanding features of this firm's extended-range vacuum tube voltmeters. The brochure explains their range and use. The company also has issued another laboratory report, "Basic Theory of the Type 300A Vacuum Tube Voltmeter" which discusses the design considerations, giving basic circuits and development logic. Technology Instrument Corp., 531 Main St., Acton Mass.

Proportional Controllers

Bulletin No. 4-11 describes this company's line of electric proportional controllers for control of dew point, pressure, temperature, etc., in batch process, combustion atmosphere, and heat treating furnace applications. Separate sections are devoted to the electric-operated control unit, the electronic relay, and the valve operator. Foxboro Co., Foxboro, Mass.

Planetary Cabler

459

A planetary cabler which fabricates intricate cables from strands of conductors, coaxial circuits, and power leads into one cable length is described in a new brochure. The cabler has direct application to the guided missile, computer, and atomic energy fields. Cable Div., Douglas Roesch, Inc., 2200 S. Figuerea St., Los Angeles 7, Calif.



Our extruders have turned out enough plastic and rubber extrusions to reach to the moon and halfway back. In compiling this vast experience General Tire's Industrial Products Division has supplied thousands of original equipment manufacturers with just about every known type of extrusion. No job is too large, too small or too complicated for our design and production staff. Perhaps you can benefit from the fantastic extrusion mileage we've accumulated down through the years.

For literature or further information write to The General Tire & Rubber Company, Wabash, Indiana, Department I-2.

* From Plans to Products in Plastics and Rubber



CIRCLE 460 ON READER-SERVICE CARD FOR MORE INFORMATION

for an entirely new range of time delays **Delay Intervals:**

second

Recovery Rate: extremely rapid

specify sturdy, dependable, application-tested



Hot Wire Time Delay Relays

SERIES H



complete engineering data and drawings.



Designed for delay intervals which are longer than those produced by magnetic relays and shorter than can be produced by the usual types of thermal relays, these G-V Hot Wire Time Delay Relays make possible many simplified, lightened and improved designs.

How They Operate: G-V Scries H Time Delay Relays employ a group of nickel-chromium alloy wires, 8 to 20 strands electrically in series and mechanically in parallel, as the actuating element. A mechanism holds these wires under tension and when the energizing current passes through these wires, heating them and causing elongation, the mechanism multiplies this and moves the contacts into or out of engagement.

Over two years of successful field service in electronic, aeronautical and industrial equipment prove these new G-V relays to be dependable, efficient and accurate.

ADJUSTABLE DELAY even though hermetically sealed DC or AC of any frequency for energization SMALL AND LIGHT. ¾" diameter, 2%" length. Weight: 1 oz. WIDE AMBIENT RANGE compensated from -70 °C to 100 °C or higher **CONTINUOUS ENERGIZATION** without damage AVAILABLE in 7-pin Plug-in and Flanged designs



G-V CONTROLS INC.

18 Hollywood Plaza, East Orange, New Jersey

CIRCLE 461 ON READER-SERVICE CARD FOR MORE INFORMATION

Bulletin No. 100-D is a 20-P index of the industrial division's instrumentation literature. The index is broken down by subject, industry, and product. It covers catalogs, bulletins, specification sheets, data sheets, and articles from the company's Instrumentation Magazine. Industrial Div., Minneapolis - Honeywell Regulator Co., Wayne & Windrim Aves., Philadelphia 44, Pa.

Cleaning Machines

463

A new bulletin describes one of this firm's table-type airless blast cleaning machines. This machine is intended for cleaning work which does not have too many pockets or vertical edges, such as castings, forging, heat treated parts, weldments, or stampings. Installation views, engineering drawings, and mechanical and electrical specifications are given. A complete discussion of the airless abrasive blast cleaning process is also included. Wheelabrator Corp., 1750 S. Byrkit St., Mishawaka, Ind.

Bulletin No. 912 describes this firm's midget water still, a laboratory still especially designed for small volume but high purity requirements. Operating economy, space economy, and convenience of operation and maintenance are discussed. Precision Scientific Co., 3737 W. Cortland St., Chicago 47, Ill.

Resistors

465

3

7

ľ

t

c

0

i

a

2

E

Comprehensive data on Types PW-7, PW-10, and PW-4 resistors is given in two technical data sheets. Information on applications, design and construction, characteristics, ranges, power ratings, tolerance, stamping, derating is shown in charts and graphs. International Resistance Co., 401 N. Broad St., Philadelphia 8, Pa.

Packaging for Glassware 466

A 4-page, 2-color bulletin describes a new packaging program for laboratory glassware, Air-pak. This program provides bursting pressure protection amounting to about 525psi. Doerr Glass Co., Vineland, N. J.



58 Mountain Grove St., Bridgeport, Conn.

CIRCLE 467 ON READER-SERVICE CARD FOR MORE INFORMATION

a's

)e-

gh

IV.

rare

5t.,

55

r-7,

WO

ap-

ar-

lerirts

Сo.,

66

s a

OTY

ides

g to

ınd.

A brochure describes the application of a punched tape control system to a turret lathe for an automatic control system. Operating principles of the system are given (see also, Binotrol in Abstracts) and preparation of the punched tape, application of binary number coding to the lathe's functions and advantages are discussed. Barnes Engineering Co., 30 Commerce Rd., Stamford, Conn.

Metallurgy Chart 469

A revised edition of this firm's Basic Guide to Ferrous Metallurgy is available. The principal characteristics of steels are represented across the temperature range to 2900°F. The important working zones, including preheating for welding, stress relieving, normalizing, annealing, and forging are shown. At the right of the chart 24 common metallurgical terms are defined and explained. A diagram symbolizing the change in grain size with temperature is included. Tempil Corp., 132 W. 22nd St., New York 11, N. Y.

Grease

Bulletin No. 101, a 2-page, 2-color bulletin, describes Molykote, Type BR2, a general purpose grease with extreme bearing pressure properties. Molykote is a lithium base grease and its properties are listed. Physical specifications and test results are given. Alpha Molykote Corp., 65 Harvard Ave., Stamford, Conn.

Counting Devices

471

Automatic predetermining impulse counters are described in these data sheets. Specifications, features, and method of operation are discussed. Presin Co., 802 N. Fairfax Ave., Los Angeles 46, Calif.

Magnetic Clutches

472

Electromagnetic clutch Model C-130 is described in a 4-page bulletin. Dimensional drawings and cutaway views illustrate the clutch and graphs show torque-voltage characteristics. Dial Products Co., 7 Bergen Court, Bayonne, N. J.

1



CIRCLE 473 ON READER-SERVICE CARD FOR MORE INFORMATION

ELECTRONIC DESIGN • November 1955

PANELOC announces



PANELOC...America's most versatile line of aircraft fasteners . . . Rotary Latches, Styles 1, 2, and 3 Panel Fasteners, High Performance Fasteners, Snap Fasteners.











PANELOC—A product of Scovill

Scovill Manufacturing Company, Aircraft Fastener Div.

Cost very low, performance unsurpassed. Write for a catalog and price list for your file.



47 Mill Street, Waterbury 2 Please send me fastener c	
() Rotary Latch () Styles 1 & 2 (MIL-F-55	() Style 3 (MIL-F-5591A) 91A) () High Performance (NAS-547) p Fasteners (AN 227)
Send to:	p restellers (Alt 227)
Name	Title
Company	-
Address	

CIRCLE 474 ON READER-SERVICE CARD FOR MORE INFORMATION



Save valuable laboratory time, avoid production delays and unnecessary overhead. Put your coil problem in the hands of experts with the experience and facilities to design and produce your coil quickly and in volume.

Send details to COTO-COIL COMPANY, INC.

66 Pavilion Avenue, Providence 5, Rhode Island New York: 10 East 43rd Street, New York 17, N. Y.

QECISIO,

Coto Coils

HOUND

CIRCLE 475 ON READER-SERVICE CARD FOR MORE INFORMATION

El

p8

bl

sp

ti

di

nc

ar

tic

de

Λ

Si

de

re

m

sti

th

pł

ac

no

33

EL

Practically the whole current technology of precision mechanism manufacture is pictorially reviewed in this publication. Entitled "Production Processing and Service Facilities", the 32-page publication reviews the results of developments in tools, materials, and processes for precision manufacturing. Sections present productive capabilities in plate processing, mass production of small precision parts, tool and die production, metals processing, and assembly and development. Allied Products Div., Hamilton Watch Co., Lancaster, Pa.

A 4-page external house organ illustrates and describes various aspects of plastic welding and fabrication. Known as the "Plastics Weldor and Fabricator", it is published six times a year. The current issue covers such topics as a discussion of the new low pressure polymerized ethylenes; tips on hot gas welding of thermoplastics; and the use of polyethylene and polyvinyl chloride in the manufacture of acid tanks. American Agile Corp., P. O. Box 168, Bedford, Ohio.

Electronic Sorter

477

This firm's electronic sorter which sorts 48,000 alphabetic, numeric, black and special code punched-cards per hour is described in a 6-page illustrated folder. Double capacity feeding magazines and card receivers permit efficient output and photo-electric sensing permits sorting of 800 cards per minute. Remington Rand Div., Sperry Rand Corp., 315 Fourth Ave., New York 10, N. Y.

Tungsten Coils and Strand 479

Basic factors in producing effective tungsten coils and strand are presented in this brochure. Temperature nomographs on wire diameter—resistance and wire diameter—current are given. A graph shows the effect of variations from normal weight of aluminum on expected coil life and useful information is tabulated for the high vacuum evaporation of metals. Tungsten and Chemical Div., Sylvania Electric Products, Inc., Towanda, Pa.





CIRCLE 480 ON READER-SERVICE CARD FOR MORE INFORMATION

Publication No. 585 describes this company's electronic relay. The relay is capable of complete follow-through action, responding to controls from a highly sensitive wire contact, no "are" operation, and direct control of the load operating solenoid. The literature provides design and application information, circuit description, and complete dimensional and pricing data. Automatic Switch Co., 391 Lakeside Ave., Orange, N. J.

Data Sheet No. GPM-3 describes a small rotating shaft generator suited for continuous-indicating duty in radar instrumentation and similar applications. Included in the leaflet are an illustration of the unit, a dimensioned outline drawing, a list of mechanical and electrical specifications, and performance curves relating output voltage in volts to load resistance in ohms for 20cy (1200rpm) and 35cy (2100rpm) operation. Dalmotor Co., 1326 Clay St., Santa Clara, Calif.

Spectrometers

482

Technical Bulletin No. 44 provides a detailed description of improved direct reading spectrometers featuring the automatic servo monitor. Operation and construction of direct readers are outlined in the 8-page bulletin with diagrams and photographs. This engineering treatment is accompanied by a file folder giving economic advantages. Baird Associates,, Inc., 33 University Rd., Cambridge 38, Mass.

Resistor Guide

484

Comprehensive data on this firm's complete line of resistors and special products is listed in the revised 1955-56 Official Resistor Engineering Guide. Data given includes JAN or MIL equivalent, rated wattage, standard tolerances, temperature rise, temperature coefficient, maximum operating temperature, ohmic values available, dimensions, and approximate prices. International Resistance Co., 401 N. Broad St., Philadelphia 8, Pa.



CIRCLE 485 ON READER-SERVICE CARD FOR MORE INFORMATION

ELECTRONIC DESIGN • November 1955

55

your "special" transformers are stock units at Chicago Standard

Most CHICAGO-STANCOR transformers are available in at least three different mountings and terminal types . . . some in as many as six! You can get the one that is best for your job . . . and get it fast, from stock, through your CHICAGO-STANCOR distributor.

CHICAGO-STANCOR transformers are logical choice for

- Industrial and military research and instrumentation
- · Prototype produc-
- Amateur and com-mercial broadcast-ing
- Communications
- High fidelity
- Public address



FREE: CHICAGO STANDARD catalogs listing over 1000 transformers for original equipment and replacement applications.





H Type



















CHICAGO STANDARD TRANSFORMER CORPORATION

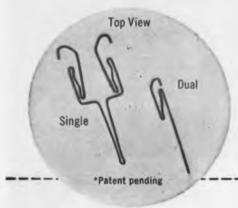
CHICAGO 18, ILLINOIS

ADDISON AND ELSTON | Export Sales: Roburn Agencies, Inc

CIRCLE 486 ON READER-SERVICE CARD FOR MORE INFORMATION

Continental Connectors

printed circuit connectors available for 1/16", 3/32" and 1/8" board




NEW... "BELLOWS TYPE" CONTACTS*

Provides longer contact life and smoother engagement. Wider printed circuit card thickness tolerances are now possible with Continental Connectors utilizing "bellows type" contacts. ON A STANDARD 1/16" COPPER CLAD LAMINATED PRINTED CIRCUIT CARD THE "BELLOWS TYPE" CONTACT ALLOWS FOR AS MUCH AS .054" TO .071" VARIATION IN BOARD THICKNESS.

SOLDER LUG CONTACTS

Single or double row contact construction (6, 10, 15, 18, 22 or 28 contacts). Up to 56 connections are possible with two rows of 28 contacts each. Polarizing stud can be placed at any contact point on the connector. Rating: 10 amps. Contacts take #16 AWG wire.

PRINTED CIRCUIT CARD MOUNTED IN PC RECEPTACLE



SOLDERLESS WIRE WRAP CONTACTS

No soldering required. (Name and number of tool for "wire wrap" available on request.) 44 contacts (two rows of 22) accommodate three #24 AWG wires each, Receptacle accommodates .093 board.



TAPER PIN CONTACTS

Accommodates "AMP 53" taper pins. No soldering necessary. Stainless steel brackets support printed circuit assembly. Illustrated (center) is a dip solder-type plug which can be mounted at 90° to printed circuit card—a Continental Connector special design which mates with receptacle at left.

Technical data on these connectors, and special designs requiring the use of subminiature, hermetic seal, pressurized, high voltage or power connectors, are available on request. Write today for complete catalog.

Electronic Sales Division
DeJUR-Amsco Corporation,

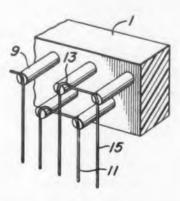
45-01 Northern Boulevard, Long Island City 1, N. Y

DeuUR

CIRCLE 487 ON READER-SERVICE CARD FOR MORE INFORMATION

Patents

John Montstream



Detail of grid shown at right.


Grid Structure for Cathode-Ray Tubes

... Patent No. 2,695,372. E. O. Lawrence. (Assigned to Chromatic Television Laboratories, Inc., San Francisco, Calif.)

Another variation of the grid structure of the Lawrence color tube has now been patented. Like previously patented grids, it is mounted a short distance from the phosphor screen. This grid has two functions: first to focus the electron beam to a relatively small dimension at the screen to prevent the beam from spreading over more than one color area on the screen and, secondly, to direct the beam to the desired color band or strip of phosphor.

A continuous wire strung from arm to arm is illustrated. However, the pairs of arms may carry a single strand. These wires are about 2/1000" diam and are spaced apart in conformity with the width of a set of strips of three color phosphors on the tube screen. Where a continuous wire is used, the overlapping wires do not touch but are spaced apart sufficiently so

Acme Electric makes Encapsulated Transformers



ACME ELECTRIC CORPORATION

9011 WATER ST. . CUBA, N Y.

West Coast Engineering Laboratories:
1375 W. Jefferson Blvd., Les Angeles, California
In Canada: Acme Electric Corp. Ltd.
50 Northline Road, Toronto, Ontario



• For applications where environmental conditions require transformers of exceptional resistance to climatic conditions, put your problems up to Acme Electric enginneers. Our facilities include equipment for encapsulating transformers in plastic resin compounds.

We invite your inquiries.



CIRCLE 488 ON READER-SERVICE CARD FOR MORE INFORMATION

that they do not contact at the point of crossover. There are, therefore, two sets of grid wires with the wires of one set alternating with the wires of the other set.

e

1

1,

e

a

n

r

n

e

P.

0;

of

se.

re

;h

rs

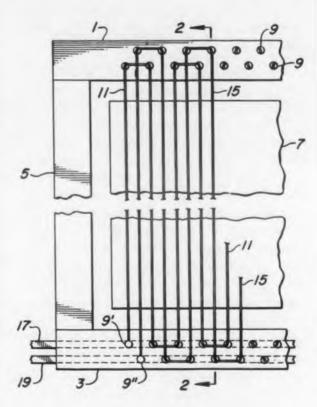
18

ot

30

955

The grid wires are connected with a source of potential in the neighborhood of 4000v, one set of wires being connected with conductor 17 and the other set being connected with 19 (at right). The grid will focus the electron beam to a relatively small dimension so that it is slightly narrower than the color strips of the screen. By changing the potential upon one set of grid wires, the beam will be deflected. With the same potential upon the two sets of grid wires, the beam wil! not be deflected and will engage the center strip of the three color phosphors. If the wires of one set are made slightly positive with respect to the other, the beam is deflected to impinge upon one of the adjacent strips of phosphors. In this way, the beam is directed towards the desired color strip to produce a color picture.



5



SHIN



Pictured here are two typical examples of why the name Phaostron is so rapidly gaining enthusiastic acceptance wherever and whenever truly fine Panel Meters are admired, required and specified.

They are the latest additions to the Phaostron line of "Custom" Panel Instruments which include $2\frac{1}{2}$ ", $3\frac{1}{2}$ " and 6" sizes.

Built to the exacting standards of excellence that identify every Phaostron product.

BUILT TO HIGHEST QUALITY ... SOLD UNBELIEVABLY LOW Metal Case . . . won't chip, shatter or warp.

Large Clear Scales...Increments and numerals can be read at a distance of 10 feet.

Permanent Accuracy...plastic cased meters often vary up to 35%...these metal cased meters.., never.

Anti Magnetic...shielded by their metal case from stray magnetic fields.

Insulated Zero Adjustments . . . large, easy-to-use . . . safer.

Two Models:

"Custom" Chrome: Die cast bezel is finished in gleaming polished chrome and black. "Custom": This instrument is identical, but is finished in solid

color.

Both are available with self-contained 5,000 hour lamps where illuminated scales are desirable.

SEE YOUR PARTS JOBBER OR WRITE DIRECT

PHAOSTRON COMPANY

151 PASADENA AVE. . SOUTH PASADENA, CALIF

CIRCLE 490 ON READER-SERVICE CARD FOR MORE INFORMATION

0 pha@stron

41/2"

PANEL

CUSTOM

INSTRUMENTS



Television Deflection Circuit . . . Patent No. 2,695,975. E. E. Sanford (Assigned to Allen B. DuMont Laboratories, Inc., Clifton, N. J.).

The illustrated TV receiver circuit provides a saw-tooth current of large amplitude using a relatively low-voltage-B supply. Such a saw-tooth current is needed for a wide deflection angle and resulting shorter TV picture tube.

A source of saw-tooth voltage (24) provides in its output, a signal of form 25 having a negative impulse component. This saw-tooth wave form is presented to the grid of a cathode follower tube (28) so that essentially the same form of signal (62) appears at the cathode of this tube. Signal 62 is applied to the control grid of a deflection drive tube (33), the output signal of which is peaked. This signal also has a negative voltage peak (65) that is substantially absorbed in a damper tube (46). The plate circuit of deflection drive tube 33 is the primary winding of a transformer (43) so that the signal, which is applied to the deflecting coil (44) of the tube, is a saw-tooth wave form.

Damper tube 46 also is connected with the secondary winding (45) of the transformer and the negative peaked signal (66) appearing in the circuit causes the damper tube to draw current and charge the capacitor (37) in the cathode circuit of drive tube 33. This arrangement provides a negative bias for the cathode of this tube. With a B power supply (29) of 250v and with an additional -125v provided by the grid current through the grid leak resistor (35), an effective voltage of 375v is produced between the grid and plate. A negative bias of about 100v at the cathode added to the 250v B supply results in approximately 350v between the cathode and anode of the drive tube. The grid is then biased by 25v with respect to the cathode.

With the circuit of the patent, a substantial reduction in the cost of the B power supply is achieved. Also by the design of a circuit having a damper tube the cathode of which is operated at ground potential, dispenses with a separate cathode current source and achieves a further reduction in cost.



We developed this ceramic-insulated connector to obtain performance features we needed in our airborne communications and test equipment. Doubly silicone coated, it is virtually impervious to extremes of moisture, and mechanically stable under heat. Eight contact points per pin make for

low contact resistance. Being of small overall dimensions, these connectors are space savers. 2, 3, 4, 6, 8, 12 and 19 contact connectors each are available in three-key keyway combinations to prevent incorrect insertion. Design them into your equipment for extra dependability. Write for details.

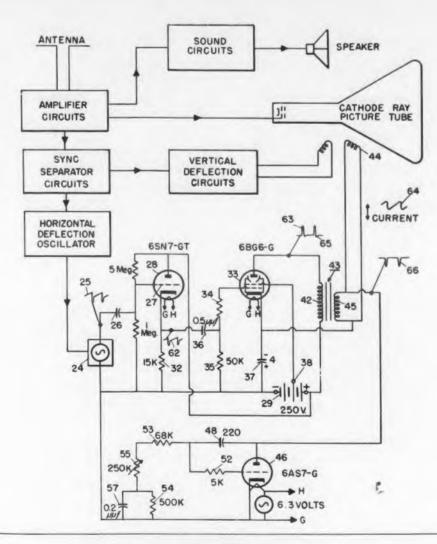
Dependable Airborne Electronic Equipment Since 1928

AIRCRAFT RADIO CORPORATION
BOONTON, NEW JERSEY



E

CIRCLE 492 ON READER-SERVICE CARD FOR MORE INFORMATION





mark of superior performance ... on the new RIDGE Model 868/1



Marconi's new Universal Bridge is designed for peak performance and ease of operation. Dual Oscillator Frequencies of 1kc and 10kc provide sharper balance at low values of inductance and capacity.

- 21 Ranges: 1 $^{\rm o}$ H to 100H, 1 $_{\rm H}\mu$ F to 100 $^{\rm o}$ F, 0.1 Ω to 10M Ω
- Built-in Oscillator and VTVM Detector
- Direct Reading: no calculations
- Tubes: 65N7, 6J5, 6J7, 6Q7

• Price: \$365.00 F.O.B. N.Y.C. Immediate Delivery.

MZI

Make no mistake, specify Marconi for bridges up to 100Mc, Deviation Meters, Audio & RF Power Meters, VIVM's. Write for specifications to

MARCONI Instruments

44 New Street, New York 4, N. Y. . HAnever 2-0197-8
MARCONI—Since 1897

CIRCLE 493 ON READER-SERVICE CARD FOR MORE INFORMATION

ELECTRONIC DESIGN • November 1955

earfott

TESTING EQUIPMENT STANDARD AND CUSTOM MICROWAVE COMPONENTS



UNIVERSAL TEST SETS FOR X, Ku, and C BANDS

Combined in one unit are means to measure power-a spectrum analyzer-a unit to measure frequency, and a signal generator.

Each test section is modular in construction, with separate plug-in chassis. Available for X, $K_{\mathbf{u}}$ and C Bands.



STANDARD microwave equipment for laboratory or production includes attenuators, directional couplers, crystal mixers, wavemeters and other components. Units are available for S, C, X_b, X and Ku Microwave Bands in aluminum or brass.

CUSTOM-DESIGNED Microwave equipment is a Kearfott specialty. Skillful engineering, wide experience, with complete laboratory testing facilities can be brought to bear on your problem. Kearfott can supply special components such as rotary joints, R.F. sources and matched assemblies.

NEW FERRITE ISOLATOR...a useful device with many applications, such as oscillator isolation. This light-weight unit (less than 2 lbs.) improves system performance by reducing long-line loading. It also prevents undesired frequency shift, insures uniform power output with improved transmitted pulse spectrum.

FERRITE Resonance Absorption Transverse Field Isolator for use where high power handling capacity is required. Over a 10% band width this unit has...greater than 9 db isolation, less than 0.4 db insertion loss and VSWR less than 1.03.



Write today for complete technical bulletina.

COMPANY, INC.

LITTLE FALLS, NEW JERSEY WESTERN MANUFACTURING DIVISION 14844 OXNARD ST. . VAN NUYS, CALIF.

A BUBSIDIARY OF GENERAL PRECISION EQUIPMENT CORPORATION

Eastern Office: 1378 Main Ave. Clifton, N.J.

Midwest Office: South Central
188 W. Randolph St.
Chicago, III.
6115 Denton D

SALES OFFICES Office:
6115 Denton Drive
Dallas, Texas

Office:
253 Vinedo Ave.
Pasadena, Calif.

Western Area

VICTOREEN **VOLTAGE REGULATORS**

HAVE PERFORMANCE AND SAFETY FEATURES YOU SHOULD KNOW ABOUT

This voltage regulator was designed to supplant filament type components and thus eliminate the hazards of voltage build-up resulting in the case of failure in these early types of voltage regulating components.

Under unusual conditions, should the Victoreen voltage regulator be damaged, the result would cause a lower than normal voltage in the circuit, thus preventing damage to other components. In addition to the "fail safe" feature, the use of Victoreen voltage regulators, eliminates the use of related voltage regulating components, provides close tolerance limits, better performance and long, trouble free, service life.

Write for bulletin 3023 for full details,











COMPONENTS DIVISION

ctoreen Instrument Co.

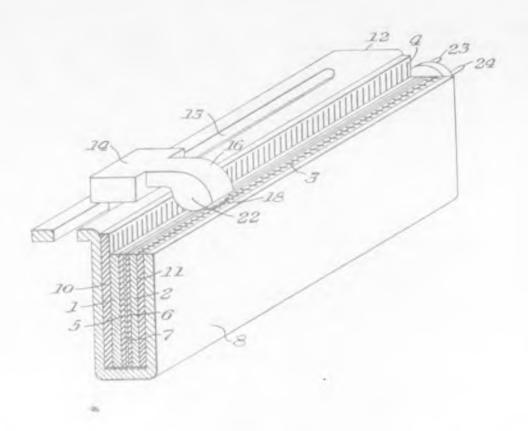
3811 PERKINS AVE. . CLEVELAND 14, OHIO


25 KY

ITAGE REGUL

HAVE IN U.S.A PAT, APPL'O FOR

CIRCLE 495 ON READER-SERVICE CARD FOR MORE INFORMATION





This is a Birtcher KOOL KLAMP. It does two jobs. Being made of 99½% pure heat treated silver, it reduces bulb temperature. It also serves to hold miniature and subminiature tubes secure against shock and vibration. If you have a problem of heat and/or retention write today for a catalog and complete details to The Birtcher Corporation, Industrial Division, 4371 Valley Blvd., Los Angeles 32, California.

CIRCLE 496 ON READER-SERVICE CARD FOR MORE INFORMATION

Cylindrical Rheostat . . . Patent No. 2,694,127. R. L. Fearn (Assigned to Syntron Co., Homer City, Pa.)

A ball is the contact element in the rheostat described in this patent. The ball has a wiping action that keeps the contact surfaces free of foreign material.

A non-inductive ribbon such as of sinuous form, serves as the resistance element, but it does not encircle an insulating core or carrier. Two such resistance ribbons (1 and 2) are used, arranged parallel to each other and separated from each other by an insulating strip or strips (5 and 6). Insulating strips (10 and 11) engage the outer sides of the resistance elements. These parts are clamped together in a casing (8). A series of horizontal conductors (3) are connected at spaced intervals to one resistance element 11, such as at the folds. A series of vertically disposed con-

ductors (4) are similarly connected with the other resistance element 10.

The resistance elements are bridged by a ball (18) of conductive material which is mounted in a suitable rider arm (22) of insulating material. The rider arm is received in a slot (13) so that the ball is held by the rider against the conductors of both resistance elements, and guided in its movement by the slot. By shifting the position of the rider and its conducting ball, the latter is moved to other points of contact with the conductors 3 and 4.

The rheostat may be constructed in cylindrical and pancake form which is shown in other views of the patent. One of the advantages in the rheostat is that heat generated in the resistance elements is readily conveyed to the metal case and dissipated rapidly thereby so that a cool rheostat is secured.

5

SYSTEMS ENGINEERS . . For development, testing and field service of airborne navigational systems. Some experience with servos utilizing electronic and electro-mechanical components desirable.

ELECTRICAL ENGINEER . . Experience in small electro-mechanical devices, motors, synchros and induction pick-offs.

DESIGNERS

Electronic, Electro-Mechanical, Mechanical

1. Electronic and electrical packaging. Knowledge of sub-miniaturized techniques. Work is associated with servos, amplifiers and components.

2. Mechanical or electro-mechanical packaging of precision flight instruments.

These are permanent positions with Kollsman, designers of America's finest aircraft instruments . . . a progressive, growing organization in which the atmosphere is friendly, the facilities of the best, and the employee benefit program liberal.

Please submit complete resumes, preliminary to confidential interview to Thomas A. DeLuca.

80-08 45th AVENUE, ELMHURST, NEW YORK . SUBSIBIARY OF Standard COIL PRODUCTS CO. INC.

INSTRUMENT CORPORATION

WINCHESTER ELECTRONICS, INC.



QUALITY . COMPACT . RUGGED LIGHTWEIGHT . DEPENDABLE

SERIES "MRE"

75 Ce

3/4 ACTUAL SIZE

WINCHESTER ELECTRONICS, Inc. PRODUCTS and DESIGNS ARE AVAILABLE ONLY FROM WINCHESTER ELECTRONICS. Inc.

ROUND" & RECTANGULAR

The solution to weight and space problems ... For Aircraft, Instruments and Portable Equipment

WINCHESTER ELECTRONICS' DESIGN FEATURES:

- **Positive Polarization**
- Self-Aligning Contacts
 Wiping Action Contacts
 Molded Melamine Bodies

- **MONOBLOC Construction**
- **Precision Machined Contacts** Gold Plated OVER Silver

Write or phone our Sales Department for data on our standard and special Connectors . . . and for solu-

> WINCHESTER **ELECTRONICS**

tions to all your Connector problems.

NORWALK, CONNECTICUT

1729 WILSHIRE BLYD. SANTA I

CIRCLE 498 ON READER-SERVICE CARD FOR MORE INFORMATION



with the VECO THERMISTOR-VARISTOR KIT

Now experiment with VECO Thermistors and Varistors, the most versatile circuit elements ever developed. Extremely sensitive to voltage or temperature changes there minimum perature changes the property of the control perature changes, these miniature semi-conductor elements are designed for use in temperature and measurement control, circuit protection, voltage regulation, switching, surge suppression and countless other functions.

VECO Kit 168 contains one varistor and two \$15.00 value for only \$5.00 postpaid. Advanced VECO kit 168A, with two each varistor and thermistor washers, discs and beads, probe and thermistor washers, discs and beads, probe and rod plus mounting hardware . . . \$27.50 value for \$10. Suggested circuitry and technical data supplied with each kit. Order yours today?



VICTORY ENGINEERING CORPORATION



108 Springfield Read, Union, New Jersey Telephone: MUrdeck 8-7150

New VECO thermistor wonder . . TEM-PROBE the portable electric thermom-eter for instant, accurate readings anywhere.

CIRCLE 499 ON READER-SERVICE CARD FOR MORE INFORMATION

MAKES ALL THE DIFFERENCE IN THE WORLD



New Technique for Increased

QUALITY CONTROL


An EPCO development, Vacuum Investment Casting can give your parts and assemblies qualities no other casting process can match.

It is now being used on aluminum, bronze and steel and imparts these qualities.


- 1. Improves physical properties.
- 2. Improves surface finish.
- 3. Produces pressure tightness comparable to bar stock and forgings in aluminum and copper-base alloys.
- 4. Permits greater use of poor castable materials such as magnetic iron, pure copper, invar and radar plumbing materials such as aluminum 2S and 61S which are used for their better weldability.
- 5. Permits design of sharper corners, thinner sections than previously possible even with centrifugal casting.

In EPCO's new Vacuum Casting process may lie opportunities for further improving parts now cast, and equally important for casting parts and assemblies never before considered possible.

Investigate the savings in production costs and improvement in quality and design by getting an EPCO quotation before machining or assembling your intricate parts.



Part for Aircraft Aluminum 356-T6



Radar Plumbing
Aluminum 61-S



Solenoid Housing
Magnetic Iron

Specify EPCO

for your assurance of better quality.

RECISION CASTING CO.

MATAWAN-FREEHOLD RD., MORGANVILLE, NEW JERSEY CIRCLE 500 ON READER-SERVICE CARD FOR MORE INFORMATION

Books

Handbook of Engineering Materials... edited by Douglas F. Miner and John B. Seastone, John Wiley & Sons, Inc., 440 Fourth Avenue, New York 16, N. Y., \$17.50.

Electronic design engineers in the past did not have as many material selection problems as the other classifications of engineers. Chassis were always made of aluminum and cabinets of wood, and that was that. As electronic devices are increasingly used in unusual environments, frequently requiring hermetic sealing, complicated by the growing shortage of certain vital materials, the electronic engineer is faced more often with the need for making a choice between two different materials. This handbook should be of great help in making such choices. It contains over 1000 pages of closely printed material.

The handbook is divided into four sec-

tions: "General Information on Materials", "Metals", "Non-metals" and "Construction Materials". The first section is divided into four parts: Material Specifications and Standards, Statistics and the Applications of Materials and Mathematical and Physical Tables. This handbook with over 1000 pages is part of the well-known Wiley Engineering Handbooks series and resembles the others in physical appearance.

ou tro im

of

1112

au

an

pe

ge

chi

Th

Bi

tio

of

in

pu

ing

sci

pla

chi

The Automatic Factory: A Critical Examination . . . by Steven A. June et al, 81 pages. Instruments Publishing Co., Pittsburgh 12, Pa. \$1.50.

Electronic design engineers developing computers and control instrumentation for automatic factor operations are only expected to be concerned professionally with their design problems. However, it is obvi-

TEST OSCILLATOR



M O D E L T O - 1 0 0

- TELEMETERING MODEL FURNISHES STANDARD FM/FM FREQUENCIES FROM 400C TO 70 KC
- AUDIO MODEL FURNISHES FCC FREQUENCIES SUGGESTED FOR DISTORTION MEASUREMENTS
- SPECIAL MODELS FOR ANY 20 FREQUENCIES FROM 20 TO 100,000 CYCLES PER SECOND
- CALIBRATED DEVIATION CONTROL PERMITS
 ± 10% VARIATION OF CENTER FREQUENCY



TELETRONICS LABORATORY, INC. 54 KINKEL STREET

CIRCLE 501 ON READER-SERVICE CARD FOR MORE INFORMATION

ELECTRONIC DESIGN • November 1955

ous that new technology of electronic control has important management and social implications. This slim volume discusses some of these implications. It is the work of seven men, all students in the manufacturing course at Harvard Graduate School of Business Administration.

Among the subjects covered are mechanization vs. the automatic factory, obstacles to the automatic factory, the status quo in automation, and social implications of the automatic factory. There are four appendixes dealing with project "Tinkertoy" general terms, control terms, and machinery terms. Bibliographies are included.

.ls",

tion

into

and

ions

ysi-

.000

En-

bles

Ex-

t al.

Co.,

oing

for

ex-

with bviTheory of Groups of Finite Order . . . By W. Burnside, 512 pages, Dover Publications, Inc., 1780 Broadway, New York 19, N. Y. \$3.95 clothbound, \$2.00 paper-bound.

This is a reprint of the second edition of well-known text on groups first published in 1897 and long since out of print. It is published as part of a program of reprinting out-of-print classic texts in the various sciences. The first half of the book explains the notion of substitutions, the latter chapters deal with group properties, substitution groups, the isomorphism of a group within itself, graphical methods of representation, the theory of groups of linear substitutions and their variance. Sample problems are given with each of the twenty chapters. The author was formerly Professor of Mathematics at the Royal Naval College, Greenwich, England.


Proceedings of the Eastern Joint Computer Conference . . . 92 pages, paperbound, American Institute of Electrical Engineers, 33 West 39th St., New York 18, N. Y. \$3.00.

A good review of the current status of computer technology can be obtained by reading from this slim volume. Among the papers presented at the last Eastern Joint Computer Conference and published here are: "Characteristics of Currently Available Small Digital Computers", "Techniques for Increasing Storage Density of Magnetic-Drum Systems", "Redundancy Checking for Small Digital Computers; Panel Discussion", "Automation of Information Retrieval, Discussion, and "Applications of Automatic Coding to Small Calculators".

PRECISION and ACCURACY in both MARKING and **FABRICATION**

The United States Radium Corporation is experienced in marking by ALL methods, not just one. This enables us to recommend a marking best adapted to the type of part. These methods comprise photographic reproduction, screening, an improved offset process, etching, engraving, and lithography.

USRC is equally experienced in the fabrication and marking of metals or plastics—for direct reading, edge- or back-lighted, or window type parts.



Accuracy in marking is impossible unless the blank parts are equally accurate. This company has the facilities for very accurate fabrication for all types of parts and for the manufacture of complete dial and indicator assem-This accuracy is obtainable in USRC-furnished components.

Inquiries invited - address Dept. ED-11



UNITED STATES RADIUM CORPORATION Sales Offices at:

535 Pearl Street, New York 7, N. Y.

5420 Vineland Ave., N. Hollywood, Calif.
36 Chemin Krieg, Geneva, Switzerland
Plants and Laboratories at: Bloombsburg, Pa., Bernardsville, N. J.
Whippany, N. J., N. Hollywood, Calif.

CIRCLE 502 ON READER-SERVICE CARD FOR MORE INFORMATION

BUILT-IN POWER SUPPLY

NO D.C. POWER NEEDED

LIGHTWEIGHT

Servoflex® **Amplifiers** Offer These **Important** Advantages:

BUILT-IN POWER SUPPLY eff-centained unit is designed to meet the precise needs of every Servefice amplifier

POWER SOURCE s required

INSTANTANEOUS RESPONSE

time lag is negligible compared to one cycle of power frequency BUILT-IN PREAMPLIFIER integral part of Servedex Amplifiers, the preamplifier provides peak per-

mplifiers are unaffected by variations in the power



MODEL 1123 LOW GAIN

Built to MIL E 5400 specifications. Built to MIL E 5400 specifications.

Plug-in unit, with two vacuum tube gain stages followed by unique reluctance amplifier circuit. Internal negative-feedback loop provides error rate damping in stabilizing position servosystems. 7"D x 234"W x 51/2"H; lbs., 15 ozs.



MODEL 1124 HIGH GAIN

Built to MIL E 5400 specifica-tions. Plug-in unit, with four vac-uum tube amplifier gain stages followed by unique reluctance amplifier circuit. Three legged transformer acts as combined power supply and output trans-former. 7"D x 2¾"W x 5½"H; 3 lbs., 4 ozs.



MODEL 1121

Weighs only 3 lbs., 8 oz., yet has power output of 18 watts! Operating directly from power line, to-tal power consumption is low for small input signals; less than half plate dissipation required at no load. Three-legged transformer acts as combined power supply and output transformer. Heasures 3½"Dx5¾"Wx3¼"H. 12"Dx7¼"Wx10"H; 18 lb., 3 oz.



MODEL 1120

TITLE.

Designed for industrial control systems with three amplifier stages, phase inverter and push-pull output stage. It will drive any 10 watt, two phase servo motor. Operates either as a posi-

SERVO CORPORATION # AMERICA



New Hyde Park Long Island, N. Y.

20-20 Jericho Turnpike, New Hyde Park, L.I., N.Y. on Servoflex Amplifier

COMPANY NAME.

STATE. ED-11

PEAK PERFORMANCE

COMPACT

INSTANTANEOUS RESPONSE

RUGGED

HIGH STABILITY

HIGH ALTITUDE PERFORMANCE

ALL TUBES STANDARD

Abstracts

Pertinent condensations from foreign journals, house organs, reports, and periodicals of related technologies that frequently miss the attention of electronic designers **Unbalanced Bridge Characteristics**

Binotrol

Light Amplifier

USSR Thermistors

What the Russians Are Writing

Emphasis on the use of the Wheatstone bridge as a null-measuring device has made us almost forget the variation of the current flowing in the bridge meter-except perhaps as an exercise in courses on network theory. We do not make full use of the bridge as an open-loop design component. It was therefore interesting, as we scanned material for our Russian translations program to find a most useful compilation of design data on Wheatstone bridges in a Russian book on meteorological instruments (by V. N. Kedrilovskiy and M. S. Sternzat, Hydrometeorological Publishing House, Leningrad, 1953). The editors of ELECTRONIC DESIGN feel this compilation will prove stimulating and valuable to circuit designers, particularly since it suggests a novel method for generating certain functions.

Unbalanced Bridge Characteristics

Diagram	Current in Meter Circuit	Sensitivity at Null Point	Relative Sensitivity in Arbitrary Units	Most Suitable Value of Meter Resistance R	Degree of Scale Non-linearity $D = \frac{I_y^0 - I_y}{I_y}$	Character of Scale for m = n = p = 1, U_0 = 1, R_1 = 1.
AR, OR,	$I_{y} = \frac{U_{0}}{R_{1}} \frac{\epsilon}{4(1+n) + \epsilon (3+2n)}$	$S_0 = \frac{U_0}{R_1} \frac{1}{4R_1(1+n)}$	1 4.	$Q_{y} = \frac{1+n}{2}R_{1}$	$D=\frac{3+2n}{4(1+n)}\epsilon$	-0,5 ly -0,5 ε
R. SR MR,	$I_{y} = \frac{U_{0}}{R_{1} \cdot 4 \cdot (1+m) + \varepsilon \cdot (4+m)}$	$S_0 = \frac{U_0}{R_1} \cdot \frac{1}{4R_1 \cdot (1+m)}$	(m=n)	$R_{y} = \frac{2m}{1+m} R_{1}$	$D=\frac{4+m}{4(1+m)}\varepsilon$	+0.5 ly
R. BR R. BR	$I_y = \frac{U_0}{R_1} \frac{\epsilon}{2(1+n) - \epsilon^2}$	$S_0 = \frac{U_0}{R_1} \frac{1}{2R_1 (1+n)}$	2	$R_{y} = \frac{1+n}{2}R_{1}$	$D=-\frac{1}{2(1+n)}\varepsilon^2$	+0.5 ly -1 0 1 E
R, AR MR,	$I_{y} = \frac{U_{0}}{R_{1}} \frac{\varepsilon}{2(1+m)-\varepsilon^{2} \frac{2+m}{1+m}}$	$S_0 = \frac{U_0}{R_1} \frac{1}{2R_1 (1+m)}$	(m=n)	$R_{y} = \frac{2m}{1+m}R_{1}$	$D = \frac{2+m}{2(1+m)^2} \epsilon^2$	-051y
R, TAR BR.	$= \frac{U_0}{R_1} \frac{I_y = \frac{2\epsilon + \epsilon^2}{2(2 + \frac{1}{p} + p) + \epsilon(4 + 3p + \frac{3}{p}) + \epsilon^2(1 + p + \frac{1}{p})}$	$S_0 = \frac{U_0}{R_1} \frac{1}{R_1 \left(2 + \frac{1}{p} + p\right)}$	(p=n)	$R_{y} = R_{1}$	$D \approx \frac{3p^2 + 4p + 3}{2p^2 + 4p + 2} $	1 1/9
PR, R, AR,	$= -\frac{U_0}{R_1} \frac{I_y = \frac{e^2}{2(2 + \frac{1}{p} + p) + \epsilon(p - \frac{1}{p}) - \epsilon^2(1 + p + \frac{1}{p})}}{2(2 + \frac{1}{p} + p) + \epsilon(p - \frac{1}{p}) - \epsilon^2(1 + p + \frac{1}{p})}$	$S_0 = 0$	0	$R_{y} = R_{1}$	$D \approx \frac{p-1}{2(p+1)} \epsilon - \frac{p^2 + p + 1}{2(p^2 + 2p + 1)} \epsilon^2$	-1 0 1 E
R, AR R, AR	$I_{y} = \frac{U_{0}}{R_{1}} \frac{\epsilon}{(1+n) - \epsilon^{2} \frac{1+n}{2}}$	$S_0 = \frac{U_0}{R_1} \frac{1}{R_1 (1+n)}$	4	$R_{y} = \frac{1+n}{2} R_{1}$	$D = -\frac{1}{2} \epsilon^2$	-1 10 1 E
$R_{*}-\Delta R$ $m(R_{*}-\Delta R)$ $m(R_{*}+\Delta R)$	$I_{y} = \frac{U_{0}}{R_{1}} \frac{\varepsilon}{(1+m) + \varepsilon (1-m) - \varepsilon^{2} \frac{2m}{1+m}}$	$S_0 = \frac{U_0}{R_1} \frac{1}{R_1 (1+m)}$	(m=n)	$R_{y} = \frac{2m}{1+m}R_{1}$	$D = \frac{1-m}{1+m}\varepsilon - \frac{2m}{(1+m)^2}\varepsilon^2$	-1 -1 5
R, tar m(R+ar)	$I_{y} = \frac{U_{0}}{R_{1}} \frac{\varepsilon + \varepsilon^{2}}{2(1+m) + \varepsilon(1+4m) + 2\varepsilon^{2}(m-1)}$	$S_0 = \frac{U_0}{R_1} \frac{1}{2R_1(1+m)}$	(m=n)	$R_{y} = \frac{2m}{1 + m} R_{1}$	$D = \frac{1+4m}{2(1+m)}z + \frac{m-1}{m+1}e^{z}$	1 1 1 1 1 ε

RELATIONS between the diagram, metercircuit current, scale non linearities, along with null sensitivity values are shown in the table at the right. The various equations are not derived here, but an indication of the method of derivation is given below.

Consider first the variation of the galvanometer current. Its value is best determined by Thevenin's theorem

Iy = source voltage with galvanometer disconnected bridge resistance with galvanometer disconnected and source shorted

The overall expression is quite complicated; it can be simplified by expressing the individual bridge resistances in terms of the unknown resistance R_1 , the relative change ΔR_1 producing the unbalance in the bridge (more precisely, in

terms of $\epsilon = \frac{\Delta R_1}{R_1}$), and the various arms ratios (designated m, n, or p), as shown in the diagrams of the first column of the table. The simplified final equations are given in the second column (in conformance with European notation, the source voltage is designated U_0).

The sensitivity, given in the third column, is obtained by differentiating the equation in the second column. A measure of the relative sensitivities is contained in the fourth column.

A little known fact about unbalanced bridges is that the sensitivity depends not only on the galvanometer and battery internal resistances, but also on the relative locations of the two (i.e., interchanging the battery and the galvanometer sometimes changes the sensitivity). The value of the galvanometer resistance required for maximum sensitivity is given in the fifth column.

It is evident from the equations of column 2 and from the graphs of column 7 that the galvanometer deflection is not proportional to the current flowing in the galvanometer. The extent of this non-linearity is given in column 6. Here I_y° is the (incorrect) value of current that would be read on a linear galvanometer scale, while I_y is the actual galvanometer current.



NOW — A FULL LINE OF G-E H.F. TRANSISTORS FOR ALL RADIO APPLICATIONS

New G-E H.F. PNP Transistors, 2N135, 2N136, 2N137, Complement the G-E 2N78 NPN

THIS new line of G-E High Frequency PNP Transistors offers immediate benefits to electronics manufacturers for use in RF and IF amplifier circuits. The new High Frequency designs, now in full production, were created specifically for use in radio circuits. The line provides minimum alpha cut-offs of 3 MC, 5 MC and 7 MC-coupled with a 5 ua maximum collector cut-off current. The result: all the highgain and high-power advantages of other General Electric transistors, plus operating ranges extending from 3 to 15 MC depending on the transistor selected.

NOW IN COMMERCIAL RADIO CIRCUITS In the circuit above, the 2N136 is used as a converter-its 5 MC minimum alpha cut-off assures stable oscillator performance and high conversion gain. The 2N137 -with 7 MC minimum alpha cutoff-provides 33 db gain at 455 KC. The high frequency 2N135 offers a higher collector voltage rating for the second IF where it is needed. The 2N78 NPN transistor-originally designed for computer and RF circuitryproved ideal as a power detector and audio amplifier to drive a 2N44 power output transistor with direct coupling.


PRODUCTION QUANTITIES AVAILABLE

General Electric's new high frequency line is in mass production now. Detailed characteristics and specifications of the G-E 2N135, 2N136, and 2N137 transistors may be obtained upon request. Your G-E Semiconductor specialist and our factory application engineers have the answers to your transistor radio circuit questions. Call them in, or write: General Electric Co., Semiconductor Products, Section X74115, Electronics Park, Syracuse, N. Y.

Progress Is Our Most Important Product

GENERAL ELECTRIC

CIRCLE 504 ON READER-SERVICE CARD FOR MORE INFORMATION



Allen-Bradley molded fixed resistors are available in four sizes—Type TR 1/10 watt; Type EB ½ watt; Type GB 1 watt; and Type HB 2 watt. They meet RETMA, JAN-R-11 and MIL-R-11 specifications. Rated at 70C ambient, they require no derating if used on plastic board assemblies. When used according to published ratings, they will not open circuit nor have large erratic resistance changes. In cartons or on reels for automatic assembly.





Allen-Bradley Type J molded variable resistors are made in single, dual, and triple unit construction in total resistance values from 50 ohms to 5 megohms. They are rated at 2 watts at 70C ambient. They are outstanding for their low noise characteristics, initially and after use. Metal parts are made of corrosion-resistant materials. Taps can be supplied at 40, 53, and 68% of effective rotation. A Quality product throughout.

ALLEN-BRADLEY QUALITY COMPONENTS for ELECTRONIC CIRCUITS

Type G molded variable resistors (½ inch diam) are ideal for subminiature assemblies. Available with plain bushings or lock-type bushings with plain or screwdriver shafts. Rated at ½ watt. Total resistance from 100 ohms to 5 megohms.

Type T molded variable resistor (1 inch diam) are compact ½ watt rheostats or potentiometers for hearing aids and other compact applications. Rated at 70C ambient. Total resistance available from 100 ohms to 5 megohms.





Type T potentiometer



Type SO stand-off capacitors



Type FT feed-thru capacitors

Type FT feed-thru and Type SO stand-off discoidal capacitors exhibit no parallel resonance effects normally encountered with tubular capacitors in VHF and UHF frequency ranges.

Type FT feed-thru capacitors are furnished with soldering tabs or with screw thread mountings.

Type SO stand-off capacitors have soldering tabs, screw thread mountings or self-tapping threads.

Both types are available from 5 mmf to 1000 mmf.

Ceramic dielectric capacitors Type GP—General purpose capacitors for by-pass and filtering at ambient temperatures up to 85C. In RETMA, JAN, and MIL values from 10 mmfd to .022 mfd in d-c voltage ratings of 500, 1000, 2500, and 5000 volts.

Other capacitors are Type TC temperature compensating; Type LB line by-pass; and Type DY deflection yoke capacitors for television scanning frequencies and voltages in standard nominal values from 5 mmf to 470 mmf.



Every step in the manufacture of these capacitors is performed in the Allen-Bradley plant.



Available in various shapes and sizes to fit black and white and color television circuits or for general electronic applications.

A-B ferrite cores are offered in 3 performance classifications -WO-1, WO-2, and WO-3. The WO-2 material has lower losses and higher permeability, making possible appreciable cost savings in designs of television receivers. Write for performance data on Allen-Bradley ferrite cores.

Allen-Bradley radio, electronic, and television components are a QUALITY line of basic units for all types of electronic equipment. Their stable performance characteristics and their conservative ratings make them ideal components for critical applications in military electronic devices. They are widely used in industry, and

by manufacturers of radio and television receivers. There are many additional QUALITY items in the Allen-Bradley line, that are not shown here, which merit your consideration. Allen-Bradley sales engineers are located in principal cities from coast to coast. Call your nearest Allen-Bradley office for technical data, today.

Allen-Bradley Co. 1344 S. Second St. Milwaukee 4, Wis.



In Canada Allen-Bradley Canada, Ltd. Galt, Ont.

CIRCLE 505 ON READER-SERVICE CARD FOR MORE INFORMATION

Abstracts

Binotrol

Hole allotment Ppin for each function Spai

UN

Line

ape

INOTROL is a compact, punched tape control system that has been applied to a turret lathe (Jones and Lamson). The lathe is completely controlled by punched tape. It is automatically cycled and provides rectilinear motion with precise control of the end points. It gives end-point positions and speeds for three motions. Hydraulic servos power the carriage, cross-slide and saddle motions. Accurate lead screws control hydraulic servo valves.

In addition to the commands to the three basic motions, the tape controls: (1) Choice of 16 spindle speeds at any time and without stopping the spindle. (2) Indexing of six-position turret to any face at any time. (3) Indexing four-position turret on cross-slide to any face at any time. (4) Operation of hydraulic-powered collet chuck and bar feed. (5) Coolant (on or off). (6) Hood (close or open). (7) Resetting of tape to repeat cycle.

The feed motor is electronically controlled. The rest of the system uses telephone type relays. Geared to the lead screw is a Binotrol device which divides lead screw rotation into 30,000 parts for a full tool slide stroke. Thus, feedback is provided every 0.001". This signal is compared to a similar signal from the punched tape reader. Relays operate if there is a difference. The end point is anticipated to slow speed to prevent over travel.

The plastic tape is 5" wide and a maximum of 32 holes appears across the tape. Each row commands one motion to travel a certain location at a certain feed rate and spindle speed. Each change of speed or position requires a separate row of holes and about 1" of tape (length) is required for each cutting operation performed by the lathe. The tape is formed into a loop so that the machine can recycle.

Binary-number coding makes it possible to measure 32.767" in increments of 0.001" using

Address—carriage, cross slide, saddle, misc. Linear position—32 in. by 0.001-in. units Feed rate—choice of 16 feeds plus fast motion Dwell time (at end of stroke)—0, 1/2, 1, 11/2 sec Tape index—carriage, cross slide, saddle, misc. Spindle speed—16 speeds fwd, & rev. 5 Thion Spare—to control auxiliaries, etc.

Total 32

only 15 digits. Each hole position, across the tape, starting with one, is double its predecessor as 1, 2, 4, 8, 16, 32, 64, 128, 256, 512, 1024, 2048, 4096, 8192, and 16,384. By selecting a series of holes or "digits", any number from 0.001 to 32.767 is obtained.

ito-

ion

ves

mo-

ead

of

ing

lic-

ant

lys.

000

ack

om.

ı of

at

ing

For selecting a function, the same kind of hole in a different location on the tape is used in a variation of the binary code. Two digits permit four possible functions. As each of these combinations appears on the tape it selects a specific function such as zero dwell, 1/2sec dwell, 1sec dwell, or 1-1/2sec dwell. For example, feed-rate instructions on the tape use four holes to provide a range of 16 feeds and a single hole to indicate whether or not fast motion is required.

To determine how many holes are required to provide a unique pattern for each of a given number of functions, it is only necessary to raise 2 to whichever power provides the number of unique patterns desired. The exponent is equal to the number of holes you will need. Thus 5 holes (2⁵) provide 32 unique patterns or will control 32 functions.

Flexibility is apparent. Any order of instructions punched into the tape will be executed by the machine in the same order. There is no need to set up cams or stops, only plug-in tools and the tape.

Tape control does a better job than humans operating a turret lathe in practically all respects. The set up is planned by an engineer so unskilled operators can get the machine ready. Short runs are more feasible with tape control machines. A machine bolt can be produced at 3000rpm including threading. Surface finish is 2mu-in 1ms.—Adapted from articles appearing in Technique, Barnes Engineering Co., Stamford, Conn., and American Machinist, Aug. 1, 1955.

PHOSPHORS
PHOSPHORS
PREMISE TRIVIALE
POR MARIA AND NIEW

AND NEW

and waiting for you...

Interested in high-purity phosphors . . . for color, black and white television tubes . . . for radar or oscilloscope tubes? Here is your opportunity to get the latest information directly from Sylvania—your prime source of phosphors and screen settling chemicals.

This new 24-page publication contains specifications and more than forty performance charts to guide in the selection of phosphors for every application. You will find helpful hints on almost every page, based on Sylvania's own experience in manufacturing the world's finest television and cathode ray tubes.

Something worth keeping in mind, too: Sylvania phosphors and chemicals are manufactured under a rigid control system that assures high performance from *every* batch. Prove this to your satisfaction by placing your next order with Sylvania!

WRITE FOR YOUR COPY

- S	SYLVANIA®
1	LVANIA ELECTRIC PRODUCTS INC. 1740 Broadway, New York 19, N. Y. anada: Sylvania Electric (Canada) Ltd. University Tower Bidg., Montreal
Lighting •	Radio • Electronics • Television Atomic Energy

CIRCLE 506 ON READER-SERVICE CARD FOR MORE INFORMATION

When the gun failed, they used a tablespoon





HE LEARNED acting the hard way, barnstorming frontier towns by barge and stagecoach, playing in sheds and taverns.

Once a Texan even suggested the troupe tour through Indian country, carrying their stage weapons for protection. Joe Jefferson declined. He later said he shivered when he imagined himself facing a hostile Indian and armed only with a stage pistol whose tendency to misfire had several times "compelled our heavy villain to commit suicide with a tablespoon."

By the 1860's Jefferson was America's favorite actor. They loved him everywhere because he was a genius at making people happy. And his sunny outlook on life still sparkles in the spirit of modern America. Like Joe Jefferson, Americans still know how to travel a hard road to reach their goals, how to smile when the going's roughest.

These confident Americans are the real wealth of our nation. And they are the real reason why our country's Savings Bonds rank among the world's finest investments.

That's why, to save for *your* goals in life, you cannot find a surer, safer way than United States Savings Bonds. Invest in them regularly—and hold onto them!

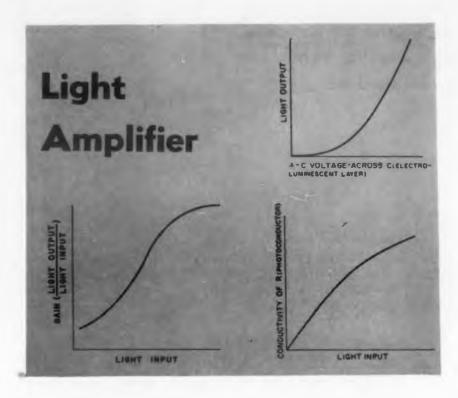
It's actually easy to save money—when you buy United States Series E Savings Bonds through the automatic Payroll Savings Plan where you work! You just sign an application at your pay office; after that your saving is done for you. And the

Bonds you receive will pay you interest at the rate of 3% per year, compounded semiannually, for as long as 19 years and 8 months if you wish! Sign up today! Or, if you're self-employed, invest in Bonds regularly where you bank.

Safe as America - U.S. Savings Bonds

The U.S. Government does not pay for this advertisement. It is donated by this publication in cooperation with the Advertising Council and the Magazine Publishers of America





■ IGHT amplifiers must provide a method of converting electrical energy into light and a method of controlling, by means of light, the amount of energy converted. Light is considered in this article as radiant power specified by a spectral distribution giving watts per unit wave length. The light amplifier is thus essentially a power amplifier. Two ways of converting electrical energy into light are cathodo-luminescence whereby power of an electron beam on striking a phosphor is converted into light and electro-luminescence whereby the power of an a-c or d-c source on application to a suitable phosphor is converted into light. The amount of electrical energy converted into output light may be controlled by the input light level with the aid of materials which are photosensitive.

Older types of light amplifiers included a photoemissive surface which emitted electrons as input light struck it, a 20kv accelerator, and a cathodo-luminiscent phosphor. Gains of greater than unity could be obtained. An aluminum film was put on top of the phosphor which was transparent to electrons but opaque to light

to prevent regenerative feedback output light. Limitations of this type were need for high vacuum, limited size and need for high voltage power supply. 3.

sl

I

C

SI

W

e

li

r

a

a

d

0

C

E

The newer thin panel amplifier illustrated which can be made in any size does not have the above limitations. Besides the electroluminescent sheet which converts the a-c electrical power into light, there is a photoconductive sheet, which by controlling the amount of light incident upon it, determines the amount of electrical power converted into light. In addition, there is included a sheet which is opaque to light in order to prevent feedback of light from output to input. Such feedback, if excessive, would completely prevent the reproduction of half-tone pictures. A single element of the amplifier is shown in crosssection along with its equivalent circuit. The variable resistor corresponds to the photoconductor and the capacitor to the electro-luminescent phosphor. The opaque sheet having negligible impedance is not included. The light output from the phosphor increases rapidly with the voltage across it as shown in the graph. The conductivity of the photoconductor varies



- 3. Photoconductive layer
- 4. Opaque layer
- 5. Electroluminescent layer
- Transparent conducting coating
- 7. Output picture

tput

need

l for

llus-

does

s the

s the

is a

trol-

n it,

ower

re is

light

from

xces-

epro-

ingle

ross-

cuit.

the

the

aque

not

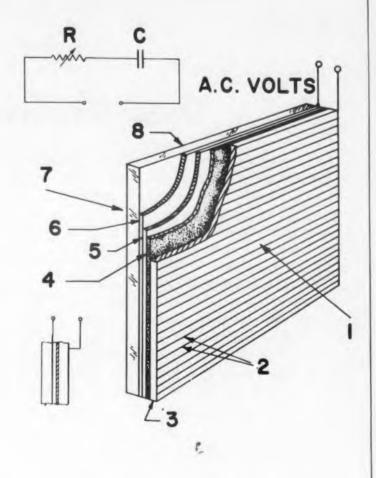
phos-

ltage

con-

aries

1955



with the input light, approximately, as shown graphically.

In the operation of the amplifier, a fixed alternating voltage is applied across the photoconductor (R) and phosphor (C). In the dark, the resistance of the photoconductor is very high and only a very small fraction of the applied a-c voltage will appear across C and the phosphor will essentially not emit any light. If there is light incident on the photoconductor, the resistance R is reduced and an appreciable fraction of the applied voltage appears across C and the phosphor emits light.

The spectral, decay and transfer characteristics of a light amplifier correspond in a general way to the frequency, delay and transfer characteristics of an electrical amplifier. There are, however, significant differences. The frequency or color of the output light generated need have no direct relation to the frequency or color of the incident light. As a result, the light amplifier is characterized by an input frequency characteristic (photo-sensitivity spectral response) and an output frequency response (spectral emission of luminescence). The decay characteristic of the light ampli-

fier is presently determined primarily by the photoconductor. The transfer characteristic of the panel amplifier is non linear, i.e., gain is a function of the light input.

In general, the brightness gain of a light amplifier need not correspond to power gain, because the output light may not be the same color as the input light. Distinction should be made between amplifiers, amplifier-converters, and mere converters.

The resolution of the panel amplifier is in general limited by the thickness of the layers used. In the case of the 12" laboratory model, the resolution was found to be over 500 television lines and has been tested with a television picture input. The amplified picture did not suffer in resolution or contrast range but because of the transfer characteristic, the gamma of the amplified picture was greater than the input picture. Using the panel as an amplifier, a maximum power gain of about 20 was obtained—"Principles of Light Amplification" by D. W. Epstein, RCA Engineer, June-July, 1955. This magazine is not available to the industry, therefore, this abstract contains practically all of the original technical information.

28 foot TRANS-HORIZON ANTENNAS available NOW

Field proven for two years in over 50 installations, this versatile, rugged antenna is currently available from stock.



another KENNEDY installation

This 28-foot antenna in Lexington, Mass. is used to study the SCATTER principle of radio propagation. It is operated in conjunction with a similar antenna in Syracuse, N. Y. (about 250 miles away) at a frequency of 915 mc. The special mount, also designed by Kennedy, allows the antenna to rotate 360° in azimuth which gives added flexibility for experimental purposes.

ANTENNA BOUIPMENT

D. S. KENNEDY & CO.

COHASSET, MASS. - TEL: CO4-0089

CIRCLE 509 ON READER-SERVICE CARD FOR MORE INFORMATION



Johanson Types 1807 & 1902 Miniature Variable Concentric Air Capacitors

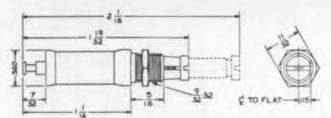
Instrument-type accuracy is featured in these tiny Johanson tubular capacitors!

- Miniature in size mechanically rugged
- High ratios of max. to min. capacities
- High Q electrically stable low minimums
- Made of Silver-plated Brass and Invar with Pyrex insulation

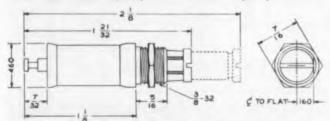
Miniaturization combined with accuracy and flexibility of use is keynoted in these Johanson tubular capacitors.

The general design of their assemblies — especially the use of concentric cylindrical surfaces — extends the usefulness of these capacitors to 1,000 mc. Air dielectric, silver and gold plating, and Pyrex insulation reduce losses at high frequencies to a minimum.

Stability is provided by two sets of spring fingers which tightly grip the rotor assembly. This assures positive electrical contact and maximum mechanical resistance to shock and vibration. Fine thread (64 to an inch) and rhodium plating assure smooth vernier action.



TYPE 1807-Min. capacity 0.4 mmf.; Max. capacity 12 mmf.



TYPE 1902-Min. capacity 0.6 mmf.; Max, capacity 30 mmf.

GENERAL SPECIFICATIONS

Breakdown 750V D.C. • High Q — Silver-plated Brass, copper and gold-plated Invarwith Pyrex insulation • Air dielectric • Temperature coefficient: approx. —20 PPM/°C • Vernier action over 25 turns to accomplish an approx. linear capacity variation.

Prices and delivery on request



MANUFACTURING CORPORATION

16 Rockaway Valley Road, Boonton, N. J.

CIRCLE 509 ON READER-SERVICE CARD FOR MORE INFORMATION

USSR Thermistors

Thermistors are expected to play a big role in Soviet industry and science according to an article in *Radio*, No. 7, 1955. Accordingly, the article described basic characteristics in tabular form and illustrated various sizes and shapes with drawings. Details on the main kinds of thermistors produced by the USSR industry and available for use were included in the article. Tabular material is presented here.

Illustrations of volt-ampère characteristies of direct-heating thermistors were given. A graph showed the dependence of thermistor resistance on temperature. Exterior views of measuring types and special thermistors with pigtail, axial, and radio leads were presented. Plug-in types were also illustrated. A circuit for measuring temperature was described and illustrated. A bridge circuit for switching a thermistor to either measure temperature or control the circuit was given. Another circuit arrangement showed an automatic switching scheme for control. A circuit for regulating the output level of an amplifier was included also.

Туре

TP 2, TP 2, TP 2,

Type T8D

T8C

Cur

Pow

Cole

Resi

Allo

Life

EL

MACHLETT PLANAR ELECTRODE TUBES

For Cavity Circuit Operation to 3000 Mcs.



ML-322 U.H.F. diode for modulation clipper at frequencies to 1500mc. Extremely rugged. Oxide coated disc cathode (also used in ML-381 and ML-2C39A). Convection cooled anode; 15 watts diss. Peak inverse volts: 1800. Peak plate ma: 600. Average plate ma: 100.

ML-381 High mu planar triode for frequency multiplier and plate pulse service to 3000mc. Low interelectrode capacitance; high transconductance. Extremely rugged. Forced-air cooled anode dissipates 100 watts. Max. Ratings Plate Pulsed Osc. Class C—Pulse length: 5 usec. Duty: 3.3×10^{-3} . Peak plate volts: 3500. Peak plate amps: 3. Av. plate ma.:10. Av. plate dissipation, watts: 35.

ML-2C39A High mu planar triode for oscillator, frequency multiplier and amplifier

service to 2500mc. The Machlett 2C39A is over 4 times as rugged, as measured in torque and pry tests, than all other types. The ML-322 and ML-381, above, are built to the same rugged structural specifications as the ML-2C39A.

Machlett Laboratories, Inc., 1063 Hope Street, Springdale, Connecticut CIRCLE 510 ON READER-SERVICE CARD FOR MORE INFORMATION

ELECTRONIC DESIGN • November 1955

Direct Heating Thermistors

	Nominal	General Limit of	Operating power	Ave	erage Oper-	Life in
Туре	Voltage	Stabilization (volts)	in current (ma)	ating	current (ma)	hours
TP 2/0.5	2	1.6-3.0	0.2-2.0		0.5	5000
TP 2/2	2	1.6-3.0	0.4-6.0		2.0	5000
TP 2/6	6	4.2-7.8	0.4-6.0	- 1	2.0	5000

Measuring Thermistors


	Operating Power	Resistance at	Top Allowable Oper-	Life in
Туре	Maximum (mw)	Operating point (ohms)	ating Current (ma)	Hours
T8D	9-16	150	15	500
T8C	6.5-30	120	15	500
T9	4-25	125	15	500

Parameters of Indirect Heating Thermistors

U	nit of	r of Magnitude			
Designation of Parameters meas	urement	Min.	Medium	Max.	
Current of heater: a-c or d-c	mw	_	15	20	
Power dissipated by heater at average current	ma	12.8	16	19.2	
Cold resistance of thermistor	kohm	10	_	_	
Resistance at maximum current of heater	ohm	300	_	_	
Allowable overload, not more than 15 min.	ma	_	_	28	
Puncture voltage between heater and thermistor	volt	50	_	_	
Life	hours	3000	-	_	

U.S.C. 980 SL SERIES POWER CONNECTORS

Performance Plus with Double-Lead Screw Lucking



U.S.C.'s NEW Double-Lead Screw Locking Connectors provide easy and speedy engagement and disengagement with maximum protection of contacts and positive locking under vibra-shock conditions.

1

980-SL series (power) Double-Lead Screw Lock available with 12, 18, 24, and 34 contacts.

Typical catalogue No.

980-34HSSL side cable entrance hood 980-34HRSL rear cable entrance hood 980-34M2 receptacle used with hood 980-34F2SL plug used on chassis 980-34F2 plug used with hood 980-34M2SL receptacle used on chassis

*Preserves performance of sensitively adjusted contacts *Accessability to wire junctions with simple disassembly of hood *Insured electrical and mechanical performance *No limitations on number of contacts *Vibrashock hood construction *Screw Lock Hood Assembly independent of connector.

Double-Lead Screw Lock available with 990 and Miniature series



CIRCLE 511 ON READER-SERVICE CARD FOR MORE INFORMATION

ELECTRONIC DESIGN • November 1955

1

Ō,

l.
r

g tCustom
Iron Cores
to your
Specifications



PLAIN CORE HOLLOW CORE THREADED CORE SLEEVE CORE



INSERT CORE

CORL

IRON COIL FORM CUP

TUNING

Regardless of your requirement, we can supply a full line of custom iron cores in a variety of sizes and shapes for many applications . . . designed for your needs. Send us your problems.

RADIO CORES, INC.

has Everything in Iron Cores

The Original
Engineered
Economy*
Iron
Cores



We originated the ways and means of providing ENGINEERED ECONOMY*IRON CORES at money saving prices and from stock. Over 14 types are available to cover most insert and threaded applications.

* TRADEMAR

Complete Engineering Service



We are the world's largest producers of iron cores because we employ the largest, most experienced and most efficient engineering department to enable us to design, produce and suggest iron cores which will do the best job for you.

Write today . . . tell us your problems . . . you'll be glad you did.

Relio Cores, line

mpa


9540 Tulley Avenue Oak Lawn, Illinois

CIRCLE 512 ON READER-SERVICE CARD FOR MORE INFORMATION



Don't let the problems of miniaturization tie you up! Write today for our new free 24-page catalog, describing

MPB's X such as these



MINIATURE PRECISION BEARINGS, INC. 7 Precision Park, Keene, N. H. CIRCLE 513 ON READER-SERVICE CARD FOR MORE INFORMATION



- 1. RESINITE AC combines all the mechanical and dielectric advantages of phenolics with the high dielectric strength, moisture resistant and non-corrosive properties of cellulose acetate.
- 2. RESINITE 104 is a tough material suitable for stapling, severe forming and fabricating.
- 3. RESINITE 8104 minimizes the effects of electrical property degradation characteristic of laminated phenolics when subjected to high humidity and temperature.
- 4. RESINITE TruTork provides an internally threaded or embossed form to fit any threaded core, regardless of diameter or threads per inch.
- 5. RESINITE gives torque control of plus or minus 1 inch ounce—axial pressure in excess of 25 pounds.

Get full information on Resinite Coil Forms. Request detailed technical literature.

CORPORATION -Sales Representatives in:

New England: Framingham, Massachusetts, Trinity 3-7091 Metropolitan New York, New Jersey: Jersey City, New Jersey, Journal Square 4-3574

Upstate New York: Syracuse, New York, Syracuse 4-2141 Northern Ohio, Western Penn.: Cleveland, Ohio, Atlantic 1-1060 Indiana, Southern Ohio: Logansport, Indiana, Logansport 2555 California: Pasadena, California, Sycamore 8-3919

Canada: Montreal, Quebec, Canada, Walnut 0337

PRECISION PAPER TUBE COMPANY

2035C W. CHARLESTON ST. . CHICAGO 47. JLLINOIS CIRCLE 514 ON READER-SERVICE CARD FOR MORE INFORMATION

What the Russians are Writing

Including annotated tables of contents of leading Soviet journals that publish papers on electronic circuit design and behavior.

Radiotekhnika, June 1955

Passage of a Signal and Noises through a Limiter and a Differentiating Device, by V. I. Bunimovich. Determination of average number of pulses and distribution of pulse amplitudes, resulting from the passage of a sinusoidal signal, accompanied by noise, through a limiter and a differentiating device. Employs statistical theory.

Reception of Pulse Signals using the Mutual Correlation Method, by V. I. Chaikovski. Determination of the ratio between a signal and fluctuating noise when receiving signals, with the mutual-correlation method. The resulting ratio is compared with the corresponding ratio prevailing at the output of an ideal bandpass filter. Refers to Proceedings of the IRE. vol. 38, and Journal of Applied Physics, vol. 23.

Steady-State Processes in the Detection of Pulse Signals, by A. A. Kulikovskii. Considers a method of computing the steady-state pulse-signal voltage at the load of the detector, using the Duhamel integral for a slowly-varying d-c component. Suggests an approximate method, conveniently integratable, for approximate determination of the d-c component of the detector current, the characteristic of the detector being approximated by straightline segments.

Triode Frequency Converters for Meter Waves by I. I. Levenstern & G. G. Kostandi. Considers optimum circuits for triode frequency converters for meter waves, satisfying the demands made on frequency converters in modern AM-FM broadcast receivers. Discusses two types of circuits—one with inductive bridge in the grid circuit, another with a capacitive bridge.

A Method for Investigating Transients in Linear Systems by R. D. Leytes & L. I. Gutman. The article considers an approximate method of transient analysis, based on the application of the theory of finite difference to the integral equation under consideration. It is shown that introducing special coefficients leads to a simple expression relating the input and output system voltages. This expression permits solving many problems in transients in amplifier. A stage with anode correction is used by way of an example.

Propagation of Plane Electromagnetic Wave in a Space filled with Plane Parallel Grids. The article is devoted to investigation of propagation of plane electromagnetic waves in artificial dielectrics. The method of difference equations is used.

Comparison of Communication Channels at Various Modulation Systems, based on their Transmission Ability. Analysis of the fundamental equation of the static communication theory. This equation is used to derive equations for the channel carrying ability in two cases: (a) signal limited in amplitude and (b) signal limited in average power. The existing modulation systems are compared with respect to their transmission ability (effectiveness).

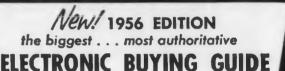
Increasing the Effectiveness of Reactance Tubes by A. D. Artym. Discussion of method for increasing the effectiveness of reactance tubes used for frequency modulation. It is shown that increasing the effectiveness of reactance tubes permits increasing the stability of the central frequency.



interchangeably-no magnetic intereffect when mounted close together. True Weston dependability-lowest overall cost. Ask for literature and prices ... Weston Electrical Instrument Corporation, 614 Frelinghuysen Ave., Newark 5, N. J.... a Subsidiary of Daystrom, Incorporated.

Instruments

CIRCLE 515 ON READER-SERVICE CARD FOR MORE INFORMATION



OFFICIAL REFERENCE SOURCE

Electronic supplies for research and industry. Not just listings — but complete descriptions specifications, illustrations and prices.

DOLLAR-WISE PURCHASING

Over 100,000 items . . . 350 manufacturers in this industry-wide MASTER catalog. Compare specs and prices first . . . then buy and save.



● 100,000 items ● Complete descriptions ● Specifications—Prices ● 11,000 illustrations ● 350 mfrs. ● 8 x 11", 6 lbs.

UNITED CATALOG PUBLISHERS, INC. 110 Lafayette St., New York 13 CIRCLE 516 ON READER-SERVICE CARD FOR MORE INFORMATION

ELECTRONIC DESIGN • November 1955



CIRCLE 517 ON READER-SERVICE CARD FOR MORE INFORMATION







of supply

for special

and standard

transformers



T LINE

The famous Kenyon T Line has long been popular with manufacturers who require the finest transformers at the lowest possible cost.

Just a few T Line features are:

- Universal Mounting for Economy.
- One Style Case for Uniformity.
- Light and Compact for Portability.

 WRITE FOR CATALOG

lard

KENYON
TRANSFORMER CO., INC.
840 Barry Street, New York 59

CIRCLE 518 ON READER-SERVICE CARD FOR MORE INFORMATION

ELECTRONIC DESIGN • November 1955

Standards and Specs

Sherman H. Hubelbank

This department surveys new issues, revisions, and amendments, covering military and industry standards and specifications. Our sources of information include the Armed Services Electro-Standards Agency (ASESA), the cumulative indexes to Military Specifications, Vols. II, IV, American Standards Association (ASA) and other standards societies.

Batteries

ASA C18.1-1954. Specifications for Dry Cells and BATTERIES . . . This spec is a revision of C18.1-1947. It covers for the most part: standard cell sizes and designations, battery dimensions, terminals, test methods and performance requirements. This new spec, the fifth edition of the standard, has been broadened to include the miniaturized cells, such as, the so-called mercury cells, the air-depolarized cells. and the flat cells which have been developed and manufactured in the past few years. Performance requirements and test methods for photoflash type dry cells are also given in this standard. A smaller size battery than the penlight battery is covered in this edition. New intermittent tests and three new hearing-aid battery tests are also included. Certain types of cells have been removed from the lists in the standard because of their infrequent use.

Design

MIL-F-14072 (Sig C), Finishes for Ground Signal Equipment, 25 May 1955... This spec supersedes Army spec No. 72-53. Requirements for finishes necessary to protect ground signal equipment from the effects of climatic and service conditions are covered in this spec. Finishes defined in the spec are applicable to complete equipments and piece parts. The intention of this spec is to guide designers and engineers in the selection of compatible materials and finishes. Specific finish numbers have been assigned for the various acceptable types of finishes. A table has been included in the spec to cross-reference the finish numbers with the equivalent finish of spec 72-53.

Rectifiers

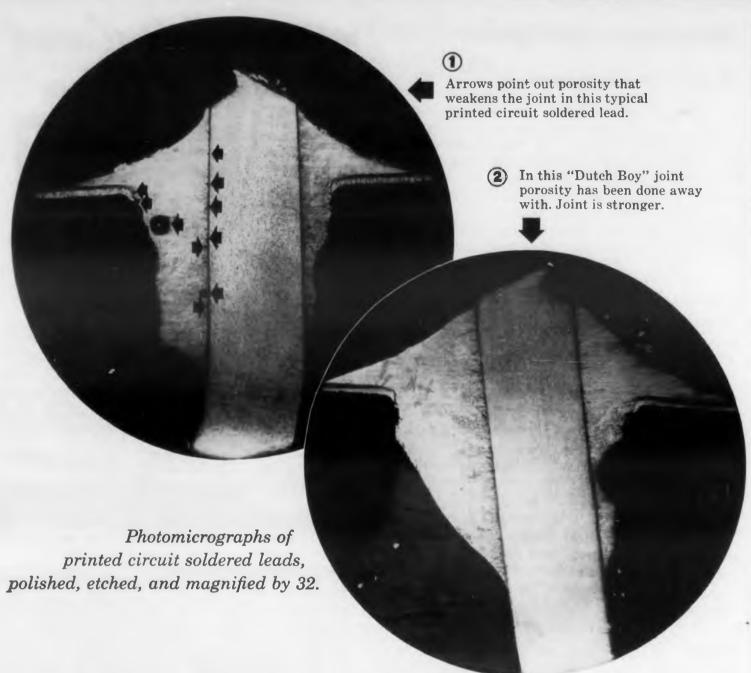
MIL-R-18281 (NAVY), METALLIC RECTIFIERS: SELENIUM, COPPER OXIDE, AND MAGNESIUM-COPPER SULFIDE TYPES, AMENDMENT 1, 18 MAY 1955... Production drawings in accordance with MIL-D-963 were added by this amendment. The description of the performance test was modified. The procedure for requesting authorization of qualification tests was changed.





CIRCLE 520 ON READER-SERVICE CARD FOR MORE INFORMATION

FOR LITERATURE OR CONSULTATION



"Dutch Boy" gets inside story on printed circuit soldering

... develops solders and fluxes that give stronger joints, coat more uniformly. show higher conductivity

"Dutch Boy" researchers keep a close eye on printed circuit

For example, they cross-section soldered leads, polish, and examine the polished sections under the microscope.

Most such joints prove too weak

The photomicrograph above left shows why. Notice this typical joint is honeycombed with porosity. Arrows point to holes.

Now look at the photomicrograph on the right. This joint is strong. Non-porous.

How was joint on the right made stronger?

No great trick. A "Dutch Boy" Solder Specialist simply worked out slight improvements in flux and solder formulae and operating conditions.

Maybe this would help improve your printed circuits.

Company, 111 Broadway, New York 6, N. Y.

"Dutch Boy" solders develop maximum surface tension. They don't form "tear drops" when

coated boards are lifted from the bath...they improve coating uni-

formity. The residual flux is both

non-corrosive and non-conduc-

tive, and can be left on the sol-

for improvement in your printed

circuit soldering, look first to

"Dutch Boy". Write, giving de-

tails if possible, to National Lead

So, if you feel there is room

dered board.

Wire & Cable

MIL-C-3432, ADDENDUM No. 1, CABLE, FLEXIBLE, 30 AND 600 Volts, 2 May 1955 . . . This ten page ad dendum to the spec has added multiconductor cable containing ground wires. An intermediate grade for 300 volts has been added. Many of the tables defining the construction of the cables have been revised. MIL-W-76A, AMENDMENT 1, WIRE AND CABLE, HOOK UP, ELECTRICAL, INSULATED, 5 AUGUST 1955 . . . Th use of soft or drawn copper has been clarified for al sizes and types of wire. The requirements for toler ances of strands in a stranded conductor have been withdrawn. Standardized Group B sampling has been substituted for that procedure shown in Table XVIII The cross-index of types has been revised and give more information concerning the applications of the various types of wire covered by the spec. A cross index to MIL-W-12410(Sig C) has also been added

MIL-D-26715(USAF), DESCRIPTIVE IDENTIFICATION spec DATA TO BE FURNISHED BY GOVERNMENT SUPPLIERS Deer 11 May 1955 . . . This spec covers the requirement eyel for obtaining Air Force stock numbers and detail resi the procedure for preparing item descriptions fo met Air Force items of supply procured through the pro sam visioning methods. Fig. 3 to this spec depicts the B, flow of work and the time factors involved in stocl add number assignments. Briefly 80 to 95 days are in pro volved in obtaining AF stock numbers, plus 30 day mailing time, according to this new spec. The ap Sho pendix to the spec contains special rules applicable MI to the preparing of item descriptions.

MIL-E-17362A (SHIPS), AMENDMENT 2, ELECTRONIC BOA MAINTENANCE PARTS REQUIREMENTS, 3 JUNE 1955... of The definition of maintenance parts has been changed this to incorporate the three types of replacement part eith as subsequently defined. The descriptive data re II quired for the maintenance parts list has been Gra changed. The table that provides the variables fo computing the quantities of spares has been modified

AF BULLETIN No. 114, USE OF IMPROVED ELECTRON Tubes, 20 April 1955 . . . Nine tubes were added t the list of improved electron tube types for use i the design of new equipment. Twelve new tubes wer added to the list of improved electron tubes for use a supply and maintenance replacements or for us as replacements in production and reordered equip ments.

Dynamotors

MIL-D-24A, Dynamotors, 15 August 1955 . . . Al the dynamotors presently included in the spec are no longer for airborne use at altitudes over 10,000 feet The detail data that appeared on individual spec sheets has been included in the body of the spec. Tell dynamotor types are indicated to be inactive for new design.

Resistors

E, 3()

ge ad

fining

s been

day

ded t

ise ii

wer

use a

r 118

equip

ire no

) feet

. Ten

1955

ed.

MIL-R-18546A(SHIPS). RESISTORS, FIXED, WIRE WOUND, POWER TYPE, CHASSIS MOUNTED, 15 JUNE 1955 . . . This spec covers one type of power-type vire-wound, fixed resistors that utilize a metal-mountng surface to dissipate heat. MIL-R-18546(SHIPS) lated 17 March 1955 has been superseded by this Ноок revision.

. The JAN-R-19, Amendment-7, Resistors, Variable Wire-WOUND (LOW OPERATING TEMPERATURE), 18 JULY toler 1955 . . . The list of referenced specs and publications e beer have been revised. The methods of packing and packaging have been simplified by the establishment of VIII immediate use, short time storage, and overseas shipgive ment groups. of the

cross Jacks idded

MIL-J-641A, Jacks, Telephone, 15 August 1955 . . . Jack JJ-037 has been deleted from this issue of the ATION spec. Five new jacks, applicable to Naval use have LIERS been added. Requirements and tests for temperature ment cycling, shock, vibration, salt-spray, and moisture letail resistance have been revised to specify the applicable is formethods and tests of MIL-STD-202. Production e pro sampling tests have been revised to read "groups A, ts th. B, and C acceptance tests". An appendix has been stoel added to cover the procedures for qualification apre in proval and a plan for submission of samples.

e ap Shock Tests

icabl MIL-S-901B(NAVY), AMENDMENT 1, TESTS FOR SHOCKPROOF EQUIPMENT, CLASS HIGH-IMPACT, SHIP-PRONIC BOARD APPLICATION, 1 JUNE 1955 . . . Three grades 55... of shockproof equipment have been established by anged this amendment. Grade I does not permit the use of part either external or internal resilient mountings. Grade a re II permits the use of either or both type of mounting. beel Grade III is without the use of either external or ines for ternal resilient mountings and also with the use of dified only external resilient mountings. The marking requirements have been changed as have the forms required for recording tests at both a commercial OTRO: and a government facility.

Standards Society

The Standards Engineers Society Annual Meeting included discussions on organization of company standards, standardization of electrical equipment, standards in consumer goods, standards and automation, standards in sports, national strength and standardization, and the future of standards. Elected to fellows in the society were R. E. Gay, Director of Cataloging, Standardization and Inspection, Office of the Assistant Secretary of Defense; Dr. W. R. G. Baker, Vice-president and General Manager, Electronics Div., General Electric Co.; H. R. Terhune, Manager of Standards, Federal Telecommunications Laboratories; and Stanley Zwerling, Assistant Chief, Tests and Approvals Div., ASESA.

For your servo circuits

use Brown Amplifiers

Dimensions: 1014" long x 3½" deep x 6½" high over converter

1

Other Brown components for servo circuits



Long-lived, low-noise thoroughly shielded "choppers" for d-c to a-c conversion. SPDT awitching action.
Applicable to voltages as small as 1 x 10-8 For 25, 40, 60, 400 cycles. Prices from \$35.75.

Brown Servo Motors



2-phase reversible motors. High torque. Fully enclosed. Self-lubricating. No-load speeds of 27, 54, 167, 333, and 1650 rpm available. Operate from 115-volts. 60-cycles. Numerous variations in pinion, shaft, leadwires, and materials available for special requirements Prices from \$40.50.

Prices and specifications subject to change without notice

Proved in thousands of Electronik instruments, Brown Amplifiers are now available as separate units for use in servo circuits.

As a basic link in the servo loop, the Brown Amplifier takes a d-c microvolt input signal, converts it to a-c, and amplifies it sufficiently to drive a two-phase balancing motor. The unit is readily adaptable to any number of measuring, balancing, and positioning applications.

Extremely low stray pick-up, excellent stability, optimum sensitivity, and fast response are outstanding design features. Three stages of voltage amplification are followed by the power output-phase discriminator stage, which supplies the required power for a two-phase reversible balancing motor.

Typical applications include: computers, integrators, photometer shutter movement, grid bias adjustment, null positioning, coordinate transformation.

SELECT FROM THESE BASIC MODELS

Gain	Sensitivity (Microvolts)	Nominal Input Impedance (Ohms)
10 ⁶	4.0	400, 2200, 120,000*
4 x 106	1.0	400, 700
12 x 106	0.4	400, 2200, 7000
40 x 106	0.1	2200

*Special for high impedance sources.

Power supply—115 v., 60 cycles (fused power

Output-2 to 18 ma. into 12,000 ohm load.

Sensitivity—Continuously variable screwdriver adjustment. Recessed slot protects setting. Mounting-Operation unaffected by mounting

ment, (c) parallel T feedback, (d) velocity damping, (e) special connecting cables and plugs, (f) without tubes, shields, and converter, (g) for 25 cycles, (h) 220-110 volt

transformers. Order new! Write or phone for immediate quotation. Fast, dependable delivery.

Optional Features—(a) thermocouple burnout

protection, (b) without desensitizing adjust-

Priced as low as \$98.50. (Even more attractive prices on quantity purchases.

MINNEAPOLIS-HONEYWELL REGULATOR Co., Industrial Division, 4591 Wayne Avenue, Philadelphia 44, Pa.



CIRCLE 522 ON READER-SERVICE CARD FOR MORE INFORMATION

ELECTRONIC DESIGN • November 1955

Now...HIGH CONDUCTANCE

GERMANIUM DIODES



by HUGHES

A series of new High Forward Conductance types has been added to the comprehensive line of Hughes subminiature germanium point-contact diodes. The sturdy internal construction of these point-contact devices *ensures* electrical and mechanical stability—even under severe operating conditions.

With the addition of this new series, Hughes now offers an even greater selection of RETMA, JAN, and Special diode types, embracing the complete range of germanium diode specifications. This means that you can be sure of obtaining the particular Hughes diode best suited to meet the specific requirements of your circuit. That's because you can choose from among varying combinations of such electrical characteristics as: High Conductance . . . High Back Resistance . . . Quick Recovery . . . High Temperature Operation.

Listed here are a few of the more popular Hughes diode types, arranged according to forward and reverse characteristics. More than 150 additional special types are available.

At Hughes, intensive research is devoted to the continuing development of existing products. This effort progressively provides you with the finest semiconductor devices available. It is one reason why Hughes diodes are first of all... for RELIABILITY. It's one more reason why you should come to Hughes for your diode requirements!

WORKING INVERSE VOLTAGE		FORWARD CURRENT at +1V (Milliamperes)							
		3-5	5	10	20	50	100	150	200
30	200µA @ - 20V						HD 2152		
40	10µA @ - 10V	1N128*							
60	50µA @ — 50V 100µA @ — 50V 500µA @ — 50V 850µA @ — 50V		1N116 1N90 1N126*	1N117 1N95	1N118 1N96	HI) 2167 HI) 2166 HI) 2155	HD 2178 HD 2174 HD 2162		HD 216 HD 217 HD 217
80	$\begin{array}{cccccccccccccccccccccccccccccccccccc$	1N67A 1N89	1N191** 1N192** 1N198*	1N99 1N97	1N100 1N98	HD 2151 HD 2168	HD 2150 HD 2163		HD 215 HD 215
100	$\begin{array}{cccccccccccccccccccccccccccccccccccc$	1N68A 1N127* HD 2051				HD 2170	HD 2165	HD 2154	HI) \$16
150	500μA @ - 150V		1N55B						

**Computer Types. Special recovery tests. 1N191 and 1N192 tested for back current at 55°C.

New High Conductance types listed in red.

Like all Hughes diodes, High Forward Conductance types are packaged in the famous one-piece. Jusion-sealed glass envelope, impervious to moisture and to external contamination. Maximum dimensions, glass envelope:
Length: 0.265 Inch. Diameter: 0.105 inch.

HUGHES

SEMICONDUCTOR DIVISION

Aircraft Company, Culver City, California

New York Chicago
Los Angeles

CIRCLE 523 ON READER-SERVICE CARD FOR MORE INFORMATION

Fuses

MIL-F-18899 (DOCKS), FUSES, PLUG, TIME DELAY ELEMENT TYPE, 0-39 AMPERES, 125 VOLTS, 16 JUNE 1955 . . . Nonrenewable, threaded plug type fuses with time delay elements rated between 0 and 30 amps at 125v are covered by this spec. These fuses have been divided into two classes. Class 1 covers plug type fuses threaded for medium screw base sockets. Class 2 covers special size plug screws requiring an adapter to fit the medium screw base sockets.

Terminals

MIL-E-1636B (SHIPS), PRESSURE GRIP ELECTRICAL CLAMPS AND LUG TERMINALS, AMENDMENT 1, 23 MAY 1955... This amendment added a new type of lug terminal and corrected some typographical errors of the original spec.

Electron Tube Bases

RETMA STANDARD ET-106-C, NEMA PUBLICATION No. 503-C, RETMA-NEMA STANDARDS FOR ELECTRON TUBE BASES, JUNE 1955 . . . This standard was adopted and issued jointly by RETMA and NEMA and was formulated by the Joint Electron Tube Engineering Council. The standard consists of three sections. The first section defines standard alignment gauges for base terminal spacings and standard ring gauges for base diameters. The second section shows typical drawings of typical accessory weights for base pin alignment gauges. The third section has drawings for standard base alignment gauges. Copies of this standard may be obtained from either RETMA or NEMA.

Relays

MIL-R-5757C, Relays, Armature (for Electronic and Communication Equipment) 27 July 1955... Qualification tests now require the submission of one additional specimen as a replacement for the allowable failure in test group one. Sealed relays no longer have material requirements for the materials inside the relay. A new shock test in accordance with method 202 of MIL-STD-202 has been added, in addition to a tumbling test. A list of drawings for the equipment necessary to perform the tumbling test has been included. The life test is now specified to be performed at the maximum temperature of the applicable range. Drawings of the various relays are included as figures and incorporated in the basic spec.

Specifications listed on these pages are for information only and government contractors should be guided by their contracts. Copies of military specs should be obtained from sources recommended by procuring officers. ASESA bulletins may be obtained from Fort Monmouth, N. J. ASA standards may be obtained from American Standards Agency, 70 E. 45th St., New York 17, N. Y., unless otherwise noted.

When a component needs to be tested: or replaced: or repaired it takes less time if it's mounted on slides: One second to one second to close. We have a folder that will give you anided of the scope of Grant Industrial Slides, which we'd like to send you. Write to Grant Pulley and Hardware Corporation 1 31-73 Whitestone Parkway, Flushing, N.Y.

Y

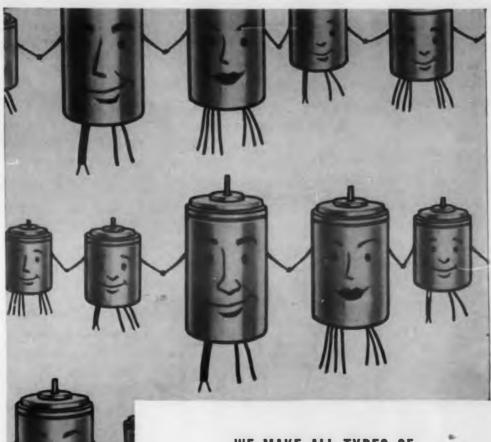
0

s.

Advertising Index

	ndex
Advertiser	Page
cheson Colloids Co.	
cme Electric Corp.	
dvance Electric and Relay Co.	
dvance Electronics, Inc.	
erovox Corp	
ircraft Radio Corp.	
Iden Products Co.	
llen-Bradley Co.	,
llied Radio Corp.	
llison Laboratories	
llen Manufacturing Co	
Ipha Metals, Inc.	
Ipha Wire Corp.	
merican Electronics, Inc.	
merican Lava Corp	
mperite Co	
rnold Engineering Co., The	
ssembly Products, Inc.	
stron Corp.	
utomatic Electric Co	12
arry Corp.	
ead Chain Manufacturing Co.	
endix Aviation Corp., Eclipse Pioneer endix-Pacific	
erkeley Div. of Beckman Instruments	
eryllium Corp., The	
iddle, James G. Co.	
rtcher Corp.	15
liley Electric Co.	
omac Laboratories, Inc.	
rush Electronics Co.	
urndy Engineering Co	
aledonia Electronics	!!
ambridge Thermionic Corp.	14
annon Electric Co	
anoga Corp.	
Carter Motor Co. Centralab, Div. of Globe Union	
Chatham Electronics Corp	
Chicago Standard Transformer	
Clarostat Manufacturing Co., Inc.	
Clifton Precision Products Co Columbia Wire & Supply Co	
	14
Commercial Plastics Co.	
Computer-Measurements Corp.	
Continental Diamond Fibre	
Continental Carbon, Inc.	
Continental Electric Co	
Corning Glass Works	
Coto-Coil Co.	
Curtis Development & Manufacturing	Co
Curtiss-Wright Corp	
Page Television, Div. of Thompson Pro	
Paven Co., The	
JeJur Amsco Corp.	
low Corning Corp.	
Pressen-Barnes Corp.	
JuMont, Allen B. Laboratories	
DuMont Airplane & Marine Instrumen	ts :
PuPont, E. I., de Nemours & Co.	
DuPont, E. I., de Nemours & Co., Plas Durant Manufacturing Co.	stics Div.
S. C. Corp.	
lastic Stop Nut Corp.	
dectrical Industries	
ectrical Testing Laboratories, Inc.	
lectro-Instruments	
lectro-Motive Manufacturing Co	
electrons, Inc.	
merson & Cuming, Inc.	
ingineered Precision Casting Co.	
ssex Wire Corp., Cords Ltd. Div.	
ssex Wire Corp., R.B.M. Div.	
Fafnir Bearing Co	Potentiometer Div I

CIRCLE 555 ON READER-SERVICE CARD



WE MAKE ALL TYPES OF SYNCHROS and more than anyone else!

What's your pleasure in synchros? High temperature? High frequency? Linear? Corrosion-resistant? Whatever your needs, we either already

have a type to fit them ... or can build a special type for you.

Fine precision synchros have been one of our specialities for over twenty years ... with more E-P synchros in use today than any other make.

make.

Write, wire or call us for information on standard and special types . . . prices . . . and deliveries. ECLIPSE-PIONEER DIVISION, BENDIX AVIATION CORPORATION, TETERBORO, N. J.



West Coast Office: 117 E. Providencia, Burbonk, Calif. • Export Salest Bendix International Division, 205 E. 42nd St., New York 17, N.Y.



CIRCLE 556 ON READER-SERVICE CARD FOR MORE INFORMATION



Truly a wonderful portrait of a long-lasting, beneficial association. The versatile seal around each pin in Hermetic HS 2 and HS 6 Connectors is of Vac-Tite, glass-to-metal construction. It assures superior, leak-proof performance.

By hermetically sealing the A-N Connector pins, Hermetic can offer as the solution to difficult instrumentation problems, these vitally important characteristics:

- Vacuum tightness (mass spectrometer proven)
- Arc-resistance of glass High-temperature operation
- Corrosion resistance
- 100% moisture and pressure resistance
- Shock and vibration proof
- Equivalent to MIL-C-5015

Yes, it's truly a wonderful portrait...a remarkable A-N Connector.

If your needs, however, require specially designed units with particular plating requirements, varied flange styles and extra-high pressure resistance, you will be pleased to learn of their availability. Why not request drawings, engineering data and your copy of "Encyclopedia Hermetica" for the complete story.


Hermetic Seal Products Company

39 South 6th Street, Newark 7, New Jersey California Associate: Glass-Solder Engineering, Pasadena

FOREMOST IN MINIATURIZATION

CIRCLE 557 ON READER-SERVICE CARD FOR MORE INFORMATION











Federal Telephone & Radio Corp. 86 Fenwal, Inc. 119
Fluke, John Engineering Co. 128 Fluke, John Engineering Co. 128
Ford Instrument Co., Div. of Sperry Corp. 88
Formica Co. 61
Freed Transformer Co. 2
Gr.M. Laboratories Inc. Freed Transformer Co. 2
G-M Laboratories, Inc. 122
G-V Controls, Inc. 144
General Cement Manufacturing Co. 122
General Electric Co., Apparatus Sales 77
General Electric Co., Capacitors Div. 29
General Electric Co., Components Div. 32
General Electric Co., Electronics Div. 157
General Electric Co., Transformers 97
General Electric Co., Apparatus Sales 55
General Electric Co., Relay Div. 93
General Dry Batteries, Inc. 36
General Radio Co. 124
General Tire & Rubber Co. 143
Genisco, Inc. 81 Genisco, Inc.
Giannini, G. M. & Co.
Good-All Electric Manufacturing Co.
Grant Pulley & Hardware
Gries Reproducer Corp.
Griese Header Co. Gries Reproducer Corp.

Grieve-Hendry Co., Inc.

Gurley, W. & L. E.

Hart Manufacturing Co.

Haydon Co., A. W.,

Helipot Corp., Div. of Beckman Instruments

Heminway & Bartlett Manufacturing Co.

Haydon Co.

Heminway & Bartlett Manufacturing Co.

Heminway & Bartlett Manufacturing Co.

Hermetic Seal Products Co.

Hermetic Seal Products Co.

Histor Electrical Instrument Co.

103 Hickok Electrical Instrument Co. Ilsco Corp. 147
Indiana Steel Products 142 Indiana Steel Products
Infra Electronic Corp.
Instrument Specialties
International Instruments
International Nickel Co., Inc.
International Resistance Co.
International International Resistance International Resi Laboratory for Electronics

Lambda Electronics Corp.

Lavoie Laboratories

Leach & Garner

Lerco, Div. of Lynn-Deatrick

Librascope, Inc.

133

Lindaren, Erik A. & Associates

133

Littalfuse Inc.

131 Littelfuse, Inc.
Lockheed Aircraft Corp., Missile Systems Div.
Loral Electronics Corp.
Lord Manufacturing Co. Machlett Laboratories Magnetics, Inc. 92
Makepeace, D. E. Co. 165
Malco Tool & Manufacturing Co. 132
Mansol Ceramics 150
Marconi Instrument Co. 150
Matron Instrument Co. 152 Microdot Div., Felts Corp. 107
Micro Switch, Div. of Minneapolis Honeywell 51
Microtran Co. 102
Microwave Associates, Inc. 118 Midland Manufacturing Co.
Miniature Precision Bearings, Inc.
Minneapolis-Honeywell Regulator Co.
Model Engineering & Manufacturing Co., Tru-Ohm Div. Moloney Électric Co.
Motordyne, Inc.
Motoresearch Co. **ELECTRONIC DESIGN** • November 1955

latio latio

Jaz-C

Vord

Dreg acifi

'arki

Parki Phao Pheli Phile Potte Prec Prec

Rad

Rap Ray Ray Ray Res

Ric

San

IRK Manufacturing & Engineering Co. 145	Advertiser			ge
Jational Lead Co. 166 Jaw Harmer Engraving Machine Co. 118 Jaw Harmer Engraving Machine Co. 124 Jaw Jersey Electronics Corp. 57 Vorden Ketzy Manufacturing Co. 14 Dragon Electronic Manufacturing Co. 26 Dragon Electronic Manufacturing Co. 63 Jacific Laboratories 41 Panoramic Radio Products, Inc. 104 Par-Matal Products Corp. 135 Parkin-Elmer Corp. Vernistat Div. 89 Parkin Engineering Corp. 7 Pheastron Co. 149 Phelpis Dodge Copper Products 77, 73 Philice Corp. 17 Potter Instrument Co. 3 Precition Scientific 125 Pyramid Electric Co. 76 Radio Corp. of America 172 Radio Corp. of America 172 Radio Gores 163 Radio Materials Corp. 193 Radio Materials Corp. 193 Raymond Rosen Engineering Products 133 Raythoon Manufacturing Co. 12, 13 Raythoon Manufacturing Co. 12, 13 Raythoon Manufacturing Co. 12, 13 Revere Copp. of America 85 Revere Corp. of America 85 Sandia Corp. of America	IRK Manufacturing & Engineering Co			
Jaw Hermes Engraving Machine Co. 124 New Jersey Electronics Corp. 57 Norden Ketay Manufacturing Co. 14 Dragon Electronic Manufacturing Co. 26 Ostar, John Manufacturing Co. 63 Pacific Laboratories 41 Panoramic Radio Products, Inc. 104 Par-Metal Products Corp. 35 Parkin-Elmer Corp. Yernistat Div. 89 Parkin Engineering Corp. 7 Phelps Dodge Copper Products 72, 73 Philoc Corp. 17 Potter Instrument Co. 3 Precision Scientific 125 Premise Corp. 17 Potter Instrument Co. 3 Presision Scientific 125 Premise Corp. 17 Presision Scientific 125 Premise Corp. 17 Radio Corp. of America 172 Radio Corp. of America 172 Radio Corp. of America 173 Radio Meterials Corp. 49 Raytheon Manufacturing Co. Equipment Merteting Div. 49 Raytheon Manufacturing Co. Equipment Merteting Div. 49 Raytheon Manufacturing Co. Equipment Merteting Div. 49 Revere Corp. of America 85 Revere Corp. of America 80 Sandia Corp. 14 Sandiar Associates, Inc. 112 Sandiar Associates, Inc. 12 Sandiar Corp. 14 Sandiar Corp. 15 Severe Corp. of America 15 Sandiar Corp. 16 Severe Corp. of America 15 Sandiar Corp. 16 Severe Corp. of America 15 Sandiar Corp. 16 Severe Corp. of America 15 Shasp, Div. of Beckman Instruments 13 Shell Chemical Corp. 15 Sorenson & Co. 10 Specific Products 16 Specific Products 17 Sorenson & Co. 10 Specific Products 17 Sorenson & Co. 17 Stupakoff Ceramic & Manufacturing Co. 17 Stupakoff Ceramic & Manufacturing Co. 19 Stupakoff Ceramic & Ma	Jational Lead Co			
Jawy Jersey Electronics Corp. 57	laz-Dar Co			
Jorden Ketay Manufacturing Co. 14	Jew Jersey Electronics Corp.			
Oster, John Menufacturing Co. 63 Pacific Laboratories 41 Pacific Laboratories 41 Parnoramic Radio Products, Inc. 04 Par-Metal Products Corp. 35 Perkin Engineering Corp. 7 Phesostron Co. 49 Phesostron Co. 49 Phelps Dodge Copper Products 72, 73 Philic Corp. 17 Potter Instrument Co. 3 Precision Inc. 9 Precision Scientific 125 Pyramid Electric Co. 76 Radio Corp. of America 172 Radio Corp. of America 172 Radio Corp. of America 172 Radio Corp. of America 173 Radio Corp. of America 173 Radio Materials Corp. 69 Radio Materials Corp. 69 Raytheon Manufacturing Co. 124 Raytheon Manufacturing Co. 124 Raytheon Manufacturing Co. 124 Revere Corp. of Or Precision Paper Tube 164 Revere Corp. of America 85 Re	Norden Ketay Manufacturing Co			
Pacific Laboratories				
Panoramic Radio Products, Inc. 104				
Parkin Elmer Corp., Vernistat Div. 89 Prelia Engineering Corp. 149 Phelpa Dodge Copper Products 72, 73 Philoc Oct 179 Potter Instrument Co. 3 Precision Inc. 96 Precision Inc. 96 Radio Corp. of America 172 Radio Corp. of America 172 Radio Corp. of America 173 Radio Materials Corp. 69 Radio Materials Corp. 69 Radio Materials Corp. 69 Raytheon Manufacturing Co. 121 Resinite Corp. of Precision Paper Tube 164 Resever Corp. of Precision Paper Tube 164 Resever Corp. of Precision Paper Tube 164 Resever Corp. of America 85 Revere Corp. of America 80 Revere Corp. of America	Panoramic Radio Products, Inc.			
Perkin Engineering Corp. Phaostron Co. 149 Phalps Dodge Copper Products 72, 73 Philoc Corp. Philoc Corp. 17 Protrer Instrument Co. 3 Precision, Inc. 96 Precision Scientific 125 Pyramid Electric Co. Radio Corp. of America Radio Corp. of America, Employment Div. 137 Radio Corp. of America, Employment Div. 137 Radio Corp. of America, Employment Div. 137 Radio Materials Corp. 69 RapiDesign, Inc. 123 Raymond Rosen Engineering Products Raymond Rosen Engineering Products Raymond Manufacturing Co. 121 Resinite Corp., Div. of Precision Paper Tube 164 Reeves Instrument Corp. 17 Ravere Corp. of America 185 Revere Corp. of America 185 Revere Corp. of America 185 Revere Corp. of America 185 Reseres Instrument Corp. 195 Scovill Manufacturing Co. 195 Scovill Manufacturing Co. 195 Scovill Manufacturing Co. 195 Sealectro Corp. 195 Scovill Manufacturing Co. 196 Sealectro Corp. 197 Scovill Manufacturing Co. 197 Scovill Manufacturing Co. 197 Scovill Manufacturing Co. 197 Sorenson & Co. 198 Shall Chemical Corp. 198 Simmons Fastener Corp. 198 Simmons Fastener Corp. 198 Siper Carbon Co. 197 Spergue Carbon Co. 197 Standard Pressed Steel Co. 198 Standard Pressed Steel Co. 199 Standard Pressed Steel Co. 190 Standard Pressed Steel Co. 191 Standard Pressed Steel Co. 190 Standard Pressed Steel Co. 191 Standard Pressed Steel Co. 190 Standard Pressed Steel Co. 190 Standard	Var-Metal Products Corp		4.00	
Phelipo Dodge Copper Products 72, 73 Prolitor Instrument Co. 3 Precision, Inc. 96 Pyramid Electric Co. 76 Radio Corp. of America 172 Radio Corp. of America 172 Radio Corp. of America 172 Radio Materials Corp. 69 RapiDesign, Inc. 163 Radio Materials Corp. 69 RapiDesign, Inc. 123 Raymond Rosen Engineering Products 133 Raytheon Manufacturing Co. Equipment Marketing Div. 49 Raytheon Manufacturing Co. Equipment Marketing Div. 49 Rayeves Instrument Corp. 12, 13 Resinite Corp. Div. of Precision Paper Tube 164 Reeves Instrument Corp. 59 Revere Corp. of America 85 Revere Corp. of America 85 Revere Corp. of America 85 Revere Corp. of America 80, 135 Sandia Corp. 95 Scovill Manufacturing Co. 145 Sandia Corp. 95 Sevico Corp. 15 Sandia Corp. 95 Sevico Corp. of America 158 Shasta, Div. of Bectman Instruments 136 Specific Products 93 Specarion & Co. 100 Spacific Products 93 Specarion & Co. 100 Spacific Products 93 Specarion & Co. 120 Standard Pressed Steel Co. 118 Standard Pressed Steel Co. 129 Standard Pressed Steel Co. 120 Standard Pressed Steel Co. 120	Perkin Engineering Corp.			
Philico Corp. Potter Instrument Co. 3 Precision, Inc. 96 Precision, Inc. 97 Radio Corp. of America Radio Corp. of America, Employment Div. 137 Radio Corps. 137 Radio Corps. 138 Radio Materials Corp. 139 Radio Materials Corp. 140 Rayleon Manufacturing Co. 141 Rayleon Manufacturing Co. 141 Resinite Corp., Div. of Precision Paper Tube 140 Reseves Instrument Corp. 151 Revere Corp. of America 152 Revere Corp. of America 152 Revere Corp. of America 153 Revere Copper & Brass, Inc. 112 Richardson Co. 154 Sanders Associates, Inc. 155 Sandia Corp. 155 Servoill Manufacturing Co. 155 Selectro Corp. 157 Servo Corp. of America 155 Shakeproof Div. of Illinois Tool Works 128 Shaksta, Div. of Beckman Instruments 136 Shell Chemical Corp. 150 Solar Manufacturing Co. 157 Solar Manufacturing Co. 158 Solar Manufacturing Co. 157 Solar Manufacturing Co. 158 Solar Manufacturing Co. 158 Solar Manufacturing Co. 158 Solar Manufacturing Co. 158 Stackpole Carbon Co. 158 Standard Pressed Steel Co. 159 Standard Pressed Steel Co. 159 Standard Pressed Steel Co. 159 Standard Pressed Steel Co. 150 Standard Pressed Steel Co. 151 Standard Pressed Steel Co. 151 Standard Pressed Steel Co. 152 Standard Pressed Steel Co. 154 Standard Pressed Steel Co. 155 Standard Pressed Steel Co. 155 Standard Pressed Steel Co. 156 Standard Pressed Steel Co. 157 Standard Pressed Steel Co. 158 Standard Pressed Steel Co. 159 Standard Pressed Steel Co. 150 Standard Pressed Steel Co. 151 Standard Pressed Steel Co. 152 Standard Pressed Steel Co. 154 Standard Pressed Steel Co. 155 Standard Pressed Steel Co. 156 Standard	Phaostron Co			
Potter Instrument Co. 3 96	Phileo Corp.		. / 2	
Precision Scientific 125	Potter Instrument Co			_
Pyramid Electric Co. 7.6 Radio Corp. of America 172 Radio Corp. of America 172 Radio Corp. of America 173 Radio Corp. 163 Radio Corp. 163 Radio Materials Corp. 69 RapiDesign, Inc. 123 Raymond Rosen Engineering Products 133 Raymond Rosen Engineering Products 133 Raytheon Manufacturing Co. 12 13 Raytheon Manufacturing Co. 12 13 Resinite Corp., Div. of Precision Paper Tube 164 Reavers Instrument Corp. 164 Reavers Instrument Corp. 185 Revere Corp. of America 185 Revere Corp. of America 180 Revere Corp. of America 180 Sanders Associates, Inc. 12 Sandia Corp. 180 Servo Corp. 139 Servo Corp. 139 Servo Corp. 139 Servo Corp. 180 Shabaproof Div. of Illinois Tool Works 128 Speer Carbon Co. 170 Specific Products 130 Standard Pressed Steel Co. 132 Standard Pressed Steel Co. 132 Standard Pressed Steel Co. 134 Standard Pressed Steel Co. 134 Standard Pressed Steel Co. 130 Standard Pressed Steel C				
Radio Corp. of America, Employment Div. Radio Corps				
Radio Gores Radio Materials Corp. Radio Materials Corp. RapiDesign, Inc. 123 Raymond Rosen Engineering Products Raymond Rosen Engineering Products Raymond Manufacturing Co. Reyner Manufacturing Co. Resinite Corp., Div. of Precision Paper Tube 164 Reeves Instrument Corp. Sore Reeves Corp. of America Revere Corp. of America Revere Corp. of America Revere Corp. of America Sandia Corp. Soroill Manufacturing Co. Sealectro Corp. Sealectro Corp. Servo Corp. of America Shabarproof Div. of Illinois Tool Works 128 Shastap Div. of Beckman Instruments 136 Shell Chemical Corp. 82 Simmons Fastener Corp. Solar Manufacturing Co. 117 Sorenson & Co. 100 Spregiff Products 93 Speer Carbon Co. 94 Standard Pressed Steel Co. 95 Stavenis-Arnold, Inc. 122 Stoddart Aircraft Radio 99 Stylvania Electric Products, Inc. 124 Superior Tube Co. 91 Superior Carbon Products, Inc. 125 Sylvania Electric Products, Electronic Div. 95 Sylvania Electric Products, Inc. 126 Superior Carbon Products, Inc. 127 Superior Carbon Products, Inc. 128 Sylvania Electric Products, Inc. 129 Sylvania Electric Products, Inc. 120 Superior Carbon Products, Inc. 120 Superior Carbon Products, Inc. 120 Superior Carbon Products, Inc. 121 Sylvania Electric Products, Inc. 126 Sylvania Electric Products, Inc. 127 Sylvania Electric Products, Inc. 128 Sylvania Electric Products, Inc. 129 Sylvania Electric Products, Inc. 120 Superior Sakiner, Inc. 120 Superior Catabon Products, Inc. 121 Superior Sakiner, Inc. 122 Superior Carbon Products, Inc. 125 Sylvania Electric Products, Inc. 126 Sylvania Electric Products, Inc. 127 Sylvania Electric Products, Inc. 128 Sylvania Electric Products, Inc. 129 Sylvania Electric Products, Inc. 120 Superior Sakiner, Inc. 120 Sylvania Electric Products, Inc. 121 Sylvania Electric Products, Inc. 126 Sylvania Electric Products, Inc. 127 Sylvania Electric Products, Inc. 128 Sylvania Electric Products, Inc				
Radio Materials Corp. 69 RapiDesign, Inc. 123 Raymond Rosen Engineering Products 133 Raytheon Manufacturing Co. Equipment Marketing Div. 49 Raytheon Manufacturing Co. 12, 13 Resinite Corp., Div. of Precision Paper Tube 164 Reeves Instrument Corp. 59 Revere Corp. of America 85 Revere Corp. of America 81 Reichardson Co., The 129 Sanders Associates, Inc. 80, 135 Sandia Corp. 95 Scovill Manufacturing Co. 145 Sealectro Corp. 139 Servo Corp. of America 155 Shabeproof Div. of Illinois Tool Works 128 Shasta, Div. of Beckman Instruments 136 Shell Chemical Corp. 82 Simmons Fastener Corp. 115 Solar Manufacturing Co. 117 Sorenson & Co. 100 Specific Products 93 Speec Garbon Co. 102 Sprague Electric Co. 25 Stackpole Carbon Co. 129 Standard Pressed Steel Co. 129 Standard Pressed Steel Co. 129 Standard Pressed Steel Co. 129 Star Stainless Screw Co. 94 Star Stainless Screw Co. 94 Stupakoff Ceramic & Manufacturing Co. 129 Sylvania Electric Products, Inc. 120 Sylvania Electric Products, Parts Div. 19 Sylvania Electric Co. 120 Tubular Rivet & Stud Co. 111 Tubular Rivet & Stud Co. 112 Tubular Rivet & Stud				
Raymond Rosen Engineering Products Raytheon Manufacturing Co., Equipment Marketing Div. 49 Raytheon Manufacturing Co. December 104 Resinite Corp., Div. of Precision Paper Tube 164 Reeves Instrument Corp. 59 Revere Corp. of America 85 Revere Corp. of America 85 Revere Copper & Brass, Inc. 112 Sanders Associates, Inc. 80, 135 Sandia Corp. 95 Scovill Manufacturing Co. 145 Saelectro Corp. 139 Servo Corp. of America 155 Shakeproof Div. of Illinois Tool Works 128 Shasta, Div. of Beckman Instruments 136 Shell Chemical Corp. 82 Simmons Fastener Corp. 115 Solar Manufacturing Co. 117 Sorenson & Co. 100 Specific Products 93 Speer Carbon Co. 25 Stackpole Carbon Co. 102 Standard Pressed Steel Co. 129 Standard Pressed Steel Co. 129 Standard Pressed Steel Co. 129 Star Stainless Screw Co. 94 Staylania Electric Products, Inc. 120 Superior Carbon Products, Inc. 121 Superior Tube Co. 119 Staylania Electric Products, Electronic Div. 153 Sylvania Electric Products, Farts Div. 19 Sylvania Electric Products, Farts Div. 19 Sylvania Electric Products, Func. 155 Inchintrol Engineering Co. 117 Inchintrol Engineeri	Radio Materials Corp			
Raytheon Manufacturing Co. Equipment Marketing Div. 49 Raytheon Manufacturing Co. 12, 13 Resinite Corp., Div. of Precision Paper Tube 164 Reeves Instrument Corp. 59 Revere Corp. of America 85 Revere Copper & Brass, Inc. 112 Richardson Co., The 129 Sanders Associates, Inc. 80, 135 Sandia Corp. 95 Scovill Manufacturing Co. 145 Sealectro Corp. 139 Servo Corp. of America 155 Shakeproof Div. of Illinois Tool Works 128 Shasta, Div. of Beckman Instruments 136 Shell Chemical Corp. 82 Simmons Fastener Corp. 115 Soranson & Co. 100 Spregue Electric Co. 25 Specific Products 93 Speer Carbon Co. 79 Staeddler, J. S., Inc. 109 Standard Pressed Steel Co. 129 Star Stainless Screw Co. 94 Staypariar Pressed Steel Co. 129 Star Stainless Screw Co. 192 Staypariar Libertic Products, Inc. 122 Superior Tube Co. 117 Superior Tube Co. 119 Superior Carbon Products, Inc. 124 Superior Tube Co. 119 Staylania Electric Products, Electronic Div. 159 Sylvania Electric Products, Tungsten & Chemical Div. 159 Sylvania Electric Products, Tungsten & Chemical Div. 159 Tech Laboratories, Inc. 164 Tung-Sol Electric Corp. 191 Tubular Rivet & Stud Co. 111 Tung-Sol Electric Corp. 191 Tubular Rivet & Stud Co. 111 Tung-Sol Electric Corp. 191 Tubular Rivet & Stud Co. 111 Tung-Sol Electric Co. 122 Ward Leonard Electric Corp. 191 Tubular Rivet & Stud Co. 111 Tung-Sol Electric Co. 122 Ward Leonard Electric Co. 124 U. S. Radium Corp. 155 Ward Leonard Electric Co. 125 Ward Leonard Electric Co. 126 Wastornel Instrument Co. 155 Ward Leonard Electric Co. 194 Westinghouse Electric Corp. 196 Weston Electrical Manufacturing Corp. 197 Westinghouse Electric Corp. 1				
Resinite Corp., Div. of Precision Paper Tube Reeves Instrument Corp. Servere Corp. of America Revere Copper & Brass, Inc. Revere Copper & Brass, Inc. Richardson Co., The 129 Sanders Associates, Inc. Sandia Corp. Scovill Manufacturing Co. Sandia Corp. Servo Corp. of America Selectro Corp. Servo Corp. of America Shelteroof Div. of Illinois Tool Works Specific Products Specific Products Specific Products Specific Products Specific Products Specific Products Stackpole Carbon Co. Standard Pressed Steel Co. Star Stainless Screw Co. Star Stainless Screw Co. Stavens-Arnold, Inc. Stoddart Aircraft Radio Superior Carbon Products, Inc. Superior Tube Co. Superior Tube Co. Superior Tube Co. Superior Tube Co. Sylvania Electric Products, Electronic Div. Sylvania Electric Products, Electronic Div. Sylvania Electric Products, Inc. Sylvania Electric Co. Sylvania Electric Co. Sylvania Electric Co. Sylvania Electric Co. Sylvania Elec	Raytheon Manufacturing Co., Equipment Marketing D	iv.		49
Revere Corp. of America 85 Revere Corp. of America 85 Revere Copper & Brass, Inc. 112 Richardson Co., The 129 Sanders Associates, Inc. 80, 135 Sandia Corp. 95 Scovill Manufacturing Co. 145 Sealectro Corp. 139 Servo Corp. of America 155 Shakeproof Div. of Illinois Tool Works 128 Shasta, Div. of Beckman Instruments 136 Shell Chemical Corp. 82 Simmons Fastener Corp. 115 Solar Manufacturing Co. 117 Sorenson & Co. 100 Specific Products 93 Speer Carbon Co. 102 Specific Products 93 Staedtler, J. S., Inc. 109 Standard Pressed Steel Co. 129 Stardard Pressed Steel Co. 129 Star Stainless Screw Co. 94 Stevens-Arnold, Inc. 122 Stoddart Aircraft Radio 97 Stupekoff Ceramic & Manufacturing Co. 120 Superior Tube Co. 129 Sylvania Electric Products, Inc. 122 Superior Tube Co. 119 Sylvania Electric Products, Parts Div. 15 Sylvania Electric Products, Tungsten & Chemical Div. 15 Tech Laboratories, Inc. 100 Technitrol Engineering Co. 117 Tung-Sol Electric Co. 117	Raytheon Manufacturing Co.		12	
Revere Corp. of America Revere Copper & Brass, Inc. Richardson Co., The				
Richardson Co., The 129 Sanders Associates, Inc. 80, 135 Sandia Corp. 95 Scovill Manufacturing Co. 145 Sealectro Corp. 139 Servo Corp. 64 Merica 155 Shakeproof Div. of Illinois Tool Works 128 Shasta, Div. of Beckman Instruments 136 Shell Chemical Corp. 82 Simmons Fastener Corp. 115 Solar Manufacturing Co. 117 Sorenson & Co. 100 Specific Products 93 Speer Carbon Co. 102 Spregue Electric Co. 25 Stackpole Carbon Co. 109 Standard Pressed Steel Co. 118 Standard Pressed Steel Co. 129 Star Stainless Screw Co. 94 Stevens-Arnold, Inc. 122 Stoddart Aircraft Radio 99 Stuperior Carbon Products, Inc. 124 Superior Tube Co. 127 Sylvania Electric Products, Electronic Div. 139 Sylvania Electric Products, Tungsten & Chemical Div. 159 Tech Laboratories, Inc. 167 Technitrol Engineering Co. 137 Technitrol Engineering Co. 137 Technolis Laboratory, Inc. 154 Thomas & Skinner, Inc. 167 Tung-Sol Electric Co. 144 U. S. Components, Inc. 167 Tung-Sol Electric Co. 167 Ward Leonard Electric Corp. 167 W	Revere Corp. of America			
Sandie Corp. 95 Scovill Manufacturing Co. 145 Sealectro Corp. 139 Servo Corp. 6 America 155 Shakeproof Div. of Illinois Tool Works 128 Shasta, Div. of Beckman Instruments 136 Shell Chemical Corp. 82 Simmons Fastener Corp. 115 Solar Manufacturing Co. 117 Sorenson & Co. 100 Specific Products 93 Speer Carbon Co. 25 Stackpole Carbon Co. 77 Standard Pressed Steel Co. 129 Standard Pressed Steel Co. 129 Star Stainless Screw Co. 94 Stevens-Arnold, Inc. 122 Stoddart Aircraft Radio 97 Stylvania Electric Products, Inc. 124 Superior Carbon Products, Inc. 125 Sylvania Electric Products, Parts Div. 19 Sylvania Electric Products, Tungsten & Chemical Div. 155 Iechnitrol Engineering Co. 130 Iettronix, Inc. 160 Iransitron Electroic Corp. 99 Iransitron Electric Co. 99 Ivictoreen Instrument Co. 122 U. S. Engineering Co. 122 U. S. Radium Corp. 155 Ward Leonard Electric Co. 124 Waterman Products Co. 99 Victoreen Instrument Co. 125 Waterman Products Corp. 99 Ivictoreen Instrument Co. 126 Waterman Products Co. 99 Westenser Co. 119 Westinghouse Electric Corp. 99 Weston Electrical Instrument Corp. 99 Wincheaver Corp. 99 Wincheaver Electronics, Inc. 165 Wincheaver Corp. 99 Wincheaver Electronics, Inc. 165 Wincheav				
Sandia Corp. Scovill Manufacturing Co. Scovill Manufacturing Co. Selectro Corp. 139 Servo Corp. of America Shakeproof Div. of Illinois Tool Works 128 Shasta, Div. of Beckman Instruments 136 Shell Chemical Corp. 82 Simmons Fastener Corp. 115 Solar Manufacturing Co. 117 Sorenson & Co. Specific Products 93 Speer Carbon Co. 100 Sprague Electric Co. 25 Stackpole Carbon Co. 57 Stackpole Carbon Co. 129 Standard Pressed Steel Co. 128 Standard Pressed Steel Co. 129 Star Stainless Screw Co. 94 Stevens-Arnold, Inc. 120 Stoddart Aircraft Radio Stupakoff Ceramic & Manufacturing Co. 119 Sylvania Electric Products, Inc. 24 Superior Tube Co. 25 Sylvania Electric Products, Electronic Div. 26 Sylvania Electric Products, Tungsten & Chemical Div. 155 Tech Laboratories, Inc. 126 Technitrol Engineering Co. 137 Technitrol Engineering Co. 138 Teletronics Laboratory, Inc. 150 Torrington Co. 170 Tubular Rivet & Stud Co. 171 Tubular Rivet & Stud Co. 171 Tubular Rivet & Stud Co. 172 U. S. Components, Inc. 173 U. S. Engineering Co. 174 U. S. Components, Inc. 175 U. S. Radium Corp. 175 Ward Leonard Electric Co. 176 Waterman Products Co. 177 Waston Electric Co. 177 Waston Electric Co. 178 Waston Electric Co. 179 Waston Electric Co. 170 Waston Electric Co. 170 Waston Electric Co. 171 Waston Electric Co. 172 Waston Electric Co. 174 Wastinghouse Electric Corp. 175 Waston Electric Co. 176 Waston Electric Corp. 177 Waston Electric Co. 178 Waston Electric Co. 179 Waston Electric Co. 170 Waston Electric Corp. 170 Waston Electric Corp. 171 Waston Electric Corp. 172 Waston Electric Corp. 174 Wastinghouse Electric Corp. 175 Waston Electric Corp. 176 Waston Electrical Manufacturing Corp. 177 Whicher Carpel Corp. 178 Wincherger Corp. 179 Wincherger Corp. 179 Wincherter Electronics. Inc. 175				. — -
Sealectro Corp. Servo Corp. of America Shakeproof Div. of Illinois Tool Works Shakeproof Div. of Illinois Tool Works Shakeproof Div. of Beckman Instruments Shell Chemical Corp. Sealer Sastener Corp. Simmons Fastener Corp. Solar Manufacturing Co. Solar Manufacturing Co. Specific Products Specific Products Specific Products Specific Products Stackpole Carbon Co. Stackpole Carbon Co. Stackpole Carbon Co. Standard Pressed Steel Co. Standard Electric Products, Tungsten & Chemical Div. Standard Electric Co. Standard Elect	Sandia Corp	2.0		95
Servo Corp. of America Shakeproof Div. of Illinois Tool Works 128 Shasta, Div. of Beckman Instruments 136 Shell Chemical Corp. 82 Simmons Fastener Corp. 115 Solar Manufacturing Co. 117 Sorenson & Co. 100 Specific Products 93 Speer Carbon Co. 5pecific Products 93 Speer Carbon Co. 79 Staedtler, J. S., Inc. 109 Standard Pressed Steel Co. 118 Standard Pressed Steel Co. 129 Star Stainless Screw Co. 5tackpole Carbon Co. 94 Stevens-Arnold, Inc. 122 Stoddart Aircraft Radio 99 Stupakoff Ceramic & Manufacturing Co. 120 Superior Carbon Products, Inc. 121 Superior Tube Co. 121 Sylvania Electric Products, Electronic Div. 125 Sylvania Electric Products, Tungsten & Chemical Div. 125 Tech Laboratories, Inc. 126 Technitrol Engineering Co. 137 Techtronix, Inc. 140 Teletronics Laboratory, Inc. 151 Torrington Co. 172 Tubular Rivet & Stud Co. 173 Tung-Sol Electric Co. 184 U. S. Components, Inc. 185 Victoreen Instrument Co. 185 Victoreen Instrument Co. 185 Victory Engineering Corp. 185 Victory Engineering Corp. 185 Victory Engineering Corp. 185 Victory Engineering Corp. 186 Victory Engineering Corp. 187 Victory Engineering Corp. 188 Victory Engineering Corp. 189 Victory Engineering Corp. 180 Victory Engineering Corp. 181 Victory Engineering Corp. 182 Victory Engineering Corp. 185 Victory Engineering Corp. 186 Victory Engineering Corp. 187 Victory Engineering Corp. 188 Victory Engineering Corp. 189 Victory Engineering Corp. 189 Victory Engineering Corp. 180 Victory Engineering Corp. 181 Victory Engineering Corp. 182 Victory Engineering Corp. 183 Victory Engineering Corp. 184 Vestinghouse Electric Corp. 185 Victory Engineering Corp. 186 Victory Engineering Corp. 187 Victory Engineering Corp. 188 Victory Engineering Corp. 189 Victory Engineering Corp. 180 Victory Engineering Corp. 181 Victory Engineering Corp. 182 Victory Engineering Corp. 184 Victory Engineering Corp. 185 Victory Engineering Corp. 186 Victory Engineering Corp. 186 Victory Engineering Corp. 187 Victory Engineering Corp. 188 Victory Engineering Corp. 189 Victory Enginee	Scalectro Corp.	* *	vir.	
Shasta, Div. of Beckman Instruments Shell Chemical Corp. 82 Simmons Fastener Corp. 115 Solar Manufacturing Co. 117 Sorenson & Co. 100 Specific Products 93 Speer Carbon Co. 57 Stackpole Carbon Co. 57 Stackpole Carbon Co. 57 Standard Pressed Steel Co. 58 Standard Pressed Steel Co. 58 Standard Pressed Steel Co. 59 Star Stainless Screw Co. 59 Stevens-Arnold, Inc. 51 Stoddart Aircraft Radio 59 Stuperior Carbon Products, Inc. 52 Superior Tube Co. 59 Sylvania Electric Products, Electronic Div. 59 Sylvania Electric Products, Parts Div. 19 Sylvania Electric Products, Tungsten & Chemical Div. 159 Tach Laboratories, Inc. 160 Technitrol Engineering Co. 170 Teletronics Laboratory, Inc. 184 Thomas & Skinner, Inc. 195 Tung-Sol Electric Co. 110 Tung-Sol Electric Co. 111 Tung-Sol Electric Co. 112 U. S. Engineering Co. 122 U. S. Radium Corp. 155 Victoreen Instrument Co. 156 Ward Leonard Electric Co. 170 West Coast Electrical Manufacturing Corp. 184 Westinghouse Electric Corp. 196 West Coast Electrical Manufacturing Corp. 197 Weston Electrical Instrument Corp. 198 West Coast Electrical Manufacturing Corp. 198 West Coast Electrical Instrument Corp. 199 Weston Electrical Instrument Corp. 190 West Coast Electrical Instrument Corp. 190 Weston Electrical Instrument Corp. 191 Westinghouse Electric Corp. 192 Weston Electrical Instrument Corp. 194 Westinghouse Electric Corp. 195 Weston Electrical Instrument Corp. 196 White, S. S., Industrial Div. 196 Winchester Electronics, Inc. 157 Wincherster Electronics, Inc. 158	Servo Corp. of America		2	
Shell Chemical Corp. Simmons Fastener Corp. Simmons Fastener Corp. Solar Manufacturing Co. Solar Manufacturing Co. Solar Manufacturing Co. Specific Products Speer Carbon Co. Specific Products Speer Carbon Co. Sprague Electric Co. Stackpole Carbon Co. Stackpole Carbon Co. Standard Pressed Steel Co. Stevens-Arnold, Inc. Stoddart Aircraft Radio Superior Carbon Products, Inc. Superior Tube Co. Sylvania Electric Products, Electronic Div. Sylvania Electric Products, Electronic Div. Sylvania Electric Products, Parts Div. Sylvania Electric Products, Tungsten & Chemical Div. Sylvania Electric Products, Tungsten & Chemical Div. Sylvania Electric Products, Tungsten & Chemical Div. Sylvania Electric Co. Sylvania Electric Co. Sylvania Electric Co. Sylvania Electric Co. Sylvania Electric Eroducts, Tungsten & Chemical Div. Sylvania Electric Co. Sylvania Electric Electric Co. Sylvania Electric Eroducts, Electronic Erognosis, Inc. Sylvania Electric Eroducts, Inc. Sylvania Electric Electronics, Inc. Sylvania Electric Eroducts, Inc. Sylvania Electric Electronics, Inc. Sylvania Electric Eroducts, Inc.				
Solar Manufacturing Co. 117 Sorenson & Co. 100 Specific Products 93 Star Stain Standard Pressed Steel Co. 109 Standard Pressed Steel Co. 129 Standard Pressed Steel Co. 129 Star Stainless Screw Co. 94 Stevens-Arnold, Inc. 122 Stoddart Aircraft Radio 99 Stupakoff Ceramic & Manufacturing Co. 120 Superior Carbon Products, Inc. 124 Superior Tube Co. 119 Sylvania Electric Products, Electronic Div. 53 Sylvania Electric Products, Parts Div. 19 Sylvania Electric Products, Tungsten & Chemical Div. 153 Sylvania Electric Products, Tungsten & Chemical Div. 157 Tach Laboratories, Inc. 67 Technitrol Engineering Co. 139 Tektronix, Inc. 154 Tolar Teletronics Laboratory, Inc. 154 Thomas & Skinner, Inc. 156 Torrington Co. 94 Transitron Electronic Corp. 99 Trubular Rivet & Stud Co. 111 Tung-Sol Electric Co. 146 U. S. Components, Inc. 165 U. S. Components, Inc. 165 U. S. Radium Corp. 155 Victoreen Instrument Co. 155 Victory Engineering Corp. 155 Ward Leonard Electrica Manufacturing Corp. 156 West Coast Electrical Manufacturing Corp. 166 Westinghouse Electrical Manufacturing Corp. 167 Weston Electrical Instrument Corp. 167 Weston Electrical Instrument Corp. 168 Weston Electrical Instrument Corp. 168 Wincharger Corp. 167 Wincharger Corp. 168 Wincharger Corp. 168 Winchester Electronics, Inc. 157 Winchester Electronics, Inc. 158 Winchester Electronics, Inc. 158 Winchester Electronics, Inc. 159 Winchester Electronics Inc. 159 Winchester Electronics Inc. 159 Wi				
Sorenson & Co. Specific Products Speer Carbon Co. Sprague Electric Co. Stackpole Carbon Co. Stackpole Carbon Co. Standard Pressed Steel Co. Star Stainless Screw Co. Stevens-Arnold, Inc. Stupakoff Ceramic & Manufacturing Co. Superior Carbon Products, Inc. Superior Tube Co. Sylvania Electric Products, Electronic Div. Sylvania Electric Products, Parts Div. Sylvania Electric Products, Tungsten & Chemical Div. Sylvania Electric Products, Tungsten & Chemical Div. Tech Laboratories, Inc. Technitrol Engineering Co. Techtronix, Inc. Teletronics Laboratory, Inc. Torrington Co. Transitron Electronic Corp. Tubular Rivet & Stud Co. Tung-Sol Electric Co. U. S. Components, Inc. U. S. Components, Inc. U. S. Components, Inc. U. S. Radium Corp. Victoreen Instrument Co. Victory Engineering Cop. Wast Coast Electrical Manufacturing Corp. West Coast Electrical Manufacturing Corp. Weston Electrical Instrument Corp. Wincherser Electronics, Inc. Vincherser Electronics, Inc. Wincherser Electronics, Inc. Vincherser Electronics, Inc.				
Specific Products Speer Carbon Co. Sprague Electric Co. Strackpole Carbon Co. Strackpole Carbon Co. Stackpole Carbon Co. Standard Pressed Steel Co. Standard Pressed Steel Co. Standard Pressed Steel Co. Standard Pressed Steel Co. Star Stainless Screw Co. Star Stainless Screw Co. Stoddart Aircraft Radio Stupakoff Ceramic & Manufacturing Co. Superior Carbon Products, Inc. Superior Tube Co. Sylvania Electric Products, Electronic Div. Sylvania Electric Products, Parts Div. Sylvania Electric Products, Tungsten & Chemical Div. Sylvania Electric Co. Sylvania Electric Electric Co. Sylvania Electric Co. Sylvania Electric Electric Co. Sylvania Electric Electric Corp. Sylvania Electric Electric Corp. Sylvania Electric Electronics, Inc. Sylvania Electric Electronics Electric Electronics Electric Electronics Ele				
Sprague Electric Co. Stackpole Carbon Co. Stackpole Carbon Co. Staedtler, J. S., Inc. Standard Pressed Steel Co. Stevens-Arnold, Inc. Stoddart Aircraft Radio 99 Stupakoff Ceramic & Manufacturing Co. Superior Tube Co. Superior Tube Co. Sylvania Electric Products, Inc. Sylvania Electric Products, Parts Div. Sylvania Electric Products, Tungsten & Chemical Div. Sylvania Electric Eduction, Sylvania Electric Eduction, Sylvania Electric Co. Sylvania Electric Electric Co. Sylvania Electric Electric Co. Sylvania Electric Co. Sylvania Electric Electric Co. Sylvania Electric Electric Co. Sylvania Electric Electric Co. Sylvania Electric Electric Electric Co. Sylvania Electric Electric Electronic, Inc. Sylvania Electric Electronic, Inc. Sylvania Electric Electronic, Inc. Sylvania Electric Electronic, Inc. Sylvania Electric Eductric Electronic, Inc. Sylvania Electric Eductric Electronic, Inc. Sylvania Electric Electronic, Inc. Sylvania Electric Electronic, Inc. Sylvania Electric Electronic, Inc. Sylvania Electric Electronic El	Specific Products	- 1		
Stackpole Carbon Co. Standard Pressed Steel Co. Standard Pressed Steel Co. Standard Pressed Steel Co. Star Stainless Screw Co. Stevens-Arnold, Inc. Stoddart Aircraft Radio Superior Carbon Products, Inc. Superior Tube Co. Sylvania Electric Products, Electronic Div. Sylvania Electric Products, Parts Div. Sylvania Electric Products, Tungsten & Chemical Div. Tech Laboratories, Inc. Tech Laboratories, Inc. Technitrol Engineering Co. Torrington Co. Transitron Electronic Corp. Tubular Rivet & Stud Co. Tung-Sol Electric Co. United Catalog Publishers U. S. Components, Inc. U. S. Engineering Co. U. S. Radium Corp. Victoreen Instrument Co. Victory Engineering Corp. Ward Leonard Electric Co. Waterman Products Corp. Yeston Electric Co. Waterman Products Corp. 150 Ward Leonard Electric Co. Weston Electrical Manufacturing Corp. Westinghouse Electric Corp. 90 Weston Electrical Instrument Corp. 100 Westinghouse Electric Corp. 91 Westinghouse Electric Corp. 92 Weston Electrical Instrument Corp. 164 Westinghouse Electric Corp. 96 Weston Electrical Instrument Corp. 165 Winchester Electronics, Inc. 165 Winchester Electronics, Inc. 166 Winchester Electronics, Inc. 177 188 189 180 180 180 180 180 180	Speer Carbon Co.	-		
Standard Pressed Steel Co. Standard Pressed Steel Co. Star Stainless Screw Co. Stevens-Arnold, Inc. Stoddart Aircraft Radio Superior Carbon Products, Inc. Sylvania Electric Products, Electronic Div. Sylvania Electric Products, Tungsten & Chemical Div. Sylvania Electric Products, Tungsten & Chemical Div. Sylvania Electric Products, Tungsten & Chemical Div. Tech Laboratories, Inc. Tech Laboratories, Inc. Technitrol Engineering Co. Internation Skinner, Inc. Torrington Co. Transitron Electronic Corp. Tung-Sol Electric Co. United Catalog Publishers U. S. Components, Inc. U. S. Engineering Co. U. S. Radium Corp. Victoreen Instrument Co. Victory Engineering Corp. Ward Leonard Electric Co. Waterman Products Corp. Weston Electrical Manufacturing Corp. Weston Electrical Instrument Corp. Westinghouse Electric Corp. Weston Electrical Instrument Corp. Weston Electrical Instrument Corp. Westinghouse Electric Corp. Weston Electrical Instrument Corp. Winchester Electronics, Inc. Winchester Electronics, Inc.	Stackpole Carbon Co			
Standard Pressed Steel Co. Star Stainless Screw Co. Stevens-Arnold, Inc. Stoddart Aircraft Radio Stupakoff Ceramic & Manufacturing Co. Superior Carbon Products, Inc. Sylvania Electric Products, Electronic Div. Sylvania Electric Products, Tungsten & Chemical Div. Sylvania Electric Co. Sternanistron Engineering Co. Sternanistron Electronic Corp. Sylvania Electric Co. Sylvania Electric Corp. Sylvania Electric Electronics, Inc. Sylvania Electric Inc. Sylvania Sylvania Electric Inc. Sylvania Sylvania Sylvania Sylvania Electric Inc. Sylvania Sylvan	Staedtler, J. S., Inc.			_
Star Stainless Screw Co. Stevens-Arnold, Inc. Stoddart Aircraft Radio Stupakoff Ceramic & Manufacturing Co. Superior Carbon Products, Inc. Superior Tube Co. Sylvania Electric Products, Electronic Div. Sylvania Electric Products, Parts Div. Sylvania Electric Products, Tungsten & Chemical Div. Tech Laboratories, Inc. Technitrol Engineering Co. Techronix, Inc. Teletronix, Inc. Torrington Co. Transitron Electronic Corp. Trubular Rivet & Stud Co. United Catalog Publishers U. S. Components, Inc. U. S. Engineering Co. U. S. Radium Corp. Victoreen Instrument Co. Victory Engineering Corp. Ward Leonard Electric Co. Waterman Products Co. West Coast Electrical Manufacturing Corp. Westinghouse Electrical Manufacturing Corp. Weston Electrical Instrument Corp. Wincherger Corp. Winchester Electronics, Inc. 152 Winchester Electronics, Inc. 153 154 155 155 156 157 157 158 158 159 159 159 150 150 150 150 150	Standard Pressed Steel Co.			
Studdart Aircraft Radio Stupakoff Ceramic & Manufacturing Co. Superior Carbon Products, Inc. Superior Tube Co. Superior Tube Co. Sylvania Electric Products, Electronic Div. Sylvania Electric Products, Tungsten & Chemical Div. Sylvania Electric Engineering Co. Sektronix, Inc. Sektronic Div. Sektronix, Inc. Sektronic Div. Sektronic Div	Star Stainless Screw Co	4.		
Stuperior Carbon Products, Inc	Stoddart Aircraft Radio	+ + 1		-
Superior Tube Co. Sylvania Electric Products, Electronic Div. Sylvania Electric Products, Parts Div. Sylvania Electric Products, Tungsten & Chemical Div. Tech Laboratories, Inc. Technitrol Engineering Co. Tektronix, Inc. Teletronics Laboratory, Inc. Torrington Co. Transitron Electronic Corp. Tubular Rivet & Stud Co. Tung-Sol Electric Co. U. S. Components, Inc. U. S. Engineering Co. U. S. Gasket Co. U. S. Radium Corp. Victoreen Instrument Co. Victory Engineering Corp. Ward Leonard Electric Co. West Coast Electric Co. West Coast Electric Copp. Weston Electrical Manufacturing Corp. Weston Electrical Instrument Corp. Winchester Electronics, Inc. 153 164 179 180 180 180 180 180 180 180 18	Stupakoff Ceramic & Manufacturing Co			120
Sylvania Electric Products, Electronic Div. Sylvania Electric Products, Parts Div. 19 Sylvania Electric Products, Tungsten & Chemical Div. 159 Tech Laboratories, Inc. Technitrol Engineering Co. Tektronix, Inc. 108 Teletronics Laboratory, Inc. Tolorington Co. Transitron Electronic Corp. Tubular Rivet & Stud Co. Tung-Sol Electric Co. United Catalog Publishers U. S. Components, Inc. U. S. Engineering Co. U. S. Radium Corp. Victoreen Instrument Co. Victory Engineering Corp. Victory Engineering Corp. Ward Leonard Electric Co. West Coast Electrical Manufacturing Corp. Westinghouse Electrical Manufacturing Corp. Weston Electrical Instrument Corp. Winchester Electronics, Inc.				
Sylvania Electric Products, Tungsten & Chemical Div. 159 Tech Laboratories, Inc. 67 Technitrol Engineering Co. 139 Tektronix, Inc. 40 Teletronics Laboratory, Inc. 154 Thomas & Skinner, Inc. 108 Torrington Co. 99 Transitron Electronic Corp. 91 Tubular Rivet & Stud Co. 111 Tung-Sol Electric Co. 140 United Catalog Publishers 164 U. S. Components, Inc. 163 U. S. Engineering Co. 122 U. S. Gasket Co. 84 U. S. Radium Corp. 155 Victoreen Instrument Co. 155 Victory Engineering Corp. 155 Ward Leonard Electric Co. 120 Waterman Products Co. 99 Weston Electrical Manufacturing Corp. 140 Westinghouse Electrical Manufacturing Corp. 140 Weston Electrical Instrument Corp. 140 White, S. S., Industrial Div. 140 Wincherger Corp. 160 Wincherger Corp. 160 Winchester Electronics, Inc. 155	Sylvania Electric Products, Electronic Div.			
Tech Laboratories, Inc. Technitrol Engineering Co. Tektronix, Inc. Teletronics Laboratory, Inc. Thomas & Skinner, Inc. Torrington Co. Torrington Co. Transitron Electronic Corp. Tubular Rivet & Stud Co. Tung-Sol Electric Co. United Catalog Publishers U. S. Components, Inc. U. S. Engineering Co. U. S. Gasket Co. U. S. Radium Corp. Victoreen Instrument Co. Victory Engineering Corp. Ward Leonard Electric Co. Waterman Products Co. West Coast Electrical Manufacturing Corp. Weston Electrical Instrument Corp. White, S. S., Industrial Div. Wincherger Corp. Wincherger Corp. Winchester Electronics, Inc.	Sylvania Electric Products, Parts Div			
Technitrol Engineering Co. Tektronix, Inc. Teletronics Laboratory, Inc. Teletronics Laboratory, Inc. Thomas & Skinner, Inc. Thomas & Skinner, Inc. Torrington Co. Transitron Electronic Corp. Tubular Rivet & Stud Co. Tung-Sol Electric Co. United Catalog Publishers U. S. Components, Inc. U. S. Engineering Co. U. S. Radium Corp. U. S. Radium Corp. Victoreen Instrument Co. Victory Engineering Corp. Waterman Products Co. Waterman Products Co. West Coast Electrical Manufacturing Corp. West Coast Electrical Instrument Corp. Weston Electrical Instrument Corp. Wincherger Corp. Wincherger Corp. Wincherger Corp.				
Tektronix, Inc. Teletronics Laboratory, Inc. Teletronics Laboratory, Inc. Thomas & Skinner, Inc. Torrington Co. Torrington Co. Transitron Electronic Corp. Tubular Rivet & Stud Co. Tung-Sol Electric Co. United Catalog Publishers U. S. Components, Inc. U. S. Engineering Co. U. S. Gasket Co. U. S. Radium Corp. Victoreen Instrument Co. Victory Engineering Corp. Ward Leonard Electric Co. Waterman Products Co. West Coast Electrical Manufacturing Corp. Weston Electrical Instrument Corp. Weston Electrical Instrument Corp. Weston Electrical Instrument Corp. Weston Electrical Instrument Corp. White, S. S., Industrial Div. Wincherger Corp. Winchester Electronics, Inc.	Technitrol Engineering Co			
Thomas & Skinner, Inc. Torrington Co. Transitron Electronic Corp. Transitron Electronic Corp. Tubular Rivet & Stud Co. Tung-Sol Electric Co. United Catalog Publishers U. S. Components, Inc. U. S. Engineering Co. U. S. Gasket Co. U. S. Radium Corp. Victoreen Instrument Co. Victory Engineering Corp. Victory Engineering Corp. Ward Leonard Electric Co. Waterman Products Co. Weckesser Co. West Coast Electrical Manufacturing Corp. Weston Electrical Instrument Corp. Weston Electrical Instrument Corp. White, S. S., Industrial Div. Winchester Electronics, Inc.	Tektronix, Inc.			
Torrington Co. Transitron Electronic Corp. Tubular Rivet & Stud Co. Tung-Sol Electric Co. United Catalog Publishers U. S. Components, Inc. 163 U. S. Engineering Co. U. S. Gasket Co. 84 U. S. Radium Corp. Victoreen Instrument Co. Victory Engineering Corp. Ward Leonard Electric Co. Waterman Products Co. West Coast Electrical Manufacturing Corp. 199 Weston Electrical Instrument Corp. 190 Weston Electrical Instrument Corp. 190 Weston Electrical Instrument Corp. 191 Weston Electrical Instrument Corp. 194 White, S. S., Industrial Div. 195 Winchester Electronics, Inc.	Thomas & Skinner, Inc.			
Tubular Rivet & Stud Co. Tung-Sol Electric Co. United Catalog Publishers U. S. Components, Inc. U. S. Engineering Co. U. S. Gasket Co. U. S. Radium Corp. Victoreen Instrument Co. Victory Engineering Corp. Ward Leonard Electric Co. Waterman Products Co. Weckesser Co. West Coast Electrical Manufacturing Corp. Weston Electrical Instrument Corp. Weston Electrical Instrument Corp. Weston Electrical Instrument Corp. White, S. S., Industrial Div. Wincharger Corp. Wincharger Corp. Wincharger Corp. Wincharger Electronics, Inc.	Torrington Co			
Tung-Sol Electric Co. United Catalog Publishers U. S. Components, Inc. U. S. Engineering Co. U. S. Gasket Co. U. S. Radium Corp. Victoreen Instrument Co. Victory Engineering Corp. Ward Leonard Electric Co. Waterman Products Co. Weckesser Co. West Coast Electrical Manufacturing Corp. Westinghouse Electric Corp. Weston Electrical Instrument Corp. White, S. S., Industrial Div. Wincharger Corp. Wincharger Corp. Winchester Electronics, Inc.	Tubular Rivet & Stud Co.		. 9.4	
U. S. Components, Inc. U. S. Engineering Co. 122 U. S. Gasket Co. 24 U. S. Radium Corp. Sictoreen Instrument Co. 25 Victoreen Instrument Co. 26 Victory Engineering Corp. 27 Ward Leonard Electric Co. 28 Waterman Products Co. 29 Weckesser Co. 20 West Coast Electrical Manufacturing Corp. 20 Westinghouse Electric Corp. 21 Weston Electrical Instrument Corp. 26 White, S. S., Industrial Div. 27 Wincharger Corp. 38 Winchester Electronics, Inc. 39 Winchester Electronics, Inc.	Tung-Sol Electric Co			
U. S. Engineering Co. U. S. Gasket Co. 84 U. S. Radium Corp. 155 Victoreen Instrument Co. 156 Victory Engineering Corp. 157 Ward Leonard Electric Co. 158 Waterman Products Co. 158 Weckesser Co. 159 West Coast Electrical Manufacturing Corp. 169 Westinghouse Electric Corp. 160 Weston Electrical Instrument Corp. 160 White, S. S., Industrial Div. 160 Wincharger Corp. 160 Winchester Electronics, Inc. 155	United Catalog Publishers			_
U. S. Gasket Co. U. S. Radium Corp. Victoreen Instrument Co. Victory Engineering Corp. Ward Leonard Electric Co. Waterman Products Co. Weckesser Co. West Coast Electrical Manufacturing Corp. Westinghouse Electric Corp. Weston Electrical Instrument Corp. White, S. S., Industrial Div. Wincharger Corp. Wincharger Corp. Winchester Electronics, Inc.	U. S. Engineering Co.			
Victoreen Instrument Co. Victory Engineering Corp. Victory Engineering Corp. Vard Leonard Electric Co. Vaterman Products Co. Veckesser Co. Vest Coast Electrical Manufacturing Corp. Vestinghouse Electric Corp. Veston Electrical Instrument Corp. Vhite, S. S., Industrial Div. Vincharger Corp. Vincharger Corp. Vincharger Electronics, Inc.	U. S. Gasket Co			84
Victory Engineering Corp. Ward Leonard Electric Co. Waterman Products Co. Weckesser Co. West Coast Electrical Manufacturing Corp. Westinghouse Electric Corp. Weston Electrical Instrument Corp. White, S. S., Industrial Div. Wincharger Corp. Winchester Electronics, Inc.	U. S. Radium Corp	- 4 9		
Ward Leonard Electric Co. 126 Waterman Products Co. 99 Weckesser Co. 11 West Coast Electrical Manufacturing Corp. 144 Westinghouse Electric Corp. 99 Weston Electrical Instrument Corp. 166 White, S. S., Industrial Div. 144 Wincharger Corp. 66 Winchester Electronics, Inc. 155	Victory Engineering Corp.	ě k		152
Waterman Products Co. Weckesser Co. West Coast Electrical Manufacturing Corp. Westing House Electric Corp. Weston Electrical Instrument Corp. White, S. S., Industrial Div. Wincharger Corp. Winchester Electronics, Inc. 99 144 145 166 167 168 169 169 169 160 160 160 160 160	Ward Leonard Electric Co.			126
West Coast Electrical Manufacturing Corp. 140 Westinghouse Electric Corp. 91 Weston Electrical Instrument Corp. 160 White, S. S., Industrial Div. 140 Wincharger Corp. 66 Winchester Electronics, Inc. 155	Waterman Products Co			9!
Westinghouse Electric Corp. 99 Weston Electrical Instrument Corp. 164 White, S. S., Industrial Div. 144 Wincharger Corp. 66 Winchester Electronics, Inc. 155	West Coast Electrical Manufacturing Corp.			144
Weston Electrical Instrument Corp. 16 White, S. S., Industrial Div. 14 Wincharger Corp. 6 Winchester Electronics, Inc. 15	Westinghouse Electric Corp.			91
Winchester Electronics, Inc. 15	Weston Electrical Instrument Corp.			164
Winchester Electronics, Inc	Wincharger Corp.			6
7	Winchester Electronics, Inc.	2 20		15
FLECTPONIC DECICN A Name Landon				7

NOW

molded printed electronic circuits

Improved circuit plate assemblies are available from IRC. Combining unsurpassed experience in producing film type composition resistors and precision molding skills, IRC again aids the advance of electronics. Type MCR Printed Electronic Circuits are fully protected by an exclusive molded enclosure. The entire assembly is a sturdy, compact, wafer-thin unitideal for automation.

Type MCR features

- greater moisture resistance
- less load-life change
- uniform terminal spacing
- unaffected by vibration
- competitively priced
- better temperature coefficient
- no possibility of "shorting"
- easier handling

Typical applications


- vertical integrators
- coupling circuits
- diode filter circuits
- triode coupling circuits
- interstage connectors of audio amplifiers

Insulated Composition Resistors Controls & Potentiometers Boron and Deposited Carbon Precistors • Power Resistors • Precision Wire Wounds • Ultra HF and High Voltage Resistors

Wherever the Circuit Says

Hermetic Sealing Terminals • Low Wattage Wire Wounds • Selenium Rectifiers . Strips and Discs . Printed Circuits • Chokes






Designed for Automation

WIRE LEAD OR TAB LEAD TERMINATIONS

4 UNIFORM SIZES A, B, & C-0.127" THICK D-0.138" THICK



Packaged for Automation

SEND COUPON FOR IRC DATA BULLETIN

INTERNATIONAL RESISTANCE CO.

Dept. 268, 401 N. Broad St., Philadelphia 8, Pa. In Canada: International Resistance Co., Ltd., Toronto, Licensee

Send Bulletin describing MOLDED Printed Circuits:

Address_

_State.

CIRCLE 558 ON READER-SERVICE CARD FOR MORE INFORMATION



COMMON GROUND-WORK



Time-Proved RCA Tube Designathrough common ground-work

For example: RCA-developed 6SN7-GT has been meeting the needs of circuit designers for fifteen years—served as prototype for industrial "Special Red" RCA-5692, and the "modern miniature" RCA-6CG7.

CIRCLE 558 ON READER - SER-VICE CARD FOR MORE INFOR-MATION ... originates better tubes and components ... develops superior equipment

Tubes..., Electronic Components... Design Service—common ground for RCA Field Engineers, RCA Application Engineers, and You, the designers of electronic equipment.

Your RCA Field Engineer is a specialist who devotes his time exclusively to the proper application of RCA products in practical electronic equipment design and production. Having a thorough knowledge of the "overall picture," he is equipped to help you select the right tubes and components for your "difficult" applications. Your RCA Field Engineer is your link with RCA Development and Application Engineers . . . a team of specialists constantly working toward better tubes, better components, better circuits, for you.

For experienced assistance in practical applications of tubes and electronic components, call or write your RCA Field Engineer at the office nearest you:

EAST: HUmboldt 5-3900, 744 Broad Street, Newark 1, N. J.

MIDWEST: WHitehall 4-2900, Suite 1181, Merchandise Mart Plaza, Chicago 54, III.

WEST: RAymond 3-8361, 6355 E. Washington Blvd., Los Angeles 22, Calif.



RADIO CORPORATION OF AMERICA
ELECTRON TUBES HARRISON, N.J.