
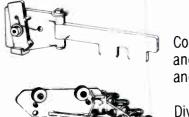
Wideo Audio None

Communications Engineering Digest/The Magazine of Broadband Technology

April 1982

Two-Way Interactive Systems FARGO ND **And Network Architecture**






Try to think of three more important considerations in CATV Construction. That's why we at **Jackson Enterprises** design and manufacture a **System** of tools for all aerial cable sizes and configurations.

If Trailers, Brakes, Setups, Corner Blocks, Pulling Jigs, Divider Blocks, Positioners, and Bending Tools are important to you, give us a call.

Build it right. Build it with Jackson Tools.





Jackson Enterprises

Post Office Box 6, Jackson Lane, Clayton, Ohio 45315 (513)836-2641





And it works.

We're proving it every day. Proving it with Magna 440 systems up and operating, and in our Magnavox Mobile Training Centers.

We're proving it to cable-system operators everywhere. We're showing them how Magna 440 components—mainstation amplifiers, digital system sentry-status monitoring system, line extenders, directional taps, couplers, connectors and subscriber passives—are all engineered for full 440-MHz, 64-channel performance.

We're demonstrating to technicians, in practical hands-on seminars, how Magna 440 components are designed to work together as a system under the most severe field conditions.

We're proving how Magna 440 systems' modular design can save on installation costs and labor by eliminating adapters and field modifications. And we're proving how dependable Magna 440 performance means less maintenance, more profits.

We back up all Magnavox products with system design and engineering assistance. Experienced customer-service personnel smooth out any rough spots in your system purchases. Our technicians and engineers will help you with any highly specialized requirements.

If you have been holding off, waiting to see where system equipment was heading, wait no longer. The future of cable-TV system equipment is here now in Magna 440, and it works.

A NORTH AMERICAN PHILIPS COMPANY, 100 FAIRGROUNDS DRIVE, MANLIUS, N.Y. 13104 ● Phone: Toil-free, West of Mississippi: 800-448-5171 ● East of Mississippi: 800-448-9121 ● New York State: 315-682-9105 ● Telex 937329 ● SWITZERLAND CATEC AG (Lucerne). Phone: 041-22 66 19 ● CANADA: rf communications ltd. (Markham). Phone: 416-495-1030









Contents



Techscope

6

Warner Amex Cable beats its first construction deadline in Pittsburgh.

Seminars

9

NCTA convention, regional meetings, educational seminars and other national events.

Editorial

11

16

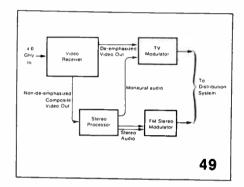
If signal scrambling is known to be needed, why did the HBO announcement cause such a row?

Communication News 12

An innovative 3-meter antenna system will soon be announced by Harris Corporation.

Structuring Two-Way Cable TV Technologies

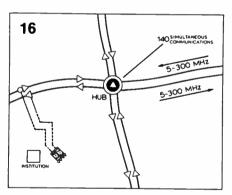
Ernest Tunmann of Tele-Engineering Corporation provides an excellent summary of the various applications of two-way interactive communications systems. His discussion emphasizes that the transmission system of the future must involve a hierarchy of nationwide broadband communications networking for high speed data, voice and video.



More On Stereo Satellite Audio Formats

49


David Large of Gill Cable presents a further discussion of the relative merits of audio formats.



Product Profile

51

A guide to video/audio modulators on today's market.



C	laccifi	ade	54

Ad Index 57

People 59

Tech to Tech

Rex Porter of Capscan Cable discusses the problems of cable expansion and contraction.



Product News

65

60

In Orbit

66

About the Cover:

The extensive use of two-way interactive operations implies national and regional networking capabilities. This month's **CED** cover depicts the satellite interconnection of regional centers that provide linkage for local loop systems.



¹⁹⁸² by Titsch Publishing Inc. All rights reserved. **CED** (USPS 300-510) is published monthly by Titsch Publishing. Inc. P.O. Box Box 5400-TA Denver. Colorado 80217. April 1982 Volume 8, Number 4, Subscription Price. 1 year, \$24.00:2 years, \$40.00:3 years, \$58.00. Canada and Mexico add \$6.00, and other foreign subscribers add \$12.00 per year. Second class postage paid at Denver. CO. **CED** is published on behalf of all parties. including the Society of Cable Television Engineers (SCTE). POSTMASTER Please send form 3579 to P.O. Box 5400-TA. Denver. Colorado 80217. BPA membership applied for May 1981.

CORES & STRIPS IN ONE OUICK OPERATION

Complete Cable Prep Tool Priced Much Less Than Two Separate Tools



The SCT Blade is made of High Carbon Tool Steel for a much longer life. Others on the market which are of low carbon steel have a short cutting life and cannot be re-sharpened.

- Lighter in weight but stronger
- Time saving
- Use with 3/8 variable speed drill or manually, no accessories to buy.
- Easy clean out
- Available in all cable sizes
- No Replacement Blades required.
 Re-sharpening service available at a nominal charge

Contact Cable Prep Distributor
Standard Coring Tools and HCT-659
Hex Crimp Tools also available from
Cable Prep.



Ben Hughes Communication Products Co.

P.O. Box AS Old Saybrook, CT 06475 203/388-3559

See us at the NCTA Show at Booth #1315.

Techscope



Warner Beats Pittsburgh Deadline

In an unprecedented urban cable construction effort, Warner Amex Cable of Pittsburgh beat its first construction deadline by more than thirty days.

Warner has announced.

The contract with the City of Pittsburgh required Warner to have 25 percent (204.3 miles) of the cable system installed and marketed by February 25, but Warner was able to have 224.3 miles in by the end of lanuary

Warner Vice President and General Manager Edward H. Campbell praised the people and officials of Pittsburgh for their cooperation with Warner's efforts to install the large, urban system.

Westar IV: Smooth Bird

Westar IV was successfully launched at 7:01 p.m. (EST) February 25, only 11 minutes behind the scheduled launch time of 6:50 p.m.

"It was a beautiful sight," said Mike Caffarel, senior product manager with Western Union, "There were no problems, It was a textbook launch."

Following take-off, the satellite went into its transfer orbit and, at 1:22 p.m., within a half a second of nominal time, the apogee motor fired and kicked the satellite into a geostationary orbit.

In preparation for its ultimate union with Westar I. Westar IV will spend approximately two weeks at 79° West Longitude and will then move into coorbit with Westar I at its permanent location of 99° West Longitude. Complete transponder transfer from Westar I to Westar IV is expected in mid-April, when Westar I will be moved out of use to a 79° West Longitude orbit

Westar V Earlier Bird

Due to an earlier availability for a NASA launch, Western Union Corporation has announced that its fifth domestic communications satellite, Westar V, will be sent up on June 8. Western Union has been seeking an earlier launch date to meet the growing need for satellite communications and had previously announced an October date, only to move it up to September. If this pattern continues, the communications industry may be able to expect that Westar V will have been launched a day before lift-off. Stand by for further announcements.

CBS HDTV In SF

High Definition Television (HDTV) propagation measurement tests are about to begin in San Francisco. CBS is preparing to transmit in the 12 GHz hand beginning on April 15 and will continue testing throughout the spring months. The transmissions will be overthe-air and will involve only terrestrial facilities. Using a transmitter borrowed from the French network, TDF, and positioned on Mt. Sutro, the Bay Area transmissions will be monitored from mobile vans located around the city. The test of HDTV signals follows on the heels of promotional demonstrations around the country in January and February put on by CBS and NHK, the Japan Broadcasting Corporation, High Definition Television involves 1,125 scan lines, an aspect ratio of five to three, and requires, at the present state-of-the-art, 30 MHz bandwidth, although final determination of standards has not been set.

VBI Teletext Service Announced


Field Electronic Publishing Inc. and Satellite Syndicated Systems Inc. are discussing a joint venture to provide a national teletext service over a vertical blanking interval of transponder six. Satcom III. Employing a teletext magazine format, the service will offer a package of up-to-the-minute news, sports, business, weather and leisure information and will require a subscriber decoder box that will be bought and owned by the subscriber. Word has it that Zenith will manufacture the decoders. The proposed national teletext magazine will be demonstrated via satellite at the NCTA Annual Convention in Las Vegas in May and it is proposed to be in full operation prior to the Western Cable Television Show in November.

Warner Amex Techs

Unlike many graduates these days, the 19 students completing their course this month at the Cincinnati Opportunities Industrialization Center won't have any trouble finding work. They comprise the first class of QUBE cable installers, locally recruited and trained by COIC and Warner Amex Cable Communications of Cincinnati. Participants completed a three-month course in preparation for employment with the Cincinnati system.

AN X TER

has 400 MHz. Colormax taps in stock!



For immediate delivery Call our _ACTION-LINES' toll-free or collect.



PRODUCT SPECIALISTS FOR CABLE-TV, TELEPHONE AND POWER

WEST ANCHORAGE: (907) 274-8525; DENVER: (303) 741-2900 (800) 525-7391; FAIRBANKS: (907) 456-1815; IRVINE, CA. (714) 556-6270 (800) 854-0443; PORTLAND: (503) 285-2245; SEATTLE: (206) 251-6760 (800) 426-4821; MIDWEST CHICAGO: (312) 640-1156 (800) 323-6645; HOUSTON: (713) 674-8035 (800) 231-5006; ST. LOUIS: (314) 423-9555 (800) 325-8058; EAST ATLANTA: (404) 449-6533 (800) 241-5790; NEW JERSEY: (201) 328-0980 (800) 631-9603; CLEVELAND: (216) 349-0323; CANADA MONTREAL: (514) 637-3511; TORONTO: (416) 625-5110; VANCOUVER: (604) 420-5606.

In an emergency, weekends and holidays or after 5 P.M., call toll free 1-(800) 323-8166.

CORPORATE OFFICES, ANIXTER BROS., INC. 4711 Golf Road, Skokie, iL 60076, (312) 677-2600

Internationally, Cable-TV, Telephone and Power Products are distributed by ANIXTER-OHM, New York (914) 592-6230.

WIRING COMING OUT OF YOUR EARS?



Seminars



April

8-10: The Michigan Cable Television Association annual winter meeting will be held at the Grand Plaza Hotel in Grand Rapids. Contact Sandra Applegate, (313) 235-6112.

8-19: BMM National Schools is conducting a two week C.A.T.V. technical seminar at the Van Nuys, California, facility. For reservations call: (213) 994-2288.

12-25: BMM National Schools is conducting a two week C.A.T.V. technical seminar at the Dallas, Texas, facility. For reservations call: (213) 994-2288.

14: First Annual Delaware Valley Chapter SCTE Convention, Fiesta Motor Inn, Ext. 27 PA Turnpike, Willow Grove, PA. Contact John Kurpinski, (800) 345-8286.

14-16: Magnavox CATV Systems will be conducting a field training seminar in its Mobile Training Center at the Hilton Hotel in Englewood, Colo. Contact Larry Richards, (315) 682-9105.

19-20: The New York State Cable Television Association and the New York State Commission on Cable Television are sponsoring a management conference at the Albany Hilton Hotel. Contact the cable association, (518) 463-6676.

19-24: Two back-to-back, three-day field training seminars sponsored by Magnavox CATV Systems will be conducted in its Mobile Training Center at the Hilton Hotel in Englewood. Colo. Contact Larry Richards, (315) 682-9105.

30-May 2: "MDS. . . for the 80s and Beyond" is the topic of a seminar sponsored by **Dorason Corporation** at the Aladdin Hotel in Las Vegas, Nev. Contact Joanna Cherry, (415) 348-8360.

May

3-5: The National Cable Television Association's 31st annual convention will be held at Las Vegas Convention Center, Las Vegas, Nevada, Contact Dan Dobson, (202) 775-3550.

3-7: A Community Antenna Television Association advanced technical training seminar will be held in Albany, New York. Contact the CATA Engineering Office, (305) 562-7847.

12-14: Magnavox CATV Systems will be conducting a field training seminar in its Mobile Training Center in Detroit. Contact Kay Hinkle, (315) 682-9105.

17-19: Magnavox CATV Systems will be holding a field training seminar in its Mobile Training Center in Detroit. Contact Kay Hinkle, (315) 682-9105.

Looking ahead

March 11-16: National Association of Television Program Executives convention, Las Vegas Hilton, Las Vegas, Nevada. April 4-7: National Association of Broadcasters convention, Dallas, Texas.

May 2-5: National Cable Television Association convention. Las Vegas, Nevada.

June 2-4: Canadian Cable convention, Sheraton Centre Hotel, Toronto, Ontario, Canada.

June 6-9: Great Lakes Exposition, Indiannapolis, Indiana.

July 18-23: Cable Television Administration and Marketing Society annual meeting, Hyatt Regency, Chicago,

September 9-11: Eastern Show, Georgia World Congress Center, Atlanta,

October 26-28: Atlantic Cable Show, Bally Park Place, Del Webb's Claridge and Brighton Hotels, Atlantic City, New Jersev.



ELECTROLINE'S ADDRESSABLE

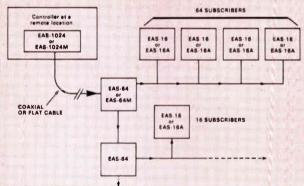
A cost-effective system offering maximum security with ease of control for multi-unit buildings.



Designed to control access or premium service to subscribers in multidrop buildings. The system is modular in

design. Security is maintained by means of continuous scanning. EAS is ideal for apartments, hotels, hospitals or other such location where constant control is needed and to provide visual audit of each subscriber's status.

ADDRESSABLE SYSTEM





The above system is composed of 3 units a microprocessor control (EAS-1024); a decoder

(EAS-64); and a wide-band, multitap switch assembly (EAS-16). The system can be installed in 2 alternative configurations and is most compatible with other systems.

Illustrated folder with specifications upon request.



□ TAPS ☐ FILTERS

COUPLERS □ SPLITTERS

SPECIAL AMPLIFIERS ☐ SWITCH-TRANSFORMERS

ELECTROLINE Television Equipment Inc.

8750, 8th Avenue, St-Michel Montreal, Que. H1Z 2W4

or phone collect (514) 725-2471

Representatives across Canada and the U.S.A.

People are the KES difference.

People who listen when you talk, who understand you, and who you can understand. People who are knowledgeable in cable television systems and supplies; who can answer your questions and help in selecting the proper equipment or component; who know how it works, what it can and can't do, and what is best for your system. People you can rely on for correct information, efficient service and special attention to your needs.

People who are backed fully by the other experts at KES with a thorough knowledge of product selection, application, installation and maintenance. People who make the day-to-day affairs of conducting business a pleasant and profitable experience. The next time you need something don't call an impersonal company, call one of these KES people TOLL-FREE 1-800-338-9292. In Michigan 1-800-682-7140.



Bill Brookhiser Sales Engineer 17 years in CATV



Marian Gammey
Manager Customer Service
10 years in CATV



Bob Heinrich Sales Engineer 6 years in CATV



Tom Pearman Customer Service 13 years in CATV



Trish Janousek Customer Service 2 years in CATV



Ivan Jones
Territory Sales Manager
S.E. United States
14 years in CATV



KLUNGNESS ELECTRONIC SUPPLY INC. 107 KENT ST., PO BOX 885 IRON MOUNTAIN MI 49801 [906] 774-1755

This professional team backs up the best product lines in the business.

See us at the NCTA Show at Booth #1513

Editorial



CED

Volume 8, No. 4

PRESIDENT Robert Titsch
EXECUTIVE
VICE PRESIDENT Paul FitzPatrick
VICE PRESIDENT,
NEW YORK BUREAU, AND
PUBLISHER Barbara J. Ruger
VICE PRESIDENT,
WASHINGTON BUREAU Pat Gushman
CONTROLLER Michael Borer
CORPORATE COUNSEL Gary Witt

Scrambling The Piracy Issue

Everyone in this industry knows that signal piracy is an important and growing problem but few know the magnitude. Even though the cost for a private earth station system ranges from \$3.500 to \$15,000, private earth stations owned by individuals for the reception of signals without a monthly charge are growing in popularity. According to the Society of Private and Commercial Earth Stations (SPACE), earth stations are being purchased at an estimated rate of between 10,000 and 15,000 per month, not including those purchased by cable systems and broadcast stations. National Microtech has sold more than \$22 million worth of its new Apollo ZX home antenna systems since the product was introduced less than two months ago.

While it may be true that many of the private earth stations are bought by homeowners in geographically remote areas that can't be reached by cable, programmers and their affiliates still have a right to make a buck from their very expensive efforts. Something must be done to protect the programmer's product from illegal interception.

The Communications Act of 1934, specifically Section 605, prohibits unauthorized interception of telecommunications signals and currently in Congress, H.R. 4727, a bill introduced by Rep. Waxman (D-CA), would provide specific civil and criminal penalties to the existing statutory provision, especially for the unauthorized interception and use of subscription or pay-TV signals.

Of course, along with the welcome strengthening of legal remedies offered by the Waxman bill, the programmers have been seeking cost/effective methods of scrambling their signals without the as yet unresolved problem of significant picture quality degradation. At this point, the cost of scrambling is high so both sides of the cost/effective equation are undesirable.

Equally undesirable were the politics of scrambling that recently surfaced. HBO announced that it was planning to scramble its signal. The announcement was ill-timed, poorly managed and precipitated an equally unfortunate and not

altogether altruistic reaction from a competitor, WASEC.

Here's how the events occurred. An executive at Time, Inc., HBO's parent company, gave an otherwise innocuous interview to a reporter for the Wall Street Journal in which he mentioned that HBO is planning to scramble its signal next year. The reporter picked this up and ran a story February 16 which exaggerated the scrambling angle. Then, at the Texas Cable Show, HBO executives further publicized its scrambling decision which led to further press coverage. In reaction. officials at WASEC, producers of The Movie Channel, raised a cry in an attempt to discredit HBO and claimed that the scrambling announcement undercut industry-wide efforts to promote the Waxman bill.

It's more likely that HBO was perceived by WASEC as attempting to get the jump on its competitors in the contest for affiliates. Since everyone assumes that signal scrambling will eventually be used, it seems unlikely that HBO's announcement will have any effect on the progress of the Waxman bill. Nevertheless, it seems poor judgement on HBO's part to have sought so much publicity on this question in the context of a push for tough legislation. Showtime officials have kept a lower profile during this round of the fighting. Showtime's announcement last year that it will eventually scramble its signal hardly caused a ripple.

It is generally believed that our industry is in its infancy, even though some of our members occasionally act like adolescents.

Deorge Dell

CORRECTION: The March CED misidentified Andrew J. Healey as the chief technician of the Rockland Cablesystem. He is, in fact, the regional engineer for American Cablesystems Corporation based in Peekskill, New York. CED regrets this error.

EDITORIAL OFFICES

New York

Editor George Sell

Assistant Editors Simon Applebaum, Karen Bloom Denver

Editorial Director Michael McCready

Managing Editor David Murdock
Assistant Editors Wayne H. Lasley, Margaret
Helminiak

Editorial Assistant Judith Schwall Washington

Washington
Associate Editors Peter Evanow. Craig Leddy

PRODUCTION

Traffic Director Vickie Champion
Assistant Vicki Wegman
Art Director Brad Hamilton
Assistant Art Director Cynthia B. Carey
Design Director Robert D. Tonsing
Artlists Earl V. DeWald, Becky Johnson, Elizabeth
T. Katzelnick, Shari Wajda
Typesetters Nancy Beggins, Fred Karstens, Ginger
O'Leary, Joyce Smith
Photo Editor Rob Steuhrk
Photo Technician William Ellis

ADVERTISING

Denver

Vice President, Sales Paul R. Levine Director of Marketing Brian Callaghan Account Executives

Lawrence P Dameron III, Cathy Lynn Wilson

Classified Manager Suzanne Sparrow Traffic Managers Barbara Coit, Pam Macy Customer Service Marcia Larson

New York Regional Sales Manager

Sherwood S. Sumner

OFFICES

Denver, Colorado 80205 -or- P O Box 5400-TA, Denver, Colorado 80217, (303) 573-1433 WashIngton Bureau 3800 N. Fairfax Dr., Arlington, Virginia 22203, (703) 522-3888 New York Bureau 488 Madison Avenue, Fifth Floor, New York, New York 10022, (212) 308-0415 West Coast Bureau 101 North Robertson Boulevard, Suite 206, Beverly Hills, California 90211, (213) 659-3965

Denver Titsch Publishing, Inc., 2500 Curtis Street,

Communication News



Harris Corporation Has New 3M Antenna

MELBOURNE, FLORIDA—Harris Corporation, Satellite Communications Division will soon be announcing a new three meter antenna system. **CED** has learned that the system, which will be called the Delta Gain System, will offer 10 to 15 percent higher efficiency and a lower noise temperature than any antenna presently in use at this aperture size.

The Delta Gain antenna is a new design and the total system package includes an electronic polarization control, low noise amplifier, and a new video system featuring a newly designed video receiver. Further details will be released prior to the NCTA Annual Convention in Las Vegas.

One-Way Addressable Application

COLUMBUS, OHIO—Pioneer Communications of America has a new one-way addressable system. "We have applied the addressable technology which Pioneer has been supplying for the past four years in our VIP two-way addressable converters to a one-way addressable design," said Bob Matsumoto, Pioneer president.

The Pioneer VIP one-way addressable system provides for single or dual cable operation with 58 selectable channels available on single cable, and 109 channels on dual cable. Forty-two of the channels are controllable on single cable, and 84 on dual cable, providing for preordered pay-per-event, non-pay discipline, headend tier control, narrowcasting and tier reconfiguration.

Designed for systems from 50 to 401 MHz, the VIP one-way addressable features standard, HRC and IRC channel alignments. It is designed to poll 15,000 terminals at a maximum interval of five minutes. A wireless remote unit will be available. A special feature is parental control capability.

Matsumoto said the complete system will be unveiled at the 1982 NCTA convention in May.

Tektronix Introduces FOTDR

BEAVERTON, OREGON—A new fiber optic time domain reflectometer (FOTDR) combining an exact loss and distance calibration ability with monolithic, sturdy and portable features has been introduced by Tektronix.

The Tektronix OF150 FOTDR is well suited to the maintenance and installation of fiber optic links in communications corridors because of its advanced ability to measure the amount of signal commonly lost through the spliced sections of a communications link.

Typically, fusion and connectorized splices lead to signal loss ranging from 0.3dB to 1.0dB. FOTDRs measure the loss and, if it is too high, the splice can be redone. The OF150 offers an advantage over previous FOTDRs in that installers can "see through" a greater distance from one end of the fiber output cable, saving time and effort by limiting the number of set-ups and moves.

The OF150 calculates signal loss by sending a radiant energy pulse through the fiber section being tested. Any energy lost as the pulse travels through is reflected, calculated and displayed by the OF150. Such testing is done routinely during the process of accepting, installing and maintaining the cable. The instrument also has a chart recorder and an LCD readout.

Currently, the OF150 is only available in the United States and Canada, but Tektronix plans to market it world-wide by June of 1982.

C-COR To Supply Equipment To Argentina

STATE COLLEGE, PENNSYLVANIA—C-COR Electronics. Inc., has been chosen to supply distribution electronics to Video Cable Comunicacion S.A., of Argentina, for use in construction of a cable television system which will exceed 1,000 miles in the city of Buenos Aires, and will be able to reach 10 million people.

C-COR's Systems Engineering Department will supply the design for the project. Delivery of equipment will begin in spring of 1982. As part of the overall program C-COR has trained Video Cable Comunicacion personnel in preparation for their construction program.

South American Cable

LOS ANGELES, CALIFORNIA—Intercable Inc. has entered into an agreement with the Ibarbia family, a group licensed by the Argentine government to construct and operate a cable television system for the city of Buenos Aires. Intercable Inc., a Los Angeles-based firm, will work as a consultant in the design and construction of the system with the support of RCA Cablevision Systems of Van Nuys, California, and the Windsor Pacific Corpora-

tion. Intercable Inc. and RCA cooperated in the development of the Costa Rican system and will be active in establishing several new proposed systems in South America and other locations worldwide.

Videotex Group Petitions FCC

WASHINGTON, DC—The Videotex Industry Association of America is pushing for a speedy resolution from the Federal Communications Commission on the issue of teletext transmission. In reply to the recent rulemaking commentary received at the FCC, the VIA reaffirmed its position that broadcasting content regulations should not apply to teletext.

While not taking a position on the adoption of a single technical standard, the VIA proposed that stations be free to provide teletext without FCC authorization.

Other proposals seek station authority to operate on a subscription or advertiser-supported basis without approval or notification; to sell or lease decoders; to offer teletext as an addressable service to be used for electronic mail; contract with information providers to prepare content and market services; to charge subscribers and information providers fees not based on common carrier rate or access obligations.

In stressing its belief that broadcast content regulations shouldn't apply to teletext, the VIA noted that some statutory content rules should be considered.

Business Notes



- * California Microwave, Inc. has announced receipt of a \$1.1 million contract from Communications Satellite Corporation (COMSAT) for ground communications equipment to be provided by the company's subsidiary, Satellite Transmission Systems, Inc. (STS). STS will provide 61 Intelsat satellite receivers and associated automatic control interface equipment to be installed in the COMSAT earth stations at Etam, West Virginia; Brewster, Washington; and Andover, Maine. The voice communications satellite receivers are from a new line of ground communications equipment recently introduced by STS.
- ★ Oak Industries Inc. today reported record operating results for 1981, with a 51 percent increase in net income on a 32 percent gain in sales. Oak claims it ended 1981 with a backlog of \$224.5 million,

highest in its history. Sales in 1981 were \$507,119,000 compared to sales of \$385,586,000 in 1980. Net income for the year amounted to \$30,350,000. In 1980, net income was \$20,082,000. Earnings per share in 1981 were \$2.23 on 13.6 million average common shares outstanding. For the previous year, earnings per share were \$1.85 on 10.8 million average common shares outstanding.

- ★ A \$270,000 order has been placed with C-COR Electronics, Inc., by GE Cablevision of Grand Rapids, Michigan, for specially designed mid-split amplifiers for Grand Rapids' cable traffic control system. Under the deal, C-COR will provide Grand Rapids with the amplifiers for the B-Trunk of its dual-trunk system. The system calls for a 150-300 MHz forward bandwidth with a reverse bandwidth of 5-88 MHz. To meet Grand Rapids' needs, C-COR will modify its standard mid-split amplifier for traffic control use.
- ★ Scientific-Atlanta Inc., has received an order for its high-speed broadband data modems from Manhattan Cable for use in that company's business communications network. The Model 6402 T-1 modems will provide high-speed communications capability for a number of commercial businesses for which Manhattan Cable provides communications

- services. Scientific-Atlanta has also received a \$2.5 million order from **Southern Cable Systems** of Waycross. Georgia for equipment for 41 complete cable television systems to be built in Georgia and Alabama. For each of the 41 systems, Scientific-Atlanta will provide a five-meter satellite earth station, a two-bay headend, receivers, distributiuon equipment, taps, passives and coaxial cable. Delivery is scheduled over a 24-month period beginning in February 1982.
- * Cablevision of Connecticut has selected S.A.L. Cable Communications Inc. to supply CATV equipment valued in excess of \$2.5 million for the construction of Cablevision's new system in Fairfield County, Connecticut. The purchase agreement between Cablevision and S.A.L. covers three years, and involves electronic components, hardware and tools. The new system will wind through 1,800 miles of Southwestern Connecticut, including the cities of Greenwich, Norwalk and Stamford. Construction of the system began in January, and S.A.L. is delivering the equipment to Cablevision's Fairfield County construction center in Norwalk
- * C-COR Electronics Inc., has announced that Times Mirror of Irvine. California, has placed equipment orders

- for three of their cable systems in the East. The systems, located in Beaver Falls, Pennsylvania; Toronto, Ohio; and Weirton, West Virginia, will begin taking shipments of trunk amplifiers, extender amplifiers, main line passives and accessories immediately. The system extension in Toronto will be using 270 MHz bandwidth equipment as will the Weirton system. The Beaver Falls system extension will install 400 MHz equipment.
- ★ BMM National announces the opening of their Dallas, Texas facility, the second of ten planned schools. The first technical course will commence on April 12 with a planned two-week (80 hour) training program every other month. In addition, there will be a one-week (40 hour) installation course twice a month. Representatives from CATV manufacturers and other product lines will assist in making this the finest training facility of its kind
- ★ Bay Cable TV Associates of Marion, Massachusetts, has signed a \$1.8 million, 12-month purchase agreement for addressable converters with the Jerrold Subscriber Systems Division of General Instrument Corporation, a Jerrold spokesman said today. All of the converters will be 58-channel digital remotecontrolled 400 MHz Jerrold STARCOM

NEW

OPPORTUNITIES FOR PRODUCTIVITY AND PROFIT

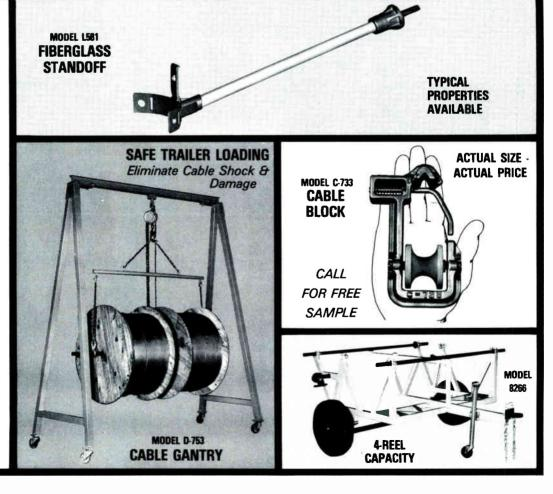
and there is more —
a new cable brake,
a new small cable
puller and a mini
dual cable block.

If It Isn't Lemco, It Is Something Less.



LEMCO TOOL CORP.
R. D. 2, Box 330A
Cogan Station, PA 17728
See us at NCTA Booth #1406.

1-800-233-8713



units furnished with Jerrold STARBASE Add-On Addressable Descramblers. Roughly two-thirds of the units will be used in a new Bay Cable system in Weymouth, near Boston.


- ★ Anixter-Pruzan and 3M's Dynatel department have announced an agreement giving Anixter exclusive distribution of Dynatel cable and fault locators for the CATV industry.
- ★ Pioneer Communications of America Inc., has received a commitment from Perry Cable Television Corporation for purchase of 35,000 BC-2002 cable television converters during 1982. The BC-2002 is one of Pioneer's line of 36-channel, tunable converters designed to fit compatibly in systems to 440 MHz.
- ★ PTL Television Network is expanding its studio in Charlotte, North Carolina, with RCA equipment valued at approximately \$3 million. The equipment on order from RCA here includes five TK-47 triaxial cameras, two TKP-46 portable studio cameras, three TR-800 one-inch video tape recorders, a graphics generator, and two Grass Valley production switchers, a 1600-7K and a 300-3AN.
- * Microdyne Corporation has announced the development of a new

- manufacturing technique for its parabolic antennas. The technique was developed by Microdyne's antenna subsidiary. Antennas for Communications, and features cost saving techniques that will eventually be passed along to commercial consumers. The process is a vacuum assisted, resin-injected technique. This method of manufacture results in a substantial reduction in labor costs. AFC's accomplishment was acknowledged at the 37th annual conference of the SPI Reinforced Plastics/Composite Institute by the award of first place in the electrical/electronics division. According to Microdyne spokesman Alan Greenlaw, the curing time for finished antennas is now about two hours but the company is trying to bring that time closer to one hour.
- ★ Biro Engineering has developed a computer program, the CATV industry's first, according to the company, which produces customized, computer calculated and computer drafted CATV antennatower, antenna-array designs. The program contains the parameters of all the TV stations in the United States, Mexico and Canada and works with any type of antenna/antenna-array configuration installed on guyed or self-supporting towers. According to the company, the computer calculated array dimensions are exact, providing maximum protection

- against co-channel, adjacent channel and second harmonic FM transmitter interference. A three-dimensional computer drafted picture is also available as an option.
- ★ Scientific-Atlanta Inc. has received a \$3.3 million order for 54-channel set-top terminals from Matrix Enterprises Inc. of Franklin, Tennessee. The order is in addition to Matrix Enterprises recent \$2.5 million order for Scientific-Atlanta CATV headend, earth station and distribution equipment and coaxial cable, bringing the total order to \$5.8 million. Equipment from both orders will be used in building a new cable system in Blount County, Tennessee, owned by Countywide Cable TV Inc., Alcoa, Tennessee, a subsidiary of Matrix Enterprises.
- ★ Comtec Inc., which provides cable television service to 40,000 subscribers in the Hilo, Hawaii area, has ordered 5,000 Model KS 58-channel digital set-top converters from RCA Cablevision Systems for use by the cable system's customers. The RCA KS Series converters feature a microcomputer design that incorporates frequency-synthesized tuning with AFC for automatic channel tuning. The converters, available in set-top or infra-red cordless remote control models, use a 16-position pushbutton key pad with LED display.



DISCOVER THE BENEFITS OF OUR MULTIPLE-BEAM ANTENNA

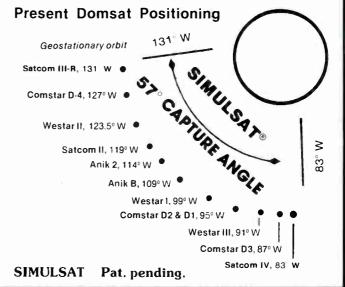


Only SIMULSAT® can see all domestic satellites at once with consistent performance on each satellite. In other words, with Simulsat you can see from Satcom III-R (131°w) to Satcom IV (83°w) with the performance characteristics of a 4.8 meter antenna.

The benefits of Simulsat to a cable company or broadcast station are numerous. Consider the time and money saved with one Simulsat installation, compared with adding another dish every year and building an antenna farm. Installation crews, cranes and permits require valuable time and energy.

Simulsat requires less real estate and maintains a lower profile than an antenna farm. It also provides a flexibility not available with 3 or 4 fixed antennas. With Simulsat, the quick and easy placement of a feedhorn on any satellite provides a feed for redistribution, teleconferences and special events, without interrupting your programming on the other satellites.

Simulsat represents a new generation of antennas. If your company seeks the best that today's technology has to offer, then let Simulsat be your plan for the future.





WESTERN OFFICE 3353 S. Highland Drive, Suite 514 Las Vegas, Nevada 89109 (702) 733-9658 EASTERN OFFICE 895 Central Florida Parkway Orlando, Florida 32809 (305) 851-1112

Structuring Two-Way Cable TV Technologies

By Ernest O. Tunmann, president, Tele-Engineering Corporation

his article covers the broad range of uses of state-of-the-art coaxial cable transmission systems for integrated video, voice and data transmission. It describes the four levels of a nationwide broadband coaxial transmission system that would permit the transfer of high speed data, voice and video. The Regional Interconnect System Architecture (Level 3)—"the missing link"—is discussed in detail relative to frequency spectrum, capacity and equipment requirements.

It is my firm belief that the business transmission system of the future must combine high speed data, voice and video. Anything short of such a network will ultimately fail.

It is my firm belief that both cable operators and communication managers throughout the business community must learn the basics of broadband communications, PCM multiplexers and broadband switching.

What we have before us is a merger of computer technology with broadband transmission and switching technology.

It is also my belief that the cable operator of the future must become familiar with common carrier regulations

and set up common carrier subsidiaries for business communications, or be bypassed by more aggressive entrepreneurial organizations.

We will take you through the nuts and bolts of broadband communications and will

- describe the regional interconnect system architecture
- analyze the spectrum efficiency of the regional interconnect cable
- describe the regional communications center of the future
- leave you with some thoughts, milestones and recommendations on how to get from here to there.

Hierarchy of nationwide systems

Figure 1 describes the various levels of broadband communications.

There are four levels:

Level 1: The in-plant broadband network, also called the local area communications network or the office of the future. It provides high speed data, voice and video communications throughout a building or a group of buildings. Traffic to the outside world, or interplant communication, cannot always be established by business-owned earth stations and, therefore, a broadband cable connection

Level 2: The broadband cable connection is the Cable TV Distribution System and the Institutional Cable that will develop into the Industrial Cable. Transmission of voice, data and video will arrive at the Hub of the local cable company. Distribution of locations within the franchise area will be performed by the cable company. Regional and long distance traffic will be grouped and switched to Level 3, the Regional Interconnect System.

Level 3: The Regional Interconnect System, or "the missing link", collects broadband transmissions from a group of local cable companies and forwards the traffic to the Regional Communications Center. The RCC will be the switching center for regional and long distance transmissions. Regional transmissions will go to other cable company hubs. Long distance transmissions will be forwarded

Figure 1

Level	Broadband voice/data/video	Transmission Medium	Opera	itor
1	· In-plant	· MW	Busine	ess and
	- Intra Business	- Video Cable	Indust	ry
	- Local Area Network	- RF Cable		•
2	- Inter Business	- RF Cable	Cable	Company
	- Intra Town			
3	- Inter Town	- RF Cable	unkno	wn
	- Intra Region	- MW	Specie	alized
	- Long Distance	- Fiber	•	on Carrie
4	- Inter Region	- Satellite	SBS	AT&T
	-		MCI	WU
			SPC	

Figure 2

Ethernet	Xero
Arc	Datapoin
Primenet	Prime Compute
Mailway	Wang Laboratorie
Wise ,	Wang Laboratorie
Mitrenet	Mitre Corporatio

to the operating satellite communications carrier of your choice.

Level 4: The satellite communications carrier will complete the nationwide long distance connections and route all broadband communications to the appropriate Regional Communication Center.

As you know, Level 4 is well established and is waiting for you to close the gap of Levels 2 and 3. The level revolution is just getting started to interlink in-house computers and rebuild the internal telephone system using digitized voice.

Large industries will not wait for you to make up your mind on Levels 2 and 3. They will establish their own communication center and go directly from Level 1 to 4 (MACOMNET). Medium size and small businesses with the need for regional and long distance high speed data will be the best target.

Level 1 networks

There is an ongoing parallel development to Cable TV Distribution systems in the business community. Intra- and Inter-Plant Communication Systems are going broadband.

Some examples of these services are shown in Figure 2.

These systems are mostly baseband systems and handle speeds from 9.6 Kbps and 56 Kbps to 10 Mbps. In all cases and related developments, the goal is to develop an integrated voice/data communication system that can deliver 56 Kbps data and digitized voice to every office desk, and to permit high speed communication between terminals and computers integrated with digitized voice PABX systems.

Tele-Engineering Corporation just completed a dual mid-split facility at Brown University in Rhode Island. The system will be used for video, camera surveillance, security, energy management and data transmission (see figure 3).

To satisfy the University Campus' needs for multi-terminal to multi-computer interconnection, a SYTEK Local Net System 20 has been chosen. Any terminal can communicate with any computer connected to the system at 9.6 Kbps data rates. The system uses a Carrier Sense

Figure 3

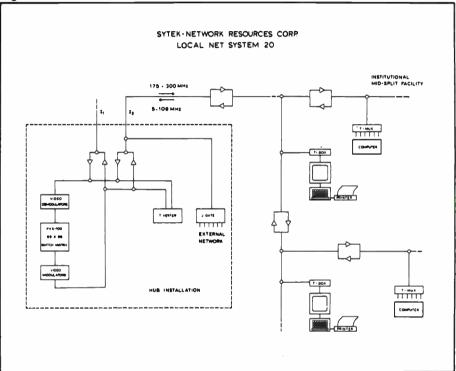
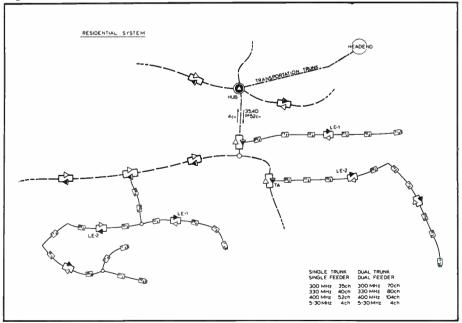


Figure 4



HOW TO STEAL THE SHOW.

orogen 14, 4 A os ... /14/2/3-/3

SCRAMBLED CABLE TV? Buy or build your own decoder and beat any scrambling system. Impossible to detect. Send \$5.00 for complete plans and parts list. Newest schematics avail, just tell us your cable system, mfr. and model #. P.O. Box JG, Rockaway, Mich.

CATI OF U


"I for cable

R

tir

cι Sy

HOW TO STOP IT.



Vitek multi-channel traps provide more security for your premium channels.

No matter how sophisticated a scrambled Pay-TV security system is, as long as the service goes into a home, it's vulnerable. For once it's inside the home, subscribers can clip wires, un-do security screws, buy "black boxes" and come up with ways you haven't even dreamed of to take your Pay-TV service for a ride.

Industrywide, theft of service translates into an operator's nightmare of up to \$140 million annually*. And as cable systems increase their Pay-TV services by adding 2, 3, 4 and more premium channels, the temptation to cheat will increase just as dramatically.

Trapping outperforms scrambling.

That's why major MSO's and independent cable systems alike are turning to Vitek traps to protect their programming and their revenues. They already know how trapping outperforms scrambling schemes in effectiveness and in reducing costs.

Traps are more effective because they can block out up to 4 separate channels or other combinations of tiers, *before* they enter the home. That eliminates the chance of cheating by subs who don't pay for the service. And, best of all, trapping means zero degradation for your pay subscribers, compared with

reconstituted decoding techniques.

With today's multi-TV set homes, traps are more economical because they eliminate the need to install one or more descramblers inside every home in your system. That means substantially lower overall costs, whether you are adding new pay service, bidding on new franchises, or rebuilding your existing system. And only Vitek traps have a patented construction that makes them virtually maintenance free.

Vitek is the most effective trap.

When it comes to Pay-TV security, the most effective method you can use is trapping. And the most effective trap is Vitek. That's why over a thousand cable systems are already using Vitek single and multi-channel cable traps to protect their revenues.

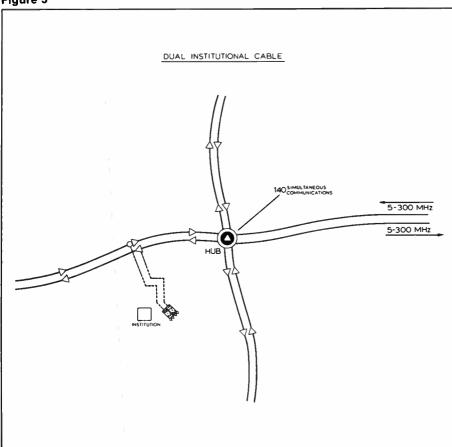
Make sure you maintain the profit in your pictures by calling Vitek today at (201) 287-3200—before anyone else tries to steal your show!

VITEK Electr 4 Gladys Coun Edison, N.J. 08 Tel. (201) 287	t 817	a subs	EK AUGAT
I am concinterested in:	emed about my	Pay-TV reve	nues! I am
	☐ Upgrading Sys	item	
	☐ Rebuilding Sy		
	0 1	_	
	□ New Franchis	e Proposal	
	□ New Franchis	e Proposal	
	□ New Franchis	e Proposal Telephor	ne
Name	□ New Franchis	· 	ne
Name Title	□ New Franchis	· 	ne

*Based on a Kagan report of monthly revenues in The Pay-TV Newsletter, April 30, 1981, and conservative estimates of a 10% piracy rate.



Figure 5



Multiplex Access/Collision Detection (CSMA/CO) philosophy and works on RF frequencies. All stations listen to the circuit. If the link is idle, the station requiring to transmit proceeds and listens for its own signal (echo) to confirm the transmission. Should two stations transmit simultaneously, the transmissions collide and each station attempts to retransmit after a random delay. 20 stations can be handled in a 300 KHz assignment, or 400 in a 6 MHz video channel.

Collision detection lives in the environment of small systems such as Local Area Networks. In large cable TV distribution systems long delays are to be expected due to cable propagation to reduced data transfer rates.


Level 2 architecture

Figure 4 (see page 17), shows a typical Residential Cable TV Distribution System featuring a Hub location in the geographic center with a number of trunk lines feeding the various parts of town. The more trunks you have emanating from the Hub, the better your position with respect to future data traffic, as we will see in a little while. Old-fashioned tree systems will require rebuilding.

Present Distribution System Architecture includes:

Single 300 MHz-35 ch Dua! 300 MHz— 70 ch

LECTRO STANDBY POWER FIVE YEAR WARRANTY



After five years of field operations in the heaviest lightning areas of the U.S.A, Puerto Rico and Mexico, where the most frequent power failures occur, we found by the records kept that Lectro Standby Power supplies had such a low failure rate we could offer a warranty unprecedented in power supplies in the cable industry.

That means there is no cost to you other than shipping charges to and from our factory, unless the unit has obvious physical damage. We will repair at no charge, and return the unit within one week of receipt.

Lectro has proven that you do not have to pay high prices for reliability.

Our five year warranty now gives you further proof of this. Sales over the past three years show that Lectro is now the leader in standby power.

Why not use the leader in your system!



Lectro Products

P.O. Box 567 • Athens, Georgia 30601 (404)353-1159

Southwest Office (214) 492-2545

Status Monitoring Interface Available

330 MHz-40 ch 400 MHz-55 ch

330 MHz- 80 ch 400 MHz-110 ch

All the above features, when equipped, a sub-low transmission band in the reverse direction which can carry 4 video, or 6 MHz assignments between 5-30 MHz on each cable.

In newer systems we also find an institutional loop, typically a mid-split Institutional System. Originally designed as a simple school interconnect system, it became a tool to obtain franchises—a give-away to the town. It is commonly pictured as the town's communications system for teleconferencing, city computer interconnect and city or countywide telephony. The spectrum consists of 21 channels in one direction and about 14 channels in the other direction.

When you look a little deeper into existing installations, you do not find much switching mechanism in the Hub to establish these services. Tele-Engineering Corporation developed the PVS-100 Programmer for 7-day switching of up to 96×96 video matrices, and up to 10,000 switching functions per week. We've only sold a few so far. But if the Institutional System would be extended into the industrial areas in town, it will become a powerful tool for voice, data and video.

Figure 5 shows a more powerful version of the institutional interconnect cable. It features 2 cables, 54-300 MHz, or

Figure 6

Manufacturer Model

System/Level

A. Distribution Scanning Systems

Tele-Engineering

Residential System

Tele-Dat II TD-8900

Level 2

Tele-Engineering Tele-Dat II TD-9000 Institutional System

Level 2

Point-to-Point Systems

Scientific-Atlanta Series 6400

Institutional System

CATEL

Series 3000

Regional Interconnect System

Level 3

Level 2



52 Channels

the FS 3D-VS Professional SLM has Built-in Quality Features . .

- ± 1.0 dB Accuracy
- Electronic Auto. Shut-off
- New High-Impact case with Accessory storage
- AC/Battery Operation: 3 types of Battery Options; Nicads, Alkaline or

Available at major CATV Distributors Call or write for free color brochure

75 West Forest Avenue, Englewood, New Jersey 07631 201•569-3323 General representative for Europe: Catec AG Luzern/Switzerland, Habsburgerstr 22. Tel. 041-23-90-56 Telex: TELFI 78168.

Phasecom has the only all "SAW" line of headend electronics!

It's our cutting edge.



*SAW... it stands for "Surface Acoustic Wave" Filter. It makes for super reliable vestigial sideband signals with superior performance characteristics. Now it is being delivered in every modulator, demodulator and heterodyne processor that we make, standard or HRC.

A STEP AHEAD IN HEADENDS...
this significant step forward in headend
processing is exemplary of Phasecom's
philosophy and effort to bring you
"hands off" reliability as well as the best
performance and price in the industry.

PHASECOM CORP

6365 Arizona Circle, Los Angeles CA 90045 213/641-3501 Telex: 181899 35 channels in each direction. As we will see later, this cable arrangement seems to be the desirable architecture for high density traffic within the franchise area of a town or hub area.

Data rates and equipment

What kind of transmission rates can we then expect to handle in interconnecting Level 1 with Level 2 over cable TV distribution systems? Also, what kind of transmission rates can we expect to handle from single residencies?

Data rates for home services like security, energy management, data inquiries, meter reading and home banking or shopping will be 300 bps. Computer terminals and electronic mailing will use approximately 1,200-9,600 bps. Data rates for business services like security, data inquiries and energy management would be comparable to that of home services. But data requirements would be substantially more at 9.7-56 Kbps, while digitized voice would use 64 Kbps and PCM combined T1 would use 1,544 Mbps. All data rates from homes are essentially low or medium speed. There may be a high speed requirement in the forward direction to the home such as video or page selection.

What kind of equipment is available to carry these data rates on the Level 2 residential and institutional networks of a cable distribution system? There are many equipment developments in existence that I could not begin to describe because of lack of space. Just to name a few: Pioneer, E-Com, AMDAX, Tele-Engineering Corp., Scientific-Atlanta, CATEL and many more are entering the market every day.

What I would like to do is to concentrate on one type in each of the equipment categories in order that we can engineer the Level 2 and Regional Level 3 data transmission system. The two basic categories of data transmission are shown in figure 6 (see page 21).

Distributed scanning equipment

A distributed scanning system such as the TD-8900 can handle up to 65,000 low speed terminals anywhere on the residential system. With 1 Mbps scanning rate, all terminals are addressed and have responded in less than two seconds.

Figure 7 (see page 24), shows the general purpose of the TD-8900 design and its usefulness for a variety of data services such as security, energy management, camera surveillance, data inquiries and home computer data transmission

There can be up to 16 different service categories within one system. Each category has a separate RS-232C port through which the data stream can either be connected to the telephone net or to PCM multiplex equipment for Level 3



Scientific-Atlanta offers rental equipment and replacement parts when you need them

It sometimes happens. Even the toughest, most well-designed cable TV hardware can go down — often due to failure in a single circuit board or component.

That's why we at Scientific-Atlanta support our customers with complete inventories of rental equipment and replacement parts.

If you have an emergency, call our toll-free number, and we'll ship the parts or components you need from one of our regional service centers. In most cases, we ship in 24 hours or less.

How to order

To save time, you can order the parts you need directly from our comprehensive Product Support Catalog. For your free copy, just clip the coupon below. Or call us toll-free at (800) 241-1966.

Scientific CI Atlanta Communications

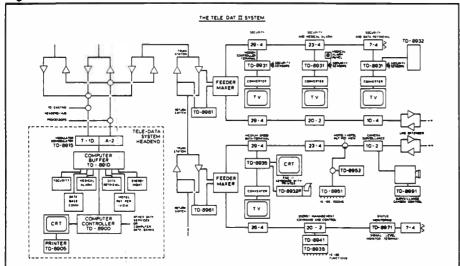
CED 4/82

Box 105027, Dept. A-R, Atlanta, Georgia 30348

Please send a free copy of the Scientific-Atlanta Product Support Catalog.

Catalog.	
Name	
Title	
Company	
Address	
City	
State	Zip
Business Phone ()

Figure 7



(Regional Interconnect) transmission. Data terminals talking to each other on the same system are coupled by an interlinking of two RS-232C ports. The front end computer is used for system status monitoring and billing records.

The Tele-Dat II, TD-8900, system transmits an address of 16 bits and an 8-bit command signal to any terminal. In turn, the terminal answers, when addressed, with a 4-bit category code and 8 bits of information. The TD-8900 scans each terminal in the sequence of near to far on

each trunk station area and expects an answer in accordance with a precisely measured delay time.

Should a terminal fail to respond, an instant alarm is noted on the first scan cycle. Each terminal is equipped with a communication bit, a power standby bit, tamper switch bit and a converter disconnect bit. The alarms are registered in the system computer front end and alert to immediate maintenance and follow-up action. In the forward direction, up to eight commands are available for pay-per-

view, energy management or other forward messages.

A terminal modem controller can be expanded to a medium speed data terminal by multiple addressing. Speeds up to 9,600 bps can be accommodated in one unit. (See figure 8, page 27).

For data applications, an RS-232C interface module is added permitting a direct interface with an ASCII terminal. The beauty of this design is the multipurpose use of a Modem controller terminal. At the same time, it can serve as a security modem, an energy management controller, a slow speed data inquiry unit, a pay-per-view controller and a medium speed data modem.

This means that five or more categories of service can be accommodated in the same unit and all separately billable. The unit is of rugged construction, designed for garage or basement installation and features a 4-hour power standby battery. Multiple security services can be provided on one system, simply by assigning appropriate category numbers. Medical alarms can go directly to the operating ambulance service or hospital. Multiple energy management control systems can also be established on the same system. Competition is invited.

The cable operator is the transmission company and provides the opportunity to operate energy management services to any new local venture that desires to do so. Data base computer connections can be offered to any subscriber with a home terminal. The RS-232C interface is a part of the modem controller. Various data base and home computer-to-home computer connections can be accommodated on the same system. This system incorporates the flexibilities that are dictated by the cable TV industry. The operator can offer one service category and add other service categories as they become available, or when they appear to be revenue producing.


The Tele-Dat II, TD-8900 system, operates with pulse width modulation in order to assure a high resistance to ingress noise. Noise tests have been conducted and indicate error-free transmission at signal-to-noise ratios of 16 to 18 dB. The use of pulse width modulation, however, reduces the spectrum capability of the system limiting data transfer speeds to 9,600 bps.

The Tele-Dat II, TD-9000 system, is in design for use on the institutional network. Here, ingress noise is not a problem and better signal-to-noise ratios can be assured. Utilizing phase modulation, a much improved handling capability will be achieved. Speeds up to 56 Kbps can then be handled with the same distributed scanning concept.

Point-to-point equipment

The Scientific-Atlanta Series 6400

A wide spectrum of communications engineering services.



COMPUCON has been the chief innovator in communications engineering services since 1968. Today, COMPUCON'S professional staff of scientists, engineers, and technicians supports a worldwide client base with a wide spectrum of communications engineering services including:

- Satellite Earth Station Coordination Studies and Site Selection
- RFI Measurements
- Terrestrial Frequency Planning (for Common Carrier, Private, CARS and STL Microwave)
- Field Survey
- Cellular Land Mobile Systems Engineering
- Systems Engineering and Consulting Services

For information about how COMPUCON can work for you, call or write:

COMPUCON, INC Marketing and Sales Department P.O. Box 401229; Dallas, TX 75240 214/233-4380

where communications mean business!



point-to-point modem can handle T1 speeds of 1544 Mbps in a small portion of a video channel assignment. Figure 9 shows the direct connection between two businesses requiring voice and data over broadband cable using the Series 6400 RF modem. Scientific-Atlanta features Model 6402 modem transmitting data rates of 1.544 Mbps in a 750 KHz band. Model 6403 modem features data rate of 1.544 Mbps in a 500 KHz band. The goal is a T2 modem carrying 4 T1, or 1.544 Mbps data streams on one video channel. Modulation is coded amplitude phase shift keying requiring signal-to-noise ratios of better than 30 dB.

This equipment is then ideally suited for point-to-point applications over midsplit or dual 300 MHz (Level 2) institutional network. It is not a good approach on subsplit residential systems with high ingress noise contributions.

One comment has to be made relative to the D4 terminal equipment shown. The D4 channel bank can derive 48 voice channels out of a T1C (3.152 Mbps) circuit. The D4 channel bank belongs to a family of commercially available PCM multiplex equipment. T1 carriers at 1.544 Mbps can transmit 24 voice channels using a D3 channel bank.

Commonly used data rates for information and digitized voice are shown in

Figure 10

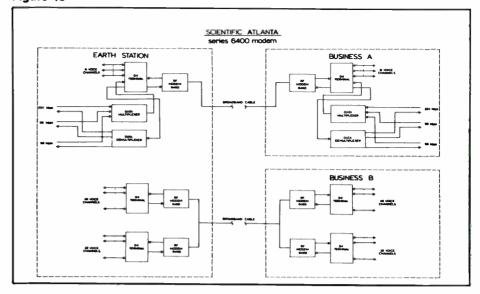


Figure 10. Figure 11 (see page 31), shows the block diagram of a CATEL, Series 3000 FM, modem in combination with a TRW/Vidar, DM 12A, PCM multiplexer. The Vidar equipment combines 12 T1 circuits, or 12 × 24 voice channels (288) into a 19 Mbps data stream that is fed into a 15 MHz CATEL FM modem. At the earth station, the 19 Mbps bit stream is demodulated and fed to either earth station or

central office. This concept is compatible with Bell PCM hierarchy and broadcast quality video signal.

The utilization of FM technology makes this transmission system an outstanding tool for Level 3 transmissions. FM technology permits the cascading of cable TV amplifiers without inherent cumulative noise effect. This means that transportation trunks interlinking cable system hubs can be designed and will transport integrated video voice and data streams over long distances without signal degradation.

Level 3 architecture

Now that we have taken a look at the available building blocks for data and voice transfer on coaxial cable, we can model the broadband transmission system of the future. We see the long distance segment of the broadband voice/data/video network accomplished by satellite transmission. A geographical region will feature a Regional Communications Center (RCC) that becomes the Central Office for regional broadband communications. Coaxial 0.75" transportation trunks are connecting the RCC with the individual cable system hubs (Level 3).

The cable system hubs are the collection and routing points for local broadband transmission within the cable system area (Level 2). Level 1, the in-plant broadband communications system is not shown, but can easily be visualized (see figure 12, page 32).

Microwave and fiber optic links can be used for some applications in the Level 3 regional interconnect. As we will see in the following, however, it appears that microwave has inferior traffic capacity handling properties if compared with coaxial cable. Fiber optics, on the other hand, is a technology that may be considered for short distances. The state of the art is such that many years will go by

Figure 8

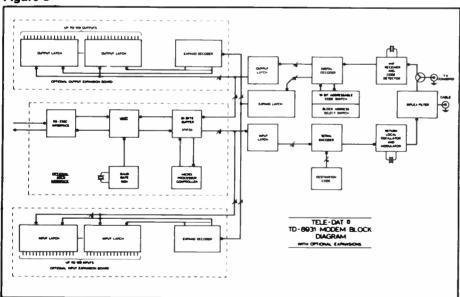



Figure 9



TECHNICAL ISTHE PLP

At Preformed Line Products, technical competence takes on a lot of different meanings.

It means research, engineering and testing. Stringent quality control and modern manufacturing techniques. Innovative products. Field support. The unparalleled expertise of our people.

What it all adds up to, though, is one thing: Understanding your needs — for power transmission and distribution, telephone, CATV, ocean systems, and a myriad of special industries.

For over 30 years we've been solving your toughest cable dynamics problems. Aeolian vibration, tensile stress, galloping, oscillation...we know them all. And we've got

the know-how and products to help you solve them.

That's a PLP Difference that pays off every day for all of the industries we serve. And for you.

WE TEST AND TEST.

Quality, reliability, dependability... they all depend on testing. This 198,200 lb. rated VARI-GRIP™ dead-end survived

 a 303,400 lb. tensile test. The cable didn't.
 Result: another passing grade for Preformed.





TECHNICAL SUPPORT IN THE FIELD.

PLP people go looking for trouble. Using field instrumentation, we study the effects of different terrain, temperature, tension loads, wind speed and direction. All to provide the most comprehensive technical advice and counsel for our customers.

COMPETENCE DIFFERENCE.



RESEARCH AND ENGINEERING FACILITIES.

With the newest R&E Center in the industry we can simulate virtually any of the natural forces that imperil conductor, strand, cable or product. The finest minds and machines, all committed to your future.

SOLVING PROBLEMS.

The problem: abrasion and fatigue that shortened this conductor's life. Our diagnosis: galloping. Why consult us? Simple. We've earned international recognition as experts in the dynamic motions of conductors and cables.

PRODUCT KNOWLEDGE AND KNOW-HOW.

We're committed. Whether it be the dynamic or static testing of strand and attached guy terminations in the lab or the field, Preformed is adding daily to a broad knowledge base of product data and application techniques.




HIGHLY QUALIFIED AND EXPERIENCED PERSONNEL.

Since we pioneered and adapted the helical concept to create a full line of products, we've accumulated over three decades of data — and all that expertise is yours for the asking. Give us an opportunity to try and solve your toughest problems now.

Preformed Line Products, P.O. Box 91129, Cleveland, Ohio 44101. Or call 216/461-5200.



We make the difference.



In a recent CableVision reader survey conducted by the Opinion Research Corporation, CableVision was proclaimed the undisputed leader in cable news and information

•2 out of 3 subscribers said they would select CableVision as their only source of cable TV industry information! • 77% of those surveyed keep CableVision for reference

to articles and advertisements!

 About twice as many CableVision subscribers over all other cable publications rate CableVision as the 'best' in industry coverage and presentations in all areas! CABLEVISION—Your best source for cable industry

news and information. To subscribe, call or write: CableVision

Circulation Dept. P.O. Box 5400-T.A. Denver, CO 80217



before fiber can truly be recognized as a broadband long distance medium and compete in a cost effective manner with coaxial cable. A look at the spectrum efficiency of coaxial cable transmission systems will prove this point (see figure 13, page 31).

Level 2: Frequency utilization

Level 2 is the local hub area cable TV system consisting of the Residential and Industrial cable systems. The forward spectrum of the residential system is predominantly reserved for entertainment video. There are, however, two unused video assignments that qualify for data transmission. In our example, A-1 and T-10 are used for Tele-Dat II, TD-8900, Distributed Scanning System Transmission.

Due to marginal signal-to-noise conditions on the sub-low return spectrum, this transmission may not be feasible without the use of feeder branch switching equipment at trunk amplifiers. Proper hub design calls for 3 or 4 trunk lines serving separate segments of a town. Assuming such an architecture, a total of 8 Tele-Dat II systems and up to 520,000 low speed terminals could be accommodated. For voice/data transmission, the frequency spectrum of the Industrial Cable in a midsplit configuration is more appropriate.

One channel assignment has been used for Tele-Dat II distribution scanning system. Video needs for teleconferencing and video origination programs are covered by reserving 3-channel allocations. This leaves us with 8 video allocations or 48 MHz that can be used for voice/data systems. Using the S.A. Series 6400 modems, 32 T1 systems or 56 Kbps data circuits can be accommo-

The lopsided nature of the mid-split cable is further enhanced by the fact that transmission around IF frequencies is not feasible. As a result, there are 8 unused forward video channel assignments that may be used for forward high speed data or teletext.

Next, we have the dual 300 MHz Institutional/Industrial System (see figure 14, page 36). Here, we find a total of 40 two-way video channel assignments. Assuming that we set aside 2 channels for Distributed Scanning Systems (Tele-Dat II, TD-9000), we could serve 130,000 low and medium speed terminals on each trunk. Setting aside 5 channels for video teleconferencing and program origination, a total of 33 video channels are available for voice/data traffic. Using S.A. Series 6400 modem equipment, a total of 132 T1 systems with 3,168 digitized voice or 56 Kbps channels can be accommodated.

This is a powerful voice/data and video transmission system that certainly could satisfy all voice and data needs within the Level 2 community for many years to come.

Level 3: Frequency utilization

Traffic engineering dictates that a substantial number of communications conducted by businesses are of regional and long distance nature. Unless a company has located all its facilities within a cable system area, it will require communications to locations outside the system area.

Substantial traffic requirements then exist between the Hub and the RCC. Figure 15 (see page 38), indicates the powerful capacity of a dual 400 MHz system. There are 55 video channel allocations in each direction. Because of the length of this dual .750 transportation trunk, we will use CATEL FM, Series 3000

modems and divide our frequency spectrum into 16 MHz slots. The result is 21 FM video assignments that could be arranged as five video plus 16 voice/data channels. This choice will produce 192 T1 systems with a total of 4,608 digitized voice or 56 Kbps circuits.

Level 3—the missing link

As we see in figure 16 (see page 38), it is not necessary to run a dual 400 MHz cable between each hub and the RCC. The number of interconnect cables is a direct function of the traffic requirement. Figure 17 shows a single, a dual and a triple regional system with shared spectrum utilization.

Even in the case of the triple shared system, an average of 60 T1 systems (1440 voice) and two video channels can be accommodated for each of the three

Figure 11

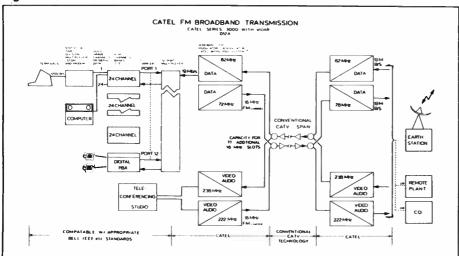
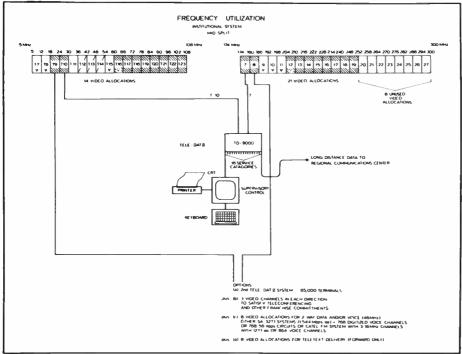
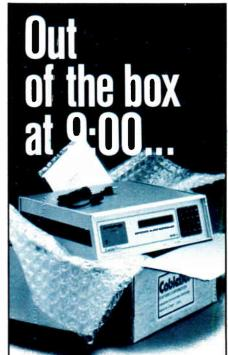


Figure 13





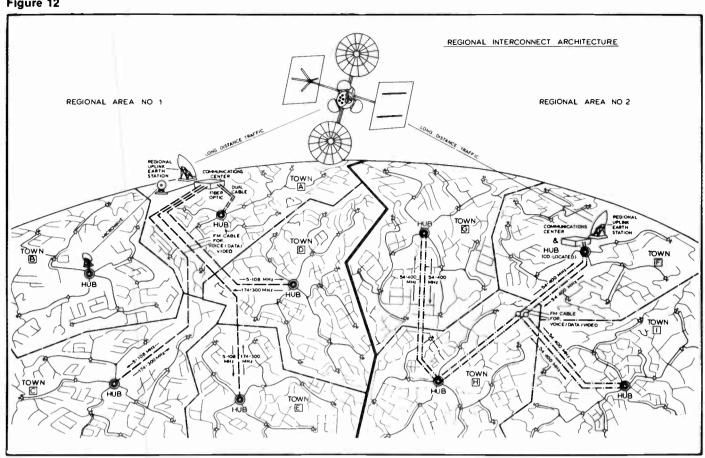
Only Cablebus can put you in the cable alarm business in a day...and for under \$10,000.

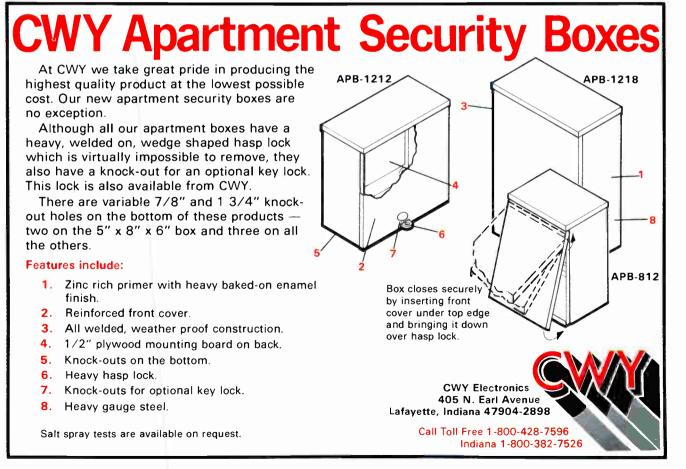
At CableBus we've worked hard to design the best cable alarm system available today. One that will work on your existing cable under all usual fringe-noise conditions. Will stand up to the rigors of 24 hour daily usage with only occasional minimum maintenance requirements. And will respond in plain English language with printed and electronic displays.

In short, a system that will make it easy for you to take quick advantage of the profitable cable security business.

Call or write for names of CableBus system users. They'll tell you that best is better than biggest.







TELE-WIRE

for Immediate Availability of all CATV equipment



TELE-WIRE SUPPLY CORPORATION

122 CUTTER MILL ROAD

GREAT NECK, NEW YORK 11021

Call TELE-WIRE Collect: 516-829-8484

PENNSYLVANIA

780 MAIN STREET SIMPSON, PENNSYLVANIA 18407 717-282-2340 TEXAS

614 AVENUE K EAST GRAND PRAIRIE, TEXAS 75050 214-988-3226-3227 TEXAS ONLY - 800-442-9926 800-527-1646 MICHIGAN

P.O. BOX 57346 COWLING ROAD THREE RIVERS, MICHIGAN 49093 616-273-9534 800-253-2069 FLORIDA

6111 PORTER WAY SARASOTA, FLORIDA 33582 813-371-3447 FLORIDA ONLY 800-282-3952



The new Oak MiniCon™ System. It's affordable addressability for operators with 8,000 or fewer subscribers—operators who need the cost savings, management information and marketing opportunities that come with addressability, despite their smaller systems.

MiniCon delivers the most important capabilities of Oak's larger TotalControl™ addressable system at a lower cost suitable for smaller operations. Like TotalControl, MiniCon allows headend control of every terminal in the system with up to 56 channels and 16 tiered program levels.

It helps smaller systems build revenue through more program options and better control.

It offers a much shorter payback period than other addressable systems because it costs just \$21,000 to install with two scrambled channels.

And it's a way to enter the addressability market with a smaller operation, then upgrade to TotalControl when your customer base demands a larger system. All you do is change the headend hardware with no terminal or distribution changes.

Like any addressable system, MiniCon offers complete security. The decoders will unscramble only authorized programs. Any terminal can be activated or deactivated from your central office, eliminating late payment problems and pirated decoders.

MiniCon is a truly integrated system, including individuallycoded home terminals, a secure scrambler, a computer system and home terminal control hardware. It comes with fully documented computer software and is used in conjunction with standard frequency synthesized 300 or 400 MHz TotalControl home terminals.

Since we've miniaturized the size and cost of our MiniCon System, there's no reason for you to forego the advantages of addressability because your operation is limited in size. A call to our toll-free phone number will bring you more information about MiniCon. Call 800-323-6556 (in Illinois 800-942-6345) and ask for the Oak Communications Systems Information Desk.

We're Oak Communications Systems, formerly Oak Communications CATV Division, and we haven't forgotten operators of smaller cable systems. After all, we were once a small company ourselves.



Oak Communications Systems
P.O. Box 517 Crystal Lake, Illinois 60014
Subsidiary of Oak Communications Inc.



hubs. There is complete flexibility in system design and traffic engineering. Standard cable TV design practices apply. Shared facilities can be upgraded to dedicated links by overlashing two more cables in the shared section.

Both microwave and fiber optics would have a hard time competing with such a simple architecture. It appears that coaxial broadband facilities are the correct choice at this time and for many years to come.

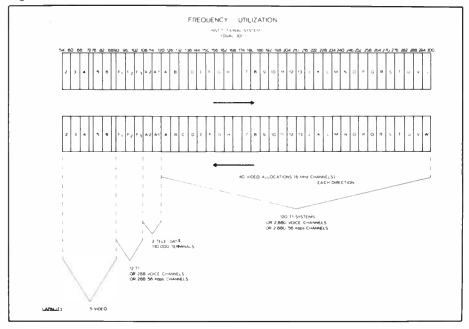
One word of caution with respect to reliability. It appears essential to keep outages of such a facility to an absolute minimum. An availability of 99.99 percent is recommended. Such a reliability can only be assured by employing standby power supplies with no-break features and fully redundant trunk amplifiers. In addition, sophisticated status monitoring equipment should be used that will provide a computerized evaluation of signal levels and carrier-to-noise ratios measured at all amplifier stations.

I have covered the transmission properties of both Level 2 and Level 3 broadband systems to some extent in the foregoing. Let us now have a look at the equipment complement that will be required at the various locations.

Level 2 Hub Sites

The Level 2 hub site presently may


Figure 14



incorporate some modulator and alphanumeric generators for automatic news channels, local origination and public access. The equipment layout of the future will require routing and switching equipment for video; routing and switching equipment for distributed scanning systems such as the Tele-Dat II, as well as data multiplexers and routing/switch-

ing equipment for point-to-point data transmission.

Figure 17 (see page 45), indicates these 3 separate routing and switching categories. On the left, we see the equipment arrangement for video channel switching. Utilizing a standard PVS-1007-day programmer with video switching matrices, video channels can be switched



COLOR DIGITAL WEATHER/MESSAGE

AFFORDABLE BY DESIGN

Only \$4,225° COMPLETE: Including the cost of a factory wired and tested HEATHKIT WEATHER COMPUTER!

BEI has interfaced the CG-800 "Marquee" to the Heathkit digital weather computer for a low cost color digital weather and message channel.

Booth 3207 NAB

CHECK THESE STANDARD FEATURES:

- Keyboard
 Four message pages
- Crawl line with 1000 characters
- RS-170 Color Sync System
- Color background generator
- Automatic centering
- Page by page display time
- Random page display
 AND MORE¹

P.O. Box 937-Olathe, Kansas 66061 Toll Free 1-800-255-6226 In Kansas 913-764-1900 TWX 910-749-6401



The new Video Recorder Control Unit from Monroe Electronics lets you automatically insert commercials from an unattended video cassette recorder. The Model 3000R-14 can be programmed to switch directly to the commercial tape or to include a short message or station ID from another source. A telephone interface lets you override the entire operation from any Touch Tone* telephone at any remote location.

Two important features highlight Monroe's 3000R-14 Video Control Unit.

■ A diagnostic SELF-TEST MODE enables you to check out the entire sequence of operation without actually starting up the machine.

■ A DTMF decoder allows use of STOP, REWIND or LENGTH-OF-NEXT-COMMERCIAL cues independent of the program source cues.

If you've been losing income because of missed commercials, call or write today for literature and prices.



MONROE ELECTRONICS, INC.

216 Housel Avenue, Lyndonville, NY 14098 Phone: 716/765-2254

*Touch Tone is a registered trade mark of AT&T

Our Agile 24 satellite receiver system makes things perfectly clear.

Standard Communications' new Agile 24M/S satellite receiver system does everything a broadcast studio model does—except cost as much.

does—except cost as much.

The Agile 24M is a highly cost-effective, reliable satellite receiver featuring advanced circuitry like a fully synthesized phase-lock-loop tuning system, a pre-selector tracking filter, and a PLL demodulator. Dual conversion design converts the incoming signal twice for better selectivity and image rejection. The threshold extension circuit reduces noise by as much as 2 dB on dark scenes, delivering a static threshold as low as 5.5 dB carrier-to-noise. That means blacker blacks in dark scenes, with reduced sparkles.

The Agile 24M is a 24-channel, stand-alone master receiver with sufficient gain to drive as many Agile 24S slave receivers as required to satisfy any satellite communicatons system. The unique Agile 24S slave receivers offer all the operating features of the Agile 24M with the exception of the first block down converter. The active amplifier loop-through design of the Agile 24S is cost-effective, eliminating need for redundant passive power dividers.

Nearly all critical adjustments and test functions can be accomplished by accessing the front or rear panel of Agile 24/S receivers. The multi-function front panel meter permits zero tuning as well as carrier-to-noise metering, eliminating the need for special test equipment. Channel indicators display both transponder number and frequency in MHz.

The Agile 24 receiver system carries Standard's full technical support. System installation and alignment is facilitated by enlarged schematic diagrams and an illustrated technical manual. Standard's field engineers offer operator training as well as on-site repairs. Where factory service may be required, 48-hour turn-

around and a loan equipment plan are available to minimize system downtime.

Look to Standard to handle all your TVRO system needs with a complete line of LNAs, down converters, earth station antennas and microwave interference filters.



Standard Communications Corp. P.O. Box 92151 Los Angeles, California 90009 213/532-5300

In Canada: COMALCO LIMITED Unit 6, 6325-12 St. SE Calgary Albert, Canada T2H3K1 403/259-3101

...the TVRO System people



Figure 15

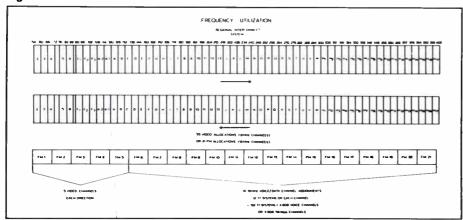
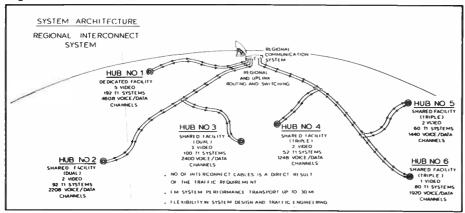


Figure 16



on a programmed basis between institutional loops and the residential system as well as between the Residential/Institutional systems and the Regional Communications Center (RCC). All programming is controlled and recorded from a CRT with keyboard and printer. All equipment is available now.

In the middle, we see the Distributed Scanning System Computer with 16 RS-232C outputs that can be arranged for loop back into the system, connected to the telephone line or transferred via D3 PCM terminals into the high capacity bit stream to the RCC. A CRT with keyboard and printer acts as system status monitor, supervisory control console and record keeper for billing. All of this equipment is available now.

To the right, we see voice/data modems (S.A. Series 6400), D3 or D4 PCM multiplexer banks, T1 routing switch matrices as well as 56 Kbps switches to provide switched traffic between two institutional loops, as well as from the institutional loops to the RCC. The supervisory and record control console is shown at the bottom. Sixteen MHz FM modems (CATEL 3000) are shown on the extreme right to transfer voice/data and video to and from RCC. All of this equipment is available now.

The cable TV system Hub will become the communication center for (Level 2)





Sheds new light on an exclusive quality product line.








DIAMOND has designed a new patented square washer with recessed center and unique spikes that grab the pole—providing double locking action at both ends of the thru bolt.

The bolt head, nut, and washers are permanently positioned during tightening. The anti-rotation feature eliminates those extra steps involved in squaring the washer and holding the bolt, saving time for the installer.

The "Pole Grabber" is made of high quality steel and galvanized to telephone specifications, assuring you of a product that will have a long, durable, rust-free life.

Try the new efficient and economical one-step Locking Washer ... Another quality product designed for the man on the line.







PUTS TIMES TECHNOLOGY TO WORK FOR YOU

To deliver the superior dielectric performance you need, Times' Cable Television Division harnessed the latest advances in polymer chemistry and molecular engineering to create T4: a new generation of gas-injected dielectrics for trunk, feeder and drop cables.

T4 is a unique system of highperformance polymers and innovative process technology. It culminates a two-year program of research and development by Times' team of materiel scientists to produce a hard, tightly-structured foamed dielectric with outstanding strength and longterm durability. What are Times' four T4 secrets? Proprietary nucleating agents, controlled adhesion, tailored polyethylene resins, and new rheological extrusion processes.


We put them together and now we have it! T4—Times' answer to your need for superior performance in total bandwidth systems.


Controlled Bonding for Long Life

T4 provides an improved barrier between the center conductor and dielectric for long-life moisture protection. T4 also provides controlled adhesion for superior strippability.

Tough and Durable Foam Structure

T4 high-strength resins and tight cell structure create a harder, tougher foam dielectric for easier handling, more reliable installation, and improved resistance to kinking and deformation.





Outstanding Electrical Performance


T4 provides a more uniform cell structure to give you improved structural return loss and outstanding attenuation performance.

Total Product Line

The T4 foam dielectric system is available in Times' full line of coaxial trunk, feeder and drop cable, ready now for specification on your next build.

To find out more about how this new dielectric can help you, call your Man From Times today. You can also contact us at 358 Hall Avenue, Wallingford, CT 06492, telephone (800) 243-6904.





Now available in Bridgers and Line Amplifiers

We've added bridgers and line amplifiers to our feedforward product line to provide you with the most efficient cable system available. Now, the complete line of Century III feedforward products will meet your total system needs — from the headend to the subscriber.

Feedforward trunk amplifiers, bridgers and line amplifiers are available for sub-split, mid-split, and high-split configurations of one-way and two-way systems operating from 220 MHz to 450 MHz. Century III trunk amplifiers feature 22, 26 or 30 dB operating gain; our bridgers offer a varjety of gain blocks; and our line amplifiers have enough usable gain to eliminate end-of-line line extenders and backfeeding taps.

Give Century III a call today. We'll give you feedforward

answers on how to build a system with the least number of active devices, and show you how it outperforms conventional systems at a lower cost per mile.



CENTURY III ELECTRONICS INTERNATIONAL, INC.

The feedforward company

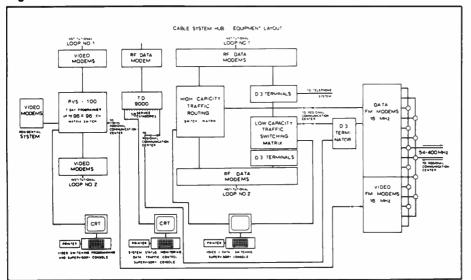
3880 E. EAGLE DRIVE, ANAHEIM, CA 92807 • PHONE (714) 630-3714 • TWX 910 591-2720

Western U.S. 3880 E. Eagle Dr. Anaheim, CA 92807 Phone: (714) 630-3714 TWX 910 591-2720 Eastern U.S. 2250 Highway 78 Snelhville Plaza Snelhville, GA 30278 Prone: (404) 972-8903

1580 Rand Ave. Vancouver, B.C. V6P3G2 Phone: (604) 263-0911 Telex 04-55490 Europe Electro Service N.V. Kleine Nieuwendijk 40 B-2800 Mechelen, Belgium Phone: 15-216726

See us at booth #1552.

Figure 17



switched broadband traffic within the Hub area, as well as for regional and long distance traffic (Level 3 and 4).

Level 3 RCC equipment

The Regional Communication Center (RCC) acts as the switching point for regional and long distance broadband traffic. Its equipment complement is similar to that of the Hub center except more powerful. Figure 18 (see page 46), shows coaxial cable facilities entering on

the left from four different hub sites. Each of the broadband transmissions received consists of video and voice/data. The video channels are routed to PVS-100 video matrix switches that arrange for the circuit switching to either or both distant hub sites (regional traffic), or to the earth station facility (long distance traffic). In a very similar manner, 19 Mbps data (12 T1 channels) are switched between regional and long distance traffic. Lower speed voice/data transmissions are switched at

the 56 Kbps level (voice channel) after going through 12-port PCM multiplexer and D3 channel banks.

It can readily be seen that good compatibility between video and voice/data exists and that there is total flexibility in circuit routing and traffic grouping. The detailed design of a Regional Communication Center only depends upon initial traffic requirements and growth projections

Summary and conclusions

In summary, we conclude that twoway cable TV technology, as it is presently used for the delivery of entertainment video, can become a powerful voice/data and video carrier.

The equipment technology also is commercially available to form local, regional and long distance segments for high speed data and digitized voice transmission. Broadband switched networks can and should be developed now to satisfy the information transfer requirements of the '80s.

The cable operator has to familiarize himself with the technology of broadband data/voice communications in order to be able to partake in the ongoing communication explosion. The rewards are many times those that can be derived from the delivery of entertainment services.

CWY Cable TV Pedestals

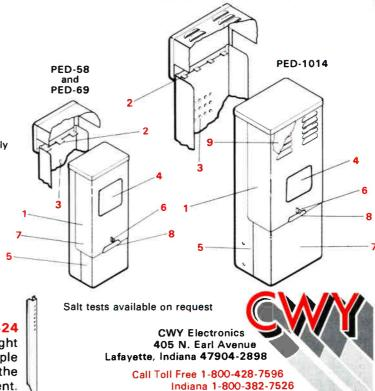
Built in our tradition of quality workmanship, CWY is proud to introduce our new security pedestals. There is no other pedestal on the market today that offers this kind of heavy gauge, built-to-last, welded construction at a more reasonable price.

Consider these features:


- Rectangle design for maximum use of space and ease of installation.
- Hinging system that allows cover to come completely off and yet is easy to open and close.
- Knock-outs in the back for simple installation. (Large unit has multiple knock-out holes for added flexibility.)
- Silk screened warning signs for safety and your protection.
- Finish that has a zinc-rich primer and then heavy baked enamel to withstand years in the elements.
- 6. Heavy hasp lock for complete security.
- Attractive light green color for good appearance in residential areas.
- Finger hold for convenient, easy opening.
- Heavy screened louvres in large pedestal only.

Stakes S-24

Stakes are all painted an attractive light green to match pedestals and have multiple holes for easy installation no matter what the height requirement.



A brand new no-wait CATV item now at your B-T distributor:



the high quality **ESM Earth Station** Modulator

Introducing the allnew Blonder-Tonque ESM Earth Station Modulator, Nowinstock near you.

It's reliable and tamper resistant. Easy to install with just a signal strength meter. The ESM is available channel 2 through 13. and Mid-Band

Designed specifically for TVRO use, it comes equipped to take the video and audio from a satellite receiver output.

And it carries an attractive price, too.

Call your Blonder-Tongue distributor for details. And any time vou need anything in CATV equipment.



Blonder-Tonque Laboratories Incorporated

One Jake Brown Road Old Bridge, NJ 08857

Distributors

Anchorage, AK Anixter-Pruzan (907) 274-8525 Batesville, AR Davco Electronics (501) 793-3816

Irvine, CA Anixter - Pruzan (714) 556 - 6270 (800) 854 - 0443 Los Angeles, CA

Cable TV Supply Co (213) 264-4440 (800) 421-4692 CA Only (800) 252-2098

Santa Ana, CA Anixter-Pruzan (714) 556-6270

Santa Clara, CA Engineered Comm & Svc Industrial Products Div (408) 988-7681

Torrance, CA
Western CATV Dastributors
(213) 539-8030 Littleton, CO

Mega Hertz (303) 797-7900 (800) 525-8386 Midwest Communications (305) 592-5355

Sarasota, FL

Dow Electronics (813) 365-3393 Atlanta, GA Anixter-Pruzan (404) 449-6533 800) 241-5790

Decatur, GA

Cable TV Supply Co (404) 981-9220 (800) 241-2332 Addison, IL Cable TV Supply Co (312) 543-9800

Elk Grove Village, IL Anixter-Pruzan (312) 640-1156 (300) 323-6645 Melrose Park, IL

Graybar Electric Co (312) 345-2620 Lafayette, IN Electronics (317) 448-1611 Lenexa, KS North Supply Co (913) 888-9800

Lanham, MD Midwest Communications (301) 577-4903 Iron Mt., MI Klungness Elect Supp (906) 774-1755 St. Paul, MN

DF Countryman Co (612) 645-9153 St. Louis, MO Anixter · Pruzan (314) 423 · 9555 (800) 325 · 8058

Cinnaminson, NJ Cable TV Supply C 16091 829-0100 8001257-7245

Wharton, NJ Anixter-Pruzan (201) 328-0980 (300) 631-9603 Great Neck, L.I., NY Telewire Supply Corp (516) 829-8484

Brecksville, OH Cable TV Supply (216) 526-0919 (800) 321-8068 OH Only (800) 362 9122 Cincinnati, OH

Midwest Communications (513) 651-1904 Forty Fort, PA Sterling Telecom Co Sterling Telecom (717) 288-7471 Hershey, PA

TVC Supply Co (717) 533-4982 (800) 233-2147

Horsham, PA

Toner Cable Equipment, Inc (215) 675-2053 (800) 523-5947 PA Only (800) 492-2512 Columbia, SC

Hesco, Iric (803) 254-4575

(803) 234-4575 **Austin, TX** U.S. Television Systems (512) 454-8628 TX. Only (800) 252-9742 **Grand Prairie, TX** Cable TV Supply Co (214) 988-1841 Metro (900) 527-6482

Houston, TX Anixter-Prusar (713) 674-8035 (800) 231-5006 Cable TV Supply Co (713) 681-6141

(800) 231-8220 Seattle, WA Anixter-Pruzan (206) 251-6760

(20b) 251-6766 (80t) 426-482; Clarksburg, W.VA Midwest CATV (304) 622-4700 N. Vancouver, B.C.

Charles L. Thompson, Ltd (604) 987-9388 Scarborough, Ontario
Trans-Canada Electronics Ltd
(416) 698-7940

More On Stereo Satellite Audio Formats

The February issue of **CED** contained a tutorial article on stereo satellite audio services by David Large of Gill Cable Television, a rebuttal by Dom Stasi of Warner Amex and a further tutorial by Ned Mountain of Wegener Communications. In the interest of furthering discussion of the relative merits of various systems, we present here Mr. Large's reply.

In his rebuttal to my article on stereo services (**CED**, February 1982), Mr. Stasi apparently misunderstood some of the issues that were raised. I would like to take this opportunity to clarify them.

Subcarrier Frequency

That the choice of 6.62 MHz for the L+R subcarrier frequency was made by marketing may remove that issue from a discussion of the relative merits of the transmission method, but it certainly does not remove it as an engineering issue. If a standard 6.8 subcarrier were employed, then I as an operator could use a normal 6.8 subcarrier demod as a backup monaural audio feed should the stereo processor fail. This would go a long way toward equalling the redundancy inherent in the CBS system with its separate 6.8 monaural subcarrier.

I might add, though, that were I an operator who felt that simulcast television sound was of limited value to my total basic product, I would certainly object to a program supplier attempting to force me into that option because he felt that he knew better than I how to package my service.

Microwave Linked Signals

Mr. Stasi apparently is under the impression that we would promote the use of a standard baseband video output for subcarrier recovery. As he points out, this port is specifically low-pass filtered to eliminate such signals. We, of course, are well aware of that. On the other hand the MICRODYNE 1100 TVR (X24) receivers we use provide means for removing the low pass filter so as to create a true wide bandwidth deemphasized output including the subcarrier structure. Since accessing subcarriers at a different port than video requires the special filtering outlined

in my article so as to be fed to an FML link, I was merely expressing my disappointment that a wide bandwidth deemphasized signal was not usable as it is with the CBS format. Since writing the original article, we have done further research, and have tentatively concluded that wideband deemphasized output without low-pass filtering may, indeed, be usable, certainly good news for operators with remote TVRO's.

Dolby Encoding

I do not for a minute dispute the many advantages of Dolby noise reduction techniques, nor do I dispute Mr. Stasi's analysis of the limitations of standard satellite sound transmission techniques. I fully agree with his reasons for wider subcarrier deviation and only mentioned it is "non-standard" to alert operators that it does not conform to that most commonly used deviations for satellite delivered television sound subcarriers.

My point on Dolby encoding was merely that since the currently installed base of Dolby equipped FM receivers is so low, the noise reduction advantages will largely be lost. All lofty motives on our part aside, the chances of the consumer electronics industry significantly changing its interest in Dolby FM techniques because of the presence of a handful of cable television auxilliary audio services seems rather slim.

Standards

At the SCTE Spring Engineering Conference in Boston, Ned Mountain, in his excellent presentation, stated what I feel to be the most rational position on standards. He agrees with the need but feels that the time for setting those standards is two years from now when the market and the technology are more mature.

David J. Large joined Gill Cable TV four years ago, has held the position of Chief Engineer, and was recently promoted to the position of Vice President of Engineering. His previous five years were spent as head of the CATV engineering group at Avantek. He holds a BSEE from the California Institute of Technology and is a Senior Member of the SCTE.

Our repair team will jump at the chance to fix your busted fraznatz.



Bless 'em, they love a challenge. And the little tinkers know their head-ends from their attenuators, too. So give us your worst shot and we'll give it our best.

Results-oriented professionals, our people are trained and experienced in repairing all makes and types of CATV equipment. Supported by state-of-the-art technology, they can fix almost anything short of cats and bad marriages.

Fast Turnaround: Our normal turnaround is two to four weeks. We will do emergency repairs on request (24- to 48-hour turnaround). With the industry's largest inventory on hand, there are few delays waiting for parts.

Guaranteed Results: Quality workmanship is backed by the Broadband Performance Guarantee: If it's been through our shop and still doesn't perform up to specs or better, return it and we'll make it right. No charge. No hassle.

Cost: Our repair rates are competitive. Call our toll-free number 800-327-6690, and ask for our Repair Price List.

When you think repair, think Broadband. For more information, call or write Broadband Engineering, Inc., 211 Commerce Lane, Jupiter, Florida 33458.




See us at the National Show - Booth No. 1608.

STOP! LOOK! LISTEN!

STOP! Don't make a decision on a one-way addressable system until you talk to Pioneer. **LOOK!** Examine the Pioneer solution to your needs for one-way addressability. **LISTEN!** Hear what our customers are saying about Pioneer quality and service. Then listen to our competitors' history with their addressable products.

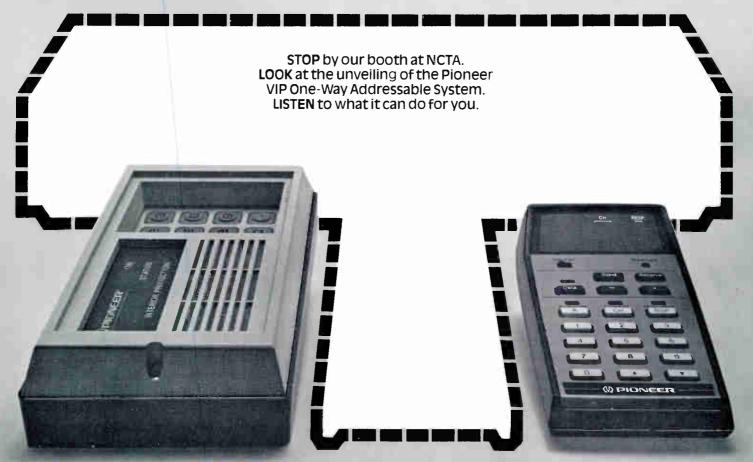
What makes Pioneer's VIP One-Way Addressable System superior?

■ Over 4 years experience with field proven addressable technology; experience you can trust. ■ Numerous controllable channels. This means you can configure channels and groups of channels the way you want. ■ The industry's most powerful anti-theft, anti-tampering features, the result of our years of experience with two-way addressability. ■ Hardware and software easy for you, the operator, to use. ■ Easy to use subscriber terminal. (Remem-



ber Pioneer has been successfully making consumer products for many years.) The One-Way Addressable terminals are mixable with Pioneer's popular BC-2000 and 3000 Series converters. As a part of the Pioneer VIP System, the One-Way Addressable technology is one phase of a total systems approach to addressability.
Guaranteed long-term product availability, so you'll not be left with obsolete terminals. Pioneer's record for keeping delivery and service commitments. You can depend on us. Priced competitively with other one-way systems of lesser quality. Service calls defeat the purpose of these systems, so quality and flexibility should be the number one deciding factor.

These facts are only a few of the reasons to be sure you stop, look, and listen to Pioneer before you buy. Call us today or see us at NCTA for all the facts.



MPIONEER

PIONEER COMMUNICATIONS OF AMERICA, INC.

2200 Dividend Orive Columbus, Ohio 43228 (614) 876-0771 § 1981, PIONEER COMMUNICATIONS OF AMERICA, INC.

his month's **CED** product profile features video/audio modulators. Used in cable operating system headends, the device is typically rack-mounted in configuration with demodulators which allow for the implementation of external switching capabilities. While the mod/demod with switching configuration is more costly than the use of processors, its headend alternative, the mod/demod approach, permits greater flexibility for the system operator, particularly those carrying a broad range and mix of programming services.

An attempt has been made to identify critical specifications for the models featured in spite of the complexity and variety of modulators on the CATV hardware market. For the purpose of comparison, those modulators primarily designed for CCTV or MATV applications have not been included.

Most manufacturers offer several options that are delivered factory installed while others offer a modular design so that system operators can configure and/or replace modules as needs dictate. Several models permit employing incremental or harmonic system operation. Eight of the 14 models shown in the following chart feature a surface acoustic wave vestigial sideband filter either as a standard special feature or as an option, and as many offer phase lock capability as well. All models can be mounted in the standard EIA rack (19" wide) including the Phasecom models which can be mounted two side-by-side or one with a blank extender.

The basic unit cost (without options) will vary depending upon the amount purchased and other factors. As usual, **CED** suggests that the manufacturers be consulted for costs and any other information required for design and purchasing decisions.

Signal processors, demodulators and other headend equipment, along with the many other equipment elements of operating CATV systems, will be featured in future issues of CED magazine. Next month's CED Product Profile will feature two-way interactive cable residential security systems.

Product Profile



Modulators

Model	Output Frequency	Output Level	Aural to Visual Ratio	Spurious Outputs	IF Input Level	Input Level	Differential Gain and Phase	Tilt or Sag	Input Level
Blonder- TVM 4930	Chan 2-13; optional sub-band, IF, Mid-band, Super-band.	+56 dBmV,	, Old B: -10 dB to -20 dB	ridge, Ne -60 dB at full output	w Jersey	.5V peak to peak for 87.5% depth of mod	1dB, 3° adjustable to 1°		245 mV rms for 25 KHz deviation
CADCO, Mod. w/Processor option	Garland, Texas Chan. T7-13, mid-band, super-band, HRC	+60 dBmV	-10 dB to -20 dB	-60 dB at full output	+40 dBmV ±3 dBmV	.5V peak to peak for 87.5% depth of mod.	.5 dB; 1°	1% on 60 Hz sq. wave	.25 V rms for KHz deviation
Catel, Sa TM-2300	nta Clara, Calif Chan: 2-13: mid-band. super-band	ornia +54 dBmV	-12 dB to -27 dB	-60 dB at full output		5V peak to peak for 87.5% depth of mod.	.5 dB, 1°		
TM-2400	Chan. 2-13, mid-band, super-band	+54 dBmV	-12 dB to -27 dB	-60 dB at full output		.5V peak to peak for 87.5% depth of mod.	.5 dB; 1°		
Electron ECA Mod.	Consulting Ass Chan. 2-13, mid-band, ' super-band	±57 dBmV	rove, O -6 dB to -20 dB	kiahoma -60 dB at full output	N/A	Less than 1 V peak to peak for 87.5% depth of mod.	N/A		
Fung Eng IF TM-4170	gineering, San Chan. T7-13, mid-band, super-band hyper-band	Carlos, Ca +56 dBmV	lifornia -3 dB to -20 dB	-60 dB at full output	N/A	1 V peak to peak for 88% depth of mod.	1 dB; 2°		
Gardiner TM-2400	Communication Chan. 2-13, mid-band, super-band	ns Corpor +54 dBmV	ration, H -12 dB to -27 dB	louston, -60 dB at full output	Texas	.5 V peak to peak for 87.5% depth of mod.	.5 dB; 1°	3 1 - 1 3 10 1	
Jerrold E CMMS Commander IV	Division, General Chan T7-13, mid-band, super-band HBC	el Instrume +66 dBmV	-5 dB 10 -25 dB	-60 dB at full output	+37dBmV	Pennsylvania 5 V peak to peak for 87.5% depth of mod.	25 dB; .5°	1% on 60 Hz sq. wave	250 mV rms for 25 KHz deviation
Phasecol 2106	m Corporation, T7-13, mid-band, super-band hyper-band	Los Angel +60 dBmV	l es, Cal i -10 dB to -40 dB	ifornia -60 dB at full output	+33dBmV ±5 dB	.75 V peak to peak for 87.5% depth of mod.	.5 dB; .5°	1% on 60 Hz sq. wave	.4 V rms for 25 KHz deviation
2176	T7-13, mid-band, super-band hyper-band HRC	+60 dBmV	-10 dB to -40 dB	-60 dB at full output	+33dBmV ±5 dB	.75 V peak to peak for 87.5% depth of mod.	.5 dB; .5°	1% on 60 Hz sq. wave	.4 V rms for 25 KHz deviation
Precise I	Manufacturing (Chan. 2-13, mid-band, super-band hyper-band	Company, +60 dBmV	Tempe, -5 dB to -20 dB	Arizona -60 dB at full output	+40dBmV	.75 V peak to peak for 87.5% depth of mod.	.5 dB; .5 ⁶	1% on 60 Hz sq. wave deviation	.75 V rms for 25 KHz
RCA Cal	Chan. T7-T11, 2-13, mid-band, super-band hyper-band	ns, Van Nu +60 dBmV	uys, Cal -10 dB to -20 dB	ifornia -60 dB at full output	+48dBmV ±.5dB	.5 V peak to peak for 87.5% depth of mod.	.3 dB; .5°	1% on 60 Hz sq. wave	250 mV rms for 25 KHZ deviation
Scientific 6350	C-Atlanta, Inc., Chan 2-13, mid-band, super-band hyper-band	Atlanta, Go +60 dBmV	eorgia N/A	-60 dB at full output	N/A	5 V peak to peak for 87.5% depth of mod.	18 dB; .5°	1% on 60 Hz sq. wave	200 mV rms for 25 KHZ deviation
Triple Ci	rown Electronic Chan. T7-13, mid-band, super-band	es, Inc., Re +45 dBmV	xdale, (-10 dB to -20 dB	ON -60 dB at full output	+40dBmV	1 V peak to peak for 87.5% depth of mod.	.5 dB; 3°	1% on 60 Hz sq. wave	250 mV rms for 25 KHZ deviation

	Input Impedance	Freq. Response:	Metering	Controls:	Size H-W-D	Special Features	Options	Basic Unit Cost:
	600 ohms balanced	50Hz to 15 KHz, ±1 dB	Mod. meter, overmod. indi- cators for A/V.	Output level control, A/V ratio control, video level control, phase trimmer control.	194" x 19" x 11"	Balanced MIC Input with XLR connector, vestigial sideband filtering for adjacent channel systems.	Channel lock module; FCC group delay pre- correction network; video low pass filter; A/V AGC, video AGC; A/V separator	\$1,066
·	600 ohms balanced	50Hz to 15 KHz, ±1 dB	Mod. meter,	N/A	3½" x 19" x 14"	SAW-VSB filtering.	Processor plug-in; phase lock; FCC predistortion; video low pass filter; output up converters.	N/A
	600 chms balanced	50Hz to 15 KHz, ±1 dB	Illuminated mod. meter	A/V level controls	3%" x 19" x 12"	Step attenuator output control, ten pole band pass filter, tamper guard front	FCC group delay predistortion; non-standard connectors.	\$1,295
	600 ohms balanced	50Hz to 15 KHz, ±1 dB	Mod. meter,	AV level controls	31/1" × 19" × 12"	panel. Channel change by P.C. board assembly, ten pole band pass filter.	output up converters. FCC group delay predistortion; non-standard connectors.	\$945
	600 ohms	10 Hz to 15 KHz, ±.5 dB	N/A	N/A	5" x 19" x 6"	SAW filter for vestigial sideband; phase lock.	N/A	\$714
	600 ohms balanced		Mod. meter,	A/V level controls; visual/aural controls.	3%" x 19" x 14"	Adjacent channel operation	SAW-VSB filters: video switcher: defa controlled switcher: IF only output.	\$820
Ī.	600 ohms balanced	50Hz to 15 KHz, ±1 dB	Mod. meter	A/V level controls.	3½" x 19" x 12"	Channel change by P.C. board assembly; ten pole band pass filter.	FCC group delay predistortion; non-standard connectors.	N/A
	600 ohms balanced	50Hz to 15 KHz	Video mod and audio deviation meter	5 function switch for metering, front panel test points.	3½" x 19" x 17"	AGC; emergency alert override, slide-out drawer for maintenance; in-band scrambling compatibility; FCC group delay predistortion.	Phase lock; video and audio switch; timer controlled switching.	N/A
	600 ohms balanced or unbalanced	20Hz to 15 KHz, ±1 dB	N/A	Front panel test points.	3½"x8.35"x14", two side- by-side or with	SAW filter at IF; AGC; internal band pass filter; FCC group delay predistortion.	N/A	\$895
	600 ohms balanced or unbalanced	20 Hz to 15 KHz, ±1 dB	N/A	Front panel test points.	extender. 3½" x 8.35"x 14" two side- by-side or with extender	',SAW filter at IF; AGC; internal band pass filter; FCC group delay predistortion.	HRC system frequency synchronizer; HRC unity gain divider (8 way active splitter).	\$1,775
	600 ohms unbalanced	20 Hz to 20 KHz, ±1 dB	A/V mod LED indicator	N/A	3'4" x 19" x 14"	SAW filter.	Phase lock	N/A
	600 ohms balanced	50 Hz to 15 KHz, ±.75 dB	Six function meter module	Front panel test points.	5¼" x 19" x 16"	Automatic IF end aural switching; SAW filter.	High level IF switching; AGC; microwave aural carrier; baseband audio or microwave aural carrier; phase lock; meter module.	\$1,435
. > .	600 ohms balanced	30 Hz to 15 KHz, ±5 dB	Three function meter module	Front panel test points.	3%"x19"x19%"	SAW filter, FCC group delay predistortion.	Phase lock, automatic video switching, AGC, audio switch; audio mod limiter; IF switch; spectrum inversion; meter module.	\$1,340
	600 ohms balanced	50 Hz to 15 KHz, ±1 dB	N/A	Front panel test points.	3½" x 18" x 9"	Video and audio switching.	Phase lock.	\$950

Employment Opportunities/HelpWanted



"Leader in the Placement of Cable Television Professionals" Call Toll Free 1-800-433-2160

CHIEF ENGINEER—Heavy budget, training and supervision a must for this lucrative 500-mile New England system. Salary open

EDUCATOR/ENGINEER—Good knowledge of digital with climbing and hands-on skills. Rocky Mountain location. High \$20s

SENIOR STAFF ENGINEER—5 years cable plus EE degree for this excellent West Coast location.

STAFF ENGINEER—EE plus good technical writing skills for this excellent Southeast location. Mid

SYSTEM MANAGER—Small system in upper Midwest. Satary open. **CHIEF TECHNICIAN**—Good supervision a must for this excellent Virginia location. Low to mid \$20s. CHIEF TECHNICIAN—Strong headend and microwave experience a plus for this excellent Southeast location. To \$25,000.

CHIEF TECHNICIAN — Head up technical department in this small system in South Carolina. \$20K. MANAGER TECHNICIAN—Supervise 5 people in this small Florida system. \$20K

MANAGER TECHNICIAN—Owner wants to retire and bring in other Manager for this small system

LEAD TECHNICIAN — 20-channel system in deep South. Must be able to work alone. To \$16,000.

LEAD TECHNICIAN—Supervise 4 technicians in this excellent Southeast location. To \$18K. **LEAD TECHNICIAN**—First Class FCC preferred for this heavy travel position in Southeast. To \$20K. ACTIVATION TECHNICIAN—Heavy troubleshooting skills in this upper Midwest system. Salary

SERVICE TECHNICIAN—A real chance to grow with this growth-oriented investor in South. To

BENCH TECHNICIAN—FCC plus good theory for this large MSO in Northeast, \$20s.

SERVICE TECHNICIAN—Good position to advance to Lead Tech with this Texas MSO with Gulf

Coast location. Salary open.

MICROWAVE TECH—FCC license required for this West Coast position. Low \$20s.

LEAD TECHNICIAN—Heavy troubleshooting with microwave for this Indiana-based company.

JIM YOUNG & ASSOCIATES, INC.

ONE YOUNG PLAZA. 1235 RANGER HIGHWAY, WEATHERFORD, TX: 76086

Call for information about these and our many other opportunities nationwide. In Texas call collect (817) 599-7623

For Information on Classified Advertising Contact Suzanne Sparrow (303) 573-1433

ENGINEERING • TECHNICIANS OPERATIONS • FRANCHISING SYSTEM MANAGEMENT **POSITIONS AVAILABLE**



Jan Sather Cable Television Specialist 5031 South Ulster Suite 430 Denver, Colorado 80237 (303) 779-8890



Classifieds Work for You.

CABLE TELEVISION POSITIONS

(\$15,000,00 - \$60,000,00) We specialize in the placement of CATV personnel: Technicians, Executives, Marketing Managers, Sales Managers, Systems Managers, Engineers & MSO Presidents. All levels. positions & locations nationwide. Employers pay all fees - confidential, professional. Over \$4,000,000,00 in Salaried Positions Placed. Employee & Employer inquiries invited

> PHONE/RESUME **ALAN KORNISH** (717) 287-9635 **Key Systems** New Bridge Center, Kingston, PA 18704

A NEW CAREER IN FUTURE TECHNOLOGY Group W Satellite Communications

The technological leader in satellite communications is offering excellent career opportunities to Broadcast Maintenance Engineers. As a diversified satellite communications company, openings are available for Maintenance Engineers experienced in studio installation, studio maintenance, ENG/EFP maintenance, and satellite earth station maintenance. G.W.S.C. offers an excellent compensation and benefits program. Begin your career in the future now by sending your resume, including salary history, in confidence to:

Group W Satellite Communications
41 Harbor Plaza Drive, P.O. Box 10210
Stamford, Connecticut 06904
Attn: Bill Johnston, Manager, Technical Operations
M/F, G.W.S.C. is an Equal Opportunity Employer.

CATV SYSTEM DESIGN SUPERVISOR

We seek an experienced CATV system designer with supervisory background to direct activities of the systems design department and to perform design duties. This is an excellent opportunity with a growth company offering good benefits and salary based on experience. Please send resume to:

Personnel Director or call (800) 528-3066 TEXSCAN CORPORATION P.O. Box 27548 Phoenix, AZ 85061

An equal opportunity employer. M/F/H

Service & Trunk Technicians South suburban Milwaukee area

As a pacesetter in our field, career opportunities are better than ever. To meet our business demands, we have several immediate openings for individuals from ENTRY to JOURNEYMAN levels to work on Dual 108 Channel fully-addressable system. We offer good salaries commensurate with experience plus generous company benefits.

Qualified candidates should contact Mr. Marv Hansen, Plant Manager at (414) 282-6300 for immediate consideration, Viacom Cablevision, 7050 Industrial Loop, Greendale, WI 53129. An equal opportunity employer m/f.



Viacom Cablevision

TECHNICIANS

Are you a highly motivated self-starter ready for a new challenge? A growing Midwest, 400-MHz feed-forward, midsplit institutional, fully interactive two-way, 35-channel AML is seeking qualified maintenance technicians. Experience in trunk maintenance and sweep balancing.

Warner Amex, located in suburban St. Louis offers a highly competitive salary and benefits package as well as the opportunity for both personal and professional growth. If you want to work in an environment that encourages, enhances and rewards creativity call or write:

Warner Amex Cable Communications 9358 Dielman Industrial Drive St. Louis, MO 63132 Attn: Diana Burnson (314) 997-7570

Minimum order: 1 inch.

NATIONAL JOB OPPORTUNITIES!

REGIONAL ENG \$30,000+, N.E. MICROWAVE ENG \$25,000, N.E. CHIEF TECH ... \$22,000, S.E. CHIEF TECH ... \$25,000, N.E. PLANT MGR. ... \$25,000, N.E. TRUNK TECH ... \$17,000, S.W. MAINT TECH ... \$15,000, S.W.



Call MARK MAHAN (817) 571-2455, -2456

or send resume to:

1701 W. Euless Blvd. • Suite 120 Euless, Texas 76039

CABLE TV TECHNICIAN

Four years experience, design capabilities, management, electronic-mechanical skills. Fla., Ga. and Tex.

CABLE TV WIRING PERSONNEL

Experienced only, high-rise apartment capabilities in Florida. Send resume to:

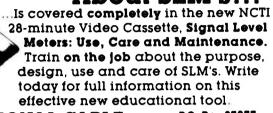
Advanced Cable Industries, Inc. P.O. Box 211 East Haven, CT 06572 Aftn: Construction Personnel

CLASSIFIED	ADVERTISING	MADE	EASY
-------------------	--------------------	-------------	-------------

To place your classified ad, simply fill out this coupon and return to: Suzanne Sparrow, Titsch Publishing, Cable Division, P.O. Box 5400 T.A., Denver, CO 80217. We will call you with the cost. Ad Copy:							
Address							
CityPhone	State	Zip					
Ordered by# Insertions							
Classified advertising rates are	\$40 per inch with freq	juency discounts available.					

Professional Services / Business Directory

All You Should Know **About SLM's**



NATIONAL CABLE TELEVISION INSTITUTE (303) 697-4967

P.O. Box 27277 Denver, CO 80227

ASSOC. INC. COTTEN S

Professional Engineers and Consultants

STRAND MAPPING **MICROWAVE**



SYSTEM DESIGN VIDEO AND

SATELLITE SERVICES

2222 So. Albion St., Denver, Colo. 80222 Phone: (303) 691-0617

那狗_子

Mega Hert; Sales

Manufacturers Represented:

- Avantek
- Blonder Tongue
- Broadband Engineering
 - Catel
 - CCS Cable
 - Computer Video
 - Control Technology •EEG Enterprises
 - Insulation Systems

 - Lindsey Products
 - LRC Electronics Rediline
 - Tripplite

 - Onan
 - Videotek Vitek

7061 So. University, Suite 210 Littleton, CO 80122 (303) 797-7900 (800) 525-8386

7308 North Granby Kansas City, MO 64151 (816) 741-1354

SUBSCRIBE TO



CABLE -**EQUIPMENT REPAIR** SPECIALISTS

MIDWEST CATV



ENGINEERING

7-10 DAY TURNAROUND.

Line Equipment: Power Supplies . Amps . Line Extenders • etc.

210 So. Byrkit St. Mishawaka, IN 46544 -219/259-8611-

FCC LICENSE COURSE

Cassette Recorded preparation for the new commercial FCC General Radiotelephone Operators license plus one week seminar in Boston, Detroit, Philadelphia or Washington. Our thirtieth year in the field of FCC license preparation.

Bob Johnson Radiotelephone License Training, 1201 Ninth St. Manhattan Beach. Calif. 90266

Phone (213) 379-4461

CONVERTERS

Over 21,000 in stock Jerrold, Oak, Hamlin, Stancomp, Tocom.

- **★ Competitive prices ★** * Prompt Delivery *

BRAD Cable Electronics Inc. P. O. Box 739 Schnectady, NY 12301 (518) 382-8000

CATV EQUIPMENT REPAIRS

- · Line & Distr Amplifiers
- Field Strength Meters
- Headend & CCTV Gear
- Fast Turnaround
- · Quality Workmanship
- Reasonable Rates

All repairs are unconditionally guaranteed For more information call collect

> VideoTech Service Inc.

CATY - MATY - CCTY

4505-D W ROSECRANS AVENUE HAWTHORNE CALIFORNIA 90250 213-675-3266

Electrodyn Tuner Corp.

"Professional factory service." CATV / MATV

Convertors & Amplifiers

—1 Year Warranty— -Fast Turn Around Time-

Latest Equipment Available In Use

"Experts in electronic tuners."

Contact us at: 917 South Rogers Street Bloomington, IN 47401

(812) 334-1023



RMT ENGINEERING

CATV/MATV REPAIRS

60-DAY WARRANTY 10-15 DAYS TURNAROUND

FOR PRICES WRITE TO

625 E. TAYLOR AVENUE SUNNYVALE, CALIFORNIA 94086 (408) 733-4830

FOR SALE

Various test equipment, hardware and vehicles
Including

- * Spectrum Analyzer* 5M Portable Earth Station
- * SX-16 MF Generator—58 Ch.
- * 1981 GMC Vandura, E/Q Dur-A-Van Lift
- * 1981 Chevy Bucket Truck FOR COMPLETE LIST AND DETAILS CALL:

MR. FRANCIS POPE, P.E.

Commonwealth Telephone Technologies



CORPORATION

100 Lake Street Dallas, PA 18612 (717) 675-2192



USED AERIAL BUCKET TRUCKS

Most units completely rebuilt.
Specializing in CATV use.
Telsta SU34s and T40s Plus other makes and models.
(Call toll-free)
1-800-343-4614
Leo LeBlanc
(617) 893-3900
Colvins inc. AERIAL TRUCKS
185 Prospect Street
Waltham, Mass. 02154


(Boston)

FOR SALE

Surplus CommScope Parameter I Cable Jacketed, Copper clad

108,000 Ft.— 412 177,500 Ft.— .500 77,500 Ft.— .750 Full Length Reels—Not partials. Harte-Hanks Cable

> Box 898 Katy, TX 77449 ATTN: Martin J. Walker (713) 578-0525





SIGNAL GENERATOR

Four-channel signal generator for aligning two-way return equalizers. Outdoor, dry or nicad battery. Sub-split and Midsplit models. Write or Phone for details.

Extronix, Inc. 64 Gough Avenue Ivyland, PA 18974 (215) 672-6644

CED

Ad Index Alpha Technologies 30 Anixter Pruzan 7 Antenna Development 58 BEI 36 Ben Hughes 6 Blonder Tongue 48 Broadband Engineering 49 Cablebus 31 Century III Electronics 62 Communications Supply 8,39 CWY Electronics 32.45 Diamond Communications 39 Eagle Comtronics 67 Electrovert 46 Jackson Enterprises 2.22 Jerrold 61 Klungness Supply 10 Lectro Standby 20 Lemco Tool 13,38 LRC 65 Magnavox 3 Monroe Electronics 36 Oak Communications 34-35 Phasecom Corp. 22 Preformed Line 28-29 Pioneer 50 RMS Electronics, Inc. ... 4,62,64,68 Sadelco 21 Sitco Antenna 60 Standard Comm. Corp. 33 TL Systems 21 Tele-Wire Supply Corp. 37 Times Wire & Cable 40-41

Thank You For Your Support!

Vitek 18-19

ANYWAY YOU LOOK AT IT...

ADM HAS YOUR ANTENNA!

AND YOUR TVRO SYSTEM.

Rapid delivery on ADM's superefficient 11-foot polar-mount antenna (includes remote controlled polarization rotation system as well!), plus, packages are available for complete systems including LNA, 24-channel tuneable receiver and cabling. Why wait in a long line when you can get the best, today!



A SUPER TVRO ANTENNA

SYSTEM. High-quality panelized aluminum 11-foot dish and steel polar mount. Dish weighs approximately 200 pounds, mount 265 pounds. Precision designed, easy installation, zinc chromate base primed and heavyduty white top finish. The rotating feed is standard! Easily shipped and installed. Choice openings for dealers and distributors.

Antenna Development & Manufacturing, Inc.

P.O. Box 1178, Poplar Bluff, MO 63901 (1-314-785-5988)

People News





Fred Meyer

★ Fred Meyer has been appointed technical director at TRW Semiconductors. Meyer has been with TRW Semiconductors for over 10 years, and most recently served as engineering program manager. He will be responsible for all engineering activities.

★ Dennis J. Woywood has been appointed division vice president, broadcast video systems, for RCA Commercial Communications Systems Division.

Woywood will be responsible for product management and engineering for RCA's line of studio and field color television cameras, video tape recorders and control equipment. He also will provide business guidance to RCA's subsidiary company, Channel Islands, which designs, assembles and tests many RCA broadcast products for the European, African and the Middle Eastern markets.

* Warner Amex Satellite Entertainment Company has announced the promotion of Thomas C. Dent from the position of chief engineer. Network Operations Center, to the newly created position of general manager, NOC. He is responsible for both the technical and managerial operations at WASEC's new Smithtown, Long Island, facility.

Previously, Dent was manager of operations and chief engineer at WA-SEC's uplink in Buffalo, New York. Prior to joining WASEC he worked with Warner Cable Corporation installing their satellite uplink in Buffalo.

* Alan F. Culbertson, president of Culbertson Communications, Inc., a California consulting firm, has been selected chairman of the Institute for Electrical and Electronics Engineers, Inc. (IEEE). Committee on Communications and Information Policy. The IEEE Committee is responsible for supplying technical information to government bodies involved in communications and policymaking. Committee members are chosen for their achievements in the communications and information processing field and, as chairman of the Committee on Communications and Information Policy. Culbertson is given membership on the IEEE's Technical Activities Board.




Richard Thayer

★ Times Fiber Communications, Inc., an affiliate of Insilco Corporation, has announced two appointments within the company.

Richard Thayer has joined TFC as director of engineering for the cable television division and **Thomas Hartmann** was appointed manager of electronic manufacturing engineering.

Thayer will have overall engineering responsibility for new product development of CATV coaxial cables. His initial objective is to expand the present engineering department to accelerate product development activities.

Hartmann will be responsible for the development of the Mini-Hub System—a computer controlled fiber optic cable television distribution system designed for use in high-rise apartments and urban areas. He will be charged with economically testing and producing that product.



Edward Muraski

★ Edward H. Muraski has been promoted to chief engineer for United Video, Inc.

Muraski's responsibilities include the design, construction and implementation of United Video's vast microwave systems. His first project is to organize and promote the Louisiana overbuild with U.S. Telephone and Telegraph from Houston to New Orleans.

★ George Calcagno has been appointed manager. CATV application projects, for Anixter-Pruzan. Calcagno's background includes sales and application of telephone and CATV products. He has also had experience in cable TV operations

Calcagno will be responsible for the development and coordination of Anixter's CATV applications group for projects throughout the United States.

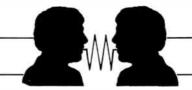
★ William Warne has been named director, human resources, construction and technical operations at the Piscataway, New Jersey facility of Warner Amex Cable Communications.

* Peter M. O'Connell has joined Magnavox CATV Systems, Inc. as technical services training representative.

O'Connell's appointment will provide additional training support for the operation of Magnavox CATV's Mobile Training Center.

Prior to his appointment. O'Connell served in various electronics teaching/training capacities and as a sales engineer for an upstate New York electronics firm.

Tech to Tech



Cable Expansion And Construction

Submitted by Rex Porter. Vice President and General Manager. Capscan Cable Company.

Basic Problem: Aluminum cable will expand or contract .96 inches over a 100 foot span within a temperature swing of 60 degrees. What are the best ways of dealing with temperature induced movement of strand-mounted coaxial cable?

Question: What is the best loop to use to aid the cable in its expansion and contraction?

Answer: We believe a "swag loop" is the best loop and tests run extensively both in the lab and in the field back up our position. While the flat-bottom loop is a better loop than the old standard round-bottom loops, we find that there is a tendency in using the flat-bottom loop to form four distinct corners which tend to weaken much faster than the swag-loop and may break over the life of the cable. A swag-loop is one in which the cable

moves away from the strand at an even movement and back into the strand at the same rate. Its dimensions are approximately 36" wide and 6" deep. We have found that this loop will protect all sizes of cable, even in the same bundle.

Question: How often should I have expansion loops in my system?

Answer: We recommend a swag-loop at every pole.

Question: Doesn't that use a lot of extra cable?

Answer: A loop uses approximately 2.2" of cable, a small cost to provide protection against future problems that are sure to occur.

Question: If the aluminum sheath is locked down to the connector and cannot move, how can the dielectric and conductor move out of the connector?

Answer: Remember that the aluminum sheath is a metal with a temperature

coefficient different than the steel strand and, more importantly to this question, different from the dielectric material or the center conductor. The polyethylene dielectric is a thermoplastic which will expand and contract with an exact given force. The copper-clad aluminum conductor has a totally different rate of expansion and contraction from either the aluminum sheath or the dielectric. All of these forces are at constant battle with each other. A connector properly locked onto the aluminum sheath may not be sufficiently tightened down upon the conductor.

Question: Speaking of temperature, is it okay to apply heat to the cable's center conductor for cleaning off the poly residue?

Answer: Definitely not! Heat applied to the center conductor will be conveyed deep into the core, loosening the adhesion. High and prolonged heat can duplicate some of the same results as corrosion and can change the effectiveness of the copper-clad conductor.


Question: Some suppliers have shown us a rather novel idea whereby heating the end of the aluminum sheath allows the connectors to be installed without coring. Is this okay?

Answer: While this is a "cute" idea, tests have shown that heating the outside or the aluminum sheath causes some layer of polyethylene to bond to the inside of the sheath. When the steel sleeve is shoved up under the aluminum sheath, it makes contact, not metal to metal as is proper. but makes contact with the layer of polyethylene on the inside of the sheath. reducing drastically the radiation shielding efficiency of the connector assembly. The only heat which should be applied to aluminum cables is the heat required to shrink protective tubing over the connectors and even this should be done carefully to ensure that the dielectric is not affected.

Tech-to-Tech is a new department in **CED**. Every month **CED** will present new ideas, helpful hints, or solutions to common technical problems in operating CATV systems. Ideas selected for publication will be awarded \$25 for the engineer or technician who developed it. Submissions should be sent to Editor **CED** Magazine. Titsch Publishing Inc., 488 Madison Av., Fifth Floor, New York, NY 10022.



Jerrold Starline 450. The only amplifier with field-proven reliability for today's advanced systems.



It's the 450 MHz amplifier designed especially for cable systems which plan to offer new two-way services. Home security. Pay-per-view. Shop-at-home. Electronic funds transfer. Others.

Every station can be fitted with redundant amplifiers and power supplies, plus status monitoring and feeder disconnect. They'll minimize service interruptions, help pinpoint problems, and let you schedule repairs during regular hours.

Starline 450's modular design gives you unsurpassed flexibility in a single housing. You can install it as a basic one-way system, a two-way subsplit or a dual cable system with the "B" cable midsplit. You can easily upgrade with plug-in modules later. For dualcable, Super Trunk applications, it can amplify over 66 channels in each of two directions or over 132 in one direction.

The Starline 450 design has already been proven in thousands

of miles of sophisticated cable networks. No other advancedfeature amplifier can make that claim.

Starline 450...It's the smartest buy today.

For information, call 215-674-4800. Or write, Manager, Marketing Communications, General Instrument Corporation, Jerrold Division, 2200 Byberry Road, Hatboro, PA 19040



Tolewalker

The Electronic Measuring Wheel! Accurate Within 3%

LCD "Read-Out" Unit

Quick Disconnect Cable

The First of its kind!

*PAT. PENDING

USED EITHER WALKING OR PULLED BEHIND **VEHICLE!!**

NEVER REQUIRES RE-CALIBRATION!

BUMPER BRACKET WITH REMOTE CABLE FOR **VEHICLE MOUNTING AND INSIDE VEHICLE LCD** "READ-OUT" (OPTIONAL) MODEL PW-21

Dia. Tubular Aluminum Frame Fold-Up Stand Kick Stand

> Magnetic Contact Counter Non-Bounce" Solid Rubber Tire

11¼" inches Diameter 3 ft. Circumference

Poleline Corp.

MODEL PW-20

20 ANTIN PLACE, BRONX, N.Y., 10462

TEL. (212) 829-1070 CALL COLLECT (N.Y. STATE ONLY) • TOLL FREE. (800) 223-8312 (CONTINENTAL U.S.A., PUERTO RICO, U.S. VIRGIN ISLANDS) See us at the NCTA Show at Booth #1207.

Product News




Type "N" Cable Connector Operates Mode Free to 18 GHz

M/A-COM Omni Spectra, Inc. has announced an improved type N coaxial plug connector featuring mode free performance from dc-18 GHz. Designated part number 3001-7941-00, this 50 ohm connector is for use on RG 402/U (.141 diameter) semi-rigid cable.

VSWR is 1.06 + .006 × GHz, maximum, from dc to 18 GHz, with maximum insertion loss of 0.21 dB over the same frequency range. The body of part number 3001-7941-00 is passivated stainless steel, with gold plated cable attachment section for ease of solder attachment. Delivery is stock to 6 weeks from factory or distributors. Unit price is \$8.13 in quantities of 100 pieces.

For more information contact John Callahan, Omni Spectra, Inc., 21 Continental Blvd., Merrimack, NH 03054, (603) 424-4111.



Vitek 14 channel dual block converter.

Vitek 14 Channel Block Converter

Vitek has introduced a new 14 channel block converter that provides an inexpensive way for cable systems to upgrade to 26 channel capacity. This dual block inverted carrier converter utilizes one block of seven midband channels and another block of seven superband channels.

The unit features fine tuning control, totally shielded R.F. module and a power supply regulator I.C.

The model TC-2 is available immediately, measures only $2\times7\times6$ inches, weighs less than two lbs., and is priced from \$20 to \$25 depending upon quantity.

For more information contact Vitek Electronics, Four Gladys Court, Edison, NJ 08817; (201) 287-3200.

Chance Publishes New CATV Product Catalog

A new CATV products catalog published by **A. B. Chance Company**

includes nearly 150 products used in the construction and maintenance of cable television systems. Listings range from sophisticated cable-stringing and earth-anchoring devices to basic line hardware such as through bolts and suspension clamps.

The Chance CATV line includes products developed specifically for cable systems. The 20-page catalog is available free from A. B. Chance Company, 210 North Allen St., Centralia, MO 65240.

GTC Introduces Unique Cable Burial Techniques Brochure

A detailed, four-color, 12 page handbook designed to highlight **Geauga Trenching Corporation's** advanced cable burial systems, is available from the company. The booklet explains in photographs and text the techniques that enable GTC to bury over a mile a day of reliable, on-line cable systems at competitive prices.

To receive a copy of this information booklet, write to: GTC, P.O. Box 2755, Huntington Station, NY 11746; (516) 462-9810.

New Multi View Catalog Covers CATV Product Line

A new master catalog is now available which covers the complete CATV product line produced by The Multi View Division of **Multi Products International**. Constructed as a hard covered 3-ring binder, the catalog provides a convenient means of storing the firm's data sheets and product updates. To obtain a catalog, send a request on company letterhead to: Multi Products International, P.O. Box 238, Cedar Grove, NJ 07009; (201) 239-8183.



Arvin series 4600 directional tap

Arvin Announces New Tap

Arvin/Diamond has announced the availability of a new directional tap. The

new tap, Series 4600, features 5MHz to 400MHz bandpass circuitry in a corrosion resistant zinc alloy case. Also, for the severest environments, the Arvin/Diamond Series 4600 tap is available with an epoxy-based urethane paint finish.

Other features include modular construction for easy maintenance, a center seizure mechanism for conventional and modern cable and new ferrite core materials that have permitted a design meeting specifications much more accurately than early 400MHz taps.

For more information contact: Arvin/Diamond, P.O. Box 200, Lancaster, Ohio 43130; (614) 756-9222.



Blonder-Tongue field strength meter.

New UHF/VHF Field Strength Meter Offered By Blonder-Tongue

Blonder-Tongue Laboratories, Inc. is offering a new, solid-state UHF/VHF field strength meter for professional installers and technicians. Designated FSM-8, the meter operates on any of three different battery combinations. The battery pack is located in the cover and batteries can be changed without removing the meter.

The FSM-8 reads directly in dBmV and has a digital delay circuit to automatically shut off the meter at a preset interval. The lightweight (7 lb.) portable FSM-8 is housed in an impact resistant case with heavy duty shoulder strap and hanging loop.

For more information contact: Blonder-Tongue Laboratories at (201) 679-4000, ext. 349.

Reef Industries Introduces Banner Guard

Reef Industries has added a new product to its accident prevention system: Banner Guard fluorescent orange barricade tape.

Banner Guard fluorescent is a 1,000foot long continuous roll of brightly colored plastic. The bright color ensures

Non-Corrodibles

Stainless Steel Splitters and Directional Taps















Last Twice As Long Under Most Corrosive Conditions

See us at the NCTA Show Booth #126



TELEPHONE OF WAITE FOR IMMEDIATE DELIVER

RMS ELECTRONIUS, INC./CATV BIVISION 50 ANTIN PLACE, BRONX, N.Y. 10462

TOLL FREE (809) 223-8812

(Continents U.S.A., Puerto Rico, V.S. Virgin Injenda) (212) 952, 1000 Call Collect (New York States)

1981 RMS Electronics Inc

high visibility from long distances. Banner Guard also contains a continuous message such as "CAUTION MEN WORK-ING OVERHEAD."

Banner Guard is easily tied, stapled, glued or taped around hazards and work areas, and takes the place of bulky barricades or other warning signs.

For more information or free samples call toll free (800) 231-6074 or write Reef Industries, P.O. Box 33248, Houston, TX 77033.



Winegard 400 MHz trunk station.

Winegard Introduces "84" Series 400MHz Trunk Stations

Winegard Company has announced the introduction of the "84" series of 400MHz, sub-split trunk stations.

The "84" series features complete modularity that allows cable operators to buy exactly what is needed. This modularity allows changing, adapting or com-

plete modernization of the cable system.

The modularity also provides for easy servicing. Modules that need repair can be replaced by the field engineer at the site. Another feature is the location for an attenuator pad so signals can be attenuated on short runs of cable.

Construction of the "84" series includes a rugged die-cast housing, and modules that are heat sunk to the finned casting for greater heat dissipation.

Winegard's "84" series allows 54 channels of distribution throughout the cable system.

Winegard's 400MHz equipment is available now to CATV operators. For more information contact: W. E. "Bill" Stone, national sales manager at 1-800-523-2529.

Cable Installation Tools From Lemco

Lemco Tool Corporation has added several new products to their line of cable installation tools. Among those are a nickel-plated carbon steel carpet punch that cuts a 3/8ths inch diameter hole through carpet. The cutting edge rejects the plug then automatically retracts when not in use.

They have also introduced a small cable puller, model J-1234 that is used to pull out single feeder cable prior to lashing. The puller is equipped with a brake that immediately locks on the

strand when pull-out pressure on the handline becomes less than the cable tension.

A new trailer designed to carry four reels of cable and constructed of heavy gauge steel tubing has also been introduced. Outstanding features of the unit include a third wheel jack for easier mobility and a mid-arbor support running from front to back for extra strength.

For further information on these and their other products contact: Lemco Tool Corporation, R.D. 2, Box 330A, Cogan Station, Pennsylvania, 11718; (717) 494-0620.

New Anti-Rotation Square Washer From Diamond Products

Diamond Communication Products,

Inc. has designed and patented an antirotation square washer.

The new design has spiked corners which keep the washers from turning on the pole and a recessed center to capture the bolt head. These two features work together to keep the washers and bolt from rotating while the nut is being tightened. The washers are made of steel and have withstood performance tests at 100 foot-pounds of torque.

Inquiries should be sent to: Diamond Communications Products, Inc., 500 North Avenue, Garwood, NJ 07027; or call Tony DiPace, CATV Sales & Marketing Manager, at (201) 789-1400.

LRC Introduces HEAT SHRINK

The Material

LRC heat shrink is produced from irradiated, cross-linked polyolefin. The cable wall sleeves are flame retarded and provide ultraviolet and corrosion resistance. The material withstands exposure to common chemicals and severe weather conditions. LRC medium wall thickness tubing provides a tough, flexible insulation suitable for aerial and direct burial cable installations.

The Advantages

LRC offers heat shrink for individual connector types cut to insure proper cable overlap. Available in three sizes, LRC's heat shrink accommodates all six cable sizes. When using LRC connectors, only entry and splice lengths are needed. The flexibility of custom size tubing eliminates waste and reduces inventory. With the addition of heat shrink tubing to LRC's established line of connectors you now have the advantage of single supplier convenience.



In Orbit



					-t				
Signal	Day	Start/Stop		Satellite/ Transponders	Signal	Day	Start/Stop		Satellite/ Transponders
ARTS		9:00 p.m./12:	00 a.m.	Satcom III-R,#1	Lifestyle		24 hrs.	None	Satcom III-R .#3
ACSN	Weekdays Weekends		0 p.m. 192°/# 0 p.m.	Satcom III-R,#16	The Movie Channel		24 hrs	None	Satcom III-R .#5
BET	Fridays: 11	00 p.m /2:00 a.m	018*/	# Satcom III-R .#9	Modern Satellite Network	Weekdays Weekends			Satcom III-R .#22
Bravo		8:00 p.m./6:00) a.m.	Comstar D-2, #3H	MTV: Music		24 hrs	None	Satcom III-R,#11
CableText		24 hrs	None	Satcom III-R.#6 Vertical Blanking	Television				
CBN		24 hrs	None	Satcom III-R .#8	National Chr Network	ristian	600 am /800	p.m. 073*/	# Comstar D-2,#4V
CBS Cable	4 30	om /4 30 am	524°/#	Westar III, #6					
Christian M Network		1. 7:00 p.m2:00 a.r 9:00 p.m 2:00 a.r		Satcom III-R , #16	Nickelodeon		8 00 a.m./9 00 p.m	311*/# (E.C 519*/# (P)	
				4 III B #00 (F.O.)	North Ameri	can Newsti	me 24 hrs.	None	Satcom III-R ,#6
Cinemax		24 hrs.		tcom III-R,#20 (E,C) tcom III-R,#23 (M,P)	PTL		24 hrs	None	Satcom III-R ,#2
CNN		24 hrs	None	Satcom III-R.#14	Preview Chai	nnel Weel	kdays 10 00 a.m -1 :	30 p.m 207 °	/# Satcom III-R , #21
Cable News	Network II	24 hrs.	None	Satcom III-R #15	Private Screenings	Fri -Sat.	12 00 a.m./3 0	0 a.m.	Westar III,#7
C-SPAN		9 a.m./1 a.m		Satcom III-R #19	Reuters	Weekdays	4 00 a.m./7 00	p.m None	Satcom III-R .#18
ESPN		24 hrs.	None	Satcom III-R ,#7	SIN		24 hrs	None	Westar III, #8
Eros	Mon	-Sat. 12 00 p.m5	00 a.m	Westar III. 7	SPN		24 hrs	None	Westar III, #9
				12 (Fri., Sat.)	Showtime		24 hrs		satcom III-R .#12 (E.C) Satcom III-R .#10 (M.P)
Escapade		8 00 p.m./6 00	a.m	Comstar D-2,#4V	Trinity (KTBN	۷)	24 hrs	None	Comstar D-2, #9V
Eternal Wo	rd Televisi	on Network 700	0 p.m./11 00	p.m., Westar III,#12					
					USA Network	t	24 hrs.	None	Satcom III-R ,#9
GalaVision	Weekdays Weekends	,) a.m.	Satcom III-R ,#18	Calliope Sundays 7:30 a.m. to 9:30 a.m. The program will not be seen on Thursday April 1, Thursday April 8, or Friday. April 9.				
		1			The English (Channel, Sa	turdays and Sunday	s 12 p.m. to	2 p.m.
нво		24 hrs Prog 729*		n III-R ,#24 (E,C) n III-R ,#22 (M,P)					
		835*			WFMT		24 hrs.	vone Satcon	n III-R .#3 Subcarrier
		940*			WGN		24 hrs	None	Satcom III-R .#3
		I .	_		WOR		24 hrs	None	Satcom III-R.#17
HTN		8 00 pm /2:00 a	ı.m. 207°/#	Satcom III-R .#21 (P)	WTBS		24 hrs	None	Satcom III-R.#6
					L				

ADD UNLIMITED PAY CHANNELS TO YOUR SYSTEM WITHOUT LOSING YOUR INVESTMENT IN CONVERTERS.

Now, That's The Ticket!



If you're like most cable systems, you've spent almost \$225,000 on converters. Don't throw away that investment! With Eagle's Descrambler, you can add 15 tiers of service and unlimited channels to your system using your present converter.

Vrite Your Own Ticket!

Whether you're adding one pay channel, 15 pay channels, or 15 tiers of service with 120 channels, Eagle's Descrambler can handle it all. Select only what you need. In the fu-ture, channels can be added to the headend scrambler with our simple plug-in module. The headend unit integrates with all manufacturer's modulators and processors and is compatible with all Standard/HRC/ ICC configurations.

The Best Show In Town

Eagle's Descrambler is compatible with all single channel output converters and is factory tuned for channel 2, 3, or 4. The descrambler

has no information on the audio making it ideal for AMI transmission.

Private Audiences Only

There are no subscriber controls with Eagle's Descrambler and our unique sync suppression scrambling insures maximum security. In addition, we've developed a tamperproof identification matrix to eliminate concerns about theft of service.

Future Attraction

Addressability? It's coming. Eagle's
Descrambler will be ready for
addressability when you are
... and the descrambler will
be perfectly compatible with
our addressable unit. Across
the board, we're working to protect your investments.

Add pay channels ... maximize your converter investment ... prepare for addressability ... Eagle's 15 pare for addressability . . . Eagle's 15 Tier Descrambler. Now, That's The Ticketl



OFFICE ADDRESS: 4562 Waterhouse Road, Clay, N.Y. 13041 (315) 622-3402 MAIL ADDRESS: P.O. Box 2457, Syracuse, N.Y. 13220 IN CANADA: Deskin Sales • Montreal • Toronto • Vancouver (416) 495-1412 77D Steelcase Road West, Markham, Ontario L3R2M4

CALL TOLL FREE TO ORDER 800-448-7414



RMS 400 MHz WORKS where others fail.





TELEPHONE OR WRITE FOR IMMEDIATE DELIVERY

RMS ELECTRONICS, INC./CATV DIVISION 50 ANTIN PLACE, BRONX, N.Y. 10462 See us at the NCTA Show Booth #1204.

TOLL FREE (800) 223-8312

(Continental U.S.A., Puerto Rico, Virgin Islands) (212) 892-1000 Call Collect (New York State)

Copyright 1981 RMS Electronics, Inc.