P.O. Box 5585 Tucson, AZ 85703

BULK RATE
U. S. POSTAGE PAID
Permit No. 11
Winneconne, WI 54986



## COMMON POINT:

A MONTHLY NEWSLETTER FOR BROADCASTERS

50 cents per copy

Out-Of-State 800-558-0222

Distributed by Electronic Industries Inc., 19 E. Irving, Oshkosh, WI 54901

In-State 800-445-0222

# HARRIS TOSSES IN TOWEL . . . INKS PACT WITH MOTOROLA!

QUINCY, ILL. -- Harris Corporation and Motorola, Inc. have announced a licensing agreement whereby Harris Corporation's Broadcast Transmission Division will manufacture and market AM stereo exciters and monitors using Motorola's C-QUAM® AM stereo system on a non-exclusive basis.

According to Gene T. Whicker, Harris broadcast group vice-president, "The selection process of AM stereo standards has continued since 1975. AM stereo is still trying to get established in the broadcast industry, and most importantly in the domain of the listeners. We feel this agreement is in the best interest of all in making AM stereo thrive as a popular new broadcast technology and consumer medium."

Whicker continued, "Harris' foremost interest is in providing AM broadcasters a high fidelity system comparable with FM stereo quality, and to develop transmission systems that will deliver the highest quality AM stereo to the listeners. We plan to concentrate our efforts on refining C-QUAM transmission hardware technology for the benefit of the broadcast industry."

William G. Howard, Motorola senior vice-president, said, "The Harris-Motorola agreement underscores the acceptance and acceleration of the C-QUAM system as the marketplace AM stereo standard. There are now a large number of major manufacturers committed to the supply of broadcast equipment, integrated circuit decoders and stereo receivers for the C-QUAM system."

Type Acceptance for the Harris STX-1B C-QUAM Exciter has been filed with the Federal Communications Commission with FCC approval expected soon.

Harris plans to offer its current system users a simple C-QUAM exciter modification kit and modulation monitor modification program after FCC Type Acceptance is received. There are approximately 200 stations now broadcasting using the Motorola C-QUAM AM stereo system. If all of the Harris system stations convert, there could be nearly 400 stations using the same C-QUAM standard.

#### **DECISION LEAVES TWO**

With the agreement, the number of companies now offering incompatable systems has been narrowed to two, Motorola and Kahn. Kahn was the first to win F.C.C. type acceptance and was the first on the air in July of 1982. Motorola's recent victories have been mainly accredited to the number of receiver manufacturers

providing C-QUAM system only receivers.

Leonard Kahn, who is encouraging manufacturers to build multi-system receivers, believes that consumers will resist buying the single system radios because they will be unable to tune to stereo signals generated by the Kahn system.

It could be that the future of A.M. stereo will be decided in the court-room. Kahn contends that the Motorola, Harris pact is a violation of the anti trust laws. Two competitors joining to compete with another. Kahn is currently consulting attorneys to determine what, if any, steps will be taken.

There is no doubt that the arrangement has given Motorola a large boost in its efforts to become the de facto standard. The decision does put Kahn on the defensive, but not without a substantial foundation to build on. In a recent NRBA survey of station engineers, the Kahn/Hazeltine system was voted as having the best modulation engineering approach of all the systems.


Kahn must convince the major market stations now broadcasting with his system to hold ranks, if the company has any hope of recapturing momentum. If those stations do hold,

(cont. on page 12)

# Eagle Hill PSA Adaptor



- Normal Transmitter Readings
   No Internal Changes Needed
- Normal Monitor Readings
   Plus FCC Required Readings
   for Absolute Power
- Operate With Authorized
   Power As Low As One Watt
- FCC Authorized And Field Proven For Over A Year
- Adds Up To 150 Hours "Prime" Time Each Year



PSA-1	Capable of three-level power control with completely automatic		
	clock control. Clocks have to be adjusted monthly for local		
	sunrise - local sunset per station. License Power Control		
	up to 1,000 watts		

- PSA-2 Same as PSA-1 except controls are set up to work push button or through station Remote Control System .......\$2,995.
- PSA-5 For stations with power up to 5 KW .......\$4,495.

## EAGLE HILL ELECTRONICS, INC.

DISTRIBUTED BY

ELECTRONIC INDUSTRIES INCORPORATED
19 E. IRVING, OSHKOSH, WI 54901

OUT-OF-STATE 800-558-0222 LOCAL 414-235-8930

IN WIS. **800-445-0222** 

## Editor's Notebook

FEBRUARY . . . here it is, the second month of the new year already. I never could decide if it was good of bad that it was a short month. Looking forward to spring and the NAB Convention in Vegas, April 14th through 17th.

SCULLY UPDATE... Doing just fine, thank you. In full production once again. If you need a dependable cart machine at a decent price and can't wait long, we can meet your deadline. Give us a call at Electronic Industries.

ON AGAIN . . . Yes, the National Association of Broadcasters and the Daytime Broadcasters Association merge is on again. Looks like this time it will stick. Congratulations to President James Wychor of the DBA and all those involved with the organization, for their accomplishments. A well-deserved standing ovation.

12-12-12... The Commission has changed its 12-12-7 rule, regarding ownership of AM, FM and TV stations to 12-12-12. This brings the television limit into line with radio.

**DEREGULATION**... The commission has also relaxed its rules governing the remote control operation of AM and FM transmitters. Broadcasters are now free to use whatever facilities and telemetry they like, to monitor. What will the manufacturers do?

COMMON POINT: RIADINGS

Page 5 Memo From Metz

Page 7 Shepler Says .


Page 10 Crosstalk . . . by Ed Duellman

Page 15 Persons' Post Scripts



### AX-10 AM Stereo Exciter

For High Performance AM Stereo Broadcasting



#### **FEATURES**

- FCC Type Accepted
- Synthesized Operation
- Second generation C-QUAM\* Digital Design
- Advanced-technology, independent right and left channel IF modulation technique
- Interfaces with virtually any existing AM transmitter

#### DESCRIPTION

Following the same superb product design concepts pioneered in the FX-30 FM Exciter, Broadcast Electronics now offers radio broadcasters the technologically advanced Model AX-10 Exciter for superb AM stereo transmission.

C-QUAM\* COMPATIBLE DIGITAL MODULATION - The totally new Model AX-10 AM Stereo Exciter is designed to produce C-QUAM\* system AM stereo modulation for interface with virtually any existing AM broadcast transmitter.

Through an advanced engineering approach which utilizes independent, non-interacting left-and right-channel digital modulators in an IF modulation configuration, the AX-10 exciter assures superior stereo performance and compatible mono reception.

ADVANCED DESIGN — This second generation C-QUAM\* compatible exciter incorporates the most advanced AM stereo technology available. Frequency agility is accomplished through frequency synthesis in conjunction with a dual conversion scheme employing a single high stability 10 MHz temperature compensated crystal oscillator. This oscillator is readily calibrated to WWV Standards. It serves also as the reference source for the 25 Hz pilot tone. A facility for locking the AX-10 to an external 10 MHz source is provided to eliminate night time co-channel interference (platform motion).

The left and right channel audio inputs employ fullybalanced, transformerless instrumentation amplifiers capable of superior common mode rejection and excellent transient response. Balanced, 600 ohm output level to the transmitter is variable from -10 to +20 dBm with independent level adjustments for day/night transmitter operation. Broadcasters employing high degrees of processing may utilize a built-in adjustable clipper to limit negative modulation peaks from -90 to -100%.

SELECTABLE EQUALIZATION — For dual day/night transmitters, or changing antenna patterns, completely separate switch-selectable equalization adjustments are provided.

- Superior stereo performance, yet compatible with existing AM mono receivers
- Built-in LED bar graph, peak-reading modulation display
- Compact size only 31/2 inch rack space
- Independent equalization for two-transmitter or dual antenna pattern operation. Full remote control capability

These each consist of individual group delay networks and low-frequency and high-frequency equalizers, combinations of which may be pre-selected, combined, and by matrix switching, inserted into either the RF modulator circuitry or the L + R transmitter audio input path.

FLEXIBLE INTERFACING — The AX-10 delivers up to 10 watts of RF output. A separate optional TTL-compatible RF adapter permits interfacing transmitters with digital input capability.

An extremely accurate front panel, peak-reading LED bar graph display monitors modulation peaks. A 125% peak-hold detector allows monitoring of asymmetrical modulation. Left, Right, L + R or L-R/pilot injection metering is pushbuttonselectable, with the selected meter function terminated in a BNC monitoring jack located under the hinged front panel door.

**OPERATIONAL FEATURES** — The AX-10 is fully capable of remote operation. Control and status indicators confirm the four operating modes and day/night equalization selection. Mono left, mono right, mono L + R or stereo modes are selectable without decreased signal loudness, in the event one audio feed is lost.


As another feature, the Model AX-10 AM Stereo exciter is capable of accepting an external pilot/subsonic phase modulated AM SCA signal.

Styled to harmonize with any transmitter color scheme, the Model AX-10 represents elegance in design and in appearance. The precision mechanical construction and elegant appearance is enhanced by the satin-gold anodized front panel which blends with the internal exciter housing. The entire Model AX-10 AM stereo exciter occupies only 31/2 inches of standard 19" rack height.

C-QUAM\* Is registered trademark of Motorola, Inc.







#### **AX-10 AM STEREO EXCITER SPECIFICATIONS**

RF Output Power: 0.15 to 10 watts rms into 50 ohms, continuously variable

RF Output Impedance: 50 ohms. BNC connector

Sample Transmitter Output: 2V p-p, 50-ohms. BNC connector

Frequency Range: 530 to 1710 kHz

Frequency Stability: within 10 Hz of assigned carrier frequency

L + R Audio Output: - 10 to +20 dBm,

adjustable

L + R Audio Output Impedance: 600 ohms. balanced, transformerless

Audio Input Level: +10, ±1 dBm, balanced, transformerless. Other levels accommodated by internal resistor selection

Audio Input Impedance: 600 ohms, balanced resistive. Adaptable to other values by resistor selection.

Frequency Response: 0, -1 dB, 50 Hz to 15 kHz Stereo Separation: 35 dB, 50 Hz to 7.5 kHz: 25 dB, 7.5 kHz to 15 kHz

Harmonic Distortion (85% modulation): L=R, Monaural, 0.25% max, 50 Hz to 15 kHz (70% modulation): L, R, Single Channel, 0.5% max, 50 Hz to 7.5 kHz

Power Requirements: 97-133 or 194-266 Vac. 50/60 Hz, 50W

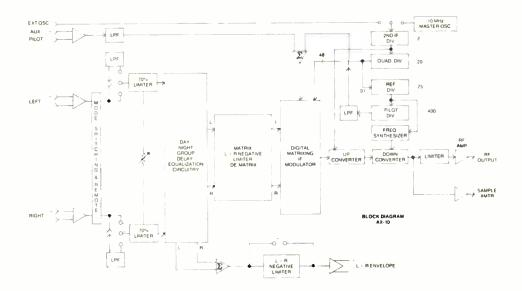
Ambient Temperature Range: 0° to 50°C

(operational to -20°C)

Maximum Altitude: 15,000 ft. (4572 m) AMSL Dimensions: 19" W × 3.5" H × 19" D (48.3  $\times 8.9 \times 48.3 \, cm)$ 

Note: The Model MA-1 AM Stereo Modulation Monitor is recommended for use with the AX-10

> Specifications subject to change without notice.



DISTRIBUTED BY

# ELECTRONIC INDUSTRIES INCORPORATED 19 E. IRVING - OSHKOSH, WI 54901

OUT OF STATE 800-558-0222

IN WIS.

800-445-0222

## MEMO FROM METZ



by David L. Metz

#### HOOKING IT ALL TOGETHER

Having purchased the console, etc. for the new production studio, I had to decide how I was going to wire the whole thing together. This was really two decisions, how was the routing, switching to be done, and how would the physical connections be made.

The studio would have to do double duty. It would serve as the main production studio and as the standby on the air studio for our stereo main AM and FM studios. For that reason every monitor and source feed that both studios required would have to be fed to the production studio. Plus, it would have to feed everything else in the building!

I definitely was not going to use a patch bay for routing. In my questioning of the staff I discovered (not to my surprise) that patch bays were the most hated part of every production studio. After listening to a long list of horror stories about mismarked patch bays, noisy connections and lost patch cords, I started looking for a better way.


My first choice was a solid state routing switcher. A quick look at the catalogs showed I couldn't afford one, so that idea was out. I fell back on a cheaper, but more complex way of doing routing that I had used in the original studio, lots of switches.

Switches can get out of hand and be confusing too, so I used Switch-craft four and eight station interlocked gang push button switches. The switches are mounted on a panel just above the VU meter bridge of the console. Everything is clearly marked with engraved name plates.

The next problem was how to keep the 152 odd wires straight that ran to

Model 5050 B-II

1/4" Two Channel Recorder



## Each 5050 B-II incorporates these standard features:

- ☐ Transformerless balanced inputs and outputs with XL type connectors.
- □ Line output switch selectable for +4 dBm or −10 dBV level.
- ☐ Mic input has switch selectable 20 dB pad and mute.
- Mic/Line mixing on each channel.
- Headphone monitor output.
- Lighted VU meters with L.E.D. peak indication.
- ☐ 3 speeds switch selectable in 15/7.5 ips or 7.5/3.75 ips speed pairs.
- Record reference level switch selectable (185, 250, 320 nWb/m.)
- ☐ Equalization switch selectable (NAB, IEC).
- Reel Size switch selectable (5"-7", 10.5") EIA or NAB.
- Low frequency reproduce eq. adjustable.

- Fourth head switch selectable for ¼ track stereo playback.
- Plug-in head assembly with hinged
- cover for easy access.

  Front panel record setup adjustments.
- Integral splicing block.

  Built-in test oscillator (1 kHz, 10 kHz).

  Microprocessor-controlled HRS/MINS/
  SECS real-time counter with L.E.D.
- display.

  Dump Edit and Cue (lifter defeat)
- modes.

  D.C. capstan motor, servo controlled.

  Variable speed control (±7%) usable
- □ Variable speed control (±7%) usable in record and play.
- Memory stop switch selectable to stop tape when rewinding past 0:00:00. The 5050 B-II Recorders are covered by a one year parts and six months

by a one year parts and six months labor limited warranty. Heads, pinchroller, fuses and lamps have a 90 day parts warranty.

\*Trademark dbx, Incorporated

DISTRIBUTED BY

### **ELECTRONIC INDUSTRIES INCORPORATED**

19 E. IRVING, OSHKOSH, WI 54901

OUT-OF-STATE 800-558-0222

IN-WISC. 800-445-0222

#### ELECTRONIC INDUSTRIES IS YOUR HEADQUARTERS FOR ELECTRO-VOICE PROFESSIONAL MICROPHONES

DYNAMIC	MICROPHONES
635A Omnidirectional \$69.88	649B Lavalier 105.85
667A Variable-D® Cardioid 405.86	DL42 Cardiline® 405.86
DO54 Omnidirectional 109.41	DO56 Omnidirectional Noiseless, Hand-held 89.50
DO56L with extended handle for ENG 99.53	DS35 Single-D Cardioid 117.53
RE10 Variable-D® Super-Cardioid 122.00	RE11 Variable-D® Super-Cardioid 129.18
RE15 Variable-D® Super-Cardioid 183.85	RE16 Variable-D® Super-Cardioid

ALL OTHER ELECTRO-VOICE PROFESSIONAL MODELS ARE ALSO AVAILABLE

## **ELECTRONIC INDUSTRIES INCORPORATED**

IN WIS. 800-445-0222

OUT-OF-STATE 800-558-0222

## Shepler Says.



by John Q. Shepler. Technical Consultant

#### Pad For Less Noise

Resistance is something we generally want to avoid. Resistors cost money, they generate heat, and they are just one more thing to go wrong. Why, then, would you want to add extra resistance in your audio chain?

Resistive audio pads are valuable for absorbing the level imbalances that occur when you connect audio equipment together. Each piece of equipment has an optimum level setting. Unfortunately, the optimum operating points of different components seldom agree.

Here's an example. Engineer Bill is building a new studio. The board is in place and the master level pots are set so that the microphone input peaks at 0 VU when the channel pot is at 10 o'clock. Now, Bill hooks up a cart machine and adjusts its output level so that the test cart also gives 0 VU when the board pot is at 10 o'clock. The levels are perfect, but Bill notices a lot of hiss from the cart machine. What's wrong?

The problem is that the cart machine is designed to operate at 0 dBm output for best S/N ratio. Unfortunately, the board input requires only -15 dBm for 0 VU output at the desired pot setting. Backing down the cart output solves the level problem but the output amp of the cart machine is still running full bore. Consequently the cart machine is 15 db noisier than it should be.

The accompanying diagram shows how most audio gear is constructed. The level pot is between the preamp and power amp stages. Since all audio amplifiers are somewhat noisy, you want to set the pot high enough to get the full range of the output amplifier without clipping on peaks.

The way to do this is to set the cart machine for 0 dBm output and add a

## maen Pen In Tz

## PMD-200 PORTABLE TWO-SPEED CASSETTE RECORDER

Two Speeds 1 7/8 and 15/16 IPS

- One Touch Record
- Cue and Review
- PA/Play Mix
- Vari-Speed Pitch Control
- Record Level/Battery Strength Meter
- Auto/Manual/Limiter Record Level
- 4-Way Powering
- Volume and Tone Control

- Dual Flywheel Design
- Auxiliary Input
- External Speaker Output
- Line Out
- External Microphone Input
- Built-in Electret Condenser Microphone
- Total Mechanism Shutoff
- Impact Resistant Lexan™ Case



## PMD-220 DELUXE PORTABLE TWO-SPEED **CASSETTE RECORDER**

Two Speeds 1 7/8 IPS and 15/16 IPS

- One Touch Record
- Memory Rewind and Replay
- Cue and Review
- Separate Tape Bias and Equalization Switch Tape Counter
- Vari-Speed Pitch Control
- **Ambient Noise Control**
- Record Level/Battery Strength Meter
- Auto/Manual/Limiter Record Level

- Dual Flywheel Mechanism
- Total Mechanism Shutoff
- Automatic Mic/Line Switching
- Volume and Tone Control
- Built-in Electret Condenser Microphone
- Headphone Jack
- External Speaker Jack
- External Telephone Pickup Jack
- Impact Resistant Lexan™ Case

• 4-Way Power \$199.95 • Tape Monitor DISTRIBUTED BY

**ELECTRONIC INDUSTRIES INC.** 

IN WISC. 800-445-0222

OUT OF STATE 800-558-0222

## Why your station should have its own radar.

One, it will help serve listeners better with instant local weather information.

Two, your station can provide earliest possible warning of severe local weather situations.

Three, promoting your own radar tells

listeners that yours is THE station in the community to rely on for up to the minute local weather information.

Four, a radar of your own will provide a strong, highly promotable advantage over other radio stations in your market.

Five, as the cost for this radar is low. sponsorships of color radar weather broadcasts can easily pay for the system.

All of these are good reasons to get the CR-1011 weather radar system for your radio station.

## **CR-1011 COLOR WEATHER RADAR SYSTEM**



## It makes your local weather news truly local.

Canned weather radar services can be localized just so much. But now, your announcers or meteorologist can deliver local, up to the minute weather reports that are truly local and up to the minute.

The new CR-1011 Color Weather Radar displays absolutely brilliant color pictures of weather intensity that conventional radars can't touch-frontal systems, severe weather and just plain rain or snow.

The cathode ray tube presents weather in six different colors, based on intensity

of return echoes. On a television type screen. With more brightness, crispness, definition and clarity than most color televisions.

There are eight selectable range scales, from 64-miles out, down to a half-mile from your station. A unique plotting feature can establish the history of a weather system so station personnel can easily track direction and speed. And alert listeners accordingly.

An audible alarm warns of strong

systems entering pre-established guard zones, which can be as far away as 64miles or any lesser distance desired.

Transceiver and antenna drive are both housed in the antenna assembly. Antenna operates in relative winds up to 80 knots.

For AM/FM stations with separate broadcast studios, a remote color monitor (CRM-1) is available to provide an additional radar screen for remote positioning up to 65 feet from primary CR-1011 radar.

**IN WISCONSIN** 800-445-0222 **OUT-OF-STATE** 

800-558-0222

those switches! I settled on using ribbon cable. For example, an eight position stereo routing switch can be handled by one piece of 40 conductor cable. The color coding made it very easy to keep track of everything. I have used short runs of ribbon cable in several audio projects and have had no trouble with crosstalk or hum pick up.

I even ordered the console with 50 pin ribbon connectors on the rear for the audio connections instead of XLR connectors. Putting one 50 pin ribbon connector on is much simpler and cheaper then 20XLR connectors.

To terminate the ribbon cable, I used type 40 punch down blocks. The punch down block has been much neglected by broadcasters. A type 40 block can make 50 connections in minutes with just a punch down tool. Each connection has four terminals in a row. The two outer terminals are connected. The center two are not. You use one side of the block as input, the other side as output.

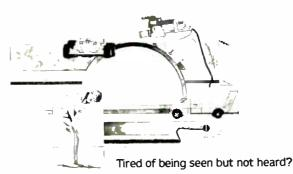
The final connection is made by spring steel "bridging clips". These little clips make it very easy to isolate grounds or reroute the wiring without disturbing the original connections. 600 ohm "H" pads are available that slip over the inner bridge terminals. They're much quicker then sorting out and soldering up some resistors.

The connection to the punch down block is made by forcing the wire between the slotted blades of the terminal with a special tool. The blade of the terminal cuts through the insulation of the wire, and a blade on the tool cuts off the excess wire.

When you purchase your punch down tool, be certain you get the "automatic" type. The automatic tool has a spring loaded snap action. It costs about \$30.00 more than the "manual" tool, but works far better.

# MARTI

## RPT 2 Broadcast Quality Continuous Duty RPT 15 Portable Transmitter



Many of today's live news and sports remotes present problems that call for new technology. MARTI has that technology, and it's available to television and radio broadcasters today.

We have developed a new generation of broadcast quality, continuous duty equipment that integrates into a high performance system of hand carried portables, mobile repeaters, fixed automatic repeaters, and base transceivers.



#### PORTABLE - MOBILE Model RPT15

Model RPT15
Transmitter

15 watts continuous output



Both units have the following

## features: \* Type accepted on all VHF-

- UHF RPU channels
- ★ Dual frequency provision
- Sub-audible encoder
- \* Built-in metering
- ★ FM Compressor-Limiter
- Mixing mic and line inputs

The RPT-15 has been specifically designed for portable, mobile and Airborne remote broadcast service.

Model RPT2 Transmitter
2.5 watts continuous output
The RPT-2 has these additional

HAND-CARRIED PORTABLE

features:

- 3-way power option
- Internal ni-cad battery
- ★ Internal charger and AC supply

RPT 2 w/battery

Single Freq. \$855

\$895

**Dual Freq.** \$885 \$925

DISTRIBUTED BY

**ELECTRONIC INDUSTRIES INC.** 


19 E. IRVING - OSHKOSH, WI 54901

OUT-OF-STATE 800-558-0222

IN WISCONSIN 800-445-0222

# THE ORBAN 424A

GATED COMPRESSOR/LIMITER/DE-ESSER



## THE STUDIO OPTIMOD

\$899.00

## Performance Highlights

- ☐ A Multi-function Compressor/ Limiter/De-Esser featuring exceptional versatility and ease of operation
- De-esser characteristics similar to highly-accepted Orban dedicated de-essers
- ☐ Separate compressor/limiter and de-esser control loops, each with optimized, program-controlled parameters
- ☐ Defeatable gate with adjustable threshold causes gain to move slowly toward user-adjustable value during pauses, preventing noise rush-up, pumping, or breathing
- ☐ Adjustable attack time, release time, and compression ratio permit extremely natural processing or special effects
- ☐ Selectable linear (general purpose) or exponential (special purpose) release time characteristics
- ☐ Major controls interact to speed setup by keeping output levels relatively constant as controls are adjusted

- ☐ Intuitive and natural operation
- Low-distortion operation achieved using clean class-A VCA and distortion-cancelling control circuitry
- ☐ Better than 25dB de-ess gain reduction available **in addition to** 25dB compressor/limiter gain reduction
- ☐ True peak-reading VCA LEVEL meter
- ☐ True peak-reading GAIN REDUCTION meter

#### Plus

- Rugged all-metal 19" rack mount package for ruggedness, roadworthiness, RFI shielding. Industrial-grade parts and construction
- ☐ Highly cost-effective; available in mono (model 422A) or stereo (model 424A)
- ☐ Multiple channels can be connected to track
- $\square$  Extensive RFI suppression
- ☐ Balanced inputs and outputs, and 115/230V 50-60Hz power supply standard

DISTRIBUTED BY

ELECTRONIC INDUSTRIES INCORPORATED

19 E. IRVING, OSHKOSH, WI 54901

**OUT-OF-STATE 800-558-0222** 

IN-STATE 800-445-0222

## Crosstalk...



by ED DUELLMAN

Hey!! Duellman, what you do; give us a snow job on the satellite receiver and duck out? No, I didn't do that. My boss had this idea that he should have a class C FM station and that I am suppose to do that little task for him. With that project in progress. time did not permit me to spend the time necessary to complete the receiver. When I get reacquainted with my family, I will get on with that project. I do want to thank all of you who wrote and have expressed an interest in the project. I might add here that not all those I hear from on the receiver are engineers.

Soooo, let me tell you a bit about this over-grown Mr. Microphone project (class C FM station) the boss got me into. As usual a station can't be put on the air without going through all the red tape and lawyer lingo to thoroughly confuse the FCC into giving out that piece of paper called a construction permit. After conferring with mighty Sam in Washington and ringing all the numbers I could from the Thiensville flash, we got the precious "CP".

The boss, with hand trembling, handed over the mighty pen and a big check and said do your thing; he's still in shock from that move. Well, the first thing I thought we would need is a tower and the bigger, the better, in my book. After due conference with the crazy Belgian (tower painter supreme), he put me in touch with a fellow named Myron that had the biggest erector set I have ever seen. Ol' Myron calls his company Pi-Rod Inc. Myron figured he had enough parts to build a 1010 foot tower, so being conservative, I said

(cont. on page 14)

# Capitol Magnetics' Audiopak® state of the art broadcast cartridges



**ELECTRONIC INDUSTRIES** 

OUT-OF-STATE 800-558-0222 IN-STATE 800-445-0222

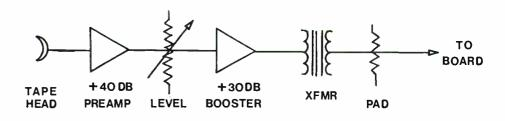
<b>A2</b>	
with Capitol Q17	7
10 SEC. TO 100 SEC	
140 SEC. TO 4.5 MIN	
5.0 MIN. TO 10.5 MIN	

AA3				
with Capitol Q17 HC	)LN			
10 SEC. TO 100 SEC	\$3.84			
140 SEC. TO 4.5 MIN	4.32			
5.0 MIN. TO 10.5 MIN	5.04			

AA4	
with Capitol SGS-4	
10 SEC. TO 100 SEC	4.20
140 SEC. TO 4.5 MIN	4.78
5.0 MIN. TO 10.5 MIN	5.69

15 db resistive pad between the cart player and the control board. Now, all of the equipment is happy and the signal to noise ratios are preserved.

I won't get into the details of how to build audio pads since this information is available many places, including the Harris catalog. However, many times an inexpensive 1k audio pot will make a nice variable pad. This lets you re-adjust your system when equipment is swapped. If your board inputs aren't too fussy about the impedance they see, this is often the sensible way to go.



CIRCUIT PAD

## PROTECT YOUR TOWER AND GUY LINE HARDWARE WITH

# THE ICEKRACKER™



JIM NEWBANKS

217-786-6516

OR WRITE

273 CIRCLE DR. SPRINGFIELD, IL. 62703

## TALKBACK

MONTANA . . . To the writer from Arkansas, "This is a record company's way to recoup some of that loss." BULL, THAT'S DISCRIMINATION . . . If they really want to recoup the loss, charge double on the records and cassettes. They ought to be glad the station promotes their record.

MINNESOTA . . . Preliminary reports of our class 4 night time signal at 1000 watts are very good. "LOUD AND CLEAR" calls are coming from greater distances than expected.

NEBRASKA... Editor! Remember, the F.C.C. did make "THE CHOICE" and what did we do? Piss and moan. I'm tired of hearing the F.C.C. blamed for this. I wrote in against Magnavox like everyone else.

WISCONSIN . . . Ed, "Here Comes Summer" was by Jerry Keller (not Rick Nelson). However, "Jingle Bells" by the Talking Dogs was correct.

**OREGON** . . . Enjoyed Shepler's article on coupling capacitors. It happened to me with out ITC cart machines.

KANSAS... So, Ed, I guess we buy two of the ZN414 chips for AM stereo, right? Just like dual windings for my stereo modulation transformer. Just put in a new Continental 315 R-1 5KW rig. It's a dream come true.

**OREGON** . . . Thanks, Ed, I've thought about that chip several times.


Too bad it doesn't have an RF out tap, then a couple of FETs would give you a pretty fair RF amp for the Mod monitor.

## HARRIS-MOTOROLA (cont. from page 1)

and consumers can not tune in their favorite stations on their one system receivers, the manufacturers may have to look twice at the multi-system approach.

At this point, only Sony manufacturers multi-system radios. But, that may change soon. Sony has recently announced that it is selling two integrated circuits, that will allow other receiver manufacturers to make multi-system receivers. The Sony automatic switching system circuits, could allow for an influx of multi-system radios, and make it an almost certainty that broadcasters will have a choice of A.M. stereo systems.

#### BROADCAST LINE CARD



#### FLECTRONIC INDUSTRIES INCORPORATED

19 EAST IRVING AVENUE - OSHKOSH, WISCONSIN 54902 - (414) 235-8930 P. O. BOX 266 NEENAH LINE - (414) 722-6604

APPLETON LINE - (414) 739-8900

distributors of electronic equipment and supplies

ALIGNMENT TAPES

Fidelipac Nortronics STL

ANTENNAS

AM Antennas Pi-Rod LBA (folded Uni-Pole) Porta Towers FM Antennas Celwave (formerly

Celwave (formerly Phelps-Dodge) Antenna Tuners

AUDIO CONSOLES

Ampro-Scully Arrakis Autogram Broadcast Electronics

LPB Russco Shure

AUDIO PROCESSORS

Broadcast Electronics Circuit Research Labs (CRL) Dorrough Inovonics Marti

AUDIO TRANSFORMERS

Audisar Sescom

Orban

AUTOMATION SYSTEMS

**Broadcast Electronics** 

CLOCKS & TIMERS

Broadcast Electronics ESE

M.W. Persons & Assoc.

EQUIPMENT RACKS

Bud Soundalier FM BOOSTERS & TIMERS

Robert Jones By Tepco Television Technology-Wilkinson

FM EXCITERS & STEREO GENERATORS

Broadcast Electronics Optimod Wilkinson

JACK PANELS & PATCH CORDS

ADC Switchcraft

MI CROPHONES

AKG Electro-Voice Sennheiser Turner-Telex

MICROPHONES-WIRELESS

Telex Vega

MICROPHONE STANDS & ARMS

AKG Astatic Electro-Voice Luxo Shure

MONITORS

Belar

Potomac Instrument

QEI

RECORDING TAPE

Audiopak Fidelipac

RELAYS

Potter & Brumfield

REMOTE CONTROL

Marti Moseley SCA EQUIPMENT

Circuit Research Labls (CRL) Marti Moseley

STUDIO FURNITURE

A-Line Studio Furniture (formerly Kustom Kraft)

STUDIO TRANSMITTER LINK

Marti Moseley

TAPE HEADS

Nortronics

TAPE CARTRIDGE MACHINES

Ampro-Scully Audi-Cord Broadcast Electronics Telex

TAPE ERASERS

Broadcast Electronics Fidelipac

TAPE RECORDERS

Ampro-Scully JVC Otari Pioneer Revox Superscope Sony Technics Telex

TELEPHONE INTERFACE

Gentner Telex

TEST EQUIPMENT

B & K Fidelipac Fluke \* Simpson TONE ARMS

Audio Technica Micro-Trak

TUBES AND TRANSISTORS

Amperex Eimac General Electric National RCA

**TURNTABLES** 

Broadcast Electronics Russco Technics

TURNTABLE CARTRIDGES & STYLI

Audio Technica Shure Stanton

TURNTABLE PRE AMPS

Broadcast Eletronics Russco Stanton

TRANSMISSION LINE 6 CABLE

Belden Cablewave

TRANSMITTERS AM

Pre-Sunrise Adapter-Eagle Hill Wilkinson

TRANSMITTERS FM

Broadcast Electronics QEI Wilkinson

WEATHER RADAR

Si-Tex

CROSSTALK . . . (cont. from page 10)

we'll take it. This monster has a five foot face and the legs are 3 inch diameter and constructed of solid steel, as are all of the cross members. Like I said, this guy has a big erector set. The tower has the above dimensions up to 910 foot level, the top 100 feet is 24 inch face unguyed and also made up of solid steel members. This is, of course, where the antenna goes. Triangular tower sections were used rather than a pole-type structure because it is more rigid and will cause fewer problems with the antenna down the road. We could have had a pole-type antenna mount, but the cost would have been higher for the same structural strength.

Next step was to choose an antenna, and I had that all picked out because of prior experience with the type. I chose the antenna nicknamed the "Rototiller", and it is manufactured by Electronic Research Inc. We went with 10 bays on the antenna because of the power of the transmitter (25KW), our TPO is 22.6KW with the above antenna. I would have preferred to use 8 bays and higher transmitter power, but I did not have a choice of transmitters. My preference would have been the BE FM-30. Anyway, let me tell you a bit about this antenna. The individual bays do look like the tines on a rototiller and in the high power version that we have, the elements are made of what looks like 3-1/8 inch rigid transmission line. Must be quite a pretzel bender they have at ERI to form the elements. One thing I like about this particular antenna is I didn't have to mess with deicers.

I'll put the cork in the bottle for this round and next month I will have some pictures of the tower and other parts of the installation. I do promise I will do the articles on the satellite receiver as soon as time permits me to complete the redesign of my prototype receiver using standard components. That's so you can get the parts to build one if you so desire.

73 Ed K9FWR

\*\*\*\*\*

## Microtel

#### A NEW GENTNER PRODUCT

Gentner's Microtel is a handheld, battery-operated telephone interface that allows you to simultaneously feed and receive information from the telephone line. Microtel is simple to use: simply unplug the handset of the phone and plug Microtel in its place.



#### Microtel is ideal for:

- In-the-field News Mixer/telephone feeding
- Portable Mixing
- Telephone Interface
- Studio Talkback
- Sports Console/Back-up Sports Console
- Mic to Line Driver

\$175<sup>00</sup>

YOUR ONLY LIMITATION IS YOUR IMAGINATION!

DISTRIBUTED BY

## **ELECTRONIC INDUSTRIES INC.**

19 E. IRVING • OSHKOSH, WI 54901

OUT-OF-STATE 800-558-0222

IN-WISC. 800-445-0222



## **PERSONS' POST SCRIPTS**

by Mark Persons

It looks like Harris made the only intelligent decision possible by signing an agreement with Motorola to build C-OUAM AM Stereo equipment. Harris AM Stereo systems, when modified, will then be compatible with envelope detectors in mono radios and Motorola C-QUAM AM Stereo radios which are now appearing in the hands of consumers. The General Motors/Delco decision to go with Motorola only AM Stereo decoders has been followed by Chrysler, Ford, Volkswagon of America, and others. The Harris decision to convert to Motorola C-QUAM is a big boost for both companies and AM Stereo.

This looks like a big year for AM Stereo. I expect the number of stations converting to AM Stereo to drastically increase before year's end. AM stations must convert to stereo in order to be heard in stereo on radios consumers are buying and to compete with FM stereo stations. Yes, it appears AM stereo has come none too soon to keep AM competitive in the market place.

Are you one of the decreasing number of doubters of AM Stereo? If so, then I recommend you beg, borrow, or buy an AM Stereo radio. A listening test will prove that AM Stereo can and does sound very good. Wide bandwidth, low distortion, and good separation are characteristics of a properly adjusted AM Stereo system. You will probably be pleasantly surprised at what you hear.

I am miffed that AM Stereo didn't happen fifteen years ago. AM would be enjoying a bigger piece of the pie if stereo was a part of its history.

AM stations, converting to stereo, usually sound audibly cleaner even on monaural radios. Some stations witness a dramatic improvement. The reasons are many and involve "cleaning up the act" of station equipment and operating technique. AM Stereo modulation monitors allow installers and maintenance people to often tune

a transmitter better than it was tuned when it was new in the factory. Yes, that's right. Incidental phase modulation of an AM transmitter can be minimized by adjustment of the transmitter's controls while watching an incidental phase meter on the modulation monitor.

AM Stereo installers generally spend most of their time adjusting transmitters for lowest distortion and incidental phase modulation. Adjustment of the AM Stereo exciter is done ONLY after the transmitter is as clean as possible.

New audio processing, phone lines, studio console, turntables, phono cartridges, and cart machines add to the station's sound. When adjusted correctly, the sound can be spectacu-

AM Stereo has changed many stations from LO-FI to HI-FI overnight. Listener perception of the AM medium will improve as the trend to better sound continues.

## THE PROGRAMMER 3

FOR LIVE ASSIST PROGRAMMING!

- \*No more back cue burn
- \*No more record scratch
  \*No more "what comes next"?
- \*Complete program director control



CALL **ELECTRONIC INDUSTRIES** 19 E. IRVING, OSHKOSH, WI

IN WISCONSIN 800-445-0222 OUT OF STATE 800-558-0222

### COMMON POINT

CLASSIFIED

## MISC. FOR SALE

- 1) BELAR AMM-1 MOD. **MONITOR**
- 1) ORBAN 672 EQUALIZER
- 1) CROWN VFX2A EQUALIZER
- 3) LA-4 LIMITERS
- 1) MARTI STL 8 SYSTEM
- 2) SCALA 950 MHZ ANTENNA
- 1) COMPLETE COUNTRY MUSIC LIBRARY ON 1700 CAPITOL AUDIOPAK A-2 CARTS WITH ALL TONES
- 1) TWO TOWER 1 KW PHASOR
- 1) 250 WATT PSA SWITCHER AND LOAD
- 1) HARRIS MSP-90 MONO WITH DUAL RACK

YOU GUESSED IT -- WE'RE GOING STEREO! MUST SELL!


FOR MORE INFORMATION CALL...

## **ELECTRONIC INDUSTRIES**

IN WISC 1-800-445-0222

**OUT OF STATE** 1-800-558-0222

## **SCULLY MODEL 250 SERIES RECORDER/REPRODUCER**



MONO

FULL TRACK 2 TRACK

**\$2,620** 

**STEREO** 

2 TRACK QUARTER TRACK \$2,745

Distributed by

## **ELECTRONIC INDUSTRIES INCORPORATED**

19 E. Irving, Oshkosh, WI 54901

**OUT OF STATE** 800-558-0222

IN WISCONSIN 800-445-0222