

Well stacked in front



The new range of JVC front-loading cassettes is here. And if you think that's the only change, you're highly mistaken. Because, as usual, JVC brings in the range with a few unique additions which are going to make you think twice about any other brand.

For a start, the JVC ANRS sound reduction system is incorporated throughout, to make hi fi recording and playback as free of hiss as possible. And in some cases, even improving the dynamic range of normal cassettes.

Another exclusive is the JVC Sen-alloy head, and believe it or not, it offers you the clearest sound and longest wearing lifespan of any head available; originally designed solely for professional use, this head is now incorporated in JVC cassette decks CD-S200 and CD-1970.

And yet another first: JVC is the only manufacturer to provide decks with 5 LED peaklevel indicators so that your recordings are perfect at all times. These are featured on models CD-1920 and CD-S200.

Loading is, of course, simplified. The

special compartment is air-damped and removable for uncramped head maintenance.

The JVC famous range of top-loaders is still available, offering you the very highest quality. All things considered. there is no other consideration.



the right choice

electronics



MODERN MAGAZINES PUBLICATION

DECEMBER 1976, Vol. 6 No. 12

Editorial Publisher

Steve Braidwood Collyn Rivers

Electronics Today International is Australian owned and produced. It is published both in Australia and Britain and is the fastest growing electronics magazine in each country.

WIN A TRIP TO THE SOUTH POLE!

OICK SMITH WANTS
YOU ON HIS
CRAZY TRIP

see page 13.

COVER: We review the Elcaset — and we believe that we, along with our sister magazine, Hi-Fi Review, are the first to ever review this new system.

*Recommended retail price only

PROJECTS

INTERNATIONAL

ASCII KEYBOARD	.47
HEX DISPLAY	.56
50 W & 100 W POWER AMPLIFIERS	.64
TEMPERATURE ALARM	.75

FEATURES

THE ELCASET
TV CIRCUITS
METAL FILM RESISTORS
CMOS – A PRACTICAL GUIDE
DATA SHEET
MODIFY YOUR TV FOR GRAPHIC DISPLAY
PRINTOUT

NEWS & INFORMATION

News5	Ideas for Experimenters 105
Calculator Contest	Audio Facts
South Pole Contest	Please Explain
CB Transceivers Offer	Mini-Mart
Mark-Down	Advertisers' Index
Kits For Projects	Readers' Services

New from Altec...

elegant in design ... outstanding in performance





MODEL THREE





MODEL SEVEN

12" bass driver

4' frame cone

850 Hz. 8 kHz

8 ohms

Vented

61/2 " frame cone



MODEL NINE

12" bass driver

driver

8 ohms

Vented

800 Hz. 7 kHz

61/211 frame cone

5" frame cone driver

From the leader in Studio Monitors ... the new standard for the discriminating listener. All cabinets are natural North American hardwood veneers, handrubbed and oiled. Two-way and three-way systems. Choice of grille colours on selected models. For additional information, visit your local dealer or send for our catalogue.

SPEAKER COMPONENTS LOW FREQUENCY: MID FREQUENCY:

HIGH FREQUENCY:

NOMINAL IMPEDANCE:

CROSSOVER FREQUENCY: ENCLOSURE TYPE:

FREQUENCY RESPONSE:

OPERATIONAL POWER

Recommended for use with

FIMISH:

GRILLE

DIMENSIONS

WEIGHT

8 bass driver

4 frame cone driver

MODEL ONE

8 ohms 3000 Hz

10 4 kg

Sealed

50 Hz to 20 kHz

12 watts to 75 watts. 10 watts to 100 watts 12 watts to 150 watts 15 watts to 200 watts 12 watts to 250 watts

driver

35 watts continuous 30 watts continuous

Hand-rubbed Hand-rubbed oried oak

Acoustically trans-Acoustically trans parent brown knit parent black knif labric mounted on tabric mounted on removable frame removable frame

53 3cm H x 29 2cm 60 9cm H x 31 8cm W x 26 4cm D W x 29 2cm D

12 kg

MODEL FIVE

12 bass driver

4 frame cone 2 each 4 frame cone drivers

8 ohms 1500 Hz

Vented Vented 50 Hz to 20 kHz 45 Hz to 20 kHz

1500 Hz

orled walnut

Acoustically trans-

fabric mounted on

64 8cm H x 36 8cm

W x 30 5cm D

14.5 kg

parent black knit

removable frame

45 Hz to 20 kHz

oiled walnut

W x 35 9cm D

20 ka

40 Hz to 20 kHz

50 watts continuous 60 watts continuous

oiled oak


Acoustically trans-Acoustically transparent loam parent foam mounted on remov mounted on remov able panel Choice of black, brown, able panel. Choice of black, brown, blue, or burnt orange blue, or burnt orange

67 3cm H x 44 5cm W x 38 1cm D 63 5cm H x 40 6cm 25.4 kg

THE BEST EQUIPMENT COSTS LESS)

410 KENT STREET SYDNEY ph: 29-2743

NEWS DIGEST




IC PROBES

The first scope probes designed to connect readily to individual pins on modern DIPs without hazard of shorting are claimed by Hewlett-Packard.

HP's solution to the problem consists of a clip that encompasses an entire DIP and an ac-

companying set of demountable probes. The HP minaiture divider probes are \$90 each. 1:1 probes are \$35. The companion 10024A IC Test Clip is \$15. Duty and sales tax are additional if applicable.



FIRST RECTANGULAR LEDS

Ideal for flush mounted panel indicators and backlighting for legends, these high-intensity solid state lamps are available in red, green and yellow. According to Hewlett-Packard, these indicators are the first available with a flat, high-intensity light-emitting surface. For prices contact Amphenol Tyree, on (02) 69-5264 or (03) 288-7099.

CCD Exorciser?

Philips researchers in Holland are working on a CCD-based system which can cure multipath echo problems on TV. The system creates its own ghost and adds this, antiphase, to the video to cancel the interfering ghost.


VACATION JOB

An opportunity exists for an electronics student to work in the service department of Unitrex of Australia Pty Ltd, 105 Queen Street, Melbourne, for the vacation period. Please contact J. McFarlane or R. Stockdale on (03) 67 9121.

Quad logic coming

Next year Signetics will introduce a family of non-binary logic devices which use integrated injection logic and current-mode thresholding for a four-level system (0,1,2,3). Later devices will be compatable with present binary logic devices.

Using these devices the information processing capability of bipolar LSI devices will increase 4 to 10 times (in theory the increase could be more like 1000 times!).



SCIENTIFIC SATELLITE

Undergoing tests in an electro-magentically 'clean' screened chamber at the Bristol space centre of British Aircraft Corporation in south-west England is GEOS — Europe's first geostationary scientific satellite. The satellite, due for launching from Cape Canaveral in April 1977, is being developed for the European Space Agency by the international STAR consortium of companies.

GEOS will carry seven experiments from the scientific centres of Europe and its mission will be to measure waves, fields and particles over a wide frequency and energy range in the Earth's magnetosphere. It will go into orbit more than 35 000 km above the equator and the information sent back from space will be distributed to scientists throughout the world. The 550 kg spacecraft is designed for a two-year working life.



Judge St. Randwick NSW 2031 Ph. 399 9061

SPECIAL XMAS OFFER

NEW ATTRACTIVE AND

CHARMING ROOM MATE



\$39.95 (P&P: Int. \$4.00, NSW \$2.50)

CR-102 is a 12/24 hour completely electronic digital clock radio — 100 percent solid state (MOS/LSI circuitry) with green tube display. Freq. range: AM = 530-1650 kHz, FM = 86-110Mhz. Wake up to music or bird-sound alarm. It can be used as stop watch. Sliding tone, volume, alarm & brightness controls. Sleep and snooze button. AC power interruption indicator. Warranty 90



FAMOUS "LAMBDA" SIX FUNCTION QUARTZ DIGITAL WATCH

Stainless Steel Case and Band

\$39

(P&P \$1.00) Full 12 months manufacturer's warranty.

CHARACTERISTICS

Crystal oscillation frequency: 32,768 Hz • Accuracy Monthly mean error ± 5 seconds when worn at normal temperature • Display system: Gallium arsenide phosphide LED display • Display capacity: Hour, minute, second, month, day and date ... by switching display . Calendar system: Auto calendar set to register 28 days for February • Set mechanisms: Time display mechanism & set mechanism • Main components: Quartz crystal oscillator & C-MOS-LSI • Battery: Silver oxide battery WL-11, RW-22 • Working temperature range: 10°C - 60°C (14°F - 140°F).



SC6010

CALCULATORS ELCON RANGE:

scientific-statistic SC6010 - \$63.00 • Scientific SC44 \$43.00 • PANASONIC • full scientific JE8410U — \$29.00 add 15 percent S.T. if applicable (P&P Inter. \$3.50 NSW \$2.00) • all calculators guaranteed for 12 months.



AM/FM **POCKET** RADIO \$10.50 (P&P \$1)



With large speaker - excellent sound. Earphone and battery included. Warranty 90 days.

EMONA ENTERPRISES, Box 188, Coogee, N.S.W. 2034.

Write,model/s phone

My remittance for \$ is enclosed or call in

Address

Disco Scene



SOUNDOUT Series III Inbuilt amplifiers in all models

To make your Disco alive, call the experts at

CASHMORE SOUND

- 3 professional discotheque portable units
- Series III mono (170 watts)
- Series VI mono (170 watts)
- Series III stereo (2 x 170 watts)
- Mirror balls
- Motors
- Light Units (coloured)
- Colourtron Amplifiers
- Rope Lights

- Strobes
- Smoke genies
- **Bubble machines Projectors**
- Jingle machines Speaker enclosures)
- manufactured JBL-Altec-Etone
- Portable disco stands Microphones Shure
- AKG, etc.
- Amplifiers Crown. W/W, Bose, etc.

Sales - Hire - Installation - Service

Top D.J.s Available - Demonstration if required.



CASHMORE SOUNDOUT DISCOS

149-151 Georges River Road, Croydon Park. NSW. 2133. Ph. (02) 798-6782, 798-5647. Dealers required in all states. FOR FREE CATALOGUE PHONE, WRITE, CALL.



Mr Paul Sangia, a blind Papuan-New Guinean, being trained at the Royal Blind Society of NSW on the latest STC Pentaconta PABX switchboard.

A combination of touch and sound enables a blind telephonist to operate this switchboard just as effectively as a sighted person.

A tone sounds in the headset every time a call is received at the switchboard.

CUERAC

The photo shows the Cuerac gripper arm selecting a cartridge from the five hundred stored in its library.

Cuerac is a fully automatic, microcomputer controlled, air-program storage and reproducer unit for radio broadcasting. It has a basic capacity of 500 pre-recorded magnetic tape cartridges, which can be randomly selected and is expanadable to 2500 cartridges.

The photograph was taken at 3MP's studios in Frankston, Victoria. For further details contact Consolidated Electric Group, P.O. Box 21, Thornbury, Vic.. 3071.



COLOUR TY TUNER

This compact unit was designed and manufactured by Video Technics in Sydney to bridge a long-standing gap in the domestic video-tape recording market. Most video cassette recorders do not have a built-in tuner, which means that to record programmes off-air they have to be used in conjunction with a receivermonitor. The use of a separate tuner allows off-air recording without using the TV set at all, so that the VCR can be busy recording one programme while another programme is being watched on the TV set. The programme can then be replayed on a conventional TV using an RF output

from the VCR.

To date we know of only one brand of TV tuner on the Australian market, the JVC, which is intended specifically for use with TVC video cassette machines. The Video Technics tuner was designed to be compatible with a variety of machines.

The Video Technics tuner does not include a clock for automatic recording but it does have facility for receiving UHF channels.

For further information contact: Video Technics, 2nd Floor, Telford Trust Building, 79-85 Oxford St., Bondi Junction, Phone 387-2555.



LASER LABELS

Light can be used for marking, labelling and working materials such as metals and plastics using the Silamatik system developed by Siemens.

Numeric and alpha characters are programmed into a control computer and can then be called up using a keyboard or paper tape. Labelling is carried out by a YAG solid-state laser fitted with an optical deflection system comprising two mirrors. The laser beam burns the characters into the workpiece. The finished inscription is absolutely permanent.

Addresses for Sabtronics

We have the following names from one of our advertisers, Sabtronics International of Dallas, who needs addresses before he can despatch any goods:

Allan R Sell of Coolangatta, Queensland.

R T Granger of Wangatatta, Victoria.

Mike Turonck, and also the person who sent a bank draft from the National Bank in Preston

DON'T BE RIPPED OFF RIP THIS OUT FOR REFERENCE AND RIP OUT TO RAMSGATE.

loff

40c

40c

40c

40c

40c

40c

40c

4ftc

10 up mixed

350

35c

35c

35c

35c 35c 35c

35c 35c

\$1.60

Semi-conductors:

T.T.L.

Digital

7402

7404

7408

7410 7420

7430

7447

7451

7454

Resistors:

All values to 1/4 & 1/2 watt. 3c each 100 up 2.5c each. Power: 5 watt. 0.1 to 10 preferred values. 45c each. 10 up 40c each.

Capacitors:

Ceramics: All preferred values from 1 pf to 0.033 uF. 10c ea. 25 up 8c ea. 0.047 to 0.1 uF. 17c ea. 25 up 15c ea.

		17c ea. 25 up 19 i. 25 up 25c ea		7454 7474 7490 7492 74107	\$1.00 \$1.00 \$1.00 \$1.00 \$1.00	95c 90c 90c 90c
Value	rolytics: Voltage	loff	25 up	ULM 300S (Hall e		\$5.50
1 2.2	6.3 Axial 25 p.c.b.	17c 12c	15c 10c	C/MOS		
3.3	25 p.c.b.	12c	10c	4001	40c	35c
4.7	10 p.c.b.	12c	10c	4009	\$1.25	\$1.20
4.7	25 p.c.b.	12c	10c	4013	\$1.15	\$1.10
22	10 p.c.b.	12c	10c	4017	\$2.50	\$2.35
22	50 p.c.b.	20c 12c	17c 10c	4018	\$2.80	\$2.70
25 33	16 p.c.b. 6.3	13c	11c	4023	40c	35c
33 47	16	14c	12c	74C00	45c	40c
47	10	16c	14c			
47	25	18c	16c		1off	10 up
47	50	20c	17c	LM301	70c	60c
100 100	10 25	18c 20c	16c 18c	LM307	70c	60c
220	6.3 Axial	23c	20c	LM304H	70c	60c
220	16 p.c.b.	23c	20c	LM308	\$2.30	\$2.10
220 470	35 p.c.b. 6.3 Axial	30c	26c	LM309K	\$2.80	\$2.60
	6.3 Axial	30c	25c	LM319	\$2.80	\$2.60
470	25 p.c.b.	30c	25c	LM324	\$3.20	\$3.00
1000	10 Axial	42c	10 up 10c	LM339	\$3.20	\$3.00
1000	16 p.c.b.	45c	40c	LM377	\$2.80	\$2.50
1000	25 p.c.b.	56c	52c	LM382	\$2.45	\$2.30 \$1.25
1000	35 p.c.b.	56c	52c	LM3900	\$1.50 85c	75c
1000	50 p.c.b.	99c	89c	LM555 LM566	\$4.50	\$4.30
2200 3300	50 upright	\$2.00	\$1.80	LM748	90c	\$4.50 80c
3300	50 upright	\$2.30 \$3.00	\$2.05 \$2.70	LM1458	\$1.50	\$1.30
3300	75 upright	\$3.00	φε.1U	LIVI 1430	φ1.0U	Φ1.JU

SCOOP!

Radio Control Components Famous Sevo mechanisms from U.S.A. with Mitsumi 5 pole motor & Bourn's feedback pot. Ready to assemble, just add amplifier.

These powerful fully contained units will suit circuitry of recently published projects. \$13.00.

Dual Axis control sticks for R/C transmitters. \$22.00 incl. pots.

PLUS

many other items pots, switches, knobs. plugs, sockets, etc.

TECHNICAL ADVICE FREELY AVAILABLE

OR RUSH REMITTANCE FOR OUR RAPID MAIL ORDER SERVICE (add \$1 P&P)

(Min. mail order \$5.00, some items limited stock)

P.O. Box 38, Ramsgate, 2217

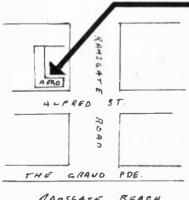
ELECTRONICS

Shop 13, 191 Ramsgate Road, Ramsgate. Phone (02) 529-7438




8.30 — 5.30 Mon-Fri. 8.30 — 9.00 Thurs.

8.30 — 12.30 Sat.



RAMSGATE BEACH



CASSETTE MEMORY

The usefulness of the Hewlett-Packard 9825 desktop computing system has been enhanced with the introduction of an external tape memory to offer four tape drives in a single unit.

The new 9877A tape system provides 250 Kbytes of additional memory or up to 1 Megabyte with the four drive options.

An additional feature of the 9877 is its ability to duplicate tapes rapidly.

Prime uses of the 9825 equipped with a 9877 are in the fields of controlling, research and statis-

tics. In these application areas, the 9825's speed, interfacing abilities and computer-like features, coupled with the 9877's memory capacity, make it particularly well suited for use as the controller of an instrument system, for pilot process control application, remote data collection, production control and information management.

Prices for the 9877 are \$2340 for the one-cartridge version, \$3065 for the two-cartridge version and \$4330 for the four-cartridge version. Duty and sales tax are additional, if applicable.

BWD SCOPE WINNER

The winner of the BWD504 oscilloscope, the prize in a contest in October ETI, is Mr. S. Michaels, of Shepparton, Victoria.

The following answers were accepted as correct: (1) C,D or E; (2) E; (3) E; (4) E. (5) E.

Although most entrants got the right answers we had a couple of queries about question 5. The circuit is a low-pass filter and, by altering the frequency of the input and the values of the components, a range of outputs is attainable. At one extreme you have a near replica of the input signal and after considering outputs with rounded corners and triangular waveforms you come to the other extreme where the signal is completely blocked by the filter.

The only acceptable answer shown on the entry form is the one representing this extreme case, shown in drawing E. From a distance drawing C looks like the triangle-wave you get between the two extreme mentioned above. But the short interval at zero volts in each cycle clearly rules this out.

This contest was very successful in the size of the entry — we had coupons returned from about ten percent of the magazines sold.

VARIABLE PERSISTENCE SCOPE

A new variable persistence/storage oscilloscope from Hewlett-Packard includes a burn-resistant CRT and automatic storage control to make it easy to capture low rep-rate and single-shot waveforms for stored display. The 15 MHz bandwidth and 2 mV sensitivity make it ideal in education, medical and electromechanical applications.

Japan's leading calculator exporter applies for bankruptcy

Systek Corp, who supplied calculator chips to companies like Adler, Olivetti, Lloyds, Unisonic, Royal, Rockwell, and Victor, as well as exporting video games and printing calculators, has applied for bankruptcy.

The failure of the company is said to be attributable to increased competition in low-priced calculators from Hong Kong and Taiwan.

Systek started in 1968 and had sales of over US\$100 million last year. Their reported deficiency is around US\$40 million

MICROCOMPUTERS



ASSEMBLED OR KIT FORM

AND

PROFESSIONAL DEVELOPMENT SYSTEMS WITH ENHANCEMENTS

COMPUTER BITS

A DIVISION OF

AUTOMATION-STATHAM PTY, LTD.

47 BIRCH STREET, BANKSTOWN 2200 Phone: 709 4144

ARGO DAS ERES

FOR THE HIFI'ER

A fantastic 'start up' deck to begin you hi-fi system ... or a great 'dubbing' deck for serious audiophiles

WATTMASTI

STEREO CASSETTE DECK WITH AUTO STOP

whiches (tape select normal or Cr02, noise cut to eliminate hiss, and power on/off). Has piano key operation with auto stop feature. Microphone inputs (mics supplied) or phono jack inputs. Stereo headphone outlet A fantatic deck for the price — limited quantities only! Cat A:3682.



WHATEVER HAPPENED TO INFLATION. ITS DEAD!

> LAST YEAR I SOLO SIMILAR DECKS FOR \$139.95 LOOK AT THE PRICE NOW!







Fantastic Speaker Kit

HOW DO YOU JUDGE A SPEAKER?

The ultimate test of any speaker is how it sounds to you After all, you're the one who has to live with it These sound great with just about any speaker re are other considerations. Like how much ro they will take up. Can they be fitted into a small space? These are small.

These are small. How do they look. Will they tone in to the rest of my room? They look great. (You can change the colour of the baffle). And are they expensive? It's one thing to buy a good speaker another to pay a month's wages for it! These are very reasonable.

Some kits are hard to put together. Oo 4 in have to have a degree to put them together?

Okay, I'm convinced. Where do I see these fabulous speakers? Where else but a Dick Smith store or dealer.

You can please yourself what speaker you put in this box But Dick has a couple which would be ideal?

Cat 0-2100: 284z 204Hz response, 30 wats rating Dual impedance, 4 or 8 ohms. Huge 16oz magnet? Twin cone for optimum performance

Cat C 2012 Famous CRMX 10W \$7.50 (rms) 8 ohms, dual cone approx 30Hz 18kHz, Rec

HI FI CHANGER

IS YOUR OLD PLAYER CLAPPED OUT?

Did you know that it's easy to change to a brand new Garrard. Your records will love you for it!

These fully automatic turntables can stack up to 6 records, they have a sapphire stylus in their ceramic cartridge, and have a cueing lift. Why put up with a worn out player any longer. Get one of these mighty Garrards. .. \$17.50 🛊 Cat A:3036



Don't forget Dick's full range of record accessories and equipment for that last-minute Christmas gift.



k

40

*

*

*

k



SANTA SMITH & STAFF WOULD LIKE TO WISH ALL CUSTOMERS AND FRIENDS A MERRY CHRISTMAS AND A SAFE AND PROSPEROUS NEW YEAR.

FOR THE TECHNICIAN

DIGITAL DC

BASF HOBBY BOXES

If you own a tape recorder or cassette deck, you'll need to splice tapes. Don't try to do it with a razor blade and sticky tape — join the professionals. Use a BASF hobby box.

CASSETTE HOBBY BOX \$12.15

Contains all you'll need to properly Contains all you'll need to properly look after your valuable casettes! With splicing template, non-magnetic scissors & tweezers (very important for noise free splicies) Philips & flat screw drivers, splicing tape & dispenser, 10m of leader Tape, clips, pressure pads and spare screws. Ideal for making party tapes, sound effects or special effects! Cat. C-3500 . \$12.15

×

*

REEL TO REEL HOBBY BOX

Similar to the cassette hobby box, but has gear just for the reel to reel set. Like a marking pencil, splicer, tape red, green & white leader tape, stop foil, spool labels, tape clips, etc. The complete editing kit!

Don't forget Dick's full range of tapes & accessories for that last minute Christmas gift, that you forgot to buy!



AM-FM AC-DC

LATEST LOOK AM/FM RADIO

You can play it on the beach, you can play it in the home. Dual power for economy (240) mains or internal batteries) and dual band for versatility. AM for normal OJ & news stations PM for fine music stations. Absolutely mad give away price for such a fine looker & good performer. It sounds as good as it looks!

VALUE PLUST 'PACKSON' AM/FM ... WITH CASSETTE RECORDER ... You can record direct from

use the inbuilt co nicrophone Cal A 4016



* Specially designed for Australia * Opens NEW listening realms * Complete VHF coverage

by-Box

Covers bands below, AC/DC, compact portable LEO light for tuning. Earphone socket

NOW ONLY

4.90 Cat D-2833

FREE: EXCLUSIVE V.H.E. STATION GUIDE ONLY FROM US

530 - 1600kHz: Normal AM broadcast band. All

54 - 88MHz. TV, Fire brigade, Ambulance, Police, Business Radios etc.

88 - 108MHz. New FM broadcast band 108 - 136MHz: AIR band all aircraft (tiger moths to jumbas, tower, etc)

135 - 217MHz. Amateurs, marine VMF, harbour control, Taxis, Police, Road Patrols, etc. etc.

LUXTONE AM/VHF RECEIVER

Same band coverage as above receiver, incredible value for such wide range 'Luxtone' AM-FM VHF receiver operates on AC/batteries, smart opearnace and comes complete with ne and batteries. All solid Cat D-2840





Deluxe TV antenna for indoor use in primary reception areas. Ideal for co

VHF AIRCRAFT RADIO WITH AM BAND \$12.50



Cat. 0-2834.



to international air-craft band (110-136 MHz). You can hear the control tower, automatic weather & landing information, preciate approach and departure instructions departure instructions aircraft to aircraft to aircraft etc. Ideal for flying studenis, flying schools atc. 9 V OC powered. Has AM broadcast band too. \$12.58

INCREDIBLY HANDY LITTLE DC VOLTMETER ... DIGITAL READOUT IN END OF PROBE ...

Ideal for service, developmental work etc. this fantastic little DC voltmeter has a 3 digit readout in the end. Ideal for working in close when you can't afford to take your eyes off the circuit one flash and you're ash!

3 ranges, 20V 200V & 1000V Battery powered Cat 0-1445 ... \$89.50



50¢ HIGH SPEED STEEL MINIATURE DRILLS FOR PC BOARDS: Just right for component leads, no. 60 (.04in) too sloppy or too tight

.. \$0.50 Cat T4820 Or a little smaller. And 65 (1033in) ideal for

small leads (especially IC pins) \$0.60



YOU CAN SERVICE ON THE CHEAP! resders, here's a so: Dick is Senta, Ho

POSTAL CHARGES

DICK SMITH ELECTRONICS GROUP Head Office: Phone 439 5311. Telex AA20036. Coble Diksmit Sydney. Mail Orders: P.O. Box 747, Crows Nest, N. S. W., 2065.

N.S.W. Branches: GORE HILL-162 Pacific Highway, 439 S311. SYDNEY-125 York St., 29 1126. BANKSTOWN-361 Hume Hwy., 709 6600.

Interstate Branches: VIC. - 656 Bridge Rd., Richmand. 42 1614.

OICK SMITH DEALERS

A.E. Cooling, Elizabeth South, S.A. Ph. 255-2249 Veneman & Wyatt, Stuart Park, N.T. Ph. 81-3491 Aero Electronics, Hobart, Tas. Ph. 34-8232 Wills & Co., Launceston, Tas. Ph. 31-5688 Hunts Electronics, Toowoomba, Old. Ph 32 6944 The Record Centre, Griffith, N.S.W. Ph 62-1577 Altronics Parts, Perth, W.A. Ph 28 1599

Dealers prices may be slightly higher due to transport/costs-

SHOP HOURS Mon - Fri: 9 to 5.30 Sat: 9 to 12

bankcard welcome here

ORDER VALUE CHARGE
\$5 to \$9.99 \$1.00 8Y COMET FREIGHT: THE MINIMUM
\$10 to \$24.99 \$1.50 PACHING AND HANDLING CHARGE
\$25 to \$49.99 \$2.50 Is \$1.00 WE DESPATCH "FREIGHT\$50 to \$9.99 \$3.50 On" AND YOU PAY WHEN YOU FREIGHT\$1.00 or more \$5.00 NR ADD YOU PAY WHEN YOU FREIGHTMINIMUM MAIL ORDER AMOUNT IS \$5.

Continued from page 9

MAXAR

Motorola's new Maxar two-way radio aims to put the Australian small businessman on the air with a mobile communications system.

Maxar, offering 25 or 15 watt output, is the smallest, lightest, toughest and most powerful low-cost transceiver ever introduced by Motorola.

Selling at around \$600, Maxar can serve as either a mobile or desk-top base station.

An appealing feature with an unappealing name is the 'Digital Private Line Coded Squelch''. In other words, only messages concerning a given owner's own system come through loud and clear. Traffic from other systems using the same channel is eliminated.

TV CONVENTION

We have just received a report from Terry O'Connor on the Seventh National Television Service Convention held recently in Perth. Lecturers at the convention discussed new techniques that will soon have to be mastered by service engineers — servicing video tape recorders was covered in one lecture and proposed teletext schemes in another. The service engineers hope to widen the membership of their association to include electronics technicians.

The eighth convention will be held in 1978 in Brisbane, but in the meantime there will be a TV Service Seminar at the West Point Casino in Tasmania in September 1977.

Errata

In last month's CMOS Data Sheet the 4066, although placed correctly in the classification, was wrongly specified. This device is a quad bilateral switch. The Audio Phaser and the Audio Limiter projects in recent ETIs have used the 4049 CMOS hex inverting buffer in the linear mode. Some readers have had problems with these projects because they have used Philips devices — these devices will not operate in this mode and cannot be made to work in these projects.

CONTEST

We had considerable difficulty judging this contest despite the lengthy specifications of our criteria in the October issue. From the entries we have got many new ideas for contests but in selecting a winning entry we have concentrated on problems with unique solutions.

Our winner is G. Perry of Brisbane who sent in three problems. The winning problem we are using as this month's contest, but for interest we publish below one of his other entries. The solutions we be in the February and January ETIs, respectively.

We will also be sending Unitrex calculators to nine other entrants—these people sent in 'contests' that were so good that we will be using them in future ETIs. These readers are: John Broekstra, I Brown, Tim Cumpston, Gordon Dodd; Mathew Ford, BJ Joyce, N Kandasany, Ashim Roy and K Wallace.

This is the interesting puzzle sent in by G Perry with his winning entry, some of you might know it - it was first published in 1903 (and we must credit the inventor, Henry Ernest Dudeney): A spider is on the vertical midline of one wall of a room, one metre down from the ceiling. A fly is on the opposite wall, on the midline but one metre up from the floor. If the fly is paralised and the walls are 12 m square and 30 m apart, what is the shortest distance the spider has to crawl to reach the fly? (The spider must crawl the complete distance - no spinning webs, jumping, etc.)

Win a Unitrex Calculator

This puzzle is the winning entry in the 'Design a Contest' contest set in ETI October:

A salesman calls at a house to sell children's toys for Christmas. He asks the lady of the house if she has any children and she says she has three. The lady decides to have a bit of fun with the salesman so when he asks for the ages of the children she replies:

"The product of their ages is 36 and the sum of their ages is the same as the number of the house next door!"


The salesman then goes to look at the number on the house next door but when reaches the gate she calls after him "Oh, by the way, you'll need to know that the eldest plays the piano".

If you can work out the three ages write them on the back of an empty envelope (with your name and address) and send it to ETI/Unitrex Contest (December) to reach us by the 5th of January 1977.

Permit number TC7585



AMPLIFIER MODULES FOR HI-FI, INTERCOM, P.A. & HOBBYIST APPLICATIONS



These miniature versatile audio amplifiers are all silicon solid state with transformerless design for wide bandwidth and low distortion. Only the best quality components are used, MOTOROLA transistors, PHILIPS resistors and capacitors and professional grade FIBREGLASS P.C. They come complete with circuit diagram, wiring instructions and suggested uses. These modules are MADE IN AUSTRALIA and are available immediately from stock. The MPA-3 is a 3 WRMS unit and the MPA-15 will deliver 15 WRMS, both with 8Ω load maximum rated supply voltage — they can be powered by battery or DC power supply. Each unit has 2 inputs, HI & LO level for extra flexibility — built and tested.

SPECIFICATIONS: MPA-3

- Power outputs 3WRMS
 Supply volts 9-25 DC
 Distortion less than 1 percent Distortion — less than a percent at full output 1 KHz Bandwidth — 30 Hz to 40 KHz at full power Sensitivity — 3 mV LO input
- Sensitivity 3 mV 250 mV HI input PRICE \$6.85 P&P 65c

- MPA-15 15WRMS
- 9-40 DC
- Less than 1 percent at full output 1 KHz
 20 Hz to 30 KHz
- at full power 3 mV LO input

50 mV HI input PRICE \$13.50 P&P 65c

Sales tax is included

FROM:

DYNAMIC IMPORTS, P.O. Box 487, Dec Why, NSW 2099, Ph: 982-1245

BLANK CASSETTES-CADENZA

Chrome cassettes at low prices without sacrificing quality



	1-11	12-23	24-47
CLAYMONT C90 Cr02	\$2.20	\$2.00	\$1.90
CLAYMONT C90 Low Noise	\$1.65	\$1.50	\$1.40
HITACHI UD C90	\$2.50	\$2.40	\$2.30
MEMOREX FC 90	\$3.00	\$2.95	\$2.85
MEMOREX CC 90	\$4.30	\$4.00	\$3.25

All Cassettes play 45 minutes per side. Prices of larger quantities on applications.

Pack and Postage

1 or 2 50c throughout Australia; 3-6 70c throughout Australia: Sydney metrop, area all larger quantities 70c, N.S.W. all larger quantities \$1.10; Adelaide, Brisbane & Melbourne \$1.70 1st dozen, 25c extra dozen, S.A., QLD & VIC. \$2.00 1st dozen, 25c extra dozen, TAS., W.A. & N.T. \$2.25 1st dozen, 45c extra dozen.

> Please send S.A.E. on all enquiries. P.O. Box 77 Balgowlah N.S.W. 2093

Sydney 949-1893 please mail enquiries only.

E NAME OF THE GA

Ron Chapman's game is Hi-Fi and at Ron's store you'll find all the quality name brands, Pioneer, Marantz, Bose and many others. If you're after good sound, check out the names you know.




Pioneer

Pioneer's Rondo 3000X, the successor to the very popular Rondo 3000.



Marantz

The Marantz 6300 Direct Drive turntable.



The Direct/Reflecting model 301. Innovation for exceptional value.

NEWCASTLE'S MAILOROER SPECIALIST. — 880 HUNTER STREET, NEWCASTLE 2302. PHONE: 69 2733.

WIN A SEAT ON DICK'S PLANE TO THE **ANTARCTIC!**

Join Dick Smith (The Electronics Nut) in a once-in-a-lifetime experience on a day

trip to the Antarctic.

You will leave Sydney at 10.00 am on Sunday 13th February 1977 in a chartered Qantas aircraft. After a light lunch and an interesting talk on the Antarctic Continent, you will pass over Macquarie Island, then two hours later cross the Antarctic Circle and meet the Antarctic coastline near the Mawson Peninsula. Providing the weather is good (which it should be at this time of the year) your aircraft will descend to 10 000 ft and follow the Antarctic coast for over 200 miles.

The huge Ninnis and Mertz glaciers should be clearly visible. You will pass over Commonwealth Bay which, as well as being the windiest place in the world, is the place Sir Douglas Mawson made the first radio contact (in 1913) with the outside world.

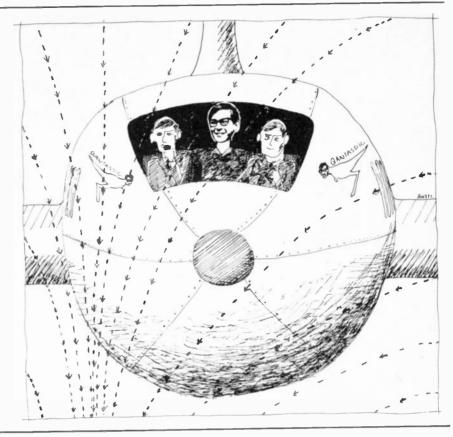
You will then track direct to the south magnetic pole and after rounding it (with full celebrations and champagne) you will have a multi-course dinner and head back to Sydney, landing at approximately 9.30 pm after an 111/2 hour, 5,300 mile "oncein-a-lifetime" flight.

Total cost of the flight is \$230, but one lucky ETI reader will get a free seat*.

Dick says this is an ideal trip for photographers, frustrated antarctic explorers, eccentric people and travellers who have been nearly everywhere. Just imagine at the office on Monday morning you can casually mention that "You went to the South Magnetic Pole yesterday . . .

We hear that Dick's first plane is fully booked but if you want to get a seat on another flight check with Dick Smith's Antarctic Antic, P.O. Box 747, Crows Nest, NSW 2065. Phone: 439-5311.

*All you have to do to enter the contest for the ETI seat is to think up a humourous caption for the cartoon on this page (which is meant to show Dick in the cockpit of the plane as it passes the south magnetic pole). Write your entry, along with your name, address, and phone number, on the back of an empty envelope and send it to Up The Pole, ETI Magazine, 15 Boundary St., Rushcutters Bay, NSW 2011.





A QUICK, EASY METHOD TO CONVERT YOUR **EQUIPMENT TO RECHARGEABLE BATTERIES** Ask your Electrical Retailer for further details.

PS314 NICAD

RGE II

- This low-cost battery cartridge enables you to charge 2 or 4 nickel-cadium batteries simultaneously.
- Takes (AA) penlite size batteries.
- Use with Arlec 6 volt plugpack or similar battery eliminator/ charger-just plug in and charge.
- Quick loading.
- Fully guaranteed.

A+R SOANAR ELECTRONICS GROUP

30 Lexton Road, Box Hill, Vic., 3128, Australia.

MS Components

(Electronics) Pty. Ltd.

TRADING HOURS

MON-TUES-WED & FRI: 9am-5.30pm. THURS: 9am-7pm. SAT: 8am-12 noon. C.O.D.'s: Please add \$2.40 to posting fee. NO ORDERS UNDER \$4.00 accepted. For replies please send S.A.E. Post and Packing 50c where not included in price. PLEASE . . . PLEASE PRINT YOUR NAME & ADDRESS ON ALL ORDERS AND CORRESPONDENCE.

164-166 REDFERN ST., REDFERN, P.O. BOX 156 REDFERN,

COMPONENTS IN AUSTRALIA

N.S.W: 2016 TEL: 69-5922 or 69-6912

ANTENNAS & ACCESSORIES



CBW₁

5' Fibreglass Whip Antenna Complete with base. Mobile Type \$20.00 Marine Type \$21.00 Sent Comet Freight Forward

CBM₁

8' Fibreglass Shakespeare Whip (Long Range).
Whip only \$24.00 Sent Comet Freight Forward H/D Spring Base \$15.00. P&P \$2. or Both for \$36.00 Sent Comet Freight Forward

MGO27R

Magnetic Base Centre Loaded. Antenna 27" long designed to fit most cars. C/W Cable & PL259 Plug. Only-\$25.00, P&P \$3.

CO-AX CABLE

50 Ω CO-AX Cable 35c metre

PLUG

PL259 Plugs 95c each.



NOW AT M.S.C.



TRANSMIT RECEIVER CRYSTAL SETS FOR TRANSCEIVERS Large Range Available at \$6.50/set.

HANSEN FS-5 POWER METER Compact yet measures SWR and power at once. Power 0-10-100W-SWR. Frequency response 3MHz to MHz. 50 or 75 ohm impedance. 70 x 98 x 100, \$29.80, P&P \$2.20.

FAMOUS 'SIDEBAND' 1 WATT TRANSCEIVER NC310

• Fully approved—max. power allowed by PMG • 3 channel capability/27.24MHz send and receive crystals fitted • Jacks for battery, antenna, etc.

- (G)

-(H)

(K)

(1)




conversion superhet receiver. It can be run off Internal batteries or hooked up to a boat or car battery. A meter is built-in to show the state of the batteries. There is also a charging jack for use with Nicad batteries. (A)-The transmitter has a special "call" button can be cut out with the "squelch" control so that the only sound from the speaker is (B)

so that the only sound from the speaker is (B)—
when you are being called.
We selected this set because it to (C)—
wersatile and it is very rugged—the frame (D)—
and control panel are die cast for extra
strength. Also you can boost the range by
connecting up an external serial in place of
the multisection relessopic. All in all, a very popular set and excellent value at

\$49.95 P&P \$3.00





DELUXE 'SIDEBAND' 5 WATT TRANSCEIVER MODEL II

Operates from 12V d.c. battery ● 6 channel capability—27.88 MHz fitted ● 5W output—Maximum power allowed by PMG ● Squelch and Noise limiter in receiver.



Mere's a high performance set at a very low price. And it's really compact toof!

The Sideband Model II gives maximum legal output on up to 6 channels. Meters tell you incoming signal strength and your output (it's nice to know that you are putting out a signal!). The receiver is externely sensitive, has a squelch-control to cut out noise between calls and has a built in loudspeaker. The 14 transistor, 8 diode circuit also has ANL (automatic noise limiting) to reduce interference. We supply complete with microphone and mounting bracket and installation is extremely simple. Handbook and circuit included. Sideband Model II comes with one set of crystals

\$95 P&P \$3.50

SPECIFICATIONS .6-channel crystal-controlled .4%" W x 1½" H x 6-%" D .2-4 pounds .52-ohm coaxiel Input voltage — 13.8 VDC (EIA standard) .14 transistors, 8 diodes Channels
Size
Weight
Antenna
Power Source Circuitry RECEIVER
Sensitigity In V or better for 50's Selectivity 40d8 down at ± 10'squelch. Y sensitivity Audio Output 0 7 watt TRANSMITTER
27MHz
27MHz 1 V or better for 500 mW output, 10dB S/N 40dB down at ± 10 KHz ± 0.005%
..Better than 50 dB
..Not to exceed
..5 watt Supression Bandwidth . Power Input

LOOK AT THIS **FOR VALUE**

TENNA SINGLE CHANNEL 5 WATT TRANSCEIVER



SPECIFICATIONS FREQUENCY .. 27.880 FITTED Receiver Sensitivity Channel 12V negative ground Fuse

Frequency Tolerance + .005% Intermediate Frequency Dimensions1 7/16 x 4 x 6 5/16 Weight ... 2 amp

ONLY \$62.50 P&P \$3.50



SEAGULL MODEL CB-801, 23-CHANNEL MOBILE SYNTHESIZED C.B. TRANSCEIVER

FEATURES: Automatic noise limiter (ANL), P.A. facility, squelch control, transmit lamp, S-RFO meter.

ONLY \$126.00 P&P \$4.00

NOTE: All transmitting equipment needs a P.M.G. Ilcence.

MS Components

(Electronics) Pty. Ltd.

TRADING HOURS

MON-TUES-WED & FRI: 9am-5.30pm. THURS: 9am-7pm. SAT: 8am-12 noon. C.O.D.'s: Please add \$2.40 to posting fee. NO ORDERS UNDER \$4.00 accepted. For replies please send S.A.E. Post and Packing 50c where not included in price. PLEASE . . . PLEASE PRINT YOUR NAME & ADDRESS ON ALL ORDERS AND CORRESPONDENCE.

THE GREAT NAME FOR ELECTRONIC

164-166 REDFERN ST., REDFERN, P.O. BOX 156 REDFERN,



COMPONENTS IN AUSTRALIA

N.S.W: 2016 TEL: 69-5922 or 69-6912

7 TRANSISTOR + 2 DIDDE RADIO BY BENDIX

Completely ready wired with volume control and switch. Large tuning dial and complete with 3%" 8 ohms .6 watt speaker. Battery container included. (Batteries not included) - READY TO



M.S.C's CRAZY PRICE!!

\$3.85 each or 2 for \$6.50. P&P \$1.50.



SPRING REVERB UNITS

Specs: Input current — 350 mA, Driving Coil Impedance — 1614, Pickup coil Impedance — 10k4, Frequency response — 100 to 3000Hz, Attenuation — 30dB, reverberation time — 25 to 30 msec, Dimensions — 253 x 36 x 26mm. ONLY \$6.95 SAVE-SAVE-SAVE. P&P \$1.25

ONLY FROM US AT THIS PRICE


MINIATURE MODEL MOTORS

12 v dc permanent magnet 'Lenco' motor, Italian manufacture with inbuilt 'Lenco' motor, manufacture with inbuilt centrifugal speed regulation originally used in record players. Complete with electromagnetic shield and series inductor. shield and series inductor
Dimensions:
Overall length 70 mm.
Diameter: 35 mm.
Spindle Length: 20 mm.
M.S.C.'S PRICE:
\$2.25 POST FREE.

DIGITAL ALARM CLOCK

Pt. No. MA-1002B 12 HOURS \$11.50 Pt. No. MA-1002D 24 HOURS \$12.50

Transformer to suit: \$4.75 p&p 1.50.



SCOOP PURCHASE

OF 1,000,000 (ONE MILLION) SEMI-CONDUCTORS. MUST BE

CLEARED AT THE MOST STAGGERING PRICES EVER OFFERED - THESE DEVICES ARE MAINLY UNMARKED AND

SLIGHTLY BELOW SPEC'S, BUT ARE GUARANTEED USABLE. ALL EM SERIES DIODES ARE MARKED AND FULLY GUARANTEED. TAKE YOUR CHOICE WITH THESE SPECIAL PACS. POST & PACKING 50c per pack.

PAC No.	CONTENTS	PRICE
SC. 2	100 Assorted T018 & T05 NPN & PNP	\$2.50
SC. 3	Silicon Transistors 5 T066 (2N3054 Series) Transistors & 5	\$2.50
30.3	MS3055-1 (Marked) Power Transistors	\$0.90
SC. 4	100 100 V 3 amp Plastic Rectifiers	\$4.50
SC. 5	100 100 V 5 amp T05 Metal Case Rectifiers	\$5.00
SC. 6	20 2N3055-1 (Unmarked) Power Transistors	\$3.00
SC. 9	50 EM402 Diodes, 200V 1 amp	\$3.00
SC. 10	50 EM404 Diodes, 400 V 1 amp	\$3.75
SC. 11	50 EM406 Diodes, 600 V 1 amp	\$4.00
SC. 12	50 EM408 Diodes, 800V 1 amp	\$4.25
SC. 13	50 EM410 Diodes, 1000V 1 amp	\$4.75

SPECIAL PRICES CAN BE QUOTED FOR 1000 off ON ANY DEVICE SHOWN. A BONUS GIFT OF 50 EM401 DIODES WILL BE ADDED TO ALL ORDERS OF \$25 AND OVER. (Only applies to SC1-SC13 packs).

SCOOP PURCHASE OF DIGITAL **CLOCK MECHANISM'S**

All new and unused .1. fully imported. Complete with Time-setting control, denoting HOURS, MINUTES & SECONDS. Clearly visible figures of 5/16" Ht. Also incorporated are two remote micro-switches for setting are two remote micro-switches Alarms, Radio's or Television etc. With 240V 50Hz Motor. AMAZING VALUE AT \$10.25 each P&P \$1.25





APAN BRU 121/BC

SEMI AUTO BELT DRIVE TURNTABLE

Fitted in fully imported base and cover (removable) with a Jelco 14D Magnetic Cartridge.

NORMAL PRICE \$159.00 NOW ONLY \$129.00





2SB337 (ASZ16) GERMANIUM PNP POWER TRANSISTOR

5im. to OC28. Complete with mounting kit. Now only from M.S.C. \$1.10 or 10 for \$10. P&P 1 to 5 30c 10 up 48c.



NEVER-TO-BE-REPEATED SPECIAL

JB4A Stackable Jiffy Bins with 4 drawers. Were \$2.99 **NOW ONLY \$1.99!**

A good excuse to keep your workshop tidy.

SPECIAL PURCHASE

TRANSISTORS -- CAPACITORS -- RESISTORS

We have purchased from a manufacturer who has ceased the production of radio equipment due to the tariff reductions, their current stock of capacitors and transistors which we can offer at a fraction of original cost.

FREE OFFER FOR DEC.

No. 4 Pack of 100 capacitors (value \$3.50) with all orders of \$15.00 or over. Plus

& JAN.

No. 3 Pack of 40 transistors & 10 diodes with orders of \$25.00 or over.

All Transistors, Capacitors and Resistors are New & Branded.
TRANSISTORS: 12-2N3055-1 power transistors 24 BC108 general purpose audio, 6 BC109C low noise audio 6 TT770 NPN low level amp. 12 EM404 silicon rectrifiers 400 volt 1 amp. Plus 20 mixed silicon transistors

68 TRANSISTORS FOR \$9.00

PLUS 12 DIODES

Mounting lits for 2N3055 (mica washers & bushes 9c ea.).

No. 1 PACK P&P \$1.00

TRANSISTORS: 24 BC108 general purpose audio, 6 BC109C low noise audio, 6 TT770 low level amp NPN, 12EM404 silicon rectifiers 400 volt 1 amp. PLUS 20 mixed silicon transistors.

56 TRANSISTORS FOR \$4.80 **PLUS 12 DIODES**

No. 2 PACK P&P \$1.00

40 TRANSISTORS FOR \$3,30 PLUS 10 DIODES

No. 3 PACK P&P \$1.00

TRANSISTORS: 10-BC108 general purpose audio, 10-TT770 NPN low level amp. 10-EM404 silicon rectifiers 400 volt 1 amp. Plus 20 mixed silicon transistors.

100 CAPACITORS FOR \$3.50

No. 4 PACK Post \$1.00

CAPACITORS: 100 comprising approx, equal quantities of Philips tubular polyester (315 series) Polyester film "greencap" & Styroseal in standard values to .47 mfd with a list price of over \$18.00.

100 RESISTORS FOR \$1.00

No. 5 PACK P&P \$1.00

RESISTORS: 100 mixed 1/2 and 1 watt Morganite, Ducon, and IRH, 15 different standard values

700 RESISTORS FOR \$2.80

No. 6 PACK P&P \$1.00

These Marganite & I.R.C. resistors are mostly ½ wait 10 percent. Approx. 30 different standard values. (The leads on these resistors have been cut & formed for printed circuit board mounting).

2N3055 TRANSISTORS

Pack of 12 standard 2N3055 transistors \$7.20

No. 7 PACK P&P \$1.00

3AMP 600 VOLT RECTIFIERS PACK OF 12 FOR \$3.60

No. 8 PACK P&P \$1.00

Pack of 12 for \$3.60 I.T.T. 3 amp. 600 volt Silicon rectifiers type IN4723 (can be used for higher current if used with

NEW-ROLA SPEAKERS AT A FRACTION OF LIST PRICE

These new Rola CBMX twin coned speakers are available in 15 ohm, only, use two in parallel for 8ohm, operation giving a powe rating of 18 watts. Also available the Rola CBMX/17 de luxe version in 80hm, impedance.

C8MX \$6.50 each C8MX/17 \$8.50 each

(Post & packing extra. N.S.W. \$1.50: Vic., S.A. & Qld. \$2.00 Tas. \$3.00 W.A. & N.T. \$3.50 per pair).

POSTAGE \$1.50 COVERS POSTAGE & PACKING ON ANY 3 PACKS. (EX-CEPT SPEAKERS)

METROPOLITAN RADIO SUPPLIES. 2 WATTLE STREET, HABERFIELD. POSTAL ADDRESS: BOX 105A P.O. HABERFIELD 2045.



ELECTRONICS -it's easy!

Take the mystery out of electronics with ETI's simple to follow three-volume course.

Volumes 1 and 2 are available directly from Electronics Today, 15 Boundary Street, Rushcutters Bay. NSW. 2011 - price is \$3.00 each volume plus 40 cents postage (each volume)

Volume 3 will be published in November/ December this year



A MODERN MAGAZINES PUBLICATION.



THE POCKETCOM is a 27240 kHz battery-operated transceiver suitable for two-way communication over a few kilometres (on a line-of-sight link with a clear channel). If a second channel is permitted you can plug in a crystal and switch to channel B.

Under present law it is not permitted to use Pocket-Com without a licence from the Postal and Telecommunications Department.

Each unit can be switched to standby (and can be left in this mode for weeks without flattening the batteries) ready to give a bleep tone when someone calls you on another PocketCom. Calling is achieved by simply pressing a button on the unit.

The PocketCom comes with standard batteries and features an LED low-battery indicator. Another special feature is the squelch control, normally found only on more expensive receivers. This control eliminates unwanted noise when no signals are present, and can be turned off to pick up weak signals.

\$59.95

PER UNIT.

+ \$3.80 P&P

POCKETCOM TRANSCEIVERS

POCKETCOM TRANSCEIVER SPECIFICATIONS

GENERAL

Nominal operating voltage Low voltage cut-off Receiver type Intermediate Frequency 3 volts 2.1 volts Superheterodyne 455 khz

RECEIVER

Sensitivity
Squelch Sensitivity
AGC Variation
Audio Power Output
Distortion

 $\begin{array}{lll} 10 \text{dB S} + \text{N/N} & < 1.0 \ \mu \text{V} \\ - & < 0.4 \ \mu\text{V} \\ 1 \ \mu\text{V to } 1000 \ \mu\text{V} & 6 \ \text{dB} \\ 60\% \ \text{modulation} & 20 \ \text{mW}. \end{array}$

Adjacent Channel Rejection

TRANSMITTER

DC Power Input Microphone Level Modulation Distortion Tone Frequency

Tone Modulation

Modulation Capability Power Output To final RF stage 30% modulation 60% modulation

60% modulation,

100 µ V

100 mW. 1 mV rms <10%

26 dB

< 10%

approx 2 kHz

-90%, +8**5**% 90%

90% **3**0 mW.

To PocketCom Offer, ETI Magazine, 15 Boundary Street, Rushcutters Bay, NSW 2021.

Please send me a PocketCom system — two transceivers at \$59.95 each plus \$3.80 P&P = \$123.70. I enclose a cheque payable to ETI PocketCom offer. ALLOW 4-6 WEEKS FOR DELIVERY.

NAMI

ADDRESS

. . . . POSTCODE.

Get a "Sleeping Dog"

on your car!

HERE is the special offer to end them all. An electronic anti-theft alarm for your car for only \$39.40!

How do we do it? It's simple. We know a good deal when we see it, and you can share our wonderful discovery.

The 'Sleeping Dog' car alarm is a highly sophisticated (would you believe three integrated circuits?) alarm system that you can install (something to do next Saturday) or you can palm the job off to your friendly auto electrician. It's a simple operational procedure, but it will turn off most would-be car thieves. This 'dog' bites when roused.

It's got a flashing light (haven't they all?) and it's a compact 'blackbox' which is computer-tested before it leaves the manufacturers. They even give you a copy of the computer test printout sheet with each alarm (for those who can handle the heavy technical stuff)

heavy technical stuff).

The 'Sleeping Dog' protects the boot, bonnet and doors of your car, even trailers, caravans and bumper-mounted driving lights.

The 'Sleeping Dog' alarm does NOT use the 'voltage drop' sensing system like many others, thus it does not activate false alarms.

If you were to pay the full retail price for this little 'pet' then you'd probably fork out about \$58. But we know you're smarter than that, and understand you'll want to fill out the coupon below and make a real killing. Remember it's \$39.40 complete—post and packing is only \$1.60.

Get a 'Sleeping Dog' on your car — and keep it to yourself.





	Alarm Options: Mercury Switch, connects in "loop", protects bonnet or boot. Tick add \$3.00 each. Isolating Switch (toggle), defeats alarm operation. (Alternatively remove fuse when car goes in for service). Tick add \$2.00 each.
Name:	
Address	
ETI	Postcode

rate

In US by "Consumer

Thoroughly recommended in Australia by a major electronics publication. Electronic Concepts Pty. Ltd. is proud to introduce the exclusive Corvus 500.

With MOSTEK* single chip technology, the new Corvus 500 is the first non-Hewlett-Packard calculator with Reverse Polish Notation. 10 addressable memories, 4 level roll down stack to be introduced. If you compare the Corvus 500 feature by feature with the HP45, you will find striking similarities. There are also some important

differences.
"MOSTEK is one of America's advanced LSI (Large Scale Integration) chip manufacturers.

	Corvus	HP
	500	45
RPN (Reverse Polish Notation)	Yes	Yes
Memory Store and Recall 10 Registers	Yes	Yes
4 Level Stack, Rotate Stack	Yes	Yes
10 MEMORY EXCHANGE WITH X	Yes	No
Log. LN	Yes	Yes
Trig (Sine, Cosine, Tangent, INV)	Yes	Yes
HYPERBOLIC (SINH, CÖSINH		
TANH, INV)	Yes	No
HYPERBOLIC RECTANGULAR *->	Yes	No
y". e". 10", ∿ x, 1/x, x¹, x←y.		
π. CHS	Yes	Yes
'\ y through INVERSE	Yes	No
GRADIANS	No	Yes
DEGREE-RADIAN CONVERSION	Yes	No
Degree Radian Mode Selection	Yes	Yes
DEC DEG-MIN-SEC	No	Yes
Polar to Rectangular Conversion	Yes	Yes
Recall Last X	Yes	Yes
Scientific Notation. Fixed and Floating	Yes	Yes
Fixed Decimal Point Option (O.9)		Yes
DIGIT ACCURACY	12	10
DISPLAY OF DIGITS % %	12 Yes	10
GROSS PROFIT MARGIN %	Yes	Yes
Mean and Standard Deviation		No Yes
Σ + Σ=		Yes
Product - Memories		Yes
C F DIRECT CONVERSION	Yes	No
F.C DIRECT CONVERSION	Yes	No
LIT GAL. DIRECT CONVERSION	Yes	No
KG-LB. DIRECT CONVERSION	Yes	No
GAL-LIT, DIRECT CONVERSION	Yes	No
LB-KG, DIRECT CONVERSION	Yes	No
CM-INCH DIRECT CONVERSION	Yes	No
INCH-CM DIRECT CONVERSION	Yes	No
4		

As you can see, the Corvus 500 is a lot more calculator for \$95.

2.50
85.00

For sales tax exempt purchases, please supply number or certificate.

We have listed some of the many features, but let's amplify on some highlights:

1. RPN (Reverse Polish Notation)
"COMPUTER LOGIC" and 4 LEVEL STACK.



Your problem is solved the way it is written, left to right sequence, eliminating restructuring, unnecessary keystrokes, and the handicap of having to write down intermediate solutions. And all information is at your disposal — just roll the stack (R) to any intermediate information desired. You arrive at your solution faster, more simply and. therefore, more accurately Perhaps at this point we should address ourselves to the controversy between algebraic entry and RPN. One question we must ask is why proponents of algebraic entry always use an example of sum of products and never an example of product of sums: $(2+3) \times (4+5) =$ Algebraic 2+3 = MS5+4 = XMR =TOTAL 12 keystrokes (SR51, add 2 more keystrokes)
RPN: 2 Enter 3 + 4 Enter 5 + x
TOTAL 9 keystrokes

2. THE CORVUS 500 and HP-45 HAVE 10 ADDRESSABLE MEMORY REGISTERS. 4 LEVEL OPERATIONAL STACK, and a "LAST X" REGISTER (10th Mem. Reg.). With 10 addressable memories, you have access to more entries, or intermediate access to more entires, or intermediate down. YOU have to do. And less chance for error. The stack design also permits X and Y register exchange, and roll-down to any entry to the display for review or other operation. The "last x" register permits error correction or multiple operations when a function is performed, the last input argument of the calculation is automatically stored in the "last

x" register, which can be quickly recalled to correct an error, or to perform another operation using the same number. 3. DIRECT HYPERBOLIC and HYPERBOLIC RECTANGULAR to POLAR. and INVERSE. For those of you electronic and computer science engineers who require access to this specialised application, the Corvus 500 solves "your" problems. 4. A WORD ABOUT CORVUS 500 12 DIGIT DISPLAY AND ACCURACY. Finally you have displayed 12 digit accuracy in business format and 10 + 2 in scientific notation. LED is manufactured by Hewlett Packard. FOR THE FIRST TIME you can raise the number 10 to 199th power or calculate Factorial (x!) of up to 120. Unbelievable!

5. DIRECT FROM AND TO METRIC CONVERSION SAVES VALUABLE KEYSTROKES.

WHAT ABOUT CONSTRUCTION? With so many features, the next most obvious many features, the next most obvious question must be in regard to the quality of the unit itself. We are proud to report the Corvus 500 to be double injected moukled, with "tactile" feedback keyboard. The compact, contoured case is 5\%" long by 3" wide by 1\%" high and weighs just 8 oz. The COMPLETE CORVUS 500 for \$95.00 includes: includes:

 Rechargeable and replaceable Nickel Cadmium batteries. Optional 3AA batteries.

Adaptor/Charger.Owner's Handbook.

 Soft carrying case.

The Corvus 500 is warranted by the manufacturer against defects in materials and workmanship for one year from date of delivery.

For those of you who have the HP-21 or 45 or any other advanced calculator on order, aren't you glad you still have the opportunity to take advantage for the release of the Corvus 500 for \$95.00? Hurry! Order yours todav.

AN INVITATION:

Electronic Concepts is proud to offer this exciting Corvus 500 as well as other Mostek based calculators and digital watches as exclusive importer of Corvus Brand products for Australia.

You, our discerning reader will no doubt rough the tremendous price/performance value on offer. By mailing the order coupon today we can assure you of early delivery—and should you not be satisfied, you may return the unit to us with full money back guarantee within seven (7) days.
Or better, convince yourself of the real quality and value of our Corvus range, just visit our conveniently located showroom in Cambridge House, Clarence Street, just behind Wynyard exit (York Street), or phone 02-29-3755 for more information.

Other Corvus models on offer: Corvus 600 Financial Genius \$80.00 Corvus 615 Business \$25.00 Statistician

Corvus Digital Watches - but more about these in our next advertisement.

ELECTRONIC	COUCESE?	PCY	rto
------------	----------	-----	-----

Ground floor, Cambridge House, 52-58 Clarence St., Sydney NSW 2000. (02) 29 3753-4-5


	-
Yes! I'd like to try the Corvus 500 for 7 days	i
CASH payment: Cheque or money order	
enclosed. \$95 plus \$2.50 postage.	

ADDRESS......... POST COOE

1st time offered for your convenience BANK CARD mail order facility. Please complete

Please charge my bankcard.
BANKCARD NO...... EXPIRY DATE

SIGNATURE



LCASET

This new tape format combines the performance potential of open-reel with the convenience of the cassette. Whether it takes off or fails will depend on how much more product-updating the market can take.

THE COMPACT CASSETTE FORMAT introduced by Philips some years ago has been responsible for a number of remarkable developments in the field of tape recording. Major tape manufacturers have refined and improved oxide formulations and coating processes, equipment manufacturers have researched and developed new head designs using improved materials, and of course a number of noise-reduction systems have come into being.

Even so, the Compact Cassette has inherent restrictions. Even with the finest heads and tape, it is still not possible to record the highest audio frequencies on cassettes to give useful output levels; at extreme low frequencies problems still occur with replay equalisation and this gives audible performance deficiencies. It is clear the Compact Cassette is stretched to its performance limits at the present time, and whilst we can expect to see a continuation of the present trend of gradual improvement, it also seems unlikely that any major breakthrough is imminent that will solve the problems still remaining.

MEASURED PERFORMANCE OF SONY ELCASET DECK MODEL EL-7

20 Hz to 20 kHz $^{+0}_{-3}$ dB (-10 VU) Frequency

20 Hz to 15 kHz +0 dB (0 VU) Response:

6.3 kHz Total Harmonic 100 Hz 1 kHz 2.3% 1.0% Distortion 0VU 0.6% < 0.8% <1.1% -10VU < 0.6%

-52 dB (lin): -59 dB (A) Dolby Out Noise: -54 dB (lin); -64 dB (A) Dolby In

Wow & Flutter: 0.1% RMS (record to Unweighted

replay)

Input Impedance Sensitivity: (for 0 VU) Line 66 mV $86 k\Omega$ $4.5 k\Omega$ Mic 0.205 mV

Source Impedance Outputs: 830 mV $3.3 \text{ k}\Omega$ Line 136Ω

Phones 2.6 V 100 Hz 6.3 kHz Crosstalk: 1 kHz -40 dB -46.4 dB -48 dB

Compact Cassettes therefore remain a definite 'poor relation' to other signal sources for listeners requiring highest reproduction quality. Yet cassettes are undeniably easier to use than records. in the sense they are less easily damaged by handling and playing, and this no doubt accounts for a great deal of their popularity. Realising this, a number of manufacturers have researched the possibility of producing a new format embodying the convenience of Compact Cassettes with the quality potential of open-reel. One such format, which seems to have fallen by the wayside, was BASF's Unisette. Another is the Elcaset, the result of intensive research by a consortium of interested Japanese manufacturers.

The Elcaset

The Elcaset uses standard-width audio tape running at a speed of 19 cm/sec. Like the compact cassette and unlike open-reel, the quarter, track configuration is used to give mono compatibility — stereo pairs of signals are recorded on adjacent tracks, not alternate ones. The cassette itself looks basically similar to the familiar compact and miniature (dictating machine) types.

The differences, apart from size, are comfined mainly to detail design aspects For example, erase prevention is by means of retractable lugs rather than break-off tabs, the spooling hubs are

fitted with ratchet locks to prevent tape spillage when the cassette is removed from the recorder. The hubs are released by a recessed spring-loaded linkage operated by an appropriate bar fitted to the machine. Pressure pads are not used, tape being lifted out of the full-width aperture by moving guide posts.

The head assembly is fixed and, in the instance of the sample Sony EL-7 machine supplied for examination, uses a 'wrap-around' curved tape path. Tension on the tape is applied by two hinged guides on the cassette itself, working in conjunction with pinch roller/capstan assemblies to give intimate tape-to-head contact.

The Sony EL-7


The drive system uses three motors, the Sony has incorporated its well-known closed-loop dual capstan system for constant-speed tape motion. All transport control functions are carried out using finger-touch push-buttons and use of servo-control enables a remote control unit to be added. Auto-stop, memory rewind and memory rewind/auto start facilities are incorporated and unattended automatic record and playback can be carried out using an optional timer control.

Outwardly, the review sample resembled a front-loading Compact Cassette unit. The obvious difference was a larger cassette compartment, fitted with a hinge-down transparent window with damped movement applied by a mechanical governor. To the left of the compartment was the power on/off switch, a three position toggle for use in conjunction with the optional timer, a further three-position toggle covering memory rewind functions and the three-digit tape counter with push-button zero reset.

Transport controls were fitted to an angled projecting strip below the compartment.

The optional remote control unit, also supplied, duplicated all these functions but did not render the built-in controls inoperative. A feature of the remote control unit was a 'record-mute' pushbutton which, when depressed, reduced the level of a signal being recorded to zero — obviating the need for operation of the machine's master level control on completion of a recording.

The remaining controls were fitted to the area on the right of the cassette compartment. A pair of large VU meters, calibrated from — 20 to +5 VU, were placed close to the top edge of the front panel and were bounded on their right by a master level control, effective on both channels simultaneously and fitted with an adjustable detent preset system. Below this were



THE ELCASET

dual concentric level controls for microphone and line inputs, flanked to the left with a pair of three-position toggles for bias and equalisation adjustment.

Next was a further toggle controlling the multiple FM filter and alongside was a three-position rotary covering Dolby on/off and calibrate functions. Screwdriver presets were provided for Dolby record level calibration, using an

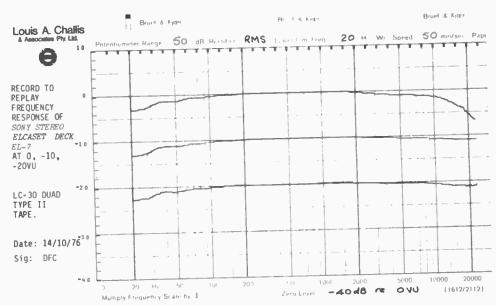
inbuilt 400 Hz oscillator.

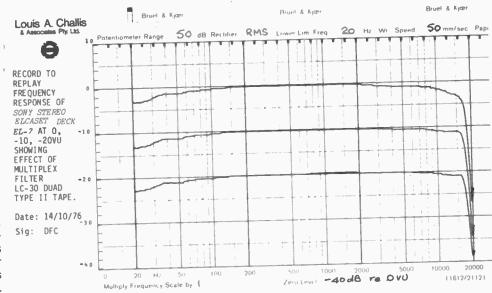
Remaining controls included a pushbutton for eject, a microphone attenuation control giving a choice of 15 or 30 dB reduction of level, an output level control for use with headphones and a tape/source monitor switch. Front panel sockets (standard jacks) were provided for microphone inputs (via tip and sleeve plugs) with an auxilliary line in socket and a headphone output — both using stereo tip, ring and sleeve plugs.

Rear panel complement included RCA-phono sockets for line inputs and outputs, a standard octal valvebase socket for connecting remote control or timer units, a pair of American-pattern AC outlets and an output level preset. A screw-type earthing

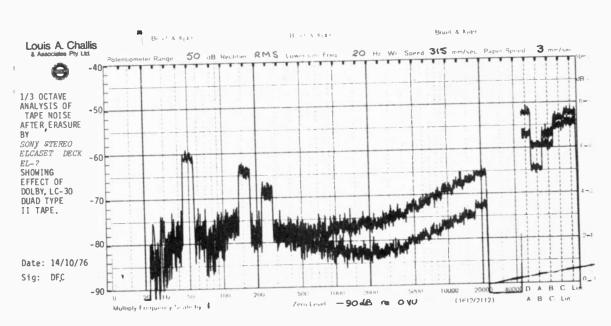
post was also provided.

Standard of construction and finish appeared to be excellent, the front panel having a brushed aluminium overlay. The perforated metal cover was painted grey; removal of the cover revealed easily accessible circuit boards linked by slightly untidy wiring runs.





These graphs show the results of tests made in the laboratory of ETI's acoustical consultants.



We were, however, impressed by the standards of construction and finish of the review sample.

One aspect needing clarification was the tape selector controls. Three types of tape were covered — type I, type II and type III. The sample tape supplied was dual-layer ferrichrome and was designated type II. We presume, therefore, but cannot confirm (no instruction manual or relevant literature was supplied with the machine) that type I refers to low-noise tape and type III to chromium dioxide.

The demonstration tape supplied was recorded on one side with the usual spectacular sounds we have come to expect from such tapes. The remaining tracks were left unrecorded.

Overall record/replay performance was considered excellent, subjectively. The Sony electronics performed extremely quietly and with little audible distortion. Recordings, by direct comparison with source signals using the source/tape monitor switch, seemed only marginally inferior to the originals. The chief characteristic was a slight and barely audible loss of high frequency detail - a deficiency which we feel could only be noticed by direct comparison. With Dolby switched out, tape hiss was negligible and audible only during silences between musical sequences. With Dolby in use, no tape hiss was audible at average volume levels although the sound became slightly but noticeably edgy.

Assuming this sort of performance to be typical, it would seem that Dolby noise reduction is superfluous with this machine; we preferred to tolerate the small amount of noise heard with Dolby switched out than the distortion heard with noise reduction switched in.

No obvious frequency non-linearities were observed during listening tests. Even at low and high frequency tonal balance was well maintained at all level except when incoming signals caused severe record overload. There was no evidence of diminished high frequency response when high record levels were used. Subjectively, the EL-7 returned marginally better results than an ageing Revox A77 running at 19 cm/sec.

The Sony EL-7 was judged to be a very good performer, and certainly convinced us that the Elcaset format is a welcome introduction to the hifi field. Combining the performance potential of good open-reel machines, and the operating convenience of cassettes, the Elcaset system is likely to have enormous appeal to critical hi-fi enthusiasts.



FRG-7

SYNTHESIZED RECEIVER



for Amateurs, Novices, and Short-Wave Listeners.

TECHNICAL DATA

- · Electronic Band Changing.
- •0.5 29.9 MHz. Continuous Coverage.
- Uses Wadley Loop (drift cancellation circuit) to derive synthesized hetrodyne oscillator signal.
- ●LSB, USB, AM and CW.
- Frequency Readout better than 10 KHz(readable to 5 KHz).
- Stability within 500 Hz during any 30 minute period after warmup.
- Better than 0.7 μV for 10 dB S + N/NSSBand CW.

 Better than 2 μV for 10 dB S + N/N AM.
- Selectivity ± 3 KHz at -6 dB, ± 7 KHz at -50 dB
- Input Impedance, high 0.5 —1.6 MHz. 50-75 Ohm 1.6 —29.9 MHz.
- e 234V AC 50-60Hz or 12V DC (external or internal 8 dry cell).
- e Size 340 mm x 153 mm x 285 mm.

FRG-7

\$279

Above prices include S.T Prices and specifications subject to change.



60 Shannon St., Box Hill North ELECTRONIC Vic., 3129 SERVICES Ph 89 2213

RADIO DESPATCH SERVICE 869 GEORGE STREET SYDNEY

Cnr. George & Harris Sts., Railway Square Ph. 211-0816, 211-0191


OPEN MON. TO FRI. 8.15am to 5.30pm SAT. 8.00am to 11.45am

WIDE RANGE OF PC BOAROS

TRIO and UNIVERSITY
TEST EQUIPMENT

ELECTRONIC COMPONENTS
ELECTRONIC TEST EQUIPMENT
TV AERIALS B&W — COLOUR
AND ACCESSORIES

OPEN SATURDAY MORNINGS





How to upgrade your speakers for a few extra cents


The sound that comes out of those beauties is the sound that's on the cassette. No better, no worse, And if you're using discount cassettes, chances are you're hearing discount sound, delivered with breathtaking clarity. A classic case of pennywise and sound foolish. Drop a TDK Super Avilyn in there next time and hear the difference. Vibrant sound, rich in colour and detail with the depth and harmonics that were there when the music happened, One TDK-SA. One time. One listen. That may be the first time you really hear your speakers. And all for as little as a few extra cents. A few extra cents more than the cassette you're probably Wait till you hear what you've

公TDK

SUPER AVILYN

been missing.

For the sounds you feel as well as hear. Available at all good hi-fi dealers and record shops. Sole Australian agents Convoy International Pty. Ltd. 4 Dowling St., Woolloomooloo 2011



Its rewards might be in another place and time, but yours are here and now.

The 630D tape deck is one of our top models. It retails around \$656†. That's a lot. But the 630D is a lot of tape deck. It's totally professional in every function. Recording, dubbing, mixing, playback.

Yet the controls are beautifully simple. After all, we want to

give you good times. Not hard times.
It comes, like all AKAI hi-fi equipment distributed by AKAI Australia, with our Complete Protection Plan*. Which simply

means 12 months full parts and labour warranty on all Tape Equipment, 2 years full parts and labour warranty on all Amplifiers, Turntables and Speakers and a lifetime warranty on all GX Tape Heads.

If you're still thinking about the price, think about this: sure, we could have compromised and saved a hundred. But we can't see any future in that.

The AKAI Hi-Fi Professionals are NEW SOUTH WALES — SYDNEY CITY AND METROPOLITAN, Sydney: Douglas Hi-Fi, 38 George Street, Duty-Free Travellers Supplies, 400 Kent Street, Luropean Electronics, 187 Clarence Street, Instrol Hi-Fi, Chr. Pitt & King Streets, Magnetic Sound Industries, 32 York Street, Jack Streen Audio, 275 Clarence Street Bankstown: Selsound Hi-Fi, Chr. North Terrace & Apian Way: Burwood: Electronic, Instrol Hi-Fi, Chr. Pitt & King Streets, Magnetic Sound Industries, 32 York Street, Jack Streen Audio, 275 Clarence Street Bankstown: Selsound Hi-Fi, Chr. North Terrace & Apian Way: Burwood: Electronic, Instruction of Sound, 287 Military Read Crows Nest: Allied Hi-Fi, 330 Pacific Highway: Hurstville: Hi-Fi House, 127 Forest Road. Liverpool: Miranda Street & Hi-Fi Centre, 166 Macquarie Street Miranda Fair: Miranda Hi-Fi & Stereo Centre Shop 67, Top Level. Mona Vale: Warringah Hi-Fi, Shop 5, Mona 151; Mestifield Shoppingtown, Selsound Hi-Fi, 280 Street Centre Shop 67, Top Level. Mona Vale: Warringah Hi-Fi, 803 King George's Road Summer Hill: Fidela Sound centre, 93B I verpool Street Miranda Fair: Miranda Hi-Fi, 803 King George's Road Summer Hill: Fidela Sound centre, 93B I verpool Street Subherland: Sutherland: Sutherland: Sutherland: Sutherland: Sutherland: Sutherland: Sutherland Hi-Fi, 5 Bovle Street Miranda: Freet Haves, 293 Bong Bong Street Broken Hill: Pec Jay Sound Centre, 84B Sound Centre, 93B I verpool Street Sutherland: Sutherland Hi-Fi, 5 Bovle Street Begai: Easdowns, 187 191 Larp Street Bowral: Fred Haves, 293 Bong Bong Street Broken Hill: Pec Jay Sound Centre, 84B Street Miranda Street Hardway: And Hardway: And Street Hardway: And Street Hardway: And Street Ha

In just a twist of the wrist, one Tamron lens zooms from here....to here.



(Tamron 70-350 zoom)

The incredible range of Tamron zoomlenses covers almost every conceiveable focal length between 38mm and 500mm. In seven incredible zoom lenses. They have precision optics, and Teflon-coated zooming mechanisms for longer life and smoother action.





(Tannan 200 500 zacan)

There's a Tamron zoom lens for every application. A wide angle to telephoto with close-focusing capacity; a compact medium telephoto zoom; a compact longer telephoto zoom; two fast medium-weight telephoto zooms; and extreme te'ephoto zoom; and the incredible Tamron 70:350 zoom with an unbelievable five times magnification! Just imagine that at a sporting event.



Lannon 38 400 zeom with close focusing)

As well as zooms, there's a superbrange of Tamron fixed focal length lenses. A 28mm wide angle, 105mm portrait lens, and 135mm, 200mm and 300mm telephotos. All of them would do justice to any camera system.

All Tamron lenses have Adaptall mounts, which means the same lens can be used on almost all 35mm cameras.



Elbin Kini co

WV 164 /

Gillin II Gil Gillis

High voltage, high current supply

by B. R. Lewis & T. Hobbs, Dept. of Physics, University of Adelaide.

This is the first of several articles describing specific sections of colour TV circuitry. The circuit described here supplies 155 volts at a maximum continuous output current of 1.5 amps. The supply is fully protected against overloads and continuous short circuits — and has an output impedance of less than one ohm. Sufficient details have been provided to enable the knowledgable enthusiast to construct the circuits described. Further articles will cover digital varicap tuner control, infra-red remote control, etc.

INCREASED STRESSES IN THE deflection circuits of 110° colour television receivers place very great demands on the high tension power supply, especially if scan-derived low tension supplies are used. A typical large screen receiver draws some 200 watts using a 155 volt high tension rail supplying a mean current of about one amp.

Some commercial manufacturers have resolved this problem by designing switched-mode regulators operating at a frequency of the order of 20 kHz without using mains power transformers. These supplies are smaller in size and weight and can use cheaper filter capacitors, but they introduce problems in the form of radio frequency interference and portions of circuit which are floating at mains potential.

For the setmaker the choice between a switched-mode regulator and a conventional series regulator is fairly clear cut, most opting for the transformerless design on the grounds of economics, ease of mass production, smaller size and weight, and greater efficiency. For the private constructor however the problems are different. The relative lack of availability of published switched mode designs and ferrite E cores suitable for the high frequency

transformer, together with the increased safety and more familiar design techniques of a system with a mains transformer, combine to make a conventional series regulator more attractive.

Despite this conclusion, the design of a series regulator handling such high power at high voltage involves far more than merely rescaling a low voltage circuit, as will be seen:—

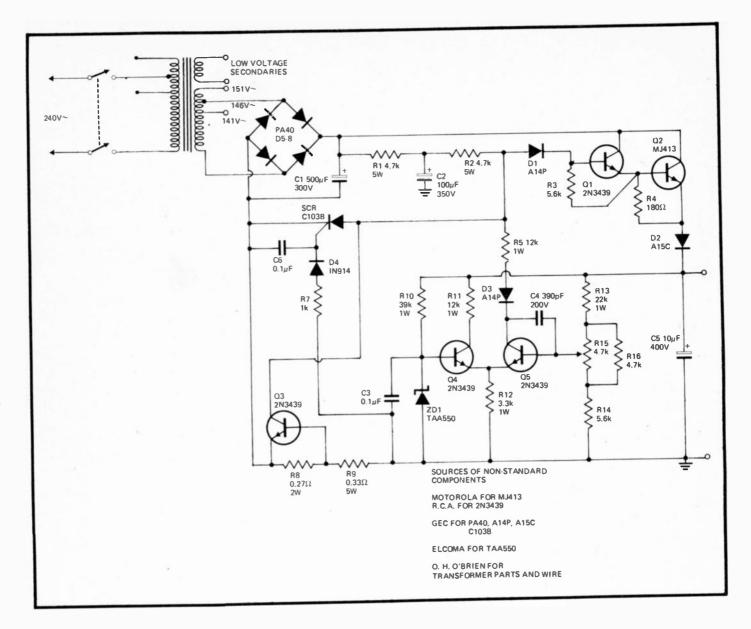
THE CIRCUIT

The power transformer is non-standard, and constructional details will be given later. The main secondary winding provides about 150 Vrms off-load, and this is bridge rectified and applied to a capacitive filter. The bridge is rated at 12 A at 400 V P.I.V. and thus does not require a heatsink. The unregulated dc output varies from about 210 V without load to about 170 V with 13 V peak-to-peak ripple at full load current of 1.5 A.

The basic regulator consists of the Darlington series pass element Q1, Q2 with negative feedback applied from the output via the differential pair Q4, Q5 and voltage reference ZD. The high output voltage of 155 V allows the choice of a higher than normal reference voltage and this is supplied by an

integrated circuit (type TAA550) which gives a typical reference of 33 V at 2-5 mA with a typical temperature coefficient of -0.13 mV/°C, far superior to the normal zener diode type reference. This device stabilizes the output voltage against ambient temperature variations. In normal operation the bases of Q4 and Q5 are held at 33 V and thus the output voltage is determined by the resistive divider feedback chain R13-R16. The variable resistor R 16 allows the output voltage to be adjusted in a range ± 15% about the design centre value 155 V although of course, with proper adjustment of the unregulated input voltage to minimize series pass power dissipation, there is no reason why other output voltages could not be chosen.

The series pass element receives its base drive via the network R1, R2, D1, and it is evident that this path is heavily decoupled by the large electrolytic capacitor C1. This gives a deliberate slow rise time to the drive and hence output voltage, consistent with the requirements of a supply powering a transistorized line output circuit which must be protected against switch-on surges. In practice the rise time is of the order of one second, but if this facility is not required C2 may be omitted.



Transistor Q1 has the following ratings: $V_{CEO} = 350 \text{ V}$, $I_c(\text{max}) = 1 \text{ A}$, $P_D = 10 \text{ W}$ at $T_c = 25^{\circ}\text{C}$, while those of $\widetilde{O2}$ are $V_{CEO} = 325 \text{ V}$, $I_c \text{ (Max)} = 10 \text{ A}$, $P_D = 125 \, \text{W}$ at $T_c = 25 \, \text{C}$. It is thus clear that the Darlington pair is capable of holding off the unregulated input voltage of 210 V, and passing the maximum design output current of 1.5 A. For a normal mains input voltage, the maximum power dissipations for Q1, and Q2 are 1.5 W and 30 W respectively, and hence heatsinks must be used in each case. For Q1, a T05 metal header transistor, a substantial heatsink type LP5A1B (I.E.R.C.) is suggested, while Q2 requires a sufficient area of standard extruded type T0 3 heatsink to provide a thermal resistance around 2°C/W.

The main difficulty in designing a supply of this type lies in the provision of adequate overload and short circuit protection. Normal current limiting

would result in short circuit power dissipations in the series element of about 300 W, far exceeding device ratings. Foldback current limiting, while keeping the power dissipation within ratings under complete short circuit, invariably results in catastrophic destruction of Q2 due to traverses outside the safe operating areas during the foldback. This is of course due to secondary breakdown limitations rather than excessive average power dissipation. As an example the MJ413 can handle 0.8 A at 100 V_{ce}, 0.15 A at 200 V_{ce} and only 60 mA at 300 V_{ce} , due to second breakdown effects. Thus any marginal static overload will always destroy the device. The only safe way to protect the regulator is by means of very fast dynamic overload sensing and protection.

This protection can be achieved by forcing the base of the series element to ground immediately a current overload

is sensed. This ensures that no current can then pass through Q1 or Q2 and that they merely have to hold off a maximum of 210 V under short circuit conditions. The bypassing of the drive to Q1 and Q2 is accomplished by an SCR triggered by the voltage across the current sensing resistors R8, R9, in the ground return. Diode D5 acts as a buffer to the input impedance of the SCR, allowing more reproducible triggering. Resistor R7, D5 and C6 give a time constant for triggering of some 100µS. From the safe operating area curves for the MJ413 it can be seen that 10 A, $100\mu S$ pulses are allowable at V_{ce} = 200~V. Transistor Q3 acts as an ultra fast current limiter in parallel with the SCR, limiting the current passed by Q2 to about 2 A during the 100 µS period before the firing of the SCR, by sensing the voltage across R8. Thus the ratings of Q2 (and similarly Q1) are not exceeded under any circumstances.

High voltage, high current supply

After an overload the regulator must be reset by switching off the mains.

Diodes D1 and D2 protect the emitter base junctions of Q1 and Q2 against reverse currents which occur if the SCR is inadvertently triggered while the output smoothing capacitor C5 still holds a charge. Diode D3 protects the collector-base junction of Q5 against forward bias in similar circumstances.

PERFORMANCE

The nominal output voltage is 155 V, adjustable over a range of ± 15%. The output impedance of the regulator is less than 1 Ω , the output voltage dropping by less than 1.5 V over the full load current range of 0 to 1.5 A. At maximum output current the 100 Hz ripple in the output voltage is about 80 mV peak to peak. The regulator is fully overload and short circuit proof one-shot protection coming into operation at load currents in excess of 1.5 A. The SCR has proved immune to spurious triggering, and, after months of operation in the authors' colour television receivers, not one case of false triggering has occurred.

CONSTRUCTIONAL DETAILS

Layout is not critical and any standard method of construction may be employed.

As stated earlier Q1 and Q2 should have substantial heatsinks, and Q4 and Q5, which dissipate 300 mW or so. should also be fitted with small clip-on T05 type heatsinks. Apart from this, all other components may be free standing on the circuit board. The value of R9 may need slight trimming to set the overcurrent trip at exactly 1.5 A.

The main non-standard item of the supply is the power transformer. The authors' version was constructed according to the following specifications:

C cores - 2 pairs HWR 90/24/12 - 2 x 90/24 frames turns per volt -2.19

- 548 turns 18 primary winding S.W.G. enamelled copper wire, tapped at 525

and 505 turns. main secondary 330 turns 17 winding S.W.G. enamelled low voltage secondaries copper wire, tapped at 320 and 310 turns.

- totalling 141 turns 18 S.W.G. enamelled copper wire.

The primary and secondary windings are wound side by side, and in all about 0.8 kg of 17 S.W.G. and 2 kg of 18 S.W.G. wire are required, (less of course if the low voltage secondaries are not required).

With the C cores properly clamped. the primary magnetizing current is about 80 mA. The primary taps are at 230, 240 and 250 V, and the main secondary taps are at about 141, 146 and 151 Vrms. The low voltage secondaries may be wound as desired up to a maximum of about 150 VA.

It should be noted that the transformer is somewhat larger than might initially be thought necessary (total weight about 7 kg), but the authors are in favour of much smaller core temperature rises than currently seem in vogue with commercial manufacturers.

7 SEGMENT LEDS







NUMBER .	POLARITY	DIGIT	PRICE	EACH
	C.C./C.A.	HEIGHT	1-9	10-up
FND-70 FND-359 FND-503 FNO-510 FND-800 DL-33MB OL-747 MAN-74	Com.Cath. Com.Cath. Com.Anode Com.Cath. Com.Cath. Com.Cath. Com.Anode Com.Cath.	.250" .357" .500" .500" .800" .11"x3 .600"	0,85 1,20 1,5D 1,60 3,95 1,45 2,95 1,65	0.75 1.10 1.35 1.47 3.65 1.30 2.75 1.48





DESCRIPTION	FIG.	5	10	100	1000
Submini Red	1	0.60	1.10	10.00	80.00
Submini Grn	i	0.90	1.70	16.00	140.00
Mini Red	2	0.60	1.10	10.00	95.00
Mini Grn	2	0.80	1.50	13,50	120,00
Jumbo Red	3	0.80	1.50	13.50	120,00
Jumbo Yell	3	1,25	2.40	22,00	205,00
Jumbo Orng	3	1.25	2.40	22,00	205,00
Jumbo Grn	3	1.20	2.30	21,00	198,00





TYPE & DESCRIPTION	5	10	100
2N2222 NPN Nen. Ampl.	1,00	1,90	17.50
2N3905 PNP Gen. Amp/Drvr	1,00	1,90	17.50
2N3906 PNP Gen. Amp/Drv.	1,00	1.90	17,60
2N4400 NPN Gen. Ampl.	1.001	1.80	17.00
2N5401 PNP Nixie Oriver	1.00	1.90	16.00
D4OC1 NPN Oarlington	1.25	2.25	20.00
2N4443 400Y/BA SCR	3,25	6,00	54,00
2N2219A Gen. Amp. TO5	1.50	2,80	25,00
2N2501 Gen. Amp/Orv.	0.60	1.10	9.00

Only sold in multiples of 5, except 2N4443 which may be purchased in any quantity 1+.

CLOCK CHIPS



MM5314	4/6-digit, 12/24 hour, 50/60 Hz,
	stop/run, 24-pin dip\$3,95
MM5316	4-digit, Alarm, Snooze, Timer,
	12/24 hour, 50/60 Hz, 40-pin\$4,50
MK50252	6-digit, Alarm, Snooze, 12 hour/
	60 Hz or 24 hour 50 Hz, 28-pin\$3.95
MK50381	4-digit Alarm, Snooze, Direct
	LEO drive, Radio timer, 40-pin\$6.95
F3817	4-digit Alarm, Snooze, Radio Timer,
	Direct LEO drive, Seconds, 40-pin\$6.95
PCB for	MK50250, etched and drilled\$3.95
PCB for	MK50381, etched and drilled, also
	takes 4 x FNO-70 displays\$3.96

All Clock chips supplied with data sheets.

TEXAS INSTRUMENTS

6-digit multiplexed, gold-plated terminals, .11" digit height, Ideal for mini clocks, stopwatches or calculators. No Oata but we supply pin connection diagram, SPECIAL OFFER VALID UNTIL MOV.30th!

\$1.10 ea.- 10 for \$9.75.- 100 for \$65.00.

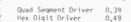
LINEAR ICS





DEVICE	OESCRIPTION	1	10	100
LM308	Super Operational Amp	1.00	9.00	80.00
LM309K	5 volt, 1 Amp Regulat.	1.00	9,50	85.00
LM380	2-watt Audio Amp.8-pin	1.00	9.00	75,00
LM555	Timer 1 uS to 1 hr.	0.59	5.50	49.00
LM565	Phase 'ock Loop	1.75	16,00	135,00
LM567	PLI Tone Decoder	1.39	12.70	110,00
uA723	Voltage Regulator	0.55	4,95	46,00
uA741	Operational Amp.	0.25	2.25	21,00
CA3043	FM &F, Audio pre-amp	1,25	11.50	99.00
8038	Function Generator	4.50	42.00	390.00

LED DRIVER IC's



CRYSTAL TIME BASE

Here's an excellent kit for converting your mains operated clock to DC operation. This unit has an output of 60 Hz, but is ideal for use with the MMS314, MMS316, MMS30252, CT7001, F3817 and many other clock chips which have both 50 and 60 Hz inputs, Features include low power consumption (5mA typ.), 5-15 VOC operation, small size and .005% accuracy, Kit includes crystal, PCB, trimmer, caps, resistor and a 17-stage binary divider, oscilresistor and a 17-stage binary divider, oscillator IC. Complete with hookup information.

ONLY \$5.95 ea. 10 for \$47.00. 100 for \$425.00

SWITCH SPECIAL

Heavy duty SPDT Rocker switch - SPECIAL! 6/ \$1.00

MISC. COMPONENTS







The following are all brand new devices, but their leads were cut for PCB insertion. Hence the low low prices. Some devices may be house numbered.

20/ \$1.00 Transistors, Genrl. purpose. | 2N/2907 PMP Transistors, Genri, purpose, 2/1/ 31.487 | Mal48 | Silicon switching diodes | 40/ \$1.00 | 2N4443 | SCR, 400V - B Amp SCR, (please specify cut leads otherwise we'll | 3/ \$1.00 | supply regular types at 65¢ ea. | 30/ \$1.00 | O.Oluf | 100V Ceramic Disc caps | 30/ \$1.00

MANY MORE ITEMS IN STOCK - INCLUDING KITS, IC'S. MICROPROFESSOR CHIPS, AND OTHER COMPONENTS.
FULL LISTS ARE SENT WITH EVERY ORDER, OR IF YOU
JUST MANT THE LISTS, SEND TWO INTERNATIONAL REPLY COUPONS TO COVER THE COST OF AIR MAIL ONLY.


IMPORTANT ORDERING INFORMATION

The prices as listed are in Australian dollars, Remittance by bank draft or International Postal Money Order (include receipt with order), Remittance for an equivalent amount in U.S. dollars preferred, Goods shipped via Air Mail postpaid, DUTY MAY BE PAYADIF ON GOOOS IMPORTEO

sabtronics

PO BOX 64683, DALLAS, TX 75206, U.S.A.

DIGITAL AUTO CLOCK



Plus \$2.95 Arrenal post/registratio

List your cur yan boat cariwan truck aircrift or any other vehicle join the Digital Revolution with our new Digital Auto Clock

FEATURES

9-14 VOLTS AC OR DC OPERATION • TWO-WIRE NON-POLARIZED POWER INPUT • BRIGHT 27" RED LED DISPLAY • DISPLAY BLANKS WHEN IGNITION TURNED OFF • 12 OR 24 HOUR TIME DISPLAY • OUARTZ CRYSTAL ACCURACY TO WITHIN 002% (ADJUSTABLE) • HIGH-TEMP ABS PLASTIC CASE WITH MOUNTING BRACKET • CAN BE MOUNTED ON OR UNDER VEHICLE DASM • BATTERY BACK-UP FOR POWER FAILURE OR MOVING FROM HOUSE TO CAR ETC. . EASY TIME SETTING VIA HIDDEN SWITCHES IN FRONT OF CASE . VOLTAGE SPIKE AND NOISE SUPPRESSING CIRCUITRY

Complete kit includes all parts, displays, etched and drilled PC Buards. Case and mounting bracket (+ss 9V transistor battery)

ALSO AVAILABLE WITH 36" DISPLAYS KIT SI-204

\$33.95 (p.g. acas at ve

4-DIGIT DECADE COUNTER




The Decade Courter is a basis for a wide variety of

- · On chip internal usuithfur for scanning spred
- Overflow and count extent outputs
- Transfer reset count blanking and true compliment control inclifs
- . Circuit board can be riscaded to 8-12-16 digits
- · Kit includes all components PCB's LED displays (you select the size) and complete instructions

KIT SI 12A (with 0.27 displays) KIT SI 128 (with 0.50" displays) \$27.95

ALPHA MODEL DMM-1ER DIGITAL MULTIMETER KIT





ONLY s6495

Plus \$2.95 Airmail post/registration

Maanier

- AC VOLTAGE
- DC VOLTAGE
 AC CURRENT
- . DC CURRENT
- RESISTANCE

specifications

Input emped				
racy 1	Enny	DRU A	Homeson	1,01
			ture 1	()
				00
10,000 7				
111 *	50 +			
HESISTANG	5			
1 1		3	at a v	
CURRENT				
DC (mit				
Accuracy	1 0	il ii	ment 1	
1 + 30			Ar Harry	
AC Freque:				

RESOLUTION 1 . . .

GENERAL
Reachort Control February
State Control February

TEST LEADS AND HATTERIES NOT INCLUDED

FM WIRELESS MIC.

Kit SI 36 is a conplete yinnwidesign in EM wireless transmitters. A unique PC foll layout eliminatis, the nicel for a wire wound coil. Use with any dynamic type microphone to broadcast over the FM band. Use is an Intercom Buby Alert, Magic Shows School School Project etc. Transmitting frequency adjustable via a trimmer cap.

Battery and microphon is it included

Freight y Rate 20 MH+ to 200 MHz. O That P were 100 diswarm with 9 vali M + Octo i Fower * 1 warm with 50 sam Carrell Consentation 10 nA 1 50 nA car bij d Enpedance - Mirer cin 22 K uhins Sze 15 i + 20 n 9/1994

кіт 51-36 \$395

CRYSTAL TIME BASE BOHZ OUTPUT

Herr's the ideal kit for converting your AC powered digital. clock to DC operation. This unit has a 60Hz output, but is ideal for use with clock chips such as the MM5314, MM5316, CT7001, and 60Hz inputs.

Features include Low power consumption (5mA typ) 5 15 VDC operation, small size (1 x 2) adjustable accuracy to 005%

Kit includes all components PCB and easy assembly and hookop instructions to interface with most MOS clock chips

KIT SI-69

-1 Q

s635

DISPLAY LED'S



Walter Ball





FND 70	(, C	25	ced	0.85 mi	ε,	\$ 195
FND 35	7 (C C	36	r < 1	1.20 e+	0	5 5 65
FND 50	3 (C	50	r - eft	150 ()		S 6 J5
FND 51	0 (_ A	54)	erl	1.60 ea		\$ 7.15
END 80	0 (5.0	80	e 1	3 95 PH	5	\$18.75
FND 81	0 (CA	BU	ed	395 ()	5	\$18.75
D1.33M8	MB I	r c	11	4 3	1.45 ca	5	\$ 6.75
DL 747		. A	60	rint	2 95 /	5	\$14.25
XAN 65	4 (C C	60	9 1	295 ta	5	\$14.25
XAN 66	4	0.0	h0	red "	2 /5 e i	5	512.95

* Dennites riev ce has 10 fec inal point

C.C. Corrinor Cathode C.A. Co. mon Anode

9-DIGIT DISPLAY

Off specified in the only fault we found with them is that size digits may be slightly it miner that these All segments light All 11 cents a full violental lies. Must for a min digital clock of a watch or call later. COM.CATHOUSE

SPECIAL - \$0.99 each



75491 Quad Segment Driver \$0.39 75492 Hex Digit Driver \$0.49



	CLOCK CHIPS	
in training	-	
MM5314	6 Tipt - 12-24 Hr - 50-60Hr - Mois plexed - 24 pm dip	\$3.95
MM5316	4.6 d.git. 12.24 Hr. 50.60Hz. Alain Snz. 40.pin 1 jr.	\$4.50
M×50252	6 digit Allian Sez - 12 Hi 60Hz 24 Hi 50Hz - 28 i n	\$2.95
MK50381	4 trutifired LED from Alaim Snz Radio timer non multiples, 40 dm	Sii 95
PGB for MK	50252 etched and ifr fled	53.95
PCB for Mi	50381 etched and drilled also accommodates 4 < END70	\$3.95

DISCRETE LED's





All clock chips supplied with statu sheets.

LINEAR IC'S



SPECIAL CIRCUITS



1 25 10/\$11 50 2 25 10/\$21 50

MK 5005 4 thirt decade counter latch/decoder - 7 segment output only - 24 pin rlip - with data MK5007 4 digit decide counter lutch/decoder with BCD its inly 16 pin dtp with data

DOPS: WE RAN OUT OF SPACE

Ist many other kits and components. No worry, they are all in our figers which are sent with every order. However, if you want, the fivers only, send two International Reply Coupons and we'll rush them to you via Airmal.

I prices are listed in Australian dullars. Please add postage where shown. We jisiy A rmail postage ini all other items mittance must be by Bank Draft (preferably for an equivalent im sunt in U.S. if alloss) or by Teternational Postal aney Order or which case original receipt should be enclused with order.

NOTE DUTY MAY BE PAYABLE ON GOODS IMPORTED

MINIMUM ORDER A\$5.00 PLEASE



PO BOX 64683 DALLAS, TX 75206, USA TELEPHONE (214) 369 7309



ELECTRONIC COMPONENTS

BY POST

1.84

1.84

RAMS

2101 256 x 4 MOS STATIC

IC SOCKETS

8 PIN	.30
14 PIN	.35
16 PIN	.40
18 PIN	.50
22 PIN	.90
24 PIN	.90
28 PIN	1.20
40 PIN	1.60
26 WAY CTOJEC	

CMOS

4000	.35 . 4046	2.75
4001	.35 4049	1.00
4002	.35 ,4050	1.00
4006	2.30 4051	2.50
4007	.35 4060	2.85
4008	1.90 4071	.40
4009	1.15 4081	.40
4010	1.15 4082	.45
4011	.35 4416	1.20
4012	.35 4426	3.50
4013	.85 4449	.40
4014	2.40 4511	2.65
4015	1.95 4518	2.45
4016 4017	.85 4520	2.45
4017	2.20 14553	7.75
4019	2.45 74C00 1.25 74C02	.35
4020	7,4002	.35
4021	2.60 74C04 2.60 74C08	.35
4022	0.00	.35
4023	25 74010	.35
4024	4.00	1.50
4025	.35 74C48	3.30
4027	1.20 74C76	.85
4028	1.95 74C90	.85
4029	2.20 74C93	2.35 2.35
4030	1.00 74C192	2.35
4035	2.50 74C193	2.95
4040	2.65 74C221	2.35
4043	1.60 74C89	12.75
4044	1.60	12.70

7400	.35	7460	.35
7401	.35	7470	.50
7402	.35	7472	.60
7403	.35	7473	.90
7404	.35	7474	.90
7405	.35	7475	1.00
7406	.60	7476	.80
7408	.35	7480	1.70
7409	.35	7482	1.80
7410		7483	1.40
7413	.85	7486	.60
7414	.60	7489	3.50
7420	.35	7490	.80
7426		7491	1.20
7430	.35	7492	.80
7437		7493	.80
7440		74121	.60
7441		74123	.85
7442		74153	1.50
7447		74154	2.60
7448		74164	2.40
7450		74165	2.40
7451		74192	2.00
7453		74193	2.00
7454	.35		2.00

LOW POWER SHOTTKY

VOLTAGE REGULATORS

309 K 317 K 317 T 325 320-12 340-5 340-6 340-8 340-12 340-15 340-18 340-24 78L05 78L12	(+5V, 1A) Regulator (TO3) (2-30V 1A) Adjustable Regulator (TO3) (2-30V 1A) Adjustable (TO220) (± 15V 100mA) Regulator (DIP) (-12V 1A) Negative Regulator (+5V 1A) Regulator (TO220) (+6V 1A) Regulator (TO220) (+8V 1A) Regulator (TO220) (+12V 1A) Regulator (TO220) (+12V 1A) Regulator (TO220) (+18V 1A) Regulator (TO220) (+18V 1A) Regulator (TO220) (+24V 1A) Regulator (TO220) (+5V 100mA) Economy Regulator (TO92) (+12V 100mA) Economy Regulator (TO92) (+15V 100mA) Economy Regulator (TO92)	\$1.95 3.50 3.25 2.75 2.20 2.20 2.20 2.20 2.20 2.20 2.20 2.2
	(+12V 1A) Regulator (TO220)	
		2.20
		2.20
	(+24V 1A) Regulator (TO220)	2.20
/8F02	(+5V 100mA) Economy Regulator	
701.40		.85
/6L12		OE.
78L15		.00
	(TO92)	.85
79L05	(-5V 100mA) Economy Negative	.00
	Regulator (TO92)	.95
79L12	(-12V 100mA) Economy Negative	
701.45	Regulator (TO92)	.95
79L15	(-15V 100mA) Economy Negative	
723	Regulator (TO92)	.95
723	(2-37V) General Purpose Regulator (DIP)	.90
	,,	.50
VA0000000000		

SPECIALS OF

Offer expires January 31st, 1977,

.51		
.67	BUY IN VOLUME AND SAVE	
.37	BC547, 548, 549) Choose your	
.37	BC557, 558, 559) own mix 50 for \$5.25	5
.37	301 OP AMP (WITH APPLICATIONS DATA) 5 for \$1.95
.84	741 OP AMP (WITH APPLICATIONS DATA) 6 for \$1.95
.61	555 TIMERS (WITH APPLICATIONS DATA) 5 for \$3.00
.61	IN914 DIODES	20 for \$1.25
.61	4001 CMOS QUAD NOR GATE	5 for \$1.20
.80	4011 CMOS QUAD NAND GATE	5 for \$1.20
.71	4017 CMOS DECADE COUNTER	2 for \$3.00
.86	2102 1024 BIT STATIC RAM	2 for \$5.00
.02	309K TO3 5V 1A REGULATOR	2 for \$2.75
.84	LED PACK 8 RED, 1 YELLOW, 1 GREEN	\$2.20
.84		
.59	MICROPROCES	COD

\$6.95

.30

2102 1024 x 1 MOS STATIC 2112 256 x 4 MOS STATIC	\$3.25 \$6.95
PROMS	Ψ0.55
82S23 32 x 8 FUSIBLE LINK	\$5.75
82S123 32 x 8 FUSIBLE LINK	\$5.75
	\$19.75
5203 512 x 4 E PROM	\$19.75
5204 512 x 8 E PROM	\$40.00
CHARACTER GENERATORS	
2513 ASCII 5 x 7 MATRIX	\$12.75
UART S1883	60.50
INTERFACE	\$9.50
8T26 TRISTATE BUS TRANSCEIVER	\$3.75
81LS95 TRISTATE HEX BUFFER	\$3.75
(TRUE 8 COM)	\$2.00
81LS96 TRISTATE HEX BUFFER	4-1-0
(INV 8 COMM)	\$2.00
81LS97 TRISTATE HEX BUFFER (TRUE 4/4)	
81LS98 TRISTATE HEX BUFFER (INV 4/4)	
8544 QUAD SWITCH DEBOUNCER 8095 TRISTATE HEX BUFFER	\$1.75
8551 TRISTATE QUAD D FLIP FLOP	\$2.50 \$4.00
8833 QUAD TRISTATE TRANSCEIVER (TRUE	
8834 QUAD TRISTATE TRANSCEIVER	, 45.00
(INVERTING)	\$3.00
8839 QUAD TRISTATE TRANSCEIVER (TRUE	
DIODEO	

DIODES

.85		DLJ	
	OA91	General Purpose Germanium	.15
.85	IN914	General Purpose Silicon	.07
	IN4004	400V 1A	.09
.95	IN4007	1000V 1A	.18
.00	A15A	100V 5A	.65
.95	MD3501	100V 8ridge	3.75
.00	MD3504	400V Bridge	4.50
.95	7EN	IEDC	

:IAEK2

BZX79 Series All Voltages from 3.3 to 20V

Minimum Order \$5.00

Please add .75¢ towards Post & Packing



THE ELECTRONIC MAILBOX

P.O. BOX 355 HORNSBY 2077 PHONE 476 4758

GENERAL PURPOSE - LOW PROFILE TRANSFORMERS FOR CONNECTING TO 240V 50HZ. DESIGNED TO COMPLY WITH CLAUSES 4,10,20(b) and 20(c) OF AUSTRALIAN STANDARD C126.

PRINTED CIRCUIT BOARD MOUNTING 5VA

TYPE No.	SERIES CONNECTIONS	C	ONN			S
PL6/5VA	6 volts at 0.83 amp	3	volts	at	1.67	amp
PL9/5VA	9 volts at 0.56 amp	4.5	volts	at	1.11	amp
PL12/5VA	12 volts at 0.42 amp		volts			
PL15/5VA	15 volts at 0.33 amp		volts			
PL18/5VA	18 volts at 0.28 amp		volts			
PL24/5VA	24 volts at 0.21 amp		volts			
PL30/5VA	30 volts at 0.17 amp	15	volts	at	0.33	amp



Height					. 32mm
Width.					. 40mm
Length					. 53 mm

DARALLEL

CHASSIS OR FRAME MOUNTING 20VA

		PARALLEL
TYPE No.	SERIES CONNECTIONS	CONNECTIONS
PL12/20VA	12 volts at 1.67 amps	6 volts at 3,33 amps
PL15/20VA	15 voits at 1.33 amps	7.5 volts at 2.67 amps
PL18/20VA	18 volts at 1.11 amps	9 volts at 2.22 amps
PL24/20VA	24 volts at 0.83 amps	12 volts at 1.67 amps
PL30/20VA	30 volts at 0.67 amps	15 volts at 1.33 amps
PL40/20VA	40 volts at 0.50 amps	20 volts at 1.00 amps
PL50/20VA	50 volts at 0.40 amps	25 volts at 0.80 amps

PL1.5-18/20VA

Is provided with a multi tapped single secondary winding rated at 1.11 amps from which the following voltages are obtainable: 1.5V, 3V, 4.5V, 6V, 7.5V 9V, 10.5V, 12V, 13.5V, 15V, and 18V. Additionally centre tap configurations are all obtainable e.g. 7.5V 0.7.5V, 6V-0-6V, 4.5V-0-4.5V, 3V-0-3V, and 9V-0-9V. 1.5V-0-1.5V.

Height	_	2	0	V	Ą	& t	4	0	V	Α			. 38mm
Height	_	6	0	V	Ą								. 53mm
Width.												,	, 60mm
Length													110mm



CHASSIS OR FRAME MOUNTING 40VA

TYPE No.	SERIES CONNECTIONS	CONNECTIONS
PL15/40VA	15v, 13.5v, 12v, 9v 3v at 2.67A	7.5v, 6v, 1.5v at 5.33A
PL30/40VA	30v, 27v, 24v, 18v, 6v at 1.33A	15v, 12v, 3v at 2.67A
PL50/40VA	50v, 45v, 40v, 30v, 10v at 0.8A	25v, 20v, 5v at 1.6A
PL30-9/40VA	30v at 0.5A with 9v at 3.0A	15v at 1.0A with 9v at 3.0A

PL1.5-18/40VA

Is provided with a multi tapped single secondary winding rated at 2.22 amps for which the following voltages are obtainable: 1,5V, 3V, 4.5V, 6V, 7.5V, 9V, 10.5V, 12V, 13.5V, 15V, and 18V. Additionally centre tap configurations are all obtainable e.g. 9V-0-9V, 7.5V-0-7.5V, 6V-0-6V, 4.5V-0-4.5V, 3V-0-3V, and 1.5V-0 1.5V.

CHASSIS OR FRAME MOUNTING 60VA

TYPE No.	SERIES CONNECTIONS	PARALLEL CONNECTIONS
PL30/60VA	30v, 27v, 24v, 18v 6v at 2.0A	15v, 12v, 3v at 4.0A
PL50/60VA	50v, 45v, 40v, 30v 10v at 1.2A	25v, 20v, 5v at 2.4A
PL80/60VA	80v, 70v, 60v, 50v 20v, at 0.75A	40v, 30v, 10v at 1.5A

SECONDARY RATINGS LISTED ARE STOCK TYPES, OTHER RATINGS MANUFACTURED TO ORDER.

PLUG ADAPTORS TYPE "PPA"

are manufactured with AC or DC output rated up to 7VA, AC, and 4.5VA, DC depending upon filtering and regulation specified. They are provided with either flexible output leads, or quick connect terminals. Quick connect terminals are suitable only where output polarity is no consequence. Applications include: battery chargers for Nicad cells, battery savers for transistorised equipment (radio receivers, tape players, calculators, etc.) and any situation where low power and low voltage is specified. General purpose types with DC filtered output are stocked.



MANUFACTURED BY:-FERGUSON TRANSFORMERS PTY HEAD OFFICE: 331 HIGH STREET, CHATSWOOD, N.S.W. 2067 PHONE: 407 0261. TELEX: AA25728

AVAILABLE FROM YOUR ELECTRICAL WHOLESALER. AGENTS IN OTHER STATES:

TASMANIA

Associated Agencies Pty Ltd, 25 Barrack Street, Hobart 7000 Phone:23-1843

QUEENSLAND

Keith Percy & Co., 2-4 Byres Street, Newstead 4006 Phone. 52-7461

SOUTH AUSTRALIA A.C.T.

K. D. Fisher & Co. 128 Main North Road, Prospect 5082 Phone: 269-2544

A.C.T. Industrial Electrical Communication Pty Ltd, 57 Division Street, 4 Ipswich Street, Fyswick 2609 Phone: 95-2086

WESTERN AUSTRALIA VICTORIA

H. J. McQuillan Pty Ltd, Ferguson Transformers Welshpool 6108 Phone: 68-7111

Ptv Ltd. 181-183 Hawke Street, West Melbourne 3003 Phone: 329-7437 329-6415

Metal film resistors

Following the last article on carbon film resistors this part now looks at metal film types. Next month we will continue with resistors by looking at metal glaze and wire-wound types and potentiometers.

THESE RESISTORS ARE MUCH THE same in appearance and size to desposited-carbon resistors. The resistive film is deposited on a ceramic or glass former by evaporating a metal or alloy in a vacuum, the metal condenses on the surface of the former, forming a hard, dense film. Nickel-chrome alloys are most commonly used. Some manufacturers use a chemical deposition process to coat a former witha nickel alloy. Packaging and protection for metal film resistors is similar to carbon film resistors.

The temperature coefficient of these resistors is superior to most other types with the exception of precision wirewound resistors. The TC is typically ± 100 ppm/°C but they are available with a TC as low as ± 20 ppm/°C. The construction of these resistors makes it possible to supply them in controlled values of temperature coefficient over a wide range of values. Typical TC ranges for such types are as follows:—

0 ± 50 (ppm/°C) 0 + 50 (ppm/°C) 0 ± 100 " 0 + 100 " 0 ± 150 " 0 - 50 " 0 ± 200 " 0 - 100 "

The thickness of the film establishes the resultant temperature coefficient. This is positive for thick films; the magnitude decreasing with decreasing film thickness, passing through zero and then turns negative for thin films.

The noise level of metal film resistors is very low, being typically 0.015 μ V/V which is only rivalled by metal-glaze resistors. However, wirewound resistors are superior to all the others.

Stability of these resistors under ordinary use is generally better than 0.2% which is only bettered by precision wirewound resistors. As a consequence, metal film resistors are available in tolerances as low as \pm 0.25% and \pm 0.5%. Generally they are available in tolerances of \pm 1%, \pm 2% and \pm 5%.

Some types of metal film resistors are available in hermetically sealed glass envelopes. The envelope is filled with helium and this type of construction permits a substantial increase in rating. Operation at ambient temperatures as high as 150 to 200 °C at full ratings and up to 250 °C at one third rating is possible. These types also have stability equivalent to precision wirewound resistors.

Most types of metal film resistors have a hot-spot temperature of 150 or 155 °C and are derated from 100% load rating at 70 °C ambient. The derating curve is given in Figure 2. Miniature tenth watt and eighth watt metal film resistors produced by some manufacturers may have a hot-spot temperature of only 125 °C, but are still derated from 70 °C as shown in Figure 3. Mil-spec types are rated for full load operation to either 120 or 125 °C and may have a hot-spot temperature of 170 °C or as high as 200 °C from some manufacturer. Two typical derating curves are shown in Figure 4.

In general, metal film resistors offer all the advantages of deposited-carbon film resistors as well as exhibiting much

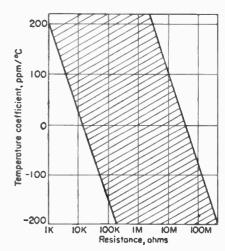


Fig. 1. Hange of temperature coefficients available for various values of metal film resistors having controlled TC characteristics.

superior stability and temperature coefficient characteristics. They generate much lower noise in operation than most other types of resistors. Frequency characteristics are much the same as for carbon film resistors, the construction being largely the same. Metal film resistors are available in wattage ratings from 0.1 W to 1 W, generally, but higher power types are available.

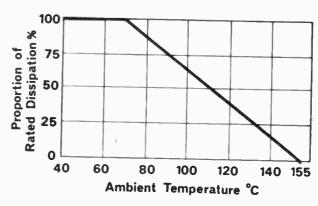


Fig. 2. Derating curve for common metal film resistors. It also applies to metal oxide film resdistors up to 1 W rating.

CONVERT YOUR VIDEO GAME TO FULL COLOUR

FOR EA VIDEO BALL GAME 76 V G5 and ETI 804 and all other Video Games using AY-3-8500 IC.

When you see your Video Game in colour with green playing field, red and blue men, yellow boundaries and score, and white ball, you have your game in a new dimension.

FULL ASSEMBLY AND CONVERSION INSTRUCTIONS MAKE THIS KIT EASY. APPOLLO COLOUR CONVERTER \$34.50 incl. p&p.

RIFLE KIT for ETI 804 and other games using AY-3-8500 IC. Includes all hardware and gun to play the other two games available from this IC. APPOLLO RIFLE KIT \$25.00 incl. p&p.

ETI 804 VIDEO GAME KIT makes tremendous fun for the whole family.

- Separate hand controls
- On screen auto scoring
- Selectable bat size
- Selectable angles
- Fully defined side lines & net
- Individual serve buttons
- Selectable ball speed
- Triple tone sound

Colour conversion and rifle kit available as extras.

INCLUDES BRUSHED AND PRINTED ANODISED FRONT PANEL WITH CUTOUTS PRE-PUNCHED

FULL ASSEMBLY INSTRUCTIONS MAKE THIS EASY

BLACK & WHITE

\$49.50 incl. p&p

COLOUR GAME (USING APPOLLO COLOUR MODIFICATION) \$79.50 incl. p&p

APPOLLO VIDEO GAMES - P.O. Box 301, Hornsby, 2077


(A Division of Paramount Colour Eng. Pty. Ltd.) Factory & Service Dept., 99 Smith St., Summer Hill, 2130 Ph. 798-5823 — 476-4105

I enclose \$ For	ETI 804 Video Game, B&W
Name	Appollo Video Game, Colour
Address	Appollo Rifle Kit
	Appollo Colour Converter





MICROPROCESSORS INTRODUCING SCMPIO LOW COST I/O KIT FOR SC/MP



The SCMPIO kit now provides SC/MP Introkit users with a low cost input/output capability. This is a great kit if you don't have ready access to a Teletype. It is an ideal teaching aid, learning and development tool for hobbyists, professors, students and electronics entrepreneurs at all levels.

The heart of SCMPIO is a UART which interacts with the SC/MP CPU to generate serial ASCII under hardware control. SCMPIO retains the use of the KITBUG ROM and acts as a general purpose serial interface operating at 110 BAUD. Only very minor changes to the basic Introkit are required.

SCMPIO consists of a mother board which accepts the SC/MP PCB socket and interfaces with a user access front panel. Data can be entered via front panel toggle switches and output is displayed using LEDS. Additional controls include CPU RESET, SINGLE STEP OR CONTINUOUS OPERATION, CHARACTER STROBE, RUN. Using these facilities it is an easy matter to execute programs, to examine or modify the contents of memory and the SC/MP registers and to monitor program performance.

SCMPIO can be readily expanded if required. Provision has been made to fit an additional 72 way PCB socket (for extra RAM cards etc.) and external voltage regulators if required. A HEX or ASCII encoded keyboard can be easily fitted (the ETI631 encoder is ideal). The output can be read into other modules including the ETI630 ASCII — HEX display and the soon to be published ETI633VDU.

The SCMPIO kit is supplied with all components, fibre-glass PCB, prepunched metalwork, hardware, solder and full assembly instructions. Also included is our own exclusive handbook "A beginners guide to programming SC/MP" together with sample programs for you to run.

SCMPIO KIT \$49.50 plus \$2.50 post, pack and insurance.

SPECIAL OFFER SC/MP INTROKIT \$129.50 plus \$3.50 post, pack and insurance. SCMPIO

ETI 631 KEYBOARD ENCODER

As described in the December Issue of ETI this encoder delivers parallel ASCII output for the full 128 character set together with user defined special function keys. This is an ideal encoder for any single contact keyboard and provides professional features such as 2 key rollover. Ideal input unit for the SCMPIO KIT.

Complete kit of all components as set out in the parts list including our own doublesided fibre-glass PCB, socket for the HDO165 encoder and assembly instructions. \$29.50 plus \$2.50 post, package and insurance.

ETI 630 ASCII - HEX DISPLAY

This neat decoder unit is probably the simplest readout peripheral yet described. Works perfectly with the SCMPIO kit and greatly simplifies programming. Complete kit including all components and fibreglass PCB. \$13.75 plus \$1.00 postage and packaging.

TECHNICAL SUPPORT SERVICE

As an exclusive service we have now introduced a PCB checkout facility. If you are unable to get your SC/MP introkit or SCMPIO operational you can now return it for checkout at a nominal fee. Full details and service entitlement certificate supplied with each kit. We regret that we are unable to repair kits purchased from other retailers.





HOBBY KITS

ENJOY YOURSELF-BUILD A HOBBY KIT FOR XMAS



Looking forward to enjoying your electronics hobby over the Christmas Break? Why not select a HOBBY KIT and build something useful at the same time?

* AMPLIFIERS

TWIN 40, TWIN 25

Based on the Playmaster Twin 25 published in Electronics Australia these amplifiers have become one of our most popular HOBBY KITS ever. We supply a really good looking 10 gauge brushed front panel, top quality fibreglass printed circuit board with screened component overlay, prepunched and plated metal chassis and all components even including solder and adhesive labels for the back panel. With our step-by-step assembly manual construction is a real breeze

If you wish we can also supply a preassembled PCB module or even a fully assembled amplifier made to order.

Other options include a timber sleeve and speaker protection unit. \$99.50 TWIN 40 40W RMS/CHANNEL PM40K \$85.00 TWIN 25 25W RMS/CHANNEL PM25K \$7.50 TIMBER SLEEVE OPTION \$10.75 SPEAKER PROTECTION OPTION \$15.00 PREASSEMBLED & TESTED PCB TO BASIC PRICE ADD \$134.50 **FULLY ASSEMBLED TWIN 40 FULLY ASSEMBLED TWIN 25** \$120.00

* FM TUNER

INTERNATIONAL 740 - THE FM TUNER KIT YOU HAVE WAITED FOR

The ET1740 is a novel design which achieves high performance and eliminates the critical setting up required with many other tuners. The front end is a ready built prealigned module which then feeds a CA3089 via ceramic filter modules. The unit is varicap tuned using a precision multiturn potentiometer and the operating frequency is displayed on a unique "electronic dial" using LED'S.

With our technical support service and step by step manual this is an ideal project for the professional and beginner alike. A prebuilt AM module is available

as an option (subject to component availability).

\$120.00 ET1740K FM TUNER \$155.00 ET1740A ASSEMBLED & TESTED \$20.00 AM200A AM TUNER OPTION

STOPWATCH/CAUCULATOR

We still have some stocks of the popular ETI534 stopwatch. This is an ideal project for beginners.

ET1534 STOPWATCH

\$16.75 POST & PACKING \$1.50

804 SELECTA GAME

As described in the November Issue of ETI this is a most spectacular kit. We supply full instructions, fibreglass PCB, punched and screened front panel, prewound coils and a 28 PIN socket for the IC. We expect to have 200 games left at the time of publication.

ETI804 SELECTA GAME

\$49.50

post, packaging and insurance \$3.50

NEW RELEASE

RIFLE OPTION FOR SELECTA GAME

We have a kit of all electronic components and PCB to build the rifle option for the 804 SELECTA GAME. Why not build this into a toy rifle and enjoy target practise and clay pidgeon shooting on your home TV

804 RIFLE OPTION

\$5.50

post and packing .75c


NOTE. Amplifiers and Tuners will be forwarded via road freight collect Price includes packing



POSTAL ADDRESS: THE ELECTRONIC MAILBOX, P.O. BOX 355, HORNSBY 2077 WAREHOUSE & SHOWROOM: 109-111 HUNTER STREET, HORNSBY, N.S.W. 2077 Telephone: 476 3759 476 4758

TRADING HOURS: 9-5 WEEKDAYS, 9-12.30 SATURDAY

Top Disc Cutting Studios, like The Mastering Lab, rely on Stanton's 681-Calibration Standard in their Operations.



Not everyone who *plays* records needs the Stanton Calibration Standard cartridge, but everyone who *makes* records does!

At The Mastering Lab, one of the world's leading independent disc mastering facilities, the Stanton 681 Triple-E is the measuring standard which determines whether a "cut" survives or perishes into oblivion.

A recording lathe operator needs the most accurate playback possible, and his constant comparing of lacquer discs to their original source enables him to objectively select the most faithful cartridge. No amount of laboratory testing can reveal true musical accuracy. This accuracy is why the Stanton 681 Series is the choice of leading studios.

When Mike Reese, principal disc cutter at The Mastering Lab, plays back test cuts, he is checking the calibration of the cutting channel, the cutter head, cutting stylus, and the lacquer disc. The most stringent test of all, the evaluation of direct to disc recordings, requires an absolutely reliable playback cartridge . . . the 681 Triple-E.

All Stanton Calibration Standard cartridges are guaranteed to meet specification within exacting limits. Their warranty, an individual calibration test result, comes packed with each unit. For the technological needs of the recording and broadcast industries, and for the fullest enjoyment of home entertainment, you can rely on the professional quality of Stanton products.





Sole Australian Distributors:

MINDUSTRIES CTI

Head Office: 156 Railway Pde., Leederville, Western Australia 6007. Ph. 81 2930.

N.S.W. Office: 100 Walker St., North Sydney 2060. Phone 922 4037. VICTORIA Office: 103 Pelham St., Carlton 3053. Phone 347 7620.

Available at quality conscious Hi-Fi dealers throughout Australia!



This simple and inexpensive keyboard encoder gives full ASCII output, has keyrollover facility and can be used with almost any keyboard.

TO COMMUNICATE WITH A computer you need some sort of input device and some sort of output reader. The input unit can be a series of switches on which you set up the required code and press a button to enter each character. While this is economical in parts it is not economical in time.

This encoder project is designed to allow very easy access to the computer whilst being reasonably economical. It is very flexible and allows for almost any keyboard to be used. Control functions can be activated by a single key if desired and lower case letters can be eliminated at the flick of a switch.

The output from the keyboard is in the form of a parallel bus and the data has to be serialised to provide a universal input which will then communicate with any computer designed to work with a teletype. For two-way communication you will also need an output device. We will be publishing a Video Display Unit project and a parallel-serial-parallel converter in future issues.

Design Features

When we first looked at a keyboard encoder we intended to use a single chip device to simplify design. However, looking at the devices available and their limitations (and cost and availability) it was decided to compromise and use the HD0165 keyboard encoder. This IC has been available for many, years and we use it to decode the first 4 lines. For the other three lines we decided to use discrete components. The eighth line is not used at this stage (it is used for a parity check after serialisation).

Initially the use of a 16 x 3 matrix was contemplated. Then we would use the shift and control keys to get the other outputs. However not all keys with the same three-line code (b5, 6, 7) are upper case (or lower case). On our keyboard 0 1 ... : ; are lower case, and = ? are upper case; yet all have an output code 3. The same applies to other rows and the matrix has thus expanded to 16 x 7. To get the control functions

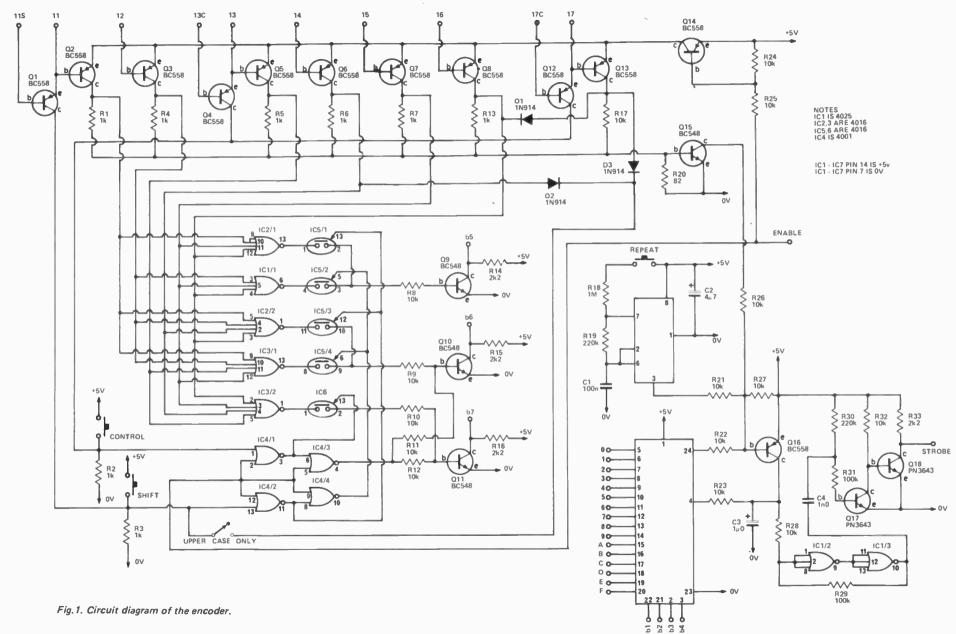
COMPUTER TERMINAL PROJECTS

a control and the function key have to be pressed simultaneously which is inconvenient for commonly-used functions (such as space or line feed).

Consequently an additional three lines are used and this allows any of the control functions to be activated by a single key.

Most VDUs or microcomputer operating systems cannot handle lower-case letters and therefore outputs are provided which can be linked to ensure that a shift command is given automatically when any key from A-Z is pressed.

When connecting to the keyboard we had to decide how to wire the contacts. The easiest and neatest way is to use a double-sided pc board with plated-through holes. Using such a board it is hard to solder the other side when it is against the keyboard! This approach would add an extra 20 or so dollars to the cost and would suit only a single style of keyboard.



How it Works

The Harris HD0165 IC is a 16-line keyboard encoder; if any one of its 16 inputs is taken high (+5V) an output code appears on the 4 output lines. At the same time another output (pin 4) goes low indicating a key has been pressed. If two or more inputs are taken high (+5V) an invalid code is generated and another output (pin 24) goes low to indicate this

In this project we use this IC to generate the least-significant four bits (b1, b2, b3 and b4) of the 7 bits we need to represent the complete character.

To decode the other three bits we used discrete transistors and CMOS gates. Each key joins one of inputs of the HD0165 to one of the points 11-17. If the enable line is low (i.e., OV) Q14 will be hard on and we will have 5 V (less a little) on the emitter of Q2, 3, 5, 6, 7 8 and 13. The input to the HD0165 appears as a resistor of about 500-600 ohms, to OV. Therefore, connecting (say) point 14 to point 3, we turn on Q6 giving +5V at its collector and also the HD0165 gives an output corresponding to three (0011).

The high output from Q6 gives a high on the inputs of IC 2/2 and IC3/2 causing the outputs of these gates to be low. The other gates, IC1/1, IC2/1 and IC3/1 have high outputs. If the control or shift key is not pressed, we have a "0" at the input of IC4/1 and IC4/2 giving a high output from these gates and hence a low output from IC4/3 and IC4/4. This enables IC5/1, IC5/3 and IC6. These ICs are simply electronic switches with a resistance of either 300 ohms (on) or infinity (off).

Therefore Q9 will be on as IC2/1 is high, Q10 will be off as IC2/2 is low and Q12 will also be off as IC3/2 is low. This gives a total out-

put of 110 0011 which represents 63 (hex) or lower case c.

We will leave you to work out the other combinations. If the shift key is pressed IC5/2, IC5/4 and IC6 are enabled selecting a different code (upper case C is 43 hex) and if the control key is pressed Q10 and 11 are turned on by IC4/3 and Q9 is controlled by IC1/1 and IC2/1 ('control C'is 03 (hex), representing ETX).

When a key is pressed the output (pin 4) of the HD0165 goes low and C3 is discharged via R23. After about 10 ms the gates IC1/2,3, which are connected as a schmitt trigger, operate and the output (IC1/3) goes low. This is coupled via C4. Q17/18 act as a monostable giving a negativegoing pulse of about 200 µs wide. When one key is pressed about 0.4 volts is developed across R20, not quite enough to turn on Q15. If a second key is pressed in a different row, the addition current in R20 will forward-bias Q15 which will then turn on Q16. This holds C3 charged, independent of the HD0165. If two keys are pressed in the same row on output (pin 24) of the HD0165 detects this and goes low and Q16 is again turned on disabling the strobe pulse.

If the repeat button is pressed IC7 oscillates at about 10 Hz and the pulsing alternately turns Q16 on and off generating strobe pulses at about 10 per sec.

The output of Q6 (A—O)and Q17 (P-Z) are diode ORed and if the "upper case only" link or switch is closed it automatically gives a shift command. For the control functions additional inputs are used in Q1, Q4 and Q12. If the input to one of these transistors is connected to one of the HD0165 inputs it still turns on the transistor associated with it and also lifts either the control or shift inputs as required.

		T	ABLE 1	ETI 63	31		
FUNC	ACCESS	ASC II CODE	HEX	FUNC (10N	ACCESS	ASC II CODE	HEX
11014		67 66 65 63 62	CODE			b5 b6 b3 b3 b1	CODE
NUL SOH STX ETX ETX ENQ ACK BEL BS HT LF VT FF CR SO SI	CTRL @ CTRL A CTRL B CTRL C CTRL C CTRL F CTRL G CTRL I CTRL I CTRL J CTRL J CTRL L CTRL N CTRL N CTRL O	0 0 0 0 0 0 0 0 0 0 0 0 0 0 0 0 0 0 0	0 1 0 2 0 3 0 4 0 5 0 0 7 0 0 8 0 0 9 0 0 B 0 0 C	@ A B C D E F G H -	SHIFT A SHIFT C SHIFT D SHIFT F SHIFT F SHIFT H SHIFT I SHIFT J SHIFT L SHIFT L SHIFT N SHIFT N SHIFT N	1 0 0 0 0 0 0 0 1 0 0 0 0 0 1 1 1 0 0 0 1 1 0 1 0 0 0 1 1 0 1 0 0 0 1 1 1 1 0 0 0 1 0 0 1 0 0 0 1 0 1 1 0 0 0 1 0 0 1 0 0 0 1 0 1 1 0 0 0 1 0 1 1 0 0 1 1 0 1 1 0 0 1 1 1 0 1 0 0 1 1 1 1	4 0 4 1 4 3 4 4 5 4 6 4 7 4 8 4 9 4 A 4 B C D 4 E
DLE DC1 DC2 DC3 DC4 NAK SYN ETB CAN EM SUB ESC FS GS RS US	CTRL P CTRL Q CTRL R CTRL S CTRL T CTRL U CTRL W CTRL X CTRL Z CTRL Z CTRL [CTRL] CTRL] CTRL]	0 0 1 0 0 1 0 0 1 0 0 0 1 0 0 0 1 0 0 0 1 0	0 1 0 1 1 1 1 1 1 2 1 1 3 0 1 4 1 1 5 0 1 6 1 1 7 0 1 8 1 1 1 9 0 1 A 1 1 B 0 1 C 1 1 D	PORSTUVWXYZ	SHIFT P SHIFT R SHIFT R SHIFT T SHIFT U SHIFT W SHIFT W SHIFT X SHIFT Z SHIFT Z	1 0 1 0 0 0 0 0 1 0 1 0 1 0 1 0 1 0 1 0	5 B 5 C 5 D 5 E
SP-"#5%&. () * + / 012345	SHIFT 0 SHIFT 1 SHIFT 3 SHIFT 3 SHIFT 4 SHIFT 5 SHIFT 6 SHIFT 7 SHIFT 8 SHIFT 7 SHIFT 8	0 1 0 0 0 0 0 0 0 0 1 0 0 0 1 0 0 1 0 0 1 0 0 0 1 0 0 0 1 0 0 0 1 0	0 2 0 1 2 1 1 2 2 1 1 2 3 0 2 4 1 2 5 0 2 8 1 2 9 0 2 8 1 2 9 0 2 8 1 2 9 0 2 E 1 2 F	a b c d e f g h i j k l m n o p q r s t u v	SHIFT @ A B B C C D D E F F G H I I M N N O O R R S T U V V	1 1 0 1 1 1 0 1 1 0 0 0 0 1 1 1 0 0 0 0 1 1 1 0 0 0 1 1 1 1 0 0 1 0 1 1 1 1	6 1 2 6 6 2 3 4 5 6 6 6 7 8 9 A B C D E F 7 7 1 2 3 4 5 6 7 7 5 6 7 7 5 6
6 7 8 9 : ; < = > ?	SHIFT - SHIFT - SHIFT - SHIFT /	0 1 1 0 1 1 0 1 1	1 3 7 0 3 8 1 3 9 0 3 A 1 3 B 0 3 C 1 3 D 0 3 E 1 3 F	W X Y Z C C DEL	SHIFT (SHIFT > SHIFT > SHIFT > DELETE	1 1 1 1 0 0 0 1 1 1 1 1 0 0 1 1 1 1 1 1	7 8 1 7 9 7 A

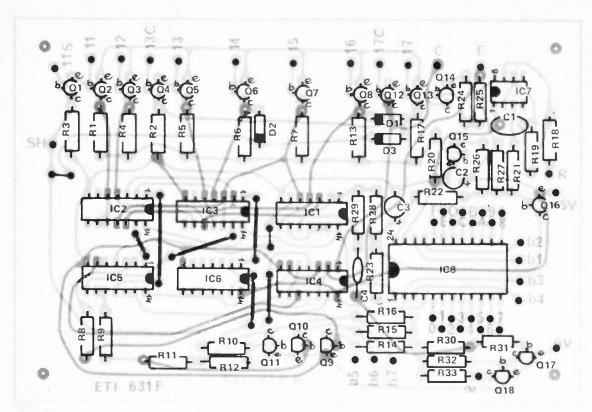
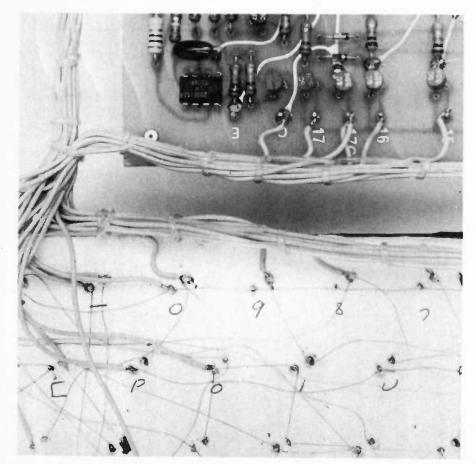


Fig.2. Component overlay of the encoder.



Rear of the keyboard showing how the inter conections are made.

The alternative, and the approach we chose, is to link the underside of the keyboard using "solderable" enamelled wire and normal hookup wire to the control card. This takes a little time to wire but is much cheaper and is universal. Although we used a double-sided board for the control logic we don't require plated-through holes, as both sides can be easily soldered.

Construction

Assemble the pc board with the aid of the overlay in Fig 2. When soldering the components use a small iron and make sure all connections on the component side are soldered as well as those on the copper side. The links on the component side must be insulated where they cross copper tracks, to prevent shorting.

Because you have to solder on both sides of the pcb you cannot use ICs sockets (unless they are wire-wrap types). The exception here is the HD0165 where all connections are on the copper side. Note also that the HD0165 is not CMOS or MOS and requires no special handling.


To make wiring easier mark the keys on the underside of the keyboard, to indicate what functions they represent. Now using "solderable" enamelled wire join the points as given

Parts List - ETI 631 Resistors all ½ W 5% 1 k **B1-R7** R8-R12 10 k **R13** 1 k R14-R16 2k2 **R17** 10 k 1 M **R18** 220 k **R19** 82 R20 10 k R21-R28 100 k **R29** 220 k **R30** 100 k **R31** 10 k **R32** 2k2 **R33** Capacitors 100 n polyester C1 4μ7 25 V electro **C2 C3** 1 µ 25 V electro 1n0 polyester **C4** Semiconductors 1N914 D1-D3 **BC558** Q1-Q8 BC548 Q9-Q11 BC558 Q12-Q14 BC54B 015 BC558 Q16 PN3643 Q17, 18 **Integrated Circuits** 4025 (CMOS) IC1 4002 (CMOS) IC2, 3 4001 (CMOS) IC4 4016 (CMOS) IC5, 6 IC7 NE555 HD0165 IC8 Miscellaneous PC board ETI 631 Hookup wire "Solderable" enamelled wire (24-30 B&S) Keyboard 40 pc pins

in Table 2. The connection from the control board is also given and this should be made using normal hookup wire. The control functions can be wired between the points given either by taking two wires back to the control board or finding the same wire, if previously used, on the keyboard and linking across.

We have not described a housing for the unit as it will probably be mounted along with the VDU and UART (possibly under a TV set).

However, the control card can mount under the keyboard by spacing it up slightly. It may be necessary to have a piece of metal (Alfoil, etc.) under the keyboard/control card, connected to 0 V (To prevent 50 Hz pickup into the wiring to the keyboard). The effect of this is unwanted outputs from the strobe or non-operation of the strobe output.



E.S.		co.			
Г	CONTROL CARD		BOARD	CONTROL	KEYBOARD SEQUENCE
	0 1 2 3 4 5 6 7 8 9 A	0 PQRSTEFGHUJ;	@ SP A B C D U V W X BS Y TAB Z LF K ESC	11 12 13 14 15 16 17 11S 13C	: ; 0 9 8 7 6 5 4 3 2 1 - 7 . , @ L O I K J M N H B G F C D E A A \ [] DEL P U Y T R V X Z S W Q SP BS TAB LF CR ESC
	C D E F	\	î CR N	TA	BLE 2 ETI 631 o wire up the keyboard

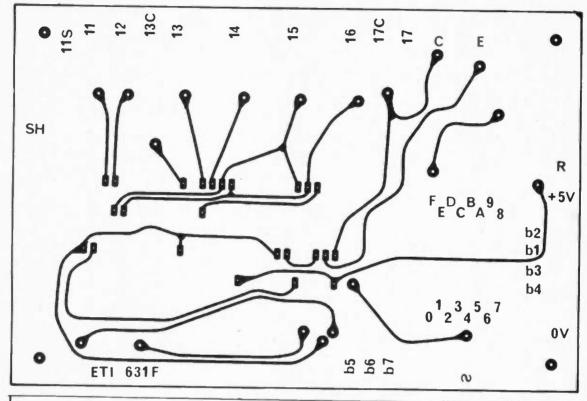
Operation and Testing

To supply the unit 5 V at 50 mA is needed. To enable the keyboard a low (0V) is needed on that input. The data output are positive logic (i.e., "1" is +5V) and the strobe output is active

low.

Connecting the keyboard to the hex display (ETI 630) gives an easy check that all wiring is correct. The list in Table 1 gives the character the access,

the ASCII code, and the hex code. Alternatively 7 LEDs can be connected (cathode to 0V) across the outputs and the code checked against the ASCII code.



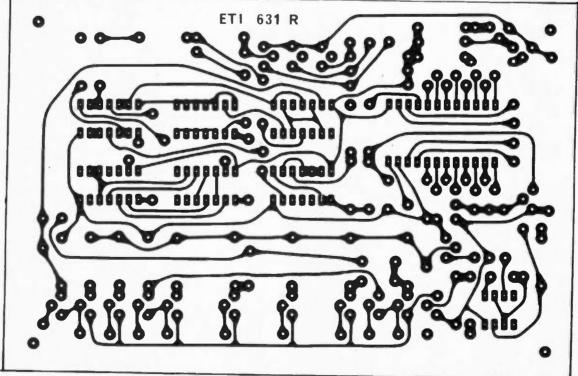


Fig.4. Printed circuit layout(both sides) Full size 150 x 100 mm.

mark-down

When advertisers send in copy they must also send evidence of the goods being advertised by their company at 'normal prices' so that we can be sure that the discounts are genuine as specified by the Trade Practices Act.

We're offering our existing advertisers free space each month to offer goods or services, substantially cheaper than normal. 'Substantially' begins at 15 % there's no lower limit!

in theory everyone wins. You buy things cheaper — advertisers sell more at zero expense — with luck we sell more ETIs. The offers expire upon publication of the following issue unless otherwise specified. Advertisers — ring Collyn Rivers on 33-4282 for details. (Companies not normally advertising may take space in this feature at our normal rate of \$70 per insertion).

50 only Heathkit JK1033 Junior Electronics Engineers construction kits. Get one for Christmas. just the thing for anyone wishing to get started in electronics. This is a big kit, a bargain at \$25.00, plus \$5.00 freight. The instructional handbook alone is worth \$10.00.

186 Parry Street, NEWCASTLE WEST, 2302 Phones: (STD-049) 69 2040, 61 4991

20% OFF!

4 DIGIT ALARM CLOCK KIT

Here's your chance to arguine i truly versatile Alarm Clock kit at a substantial savings. Thousands of these kits were sold at \$15.95. these lits were sold at \$15.95. Now, thanks to the free adver-tising space [TI makes avail-able, we pass on the savings to you. But hurry! Quantities are limited and this offer expires Dec.31, 1976 or as soon as we sell them all. are --

Kit includes all components, etched and drilled PCB, alarm speaker, switches and assembly instructions. You provide a 12v C.T. transformer and a case. SEND THIS AD WITH YOUR ORDER.

Duty may be payable on products imported sabtronics

EFATURES:

- Direct drive display out-
- puts Current control regulation on chin Low power brightness con-
- trol on chip RFI eliminating slowup cir
- cuitry
- Sleep radio feature
- 24-Hour "Snooze" alarm Independent digit setting
- Non-multiplexed output

\$12.75 ppd

PO BOX 64683, OALLAS, TX 75206, USA

RF POWER TRANSISTOR SPECIAL!

Motorola MRF603; class B or C amplifier, 1W in 10W out to 300 MHz from 12.5V, with data and application notes. (Normal price from distributor \$11.90).
\$6.50 + 30c P&P
(A hot substitute for the 2N5590 for even less cost!)

PACKAGE DEAL: C.T.C. B3-12 and Motorola MRF603 to amplify from under 50mW to 10W, with data and notes. \$11.20 the pair + 30c P&P (Save \$1 on the pair)

THE WHAT, WHERE, WHO HASSLES & HOW MUCH BOOK — still some left, see last month.

Was \$2.50, now only \$1.75 + 40c P&P

'POLAR' variable capacitors, type C804, 1-20pF \$1.50 each + 30c P&P

from AMATEUR COMMUNICATIONS ADVANCEMENTS P.O. BOX 57, ROZELLE, NSW 2039.

6 BASF C120SMLH

\$11.40 (postage 60c) (That's only \$1.90 each. Recommended retail \$4.25)

LOGAN BRAE AUDIO SALES

P.O. BOX 24, **CARLTON, NSW 2218** PHONE (02) 587-3475

SUPER SPECIAL XMAS OFFER ON CASSETTE TAPES THIS MONTH ONLY

CRO2 C90, MINIMUM QUANTITY 20 PER ORDER \$2.00 EA. (+ \$2.30 P&P PER 20)

HUDSON BAY MARKETING CO.

P.O. BOX 250, CABRAMATTA, 2166 Phone 727-7445

Also see our advertisement on Page 34

136 Victoria Road, Marrickville, NSW 2024. Ph- 51-3845

GARRARD MODEL 82 \$48.45

P&P NSW \$2.50 Interstate \$3.50

A superb 3 speed transcription changer/ player auto/manual operation. 4 pole magnetically shielded syn. motor. Resiliently mounted. Counterbalanced. Elegant tone arm with slide in cartridge carrier calibrated. Anti-skate, 265mm (101/2"). Adminium platter. Cue and pause control. Cartridge tilting lever. Magnetic cartridge diamond stylus. Size 375 x 335 x 170 mm (14¾" x 13¾" x 6'2") 4.5kg (10

GARRARD CHANGER **PLAYERS**

Model 6400 3 speed auto manual changer/player. 2 spindles. Motor 2 pole 240V 50Hz 10½" tumtable cue and pause, tubular section pick up arm, Sonatone cartridge.

Great value \$24.20 PAP MSW \$3.60 Q,V,SA \$4.75 T \$5.50. WA \$6.75

IN WIRE-WRAPPING OK HASTHE LINE...

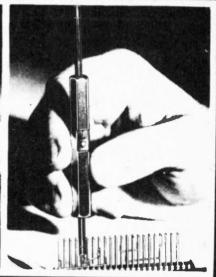


\$6.50









WRAP

UNWRAP

AMPEC ENGINEERING CO. 42 The Strand, Croydon. NSW. 2132. Ph. (02) 747-2731.

Available From: RADIO DESPATCH SERVICE, 869 George St., Sydney. NSW. Ph. (02) 211-0191. Melb. 602-1885
 Adelaide 223-6261
 Brisbane 391-5136.

DIGGERMAN ELECTRONICS P.O. Box 33, Coramba, N.S.W. 2466

Keep electronics a hobby and not a luxury, compare our prices and buy from us. Same day turnaround service. Quality assured.

QUALITY ELECTROLYTIC CAPACITORS:

upright		axial	lead
16V	25V	16V	25V
6c	7c		9c
	7c	8c	9c
	7c	9c	10c
	8c	9c	11c
8c	9c	10c	13c
9c	10c	11c	14c
11c	12c	13c	17c
13c	17c	15c	20c
18c	23c	21c	32c
24c	37c	31c	40c
	16V 6c 6c 7c 8c 9c 11c 13c	16V 25V 6c 7c 6c 7c 7c 8c 8c 9c 9c 10c 11c 12c 13c 17c 18c 23c	16V 25V 16V 6c 7c 8c 6c 7c 9c 7c 8c 9c 7c 8c 9c 10c 9c 10c 11c 11c 12c 13c 13c 17c 15c 18c 23c 21c

RESISTORS: 4W carb. film 5% E12 values 152 to 1 M. Record price of 2c each. Also 42W: 3c ea. metal glaze 5% E12 6.852 to 470K only.

ZENER DIODES: 15c ea. E24 values 3V to 33V. 400mW 5%

LEDS: 25c ea. Quality big red, with clip.

POLYESTER FILM CAPS. 100V 10% tol:

.001	/ C
.0015	7 c
.0022	7c
.0033	7c
.0047	7c
.0056	7c
.0068	7c
.0082	7c
.01	7c
.015	8c
.022	8c
.033	8c
.047	9с
.056	9с
.068	9с
.082	9с
.1	10c
. 15	13c
.22	15c
.33	16c
.47	19c

POTENTIOMETERS: 47c ea. .25 rotary carb. sing. gang Log. or lin: 1K 5K 10K 25K 50K,100K 250K,500K,1M,2M.

TRIM POTS: 15c ea. — 10mm .1W horiz, or vert: 100Ω , 250 Ω , 500 Ω , 1K 2K,5K,10K,25K,50K,100K,250K,500K,1M,2M.

All goods top quality & new - satisfaction guaranteed or money back against goods. No minimum order. One P&P charge of 40c regardless of quantity. Advert current for 3 months for benefit of late readers.

Roland Dealer List

ALLANS MUSIC PTY 1 TO Fountain Plaza Bendigo VIC 3550 Phone 434744

ALLANS MUSIC PTY LTD 472 Centre Road Bentleigh VIC 3204 Phone 97 1044

ALLANS MUSIC PTY LTD. Whitehorse Shopping Centre Whitehorse Road

Box Hill VIC 3128 Phone 630451 ALLANS MUSIC AUST LTD.

149 Liverpool Street, Hobart, TAS 7000 Phone 343844 ALLANS MUSIC PTY LTD 276 Collins Street Melbourne VIC 3000

ANDERSENS MUSIC STORE 103 Bourbong Street Bundaberg QLD 4670 Phone 713360

ANDERSENS MUSIC STORE 89 Mary St Gympie OLD 4570 Phone 822615

BARRY FARRELL MUSIC 505 Pittwater Rd Brookvale NSW 2100 Plione 939 1785

BRASH/SUTTONS Little Mallop Street, Geelong VIC 3220 Phone 92361 CHANDLERS SOUND CITY

Start Street Townsville, QLD 4810 Phone 722836 CHANDLERS PTY LTD Lake Street Cairns QLD 4870

BLACKTOWN MUSIC 60 Main Street Blacktown NSW 2148 hone 6226861

86 Commercial Street Ea DELALANDES MUSIC

53 William Street Rockhampton, QLD 4700 ELLICKS MUSIC SHOP

62 Sydney Street Mackay OLD 4740 FOLEYS PIANOS 6818 Hunter Street Newcastle NSW 2300 Phone 22829

FOROS PIANO & DRGAN CENTRE 588 598 Stanley Street, Wootloongabba OLD 4102

Phone 446516 GRIFFITHS SCHOOL OF MUSIC 9 Probert Avenue Griffith NSW 2680

HAYWARD DRGAN STUDIO SA Langhorne Street Qandenong VIC 3175 HAYWARD DRGAN STUDIO

Highpoint West Shopping Centre Mar byrnong VIC 3032 Phone 3183730 HELMUTS MUSIC PTY LTD

102 Whitehorse Road Ringwood, VIC 3134 JEFFERSON MUSIC CENTRE 465 Dean Street Albury NSW 2640 Phone 215709

JOHNS MUSIC GEDRGE KITCHER

76 Grafton Street Coffs Harbour NSW 2450 Phone 521961

I AURIETON TRADERS

5 High Street Wauchope NSW 2446

MURRAY NECK PTY LTD

Todd Street Alice Springs, NT 5750 Pt/5ne 522031 MUSGROVESLTD

223 Murray Street Perth WA 6000 MUSIC MALL

7 Tatler Arcade Launceston TAS 7250 Phone 316040 PFITZNERS MUSIC HOUSE PTY. LTD

REGENT MUSIC 128 Grenfell Street, Adelaide SA 5000

THE DRCHESTRA PIT Shop A1 Corrinal Court Princes Hwy Corrinal NSW 2518 Phone 840720

SUTTONS MUSIC CITY 105 Ehrabeth Street Melbourne VIC 3000 Phone 601201

WAKES ELNA MUSIC 14 Albany Highway Albany W A 6330 Phone 412975 DRANGE DRGANS & MUSIC

302 Summer Street Drange N.S.W. 2800 ZENITH MUSIC 309 Stirling Highway Clareronnt W A 6010 Phone 313245

ROYCE MUSIC HOUSE 19 Duggas Street Toownomba OLD 4350 Phone 327662

KITS FOR

We get many enquiries from readers wanting to know where they can get kits for the projects we publish. The list below indicates the suppliers we know about and the kits they do.

Any companies who want to be included in this list should phone Steve Braidwood on 33-4282.

Key to the companies:

Applied Technology Pty. Ltd. of Hornsby, NSW.

RTI	044	Two-Tone Doorbell .A Heads or Tails .A Simple Amplifier .A LED Dice .A	
ĔŤĨ	043	Heads or Tails	
ETI ETI ETI ETI	061	Simple Amplifier	
FTI	068	LED Dice	
EALI	000	DED Dice	
ETI		Logic Power Supply E. Audio Signal Generator E.D.	
ETI	102	Audio Signal Generator E.D	
ETI	103	Logic Probe E	
ETI	107	Audio Signal Generator	
ETI		Widefange Volumeter	
	108	Decade Resistance Box	
ETI	109	Digital Frequency Meter E	
ETI	111	II: Power Supply	
ETI	112	Audio Attenuator	
ETL	113	7-Input Thermocouple Meter F	
ETI	116	Impadance Mater	
		Impedance Meter	
ETI	117	Digital Voltmeter E,A	
ETI	118	7-input Thermocouple Meter	
ETI	119	5V switching regulator supply E	
ETI	120	Logic Probe E	
ETI	121	Logic Pulson F	
ĒTI	122	Logic Tester	
		Logic Tester	
EŢI	123	CMOS TesterE	
ETI	124	Tone Burst GeneratorE	
ETI	128	Audio Millivoltmeter E	
ETI	129	RF Signal Generator E General Purpose power supply. E,N	
ETI	131	General Purpose power supply F N	
	101	deneral rathose power supply. E,t.	
	206	MetronomeE	
ETI	218	Metronome	
ETI	219	Siren	
	219	Siren F	
ETI	220	Siren	
ETI ETI	220 222	Siren	
ETI ETI ETI	220 222 232	Siren. E Siren. E Transistor Tester. E Courtesy Light Extender E	
ETI ETI ETI ETI	220 222 232 234	Siren. E Siren. E Transistor Tester. E Courtesy Light Extender E Simple Intercom E	
ETI ETI ETI ETI	220 222 232	Siren. E Siren. E Transistor Tester. E Courtesy Light Extender E Simple Intercom E Code Practice Oscillator E	
ETI ETI ETI ETI	220 222 232 234	Transistor Tester	
ETI ETI ETI ETI	220 222 232 234 236	Siren. E Siren. E Siren. E Transistor Tester. E Courtesy Light Extender E Simple Intercom E Code Practice Oscillator E Breakdown Beacon E	
ETI ETI ETI ETI ETI	220 222 232 234 236 239	Transistor Tester. E Courtesy Light Extender E Simple Intercom E Code Practice Oscillator. E Breakdown Beacon E	
ETI ETI ETI ETI ETI	220 222 232 234 236 239	Transistor Tester. E Courtesy Light Extender E Simple Intercom E Code Practice Oscillator. E Breakdown Beacon E	
ETI ETI ETI ETI ETI ETI	220 222 232 234 236 239 301 302	Transistor Tester. E Courtesy Light Extender E Simple Intercom E Code Practice Oscillator E Breakdown Beacon E Vari-Wiper E Tacho Dwell E	
ETI ETI ETI ETI ETI ETI ETI	220 222 232 234 236 239 301 302 303	Transistor Tester. E Courtesy Light Extender E Simple Intercom E Code Practice Oscillator. E Breakdown Beacon E Vari-Wiper E Tacho Dwell E Brake-light Warning E	
ETI ETI ETI ETI ETI ETI ETI	220 222 232 234 236 239 301 302	Transistor Tester. E Courtesy Light Extender E Simple Intercom E Code Practice Oscillator. E Breakdown Beacon E Vari-Wiper E Tacho Dwell E Brake-light Warning E	
ETI ETI ETI ETI ETI ETI ETI ETI	220 222 232 234 236 239 301 302 303	Transistor Tester. E Courtesy Light Extender E Simple Intercom E Code Practice Oscillator. E Breakdown Beacon E Vari-Wiper E Tacho Dwell E Brake-light Warning E	
ETI ETI ETI ETI ETI ETI ETI ETI ETI	220 222 232 234 236 239 301 302 303 309 312	Transistor Tester. E Courtesy Light Extender E Simple Intercom E Code Practice Oscillator. E Breakdown Beacon E Vari-Wiper E Tacho Dwell E Brake-light Warning E	
ETI ETI ETI ETI ETI ETI ETI ETI ETI	220 222 232 234 236 239 301 302 303 309	Transistor Tester. E Courtesy Light Extender E Simple Intercom E Code Practice Oscillator E Breakdown Beacon E Vari-Wiper E Tacho Dwell E	
ETI ETI ETI ETI ETI ETI ETI ETI ETI	220 222 232 234 236 239 301 302 303 309 312 313	Transistor Tester. E Courtesy Light Extender E Simple Intercom E Code Practice Oscillator. E Breakdown Beacon E Vari-Wiper E Tacho Dwell E Brake-light Warning E Battery Charger E CDI Electronic Ignition E Car Alarm. E,D	
ETI ETI ETI ETI ETI ETI ETI ETI ETI	220 222 232 234 236 239 301 302 303 309 312 313	Transistor Tester	
ETI ETI ETI ETI ETI ETI ETI ETI ETI ETI	220 222 232 234 236 239 301 302 303 309 312 313 401 403	Transistor Tester. E Courtesy Light Extender E Simple Intercom E Code Practice Oscillator. E Breakdown Beacon E Vari-Wiper E Tacho Dwell E Brake-light Warning E Battery Charger E CDI Electronic Ignition E Car Alarm E,D Audio Mixer FET Four Input E Guitar Sound Unit E	
ETI ETI ETI ETI ETI ETI ETI ETI ETI ETI	220 222 232 234 236 239 301 302 303 309 312 313 401 403	Transistor Tester. E Courtesy Light Extender E Simple Intercom E Code Practice Oscillator. E Breakdown Beacon E Vari-Wiper E Tacho Dwell E Brake-light Warning E Battery Charger E CDI Electronic Ignition E Car Alarm E,D Audio Mixer FET Four Input E Guitar Sound Unit E	
ETI ETI ETI ETI ETI ETI ETI ETI ETI ETI	220 222 232 234 236 239 301 302 303 309 312 313 401 403	Transistor Tester. E Courtesy Light Extender E Simple Intercom E Code Practice Oscillator. E Breakdown Beacon E Vari-Wiper E Tacho Dwell E Brake-light Warning E Battery Charger E CDI Electronic Ignition E Car Alarm E,D Audio Mixer FET Four Input E Guitar Sound Unit E	
ETI ETI ETI ETI ETI ETI ETI ETI ETI ETI	220 222 232 234 236 239 301 302 303 309 312 313 401 403	Transistor Tester. E Courtesy Light Extender E Simple Intercom E Code Practice Oscillator. E Breakdown Beacon E Vari-Wiper E Tacho Dwell E Brake-light Warning E Battery Charger E CDI Electronic Ignition E Car Alarm E,D Audio Mixer FET Four Input E Guitar Sound Unit E	
ETI ETI ETI ETI ETI ETI ETI ETI ETI ETI	220 222 232 234 236 239 301 302 303 309 312 313 401 403	Transistor Tester. E Courtesy Light Extender E Simple Intercom E Code Practice Oscillator. E Breakdown Beacon E Vari-Wiper E Tacho Dwell E Brake-light Warning E Battery Charger E CDI Electronic Ignition E Car Alarm E,D Audio Mixer FET Four Input E Guitar Sound Unit E	
ETI ETI ETI ETI ETI ETI ETI ETI ETI ETI	220 222 232 234 236 239 301 302 303 309 312 313 401 403	Transistor Tester. E Courtesy Light Extender E Simple Intercom E Code Practice Oscillator. E Breakdown Beacon E Vari-Wiper E Tacho Dwell E Brake-light Warning E Battery Charger E CDI Electronic Ignition E Car Alarm E,D Audio Mixer FET Four Input E Guitar Sound Unit E	
ETI ETI ETI ETI ETI ETI ETI ETI ETI ETI	220 222 232 234 236 239 301 302 303 309 312 313 401 403	Transistor Tester. E Courtesy Light Extender E Simple Intercom E Code Practice Oscillator. E Breakdown Beacon E Vari-Wiper E Tacho Dwell E Brake-light Warning E Battery Charger E CDI Electronic Ignition E Car Alarm E,D Audio Mixer FET Four Input E Guitar Sound Unit E	
ETI ETI ETI ETI ETI ETI ETI ETI ETI ETI	220 222 232 234 236 239 301 302 303 309 312 313 401 403	Transistor Tester. E Courtesy Light Extender E Simple Intercom E Code Practice Oscillator. E Breakdown Beacon E Vari-Wiper E Tacho Dwell E Brake-light Warning E Battery Charger E CDI Electronic Ignition E Car Alarm E,D Audio Mixer FET Four Input E Guitar Sound Unit E	
ETI ETI ETI ETI ETI ETI ETI ETI ETI ETI	220 222 232 234 236 239 301 302 303 309 312 313 401 403	Transistor Tester. E Courtesy Light Extender E Simple Intercom E Code Practice Oscillator. E Breakdown Beacon E Vari-Wiper E Tacho Dwell E Brake-light Warning E Battery Charger E CDI Electronic Ignition E Car Alarm E,D Audio Mixer FET Four Input E Guitar Sound Unit E	
ETI ETI ETI ETI ETI ETI ETI ETI ETI ETI	220 222 232 234 236 239 301 302 303 309 312 313 401 403	Transistor Tester. E Courtesy Light Extender E Simple Intercom E Code Practice Oscillator. E Breakdown Beacon E Vari-Wiper E Tacho Dwell E Brake-light Warning E Battery Charger E CDI Electronic Ignition E Car Alarm E,D Audio Mixer FET Four Input E Guitar Sound Unit E	
ETI ETI ETI ETI ETI ETI ETI ETI ETI ETI	220 222 232 234 236 239 301 302 303 309 312 313 401 403	Transistor Tester. E Courtesy Light Extender E Simple Intercom E Code Practice Oscillator. E Breakdown Beacon E Vari-Wiper E Tacho Dwell E Brake-light Warning E Battery Charger E CDI Electronic Ignition E Car Alarm E,D Audio Mixer FET Four Input E Guitar Sound Unit E	
ETI ETI ETI ETI ETI ETI ETI ETI ETI ETI	220 222 232 234 236 239 301 302 303 309 312 313 401 403	Transistor Tester. E Courtesy Light Extender E Simple Intercom E Code Practice Oscillator. E Breakdown Beacon E Vari-Wiper E Tacho Dwell E Brake-light Warning E Battery Charger E CDI Electronic Ignition E Car Alarm E,D Audio Mixer FET Four Input E Guitar Sound Unit E	
ETI ETI ETI ETI ETI ETI ETI ETI ETI ETI	220 222 232 234 236 239 301 302 303 309 312 313 401 403	Transistor Tester. E Courtesy Light Extender E Simple Intercom E Code Practice Oscillator. E Breakdown Beacon E Vari-Wiper E Tacho Dwell E Brake-light Warning E Battery Charger E CDI Electronic Ignition E Car Alarm E,D Audio Mixer FET Four Input E Guitar Sound Unit E	
ETI ETI ETI ETI ETI ETI ETI ETI ETI ETI	220 222 232 234 236 239 301 302 303 309 312 313 401 403	Transistor Tester. E Courtesy Light Extender E Simple Intercom E Code Practice Oscillator. E Breakdown Beacon E Vari-Wiper E Tacho Dwell E Brake-light Warning E Battery Charger E CDI Electronic Ignition E Car Alarm E,D Audio Mixer FET Four Input E Guitar Sound Unit E	
ETI ETI ETI ETI ETI ETI ETI ETI ETI ETI	220 222 232 234 236 239 301 302 303 309 312 313 401 403	Transistor Tester. E Courtesy Light Extender E Simple Intercom E Code Practice Oscillator. E Breakdown Beacon E Vari-Wiper E Tacho Dwell E Brake-light Warning E Battery Charger E CDI Electronic Ignition E Car Alarm E,D Audio Mixer FET Four Input E Guitar Sound Unit E	
ETI ETI ETI ETI ETI ETI ETI ETI ETI ETI	220 222 232 234 236 239 301 302 303 309 312 313 401 403	Transistor Tester. E Courtesy Light Extender E Simple Intercom E Code Practice Oscillator. E Breakdown Beacon E Vari-Wiper E Tacho Dwell E Brake-light Warning E Battery Charger E CDI Electronic Ignition E Car Alarm E,D Audio Mixer FET Four Input E Guitar Sound Unit E	

- Amateur Communications Advancements, PO Box 57, Rozelle, NSW.
- Dick Smith Pty. Ltd. of Crows Nest, NSW.
- E.D. & E. Sales, Victoria.
- Jaycar Pty. Ltd. of Haymarket, NSW.
- Nebula Electronics Pty. Ltd. of Rushcutters Bay, NSW.

ETI 422 ETI 423 ETI 424 ETI 425	International Stereo Amp. E. D. Booster Amp . E. So Watt Power Module . E. Add-On Decoder Amp . E. Spring Reverberation Unit . E. Integrated Audio System . E. Rumble Filter . E. Graphic Equaliser . E. J. Microphone Line Amp . E. Active Crossover . E. J. Crossover Amp . E. J. Dynamic Noise Filter . E. Simple 25 Watt Amp . E. Audio Level Meter . E. Simple 25 Watt Amp . E. Compressor-Expander . E. J. Five Watt Stereo . E. N. Preamp . E. N. D. Audio Limiter . E. N. Phaser . E. J.
ETI 502 ETI 503 ETI 505 ETI 509 ETI 512 ETI 513 ETI 515 ETI 515 ETI 525 ETI 525 ETI 525 ETI 527 ETI 528 ETI 529 ETI 534 ETI 539 ETI 539 ETI 541	Emergency Flasher E Burglar Alarm E Strobe E,D Infra-Red Alarm E 50-Day Timer E Photographic Timer E Flash Unit — Sound Operated E Flash Unit — Light Operated E Flash Unit — Light Operated E Light Beam Alarm E Photographic Timer E Sweep Generator E Drill Speed Controller E Printimer E Touch Control Light Dimmer E Home Burglar Alarm E Electronic Poker Machine E Digital Display E Calculator Stopwatch A Calculator Stopwatch E Universal Timer E Universal Timer E Train Controller E
ETI 601 4600 3600 ETI 602 ETI 701 ETI 702 ETI 704 ETI 706 ETI 707 ETI 740 ETI 710 ETI 710 ETI 710 ETI 710 ETI 710	Synthesiser

Where you can hear Klipsch La Scalas and entertain our neighbours.

N.S.W. SYDNEY CITY: Kent Hi Fi. Instrol Hi Fi. EASTERN SUBURBS Woolloomooloo - Convoy Sound. NORTH SHORE Crows Nest-Allied Hi Fi Brookvale-Riverina Hi Fi. WESTERN SUBURBS Concord—Sonata Music Summer Hill—Fidela Sound. Fairfield—Bing Lee Electronics. Parramatta—Grammophone Shop. SOUTH

Miranda Fair-Miranda Hi Fi.

WOLLONGONG: Sonata Hi Fi.

NEWCASTLE: Ron Chapman Hi Fi.

TAREE: Godwins Hi Fi. LISMORE: Lismore Hi Fi.

A C.T.. Pacific Stereo

VICTORIA

MELBOURNE CITY: Southern Sound. Allans Music. Instrol Hi Fi.

MELBOURNE SUBURBS Hawthorn-Tivoli Hi Fi. Nth. Caulfield -- Soundcraftsman. Moorabbin-Southern Sound. Mordialloc-Mordialloc Hi Fi. Dandenong—G. W. Williams. Warnambool—A. G. Smith.

OUEENSLAND:

BRISBANE CITY: Reg Mills Stereo Audio Labs. BRISBANE SUBURBS Redcliffe-Hi Fi Sales (Q'ld.) Pty. Ltd. Ipswich-Ipswich Hi Fi

SOUTH AUSTRALIA

ADELAIDE CITY Allans Music.

ADELAIDE SUBURBS St. Peters-Sound Dynamics. Blackwood - Blackwood Sound. Mt Gambier-Aslin Hi Fi.

TASMANIA

HOBART Ouantum.

Kingsway Audio.

WEST. AUSTRALIA

PERTH

Alberts Hi Fi.

Leslie Leonards

Or write to Auriema (A/asia) Pty Ltd P.O Box 604, Brookvale, N.S.W 2100 Telephone 939 1900

420E SQ Decoder......E

50-100 WATT AMPLIFIER MODULES

This is our very reliable 422 amplifier redesigned for simplicity in construction.

THE MOST POPULAR AMPLIFIERS we have ever published are the 100 W guitar amplifier (ETI 413) and the 50 W stereo amplifier (ETI 422). These amplifiers have proved very reliable for the many hundreds of readers who have built them.

Both of the amplifiers are, however, a bit fiddly to build (as are most power amplifiers) because the power transistors must be mounted on a heat sink which therefore needs wiring to the control board. Whilst this module has the same electrical design as the 422 the layout has been greatly simplified.


The new design was originally a replacement amplifier for the 422. We hope to publish the complete details next month. We soon realised that by adding two transistors we had a replacement for the 100 watt amplifier as well.

Both versions are very easy to build and set up with all the components, including the power transistors, on the pc board (eliminating another source of possible errors).

Construction

Assemble the module, less the heatsink components, with the aid of the overlay in Fig. 5. Now mount the heatsink bracket on the component side of the board with two 6 BA screws making sure the other holes line up with those in the pc board.

Mount the power transistors and the BD139/140 using insulating washers and silicon grease. If the amplifier is to be run continuously at full power we recommend you use beryllium oxide washers rather than mica ones. This will lower the junction temperature about 10°C.



The screws holding the 2N3055/MJ 2955 should also be insulated where they pass through the heatsink bracket. The BD 139 and BD 140 do not need any insulation other than the mica, provided 6 BA (or 3 mm) screws are used. In the 100 W version the addition transistors are mounted on the heatsink bracket outside the pc board area.

The heat sensing transistor Q6 should be inserted into the bracket using silicon grease, bend the lead flat against the pc board and solder to the pads provided When installed, the transistor should be in the centre of the heatsink.

The recommended power supply is shown in Fig. 3. This supply gives about 40 V on no load, dropping to about 32 V on full output. This allows reproduction of transients beyond 50 W (or 100 W) whilst providing a degree of protection for the output transistors. If a regulated supply is used it should not be higher than ± 35 V.

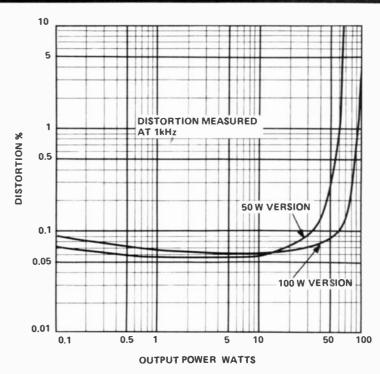
If no preamp is to be used, a couple of chassis-mounting capacitors (4700 μ F) with the diodes wired across the terminals will suffice. If the pc board is used there is facility for building the preamplifier regulator and fitting a dethump relay (if required). The power amplifier itself does not produce any thump.

Alignment

The only adjustment you have to make is to set the current using RV1. The bias current for the 50 W version should be 20–25 mA and for the 100 W version it should be 30–35 mA. The figures are for the amplifier running cold. These currents increase about 50% when the amp gets hot.


To measure the current we recommend soldering a 100 ohm ½ W resistor across each fuse holder and removing the fuses. With no load connected and no input adjust RV1 until there is about 2.5 V (3.5 V for 100 W version) across the resistors. There may be a slight voltage difference between the two esistors, so just take an average. It's a that critical. This method of asuring current is much easier on testmeter should there be a fault e amplifier.

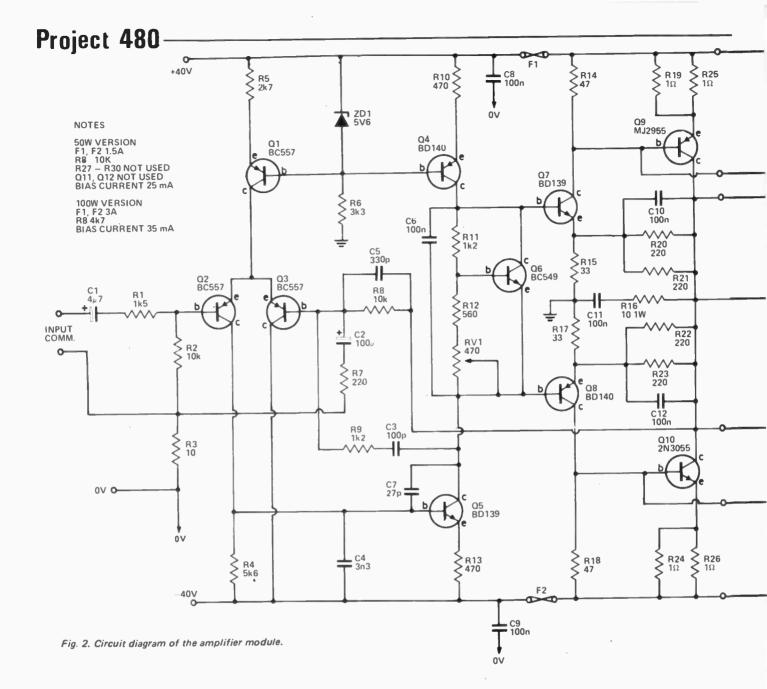
SPECIFICATION*	ETI 480	
	50 W version	100 W version
Output power	50 W into 8 ohms	100 W into 4 ohms
Frequency response	5 Hz - 50 kHz	5 Hz - 50 kHz
at rated power	$^{+0}_{-3}$ dB	+0 -3 dB
Input Sensitivity	500 mV	1 V
Distortion	see Fig. 1	
Signal to noise ratio	100 dB	100 dB
Protection	1.5 A fuses	3 A fuses
Damping Factor	25	20
Power Requirement	33 V @ 1.2 A	33 V @ 2.4 A



* Measured performance of prototype

Fig. 1. Graph showing relationship between output power and distortion.





How it Works **ETI 480**

The input signal is fed via C1 and R1 to the base of Q2 which, with Q3, forms a differential pair. Transistor Q1 is a constant-current source supplying about 2 mA. This current is shared by Q2 and Q3. Transistor Q4 is also a constant-current source supplying about 10 mA which, if no input signal exists, flows through Q5 and Q6. The differential pair controls Q5 and thus the voltage at its collector

The resistors R11 and R12 together with potentiometer RV1; control the voltage across Q6 and

maintains it at about 1.9 V. But as Q6 is mounted on the heatsink, this voltage will vary with heatsink temperature. Assuming that the voltage on the bases of Q7 and Q8 is equally spaced about zero volts (i.e., 0.95 volts) the current will be set at about 12 mA through Q7 and Q8. The voltage drop across the 47 ohm resistors (R14, R18) will be enough to bias the output transistors Q9 and Q10, on slightly to give about 10 mA quiescent current in these transistors. This quiescent current is adjustable by means of

potentiometer RV1.

Local feedback is applied to the output stage by the network R20-R23, giving the output stage a voltage gain of about four. The overall feedback resistor, R8, gives the required gain control.

Protection to the amplifier (against shorted output leads) is provided by fuses in the positive and negative supply rails to both amplifiers.

Temperature stability is attained by mounting Q6 on the heatsink and this transistor automatically

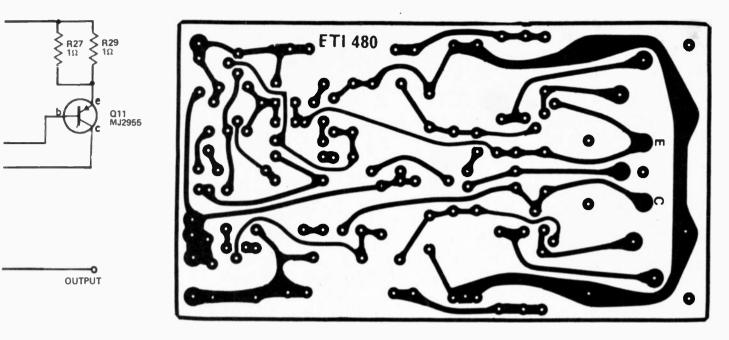
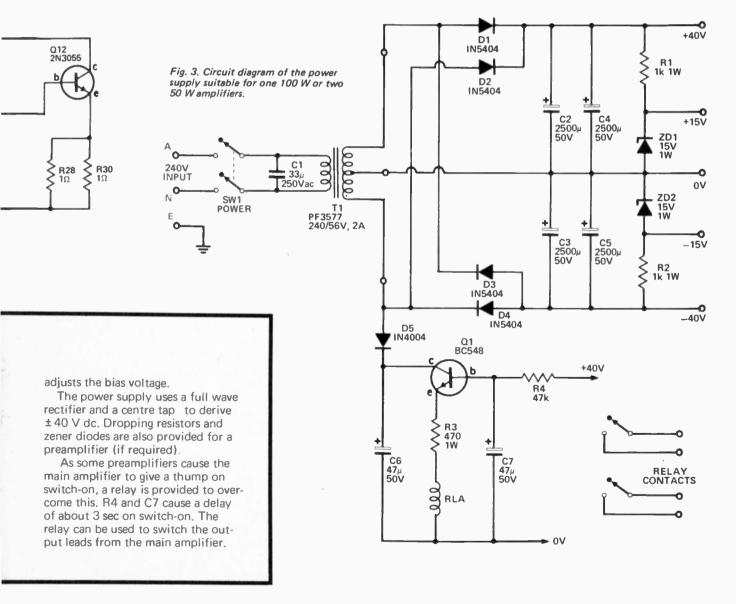
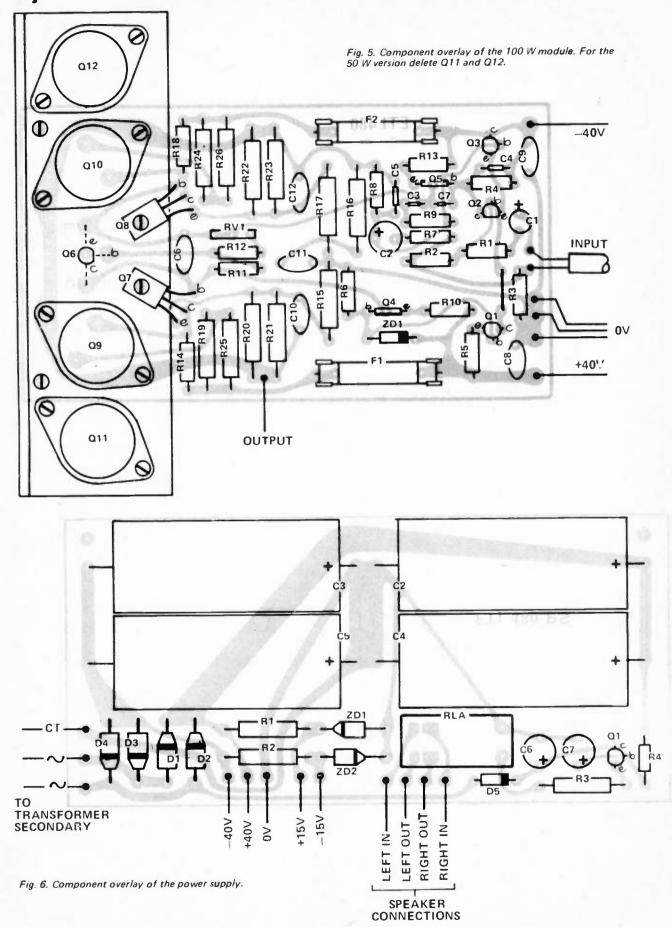


Fig. 4. Printed circuit layout of the amplifier. Full size 140mm x 76mm.





PARTS LIST - ETI 480

Resistors	all % W 5% unless noted
R1	1k5 % W 5%
R2	10 k
R3	10
R4	2k7
R5	2k1
R6	3k3
R7	220
R8*	10 k
R9	1k2
R10	470
R11	1k2
R12	560
R13	470
R14	47
R15	33 1 W
R16	10 1 W
R17	33 1 W
R18	47 ½ W 5%
R19	1 Ω 1 W
R20-R23	220 1 W
R24 R26 R27 R30	1 \$2 1 W

D5

1N4001

Potentiometer

rim	type
	im

Capacitors

C1	4 µ7 25 V electro
C2	100 μ 16 V electro
C3	100 p ceramic
C4	3n3 polyester
C5	330 p ceramic
C6	100 n polyester
C7	27 p ceramic
C8C12	100 n polyester

Transistors

I ransistors	
Q1-Q3	BC557
Q4	BD140
Q5	BD139
Q6	BC549
Q7	BD139
Q8 Q9 Q10 Q11* Q12*	BD140 MJ2955 2N3055

Zener diode

ZD1	5.6 V 400 mW

Miscellaneous

PC board ETI 480
Four PC mounting fuse clips (FC1)
Two fuses 1.5 A*
Heatsink bracket to Fig. 9 *
Insulation kits for Q7-Q12.


* For 100 W version

R8 is 4k7 ½ W R27—R30 are 1 Ω 1 W Q11 is MJ2955 Q12 is 2N3055 Fuses are 3A Bracket is to Fig. 8.

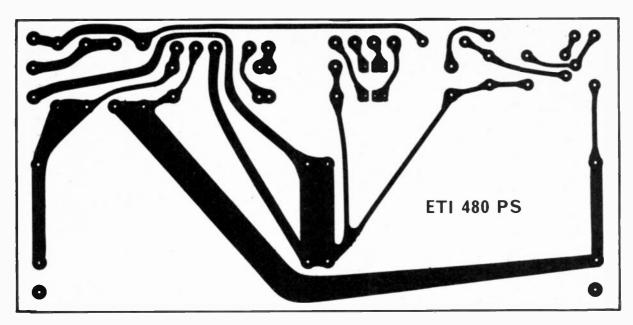
PARTS LIST - ETI 480 PS

Resistors				Transistor	
R1, 2	1 k	1 W	5%	Q1	BC 548
R3	470	1 W	5%		000.0
R4	47 k	1/2 W	5%	Zener diodes	
				ZD1, 2	15 V 1 W
Capacitors					
C1	33 n 250) V ac		Miscellaneous	
C2-C5	2500 µF 50	O V elect	tro	PC board - ETI	480 PS
C6,7	47 µF 50			Relay 2 pole 28	
	•			Transformer PF	
Diodes					
D1-D4 1N5404					





Rear view of the 100 W module showing the links and resistor which are external to the $pc\ board$.

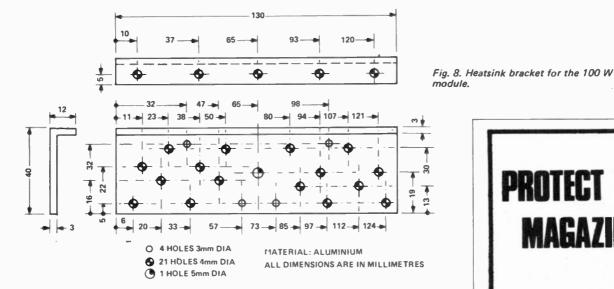


O 4 HOLES 3 mm DIA 11 HOLES 4 mm DIA 1 HOLE 5 mm DIA

MATERIAL: ALUMINIUM

NOTE **ALL DIMENSIONS** ARE IN MILLIMETRES

Fig. 7. Printed circuit layout of the power supply. Full size 160mm x 76mm.



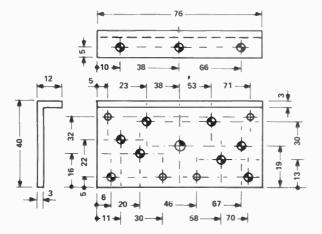


Fig. 9. Heatsink bracket for the 50 W module.

MAGAZINES

ETI BINDERS hold 12 copies



Send \$4.50 plus 80c postage NSW & A.C.T., \$1.50 postage elsewhere with order to

Subscription Department,
Modern Magazines (Holdings) Ltd.,
15 Boundary Street,
Purposition Page 2011 Rushcutters Bay. 2011.



get 'em off the ground with...

LINES WANTED

> LINES **AVAILABLE**



IETO is exactly what the name implies — a customized international industry newsletter aimed specifically for the benefit of manufacturers, exporters, importers, representatives, agents, distributors and buyers in the electronic industry.

IETO lets everybody know who's seeking to add a line, who's expanding a distribution network, what firm is building its sales territory, who wants new products - and on and on. In short, IETO lets you know who needs what, and who needs who - and why, when and where.

Our newsletter is designed for anyone interested in international sales, marketing, distributing or licensing of electronic products.

That's why we're already at work for subscribers in over 50 countries! International Electronic Trade Opportunities

Annual subscription rate, U.S. \$65.00.

Send for sample copies by writing to:

Elmatex International, c/- Electronics Today International, 15-17 Boundary Street, Rushcutters Bay, N.S.W. 2011.

Free opportunities listing. Write for details.



COUPON

Please enter my subscription to your "INTERNATIONAL **ELECTRONIC TRADE OPPORTUNITIES" monthly** newsletter starting with your next newsletter.

1 year US\$65 □ 2 years US\$120 □ 3 years US\$160 □ cheque for US\$ for the subscription is enclosed bill me later

I would like to make the payment in our own currency

Please send instructions.

Date							Sign				

NAME														٠	٠	4

POSTCODE AUSTRALIA

Send to: Elmatex International, c/- Electronics Today International, 15-17 Boundary Street, Rushcutters Bay. N.S.W. 2011.

ESTERN SUBURBS NEWEST DEALER...

WESTERN SUBURBS

makes ser

THE STORE WHERE OUR CUSTOMERS ARE NOT JUST ANOTHER

DISCOUNTS This page only 171/52 \$70 \$15 71/27 202 \$100 \$25 107 22 422 \$40 121/27 157 \$300 257

SERIES T 10 7400 39 7496 7446 7447 .10 7401 7402 7403 7404 7405 7406 7407 7408 7409 74100 74107 .69 .75 .85 .95 .50 .20 .95 .60 .70 .55 74107 74121 74122 74123 74132 74141 74145 74150 .39 7448 1.80 7450 7451 7453 .39 .39 .39 .39 .70 .39 .89 .89 .39 .45 .95 .85 .95 .39 .80 .59 .55 .75 .75 .75 7454 7454 7460 7470 7472 7410 7411 7413 7414 7416 7417 7420 7425 7426 7427 7430 7432 7437 7438 7440 74151 74153 74154 74157 74160 74164 74165 74174 74180 7473 7474 7475 68 69 10 7476 7480 7482 .75 1.30 1.90 1.80 2.50 .70 3.90 2.30 2.30 2.30 7483 74**6**5 7486

74181

4.90 3.90 2.50 2.20 1.95 1.50 2.20

SCHOTTKY SPECIAL

.65 1.55 .95 .95 1.80 1.30

7489

7490 7491

74S00	1.15	74LS78	.59
74S10	1.40	74LS86	.77
74520	1.40	74LS90	1.60
74574	2.75	74LS92	1.60
745112	2.50	74LS93	1.60
745251	5.30	74LS95	2.15
74S258	4.75	74LS109	.70
		74LS113	.70
74LS00	.45	74LS113	.70
74LS01	.45		2.10
74LS02	.45	74LS151 74LS157	1.95
74LS03	.45		3.29
74LS04	.49	74LS163	
74LS05	.49	74LS164	2.35
74LS08	.45	74LS174	2,15
74LS09	.45	74LS175	2.15
74LS10	.45	74LS181	5.30
74LS11	.45	74LS191	3.50
74LS13	.99	74LS192	3.50
74LS14	2.35	74LS193	3.50
74LS20	.45	74LS194	2.15
74LS21	.45	74LS195	2.15
74LS27	.49	74LS196	2.15
74LS28	.49	74LS221	2.00
74LS30	.45	74LS253	2.20
74LS32	.55	745196	2.80
74LS37	.55	82S23	6.95
74LS38	.55	8281A	3.90
74LS40	.49	8 2S 90	5.95
74LS42	1.75	9001	1.60
74LS73	.59	9368	3.20
74LS74	.70	95H90	14.50
74LS75	.99	331130	14.50

DIODES ETC

.25 .60 .60 1.70 1.50

BZX 61 C13 BZX 61 C33

BZX 70C15

C122E

IN751A IN752A IN753A .72 .72 \$1.25 \$3.50 .35 .35

AA119 BA102 8B105 C103B C106D1

Terms: Non-account customers cash, cheque, postal order or Bankcard.

IN754A

74C00	0A91	.25	IN755A	.35
	IN914	.10	IN759A	.35
	IN748A	.35	IN5626	.65
	IN749A	.35	MB4	1.80
	BA114	.27	PA 40	4.90
	BZX61C12	.72	SC151 D	2.50
	V413	.95	DA47	.45
	5082-2800	\$2.50	DA90	.25
	MEL12	\$1.10	2530	.95
	FCD820	\$1.50	2530R	.95
	74C02 74C08 74C10 74C14 74C20 74C32 74C32 74C42 74C48 74C73 74C86 74C90 74C154 74C160 74C162 74C174 74C174 74C174 74C174 74C901 80C95 80C97 CD4001	.45 .65 1.10 .50 2.25 .50 .65 2.95 4.95 1.90 1.60 1.95 4.75 3.50	C04006 CD4007 CD4009 CD4009 CD4010 CD4011 CD4013 CD4014 CD4016 CD4017 CD4017 CD4020 CD4027 CD4027 CD4029 CD4026 CD4027 CD4051 CD	.45 1.90 1.25 1.20 .45 1.25 1.90 1.10 2.10 2.10 1.90 P.O.A. 1.60 P.O.A. 2.40 P.O.A. 2.40 P.O.A.

DHH IDC

	PHIL	11-3	
LOCI	MOS .	_ 4000-	P
HEF4001	.45	HEF4066	1.20
HEF4002	.45	HEF4067	7.50
HEF4006	1.90	HEF4068	.45
HEF4007	.45	HEF4069	.50
HEF4008	1.90	HEF4070	.45
HEF4011	.45	HEF4071	.45
HEF4012	.45	HEF4072	.45
HEF4013	.75	HEF4073	.45
HEF4014 HEF4015	1.90	HEF4075 HEF4078	.45
HEF4016	.75	HEF4081	.45
HEF4017	1.90	HEF4082	.45
HEF4018	1.90	HEF4085	1.35
HEF4019	1.10	HEF4086	1.35
HEF4020	2.10	HEF4093	1.50
HEF4021	1.90	HEF4104	2.90
HEF4022	1.80	HEF4510	2.65
HEF4023	.45	HEF4511	2.75
HEF4024	1.45	HEF4514	5.40
HEF4025	.45	HEF4515	5.40
HEF4027	.88	HEF4516	2.60
HEF4028	1.50	HEF4518	2.35
HEF4029	2.20	HEF4519	1.10
HEF4030	.80	HEF4520	2.10
HEF4031	3.90	HEF452B	1.50
HEF4035	1.95	HEF4539	1.65
HEF4040	2.10	HEF4555	1.50
HEF4041	2.10	HEF4556	1.50
HEF4042	1.60	HEF4724	3.20
HEF4043	1.90	HEF40097	1.50
HEF4044	1.90	HEF40098	1.50
HEF4046 HEF4047	2.60 1.60	HEF40174	2.40
HEL4041	1.00	HEF40175	2.40

We only sell genuine components.

IF IT'S NOT LISTED IT DOES NOT NECESSARILY MEAN WE DO NOT STOCK THE ITEM.

HFF40193

HEF40194 HEF40195

HEF4076

LM566CN LM567CN

LM709CN

LM710CN LM723CN

M725CN

LM733N LM741CN

LM741CN LM747CN LM748CN LM1303N LM1310N

LM1458 LM1488 LM1489

I M1496

LM1496 LM1800N

M1808N

LM3046 LM3086N LM3900N

I M3905N LM3909N MC1035P MC1350P

MC1351P MC1454G MC1468L MC1496K

MC1590G MC1648P MC4044P

NE556A) NE5623) NE565)

DM802 SD305DE SD306DE SD6000V

TAA300 TBA651 TBA810A

UA757

ULN2208

ULN2209 ZN414 SAJ110 SAK140 TBA570

TBA700

TCA220 TCA290A TCA420A

TCA730 TCA740 TDA1005

UAA170 UAA180

75 75

1.90

1 90

2.95 3.50 1.95 1.90 2.90 2.95 5.90 1.85 1.75 3.90 .69

3.80 3.80 1.50 1.95 2.50 3.90 3.25

3.25 4.95

6.90 5.50 5.50 4.50

2.50 2.50 2.60 3.20 4.50 3.90 4.70

5.90 4.90 2.75 2.95 2.25 2.25 6.90

.95 2.75 9.80 2.95

HFF4050

HEF4051 HEF4052

HFF4053

CA3012

CA3018 CA3028A

CA30750

CA3076T CA3089E

CA3090A0

CA3130/T CA3140/T LM114H

I M301AN LM304H LM305AH LM307N

LM308V LM/SG 309K LM310N

I M311A

LM312H

LM317K LM318N

LM319N LM320K5

LM320K12 LM320K15 LM320T5 LM320T12 LM320T15

LM322N LM323K

LM324N M325N M326H LM339N LM340K6

LM340K12 LM340K15 LM340K18 LM340K24 LM340T5

LM340T6 LM340T8 LM340T12 LM340T15

LM340T18 LM340T24 LM358N

LM370H LM371H LM372N LM373N

LM373N LM374N LM375N LM380N

LM381N LM382N

LM387N LM395K LM555V LM556 LM562B LM565 2.40 2.40 2.40 2.40 2.85

3.80

.95 1.25 .95 3.95 2.50

.49 1.20 2.50 .85 2.60 3.50

2.50 5.90 4.75 1.80

2.30 3.90 3.50 3.75 1.75 3.90 1.50 2.90 1.60 2.25 5.40 6.50 2.30 6.75 4.90

SEE

3.20 1.25 1.50 1.95 2.90 3.90 3.90 3.80 1.20

3.80 1.95 1.95 3.95

2.50 2.50 2.90

4.90 2.25 4.90 4.90 6.90 6.80 5.50

3.25

91 914 748A 749A 114 X61C12 13 82-2800 EL12 D820	.25 .10 .35 .35 .27 .72 .95 \$2.50 \$1.10 \$1.50	IN755A IN759A IN5626 MB4 PA 40 SC151 0 OA47 OA90 2530 2530R	.35 .35 .65 1.80 4.90 2.50 .45 .25 .95 .95 others
C00 C02 C08 C10 C14 C20 C32 C42 C42 C48 C73 C86 C89 C90 C154 C160 C162 C774 C901	.45 .65 1.10 .50 .65 2.25 .50 .65 2.95 4.95 1.90 1.60 1.95 4.75 2.95 3.50	CD4006 CD4007 CD4007 CD4008 CD4009 CD4010 CD4011 CD4013 CD4014 CD4016 CD4017 CD4019 CD4020 CD4026 CD	1.90 45 1.90 1.25 1.20 45 1.25 1.90 .75 1.90 2.10 2.10 P.O.A. 1.60 2.10 1.90 P.D.A.
C95 C97 04001 04002	1.75 1.75 .39 .39	CD4053 CD4511 CD4520	P.O.A. 2.75 2.10 others

	MOS -	_ 4000	
HEF4001	.45	HEF4066	1.20
HEF4002	.45	HEF4067	7.50
HEF4006	1.90	HEF4068	.45
HEF4007	.45	HEF4069	.50
HEF4008	1.90	HEF4070	.45
HEF4011	.45	HEF4071	.45
HEF4012	.45	HEF4072	.45
HEF4013	.75	HEF4073	.45
HEF4014	1,90	HEF4075	.45
HEF4015	1.90	HEF4078	.45
HEF4016	.75	HEF4081	.45
HEF4017	1.90	HEF4082	.45
HEF4018	1.90	HEF4085	.45 1.35
HEF4019	1.10	HEF4086	1.35
HEF4020	2.10	HEF4093	1.50
HEF4021	1.90	HEF4104	2.90
HEF4022	1.80	HEF4510	2.65
HEF4023	.45	HEF4511	2.75
HEF4024	1.45	HEF4514	5.40
HEF4025	.45	HEF4515	5.40
HEF4027	.88	HEF4516	2.60
HEF4028	1.50	HEF4518	2.35
HEF4029	2.20	HEF4519	1.10
HEF4030	.80	HEF4520	2.10
HEF4031	3.90	HEF4528	1.50
HEF4035	1.95	HEF4539	1.65
HEF4040	2.10	HEF4555	1.50
HEF4041	2.10	HEF4556	1.50
HEF4042	1.60	HEF4724	3.20
HEF4043	1.90	HEF40097	1.50
HEF4044	1.90	HEF40098	1.50
HEF4046	2.60	HEF40174	2.40
HEF4047	1.60	HEF40175	2.40
		11670173	2.40

Most data sheets, technical info 30c photocopy or do it yourself on our cein-op machine 10c.

bankcard welcome hen

RESISTORS, POTS

1/2W	E12 Series	3c.
5W	E12 Series	45c.
S/G	LIN, Log	59c.
D/G	LIN, Log	1.25c.
Trim	pots Cermet	.40

DIL SOCKETS

8 PIN	.38	24 PIN	.78
14 PIN	.39	40 PIN	1.25
16 PIN	.45		

TRANSISTORS

AC126 1	.50	TIP3055	1,70
AD149 2		TT800 use 2N4	1032
AD161/162PR 4		TT801 2N706A 2N918	95
AU101/102PM 4	.30	20170CA	06
AS322 BC107METAL	.18	2147 UOM	4.00
BC107METAL	.25	2N918	1.00
BC108METAL	.25	2N2646 UJT	2.25
BC109METAL	.25	2N2905	.95
8C177/157MET	.30	2N2905 2N3053	3.80
8C178/158MET	.30	2012054	1.70
DC170/150MET	20	2N3055	.95
BC212	50	2N3055 2N3564 2N3565 2N3566	.55
80327	55	2N3565	45
DCG47	.55	2N3566	65
DCC40	.00	200000	76
BU048	.00	2N3568 2N3569	.75
BC549	.55	ZN3309	.45
BC327 BC547 BC548 BC549 BC559 BC639	.39	2N3638	.43
8C639	.95	2N3638A	.50
BC640	.95	2N3642	.45
BD131 use BD2	37	2N3643	.45
BD132 usa BD2	38	2N3694	.45
8D139	95	2N4032	.95
8D139 8D140 8D237 1 8D238 1 8D173 1	95	2N3638A 2N3642 2N3643 2N3694 2N4032 2N4249 2N4250 2N4356 2N4356	.45
BD237 1	50	2N4250	.55
BD237	60	2N4355	55
BD173	25	2N4356	.55
BF180/200	120	2N4360P-FET	
DE 100/200	.85	2N5245N-FET	
BF194 BF450 BSX19	.75	2N 5457 use	UPE103
00400		2N 5458 use	
B5X19	.75		MPF105
MFE131 (Metal) 1	.95	2N 5485 use	
MPF102	.00		
MPF103	.85	2N5590 use N	
MPF102 MPF103 MPF104 MPF105	.10	2N6027 UJT	1.25
MPF105	.85	40409	3.85
MPF106 1	.15	40410	3.33
MPF121/131 1	.50	40409 40410 40637A 40673	2.85
MJ2955 2	.40	40673	1.65
	.90	40841	1.50
	.00	7805	2.50
	.00	7812 7815	2.50
	30	7815	2.50
	,,,,		

CERAMICS

UP to 82 pf 11c. 100 pf to 0.47 μf 12c. .1 uf 12c. .22 uf 20c. .47 uf 35c.

DON'T FORGET - SUFFI-CIENT PIP AT LEAST 50c BALANCE REFUNDED

CHEAP BARGAIN COMPONENTS CAN FINISH UP VERY EXPENSIVE

First quality components and equipment from: AWA, Amidon, Elcoma, I.T.T., Motorola, National, RCA, Solid State, Signetics, Texas and others. Prices subject to change without notice. All offers genuine. Stocks subject to continued availability. All goods new to manufacturers specs, and guarantee. No rubbish, untested or unmarked devices. E.& O.E. NEWEST DEALER...

WESTERN SUBURBS NEWEST DEALER...

DOLLAR - BUT WELCOME FRIENDS. FIND OUT FOR YOURSELF

Official orders accepted for trade sales.

BOXES — CASES

METAL	
108 x 108 x 50	\$2.50
216 x 108 x 50 PLASTIC	\$3.75
PCI 135 x 130 x 70	\$3.95
DIECAST	
95 x 120 x 55	\$6.45
DELUXE	
160 x 165 x 70	\$5.90
(ALLOW \$1 P/P PER BOX)	

LEDS AND DISPLAYS

SL5023	RED	.28
SL5253	GREEN	.80
SL5353	AMBER	1.30
NSN71 R/L	C/Anode	2.95
NSN74 R/L	C/Cathode	2.95
FND357		3.50

ELECTROS — AXIAL

.47/63V	.22	220/35V	.75
1/63V	.22	220/63V	.85
2.2/63V	.22	330/16V	.55
3.3/63V	.26	330/25 V	.80
4.7/63	.26	330/63 V	.85
10/25V	.25	470/16V	.65
10/63V	.28	470/25V	.85
25/25V	.28	470/35V	.90
22/63V	35	470/63V	.95
33/16V	.26	10 00 /16V	.75
33/25V	.28	1000/25Y	.95
47/16V	.26	1000/35√	1.20
47/25V	.30	1000/63V	1.80
47/63V	.45	2500/16V	.98
47/350	1.10	2500/25V	1.40
100/16V	.23	2500/35V	1.65
100/25V	.33	2500/50V	1.98
100/63V	.55	4700/35V	2.50
100/350	1.50	1000/63UR	2.35
220/16V	.45	2500/63UR	2.80
220/25V	.70	10000/40UR	6,00

TEST GEAR Leader quality test gear.

Dip meter	\$77
Ant. Z meter	\$77
Sig. gen	
Audio gen	\$117.30
Sanwa LI60 D	\$33.30

SPECIAL CHIPS

2 2	
OTHERS	

INANGPUNME	
A&R 2155A	6.95
FERG PL12/5VA	
FERG PL1.5-18/20VA	
FERG PF265	
FERG PF3993	.11.50
FERG PL30/5VA	6.90
PLUS MORE ASK FOR	
LISTING	

C.O.D. Welcome.

PUBLICATIONS

Philips 1976 Catalog	\$2.	50
Simple Projects	52.	00
Top Projects		
Audio Projects	\$2	00
Electronics Its Easy		
Vol I	\$3.	00
Vol 11	\$3.	00
NATIONAL		
Linear IC	\$5.	90
Special Function	\$5.	90
MOS IC	\$5.	90
Interface IC	\$5.	90
Linear Applies	\$5.	90
Transducers	\$4.	75
Transistors	\$4.	75
CMOS IC	\$5.	90
Voltage Regulator	\$5.	90
Digital IC		
TEXAS		
Low Power Schotiky	\$1.:	20
T.T.L. MS1	\$1.	20
Linear and Interface		
Orto Electronics Data		
TTL Data Book	\$9.	30
Supplement TTL Data		
Transistor and Diode	\$4.	3 0
INSTANT COMPONENT SERVICE		
Stock Catalogue	\$2.	U
SIGNETIC 1976 Data Manual/Notes	611.6	26
Microprocessor Intro		
more oprocessor altro	31.3	10

BREADBOARDS

Min IC	\$6.75	SK10	\$29.90
SK 50	\$18.95	Ministrip	\$1.90
SK 50	\$18.95	Ministrip	\$1.90

TRIO

10 MHz dual trace CS1562	\$436.00
15 MHz dual trace CS1560A	\$483.00
30 MHz dual trace CS1570	\$747.00
5 MHz 75 mm CO1303D	
SG402 RF SIG GEN	\$82.00
AG202A CR OSC	\$95.00
VT 108 volt-ohm meter	\$92.00
DL 703 digital multimeter	\$154.00
AG203 CR OSC	\$162.00
Plus more ask for TRIO catalogu	ie.
Plus 15 percent sales tax.	
Ask about our finance from 10 p	ercent
Deposit to approved customers for	or sales over
\$300.	

VALVES

WE STOCK VALVES AT COMPETITIVE PRICES.

PC BOARD

100 x	75 SS	75
150 x	100 SS	.1.20
200 x	75 SS	.1.20
150 x	150 SS	.1.60
200 x	150 SS	.2.20
	100 DS	
	300 DS	
		.0.00

VEROBOARD

75 x 120	.1.50
150 x 120	.2.25
455 x 120	.5.90
455 x 180	7 50

Cut out or photocopy

MAIL ORDER

P.O. BOX 33, PENDLE HILL, NSW 2145

N	ame
A	ddress
1	
2	
3	
4	
5	
6	
7	
10	
11	
12	
14	
15	
	TOTAL
	LESS DISCOUNT

NET ____ POST/PACK _____ TOTAL \$ ____

CHEQUE/BANKCARD **BANKCARD — MAIL ORDER**

If you wish, the full amount may be debited to your Bankcard Account. Your signature below is authority for us to issue a Bankcard sales voucher for the amount of the purchase (incl P/P) and an acknowledgement that the sales voucher, if endorsed MAIL ORDER may be treated as having been duly signed by you.

Bankcard No. 496	
Expiry Date//	
Cardholder signature	
Date	

Your Cardholder copy of the Bankcard Sales Voucher will be included with the goods despatched.

ELECTRONIC ENTHUSIASTS EMPORIUM

Shops 2 & 3, Post Office Arcade, 7-10 Joyce St, Pendle Hill. Mail: P.O. Box 33, Pendle Hill, 2145 (don't forget P/P) 636-6222. Mon, Tues, Weds 8.30-5.30, Thurs 8.30-7.30, Fri 8.30-6.00, Sat 8.00-12.30. Plenty of parking at rear.

DISTRIBUTORS

for the Electronic Industry

J. A. SEVERN

ELECTRONIC ENTHUSIASTS EMPORIUM



RADIO DESPATCH SERVICE

BRYAN CATT INDUSTRIES

NORTH: J. A. Severn, P.O. Box 47, Epping, 2121; 869-1058
SOUTH: Bryan Catt Ind., 105 Miranda Road South, Miranda (near Motor Registry).
524-4425. Telex AA27266

Radio Despatch Service, 869 George Street, Sydney. 211-0191 Electronic Enthusiasts Emporium, Post Office Arcade, Joyce Street, Pendle WEST:

Hill. 636-6222

The largest off-the shelf range of quality brand-name electronic components.

Check these prices and you'll find we not only stock quality

LM3900										. 95c
LM380.										\$1.35
LM317K										\$3.50
MA1002-	B								\$	10.50
74CO5 .										. 29c
74CO2 .										. 29c
PKF40 .										\$4.50
IN914 .										06c
LM309K										\$2.20
LM567N										\$1.65
Lotring 2	25	٧	va	tt	5	01	d	er	in	g
Irons										\$9.85

These prices supersede those in our individual advertisements elsewhere in this magazine.

ASK FOR Free 200-page I.C.S. STOCK CATALOGUE with every purchase over \$20.00

Trade enquiries only to:

Instant Component Service

16 Gertrude St., Arncliffe. NSW. 2205. Ph (02) 597-1444 Adelaide 267-2393 • Melbourne 95-9566 • Sydney 597-1444

TEMPERATURE ALARM

project electronics

This simple project uses a 555 and a few other components to sound an alarm when a preset temperature is sensed.

THIS IS A SIMPLE BUT VERY versatile temperature monitor which can be used in three different ways:

- 1. To warn if temperature exceeds a preset level.
- 2. To warn if temperature falls below a preset level.
- 3. To control temperature.

The unit may be used to monitor temperature in fish tanks, laboratory ovens and/or water baths, incubators, cooking vessels, etc.


The temperature at which an alarm is given is adjustable over a range predetermined by the combined values of the components RV1 and R1. RV1 is a potentiometer which is used to adjust the final 'set point' (the temperature at which the alarm is given).

Actual temperature sensing is done by a device called a 'thermistor'. This is basically a resistor in which the resistance value varies with changes in temperature. Thermistors are obtainable in innumerable shapes, sizes and temperature ranges.

The unit may be built so that a small loudspeaker provides an audible warning when the set limit is reached (Fig. 1) or alternatively a relay may be connected which in turn switches the controlled heating load's electrical element on and off — thus producing a simple temperature control system (Fig. 2).

Either unit may be constructed so that the warning (or relay action) takes place as temperature exceeds the set limit — or so that the warning (or relay action) takes place as temperature falls below the preset level.

All that is required to convert either unit from one mode of operation to the other is simply to change over the position in the circuit of the thermistor and



the combination RV1 and R1.

Figure 1 shows the unit with loudspeaker set upto warn if the temperature exceeds the limit preset by RV1. Figure 2 shows the circuit converted for relay output operation, set up so that the relay coil is energized when the temperature falls below the preset limit. Thus if an associated heating element is connected via the relay contacts the element will be energized when temperature drops, and will be switched off when the preset temperature is reached.

Project 066

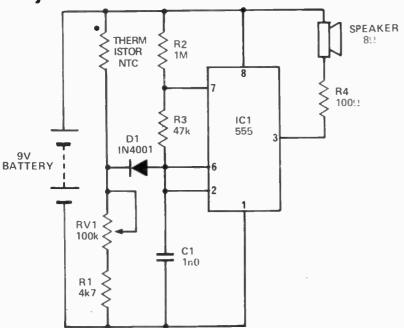


Fig. 1. Basic circuit provides audible warning if temperature exceeds set point adjusted by RV1. See text if opposite operation is required.

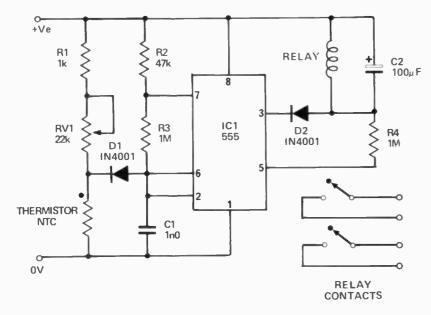


Fig. 2. Unit set up for relay operation. Relay coil is energized when temperature falls below set point.

		P	ART	'S LIS	TETI	066	
Over-	alarm				C1	Capacitor	1n0 polyeste
R1 R2	Resistor	4k7	1/2 W	5%	D1	Diode	1N4001
R3 R4		47 k 100 M	***	"	IC1	555 Timer	
RV1	Potentiometer	100 k	Trim	type	Spea	ker 8 Ω	
	nistor 47 k (25 ^c e 2322 642 114		ps		or V	oard ETI 066 eroboard 3.3 pattery	x 1.1"

HOW IT WORKS ETI 066

Temperature is sensed via a thermistor. This is a resistor which varies its resistance as temperature changes. The one chosen for this application is a NTC (negative temperature coefficient) type in which resistance falls as temperature rises. The resistance at 25 °C is about 47 k falling to about 3 k at 100 °C. This thermistor forms a voltage divider with RV1 and R1.

The familiar 555 IC is the basis of the unit. The IC will oscillate if pins 2 and 6 are allowed to exceed approximately 2/3rds of the supply voltage, however the voltage divider along with diode D1 can prevent this and while it does so the alarm will be off.

As temperature increases thermistor resistance falls and the voltage begins to rise at the junction of D1, the thermistor and R1. When the voltage reaches $2/3 \, V_s - 0.6 \, V$ the 555 begins to oscillate and causes the loudspeaker to sound (at about 1.2 kHz). If an 8 ohm speaker is available then R4 must be included. However if an 80 ohm speaker is available then R4 may be left out — the sound will then be much louder.

Figure 1 shows the unit set up to sound an alarm as temperature exceeds the set point. If an alarm is required as temperature falls below the set point then the position of the thermistor, and the combination of RV1 and R1 should be reversed — i.e., so that the thermistor is connected to the negative supply rail.

The circuit may be arranged so that a relay is actuated rather than an alarm. Figure 2 shows how this is done. Here diode D2 and capacitor C2 rectify the output of the 555 IC. Resistor R4 is added to ensure that there is some overlap between pull-in and drop-out set points. The lower the value of R4 the greater the difference there will be between these two points (this effect is known technically as 'hysterisis').

Figure 2 is set up so that the relay coil is energized when temperature falls below the set point. As with Figure 1 opposite action may be obtained by reversing the position of the thermistor and the combination of RV1 and R1.

Building the unit

Constructional method is not at all critical — we show the unit made up on Veroboard and also on a printed circuit board for those who wish to use this simpler and more elegant method.

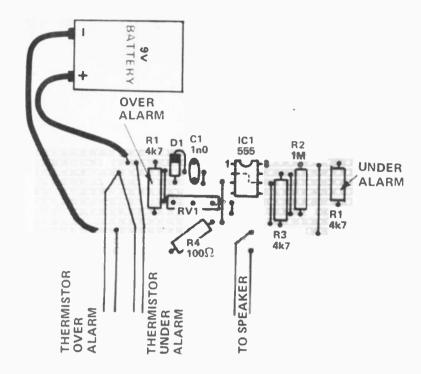
The thermistor should be mounted in the end of a short length of thinwalled glass tube and sealed with epoxy resin. Thermistors can actually be bought commercially already mounted in this way — but they're expensive.


There are two reasons for sealing the thermistor in the manner described above. Firstly, if the thermistor is not sealed electrolytic action will very quickly dissolve the thermistor leads — our's lasted just one day! Secondly, if the thermistor is used to monitor the temperature of an open element such as a heating jug there is a very real danger of the thermistor or its leads contacting mains voltage. If the thermistor is used solely for monitoring air temperatures then no sealing is of course required.

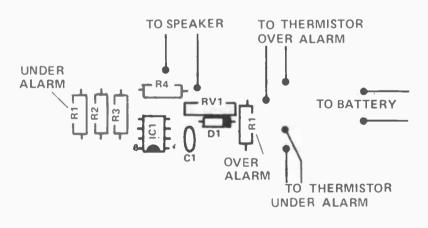
As outlined above, the combined values of R1 and RV1 determine the temperature at which the unit triggers. Table 1 shows roughly what the combined resistance should be for various triggering temperatures. Thus for the unit to operate at high temperatures the 100 k potentiometer and the 4k7 resistor specified will enable the set point to be adjusted from about 20 °C to about 82 °C.

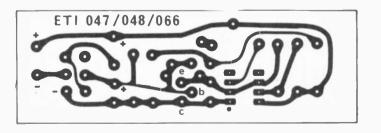
If finer control is required then the 100 k potentiometer could be replaced by a 25 k potentiometer and R1 increased from 4k7 to 75 k.

TABLE 1 ETI 066 APPROXIMATE VALVES OF R1 + RV1 FOR DIFFERENT TEMPERATURES **UNDER ALARM** TEMP. **OVER ALARM** AND RELAY oC OUTPUT 25 75 k 22 k 15 k 35 50 k 30 k 10 k 45 18 k 7k5 55 65 10 k 5k2 3k8 75 6k5 85 4 k 2k7 2k5 2 k 95









SGLES 250 MROPROCESSOR

Designer's Choice



2650 BM1000 DESIGNER'S MANUAL

HARDWARE ASSEMBLER AND SIMULATOR DESCRIPTION PLUS APPLICATION NOTES AND REGULAR UPDATE SERVICE.



2650 SUPPORT

HARDWARE: LOGIC (TTL, HNIL, CMOS) — MEMORIES — FPLA — INTERFACE — ANALOG PERIPHERALS: PHILIPS THUMBWHEEL SWITCHES — CONNECTORS — MOSAIC PRINTERS — MOTORS SOFTWARE: FORTRAN IV ASSEMBLER AND SIMULATOR 16-bit & 32-bit TAPES.

ENGINEERING AND APPLICATION SERVICE



Electronic Components and Materials

WOULD YOU SPEND AN HOUR A DAY TO EARN MORE MONEY?

 ∆ better job. A bigger pay packet. And the satisfaction of doing your job well. A big reward for only an hour a day. Because if you spend that hour studying with an ICS program, you will be making a big step towards achieving your ambitions.

Learning with ICS is simple, satisfying and rewarding.

The ICS method of teaching, and the knowledge and skill you rapidly acquire, will give you greater confidence in your work, and your ability to progress.

Keep your present job while you learn.

You don't lose a day's pay while you learn. And because you decide when you study, and where you study, you

Accountancey
Inst. Chartered Secretaries
& Administrators
—
A C.1.S Degree
Commercial Education
Society of Australia —
Diploma in Accounting
Modern Bookkeeping
Bookkeeping

Art Commercial Art Recreational Art Water Colour and Oil

Institute of Automotive Machinical Engineers -General Criftiman & Ausociate Member Queensland "A" Grade Motor Mechinic Queensland "B" Grade Motor Machinic Victorian Automobile Victorian Automobile Victorian Automobile Chamber of Commerce — Senior Motor Mechanic or "A" Grade Certificate Basic Motor Engineering Automater Transmission Spacials

Automobile Engine Tune-Uş Automobile Electrician Driver's Maintenance Panel Beating and Spray Painting High Speed Diesel Engines

Carpentry and Joinery Builders Draftsmen and Plan Drawing Basac Building

Modern Max

of Aust — Diploma in Management Industrial Management Works Management Office Management Personnel Management Small Business Owners Modern Marketing Management Modern Supervision Stores Supervision Purchasing and Supply

Inst. of Business Administration — Associate Degree Commercial Education Soc.

Computer Programming Complete Programming Data Processing Electronics Computer Servicing Specialist General Computer Programming

Sales and Marketing Institute of Sales and Marketing Associate Membership Modern Marketing

As media Profession
Writing
Professional Writing
Short Story Writing
Freelance Journalism
Script Writing
Copy Writing
Technical Writing Management Company Representative Copy Writing Advertising Layout and

Gregg: Buildin Building Gregg Speed Building Pitman's Shorthand

Colour TV Service Technician TV Service Technician Television Principles Television Engineering Television Servicing

don't lose valuable time travelling to and from classrooms, and you can't miss any of the tuition program.

Thousands have done it you can too!

Since it started, ICS has helped nearly nine million people in their study needs. Check through the list of programs on this page. Find the career that suits what you want for your future.

International Correspondence Schools 400 Pacific Hwy Crows Nest NSW 2065 Tel: 43-2121 18-20 Collins St. Melbourne 3000 Tel: 63-7327 New Zealand. 182 Wakefield St. Wellington

ng inical Drawing and Mechanical Drawing and Tool Design Electrical and Electronic Drafting varung tructural and Architectural

Drafting
Drafting for Air Conditioning
Builders Draftimen and Plan

Prawing
Electronics
Electronics Technician
Communications
Broadcasting Specialist
Industrial Electronics
Specialist
Electronics Computer
Servicing Specialist Electronics Computer Servicing Specialist Audio, Risko, Hi-Fi, Sound Systems Specialist Batac Electronics Electronic Instrumentation and Control Systems Electronic Technology Electronic Maintenance Radio and Electronic Telemetric

Technology Works Management Hydraulic and Pneum Proper

Boler Inspector Boler Attendant

Civil and Structs Engineering Ingineering
of Engineering
surveying and Map structural and Con-

Ricctrical Engineering Electrical Engineering Electric Motor Repair and


Hotel/Motel Management Hotel/Motel Mar Hotel/Moret Management Club Management Financial Management for Hotels and Motels Hotel/Motel Owner

Air Conditioning and lefrigeration leating, Ventilation, Air onditioning, Refrigerati

This list is correct at the time

coupon today and you will receive a career guidance kit. without cost or obligation, that will tell you how the **ÍCS** study

method works. and what the particular course teaches you.



International Correspondence Schools 400 Pacific Hwy. Crows Nest NSW 2065. Tel: 4. 18-20 Collins St. Melbourne 3000. Tel: 63-7327 New Zealand: 182 Wakefield St. Wellington.


Please provide me with Career information on

NAME			
ADDRESS			

POSTCODE

OCCUPATION AGE

This is Bang & Olufsen's new Beomaster 1900. Its beauty is not only skin deep.



It contains the most sophisticated control system available.

Nothing to flick, click, twist or tugjust a finger-tip touch activates any major function.

Beomaster 1900-the beginning of a new chapter in the history of

sound reproduction.

New high fidelity amplifiers are coming on the scene all the time. But this one will probably make all the really big Hi-Fi manufacturers wonder why it was Bang & Olufsen of Denmark and not themselves who came up with these remarkable ideas.

1. Newly developed electronic controls

The "Sensi-touch" electronic controls provide completely silent operation of volume and mode selectionsno thuds, bumps or crackles as you switch from one to the other. Electronic control of primary functions guarantees there's no wear and tear whatsoever-provides greater reliability than traditional mechanical control systems-which, of course, rely on moving parts.

The principle behind the Bang & Olufsen system is that the finger acts as part of a condenser-the moment your finger touches the panel, the circuit is completed and the selected function activated. Only a light touch without force or movement

is sufficient.

2. Totally electronic volume control = perfect volume regulation

The technology inside Beomaster 1900 is just as untraditional as the exterior. For instance, if a volume control needing only a light finger touch is required, a motor driven potentiometer or an electronic device can be used-B & O chose the latter.

This system—the most reliable in existence-is based on four photo resistors (called light dependent resistors-or LDRs) located around a light source controlling the adjustment of both channels. When you touch "volume up" the light given off is reduced and resistance (volume)

increases-the opposite occurs when you "touch" the sound down.

A binary counting circuit triggers off to "count" as long as your finger is touching the panel. This ensures a smooth, precise regulation of volume.

Such simple operation requires less fiddling and adjustment-thus adding hours of extra listening pleasure.

3. FM reception-crystal clarity and less need for adjustments

The phase-lock loop stereo decoder (a new integrated circuit) replaces all the usual circuits and capacitors found in other receivers. It gives long term accuracy in stereo FM reception—less requirement for servicing-less need for adjustments. B & O's special muting circuit makes sure there's no tuning noise between stations. Four FM stations can be pre- like this makes sure the Beomaster set so their selection is then entirely electronic, and they are kept constantly in tune by the AFC control.

4. Beneath the sturdy aluminium lid, all secondary functions are easy to find!

• Apart from the pre-set FM stations, others can be selected with the manual tuning "spinner".

• A "loudness" function emphasizes the frequency ranges you would normally miss when playing at a

low volume.

• Treble, Bass and Balance are adjusted by means of large sliding potentiometers-any adjustments are instantly indicated on the lightpanel so that you always know what's happening.

Even in this area of secondary function there's no "flick, click, twist or tug"-just gentle slide, roll or spin movements

make all adjustments with absolute precision.

5. "Pre-set" volume adjustmentanother unique feature

This device, which can be preset to "High, Medium or Low", makes sure the initial volume level will be the same whenever you turn the set on, no matter what the volume was the last time you turned it off. No other stereo amplifier offers practical convenience like this!

6. A computer test-bed "monitors" Beomaster 1900 for 48 hours

Every function of Beomaster 1900 has been calibrated and adjusted on a computer test-bed.

The computer successively measures 178 functions. When this is completed, the 1900 enters a testing station where power load is alternated between full output and zero for 48 hours. Sophisticated testing 1900 is always ready to give the performance you would expect from such advanced technology.

There are three kinds of people who will buy Beomaster 1900

Some will buy the Beomaster 1900 because it has the most sophisticated electronic control system availableso simple to operate and yet more reliable than "mechanical" amplifiers.

Others, however, will be impressed by its performance. The new FM tuning section with excellent receiving capacity combined with a powerful amplifier (2 x 30 watts RMS and less than 0.07% distortion at

full power) provides the very best in sound quality.

The third type of B & O buyer will want a Beomaster 1900 as part of a completely matched audio system. Illustrated below is Beogram turntable at \$255; Beovox S45 loudspeakers at \$398 a pair and Beomaster 1900 at \$570. Beomaster 1900 a touch above the rest.

BANG & OLUFSEN OF DENMARK

Victoria Danish Hi Fi (Aust.) Pty. Ltd., Shop 9. Southern Cross Hotel, Melbourne. Tel. 638930.

Danish Hi Fi (Aust.) Pty. Ltd., 698 Burke Road, Camberwell. Tel. 824839. Turner Audio, 35 Peel Street, Ballarat.

Tel. 322042

S.A. Ernsmiths, 50 King William Street, Adelaide. Tel. 516351

N.S.W. Convoy Sound, 4 Dowling Street, Woolloomooloo. Tel. 357 2444.

Convoy Sound, 387 George Street, Sydney.


Tel. 29 1364. Qld. Brisbane Agencies, 72 Wickham Street, Fortitude Valley. Tel. 221 9944. W.A. Danish Hi Fi (Aust.) Pty. Ltd., 308 Walcott Street, Mount Lawley.

Tel. 710100.




Each B & W speaker comes with its own written proof of superb performance:


B&W's reputation is based on producing clean natural sound without distortion, even at low volume. Each B&W speaker is tested in an Anechoic Chamber and issued with its own individual pen graph. You know exactly the performance of the speaker you are buying




B&W DM6 Monitor
A brand new design. A high
powered dynamic loudspeaker with low colouration
and very high transient
performance.



B&W DM2A Monitor
A more conventional design, utilising B&W research into acoustic line rear loading..
Brilliant clarity and lack of distortion.



B&W DM4 Monitor
A speaker with large B&W
Monitor characteristics; its
performance surpasses
speakers of much greater size.



B&W DM5
A speaker for small living areas. It has above average performance at moderate cost.

Hear B & W Speakers at:

ALLANS MUSIC (AUST) LTD., 276 Collins Street, Melbourne, Vic. 3000. (03) 63-0451; ENCEL ELECTRONICS PTY' LTD. 431 Bridge Road, Richmond, Vic. 3121. (03) 42-3761; INSTROL HI-FI (VIC) PTY. LTD. 375 Lonsdale Street, Melbourne Vic. 3000. (03) 67-5831; SOUTHERN SOUND, 337 La Trobe Street, Melbourne Vic. 3000. (03) 67-7869; SOUTHERN SOUND 963 Nepean Highway, Moorabbin, Vic. 3189. (03) 97-7245; TIVOLI HI-FI, 91 Cotham Road, Kew, Vic. 3101, (03) 80-4956; E & B WHOLESALE, 172 Moorabool Street, Geelong, Vic. 3220. (052) 9-6616. THE GRAMOPHONE SHOP, Shop 151, Westfield Shopping Town, Parramatta, N.S.W. 2150. (02) 633-2846; INSTROL HI-FI PTY. LTD. 91a York Street, Sydney, N.S.W. 2000. (02) 29-4258; MILVERSON PTY. LTD. Warringah Mall, Brookvale, N.S.W. 2100. (02) 938-2205; MILVERSON PTY. LTD. 793 Pacific Highway, Chatswood, N.S.W. 2007. (02) 412-2122; RIVERINA HI-FI, 549 Pittwater Road, Brookvale, N.S.W. 2100. (02) 938-2663/4; UNITED RADIO DISTRIBUTORS PTY. LTD., 32 Angel Arcade, Sydney, N.S.W. 2000. (02) 232-3718; WESTS (BURWOOD) PTY. LTD. 170 Burwood Road, Burwood, N.S.W. 2100. (02) 232-3718; WESTS (BURWOOD) PTY. LTD. 170 Burwood Road, Burwood, N.S.W. 2104. (02) 747-4444; PITMAN'S RADIO & T.V., 38 Baylis Street, Wagga, N.S.W. 2650. (069) 25-2155; JOHN GIPPS SOUND 12 Douglas Street, Milton, Qld. 4064. (07) 36-0080; PREMIER SOUND, Elphinstone Street, Rockhampton Nth, Qld. 4701. (079) 28-2701. BEL CANTO, 138 Liverpool Street, Hobart. Tas. 7000. (002) 34-2008. AUDIO DISTRIBUTORS, 10 Glyde Street, Mosman Park, W.A. 6012. (092) 31-5455. PACIFIC STEREO, Style Arcade, Manuka, A.C.T. 2603. (062) 95-0695; DURATONE, Altree Court, Phillip, A.C.T. 2606. (062) 82-1388. SOUND SPECTRUM, 33 Regents Arcade, Adelaide, S.A. 5000. DECIBEL, 345 North East Road, Hillcrest, S.A. 5086. (08) 61-1865; ERN SMITH HI-FI, 50 King William Street, Adelaide, S.A. 5000. (08) 51-6351; ALLANS MUSIC (AUST) PTY. LTD., 58 Gawler Place, Adelaide, S.A. 5000. (08) 223-5533.





Sole Australian Agents
Convoy Invernational Pty. Ltd.
4 Dowling Street, Woolloomooloo, 2011
Sydney, N.S.W. Tel: (02) 357-2444
387 George Street, Sydney, NSW.
Tel: (02) 29-1364



CONTENTS

Comment p 93
Choosing a System p 94
I/O for the MEK p 95
I/O for the SC/MPp 96
Microbiologyp 100
Newsp 101

This is ETI's new section for all computer enthusiasts.

This month Les Bell starts off his article on the internal workings of the microprocessor. He looks at the Motorola 6800 but the article is written to give the reader an understanding of the workings of any microprocessor.

We also print the first readers' contributions in this issue: an I/O port for the SC/MP and an additional I/O for the Motorola 6800 evaluation kit.

And we have more advice for those who are about to buy their first micro-processor, although we advise newcomers not to rush into this field until they have looked at the requirements for terminals, etc.

THE BIG NEWS THIS MONTH IS the keyboard project on page 55 of this issue. The encoder board will give all 128 possible seven-bit codes from any keyboard with 48 keys or more. A useful feature on the ETI 631 keyboard is an 'upper case only' switch which automatically selects the upper-case for alpha characters but doesn't affect other characters.

The ETI 630 was originally conceived as a simple device for testing the keyboard, for those of you who don't have an output device. It is a handy little project for all aspects of computer experimenting and it can be used as the basis for a simple terminal.

Next month the series of terminal projects will continue with the first VDU boards. We hope to finish the whole terminal in the February issue — having published five VDU boards and the UART board. The VDU boards are (1) Video board, this will generate the sync pulses and will be used in future ETI video projects, (2) Memory board, this will be a basic design for a 2Kx8 memory card but in the VDU we will

use only 1K, (3) Character Generator board, this will be connected between the memory board and the video board, (4) VDU Control board, this will load characters into the correct place in memory, and take them out for display at the right time, (5) Power Supply board, this will power the VDU and the keyboard.

?????????

In Print-Out this month we have the first hobbyists' contributions: dealing with I/O for the MEK and the SC/MP. This section is *your* section and we will pay for contributions (around \$20 each). We have not picked a name for this section yet—it is your section so how about you picking the name? Bear in mind that we are not limiting the section to hardware contributions—any useful information from general advice through to software will be acceptable.

The Rockwell PPS 8

In our October issue we mentioned the Rockwell PPS 8 but there was a mistake

in the quoted specification: the Rockwell processor can directly address 16K bytes of RAM plus 16K bytes of ROM. The Rockwell device has a 16-bit address bus but using 'bank switching' 32K RAM words plus 32K ROM words can be addressed without the need for any external decode logic. The Rockwell chips are available from the Collins Radio Company, PO Box 200, Lilyvale, Victoria, 3140.

The Club Scene

There have been problems in getting the Australian Microcomputer Club organised. Most of the people who are writing in have little experience in the hobby and we are now looking for people who can organise initial meetings in the state capitals. By the time this issue gets into the newsagents the first NSW meeting will have been held and the results of that meeting will be reported in Print-Out next month. In the near future enthusiasts in other states should be hearing about initial meetings planned for them.

ADVERTISERS for details of rates phone Bob Taylor on 33 4282 CONTRIBUTORS—
contact Kevin Barnes
c/o ETI, Modern Magazines,
15 Boundary St, Rushcutters Bay
NSW 2011.

CHOOSING A SYSTEM

The word 'system' has been used in place of computer a lot lately, and has probably resulted in confusion for some readers. This is unfortunate because the concept is very important to anyone about to buy or build a computer. What then is the significance of 'system'?

Short for 'computer system', a 'system' is what you have when you add one or more peripherals to the basic computer. A cassette recorder and its interface would be one such peripheral. A CRT operator's terminal would be another.

People who buy or build computers should do so with a good idea of how they are going to use them. After all, a computer on its own is limited to only a few rather uninteresting applications perhaps a calculator, a clock, or a set of flashing lights, at its best. But add some extra memory and a general purpose interface board or a cassette recorder interface and the number of possible uses skyrockets. Your computer has now become a system!

Unlike the commercial computer system designer who knows what the end requirements are to be, the hobbyist generally does not have a clear picture of what his system will end up doing. Unless you have a specific requirement to meet (or experience in computing), it makes sense to leave open as many options as you can when you commit yourself to a microprocessor chip (and to the design that implements the computer).

Selection Criteria

The factor that seems to influence computer-buyers the most is cost. Cost has the most effect at two distinct times: once when you decide which microprocessor chip to use, and again when you make a decision about the design of your computer, and how it limits your system (e.g., in the size of the memory).

Which Microprocessor?

Once the cost of the chip was a valid consideration when faced with this decision. It still is important to the commercial user who buys in thousands, but fortunately competition has forced prices to fall dramatically over the last 12 months. The difference in price

now between the most powerful and the least expensive chip is less than twenty dollars. In terms of the cost of the minimal system this is less than 10%, while in terms of improvement in performance this represents almost an order of magnitude change.

So for the computerist who is not too sure what he will end up doing with his computer it is certainly worth considering spending that extra few dollars and going for a high performance processor.

Quite often the low figure on the price tag is an indication of how much a manufacturer has left out. Many of those who have bought evaluation kits have come to realise this and are now having to add to their kits to get them to do the jobs they had in mind.

Evaluation board kits have a place and a purpose in the electronics industry and at the very least they must be called successful. But they are products engineered to a price and so they suffer the consequences.

Effective Cost Saving

One effective cost-saving technique is to use the modular approach. For example, a minimum system might consist of two p.c. boards — a CPU board and a front panel board. To keep the cost low, the CPU board can connect to the front panel board by a cable, and the two boards, plus a power supply, then form a minimum function system.

Later, this system can be expanded by adding a mother board. The CPU and front panel boards can be plugged into this, and there would be room for expansion by the addition of other pc boards (modules). Such additional boards could be a 4K RAM board, an I/O board or a cassette interface board.

Buffering — the Key to system expansion

Most system expansion will require access to the computer's data and

address buses. The microprocessor can, at the most, only handly one TTL load on these buses, so it's worth checking out to see if any signals are buffered on the CPU board. Most add-on boards load the buses by one TTL load and if your system is not adequately buffered you will have to add extra chips to overcome this.

This problem is now being tackled by some of our readers who bought evaluation kits without buffering.

A future article will look at the criterion of "complexity" — another dark area to the hobbyist. There are two types of complexity — one in terms of parts counts, the other in terms of number of instructions. Read PRINT-OUT next month to find out more . . . •

Know what's new in microcomputers? ***CONTROL OF THE PROPERTY OF THE PROPERTY

NEWS ... p101

I/O FOR THE MEK


From B.K., Croydon.

If you need more I/O ports on your Motorola evaluation board or if you would like a no fuss way to try out the ACIA, try this simple modification.

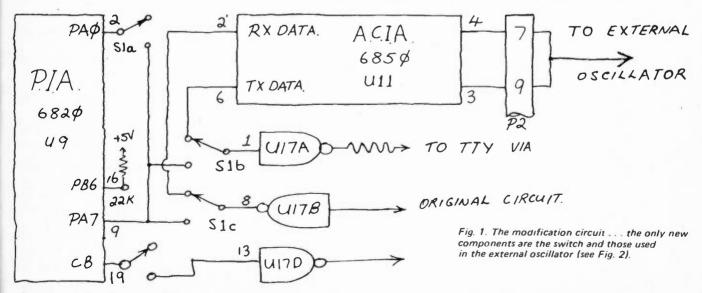
Although the 6800 evaluation board comes with two PIAs it is only possible for your program to use one of them conveniently because four of the ports on the second PIA are used a part of the TTY interface. These four connections interface with the effective use of the remaining 12 ports. One way around this difficulty is to fit a switch that allows the operator to disconnect the PIA from the TTY interface thereby freeing the PIA for use with your program.

Unfortunately between giving control of the computer to your program and disconnecting the TTY interface there is an overlap period when your program has control and the TTY interface is still connected (unless you are quick enough to operate a switch in about 20 microseconds).

This problem can be overcome with a timing loop, but it is a rather tedious approach. Also with the TTY interface



How the double pole switch is mounted on the MEK board.



disconnected, your program can no longer talk to the TTY.

There is a better way

Instead a simple and effective method is to use the switch to disconnect the TTY interface from the PIA and connect it instead to the ACIA. Now the PIA is free for any other use and your program can talk to the TTY via the ACIA. And the overlap can be easily taken care of by your program by waiting for a particular character to be received from the TTY via the ACIA before continuing.

Extra Bits needed

As well as a switch and a couple of lengths of wire, the ACIA will need an external clock signal. I built a suitable oscillator on a small piece of veroboard and connected it to pins 7 and 9 of P2. This uses a 555 timer IC in the circuit shown in Fig. 2. Note that the time constants are chosen for a centre frequency of 1760 Hz, or 16 times the transmission rate (you will need to know this when you go to the ACIA control word). For different transmission rates change the value of the $0.022~\mu F$ capacitor.

Implementation

The modified circuit is shown in Fig. 1. To get the modification going as quickly as possible I mounted the switch on the evaluation module's pc board. This is shown in the photograph. The switch is secured by bending over the solder tags

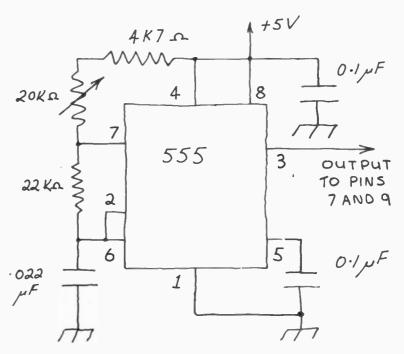


Fig. 2. Circuit diagram of the external oscillator.

and filling in their holes with solder. See photo. Next I cut the pc board tracks going to pins 2, 9 and 19 on the PIA (U9). Then I also cut the tracks going to pins 1, 8 and 13 and ran leads as shown in the circuit, Figure 2.

Then I wired up the oscillator and connected it to pins 7 and 9 on P2. The oscillator was set up by looking at its output on a CRO and setting the frequency to 1760 Hz.

However, if you don't have a CRO it should be possible to have your

program continuously output a single character, say an A, and then you can adjust the oscillator frequency until the TTY displays only the A.

To save switch poles, PB6 was taken to supply via a 22 k resistor. Since it is MOS input the PIA considers it a ground connection and acts accordingly.

If you have any trouble first check where the two resistors, R30 and R31, are going to. If they are going to ground, then go back and check the ACIA's control word.

There are many applications for a computer which require a parallel 8-bit data port. There is no such facility on the SC/MP evaluation board and this text shows how you can modify the board to allow you to interface directly onto the data bus and use the I/O as a memory location. This method was used in preference to serial transfer via the extension register because of the speed advantage.

From B.K., Croydon.

AN I/O PORT FOR part one

First I made a check on memory addresses to see if any were used — it turned out there weren't any free. To keep the evaluation board simple, National have used a design where only the address bits 0 through 9 are decoded while the address bits 10 through 15 are ignored. This means that all the 1024 different states of bits 0 through 9 select RAM or ROM — irrespective of the states of bits 10 through 15.

This presented a problem, and 1

decided to tackle it by first adding logic to the evaluation board to decode the memory addresses. This gives many spare addresses which are not used for the RAM and ROM on the board, and these addresses can be used for our I/O interface.

After checking my components drawer to see what IC's were available I decided to try the circuit shown in Figure 1.

It works like this:

IC1 is one-of-eight decoders that decodes the three address lines AD9, AD10 and AD11 into eight lines, S0 through S7.


Then for each one of these decoded outputs SO S7, the other address bits, AD0 through AD8, can address 512 words. By doing this I have broken memory into eight pages of 512 words each. One page is used for ROM (page SO) and pages S1 and S7 are used to address RAM.

RAM is only 256 words, so why have I used two pages? Well the monitor program, Kitbug, maintains a memory stack in RAM starting at location FFFF hex and consequently it expects to see RAM at that location. Since the evaluation kit has only one RAM and I had a collection of programs already written that require RAM at starting location 0200 hex, I have arranged that my RAM should respond to two sets of addresses. One starts at 0200 hex and the other at FF00 hex.

In actual fact the RAM has four sets of addresses, starting at 0200, 0300, FE00 and FF00 hex. This happens because the decoder makes pages of 512 words and the RAM is only 256 words. If you want to add another RAM and fill the page then use address bit AD8 to enable that RAM. This, however, adds complexity. I have found that this minor amount of memory folding has not (as yet) caused any problems.

Now for the subtle bits

Only when RAM or ROM has a valid



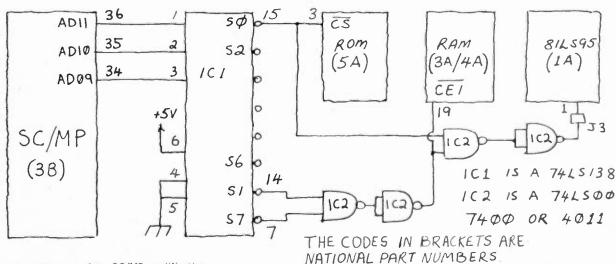
There is provision on the SC/MP board for mounting the extra ICs.

address do we need to feed back their outputs to the SC/MP data bus. I have arranged this by gating a control signal onto pin 1 of the 81LS95. Thus IC2 puts a low on to pin 1 whenever S0, S1 or S7 goes low. So whenever S2 through S6 go low instead, a high is placed from 1 and the 81LS95 goes tri-state. This allows another device to feed data (if it's a read operation, of course) onto the SC/MP's data bus. The enabling of this other device is controlled by one of the decoder outputs, S2 through S6.

Note that the decoder chip is an LS device. This means that it only loads the

address bus by one quarter the value of a normal TTL load. Since the address bus can only drive one TTL load this leaves some spare drive capability. Other decoders could be used. You could, for example, use the 74L42 with its A3 input left low, or you could use a CMOS decoder (but if you do IC2 will also have to be a CMOS to stay within the loading rules).

Next month we will publish the final part of this contribution. This gives a circuit for gating incoming data on to the SC/MP data bus and a latch to store outgoing data.



Creation of the new Calibration Standard filled a need...the acceptance of Stanton's 681 TRIPLE-E is unprecedented!



It was no accident!

The Recording Industry needed a new calibration standard because it had been cutting discs with higher accuracy to achieve greater definition and sound quality.

So, the engineers turned to Stanton for a cartridge of excellence to serve as a primary calibration standard in recording system check-outs.

The result: the new calibration standard, The Stanton 681 TRIPLE-E.

The rest is history!

Major recording studios adopted it . . . as did many of the smaller producers. Radio stations across the world put the 681 TRIPLE-E on all of their turntables, both for on-the-air broadcasting and for disc-to-tape transfer.

And, audiophiles by their purchases have voted it the outstanding stereo cartridge available.

The Stanton 681 TRIPLE-E offers improved tracking at all tre-

quencies. It achieves perfectly flat frequency response beyond 20 kHz. Its ultra miniaturized stylus assembly has substantially less mass than previously, yet it possesses even greater durability than had been previously thought possible to achieve.

Each 681 TRIPLE-E is guaranteed to meet its specifications within exacting limits and each one boasts the most meaningful warranty possible. An individually calibrated test result is packed with each unit.

As Julian D. Hirsch of Hirsch-Houck Labs wrote in Popular Electronics Magazine in April, 1975: "When we used the cartridge to play the best records we had through the best speaker systems at our disposal, the results were spectacular".


Whether your usage involves recording, broadcasting, or home entertainment, your choice should be the choice of the professionals ... the STANTON 681 TRIPLE-E.



Sole Australian Distributors

LEROYA INDUSTRIES部 Head Office, W.A.: 156 Railway Pde., Leederville 6007. Phone 81 2930.

N.S.W. Office: 100 Walker St., North Sydney, 2060, Phone 9224037 VICTORIA Office: 103 Pelham St., Carlton. 3053. Phone 3477620 Available at quality conscious Hi-Fi dealers throughout Australia!



Model Illustrated Rollei P350 Auto Focus

Is the image you project worth \$160°?

You can spend a lot of time, effort and money getting an image onto film. The least you can do for it, is to use a Rollei P350 projector. (Costs about \$160*)

The advantages in using a Rollei projector lies in it's precision engineering, the choice of superb Rollei lenses, illuminated slide editing window, illuminated controls, remote controlled forward and reverse projection, and the open access magazines for easy editing.

If you can afford a little more (up to \$220*), you can have other things — variable automatic slide change, facility for sync pulsing, even automatic focusing. We can't see you doing better for the price.

It gives you a better image

9599 Fire we halle before dot suchwe on

WV.162 A

microbiology

The internal operation of a microprocessor. Les Bell looks at the Motorola 6800.

THE M6800 MPU is a 40 pin DIL integrated circuit which contains roughly ten thousand components. The NMOS technology used permits a very high gate density and generally speaking makes the whole thing possible.

If you part with around \$30 of your cash to buy a 6800 micro you are getting around 3000 logic gates which is pretty cheap, if you ignore the fact that they won't do anything without quite a lot of other hardware, not to mention software (programs). This must be value for money and if by 1980 the price drops to the expected \$5 mark you just won't buy CMOS or TTL for most projects!

Obviously, circuitry on the actual lump of silicon is extremely complex - the only sections the programmer can actually get at are the six registers which are connected to the data and address buses, and via certain pins he can 'get at' some parts of the logic to handle interrupts and data transfers etc. Most of the logic is inaccessible: for example the arithmetic circuitry around the accumulators in 'transparent'; instruct the MPU to add and it will do so, automatically and there is no way that the function can be modified. Fortunately, one would almost never

wish to alter the way in which the MPU operates. It is completely a general purpose' chip and instructions are built into it to handle everything you could reasonably wish.

The six registers mentioned above are the most important part of the MPU. They are:

- 1 Accumulator A (ACCA). One of the two 8-bit working registers of the MPU.
- 2 Accumulator B (ACCB). The other 8-bit working register.
- 3 The Condition Codes Register (CCR) which contains various bits of information about the contents of the accumulators. It is an 8-bit register but only 6-bits are actually used.
- 4 The Program Counter (PC) is a 16-bit register which usually gives the address of the instruction the MPU is currently executing.
- 5 The Stack Pointer (SP) is used in setting up areas of memory for storage of intermediate results and also in handling interrupts. Also 16-bit in length.
- 6 The Index Register (IX) is used in special addressing modes to let the MPU jump around in memory to subroutines etc. Again, this is a 16-bit register.

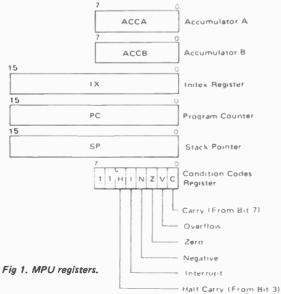
By means of various instructions one can shift data into, and out of the accumulators and memory, alter data, add numbers, and test results of operations. At this point, the CCR becomes of importance. It contains six bits, HINZV & C, as shown in Fig. 1. H is a half-carry bit which is set when a carry is generated from bit 3 of the accumulator and is of special relevance in BCD calculations.

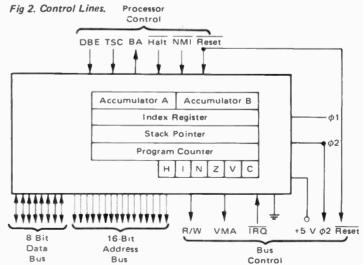
The 1 bit is an Interrupt mask bit, which is set if the MPU is to ignore interrupt requests from other devices.

N is a Negative bit and is set if the result of a calculation is negative. Z similarly, is set when the result is zero. V is set if the result overflows from the register as a result of calculation involving the 2's complement representation of negative numbers. C is a carry bit which is set if the result has greater than 8 bits.

The Stack Pointer and Index Register can be loaded, incremented, decremented, and stored by similar instructions. The Program Counter is altered by other instructions such as JSR (Jump to Subroutine). All of these instructions will be considered in detail when we discuss programming.

Continued next month . . .







FAIRCHILD AND MOTOROLA SWOP MPU

Fairchild have granted Motorola rights to produce the F8 processor and Motorola have allowed Fairchild to produce the 6800. The exchange deal also includes Fairchild's low-power Schottky and two new memories, and Motorola's full range of peripheral chips and memories for the 6800. Although the 8080 is still ahead in numbers it seems that the 6800 is likely to retain second place for quite some time yet.

MICROPROCESSOR FOR THE WIFE

A new sewing machine, the Singer Centurion, uses a custom microprocessor from AMI and Intel ROMs. The machine is self-programmable and can remember over 100 different steps and reuse any one at any time.

COSMAC DRIVES CARS

RCA are developing a system which uses their Cosmac processor to monitor the operating conditions of a car and present the information (including data like fuel consumption and motor rpm) on an alphanumeric dash display. The work is part of a safety vehicle research program.

The system will use currently available sensors to predict the imminence of a collision and it can be used to apply the brakes automatically. This involves processing radar information on the car's speed and the speed and direction of other cars. The system can also be used for automatic cruise control.

F8 VIDEO ENTERTAINMENT SYSTEM

Selling in the US for \$150 the VES sounds like the ultimate in

electronic toys: you get a set-top console and a couple of joystick controls and digital tape cartridges which program the system for the game of your choice. In reality it is only the beginning — we predict that by next year there'll be a series of games based on dedicated microprocessors all competing for the Christmas stocking.

ZILOG Z-80 TO BE MULTI-SOURCED

Zilog Corp., of Los Altos, California, have announced that their Z-80 CPU chip is shortly to be second-sourced. With availability from more than one manufacturer the Z-80 becomes an attractive alternative to currently available second-generation microprocessors.

The Z-80 CPU is a 3rd generation single-chip microprocessor unrivalled computational power, which is claimed to result in higher system through-put and more efficient memory utilization when compared to second generation MOS microcomputers. The Zilog component set includes all of the circuits necessary to build high performance micro-computer systems with virtually no other logic and a minimum number of low cost standard memory elements. In addition the Z-80 CPU is very easy to implement into a system because of single voltage requirements, and because all output signals are fully decoded and timed to control standard memory and peripheral circuits. On the CPU chip there is a 'Refresh' register which provides for automatic, totally transparent refresh of external dynamic memories.

At the same time I/O operations are enhanced by system architecture and use of the Z-80 PIO (Parallel I/O Interface Controller).

Zilog (Australia) (PO Box 95,

Mascot, 2020) say that Z-80 evaluation kits and chip-sets will shortly be available in this country, with full development system back up in service early next year.

MOTOROLA'S IMPROVED EVALUATION KITS

This month Motorola launch new evaluation kits based on the 6800 processor; the kits have several features not on their previous design. The new kits don't need an external terminal: they include a hexadecimal keyboard and a seven-segment display. The monitor program, J-BUG, is an improved version of the old MIKBUG with several new commands.

For example up to five breakpoints can be setup and cleared; and there is a command to proceed from a breakpoint. Relative offsets between memory addresses can be calculated (and the result expressed in hex).

Since a Teletype is not needed Motorola have made provision for an alternative to the paper tape punch/reader. The software and hardware for storing and retrieving data on an audio cassette is part of the kit (using the Kansas City standard). The part number of the kit is MEK6800DL.

MOTOROLA MICROMODULES

The first five of fifteen micromodules are to be released by Motorola this month. They are designed to allow companies to make up custom computers by assembling standard micromodules — avoiding the cost of having their own boards designed and built.

Modules 1 and 1A are single-board self-contained computers. Module 2 is a CPU with the 6800, clock and bus drivers. Module 3 is an I/O board and module 4 is an 8K/16K PROM board.

ECTRON

297 Lt. Lonsdale St., Melbourne. 3000

Phone: 663-1785

RECORDER Microphones TAPE Dynamic 200 ohms Switched \$3.50 P&P 50c.

220µF 10V electrolytic capacitors 25 for \$2.00 P&P 50c. RESISTORS — 1/2 & 1/4 watt \$1.50 per 100 P&P 30c mixed values. UHF solid state tuners \$6.00 each P&P \$1.00.

PL51A Tone Arms. Less Headshell \$15.00 ea, P&P \$1.25.

Reflex Horn Speakers. 5" diam. 5 watt

8Ω \$8.50 ea. P&P \$1.

S.C.R. BT100A - 300R. 300V. 4-5 amp. R.M.S. 2 amp average. 60c each. P/P 25c.

PHILIPS Tuning Capacitors for AM. SW and FM. \$2. each. P/P 60c. PHILIPS Beehive Trimmers. 4 to 25PF

10 for \$2. P/P 50c.

6.5 mm Chassis Mount Switched Stereo Sockets. 40c each. P/P 25c.

Stereo Sockets. 40c each. 77 25c.
Stereo Amplifier and R.F. Board 4
watts RMS per channel including
circuit diagram. Boards are complete
with all transistors, capacitors —
resistors, etc. and are brand new —
famous make. Only \$6 set P/P 60c.

Stereo balance meters, 11/2" x 7/8" x 11/4" 200ua. \$2 ea P/P 40c

 50Ω 3 watt wire wound pots. \$1 ea. P/P 25c. 10Ω 3 watt wire wound pots. \$75c ea. P/P 25c

6.8 UF 100v polyester capacitors for speaker networks. 75c ea. P/P 20c.

Dual 50k push pull switch pots. (Astor/Philips) car radio 60c ea. P/P 25c M.S.P. 250v AC 3 AMP toggle switch. 50c ea. P/P 25c

Paddle switch, D.P.D.T. 250v AC 5A. 40c ea P/P 25c.

40c ea P/P 25c.

Transistors — AY 9150 PNP 60v 150w
— AY 8110 NPN 60v 115 80c ea. AY
8139 NPN — AY 9139 PNP 40v 10w
45c ea. AY 6120 NPN — AY 6121 PNP
50v 1A 40c ea. 2N5088 NPN PN 3694
NPN 10c ea BF 198 — BF 199 NPN
20c ea. P&P 30c.

A 3065 TV/FM Sound System. I.C. Silicone Dual in Line suitable for a wide variety of applications including T.V. sound channels — line operated and car F.M. radios and mobile communication equipment — brand new. Only \$1 ea. P/P 40c.

Balance Meters 11/2" x 7/8" x 11/4 Deep 200 UA \$2.25 ea. P/P 40c.

Deep 200 UA \$2.25 ea. P/P 40c. M.S.P. 250V A.C. 3 AMP D.P. Toggle switches 50c ea. P/P 25c. 12 volt AC mln. relays, 2 changeovers, 5 amp, Contacts, \$2.00 each. P/P 30c. Multiple Electrolytics. 200 μ F — 50 μ F — 25 μ F at 300V Plus 100 μ F at 325V. VWI. \$1 ea. P/P 30c.

LEVEL METERS 200 micro amp sensitivity size 1" x 1" x 3/4" \$1.50

P/P 40c. SOLENOIDS — tape recorder type. 12V D.C. 5Ω coils. $1^{1/2}$ " × $1^{1/2}$ " × 3/4" \$2 ea. P/P 30c.

TRANSISTOR RADIO. 5k mlniature switched pots. 30c ea. P/P 15c. switched pots. 30c ea. P/P 15c. Miniature 2 gang variable capacitors 30c ea. P/P 15c.

Slide Pots. Single gang. 500ΩA, 20KA, 25KA, 100KC, 200KA, 200KB, 500KA, 500KB, 1 meg.D, 35c ea. P&P 35c. Dual gang — 50KA, 250KB 1 neg.C, 2 meg.C, 60c ea. P&P 35c.

rneg.C., 2 meg.C. 60c ea. P&P 35C.

Skeleton Preset Pots. $100\Omega - 220\Omega$ 470Ω , 2.2K, 10K. 22K, 47K 10c ea.
P&P 20c.
Electrolytic Capacitors. 2500 UF 35V
60c. 2200 UF 25V 40c 1000 UF 35V
40c. 1000 UF 10V 20c 470 UF 25V 25c
220 UF 10V 20c P&P 30c.
LARGE RANGE OF COMPONENTS
— GOVERNMENT AND
MANUFACTURERS DISPOSAL
EQUIPMENT, ALSO STEREO AND
HAM GEAR ALWAYS IN STOCK.

You only have to take one a year



RECORDS CASSETTES

Whether it's records or cassettes World Record Club has much to offer you in all kinds of music classical, light and pop! And you only have to take one a year - one record or cassette. Records from \$3.65 to \$4.25, cassettes \$4.50 you enjoy significant savings, whatever your choice. Send for details without obligation via the coupon below. There's no entrance fee, no catch, no hidden conditions. You order only what you want - and are sent only what vou order.

TO: WORLD RECORD CLUB, 605 Camperwell Road, Hartwell, Victoria. 3124

......

Please send me without obligation details of your programme on Record and Cassette.

NAME M

ADDRESS

N

6

POSTCODE

ADVERTISERS

More than 29,300* people buy ETI each month. You can reach these people for 0.454 cents** each via an advert this size.

^{*}Latest ABC Audit. **Casual rate — lower rates apply to contracts.

LATEST DIGITAL CLOCK KIT

National Semiconductor Module MA-1002.

- Large 4 digit ½" display. "Snooze", "sleep" timers. Adjustable brightness.
- Power failure indication.
- Alarm & PM indicators.
- Fast & slow set controls

Latest innovative breakthrough, the National complete ready-built MA-1002 digital radio-alarm clock module.

NEW CABINET AVAILABLE

A stylish gold or silver anodised cabinet with genuine walnut sides is now available, complete with P.C.B. for switches, transformer mtg and alarm circuit. A 7 bank Isostat switch assembly and a relay drive circuit to switch 240V AC (sults radio or similar appliances to 750W) are also available.





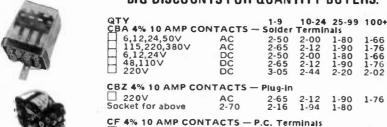
1-80 1-90 1-80 1-90

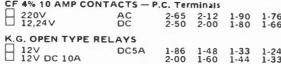
1-66

1-76

We've Over 12,000 to be RELAY-MANIA cleared at bargain prices.

BIG DISCOUNTS FOR QUANTITY BUYERS.







CONTACTS					
24V 220V 380V 220V 380V 12,24 110V	AC 8P AC 8P AC 11P AC 11P DC 8P DC 11P DC 11P	2-30 2-45 2-80 2-80 3-10 2-30 2-60 2-76	1-84 1-96 2-24 2-24 2-48 1-84 2-08 2-20	1-65 1-76 2-01 2-01 2-23 1-65 1-87	1-54 1-63 1-86 1-86 2-05 1-54 1-74

TP 3 c/o 25A CONT	ACTS - SI	ADE TE	RMIN	ALS
12 24 50V	AC	2-75	2-20	1-98

12 24 50V 115,220V 380V 12,18 24,48V 110,220V	AC AC AC DC DC	2-75 3-00 3-15 2-75 3-00	2-40 2-52 2-20	1-98 2-16 2-26 1-98 2-16	2-00 2-10 1-83	

3W STEREO TUNER-AMP \$32

The Command CD4003 3W per channel tuner - amplifier features VOLUME, BASS, TREBLE, BALANCE controls, 5pin din tape record/play socket, headphone and "slumber" switch. Technical features include the latest National LM377 dual IC chip, 3 trans AM broadcast tuner and crystal or ceramic cartridge input. The tuner-amp is ready-built and includes a de-luxe wood-grain base to accept either Garrard or BSR

turntables. A perspex cover and hinges are available at just \$10.50 extra.

A Garrard 6-200 or BSR C141 turntable are available at only \$29.00 each (only when purchased with the tuner-amp, normally \$36.00) [].



		C1 DACC
-	DOLLA	AR STRETCHERS STALS
	□ 99	2 PVC Transistor Tuning Gangs
		20mm x 20mm, 200pf as in most radios.
	□ 1	20 Yds Hookup wire.
		Multi-stranded in assorted colours.
	□ 3	9 Philips Asst. VDR's.
		For servicemen, experimenters, c.w. data.
	8	200 Asst. Screws, Nuts.
	129	60 Asst. Self-Tapping Screws.
	□ 130	120 Asst. Steel Washers.
	∐ 131	120 Asst. High Grade Nuts.
	132	100 Asst. Screws.
	124	12 Pot. Nuts, Washers.
	□ 11	20Ft. Plastic Spaghetti
		Tubing in various colours.
	□ 17	10 Volume Controls
	□ 18	Some with switch, ganged.
- 1		10 Preset pots. Tab mtg. TV types. 50Ft. Speaker Cable — colour coded.
11	170	
П		4-14 Pin DIL Sockets — gold pins.
	日 171	3-16 Pin DIL " " "
	□ 24	3-UM3X4 Battery Holders.
-	☐ 25	10 - No. 216 Battery clips.
11	□ 27	3 Magnetic 8 ohm Earpieces — 3.5mm plugs.
1	□ 29	15 Fuses 3AG 1¼" x ¼"
ď	П	Choose 1/2A, 1A, 2A, 3A, 5A, 10A.
8	□ 39	5 Core 16G Solder — 60-40 multicore, 10Ft.
	□ 5	15Ft Twin Core Shielded Fig. 8 cable.

96 5-5K ohm Volume Controls. Ш Miniature for trans, radios - c.w. knobs. 76

Mono crystal cartridge, Gen. purpose 3 3/8' x8" long round ferrite rods. 87 134 3 Suppressor Resistors - HT Lead. 3 Computer Boards, loaded with trans,

diodes, res, caps, approx 150 asst. parts. 2 Car Cigarette Lighter Plugs Useful for all car accessories. □ 111 112 2 Neon Indicator Bezels - 250v. AC Red.

□ 136 3 Asst. Neon Bezels 250VAC. □ 113 2-6V Indicator Bezels, Chromed, choose red, green, amber. 5-2 Pin Plug Sockets Sets.

119 Polarised with covers. □ 120 8-3AG Plastic In-line Fuseholders.

123 10 ASST. Potentiometers. New,

incl. preset, gang, switched etc. 25ft. Dlal Cord — plus 5 springs. Tuning Dial Kit. Incl. spindle, 3 pulleys, 26 pointer, drum, cord, spring and instructions.

Handspan Radio Dial Kit, round dial, □ 121 all states dial scale, bush etc. suit most PVC tuning gangs.

2 RCA to RCA audio leads. 133 95 151 15 Radio Knob Assortment

2 Push button switch, 6P2T ea. 2 Panel Fuseholders - std 3AG.

6 Mini-Slide Switches, 3P2T, PCB mtg. DOLLAR STRETCHERS \$2 PACS

12V Relay 200 ohms, 5 Amp Contacts. □ 191 modern miniature PCB mtg, sgle c.o. 3 – Rola 2%" 25 ohm Speakers. popular type 225A, 300Hz – 5KHz. Ignition Suppressor Kit. **192** 135

10 pce kit for car radio plus insts.
3 – PVC Electrical Tapes.
Quality brand, each ½" x 72 yds. □ 194

BCD THUMBWHEEL SWITCHES, complimentary 0-10, latest mini \$2.00 ea. □ 195 OR 4 for \$7.00. □ 196

30 Asst. Electrolytics. All top grade low voltage. 2 - Miniature 4 PDT Relays, 20-47v 2 coils ea. 1K ohms, mag. latch. 10 ASST SWITCHES Toggle, slide, 197

193 rotary, all new, useful. 50 To-18 ASST. TRANSISTORS PNP

□ 198 & NPN all tested OK, marked.

MSP tuning gang 200/90pf 144 2 12 Pin PCB connectors. 138 217 10 TIC44 40V 600mA SCR 2 258337 Germ power transistors 266

Electronic Agencie*i*

Trading Hours — 12.00 — 6 pm Mon—Fri. 8.30—1pm Sat. Mail Orders — P.O. Box 1005 Burwood North 2134 Post & Pack — Add 15% up to S25 order value. 10% over. Minimum Order Value — \$3.00 C.O.D.'s Send \$3.00 pre-paid Prices & Availability — O.K. as at 21.11.76

115-117 Parramatta Road, CONCORD, N.S.W.

TELEPHONE (02) 747-6472

VIDEO AND CCTV SPECIALS

1/2" 1 hour 2400 ft. video recording tape	\$22.00	
Video amplifier/booster 240V	\$55.00	
5/6 way sequential switcher	\$50.00	
National 3020E B&W VTR 1/2"	\$350.00	
National B/W 1" professional VTR	\$550.00	

Sideband Electronics

\$800

HF TRANSCEIVERS

ASTRO - 200 digital solid state 200 W PEP ATLAS models 210-x 80 to 10 M transceiver inclusive factory installed Only \$600 noise blanker YAESU MUSEN model FT-101-E AC-DC transceivers 10 to 160 M with speech processor

TRIO KENWOOD model TS-520 AC-DC transceivers 10 to 80 M



TRIO KENWOOD model TS-820



HF RECEIVERS

DRAKE SSR-1 continuous coverage receiver	\$250
YAUSU MUSEN FR6-7. Uses Wadley loop principal	\$250

VHF TRANSCEIVERS

ICOM model IC-202 2 M SSB portable transceiver 144-144.4 MHz \$175 ICOM model IC-502 6 M SSB portable transceivers 52-53 MHz

TRIO KENWOOD model TS-700-A FM-AM-CW-SSB transceivers. Full 144-148 MHz coverage, 10-Watt output, VFO controlled, self-\$575 contained, AC-DC operation



KYOKUTO 2M FM 15 W output transceivers with digital read-out and crystal synthesized PLL circuitry now with 800 transmit and 1000 receive channels 5 KHz apart, covers all of 144-148 MHz, receive to 149 MHz. No more crystals to buy. Includes simplex, repeater and anti-repeater operation

NOVICE TRANSCEIVERS 27 MHz

TRAM	XL5	super	15-Watt	PEP	23	channels	AM-SSB	with	effective	
noise bl	lanker								\$198	
PAL. 6	9 AM,	SSB 1	5-Watt PI	EP 23	cha	annels			\$210	

SWR METERS

SII	IGLE METER										\$12
SII	IGLE METER	with po	wer sc	ale 10	0-10	OW	1				\$17
	IN METER. S										\$22
CE	YSTAL FILT	FR 9	MHz	simil	ar	to	FT-	200	ones.	With	carrier
	stals		,,,,,		-						\$35
	T DYNAMIC	MICE	ADHO!	IES	50	K	or	600	ohms	With	4-nin
		WITCH	JEHON	VES,	50	1	UI	000	0111113.	****	\$10
plu	ig fitted										\$10

CRYSTALS

For KP-202 Large number for all popular channels to clear	Ea. \$3
FERRITE-CORE BALUN. Japanese product	\$12

HY-GAIN ANTENNAS

III-dAlla Ala Leialado	
14-AVQ 10-40 M verticals 19' tall	\$65
18-AVT-WB 10-80 M verticals 23' tall	\$90
TH3JR 10-15-20 M 3-element Yagi 12' boom	\$135
Th3MK3 10-15-20 M 3-element Yagi 14' boom	\$180
TH6DXX 10-15-20 M 6-element Yagi 24' boom	\$225
TIGER ARRAY 204 BA 20 M 4-element 26' boom	\$190
BN-86 balun	\$18

ACALI MODILE ANTENNAS

ASAIII MODILE ANTICITIVA	
AS-2-DW-E ¼ wave 2 M mobile whip	\$8
AS-WW 5/8 wave 2 M mobile whip	\$18
AS-GM gutter clip mount with cable and connectors	\$10
M-Ring body mount and cap	\$5

CUSH CRAFT ANTENNAS

OUDIT CITAL LATTERITAD	
AR-2X Ringo Ranger double 5/8 vertical for 2 M	\$37
A147-11 11-element 2 M Yagi	\$37
A147-20 combination horizontal vertical 2 M	\$65
A144-20 combination Yagi with matching harness	
for circular polarization	\$65

ANTENNA ROTATORS

Model CDR Ham-II for all	hf beams except 40 M	2105
Model CDR AR-22 L junio	r rotator for small beams	\$55
	all medium-size hf beams with int	ternal disc
brake		\$100
	vertical elevation control of satellit	e tracking
TIETO MODE, TITLED TO TO		\$100

All models rotators come complete with 230-volt AC indicator-control units

6-conductor cable for KR-400-500	65 cents per metre
6- conductor cables small size	40 cents per metre
10-conductor heavy cable for Ham-II	\$1 per metre

COAX CABLE CONNECTORS

COAN CAPEL C	011110	0						
Coax connectors,	RG-8 and	RG-58	type.	Male	to	male	and	female
joiners							All	for \$1
Angle and T connect	ctors							\$1.50
RCA to P1-259 ada	ptors							\$1
Please add cutting a	and handlin	a cost -	- \$1.					

DRAKE W-4 SWR Watt-meter 0-200 and 0-2000 Watt scales	\$60
DRAKE TV-1000 TVI low pass filter	\$25
DRAKE TV-3300 TVI low pass filter	\$28
DRAKE TV-42 TVI low pass filter, low power	\$15
DRAKE MN-2000 matching network	\$230
DRAKE MN-4 low power ant, tuner	\$115

All prices quoted are net SYDNEY, N.S.W., on cash-with-order basis, sales tax included in all cases, but subject to changes without prior notice. ALL-RISK INSURANCE from now on free with all orders over \$100; small orders add 50c for insurance. Allow for freight, postage or carriage; excess remitted will be refunded. For prompt and ecnomical despatch we use ANSETT air freight and COMET road service.

Electronics Sales

PETER SCHULZ,

For personal attention: 24 KURRI STREET, LOFTUS P.O. BOX 184, SUTHERLAND, 2232

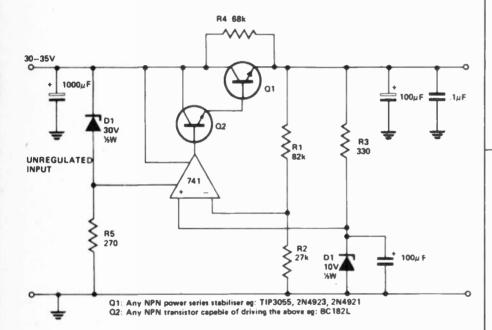
OPEN ON SATURDAYS TILL 12 NOON TELEPHONE: 521 7573

Ideas for experimenters

These pages are intended primarily as a source of ideas. As far as reasonably possible all material has been checked for feasibility, component availability etc. but the circuits have not necessarily been built and tested in our laboratory. Because of the nature of the information in this section we cannot enter into any correspondence about any of the circuits, nor can we produce constructional details.

Electronics Today is always seeking material for these pages. All published material is paid for - generally at a rate of \$5 to \$7 per item.

Stabilised power supply



The operation of the circuit is quite simple and straightforward, as regulated power supplies can be considered merely as special kinds of feedback amplifier. Here, the output signal is sampled by R1 and R2, and compared with a reference voltage supplied by D2. The resultant correction signal is fed back via the 741 to the series pass element Q1. Note that the stability of the circuit is improved by supplying the reference source R3-D2 from the stabilised output as opposed to from the unstabilised input as is usual. In order that the circuit operates when turned on, a leakage resistance R4 is put in parallel with the series pass element. This ensures that the feedback loop starts to operate. No regulation is lost

as a consequence of R4, because it is the overall output that is sampled by R1-R2, and so the effect of the ripple current flowing through R4 is corrected by the feedback.

The output may be made variable by replacing R1-R2 with a potentiometer, but in its present form, the circuit cannot be made to regulate below the zener voltage of D2. If continuous variation is required, the reference source R3-D2 must be supplied from the unregulated input, with consequent slight loss of stability.

The amount of power the circuit can deliver is limited chiefly by the current rating of Q1 and the rated output of the unregulated supply.

ETI 131 Power Supply (See April '76 ETI)



Superb general purpose regulated power supply.

0-20V at 2.5 amps or 0-40V at 1.25 amps. Full Kit: \$70.00 plus \$5 P&P. Includes rescaled meter, silk screened front panel, all metal-work and heatsinks. Specify which version is required when ordering. Built & Tested: \$90.00 + \$5 P&P;

ETI 444 5 Watt Stereo Amp

(See June '76 ETI). Some kits still available.



A simple and inexpensive amplifier especially suited for construction by beginners. Five watts per channel is adequate for most inexpensive speaker systems. Full Kit includes full metal work, front panel, fibreglass P.C. board, etc.

Now only \$38 + \$3 P&P.



ETI Mini-Organ \$25.00 + \$1 P&P

All components including a tinned fibreglass PC Board excluding case.

Nebula Electronics Pty. Ltd.

4th Floor, Ryrie House, 15 Boundary Street, Rushcutters Bay, 2011. Phone 33 5850.

WE STOCK:

Alarm Modules, Electronic Eyes, Photo Alarm Modules, Electronic Eyes, Photo Sensitive Cells, Microwave, Ultra Sonics, Gas/Heat/Smoke Sensors, Sirens, Bells, Pressure Mats, Door Monitors, Car/Caravan/Home/Office Hold Up Factory Alarms, Key Switches, Reed Switches, Relays, Shock Recorders, Aluminium Tape. You Name It. We Have It.

IT YOURSELF PRE-WIRED SYSTEMS EASY INSTALLATION.

PORTABLE ALARMS

Microwave Systems concealed in Hi-Fi Speaker Enclosures or Desk Units, Mains Operated, Fully Automatic, Self-Resetting with battery standby.

Send 80c in Stamps for Illustrated Catalogue.

N.S.W. AGENT FOR NIDAC SOLID STATE SECURITY SYSTEMS


WHOLESALE SECURITY FROM

119-121 Pittwater Rd. MANLY N.S.W. 2095 PH: 977-6433


by jaycar

PROFESSIONAL SOUND EQUIPMENT FOR THEATRE AND ROCK BANDS

ETI 3600 and 4600 MUSIC SYNTHESISERS




ETI GRAPHIC EQUALISER



STAGE MIXER



414 MASTER MIXER



For audio engineers we have a wide range of electronic components at wholesale prices, cannon plugs and sockets, microphone cable etc.,

also available:— electronic crossovers 100 watt power slaves

Send stamped addressed envelope for price lists.



Telephone 211-5077
P.O. BOX K39, HAYMARKET
N.S.W. AUSTRALIA 2000

405 Sussex St, Sydney
ENTRANCE OFF LITTLE HAY ST.



MONITOR ADAPTOR KIT FOR 26" RANK, 18" RANK, GEN-ERAL, HEALING, DEAKON & HMV BRADDON.

- Converts receiver into video monitor.
- Allows off-air recording or recording with video camera.
- Easy to install.
- All instructions & circuit diagrams included.



COLOUR TV TUNER

● Record one channel while watching another ● No modification required to existing television sets ● Will record while TV set is off ● Usable with any video recorder BW or Colour with an RF output which means this tuner allows video recording of TV programs and playback through aerial input of TV set.

Wanted: Franchise dealers

● Full range video equipment
— colour and black and white
● Colour TV monitors for offair recording ● Continuous
demonstrations ● Special
Prices ● Record your favourite
movie or sporting event ● New,
used and demonstration
equipment always in stock
● Video gives you instant
playback with 'sync' sound.

2nd Floor, Telford Trust Building, 79-85 Oxford Street, Bondi Junction. NSW Phone 387-2555

the UNIDYNE ONE VALVE WIRELESS SET



A highly unusual and greatly appreciated gift for enthusiasts both young and old.

\$79-50 plus \$2-50 post and packing.

Free with each set — 2 reprints of wireless advertisements from the 1920's.

Spare components available.

Built around a genuine early MARCONI triode valve. Incorporating components and materials typical of the 1920s era right down to a stained and polished quality wood base with bakelite panel, grid leak and a basket coil variometer for tuning and reaction.

This unique radio as well as being a fully working model will provide you with a lasting momento of those exciting early years and an intriguing and valuable display piece for many years to come.

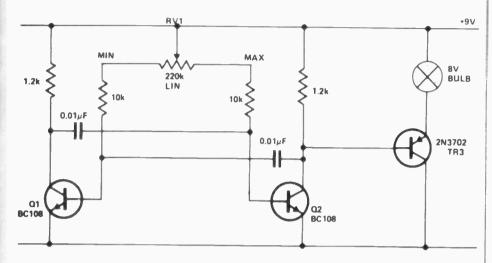
years to come. Supplied complete with A and B batteries circuit diagram and operating notes.

An inbuilt transformer is provided so that you may use modern stereo headphones as well as old style high or low impedance phones with the set.

Please Name	send m	e 🔲 sets	at \$7	79.50 _{ea}
Addrage				2 50 non
1ec	nni	craf	W.A. Vid	LVERN 3144

Ideas for experimenters

Variable brilliance lamp for dc supplies

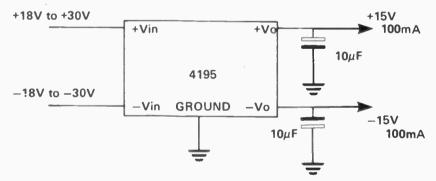


A simple and inexpensive unit for reducing the brilliance of a lamp and at the same time reducing the current drain, thus increasing battery life considerably. A power saving does not happen by merely inserting a resistor in series with the bulb, hence the reason for the above circuit.

Q1 and Q2 form an astable multivibrator, the RV1 varying the mark/ space ratio. The output from Q2 collector is fed to Q3 base, either satuating Q3 or turning it off. Varying the mark/ space of the lamp.

A notable point is that as Q3 is either fully 'on' or 'off' it need not be a high wattage type. As an example, when Q3 is satuated, Vce = 0.3 V approx, and the lamp current is 0.2 A the power across Q3 is $W = V \times 1 = 0.3 \times 0.2 = 0.06$.

Simple balanced regulator



When experimenting with operational amplifiers and other circuits, one often requires balanced positive and negative power supplies of about ±15 V. One can, of course, employ two separate stabiliser circuits employing an integrated circuit voltage regulator.

A simpler solution is shown in which the new Raytheon 4195 ±15 V dualtracking voltage regulator is employed. Only two capacitors are required in addition to the regulator device, so it is convenient to employ one of these regulators on each printed circuit board.

The circuit can supply up to 100 mA

from each output and is fully protected against short circuits. In addition, the device switches itself off if the temperature of the chip exceeds +175°C, so there is no danger of thermal damage. The short circuit is typically 220 mA.

As the load current varies from 1 to 100 mA, the output voltages stay constant to 5 mV in a typical case. If the input voltage varies between the limits shown, the typical output voltage is 2 mV. The temperature coefficient of the output voltage is about 0.005% per ^oC. The ripple rejection is about 75 dB and the output noise voltage 60 µV rms.

Business For Sale

Electrical and Electronic sales and appliance service business for sale on a walk-in, walk-out

This is an excellent proposition. located north of Melbourne, with a simple explanation why it is being sold so cheaply.

There is a very large fully equipped workshop, and a stocked shop, with colour T.Vs and suitable vehicles. It has a good lease and low rent.

Apply: P.O. Box 1, Oyster Bay, NSW 2225.

COLOUR & B/W VIDEO **EQUIPMENT SALE**

x SONY 1" Colour VTR & PAL Colour Pak x IKEGAMI 321½" J Std. B & W VTR x IKEGAMI 321c ½" Std. Colour VTR

1 x SONY 1610 U-matic

MITSUBISHI Cameras AWA 26" Monitors

2 x VECTOR Monitors

2 x HEATH Kit Counters

x NATIONAL B & W Porta Packs

1 x AKAI Colour Porta Pak Used ¾" SONY KCA 10, 20, 30 & 60's

2 x JVC 18" Colour Receiver/Monitors 2 x MITSUBISHI 18" Colour Receiver/Monitors 2 x MITSUBISHI 18" Colour Receivers


Circuit diagrams and maintenance manuals available, spares, plenty of tape stock too (new and 2nd hand).

EVS Australia. 131 Sailors Bay Road, Northbridge. N.S.W. 2063. Telephone: 958-1544



HYBRID AMPLIFIERS

for electronic cross-overs, stereo, public address and other audio applications.



Models: S1-1010G, S1-1020G S1-1030G, S1-1050G

ELECTRICAL CHARACTERISTICS

Characteristic	\$1 1010G	\$1-1020G
Maximum rms Power	10W	20W
Output Load	8 ohms	8 ohms
Supply Voltage	34V or 17V	46V or '23V
Absolute Max. Supply		
Voltage	45V or '22.5V	55V or '25V
Supply Current (ave.)	0.50A	0.72A
Protective Fusing	1A Quick Blow	1A Quick Blow
Harmonic Distortion at		
Full Output	0.5% max.	0.5% max.
Maximum Input Voltage (p.p)	10V	10V
Voltage Gain Full Feedback (Pn = 1W)		
(r ₀ = 100)	30dB typ.	30dB typ.
Characteristic	S1 1030G	S1-1050G
Maximum ems Power	30W	50W
Output Load	8 ohms	8 ohms
Supply Voltage	54V or '27V	66V or :33V
Absolute Max. Supply		
Voltage	60 V or 130 V	89V or '40V
Supply Current (ave.)	0.86A	1.1A
Protective Fusing	1.5A Quick Blow	2A Quick Blow
Harmonic Distortion at		
	0.5% max.	0.5% max
Full Quiput		
Full Dutput Maximum Input Voltage (p.p)	10V	10V
	10V 30dB typ.	30dB typ.

AUTOTRONICS PTYLTD.

47 Anzac Ave., Engadine, 2233 (02) 520-9442.

QLD: Fred Hoe & Sons, Brisbane. Techniparts, Brisbane. E.D.A. Delsound, Brisbane. Lighting & Electrical, Brisbane. Haralds Electronics, Rockhampton. Audiotronics Brisbane.

N.S.W.: George Brown & Co., Sydney. Pre-Pak Electronics, Sydney. M.S. Components, Sydney. Radio Despatch Service, Sydney. G.B.L. Sound Systems, Newcastle.

VIC: J.E.S. Electronic Components, Melbourne. J.H. McGrath, Melbourne. Radio Parts, Melbourne. Lanthur Electronics, Nth. Balwyn.

S. AUST: K. D. Fisher & Co., Adelaide.

W. AUST: Continuous Music Systems, Perth. Willis Trading Co., Perth. Atkins Carlisle Ltd., Perth. B.P. Electronics, Albany.



. AUBURN, VIC. Ph 82-539 , Adelaide (437981), Brisbane (384-4480 , Perth (463-3232)

STAR, DELTA

CO. PTY. LIMITED
INCORPORATING
P. A. HENDERSON & CO.
TRANSFORMER
MANUFACTURERS

- * SINGLE & 3 PHASE TRANSFORMERS TO 20 KVA.
- * MOTOR STARTING AUTOTRANSFORMERS TO 600 H.P.
- * NEUTRAL REACTORS

8 EAST STREET, GRANVILLE, N.S.W. 2142 P.O. BOX 31

Telephone: 637-7870, 637-8184

'COWPER'

Cabinets and chassis for all projects featured in this magazine are available from

COWPER SHEETMETAL & ENGINEERING

- CASES
- PANELS
- CHASSIS
- BOXES
- GENERAL SHEET METAL WORK FOR THE ELEC-TRONICS INDUSTRY
- WELDING
- PRESS CAPACITY TO 75 TONS

11 Cowper Street, Granville, N.S.W. 2142 Phone 637-8736



The people who speak Nakamichi :

It pays to deal with an accredited Nakamichi Dealer. He has trained staff who are wise in the ways of Nakamichi. They prepare and tune Nakamichi products before they sell them. And if you need technical advice they are the people to talk to.

VICTORIA Allans Music (Aust) Ltd. 63 0451 ● Encel Electronics Pty. Ltd., 42 3761 ● Instrol Hi-Fi (Vic) Pty. Ltd. 67 5831 ● Southern Sound, 67 7869, 97 7245 ● Tivoli Hi-Fi, 80 4956 ● E & B Wholesale, Geelong, 9 56:16 ● The Sound Craftsman, 509 2444 ● Buy-Rite Electrix, 42 6200 ● NEW SOUTH WALES Convoy Sound, 357 2444, 29 1364 ● Instrol Hi-Fi Pty. Ltd. 29 4258 ● Milverson Pty. Ltd. 412 2122, 635 3588 ● Riverina Hi-Fi, 938 2663/4 ● United Radio Distributors Pty. Ltd. 232 3718 ● Wests (Burwood) Pty. Ltd. 747 4444 ● Pitman's Radio & T.V. Wagga, 25 2155 ● QUEENSLAND John Gipps Sound, 36 0080 ● Premier Sound, 28 2701 ●

WESTERN AUSTRALIA Audio Distributors, 31 5455 ● Arena Distributors A/Asia Pty. Ltd. 25 9993 ● TASMANIA Bel Canto, 34 2008 ● A.C.T. Pacific Stereo 95 0695 ● Duratone, 82 1388 ● SOUTH AUSTRALIA Blackwood Sound Centre, 278 1281 ● Decibel, 61 1865 ● Ern Smith Hi-Fi, 51 6351 ● Allans Music (Aust) Pty. Ltd. 223 5533 ●

Nakamichi System One

The Nakamichi 600 Series was originally envisioned as a group of components that would allow the creative audiophile a degree of flexibility and control in recording and reproduction of music never before available on consumer high fidelity equipment. With the introduction of the 620. Nakamichi is also making available a custom rack mount for the 600 Series components. Designated the SYSTEM ONE, this strikingly attractive module consists of the Model 600 Cassette Console, the Model 610 Control Preamplifier, the Model 620 Power Amplifier, and a unique multifunction digital programme timer. Differing in basic concept from the currently fashionable 19 inch standard rack mount components, the Nakamichi SYSTEM ONE offers a decidely non-industrial appearance. It will serve as the nucleus around which a high accuracy creative music system can be built.


Other fabulous Nakamichi products:

Nakamichi 1000 Tri-Tracer ● Nakamichi 700
Tri-Tracer ● Nakamichi 550 Dual-Tracer ●
Nakamichi 350 Cassette System ● Nakamichi 250
Cassette Player ● ADS 200 Miniature Monitor
Loudspeaker ● ADS 2002 Miniature Integrated
Loudspeaker/Amplifier ● Nakamichi Microphones ●
Digital Timer ● Remote Controller ● Head
Demagnetizer Headphone ●

Sole Australian Agents:



4 Dowling Street Woolloomooloo 2011 Sydney Tel 358 2088



IST RELEASED!

Volume 3

ELECTRONICS IT'S EASY

The popular course for the beginner in electronics is published in book form.

-FROM


Volumes 1 and 2 may be obtained directly from ETI at the address below for \$3 per volume (including post and packing). Now Volume 3 is also available and in on sale at most newsagents. Volume 3 contains the final 12 parts of the series and a comprehensive index for the complete course.

\$3.00





Electronics Today International, 15 Boundary Street, Rushcutters Bay, NSW 2011



COMPUTER-BUILT FM

Denmark's Bang and Olufsen company have acheived an enviable reputation for innovative design — their product's looks always matching their often advanced design.

The company have now extended this innovative approach to equipment manufacture and have developed a technique which we describe here in some detail as it lends itself to many other forms of electronic equipment assembly. The first units being built this way is B&O's new model 1900 FM receiver.

Located above each assembly station is an automatic projector with circular magazines. A mirror similar to the type employed on overhead projectors throws the slide images on to a small screen above the circuit board. Each slide carries a legend, for example: 8759 2k — 4 pcs. This tells the operator that now she is to mount four 2k resistors on the board. Four light spots projected on the circuit board show the precise points at which the resistors are to be inserted. Having done this, the operator steps on a pedal. Then another slide is projected, showing values and placement of further components.

The slide projector is synchronised with a system of small component trays which run below the assembly desk. When the slide "orders" a specific component mounted on the circuit board the right tray has already been run into position in a cutout in the desk directly in front of the operator.

Testing is computer-controlled. A system of small contact pins automatically hits the desired test points on the circuit board; thereafter, the computer successively measures 178 functions. If one of them is wrong, it stops and gives a signal. Then the control station operator can repair the defect and continue the test.

When everything functions, the chassis are run to the heat testing station where, for 48 hours, they alternate between full output amplifier load and zero load. The check measurements are then repeated and new defects if any corrected.

PLESSEY TO SELL FOSTER


The components division of Plessey Australia are now the sole Australian distributors of the internationally-known Foster and Fostex loudspeakers.

Foster has five plants in Japan and others in Singapore and Taiwan. The company produces loudspeakers — from paper pulp for the cones to the end product — ranging in size from 25 mm horn tweeters to 305 mm drivers for amplifying guitar music.


As well as Foster speakers for general purpose, hi-fi and onstage music amplification, Plessey will also market the Fostex range designed for the serious hi-fi enthusiast.

Plessey will also soon introduce a new range of Garrard turntables and modules (available early in 1977) and improved versions of the complementary PE range of locally-assembled enclosed speakers.

Audio Facts continues on page 113



The slide projector is synchronised with a system of small component trays which run below the assembly desk.



ELECTROCRAFT PTY. LTD.

106A Hampden Rd. Artarmon, 2064 Phone 411-2989

Distributors of Belling Lee, Channel Master, Ecraft, Hills, Hl.Q, Lab Gear, Kingray, Matchmaster. Largest Television range of aerial equipment in Sydney

TELEVISION AERIALS, DISTRIBUTION AMPLIFIERS, EQUIPMENT AND ACCESSORIES WHOLESALE, TRADE AND RETAIL SUPPLIED.


ESCRAFT	Price
Neosid Balun 75/300 uncased O S.A B Outside aerial balun (water proof) 6.SB 6ft. Balun Fly Lead P S B Plug and Terminal Balun 2.75 T/S 2-way 75 ohm Transformer Splitter 3.75 T/S 3-way 75 ohm Transformer Splitter 4.75.T/S 4-way 75 ohm Transformer Splitter 5.75 T/S 5-way 75 ohm Transformer Splitter 2.3T 2-way 300 ohm Splitter box 3.3T 2-way 300 ohm Splitter box 4.3T 2-way 300 ohm Splitter box Adjustable Low Band Attenuator Ch 2 10" diameter degaussing coil Coaxial Plugs	\$0 65 1 3 81 3 65 2 53 6 74 8 41 8 94 12 66 4 48 5 86 7 12 5 33 24 00 46c

TELEVISION AERIALS FOR COLOUR

CHANNELMASTER	
9el Colour Crossfire 3615A	\$39 68
13el Colour Crossfire 3614A	49.72
1 7el Colour Crossfire 3613A	61 98
21el Colour Crossfire 3612A	71 40
24el Colour Crossfire 3617A	90 77
28el Super Crossfire 3617A	125 73
Super Coloray the 3111 Ghost Killing	
Aerial	3B 17
2el Small Coloray 3110	25 42

HILLS E.F.C. RANGE 75 ohm

E F C 1 75 ohm	\$28 58
EFC 275 ohm	37 91
E.F.C. 3/24 75 ohm	55 13
E F.C 4/24 75 ohm	69 37



HILLS THE NEW TELRAY RANGE.

All Australia	FIT CHAITINGS OF F	LAI
6el 8el 9el 11el	TL1 TL2 TL3 TL4	\$ 19 52 26 84 32 70 39 70
8el 218 HILLS AM D5/26 Dist D4/16 Dist MH2/75 Ma 75 ohm MH1/300 N gain 300 oh FM AERIA Hills	vays sed Array thels for CA16 b PLIFIERS 2668 gain 1668 gain 1668 gain st Head 20d8 gain fast Head 20d8 m LS 2EL FM1	\$51 15 40.33 4 56 22 20 \$67.10 \$59 37 \$72 44 \$54.90 \$8.54
HILLS	3EL FM3 4EL ter clip G2FM	12 71 16.61 17 05 11 55 17 54 19 96

COAXIAL CABLES

Attenuation per 100ft at 2	00MHz	Reel Size	Price
Belden 9242 Double screened with	4 0 dB	500 ft	\$42.28
Belden 9248 Duofoil and Braid Aluminium	3 1 dB	500 ft	58 61
TVM1A Concordia Copper Screened	4 4 d8	100 metre	30.15
Hartland WH89 Copper Braid	3 3 d8	100 metre	36.92
Hartland WH87 Copper Braid	6 O dB	100 metre	26 65
Hartland WH86 Copper 8raid	6 5 d8	100 metre	19.25
300 ohm Feeder Cable	1 8 dB	100 metre	8.80
Open wire line 300 ohm	1 5 dB	100 ft	9 90
Open wire line 300 ohm	1 5 d8	300 ft	29 RN

LAB GEAR AMPLIFIERS

VHF Mast head 22 dB 75 ohm CM 6014/DA 20 dB CM 6034/DA 4 outlets 8 dB each	\$ 72.43 60.25 54.90
CM 6036/DA VHF 30dB UHF 28dB Televerta (VHF to UHF frequency converter)	84 63 67 48
KINGRAY AMPLIFIERS D15/500 m/V D30/500 m/V D40/600 m/V D12/1500 m/V	Price \$48.80 57.95 79.30 67.10
MH 20 mast Head 300-75 ohm	64 63

TELESCOPIC MASTS CDE AR.22 Rotator \$79.00

20ft 30ft	18g steel in 10ft sections must be guyed.	\$19 30 \$30 81	Stolle Aerial Rotator with Thrust Beering for heavier rigs \$101,43
50ft		54 42	

ALL TYPES OF HARDWARE IN STOCK

Wall Brackets, Chimney Mounts, J Brackets, Guy Rings & Guy Wire Masts from 8ft to 50ft

A lot of Hi-Fi's are just heartless ste

Sure they can look like a million dollars. And could cost the manufacturers close to it — for design, facia dyes, knurled knobs, toggle switches and two tone timber. But what's really missing is the timbre.

At Rambler, we know what counts, when it comes to sound performance. It's heart.

Not that our equipment is wanting for clean functional design either . . .

It's just that we have our priorities right, to give you good sound.


Without wasting money on gauche gadgetry. Which means you save money. Lend an ear to this Rambler Integrated Amplifier model AK635 with the Rambler AM/FM Stereo Tuner Model TK600.

TK600

This tuner is brushed silver finish, to match the AK635 Amp, features rack style handles, variable output control, 75 ohm coaxial cable terminal, PLL-MPX demodulator FET front end. High blend switch

AK635

This amplifier features 40w x 40w (8 ohms), Multi-Speaker switching Bass and Treble dual control, separate volume and balance controls, stereo and balance controls, stereo head-phone output, mike input and mike mixing, 2 tape system for dubbing separate pre and main Amp operation rack style handles, subsonic filter







Continued from page 111

HIGH OUTPUT MOVING COIL CARTRIDGE

Many hi-fi enthusiasts claim that a moving coil cartridge will always outperform all other types. But they will usually admit that the inherently low output and corresponding tendency to pick up hum and other forms of noise is a major drawback.


Until recently, moving coil cartridges have required either a transformer or pre-pre-amplifier to boost the low level signal to that required by the average amplifier. A few amplifiers do actually have inbuilt extra-low input signal facilities for moving coil cartridges - but these are few and far between.

Now however Japan's Onlife Research Inc have produced a moving coil cartridge with an output comparable or higher than most conventional cartridges. Their Dynavestor series produce over 2 mV at 1 kHz (5 cm/sec) with a claimed frequency response of ±2 dB from 20 Hz to 30 kHz.

The cartridge can therefore be connected directly into the usual phono input terminals of any hi-fi amplifier. The unit retails for less than \$100.

Details from Sonab Pty Ltd. 13 Rickard Rd, Narabeen NSW 2101.

NEW, *EASY* **WAY**



Simply place Solda-Mop on connection, apply soldering iron for about one second then remove Iron and Solda-Mop together. Two sizes:--Heavy gauge for 40/50 watt or light gauge for 10/20 watt Soldering Irons.

> Available from Jacoby Mitchell and selected Radio and Electrical Wholesalers

The Crescent, Kingsgrove, N.S.W. 2208.
Phone 50-0111. OFFICES: Melbourne 44-5021 ● Adelaide 293-6117 ● Brisbane 52-8266 ● Perth 72-2696.







28/76

Audio

Sales

NORTRONICS

AUDIO & DIGITAL TAPE HEADS Long Life-Extended Response



Replacement heads for:

Domestic Recorders Cassette decks.

Cassette players. Reel to reel.

Cartridge.

Professional Broadcast recorders in reel to reel & cartridge or

Recorders

cassette

Studio recorders %" to 2" multi track.

Duplicators Reel to reel & cassette.

Aircraft Recorders, cockpit & background.

To fit: AMPEX, SCULLY, TEAC, ATC, GATES, PENTAGON, INFONICS and many others. ALIGNMENT TAPES - Reel to reel, Cartridge, Cassette.

> **EMAC INDUSTRIES PTY. LTD.** 9 Meriton Place, Clayton South, Vic. 3169. Ph: 544-5157

MAIL ORDER CASSETTE TAPES

Hitachi	1 doz.	3 doz.	BASF Cr02	1 doz	3 doz
C90 C120	\$1.75	\$1.65	C90 SM	3.00	2.85
UDC90	\$2.40 \$2.30	\$2.30	TDK Super	10 off	30 off
			□ I DK 2gbei		
UDC120	\$3.00	\$2.90	Avilyn	3.80	3.60
UDRC60	\$2.30	\$2.20			
UDRC90	\$2.80	\$2.65	Hitachi 7" 18	00 ft. op	en reel.
Sony	1	24	Ultra Dynamic	\$10.00	ea. or
	1 doz.	3 doz.	•	15 for \$	
C60	\$1.40	\$1.30	Low Noise	\$8.00 e	
C90	\$1.90	\$1.75	LOW 110136		
				5 for \$3	90
		- 1	Prices include po	ostage	
		-		_	

Cassette Postage NSW \$1 30. VIC, SA, QLD \$2.00 plus 2c per tape. WA TAS NT \$2.00 plus 4c per tape.

APPOLLO VIDEO GAMES MARK II






FULL COLOUR VERSION NOW AVAILABLE

FOUR GAMES 1. Tennis 2. Football 3. Squash 4. Solo Features: • Sound from TV Speaker • On Screen Scoring Separate Hand Controls with Serve Buttons • Selectable – Ball Speed, Bat Size, Angles, Serve Mode • Optional Rifle Games • Ready to Connect to your TV Aerial • Warranty - 3 Months Labour, 12 months parts. B&W Unit \$58 Incl. 240V Battery Eliminator Colour Unit \$97 Incl. 240V Battery Eliminator. Post \$1.50 NSW \$2.50 Interstate, Rifle \$29 Post Free.

> P.O. BOX 24, CARLTON, NSW 2218 Please send SAE with enquiries TELEPHONE (02) 587-3475



MA1002 from Techniparts

The National Semiconductor Alarm Clock Module MA1002

FOUR VERSIONS AVAILABLE FROM TECHNIPARTS

MA1002B; 12 hour alarm/clock radio 4 digit with seconds on demand.

* MA1002D; 24 hour version of MA1002B.

MA1002F; 12 hour straight alarm/clock, on board oscillator feeds 500 ohm Transducer with output of 1 Watt.

- * MA1002H; 24 hour version of MA1002F.
- * LIMITED QUANTITIES ONLY

DATA SHEET SUPPLIED WITH EACH MODULE

- Transformer to suit \$6.50 posted
- push button switches .33c each
 miniature toggles \$1.10 each
- Transducer/earpiece for "F" and "H" \$2.00 each.

We will be closed 25.12.76 to 10.1.77 "gotta hava holiday sometime"

st free anywhere in Australia

> IECHNI MARTS

Woolworths Arcade, 95 Latrobe Terrace, PADDINGTON, 4064 P.O. Box 118, PADDINGTON, 4064

Ph: Brisbane (07) 36 1474
Trading Hours (8,30am - 5,00pm
Mon, - Fri., 8,00am - 11,15am Sat.)

BUILD THIS RECHARGEABLE CALCULATOR for just \$11.95



FUN TO BUILD & SUPERB QUALITY

Build this Heathkit battery-operated portable calculator. Comes with separate battery charger plus tailored executive desk set with built-in charger, note pad and Schaeffer pen. Complete assembly instructions included.

Check the functions. Nickel-cadmium batteries give five to eight hours' use between charges. Unit can be left connected to desk set charge for indefinite operation. 8 digit capacity. 4 arithmetic functions. Full floating decimal. Constant key. Negative answer

indicator. Battery saver circuitry. Low battery indicator. And best of all — the calculator you build yourself is the calculator you service yourself!



*ORDER BY COUPON OR COME TO OUR SHOWROOM NOW

220 Park St., South Melbourne Telephone 699 4999

400 other kits Call and collect your free 96 page catalogue

WARBURTON FRANKI HEATHKIT CENTRE P.O. Box 35, South Melbourne, Vic. 3205
Please send me:
Heathkit electronic calculator kit IC 2009
Cheque/money order for \$ enclosed
Name
Address
• · · · · · · · · · · · · · · · · · · Postcode

422 Power Amp

Having had the same sort of response as G.M. of Manly (see Please Explain, November 1976) in the early stages of building the 422, I suggest he tries the following:

Check the heatsink wiring and the PN3643 transistor for correct polarity. This could explain his trouble — it depends what he was supplied in the way of output transistors.

J.A.C., Christies Downs, SA.

P.S. Your comments about the BC548 in the November issue surely refer to the ETI 440 not to the 422!

422 Preamp

I have been working on two ETI preamps and I am having trouble with the magnetic cartridge preamps in each of them. On one the left-hand channel works and on the other only the righthand.

J.A.C., Chrities Downs, SA.

This sounds like you have some transistors the wrong way round: even with collector and emitter reversed a transistor will work, but not properly (and it will be destroyed as soon as the base-emitter max. reverse-voltage is exceeded . . . at about 6 or 7 volts). So check the orientation of the transistors and check that all the associated components are soldered correctly in the right place.

Wiring Up A Cartridge

There are four wires coming out of the back of a hi-fi cartridge, presumably the two on the left are for the left channel and the two on the right are for the right channel. But how do you know which wires in the headshell should connect to the pins? Presumably the colour of the wires tells you this, but what is the code?

H.H., Griffith.

There is indeed a colour code and it goes like this:
RED - right channel live
GREEN - right channel 'negative'
WHITE - left channel live
BLUE - left channel 'negative'.

Trackability & Compliance

Trackability and compliance are common hi-fi jargon words - but what



This new feature is our response to the many requests we get from readers who want explanation or information on topics they read about in the magazine. If you have a question please send it to Please Explain, ETI Magazine, 15 Boundary Street, Rushcutters Bay, NSW. 2011.

do they mean (I tend to think of them meaning the same thing — how well the stylus follows the groove)?

A.R., Brisbane.

Trackability is the ability of the stylus to follow the groove of the record without bouncing — if it does bounce not only will you get distortion but you'll also get a damaged record.

Trackability is influenced by a number of factors, including the compliance of the catridge, the mass of the stylus, the mass of the pick-up arm and its mechanical characteristics. Also the trackability is controlled by the setting of the tracking weight adjustment on the arm.

Compliance is the yeilding property of the stylus suspension.

553 + 553

Is it possible to connect up two ETI 553 digital display modules to give a six-digit display? If it is possible how can I connect up the two modules?

K.R.M., New Zealand

It is easy to connect up ETI 553 dispalays to give a bigger readout, just connect the output (overflow) of one to the input of the next module.

Stereo Thumps

I have an old refrigerator and every time the motor switches on or off there is a loud 'thump' through my stereo.

I have tried turning the fridge off when I listen to music but a couple of times I have forgotten to switch it back on! Is there any solution to this problem?

J.V.J., Broadview, SA.

The voltage transients causing the 'thumps' can usually be suppressed by wiring a 100 ohm resistor and a $0.1\mu F$ 360 V working capacitor in series across the refrigerator thermostat switch (or relay if one is fitted).

It would also be necessary to fit a transient suppressor in series with the power line to your hi fi equipment. These can be bought ready made or built up fairly easily.

Cermet What does cermet mean?

P.S., Paddington
Cermet is the name given to a class
of materials made by bonding finely
divided ceramics with a metal or an
alloy. The derivation of the word is
obvious.

Cermets have high resistance to wear and are used in making electrical resistors (see ETI next month).

10% OFF WITH \$25 ORDER 15% OFF WITH \$100 ORDER

THESE DISCOUNTS APPLY TO TOTAL

OF	ORDER — SPECIALS INCLUDI	D
LINE	AR CIRCUITS	
104	Neg V Reg TO-5	.80
105	Pos V Reg 1Q-5	.71
107	Op AMP (super "41) mDIP TO-5	.26
	Micro Par Op Amp mDIP 10-5	.89
309h	SV 1A regulator TO 1	1.35
110	V Follower Op Amp mDIP	1.07
311	Hi perl \ Comp mDIP 10-5	95
319	Hi Speed Dual Comp DIP	1.13
1207	Neg Reg 5, 12, TO-220	1.39
3.20 N	Neg Reg 5.2, 12 1O-3	1.39
322	Precision Timer DIP	1.70
324	Quad Op Amp DIP	1.52
139	Quad Comparator DIP	1.58
3406	Pos 5 reg (55, 65, 85, 125	
	155 185, 245) TO-1	1.69
1401	Pas 5 reg (55 65, 85, 125,	
	151, 181, 241) 10-220	1.49
170	AGC Squetch AMPL DIP	1.20
172	At If Mrsp detector DIP	2.93
373	AM FM 558 Milip TO-5	2.42
376	Pits V Reg mDIP	.68
180	Zw. Audio Amp DIP	1.30
180-8	his Audio Amp mDIP	1.25
381	to Noise Dual preamp DIP	1,75
18.2	to Some Dual preamp DIP	1.75
511	High Slew rate Op Amp	2.95
540	Power driver 10-5	2.95
550	Prec & Reg DIP	1.02
555	limes mDIP	:45
556A	Dual 555 Timer DIP	1.19
560	Phase Linked Loop DIP	3.39
562	Phase torked Loop DIP	3.39
565	Phase Locked Loop DIP 10-5	1.18
566	Function Gen mDIP 10-5	1.95
567	Tone Decoder mDIP	1.95
709	Operational AMP TO 5 or DIP	.26
710	Hi Speed Volt Comp DIP	.35
711	Dual Difference Compar DIP	.26
723	V Reg DIP	.62
733	Dill video AMPL TO-5	1.02
739	Dual th Peri Op Amp DIP	1.07
741 747	Comp Op Amp mDIP TO 5 '41 Dual Op Amp DIP or TQ-5	.12
747	Freq Adj *41 mDIP	.71
1304	FM Mulps Meren Demod DIP	1.07
1 107	FM Mulps Steren Demod DIP	.74
1456	Op Amp mDIP	1.83
1458	Chal Comp Op Amp mDIP	.62
1800	Stereo multiplexer DIP	2.48
1900	Quad Amplifier DIP	.49
7524	Dual core memory sense Amp	.71
7525	Dual rince memory sense Amp	.90
80 38	Voltage contr ou tre	4.16
8864	4 DIG Led Cath Deve DIP	2.25
75150		1.75
75451	Dual Perepheral Dener mDIP	.35
75452	Dual Peripheral Driver mDIP	.35
75453	(151) Dual Periph Driver mDIP	.35
75491	Quad Seq Driver for LED DIP	.71
75492	Hex Digit driver DIP	.80

IC SOCI	ETS all - low	profile	
8 pin	5 .17	24 pin	.42
14 pin	20	28 pin	.59
th pin	.22	40 pen	.69
18 pin	.29		
WIRE W	RAP - go	ld plata	
14 pin	.49		
	_		

- pin					
TTL					
7400	.13	7451	.17	74153	.89
7401	.16	7453	.17	74154	1.20
7402	.15	7454	.17	74155	.97
7403	.15	7460		74156	.97
7404	. 16	7464	.35	74157	.99
7405	.19	7465	. 35	74158	1.79
7406	.20	7470	. 30	74160	1.23
7407	. 28	7472	. 30	74161	.97
7408	.18	7473	. 35	74162	1.39
7409	,19	7474	. 28	74163	1.09
7410	. 16	7475	.49	74164	.99
7411	. 25	7476	.30	74165	,99
7413	.43	7483	.68	74166	1.25
7414	.65	7485	.88	74170	2.10
7416	.35	748b	.40	74173	1.49
7417	.35	7489	2,25	74174	1.23
7420	.16	7490	.43	74175	.97
7422	. 30	7491	.75	74176	.89
7423	.29	7492	.48	74177	.84
7425	.27	7493	.48	74180	.90
7426	. 26	7494	.78	74181	2.45
7427	.29	7495	.79	74182	.79
7430	. 20	7496	.79	74184	1,90
7432	.23	74100	.98	74185	2.20
7437	. 25	74105	.44	74187	5.75
7430	.25	74107	.37	74140	1.15
7440	.15	74121	.30	74191	1.25
7441	.89	74122	.30	74192	.95
7442	.59	74123	.65	74193	.85
7443	.73	74125	.54	74194	1.25
7444	.73	74126	.58	74195	.74
7445	.73	74132	.89	74916	1.25
744b	.81	74141	1,04	74197	.73
7447	.79	74145	1,04	74198	1.73
7448	.79	74150	.97	74199	1.69
7450	. 17	74151	.79	74200	5,45

Data included with order on request. Add \$.30 ea. If item is priced below \$1.00

DECEMBER SPECIALS

TTL		CMOS		LINEAR			MICRO	CPROCESSOR COMPONEN	ITS
7402	\$.12	4001	\$.19	301	mDIP	\$.22	1101	256 BIT STATIC RAM	1.29
7410	.12	4002	.20	733	TO-5	.79	1103	1024 BIT DYNAMIC RAM	.95
7430	.17	4009	.39	739	DIP	.79	2102	1024 BIT STATIC RAM	1.49
7438	.19	4081	.39	741	mDIP	.25	5261	1024 BIT DYNAMIC RAM	.95
7490	.39	74C00	.14	1458	m O IP	.49	F93410	256 BIT BI-POLAR RAM	1.39
74193	.72	74C73	.69	75150	DIP	.95	1702A	2048 BIT PROM	9.95



6 Digit Clock Kit

Temperature

Transmitter Kit

assembly instructions.

Transmitter Kit
Portable, self-contained, solid state temperature transducer. Plugs directly into input jacks of most DVM's (½ centers) to convert DVM to high quality, direct-reading digital temperature meter with a temperature range of >50°C to +150°C and an accuracy of < 25°C. Powered with an internal 9V battery and a self-contained battery test. Suppfied with ½" DIA. Stainless steel probe 6" long with a 4 foot cable. Kit includes all necessary components — PC board, case, battery & assembly instructions.

\$54.95

a Prides Prides Prides Prides Prides Prides

MM5314 with 6 N571 27" displays 2 P.C. boards — Display board may be remote. Internal or wall fransformer can be used. 50-60 Hz, 12-24 hour. Includes all necessary transistors, resistors, capacitors, dlodes, 3 switches and complete assembly instructions.

CK6-3 \$14.95

Optional case available for all of the above clocks. Unlinished redwood designed individually for each clock, internal or wall transformers may be used.



Mark I

Mark I
A six digit clock kit with one double sided
P.C. board accommodates MM5314 clock
chip and 6 FND339 .375" displays. 12-24
hour, 50-60 Hz. Contains all necessary
components, 3 switches and complete
assembly Instructions with schematics.
Connections for remote displays.

Mark I \$13.95

 $\begin{array}{lll} M_{a}rk & l = 2W'' \pm 3V_{1}' \pm 5'' \\ CK6-3 = 2V_{2}'' \pm 3'' \pm 4V_{2}'' \\ CK4-2 = 3V_{2}'' \pm 3V'' \pm 3'' \end{array}$

\$6.95



AUTO CLOCK KIT

6 digits .375" red led's Operates from 12V DC or AC Crystal control for high accuracy No polarity requirement Bapsed time option Pressure switch for time set Supplied with case & mounting bracket
Contains internal 9V battery for operation
of timing circuit (without display)
when removed temporarily from power, Uses 5314 clock circuit Supplied with all necessary

\$33.95

components and assembly instructions COMPLETELY ASSEMBLED \$44.95

TANTALUM CAPACITOR KIT \$19.95



4 Digit Clock Kit

MM5312 and 4 N571 27" displays 12-24 hours, 50-60 Hz. One P.C. board accommodates clock, displays, and all necessary transistors, resistors, capacitors, diodes, 2 switches, complete instructions and schematics for assembly.

CK4-2 \$10.95

Transformer

230 VAC — 12 VAC 50 Hz 4W wall mount (Suitable for clocks and games)

\$6.95





Electronic Games

A great gift idea or for your own family entertainment center. We have available in kit form Electronic Roulette and Electronic Craps. Both kits contain P.C. boards, EED's, all necessary components, case and instructions for easy assembly, (except transformer, 7-15 VAC 300 ma). Included with each kit is a 55 page booklet explaining the entire

Electonic Roulette

Dimensions 61/2" x 61/2" x 11/2" \$23.95

Electronic Craps

تصنية صنية

\$14.95

CMOS					
4000 A	.26	4018A	1,39	4066A	.89
4001A	.25	40 20 A	1.72	4068 A	.44
4002A	.25	4021A	1.10	4069A	.44
4006A	1.35	4022A	.94	4071A	.26
4007A	. 26	4023A	.25	4072A	.35
4008A	1.52	4024A	.89	4073A	. 39
4009A	.57	4025A	. 25	4075A	.39
4010A	.54	4027A	.59	4078A	. 39
4011A	.29	4028A	.98	4082A	.35
4012A	.25	40 30 A	.44	4518A	1.56
4013A	.45	4035A	1.27	4528A	1.56
4014A	1,27	4040A	1.39	4585A	2.10
4015A	1.27	4042A	1.47		
40 16 A	.48	4049A	.59		
40 17 A	1.01	4050 A	.59		

		_
CLOCK	CHIPS	
	6 digit multiplexed 8CD, 7 seg, 12-24 Hr, 50-60 He — 28 pin	4.45,
	4 digit multiplexed BCD, 7 seg, Ipps. 12-24 Hr. 50-60 Hz — 24 pin	3.95
	6 digit multiplexed 12-24 Hr, 50-60 Hz 24 pin	4.45
	4 digit, 12-24 Hr, 50-60 Hz, alarm 40 pln	4.95
537AA	4-6 digit, 12 hour, 60 Hz snooze alarm brightness control capability, alarm	
C 1700 1	tone output — 24 pin 6 digit, 12-24 Hr, 50-60 Hz, slarm,	4.95
	timer and date circuits — 28 pin	5.95

CALCULATOR CHIPS	
CT5002 12 digit, 4 function fixed de-	clmal
battery operation 40 pin	1.95
CT5005 12 digit, 4 function plus mer	nory, fixed
decimal — 20 pin	2.49
MM5725 8 digit, 4 function, floating of	lecimal
18 pin	1,98
MM5736 6 digit, 4 function, 9V batter	y
operation — 18 pin	2.95
MM5738 8 digit, 5 function plus mem	ory and
constant floating decimal, 91	battery
operation — 24 pin	3.95
MM5739 9 digit, 4 function, 9V batter	y
operation — 22 nin	2 00

4.7	40 35V .3 40 16V 6. 40 16V 1	8 utd 69	10 wid	25V		35V 30V 6V
OPTO	ISOLA	TORS				
MCD2		to isola				1.09
MCT2	Op	to Isola	or tra	nsist	DF	.70
7405 HP508. 7416	5 dig	it .11 re	q red q red			1.79 3.49 3.25 1.79
_	AL DEV		-	-		2.9
546	AM Rac				tem D	

SPECI	AL DEVICES	
372	AF-IF Strip Detector DIP	2.93
546	AM Radio Receiver Subsystem DIP	.75
1310	FM Stereo Demodulator DtP	2.90
1496	Balanced Modulator-Demodulator	.99
1800	Stereo multiplexer DIP	2,48
ULN2208	FM Gain Block 34db (typ) mDIP	1,18
ULN 2209	FM Gain Block 48db (typ) mDIP	1.35
2513	Character Generator 641815 DIP-24	10.20
3046	Transistor Array DIP-14	.73

DISPLA	VS	DISCRE	TELED"	S
MANI	\$1.95	ME4	5 .29	
MANZ	1.95	MV 50	.12	
MANIA	. 19	N\$L100	.12	
MANS	2.25	NSI 101	.12	
MANE	2.49	NSI 102	.15	
MAN7	1.49			
MANE	2.25	MV 5020		
MANGO	2.25	RED	.15	
Dt 10A	2.19	GREEN	.15	
FND 500	1.89	AMBER	.15	
N571L	1.39	CLEAR	.15	



IC BREADBOARD
Accommodates 5 16 pin IC's with additional Interconnection holes. 1/16" phenolic with library plated commor circuits. 2 5/16" ± 6 9/16" # 7 80 ee

UNIVERSAL BREADBOARD

UNIVERSAL BREADBUARE Silver plated copper circuit board 3-3/16" x 5-1/16", 2 rows of 27 holes for DIP IC's space for transistors, resistors & capacitors

resatile and simple for bread loarding IC circuitry \$1.50.00

FREE CATALOG AVAILABLE ON REQUEST

The above prices do not include any taxes leviable by a purchasers country of residence.

The prices as listed are in Australian dollars. Send bank cheque with order, fir international postal money order is used send receipt with order. Shipment will be made via air mail — postage paid — within three days from receipt. Add \$1.00 to cover shipping and handling if order is less than \$10.00.

INTERNATIONAL ELECTRONICS UNLIMITED



P.O. BOX 3036 / MONTEREY, CA. 93940 USA PHONE (408) 659-3171



We'll print your 24 words (maximum) totally free of charge. Copy must be with us by the 8th of the month preceding the month of issue. Please, please write or preferably type your adverts clearly, using BLOCK LETTERS.

If, like many of our readers, you'd prefer not to cut up your copy of ETI, just make a copy of the relevant part of this page. Please make it the same size as the original — and write your copy using BLOCK LETTERS.

send your ad to — ETI MiniMart, Modern Magazines, 15 Boundary Street, Rushcutters Bay, NSW 2011.

BWD 506 OSCILLOSCOPE unused as brand new latest upgraded bandwidth 20 MHz vert. & 2.3 MHz horiz. \$400 complete. Some extra circuits. Cole, 5 Belmont Rd., Glen Waverley 3150 (03) 232-3626.

MELBOURNE HI-FI FANS. The Recording Society of Australia meets monthly for lectures and discussions for further information please ring after hours (03) 994185 or (03) 4591717.

SELL: EX-ARMY RADIOS 2 x 62, 2 x PRC10, 4 x A510, 2 x Rediphon A-43R, goers with handbook. \$20 each. Br. Flint, St. Patrick's College, Ballarat, (053) 311-688.

SALE. Colour TV picture tube, type A66-140x, plus yoke and other chroma components. Phone 451 9867, \$250 o.n.o., R.L. Carden 3 Merrilee Crescent F'Forest 2086.

WANTED ONE RADIO commercial receiver in good condition. Write to Barry Paton, Macksville Rd, Bowraville, NSW 2449 Australia.

MAINTENANCE MANUAL for US Army signal corps receiver BC312 or BC342 wanted. Pay cash. Brian Nobbs, 9 Loftus Street Bundeena 2230 Phone B.H. (02) 600 6408.

WANT TO BUY permeability tuner module suitable for syncrodyne receiver, June 1975 Electronics Australia, A.T. Scott, 152 Oxford Street, Bulimba, Brisbane, 4171. Phone 399 1243 weekdays.

SMALL VALVETESTER or schematic diagram wanted. Allison P.O. Box 55 Newborough 3828.

WANTED: PARABOLIC DISH size 18 inches to 3 feet. Any light material. For audio purposes. Price to R. Lockerbie, Cameron St, Merimbula, NSW 2548.

FOR SALE: AFX car racing set \$20.00. Also new transformer to suit \$10.00. Michael Woodward, 14 Webster Str, Dandenong, Vic. 3175.

P.C. BOARD (1 oz.cu. 1/16in. F. glass). 3in. wide, S. side, 5c/in. (cut to size) + P&P. 7.75in. x 45in., D. Side, \$4.00. Ian Turnbull, 2 Brenda Ave, Lidcombe, Ph. (02) 649-8956 A.H.

SALE: Kokusai MF-455-lock mechanical filter. Bought two months ago. Never used. With data and specifications. \$30 o.n.o. P. Fuller, 24 Penman Street, New Lambton, N.S.W. 2305.

FOR SALE: E.T.I. HIGH POWER STROBE (Built and Tested) \$30. Also 5" Audio Oscilloscope Excellent Condition \$35. Phone: Sydney 48-6383.

WANTED RTTY DEMODULATOR, G. Glendinning 4 Hayes Lane Mackay Qld 4740.

FOR SALE: Two Kyokuto FM transceivers. Synthesized 5 kHz channels 144 MHz to 148 MHz 10W output perfect condition. Complete offers. Roger Harrison P.O. Box 57 Rozelle 2039.

WANTED: Collins KWM2A transceiver with power supply. Will pay good price for rig in good condition. Write Roger Harrison, P.O. Box 57 Rozelle 2039.

SUPER TIGRE 9.15.RV diesel cost \$43 sell \$30. Fox 19 Glo cost \$20 sell \$15 both new Lockerbie Cameron St, Merimbula 2548.

FOR SALE: Complete and working baudot teleprinter plus another for parts. \$80. Phone 891450. A. Peek, 10 Gale St, Woolwich Sydney. 2110.

FOR SALE ICOM IC22 CH,B,8, \$150 Robot Model 70A SSTV monitor \$414. or swap both for either TS700A, multi 2000A. J. Hennell 17, Orange St, Pendle Hill 631-1269.

WANTED: VALVE TESTER, old radio books, valves, etc. price details 464259. 48 Newcastle St, Rosewater, SA 5013.

FOR SALE: TV game play tennis, football, with sound effects, on any T.V. \$55, Tim Turner, 98 Georges River Cres. Oyster Bay Sydney 5288172.

A.W.A. No. 11 TRANSCEIVER. All valves +5 spares included. Bandwidth 4.2-7.5 MHz. Needs power supply, \$45 o.n.o. Apply A. McEwan, 7 Nioka Avenue, Keiraville. 2500 WOLLONGONG 29 7636.

SELL: Realistic cassette deck. play only type 8 months old. \$28. Cost \$40 new. M. Kenny 4/12 Cambridge St. West End 4101 Brisbane.

ASR33 Teletype model ASR33 with tape reader punch. Recently refurbished. V. good condition \$700 449 5885 White 9 Tudor Place St. Ives NSW.

SELL: EDUC 8 COMPUTER, additional 1'0 display, input unit. Plus unwired keyboard, tapepunch, reader, goodies, chips, etc. Suit experimenter \$350. P. Christie 20 James St. Adelaide. 223-2296.

-CONDITIONS -

Name and address plus phone number (if required) must be included within the 24 words allowed.

Reasonable abbreviations, such as 25 Wrms, count as one word. Private adverts only will be accepted. Please let us know if you find a commercial enterprise using this service.

Every effort will be made to publish all adverts received — however, no responsibility for so doing is accepted or implied.

PL	EASE US	E BLOCK L	ETTERS	

CICCTONICS TODAY SERVICES ADVERTISERS INDEX

READERS' LETTERS

We make no charge for replying to readers' letters, however readers must enclose a foolscap-size stamped addressed envelope if a reply is required. Queries concerning projects can only be answered if the queries relate to the project as published. We cannot assist readers who have modified or wish to modify a project in any way, nor those who have used components other than those specified.

TELEPHONE QUERIES

We regret that we cannot answer readers' queries by telephone.

SUBSCRIPTIONS

Electronics Today International can be obtained directly from the publishers for \$14.00 per year (including postage) within Australia.

The cost for countries outside Australia is \$14.65 including postage (surface mail). Airmail rates will be quoted on application. Subscription orders and enquiries should be sent to the address below.

Our subscriptions dept can supply most back issues of ETI for the twelve months preceding the date of this current issue. Some earlier issues are also available.

The price of back copies is currently \$1.00, plus 40 cents postage and packing. Please address orders to Subscriptions Dept, Electronics Today, 15 Boundary St, Rushcutters Bay, NSW 2011.

Photostats of any article ever published in ETI can be obtained from our subscription dept (address above). The price is currently 45 cents per page including postage.

Material is accepted from time to time from outside contributors. Payment is based on quality and is paid 30 days after the date of publication. Constructional projects will be considered for publication but the standard of design must be to fully professional level. All material must be typed using double spacing and wide margins. Drawings, circuit diagrams etc need not be to professional standards as they will be redrawn by our staff. It is advisable to contact the Editor before submitting copy

A large stamped addressed envelope must be included if unsolicited material is required to be returned.

ADVERTISING QUERIES

Queries concerning goods advertised in ETI should be addressed directly to the advertiser - not to ourselves.

NEWS DIGEST

News Digest items are published free of charge. Manufacturers and importers should send material at least four weeks before the date of publication. Photographs should be of high contrast and preferably at least 100 by 150 mm. Press releases must be of a factual nature - these pages are not free advertising. The Editor reserves the right to accept or reject material at his discretion. Preference will be given to components and equipment of an essentially practical nature.

BINDERS

Binders to hold 12 issues of ETI are available from our subscription dept (address above). Price is \$4.50 (plus 80 cents postage NSW & ACT - or \$1.50 all other States)

The contents of Electronics Today International and associated publications is fully protected by international copyright under the terms of the Commonwealth Copyright Act (1968).

Copyright extends to all written material, photographs, drawings, circuit diagrams and printed circuit boards reproduced in our various publications. Although any form of reproduction is technically a breach of copyright, in practice we are not concerned about private individuals constructing one or more projects for their own private use, nor by pop groups (for example) constructing one or more items for use in connection with their performances.

Commercial organisations should note however that no project or part project described in Electronics Today International or associated publications may be offered for sale, or sold, in substantially or fully assembled form, unless a licence has been specifically obtained so to do from the publishers, Modern Magazines (Holdings) Ltd or from the copyright holders.

A&R Sonar	4	2
A&R Transformers		
Aero Flectronics		8
Aero Electronics		
Agra	ш	19
Akai	2	24
Akai	6	7
Amateur Comm. Advance		"
Ampec Eng	5	14
Applied Technology 30 44	4	15
Audle Feeinger	1	
Audio Engineers	٠.,٤	5U
Auriema	. €	33
Automation Statham		c
Automation Statuani		. 3
Autotronics	10)8
Bail Electronics	5	n
Cadana		-
Cadenza	1	12
Cashmore Sound		
Chan Marshandiaina		-
Chan Merchandising	2	1
Cirtec	.3	14
Cirtec Conyoy 23,92,	10	0
25,52,	10	יסי
Danish Hi-Fi 90 Dick Smith 10,34,36-37 Diggerman Dynamic Imports	,9	11
Dick Smith 10 34 38-37	9	4
Diggerman	É	á
Disamin Inc do		7
Dynamic imports	.1	2
Evs Aust	10	7
Electrocraft	9 4	2
Electronic Agencies		
Electronic Concepts	-1	q
Einetzonia Dinapada	4.0	Š
Electronic Disposals	II.	12
Electronic Disposals Electronic Enth.Emporium	. 7	'3
Emac	11	3
Emana		S
Emona		ø.
Ferguson Transformers	.4	12
Golden Rule	10	17
Golden Rule Haco Harman 55		ć,
Users	5 11	02
narman5	5,	55
HI-FI MUT		7
Hudson Bay. Instant Component Service Int. Corres. Schools Int. Electronics Unlimited		2
11003017 Day	٠.	٠,
Instant Component Service		74
Int. Corres. Schools	1	39
Int Electronics Unlimited	4	10
The Credition of the Control of the		10
Jacoby Mitchell Jaycar	1	13
Javcar	11	DF
Kent Hi-FI		7
Neitt File I		. 4
Leroya		46
Leroya-Stanton Logan Brae		20
Logge Proc	4	10
coyan orae	1	J
M.S. Components	1,1	15
M.S. Components 14 Metropolitan Radio Service 14	1	16
Nobula	40	36
Nebula Paramount/Appollo	11	10
Paramount/Appollo	4	13
Philips 78 79 81	8	2
Philips	10	0
r loneer	12	U
Protector Alarm System	10	5
Radio Despatch	2	3
Rolland Coan	-	-
Roland Corp	,D	Э
Ron Chapman	.1	2
Royston		
Cohtronice	٠,	÷
Sabtronics	,2	9
Sideband	10	4
Star Delta	10	0
Con Floration	ıV	0
Sun Electric	11	2
Sweden International	5	7
Technicraft	10	ċ
Technicraft	ı۷	0
Techniparts	11	4
Vicom	10	R
Video Hi-Fi	10	č
West a Feeti	U	0
Warburton Franki Watson Victor	11	4
Watson Victor 25 83	9	9
World Record Club	iń	2
TOTAL TROUBLE CIUD	ıU	6

A MODERN MAGAZINES PUBLICATION

Publisher Collyn Rivers Managing Director Secretary Marketing Services Manager Subscriptions & Circulation Arnold Quick Charles O.Leary Alex Macleod John Oxenford

Manager
ADVERTISING
Sydney: Bob Taylor (Advertising Manager)
Geoff Petschler (NSW Manager)
15 Boundary St., Rushcutters Bay, 2011.
Tel 33-4282. Telex AA27243 (MODMAGS)
Melbourne: Tom Bray, Poppy Davis, Suite 24,
553 St. Kilda Rd, Melbourne. Tel 51-9836
Brisbane: David Wood, 11-14 Buchanan
St, West End. Brisbane. Tel 44-3485
Adelaide: Ad Media Group, 68 North Terrace,
Kent Town 5067. 42-4858. Adelaide: Ad Media Group, 68 North Terrace, Kent Town 5067. 42-4858. Perth: Aubrey Barker, 38 Mounts Bay Rd. Tel 22-3184 Tokyo: Genzo Uchida, Bancho Media Service, 15 Sanyeicho, Shintuku-Ku, Tokyo 160. London: Electronics Today International, 25-27 Oxford Street, London WIR 2NT. Tel (01) 434 1781/2.

PRODUCTION Production Manager Art Director

Bob Izzard Jim Hattersley Maree Stanley

Acoustical Consultants Louis A. Challis & Associates

Project Design Nebula Electronics

Electronics Today International is published by Modern Magazines (Holdings) Ltd, 15 Boundary St, Rushcutters Bay, NSW 2011. It is printed (in 1976) by Wilke & Co. Browns Road, Clayton, Vic and distributed by Australian Consolidated Press.
*Recommended price only. Copyright.



Agfa Super Ferro Dynamic — the sound safe — will record and store your music safe in sound, ready for when you want it. And we mean all the music.

The outstanding performance of Agfa SFD is achieved through the use of a particular form of ferric oxide particle that is uniform in shape and size. The second factor is an Agfa technique that enables more particles to be deposited per sq. mm of tape, with each particle separated and in line to eliminate cross-over interference.

The advanced technology of the Super Ferro Dynamic tape results in five big

- Improvements:

 1. Reduced background noise.
- Better maximum output level.
 Improved dynamic range.
- 4. Improved high frequency output level.
- 5. Reduced harmonic distortion.

*Registered trademark of AGFA-GEVAERT Antwerp/ Leverkusen.





You want good high fidelity sound reproduction. But, you don't want to expend all your time and energy (not to mention your bankroll) on mixing and matching individual audio components. Well, Pioneer has done it again.

For those who want great stereo listening without getting lost in an electronic jungle, we are pleased to introduce our MS-6500 stereo system. Everything you need to play anything you want. All in one beautifully designed package.

At the heart of the MS-6500 is an outstanding AM/FM stereo receiver. In the amplifier, continuous power output is 18 watts per channel (RMS).

More than enough to fill your listening room with great sound. In the tuner, FM sensitivity is a powerful $1.9\mu V$ and the S/N ratio is a hushed 73dB (mono). Stable reception is virtually guaranteed by the presence of advanced PLL circuitry.

Playing your records is easy. The full size turntable features a sensitive tone arm with cartridge plus the added convenience of auto-cut and return.

Multi-source enjoyment is always available with the built-in cassette deck. All controls are user-oriented and the auto-stop mechanism offers protection for both tape and deck.

To make things complete, the

MS-6500 includes a pair of balanced three-speaker, three-way systems. Full rich bass from the big 20cm (8 inch) woofers is enhanced by the solid bass-reflex cabinets.

Pioneer's new MS-6500 stereo system. Just plug it in, turn it on and save your time for enjoying truly great sound.

Pioneer Electronics Australia Pty. Ltd., 178-184 Boundary Road, Braeside, Victoria 3195, Phone: 90-9011, Sydney 93-0246, Brisbane 52-8231, Adelaide 433379, Perth 76-7776

PIONEERleads the world in sound.