wireless world

NOVEMBER 1975 35p

Teletext decoder
Audio Fair

CEEFAX 100 Thu 14 Aug 19 26/15

FEEFax

Headlines 101
Home News 103
Home News 104
Fore: an Brief 105
News In Brief 106
Form News 107
Consumer News 108
People 109

DETRILS OF
Travel, Heather
Travel, News
BBC News
Business and
Electronics 120
Sport
Events Pages
Consumer Pages
Gardening

between sam and spm would contain magazine would contain magazine TV Channel

Australia 941.20
Balgium Fr. 61.50
Canada 91.50
Danmark Kr. 11.00
Finland Fmk. 6.20
Germany Dm. 4.50
Greece Dr. 45.00
Hotland Dill. 4,50
Italy L. 900
Malaysia MS3.25
New Zealand 9NS1.20
Norway Kr. 10.00 incl. moms
Portugal Esc. 40.00
South Africa R. 1.10
Spain Ptas 80.00
Sweden Kr. 6,90 incl. moms
U.S.A. \$1.50



Automatic fm/am Modulation Meter

How long does it take for you to make a series of modulation tests with the meter you are using? The M.I. TF 2304 Automatic Modulation Meter eliminates at least five manual operations for each test and even more per test when a series of measurements is to be made. That can save you hours in a production day.

When connected to a transmitter, the TF 2304 automatically tunes to the carrier frequency and automatically sets the level, all within a few seconds. Exceptionally efficient screening and a very low distortion mixer ensure locking to the wanted signal. It is only necessary to select the required mode and range and the meter will read either deviation or % depth. L.E.D. lamps indicate if the signal level is too high or low and a push-button inserts a 20 dB attenuator to extend the maximum input level to 1 watt.

The basic frequency range is 25-1000 MHz and there are 8 peak deviation ranges covering 1.5 kHz f.s.d. to 150 kHz f.s.d. and a.m. depth ranges of 30% and 100% f.s.d. all with a modulation frequency range of 50 Hz to 9 kHz. Modulation symmetry can be checked by push-button selection of positive or negative deviation and peak or trough amplitude.

The accuracy of modulation measurement is \pm 3% of full scale so transmitter deviation can now be set close to the permitted maximum with a consequent

increase in efficiency.

The TF 2304 can be operated either from mains or internal rechargeable battery. It's small and light and there's a comprehensive range of accessories including a carrying case.

The price will pleasantly surprise you. Ask for full details.

mi: THE AUTOMATIC CHOICE

MARCONI INSTRUMENTS LIMITED.

Longacres, St. Albans, Hertfordshire, AL4 0JN. England. Telephone: St. Albans 59292. Telex: 23350.

A GEC-Marconi Electronics Company.

wireless world

Electronics, Television, Radio, Audio

NOVEMBER 1975 Vol 81 No 1479

Contents

498 Wireless World Teletext decoder by Philip Darrington

505 The consultants by John Dwyer

508 H.F. predictions

509 November meetings

510 News of the month

IEE to leave CEI Buy British audio campaign Push-button phones available

512 Letters to the editor

Vanishing component shops Sorting out signs

515 Audio Fair preview

519 Circuit ideas

One-shot timer Variable voltage-ratio converter Thermal overload cut-out

521 International radio and television exhibition

525 Television tuner design — 2 by D. C. Read

529 Crossover networks and phase response by S. K. Pramanik

533 Optical sensor ignition system by H. Maidment

537 Literature received

538 Research notes. Sixty years ago

539 More from the Berlin show

540 World of amateur radio

541 Transmitter power amplifier design — 3 by W. P. O'Reilly

545 New products

a98 APPOINTMENTS VACANT

all6 INDEX TO ADVERTISERS

Price 35p (Back numbers 50p, from Room 11, Dorset House, Stamford Street, London SE1 9LU.) Editorial & Advertising offices: Dorset House, Stamford Street, London SE1 9LU.

Telephones: Editorial 01-261 8620; Advertising 01-261 8339.

Telegrams/Telex, Wiworld Bisnespres 25137 London Cables, "Ethaworld, London SEI."


Subscription rates: 1 year, £6 UK and overseas (\$15.60 USA and Canada); 3 years, £15.30 UK and overseas (\$39.80 USA and Canada). Student rates: 1 year, £3 UK and overseas (\$7.80 USA and Canada); 3 years, £7.70 UK and overseas (\$20.00 USA and Canada).

Distribution: 40 Bowling Green Lane, London EC1R ONE. Telephone 01-837 3636.

Subscriptions: Oakfield House, Perrymount Rd, Haywards Heath, Sussex RH16 3DH. Telephone 0444 53281.

Subscribers are requested to notify a change of address four weeks in advance and to return envelope bearing previous address.

© I.P.C. Business Press Ltd. 1975



This month's front cover shows a colour TV receiver displaying a Teletext page, processed by the Wireless World Teletext decoder seen on top of the set (see page 498). (Receiver lent by Thorn Television Rentals)

IN OUR NEXT ISSUE

Microprocessors for computer control. What they are and how they work, with a table of types on the market


New audio amplifier design uses "current dumping" output transistors and feedforward distortion correction

Interference from pocket calculators can cause trouble. Measurements of electromagnetic radiation from three named calculators

SIXTY-FIFTH YEAR OF PUBLICATION



When flashover is the danger. Use EEV spark gaps.



Photograph courtesy of C.E.G.B.

You name it. EEV spark gaps can stop it from happening.

Our range covers any voltage from 400-40,000V and handles powers up to 15 kilo joules. Types are available in glass or ceramic envelopes.

EEV spark gaps are very rugged and will work in any environment, unaffected by dust, damp or atmospheric changes. They are also compact, consistently dependable and long-lasting.

We make 2-electrode and 3-electrode types, and the whole range covers many applications including:

Flash-over protection. Crowbar protection circuits. Protection from transient phenomena. Protection circuitry for s/c drives for

thermionic tubes.

Capacitor discharge circuits. Firing circuits. Relaxation oscillator circuits for gas ignition equipment. Ouench circuits. TIG welding equipment.

For data and any help you need, write or 'phone EEV at the address below.

Right, GXQ400, a crowbar protection device and GXU40, for protection circuits in ground air communications equipment.



EEVand M-OV know how.

wireless world

Editor: TOM IVALL, M.I.E.R.F.

Deputy Editor: PHILIP DARRINGTON Phone 01-261 8435

Technical Editor: GEOFFREY SHORTER, B.Sc. Phone 01-261 8443

Assistant Editors: BILL ANDERTON, B.Sc. Phone 01-261 8620 BASIL LANE Phone 01-261 8043 MIKE SAGIN Phone 01-261 8429

Production: D. R. BRAY

Advertisements:
G. BENTON ROWELL (Manager)

KEVIN BURNAL Phone 01-261 8515

ROGER PORT

A. PETTERS (Classified Advertisements) Phone 01-261 8508 or 01-928 4597

JOHN GIBBON (Make-up and copy) Phone 01-261 8353

I.P.C. Electrical-Electronic Press Ltd Publisher: Gordon Henderson

The dugs of war

It's a sad comment on our times that you can now get a degree in destruction. To be more precise, an M.Sc. in guided weapon systems, under the auspices of the Council for National Academic Awards. Look into the olive-grove of Academe and what do you see but a war-head pointing out at you.

This little fact is only a symptom of our permanent involvement in war technology. To adapt Von Clausewitz's famous saying, "Peace is nothing more than the continuation of war by other means." Commentators speak nowadays of "the industrial-military complex" and by this they mean that certain parts of manufacturing industry have become closely identified with, and commercially dependent upon, the production of military equipment. This is certainly true of electronics. The art of war has come to depend on rapid communication and information processing, continuous surveillance and accurate control of mechanisms. And why? Because electronics has made these things possible. But electronics technology itself has been greatly developed by the pressures of actual wars — for example radar and the electronic digital computer in the 1939-45 war — and it continues to be stimulated by our fear of aggression and our consequent need to maintain the nuclear and military balance of power. It is really a chicken-and-egg situation.

Even though the basic drives in this reproductive cycle are fear and profit, it is possible to draw up an impressive list of benefits. For example, one of the significant "spin-offs" of nuclear missile development was the integrated circuit. This has produced a revolution in the design of electronic equipment. Calculator chips, microprocessors, counters, decoders and the like have made possible, simply and cheaply, the kind of information processing operations which, in the days when there were only discrete active devices, would have been quite inconceivable in domestic and industrial applications. Military electronics business is becoming an important factor in the economy of industrial countries. In the UK the Ministry of Defence is the biggest single customer for electronics. Profits are made, dividends are issued, jobs are created, and the export of the military equipment helps to pay for the import of essential raw materials and food.

Although engineers and technologists are beginning to show concern about the effects of their work on the environment, they seem not to be worried by the use of their technologies for destroying life and property. Perhaps we have been bamboozled by the use of the word "defence" as a euphemism for war. More likely, we are just too far away to see the blood being spilt. Anyway, "it's just a job." As long as the milch cow of defence expenditure continues to provide a steady flow of cash there will be plenty of us — individuals and firms — lining up and ready to feed off it, without looking too closely at the implications.

Wireless World Teletext decoder

1 — The background

by Philip Darrington

The first of a series of articles on the Teletext television information display system and the construction of a decoder for use with domestic television receivers.

In succeeding articles of this series we shall describe the design and construction of the *Wireless World* Teletext Decoder. But, before we do that, it seems only sensible to make sure that readers are up to date with current activity in the field and have an idea of other systems which have been proposed. We will also describe the basic operation of Teletext and mention the techniques used to decode the transmissions for display on a domestic television receiver.

In the early years of "wireless", the vision of millions of people being entertained by transmissions was just not credible. Television was thought to be sheer science fiction and wireless itself was for the transmission of vital information. Even if it had been possible to communicate phonically, that was not the idea at all — ships were the real users of radio and if amateurs could derive pleasure from listening to marine morse traffic or Eiffel Tower time signals, so much the better.

Then, of course, radio telephony was developed and the entertainment possibilities were recognized. It is now an extraordinary and rather depressing fact that out of the few thousand megahertz available for radio transmission, nearly 600MHz are taken up by broadcasting stations, most of which put out entertainment of one sort or another. Sound is reasonably restrained in its use of bandwidth, but television occupies 566MHz - a staggering figure, particularly as the television signal contains so much redundancy. Anything designed to make better use of this signal is to be welcomed and Teletext is one way of doing that, in that a previously unused part of the waveform is used to transmit more information.

Many ways of using television transmissions to better effect have been proposed^{1, 2}. Since the early sixties, test signals inserted in the field blanking interval have been in common use, and have been supplemented by coded data

transmitted on lines 16 and 329 of each frame³. It apparently did not, at the time, occur to ORTF, who originally used the system, that the technique could be developed to allow the transmission of visible information, but the system was used for switching remote transmitters, identification for remote supervision purposes, etc.

Other systems of transmission aimed at "still" display, with or without sound and in colour or monochrome depend on the exclusive use of a television or sound channel. For instance, the NHK "A" system4 is able to carry over 50 channels of colour still pictures, with sound, in the bandwidth of one normal television channel. The pictures are transmitted at the rate of one still per frame, together with a code to enable a magnetic disc memory in the receiving equipment to record a selected frame, which is then continuously replayed. Sound is multiplexed with video information and transmitted in the frame

The NHK "B" system falls into the multiplexed television channel ca'tegory, using uncoded signals. Three unused lines per field are used to transmit three lines of a still picture, which is magnetically recorded at the receiver. Sound is transmitted by the use of additional sound carriers at low level, spaced further in the spectrum from the vision channel than the original sound carrier.

In 1971, W. D. Houghton of RCA described the Homefax⁵ system in which additional information was multiplexed with a broadcast television waveform to produce "hard copy" from an electro-optical printer, using a cathode-ray tube to produce the "printing" on Electrofax paper. The information, uncoded, was carried in an unused vertical interval line and transmitted in the normal way — each of these lines producing part of one line of a row of print on the receiver paper. Transmission tests of this system had been carried out in 1967, and improve-

ments were being carried out in 1970. A method of data transmission not using the vertical blanking interval⁶ was described by P. T. King of Hazeltine Research, Inc., at the SMPTE Technical Conference in 1973. In this system, known as an "add-on" type, a low-level subcarrier was inserted on the vision signal at an odd multiple of half the line frequency, a method which is well known in colour television circles as a method of avoiding interference between two signals in a common waveform. The added signal is shifted in phase from line to line and the visible effects are reduced. The actual frequency is chosen to be between 2 and 3MHz in the NTSC standard, because radiated energy is at a minimum in that region in a typical picture. The data signal is biphase modulated at 21 kilobits per second and at the receiver is synchronously detected, the data decoded and used to operate a character generator, which can, for example, produce subtitles in languages using the characters available.

These two techniques — the use of previously blank lines in the vertical blanking interval and the provision of a character generator at the receiving end — paved the way for Teletext. A system of this kind is able to carry more information, more flexibly, by leaving the receiver to do rather more of the work than an analogue or uncoded digital system. If the transmitted signal is made to carry instructions to the receiver on what to do, the receiver can then hold much of the information in store, releasing it when commanded to do so.

Peter Hutt of the IBA described an embodiment of this principle in a paper read to the IPC, 1972⁷. The system was named SLICE and was primarily intended for the labelling of programmes with a source identification. The information was carried on lines 16 and 329 in the form of 112 binary digits per line and, at the receiver, was read

into a memory where a complete message was assembled. SLICE was the fore-runner of ORACLE and CEEFAX. (Hutt mentioned the possibility of a domestic information service in his paper.)

Teletext

ORACLE was developed by the Independent Broadcasting Authority in the light of its experience with SLICE and the BBC announced their own system, which was very similar and bore the name CEEFAX. (ORACLE is an acronym - Optional Reception of Announcements by Coded Line Electronics — CEEFAX is See Facts as pronounced by an adenoidal dyslexic.) There is little profit in trying to decide which organization hit upon the idea first, or which was on the air first, as the two were quickly and sensibly to agree on a common standard of transmission, in conjunction with BREMA8. Both names will probably continue to be used for each organization's broadcasts, but the generic term "Teletext" is now common, and will be used henceforth. Teletext has been broadcast on the present standard since September 1974 - the beginning of a two-year experimental period. The system uses a multiplex-with-vision type of transmission and uses lines 17 and 18/330 and 331 to carry coded information. There is no accompanying Teletext sound.

Before proceeding further, a look at the facilities offered by a Teletext transmission and a résumé of some of the specification will be a help when considering the equipment needed in the receiver. Briefly, the Teletext page consists of 23 rows of 40 characters each, plus a page header, which is only partly displayed. As seen in Fig. 1, the header gives the name of the service (Ceefax or Oracle), the page number, the date and the time. The time display is continually changing and is always visible.

Visible characters are either capitals or lower-case letters assembled on a 7× 5 dot matrix and in one of six colours or white: diagrams or low-resolution "pictures" can be assembled by the use of a block of cells on a 3 × 2 pattern, each of which can be "on" or "off", in colour. A variety of other symbols (commas, brackets, @, £, etc.) can also be shown, and the set of characters is known as the ISO-7 code, which is a version of the ASCII code with some of the "National usage" characters substituted. Characters can be made to flash on and off, though our own feeling is that this will be used rather less when the service is finally in use than it is now, if it infuriates other people as it does the writer.

The Teletext editing teams can use the pages in three different ways, the norm being single pages which appear when selected by the viewer at any time and which are up-dated perhaps once or twice a day. A second type is one of a

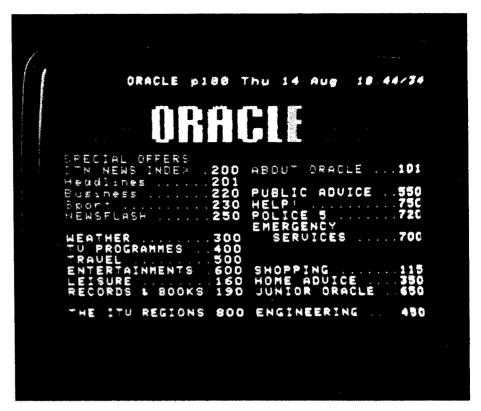


Fig. 1. The main index page (p. 100) of ORACLE for August 14, 1975, produced by the W.W. decoder on a Thorn colour receiver.

group of, perhaps, four such pages which change at about one minute intervals. They will usually be on a related topic, such as sport, and are identified by the letters A B C or D, the relevant letter being in a different colour so that the viewer knows which point in the set of pages has been reached. This type is really the same as the first variety, but pages are changed automatically at minute intervals. The third kind of page can be selected by the time-code on the header, so that it can be received, placed in store and read out at a convenient time.

The data to be displayed can be presented as a complete page or, in the case of news flashes or subtitles, can be inserted in a blank rectangle on the screen, leaving the rest of the picture visible. The full page can be superimposed on the picture, but in our experience this is a good way to ruin one's eyesight.

A typical magazine has the capacity of 100 pages. Four lines are transmitted per television frame and there are 24 lines per Teletext page. A full magazine would therefore take 600 frames or 24 seconds to cycle. The BBC and IBA appear to differ on what they consider acceptable access times; the BBC suggest a typical time of 12 seconds (for an unspecified number of pages) while a recent check on Oracle gave an access time of 28 seconds for well over 100 pages. The theoretical time can be reduced considerably by not transmit-

ting blank lines, a practice which is already followed by the IBA and which the BBC intend to change to shortly (they already omit blank lines at the bottom of a page).

To select a Teletext page, one first switches the signal path through the decoder, selects a page by means of thumbwheel switches or a set of push-buttons and waits for the selected page to be assembled.

Teletext signal

The method of transmission of the Teletext data is of interest at this point. As has been said, the data signals are carried by lines 17 and 18 and the corresponding lines in the alternate field, 330 and 331. The choice of lines is influenced by the need to avoid the early part of the vertical blanking interval and the few lines near the start of the video signal (lines 23 and 336). If early lines were used, it is possible that data would appear on the field flyback on some receivers and if lines later than 18/331 carried the information, receivers with incorrect picture height adjustment or with a downward-shifted picture might show the data as an extremely "busy" pattern of dots at the top of the screen - this sometimes occurs even with the present line allocations. A further reason for avoiding lines 19/332, 20/333 is that they are currently used for insertion test signals, which are often visible but, being static, are not obtrusive.

A form of binary code is used for the data, known as non-return-to-zero, which possesses the advantage over a complemented-element code of a reduced bandwidth requirement. As its name suggests, the resulting waveform is not a continuous train of pulses, but rather a series of voltage levels. A

typical sequence is shown in Fig. 2(b), where it is seen that a "1" level does not automatically return to zero at the end of the pulse and if the succeeding level is also 1, the voltage merely stays up — similarly with a succession of "0". One result of this is seen in Fig. 2(c) where a train of the form 0 1 0 1 0 1 etc. turns out to be a square wave at half the repetition frequency of the clokc. As transmitted the pulses are "raised-cosine" in form and the square wave becomes a half-clock-frequency sinusoid.

The diagram in Fig. 3 shows one line of the complete picture frame. A complete line occupies $64\mu s$, of which about $12\mu s$ are taken up with the synchronizing pulse, back porch with colour burst and front porch. The first 40 of the 360 bits are concerned with clock synchronization (in a manner similar to that of the colour burst), a series of bits which constitute a "start" sequence and 16 bits for control and row address information. The rest of the line contains 320 bits for display and control. Figure 4 shows the layout of information in the line.

Coding

All transmission paths are subject to errors, and television has its share. Noise can be a problem, but the type of distortion caused by multipath propagation is perhaps the deadliest source of error. Both BBC and IBA have done work on this in the U.K., Sweden and Germany, and have come to the conclusion that Teletext transmissions are fairly robust, but require a good performance in the receiver. This relative invulnerability to attack is assisted by the application of code protection additional bits of information transmitted with the data.

Code protection is applied in two levels. Data bits which are intended for addressing and control are heavily protected, while those used to produce the displayed characters are protected rather less. The transmitting authorities consider that the occasional error in, or rejection of, a character is not serious as it will quite probably be corrected on the succeeding transmission of the page, but that an error in an address would lead to complete nonsense and must be avoided in the presence of the average amount of noise and ghosting.

The character code is basically 7-bit ISO-7 and is protected quite simply by means of a parity bit, giving odd parity. This means that if the total of "Is" in the basic 7 bits is odd, the parity bit is "0". An even total of "1"s in the 7 bits dictates a "1" parity bit to maintain an odd overall total. On examination at the receiver, any byte (the name for a "word" of 8 bits) with an even number of "1"s is seen to contain one error and is rejected. Previously-correct words in a display will not, therefore, be overwritten by an incorrect one and the effect is a reduction in errors in succeeding pages. Double errors, preserving odd parity, are not rejected and will be written.

Address data bits, on the other hand, are more heavily protected by being transmitted in a type of code which will detect 2, 4 or 6 errors in the byte and will detect and correct a single error. This type of code was described by R. W. Hamming in a classic paper⁹ in 1950, and is known as the Hamming code. It takes the form of four parity bits in positions 1, 3, 5 and 7 of the eight-bit byte (the addresses are in a four-bit code). Three of the parity checks are associated with groups of three of the four message bits and the overall parity check covers all message and parity bits. Failure of the overall parity indicates an error and the position of the error is identified by the checks on the groups of three bits. If the overall parity appears true, but the individual checks show that a correction is required, there will have been a double error and the byte will be rejected as unusable.

Figs. 3 and 4 indicate that the bits at

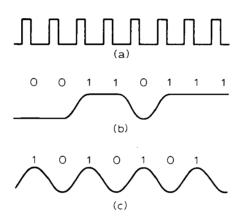
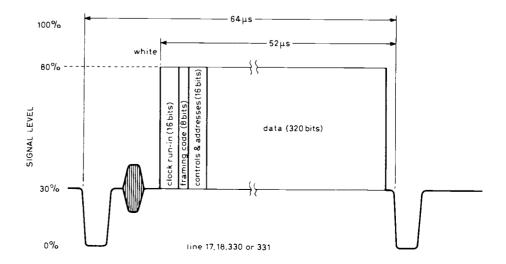


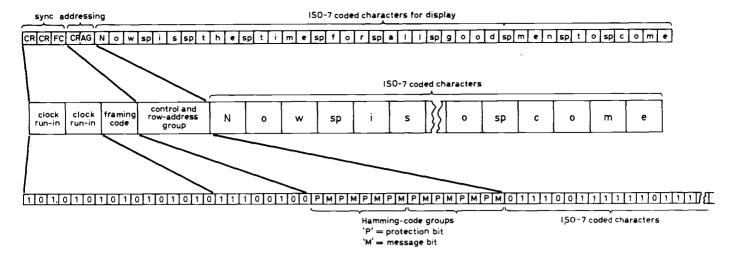
Fig. 2. The non-return-to-zero method of transmitting binary information is at (b) with the attendant clock at (a). A succession of 101010 etc. gives a half-clock frequency waveform and, if the pulse shape is a raised cosine, as used in Teletext, the result is a sinusoid at 3.5 MHz.

Fig. 3. A line of Teletext data. Sync. pulses are the 30% pulses and the colour burst is on the back porch.

the beginning of the line are not concerned with the displayed message. Three groups of bits are transmitted, of which one is two bytes (16 bits) designed to lock the receiver's clock in frequency and phase with the transmission, in a similar manner to the way in which the colour burst dictates phase in a colour receiver. The 16 bits are termed the clock run-in and consist of a train of 1 0 1 0 1s. It is a penalty of the n.r.z. code used that this run-in is necessary, as it entails a code which is not self-clocking. In other words, unless the data are of the 101010 variety, which conveys no information, the transitions do not occur at every interval, and the data pulses themselves could not be used as a clock source, if it were not for the choice of odd parity for the protection code, ensuring at least one transition per character, which can be used to refresh the clock generator. The 16-bit burst of 3.5MHz is also detected and used to identify the transmission as Teletext and not some other data system such as SLICE (IBA), ICE (BBC) or insertion test signals.

The second group of 8 bits forms the framing code, which is always the same and is used to indicate the start of the first 8-bit word. The order of bits used is 11100100 - an arrangement which is designed to avoid errors. A common way to detect the framing code is to pass all data through an 8-bit shift register and to examine the parallel outputs of the register. There will be only one step, when the register contains all eight bits of the framing code, when the above order of bits is present at the outputs of the shift register and gives a positive comparison with the "permanent" word used for detection. The framing code is shown in progress through the shift register in Fig. 6, which indicates that, even in the presence of bits from the clock run-in (c.r.i.) and succeeding information, a maximum of 5 bits "look like" the framing code. By means of more or less extensive circuitry, the framing code detector can be made to recognize the code in the presence of one error.





Row addressing. The 16 bits following the framing code are concerned with the identification of the following data. Each of the 24 rows of characters must be identified and this is done by numbering each with a row number from 0-23 and a magazine number (1 to 8). The bottom line of Fig. 4 shows the layout of bits in the 16-bit group and also indicates the fact that these are protected by being Hamming-coded. As, at the moment, we are not concerned with protection, the bits marked "P" can be ignored, and the groups become 4-bit words. In fact, this is an artificial distinction, because they form one word of three bits and one of. five. The first group of three message bits (marked "M") identifies the magazine, and the remaining five contain the row address in a pure binary code (00001 is Row 1, 10111 is Row 23). The least significant bit is transmitted first.

Data. The rest of the line is filled with data for display, the previous bits not, of course, being visible on the screen. Fig. 5 shows the complete set (in use until Sept. 1, 1975) of available characters and blocks for graphic displays, together with the address code (bits 1-7). Bit 8 is the parity bit and plays no part in the display. A slightly modified table will be used exclusively after September, 1976, and the system is now in transition between the two.

Decoding

The circuitry for decoding Teletext transmissions is extra to that in an ordinary receiver and is mainly digital in nature. When the services are established and commercial receivers are sold (several firms already have models), the decoders will be built in, but before that happens, many viewers will want to convert their existing receivers, an add-on unit being the obvious solution, with video signals into and out of the decoder. U.h.f. input and output will probably not be used, the cost of a colour modulator, for instance, being prohibitive.

The extra circuitry needed can be considered in three groups; data acquisition, storage and output processing.

The detected vision signal is taken from the television receiver, having been disconnected from the video amplifier, and taken to the decoder, where clock regeneration, framing-code detection, parity checking, serial-to-parallel conversion and page selection are carried out. The selected and organized information is then passed to a store (either a multitude of shift registers or a random-access read/write memory) until the selected page is assembled. When this has been done, the store addresses the character generator in the output processor (a read-only memory containing the ISO-7 characters) which indirectly drives the guns of the display

Input processor. This preliminary canter through the decoder is, of course, grossly over-simplified and a closer look at the sections is necessary, the first of these being the video processor which operates on the video signal to derive data and clock pulses. As has been said, the n.r.z. code in which data are transmitted, is not a self-clocking code and the decoder must contain its own clock. The clock run-in contained in the Teletext signal can operate as either a locking sequence for an oscillator which is continuously running, but which drifts out of phase with the Teletext clock between lines, or can be used to excite a passive oscillatory circuit which then rings for at least the duration of the Teletext line, being automatically in phase and frequency synchronization with the signal when the LC circuit is properly tuned. Each transition of the data "refreshes" the tuned circuit.

The diagrammatic input processor of Fig. 7 shows that the data is first passed through a serial-in, parallel-out store—the shift register, which is clocked at data rate. The register is 8 bits long and can contain one word, complete with its parity bit (4 parity bits in the case of Hamming-protected words). The 8 bits, in parallel, are examined by the framing-code detector for coincidence with the 11100100 "start" sequence which, when detected, resets a "divide-by-eight" counter to zero. The

Fig. 4. A row of data. It is seen that each group of 8 bits (1 byte) has a separate function. Clock run-in and Control and Row address each have two groups.

output of the counter is a pulse at one-eighth the rate of the clock and is used to identify correctly-framed words of 8-bit words in the shift register. In other words, framing-code detection indicates a reference point and the counter produces a pulse every eighth clock period which transfers the group of eight bits currently in the shift register, through latches, to the data lines. The output if the latch only changes when the counter indicates that the eight bits being presented to it are, in fact, a word. Complete characters are therefore presented on the eight, parallel data lines in serial form, reducing the 6.9375MHz rate to 867kHz.

The parallel data presented to the latches are also examined by the Hamming-code checker which, as was seen, can correct one error and detect 2, 4 or 6 errors in address and time information. Following this block, an 8-bit latch finds and holds the 3-bit magazine address and 5-bit row address, referred to in Fig. 4, after a two-character holding time, inserted to allow the two four-bit words (or one three-bit word and a five-bit word) to be assembled.

Parity checks on character words are performed by the parity block, operating from the main data line, its output determining the acceptability or otherwise of a word.

The rest of the input processor is concerned with the selection of a page by the viewer, who will be provided with three thumbwheel switches or a keyboard with ten number keys and keys for several other functions. A page having been "dialled in", the row address latch block examines the row address words until row zero is detected—the page header—when the selector will examine the following address information to compare it with the required page keyed in by the viewer. On detection of the required page code,

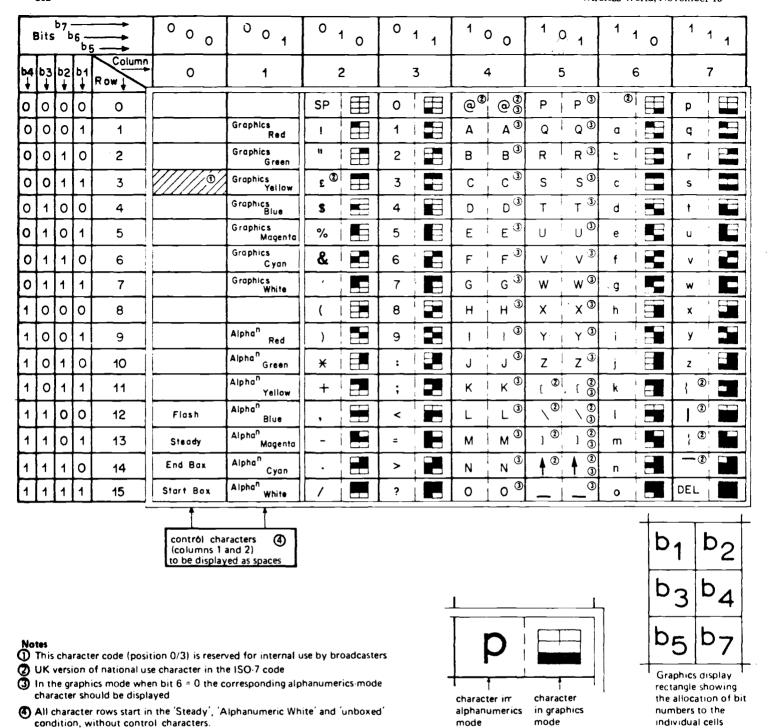


Fig. 5. Characters possible in a Teletext display. Graphics are not in the ROM, being produced directly by the data bits.

the data which follows is written into the store, assuming that the parity checker is in agreement.

The outputs of the input processor are taken to the store and are (a) the 7-bit data (b) the "write" or "reject" command to the store (c) the row address and (d) the character address.

Store. Storage can take many forms, but the most convenient way to store the data while the page is assembled is the random-access memory, which is an array of semiconductor devices, often bistable circuits, set to "1" or "0" by input signals and which can be interrogated non-destructively when required by examining any desired location in the memory. No "order" is entailed: data can be lodged at any part of the memory.

Data are stored in 7-bit code as received from the 7-bit latch driving the data line in Fig. 7.

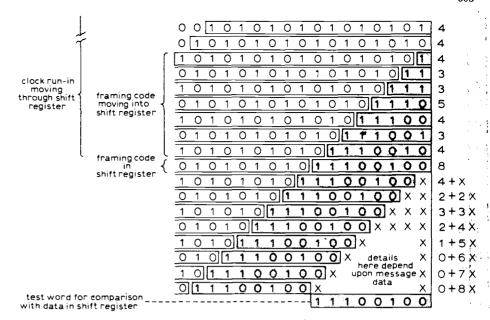
Display. The display of characters depends on the use of a large-scale integrated circuit — another form of store called a read-only memory. This is again an array of memory cells, but this time the pattern of bits read out of a given address in the memory is not under the control of the user. The form of the data is decided at the time of

manufacture to perform a variety of functions, but the one in a Teletext decoder is a character generator, arranged to contain the characters shown in Fig. 5. Bits 1-7 in the configurations shown on the left, control the selection of display at the output. Bits 1-4 determine which row of character bits should be read out, while bits 5-7 indicate the column. For example, if the seven bits from the store were 0011010, bits 7, 6 and 5 (001) indicate that one of the undisplayed control characters in column 1 should be generated and bits 4, 3, 2 and 1 show that ROW 10 - alphanumerics, green - is required. The use of this invisible control character means that the visible, succeeding character shall be a green alphanumeric one, as opposed to the graphics alternative in columns 2, 3, 6 and 7. The next group of bits could be 1101001, in which case the result would be a green, lower-case "i" on the screen. A control character is not displayed, so that whenever the mode is changed — from alphanumerics to graphics or from picture to insert or from white to red — a space must appear.

There is one exception to this, and the space can be avoided when an alphanumeric character is needed close to graphics, with no control character space. Although the graphics characters are shown in Fig. 5, it is not meant to imply that they are contained in the ROM. Only the alphanumeric characters are held in the memory, the graphics being generated directly by the 7-bit code as received, as shown in Fig. 5. The area occupied by a character and its surrounding space can be separated into six "cells" which each have a bit of data allocated to them. All codes intended for display as graphics have a 1 as bit 6. However, if, while in the graphics mode, a code occurs with a 0 as bit 6, then those characters in columns 4 and 5 of Fig. 5 will be displayed - a limited selection of alphanumerics, termed "blast-through" alphanumerics.

Fig. 8 shows the output processor, complete with character generator and timing circuits, synchronized by line and field sync pulses. Characters are built up from dots at the 7MHz clock frequency and a dot clock is therefore required. The number of elements or dots in the width of a character is six (5 in the character and a space) and a

Fig. 7. The input processor block diagram.



6-counter produces an output at each character. These two outputs are used to serialize the outputs of the ROM, and a 40-counter with a 6-line output is applied to the store, instructing it to provide successive character codes to the ROM which generates the pattern for each new character.

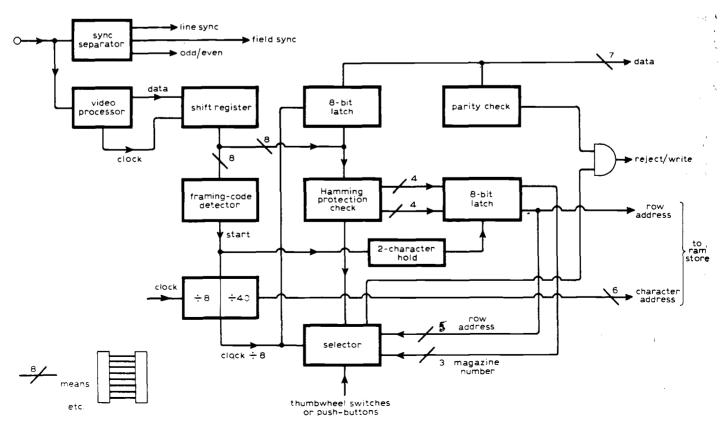
Line sync is also applied to a "divide-by-10" counter, which ensures that the store addresses the ROM for 10 lines in each character, giving 7 scanning lines for the character and 3 scanning lines space between characters. A 24-counter addresses the 24 rows of data in the store.

A further block in the display circuitry is the controls decoder which recognizes the control characters in columns 0 and 1 of Fig. 6, to produce RGB drives, blanking to provide a box

Fig. 6. The framing code in progress through the shift register, and in position on the 10th row down. At no time other than at coincidence are more than 5 bits in the register in correspondence with the reference word 11100100.

for inserts and a "flashing" instruction. Graphics are produced, under command from the controls decoder, by the graphics generator on the principle previously mentioned and illustrated in Fig. 5.

Finally, the interpolator can be used to obtain a slightly improved appearance to characters which include a diagonal (Y, Z, K, etc.). The principle is to take advantage of the fact that interlacing effectively provides 14 lines



in a character, not 7, and to "fill in" the steps produced by the 7 stored lines. An odd/even field command can be derived and used to synchronize the interpolator, which is also used to make the flashing signal effective.

That is the principle of the decoder, very briefly. In a short article, it is not possible to cover all aspects and it was not the intention. Forthcoming articles will describe the circuit in detail and provide complete information on the construction of a decoder that will differ from this general picture in several respects. Many savings in cost have been found possible by circuit changes which have also made possible a unit which is much smaller than envisaged.

(To be continued)

References

- 1. Gassman, G.-G. "Twelve Sound Channels during the Vertical Sync Interval of the Television Signal", ITT Chicago Spring Conference, June 1970.
- 2. Ball, J. D. & Wells, D. R. "Encoded captioning of television for the deaf". International Television Symposium, Montreux, 1973.
- 3. Guillermin, J., Dumont, J. & Guinet, Y. "Transmission of remote control and identification signals within audio and video channels in radio and television broadcasting", I.E.E. Conference Publication No. 25, November, 1966.
- 4. Numaguchi, Yasutaka. "Still Picture Broadcasting System", NHK Laboratories Note No. 174, January 1974.
- 5. Houghton, W. D. "Homefax a consumer information system", *RCA Engineer*, Vol. 16, No. 5, Feb./Mar., 1971.
- 6. King, Patrick T. "A Novel Television Add-On Data Communication System", Journal of the S.M.P.T.E., Vol. 83, January 1974
- 7. Hutt, P. R. "A system of Data Transmission in the Vertical Interval of the Television Signal. IBC 1972 Conference Publication No. 88, pp. 131-140.
- 8. "Specification of standards for information transmission by digitally-coded signals in the field-blanking interval of 625-line television systems". Published jointly by BBC, IBA and BREMA. October 1974.
- 9. Hamming, R. W. 'Error Detecting and Error Correcting Codes," *Bell System Tech*nical Journal, Vol. XXVI, 2 April, 1950.

Fig. 10. Extracts from an Oracle index page, showing the normal appearance at (top) and the effect of character rounding (bottom). This is an IBA photograph taken from the screen of a studio monitor. On a domestic receiver, the effect is not as pronounced.

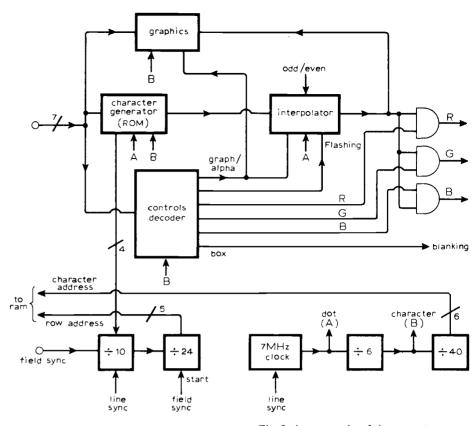



Fig. 8. A typical output processor.

Fig. 9. An example of the use of graphics.



The consultants

An investigation of the role of independent engineering consultants

by John Dwyer

"Most consultants leave a trail of disaster in their wake . . . Most of the so-called house-hold names I wouldn't let within two miles of our factory." This trenchant observation came from Raymond Cooke, managing director of KEF Electronics, who went on to say in a recent interview that he thought the name consultant was grossly misused: "Anyone with an Avo with a bent needle can set himself up as a consultant."

His view was echoed by Derek Bond of Ferrograph, who was in no doubt about the capabilities of consultants: 'It would be disastrous in my opinion to use these guys where you're committed to a tight production schedule, because they're just not suited to it. They are generally much more aware of the trends in basics but they haven't got a clue about equipment practice.'

These comments seem particularly significant because they come from people who do employ consultants. At one time or another such diverse organisations as EMI, Plessey, Cambridge Audio, Rank, Garrard, Ferrograph, Sinclair, Marsden Hall, Strathearn Audio, Ouad, Decca, Lecson, IMF, Metrosound, Audiotronics (Laskys), Technics, Sony, 3M, BASF, B&W, Capitol, Audio Devices and the BBC and IBA have used consultants, even though many of them denied that they did so. One or two firms, particularly in the hi-fi market, make such extensive use of outside contractors and advice that all they can be said to do is to market a product someone else has designed, made and put the client's name to.


As the foregoing list shows, there is no particular type of company that uses consultants more than another, but the reasons for which they use them tend to be similar. Peter Walker of Acoustical Manufacturing said: 'If we need expertise in a particular area or we're a bit busy we take on a consultant.'

Another common use of consultants is to assess equipment about to go into production, as Grahame West of National Panasonic explained: 'The reason is that we're totally involved in what we're doing and we can't see the wood for the trees. An outside person may be able to pick out things we hadn't noticed.'

Another reason for the need for assessment is to check that imported

equipment, whether from a parent company or some other, conforms to its specifications and to British safety standards. British law is often more strict in these matters than foreign law.

The law, indeed, often provides consultants with work, perhaps the best known example being Hugh Ford's study of covert tape recordings, which was extensively publicised during the trial of the two Scotland Yard detectives who were bugged by *The Times* newspaper. James Moir, an expert in



Well known contributor to Wireless World, Peter Baxandall.

loudspeaker designing and assessment, noise problems in council flats, prisons, penthouses, and power stations, and electronic circuit design, was retained by Tandberg during their patent suit against Akai.

In manufacturing, free advice is plentiful but often such advice is not independent. You can't be sure a man selling i.cs is conveying the best way of doing a job, or purveying the best way of swelling his commission. You employ a technical consultant to get advice on a subject with which you are unfamilar, for which you are not equipped or your capacity is overloaded, in the hope that the advice will be free of commercial bias. This means not only that the consultant is not financially linked with any manufacturer but that ideally any

private shareholdings he has are unconnected with his work. In another case, like that of Angus McKenzie, who has shares in EMI, Plessey and other firms, the consultant should agree to tell you what those shareholdings are. Mr McKenzie said he would be glad to tell any clients of his interests.

There are many other reasons for a consultant's need to be independent. One is that the potential client must not feel the consultant may be in competition with him. Another was advanced by Geoff Evans, founder and managing director of Warren Point: 'A supplier can only supply from what's in his brochure. An independent consultant can often find a supplier who suits what you want. The point is we can shop around.'

Warren Point have set up a company which supplies automatic test equipment, but they say they keep even that 'at arm's length.' Evans likes to think that the company has to wear two hats: 'The first is advisory, then there's the implementation hat. We're in touch with the implementation people, but not influenced by them. If you get your hands dirty you can advise, if you don't, you can't.'

Indeed, one of the major criticisms of consultants was that they tended to know a lot of theory and a lot less about the practicalities. Raymond Cooke explained his views more fully: 'A consultant soon runs to the end of his knowledge. A good example is the use of solid state devices. Those who use them on a large scale know a great deal more about these than the chap who does a "lashup" now and again . . . The specification is not enough. Most manufacturers will tell you that the running specifications are miles outside what they should be and the other parameters, the crucial ones, are not quoted, and those are the ones that let you down. Ask any manufacturer what his greatest problem is and he will tell you the variability of devices.'

Stan Curtis of Cambridge Audio said that one consultant had produced a superb design 'but it was too good. It would have been all right if we had only wanted to produce one a month.' In future they would use consultants for specific problems rather than hand over entire projects to them.

Production engineering is a specialised skill which some thought outside the ken of consultants, and one engineer remarked that the production engineer needed to be familiar with the constraints of the plant and staff, which would only be possible if the engineer were loaned to the client for a year or so, in which case the client may as well hire one himself.

Yet many firms use consultants to advise them how to fill up spare production capacity, and let them see a new product through from design to production. The company of PA Consultants have often done this, perhaps the best example being Strathearn Audio, which had no product line at all before PA arrived. The Advanced Production Technology Unit of PA will develop, research, and produce a product, recruit and train staff, build any special production machinery and even make a small production line which can then be transferred to the client's plant.

Peter Baxandall, with far less commercial test gear at his command and a preference for using easily modified home-made equipment for much of his work, had a similar view. 'There are two schools of thought on this. One is that the designer does his sums and draws a diagram and that's the end of it, and if it hums and needs a bit of screening that isn't really his concern. I never take that view. The job of the good circuit. designer is to see the thing through and these practical things are part of it.' To quote from Cherry and Hooper,† 'If pen and paper design is an art, then completion of the design to the hardware stage is an art of a higher order.'

He admitted he sometimes became absorbed in the merely interesting but unremunerative. Hugh Ford agreed. 'You're always looking for perfection, but you've got to give and take. You've got to compromise because the thing has got to be made to a price. Usually what you're doing is saying "These are the areas for improvement".'

On this, one observer, who has worked in most branches of electronic engineering, said he thought it was not the consultant's job to keep his own feet on the ground. 'For instance, if the consultant says the best way to do this is to use high vacuum technology, someone has to say to him "Well we don't want to get involved in that. What are the alternatives?" And he says this, this and this and the client says "We'll

†Amplifying Devices and Low Pass Amplifier Design by E. M. Cherry and D. E. Hooper, Wiley, 1968.



Roger Driscoll, of the North London Polytechnic

do this because we know how to do it".' There had to be continuous communication between client and consultant.

Geoff Evans of Warren Point even stressed the value of knowing how to use the client's old plant, say an oven, in the design of the new system, if that were what the client wanted.

Academics in consultancy

Because he thinks many consultants haven't got their feet on the ground John Deutsch calls himself a freelance computer systems designer, and he's particularly critical of the practical ability of many of his colleagues: 'They've overlooked the problems that can occur, and this is particularly true of academics. My job in the computer industry is to make the equipment do what the user wants. For example any systems where money is concerned have to be safe. There has to be a deliberate rigidity built into the system so that it's not easy to access once you've put the information in.'

His feeling about academics is widespread, and one commentator remarked about their 'Ivory Tower' approach. Roger Driscoll, lecturer at the North London Polytechnic, dismissed the charge: 'On the contrary the very fact that we have this close association with the press and with industry keeps us in touch.' Some might be churlish enough to argue that close association with industry is not the same as being in industry, but if one accepts that the academic community has a great deal to offer industry, there are still other sources of resentment against the academics. One that gives a great deal of contemptuous amusement is the perpetual paper chase through Milton's 'grove of Academe,' the ceaseless agglomeration of honorifics to add to the notepaper, a sense that scientific knowledge is of less importance than the acknowledgement of other scientists. Another reason for the resentment is even older.

It was perhaps best expressed by James Moir, a man who is obviously successful, drives a powder green Jaguar and owns a slice of Hertfordshire that extends, as he puts it, 'as far as you can see'. Yet he feels threatened by competition from the denizens of university departments that are equipped with public money, 'They're all at this,' he said. 'It even goes down to the technical colleges where the physics master has set himself up as an acoustic consultant. And not just acoustics, they're doing all kinds of other things as well.' The apogee of sheer cheek must have been reached in one individual who attended a symposium Moir gave some years ago. 'He took away the notes we handed out and said to himself "This looks like a good thing", and the next thing I saw was that he was advertising himself as an independent consultant.

How did Roger Driscoll of the North London Polytechnic justify this use of public resources, presumably to fill his own pocket: 'The money isn't the thing that counts. My consultancy work helps the college because it is good for the recruitment of interested students. Our connections with the press and with local industry helps the students to become known in industry and make it easier to place graduate students when the time comes for them to leave college.'

He acknowledged that he was using publicly owned equipment but said that he didn't charge nearly as much as outside consultants. 'I estimate that my income from consultancy could be counted in hundreds of pounds before tax.' Until recently all consultancy fees at the N.L.P. used to go into various pockets but now a pool has been started into which the lecturers pay part of the fees they receive. 'It varies. It's usually about a third.'

About one in six of the lecturers at the N.L.P. did consultancy work, mostly because they were not in disciplines where such work was appropriate. Driscoll emphasised that the amount of free time lecturers had was exaggerated: 'The amount of time actually spent in the lecture room may seem small, possibly only five or six hours a week, but a considerable amount more, maybe 15 or 20 hours a week, is spent in preparation for lectures.'

Many of the reasons for or against using consultants are paradoxical. For instance, their non-involvement in manufacturing gives them independence, but that non-involvement may reduce their ability to help.

Cambridge Consultants used to be involved in manufacturing, and it was a none too happy experience. They set up three companies not long after the firm was founded in 1960, one of which was Cambridge Audio, now no longer linked with them. The consultancy service did well but the manufacturing interests

foundered and dragged Cambridge Consultants down with them. The bankruptcy may still be having its effects.

Peter Baxandall: 'The consultant is dependent on being successful, because if he makes a mess of it it will get around. So he has to be careful not to take on the wrong job, either because it's too large or too difficult or it's likely to have an unsatisfactory outcome. He has to have a knowledge of the firm he's dealing with.'

Paying a consultant to learn

Another paradox of using a consultant is that the client, having called him in, has to brief him extensively, not just on one particular problem perhaps, but on the client's entire process, of which the consultant may have no previous knowledge. Thus the client is paying the consultant to gain knowledge and experience that may one day benefit the client's competitors.

Dr Robin Smith-Saville of Cambridge Consultants did not think this was a problem. 'First of all if you're working for the government they don't mind your learning at their expense. Secondly if a company is working with a product that is going to give them a good market they don't mind putting cash into it.' Bob Stuart of Boothroyd Stuart said they didn't charge clients for learning time. Others said that not knowing the process would be part of the objectivity the client was paying for. Many gained clients because of their experience of other manufacturers in the same business; many firms take on a consultant because they want to know what their competitors are doing. This particularly applies in consumer electronics, where many consultants may do a great deal of equipment reviewing for magazines.

Technical reviews for magazines are a fruitful source of revenue for consultants. This is not because the magazines pay well, as any consultant, particularly one who doesn't seem to need the money, will tell you, but because signed articles attract business. The consultants I spoke to did not advertise directly, though only one of them, Moir, indicated that he was aware of any restriction on doing so. 'Most professional people are prevented from advertising,' he said.

A spokesman for the I.E.E. admitted that their restrictions were largely imitative of the legal and medical professions. Rules 9 and 14 state: 'A member shall not, in self-laudatory language or in any manner derogatory to the dignity of the profession of electrical engineers, advertise or write articles for publication, not shall he authorise any such advertisement or article to be written or published by any person.' An explanatory paragraph later explains that the stress is on the word 'self-laudatory,' and the engineer must not suggest he is more competent than other engineers. He is not allowed, as a consultant, to 'improperly solicit' work. Most of the consultants I spoke to said their work came either from personal recommendation or from people with whom they had worked before.

The relationship with the press introduces the extent to which the activities of consultants are secret. A difficulty here is that for a consultant to carry on his business successfully he must tell potential clients what he has worked on in the past and, if he over consciencious, this may put him in a difficulty. In practice this does not seem to present too much of a problem.

The most secretive consultant organisation perhaps, is PA, which started as Personnel Administration in 1943 when it was advising on Spitfire production. They now claim to be the largest consultancy in the world, with a world-wide staff of 2,000 and a staff of 100, many of them Ph.Ds, at their new research centre in the Hertfordshire countryside. To begin with they have taken elaborate precautions to make sure the firm is not taken over and its secrets plundered thereby. In the midfifties they made PA a profit making trust, which is now administered by 'three or four people of sound reputation' in the city and elsewhere. Unlike other consultants, who did not regard working at some future date for a present client's competitor a problem. PA undertake never to work for a competitor.



Angus McKenzie in his laboratory.

Potential recruits to PA, 90 per cent of whose consultants have degrees or a professional qualification, have to undertake not to leave to work for a client, and not only do PA give the usual undertaking not to disclose for whom they are working, but they bind the client contractually from telling anyone that they have PA working for them.

However, other parts of the PA organisation may be working for competitors and so some PA staff are not allowed into the PATS Centre International Laboratories in Hertfordshire. PA have made confidentiality a special part of their service. 'Our secrecy,' said Gordon Edge, 'is an added recommendation.'

One can see why clients should keep their use of consultants quiet, before a product goes on the market. What seems more strange is that the use of a consultant should be kept secret after that, particularly in electronic consumer products. Many firms insisted they did not use consultants even

though incontrovertable evidence existed that they did.

Angus McKenzie offered a simple but appealing explanation: 'They feel their prestige will be much lower if the public is told that (the company) had to go outside their big empire. They like to think they've got all the best brains in the country under one roof."

One would have thought the public might be impressed by the resourcefulness of a company that used consultants. Graham West, of Technics, said: 'I think it's just pride. I think it's a mistake because it must be of benefit to them to let the consumer know they've taken a lot of trouble to make sure the product is correct.' Many suggested, however, that idea was much too complicated. Alan Hall-Williams, of Strathearn, said: 'Talking about whether or not a company uses consultants may cloud the issue.' The public didn't care as long as the product worked properly.

Gordon Edge thought the companies had better reasons: 'It's not pride. This is silly because the modern sophisticated company treats the consultant as one of the tools he has available to help him do the job. Firms don't rely on us to do all the R & D by any means and they buy the tools they need, use them and then turn the tool off.'

Sony UK's marketing manager said that Sony had never used consultants but thought the reason that other firms might want to conceal their own use of them was that 'maybe they don't want to lose the consultant to another manufacturer, or that he may sell a similar design to another manufacturer. That's the only danger I think.'

Perhaps some are afraid, like the sign writer who makes all the newsagents within five miles look as if they're under the same ownership, the use of a specialist consultant will produce uniformity. This might be true if the same consultant were asked to design similar products for competing manufacturers at the same time. As Hugh Ford said, this rarely happens: 'Ideas change, new products come on the market, new transistors, new i.cs become available so that's not a problem. It depends on the period of time that elapses between working for a client and his competitor. If there is a problem you can phone up the previous people you did the work for and say "Look, I've been asked to do this." Usually they don't mind but if they do, you tell the customer "I'm sorry I can't do it. I suggest you contact X".

Peter Baxandall commented that he tried to avoid working for directly competing firms, and had, for instance, only accepted one audio amplifier design commission. In many cases there is no conflict because an amplifier costing £150 is a very different product from one that costs £50.

Many firms commented that a consultant would not appreciate their design philosophy as well as their own

508 Wireless World, November 1976

staff. Hugh Ford reported: 'In fact, I think this is a strong case for getting a consultant. Firms get dyed in their ways and they ought to bring somebody in to examine the end product. Manufacturers don't do this enough, and you'd be amazed at the awful clangers that have been dropped by even well known firms.' Bob Stuart also thought the complaint groundless: 'If a company is bringing in a consultant they must be wanting to change their image anyway.'

Although the consultant has no loyalty to the firm other than the fee, in Bob Stuart's words 'You want clients to come back to you.' Indeed he said he regarded this as a measure of a consultant's success. In each case research staff are not obliged to stay with companies forever, and consultants may provide better continuity then one's own staff.

In this connection Geoff Evans saw a problem for the client who went to a large-system house for a one-off system. 'They are basically production companies and they are prototype oriented. Their engineers are there to fill spare production capacity, so that the one-off job is given to the young graduates, with obvious results. They have a high staff turnover because the lad gets so far into the job, panics, leaves and usually leaves no documentation behind him when he goes.' The customer will get this equipment in the end, said Evans - probably one of the reasons he went to a large system house was that he knew it wouldn't go broke but it will often be late, 'and usually if a firm can put up with late delivery it means that either they've ordered the thing at the wrong time or they don't need it at all. Most of his own staff, he said, had been at Warren Point for seven vears.

One view often expressed was that having one's own staff on the premises was much more convenient than calling out a consultant when a problem occurred. This indeed, was the basis of Derek Bond's remark at the beginning of this article. On the other hand, in a recent article in the journal Communications International, Dr Robin Smith-Saville of Cambridge Consultants made the following point about consultants: 'In communications it would be rash to claim that they can do anything which is beyond the capabilities of the rest of the industry but they have outstanding skills in special areas. These skills coupled with their independence and accessibility give them their special role in the industry.' In what way accessible? 'I meant accessible as opposed to a specialist engineer in Marconi or one of the other large firms', he said. Often such an engineer couldn't be found when he was wanted.

One design manager, who wished to remain anonymous, said hiring a consultant was much more convenient than going through the business of advertising for staff, interviewing and waiting for the successful candidate to



Jonathan Pope, a consultant at PATS Centre.

work out his notice. In addition the R & D engineer needs to be kept fully occupied and has to be backed up with a great deal of expensive equipment in addition to the non-productive space he takes up.

Mike East, public relations adviser to Warren Point, said, 'In the present economic situation using consultants becomes more important not less. It's a shelter for many firms because they pay a fixed fee, there are no overheads and so they cost for it.'

As regards fees, there are various methods of computation. Boothroyd Stuart work on a flat fee plus a royalty. 'This gives us an incentive to ensure success, and it limits the client's costs at the beginning, the very time when he needs the money.' Roger Driscoll saw a snag: 'With a royalty payment you could become identified with the company.' On the other hand, many manufacturers do as Marsden Hall do, paying consultants on an annual retainer with an additional fee for specific projects. This too would identify the consultant with the company.

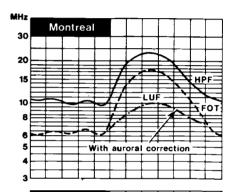
For £100 a day the client may buy the services of the large group consultancies. Individual consultants normally charge a great deal less, £50 a day upwards, although Angus McKenzie charges £100, he told me, which does seem just a little high. A university or college lecturer using borrowed equipment may charge £30 or £40 a day; one suggestion is that whatever they charge, and it could be raised to the usual rate, the money should be returned to the education service and the work counted as part of the duties for which the lecturers are already well paid, a productive means of lengthening that 26-hour week.

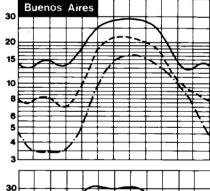
Whoever the consultant is, Derek Bond warns: 'Unless they pull their socks up and get a bit more production oriented we won't be using consultants much in future. If they're cheap we'll use them, but if they're not, we won't.'

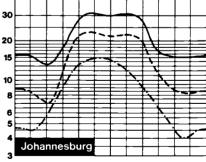
HF predictions

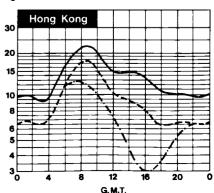
Onset of winter conditions brings a notable increase in northern hemisphere mid-latitude daytime FOTs. The charts show how this effect is modified by differences in local time at the ends of a circuit. For example taking UK daytime as 07 to 19GMT and Hongkong daytime as 23 through 11GMT the complete path is in daylight from 07 to 11GMT. Similarly the Montreal path is not fully lit until 11GMT, since it lies to the west, but then continues lit until 19GMT as path length is relatively short.

The southern hemisphere is of course changing to summer conditions. Ionospheric control points for Johannesburg and Buenos Aires are at equatorial and lower mid-latitudes so their FOTs are not greatly affected however.









Meetings **NOVEMBER**

4th. IEE - Colloquium on "Piezoelectric and pyroelectric materials and applications" at 10.30 at Savoy Pl., WC2.

4th. IEE/RTS/BKSTS-"A dual-guage multistandard telecine" by J. D. Millward at 19.00 at Savoy P1., WC2.

5th AES - "Blumlein in the low frequency jungle" by P. B. Vanderlyn at 19.15 at the IEE, Savoy Pl., WC2.

6th. IEE - Colloquium on "Electrical phenomena on insulating surfaces in gases and in vacuum" at 10.30 at Savoy P1., WC2.

6th. IEE/IERE - Colloquium on "Distributed information systems" at 14.00 at 9 Bedford Sq., WC1.

10th. IEE - Discussion on "SAW resonators: a new challenge to conventional crystal filters and oscillators" at 17.30 at Savoy P1., WC2.

11th. IEE - "Fuzzy algorithms - systems and control applications" by Dr E. H. Mamdani, Prof. P. K. M'Pherson and Dr B. R. Gaines at 17.30 at Savoy P1., WC2.

11th. IEE - "A single axis tracking earth station" by D. W. Longhurst and "Investigation of step track aerial steering techniques" by R. J. Jones at 17.30 at Savoy P1., WC2.

12th. IERE - Coloquium on "Wedding calculators to instruments" at 10.00 at 9 Bedford Sq., WC1.

12th. I. Phys./IEE - One-day meeting on "Compound semiconductors" at Imperial College, SW7

12th, IEE - "The scanning acoustical microscope" by Prof. R. Kompfner at 17.30 at Savoy Pl., WC2.

12th. BKSTS. - "The history and use of slides" by Brian Coe at 20.30 at NFT2, National Film Theatre, South Bank, Waterloo, SE1.

13th. RTS - "RTS Convention in retrospect" at 19.00 at the Conference Suite, London Weekend Television, South Bank TV Centre, Upper Ground, SE1.

14th. IEE - Colloquium on "Reliability of solid state microwave devices" at 10.30 at Savoy P1.,

14th. IEE - Colloquium on "Standard computer interfaces - where next?" at 10.30 at Savoy Pl., WC2.

17th. IEE - "What the common market means to engineers" by G. L. E. Metz at 18.30 at Savoy P1., WC2.

18th. IEE - Colloquium on "Field effect device applications" at 10.30 at Savoy Pl., WC2

20th, RTS - "SECAM - the other European colour standard" by Michael Cox at 19.00 at the Conference Suite, London Weekend Television, South Bank TV Centre, Upper Ground, SE1.

21st. 1.Phys. — Meeting on "Metals and metallic compounds" at 10.00 at the Lecture Theatre, Geological Society, Burlington House, Piccadilly, W1.

25th. IEE - Colloquium on "Radio interference and the BSI" at 10.30 at Savoy P1., WC2.

25th. IEE/IERE - Colloquium on "Patient monitoring" at 10.30 at Savoy P1., WC2.

25th. IEE/IEETE - Discussion on "Aids in the teaching and learning of electrical subjects" Polytechnic of Central London, 309 Regent St., W1.

26th. IERE -- Colloquium on "Industrial cathode ray tubes" at 14.00 at 9 Bedford Sq., WC1.

26th, BKSTS. - "The overhead projector versatile visual aid" by L. S. Powell at 19.30 at Thames Television Theatre, 308-316 Euston Rd.,

27th RTS · "Computers in support of the production and transmission processes" by R. C. Evens and C. Lashmar at 19.00 at the Conference Suite, London Weekend Television, South Bank TV Centre, Upper Ground, SE1.

27th. IERE - Two joint lectures on "The development of the Mediator project for air traffic control" at 18.00 at 9 Bedford Sq., WC1.

REDFORD

18th. IERE - "Large scale integrated circuits for Teletext decoding" by D. Spicer at 19.45 at Room 7/1. Mander College.

BELFAST

4th. IERE — "Voice recognition by computer" by Dr R. Lingard at 19.00 at Cregagh Technical College.

BIRMINGHAM

19th. SERT — "The selection of the correct hi-fi record cartridge for a given system" by A. Munro at 19.30 at the Byng Kendrick Suite, University of

19th RTS - 1975 Fleming Memorial lecture "Television: Parliament and people" at 19.00 at BBC Broadcasting Centre, Pebble Mill Road.

20th. CEI/IERE — "Space technology" by G. K. C. Pardoe at 18.30 at Vaughan Jeffreys Lecture Theatre, University of Birmingham (School of Education).

BRIDGWATER

11th. IEETE. - "Mobile radio communications" by Prof. W. Gosling, at 19.30 at Royal Clarence Hotel, Cornhill.

BRISTOL

19th. CEI — "Engineering for survival" by Prof. Meredith Thring at 19.00 at the Lecture Room, School of Chemistry, University of Bristol.

BROMLEY

12th. IEETE. - "Electronics in commercial vehicles" by G. Leonard at 19.30 at Bromley College of Technology, Rookery Lane.

27th. IEE/IERE - "Videodisc" by speaker from Mullard at 18.00 at The University Engineering Laboratories, Trumpington Street.

CARDIFF

12th. IERE - AGM South Wales Section followed by "The Omega system of navigation" by R. C. V. Macario at 18.15 at the Dept. of Applied Physics and Electronics, UWIST.

CHATHAM

27th. IERE - "Recent advances in calculator technology" by R. Bradbeer at 19.00 at Medway and Maidstone College of Technology.

12th. IEE - "Techniques and achievements of radio astronomy" by Prof. A. Hewish at 19.00 at University of Essex.

HEMEL HEMPSTEAD

20th. IEE — "Thermal imaging — techniques and applications" by W. Lawson at 19.30 at Dacorum College of Further Education.

12th. SERT - "U-matic video cassette" by a representative of Sony (UK) Ltd at 19.00 at Hull College of Technology.

5th. IEE/IERE - "Viewdata - an interactive information service for the general public" by S. Fedida at 18.30 at The Great White Horse Hotel, Tavern Street.

LEICESTER

11th. IEE/IERE - "Dolby noise reduction system" by I. Hardcastle at 19.00 at the Lecture Theatre, Chemistry Dept., Leicester University.

LINCOLN

20th. SERT — "Receiving aerials" by R. S. Roberts at 20.00 at the Refectory of Lincoln Technical College.

LIVERPOOL

12th, IERE - "Radio astronomy" by Dr A. G. Lyne at 19.00 at the Dept. of Electrical Engineering and Electronics. University of Liverpool.

MANCHESTER

13th. IERE — "Radio astronomy — bird's-eye view" by Miss Hilary Exton at 18.15 at the Lecture

Theatre R/H10, Renold Building, UMIST. 27th. SERT — "TCE 9000 colour television chassis" by K. Harris at 19.00 at the Lecture Theatre C10. Manchester Polytechnic.

NEWPORT, I.o.W.
14th. IERE — "Hybrid integrated microwave." amplifiers" by Dr S. J. Hewitt and R. S. Pengelly at 19.00 at Isle of Wight College of Arts and Technology.

NORWICH

12th. IERE - "Communications of the future" by Dr P. D. Whitaker at 19.00 at The Audio Visual Centre, University of East Anglia.

PLYMOUTH

13th. IEE/IERE - "ORACLE - a broadcast information service" by D. Wood at 19.00 at Plymouth Polytechnic.

PORTSMOUTH

26th. IERE — "Future trends in primary radar systems" by K. Milne at 19.30 at Portsmouth Polytechnic, Park Road, Room ABO 11.

READING

3rd. SERT - "Medical instrumentation" by P. Sibley at 20.00 at the Post House Hotel, Basingstoke Road.

4th. IERE - "Electronics in medicine" by Dr D. W. Hill at 19.30 at Caversham Bridge Hotel, Caversham Road.

11th. IEE -- "MADGE - helicopter landing system" by H. L. Derwent at 19.30 at Mullard Research Labs, Cross Oak Lane, Salfords.

SHEFFIELD

19th. IERE - "Electronic control and communications on motorways" by Supt. Hambrey at 19.00 at Dept. of Physics, Sheffield University.

26th. IERE - "Signals and systems - what do we know?" by D. Brook at 18.30 at Sheffield Telephone House, Charter Square.

5th. I. Phys. - One-day meeting on "Physics of detection and surveillance" at the Fulmer Research Institute, Stoke Poges.

SOUTHAMPTON

12th. IERE - "V.h.f./f.m. broadcast reception" by R. S. Broom at 19.30 at Southampton College of Technology, East Park Terrace.

19th. IEE/IERE - "Application of semiconductor devices to protection" by M. C. S. Simpson at 18.30 at Lanchester Building, University of Southampton.

UXBRIDGE

28th. IEE - "Some aspect of artificial intelligence" by Prof. I. Aleksander at 18.30 at Brunel University, Kingston Lane.

11th. IERE - "Fly-by-wire flight control systems" by Flt.Lt. P. L. Hills at 19.00 at Botham's

Tickets are required for some meetings: readers are advised therefore to contact the society concerned.

News of the Month

IEE to resign from CEI

The Institute of Electrical Engineers has decided to give notice of its intention to resign from the Council of Engineering Institutions on December 31 next year. A statement by the IEE's President, James H. H. Merriman was issued as follows.

'As you know, we have endeavoured, with colleagues in other institutions, to secure a reform of the CEI that would make it representative of individual Chartered Engineers, regardless of their specialisation, who would freely elect its governing Board. We consider it essential to eliminate, or at least substantially dilute, responsibility of the Board to the institutions because we are sure this has been the main cause of the CEI's inability to act promptly and effectively. It is excessively difficult for fifteen sovereign institutions- probably more in the future - to reach agreement on important matters.

"The constitutional changes agreed by twelve of the fifteen institutions at the CEI meeting on 24th July, by which each institution will elect one representative on the Board, would not, in our view, dissociate the CEI from the overriding influence of the institutions. We considered that this decision represented the limit to which a majority of other institutions were prepared to go to meet our views, and that further progress could only be expected to take place, if at all, in a future far more distant than we believe our members would tolerate. In these circumstances, our council thought the only proper course was to give notice of resignation . . . In the meantime, we shall play our part in the CEI in a constructive and conciliatory manner so that if, at the end of the day, we decide we must withdraw, we may do so without rancour, and in circumstances that will enable us to collaborate in friendship with the other engineering institutions and with the CEI itself."

Buy British audio

September saw the announcement of two campaigns intended to promote British audio products both here and overseas. The first starts with a recent exhibition at the Design Centre, Haymarket, and is promoted jointly with a group of 18 well known retailers from all parts of the U.K.

Based on the slogan "the best of British", the advertisements list the dealers who have joined the group and outline the advantages of a new guarantee and service agreement offered. In each instance, the dealers are promoting British made products and providing a passport-like document, with each purchase. This offers a two-year free parts and labour guarantee on listed British items, purchased and entered in the document, with the exception of the pick-up cartridge stylus.

Parallel to this campaign a loose grouping of a number of well known British manufacturers has been created to improve overseas promotion and exhibition activity. The impetus to this movement came from what one spokesman called "the poor stand location and tatty appearance" of the joint British stand at this year's Chicago Consumer Electronic Show.

The group plan to start a twice yearly promotional magazine which will be circulated among some U.K. dealers and extensively in potential overseas markets. The magazine is to be edited by Denys Killick, the technical editor of Cassettes and Cartridges.

Just how successful this latest idea will be is difficult to judge, since it is embryonic, but one leading British manufacturer, Rank-Audio Visual, pointed out that they and some other companies could be embarrassed by such a campaign, since they have a foot in both camps, importing Japanese products as well as making Leak and Wharfedale products. The comment was made that British products should be offered on the basis of a direct technical and quality comparison, not relying on patriotism to boost sales.

Push-button 'phones introduced

Push-button telephones will become generally available to customers in London next spring and elsewhere later in 1976. Calls are made by keying (see photograph), which is easier than dialling and enables users to put numbers into the telephone faster. Called the SC Keyphone, it is interchangeable with an ordinary dial telephone and may be used on most exchange lines and extensions. It uses an m.o.s. microcircuit designed by Pye TMC engineers which translates the keyed number into a chain of pulses identical to that produced by conventional rotary dial telephones. The Post Office's new D4000 specification has been drawn up to ensure that equipment incorporating m.o.s. circuits will achieve a 30-year fault-free lifetime and requires that test circuits designed to check process and production parameters be regularly submitted to the P.O. for accelerated life-time testing at extremes of temperature. Following successful market trials in London and the provinces, the P.O. has now placed contracts with GEC Telecommunications and Pve TMC for a total of 145,000 SC Keyphones. They will be offered to



Vernon H. Cooper Ltd's new yarn speed monitor can be used in conjunction with all types of knitting machines, both circular and flat and having varied rates of feed. The monitor incorporates EMI's electronic fabric control system.

Wireless World, November 1975 511



Britain's telephone of the future is the self-contained Keyphone – see news item for details.

customers at an extra rental of £4 a quarter and there is an installation charge of £5.

Data buoy commissioned

The UK National Data Buoy was formally commissioned at Lowestoft on Friday, August 22 and is expected to be in position reporting automatically on sea and weather condition in the North Sea, in the early autumn (see 'Electronics in Oil', Jan. 1975 issue, p.8). The items of equipment have been supplied by Harwell's Electronics and Applied Physics Division. One of these measures the rate and direction of movement of the water while the other produces electric power for the buoy's instrumentation. In the current meter, ultrasonic pulses pass horizontally between two pairs of transducers mounted at right-angles to each other on spars projecting beneath the buoy. Differences between the times taken for the pulse forward and return journeys are measured electronically and combined with the buoy's compass bearing to give true direction and speed of the water's movement.

The thermomechanical generator, which powers all the buoy's instruments and the sea-to-shore communications system, is a Harwell development of the Stirling Cycle Engine and provides a continuous output of 25W from the combustion of 200kg/year of propane gas.

New computer breed

The Science Research Council has made a grant of £8,000 for work on a graphically patched hybrid computer being undertaken by Mr Peter Atkinson of the Department of Engineering and Cybernetics at Reading University. In a hybrid computer, simulation runs on the analogue computer are controlled by a digital machine which also logs data. Once a problem has been programmed it can then be left on the hybrid computer to run itself until the

problem has been solved. The one remaining difficulty at present is that the analogue machine has to be wire connected ("patched") by hand before the programme may be run. The patching must be carefully checked for errors and this process is time consuming. Earlier work by the investigator has shown that digital computers may be automatically programmed to solve simulation problems by drawing up the block diagram of the system to be simulated on a cathode ray screen. The object of this present research is to produce a small demonstration system which allows the analogue component of a hybrid computer to be similarly automatically patched up by drawing a block diagram on the c.r.t. screen. The digital computer will be programmed to recognize the system's topology and will make connections between the analogous blocks in the analogue machine. The numerical values of the elements within each block will then be typed into the digital computer via a conventional teletypewriter keyboard and the digital computer will set up the component values in the analogue machine.

This research is not the first attempt to produce an automatically patched hybrid computer but it possesses new features which ease the solution of the problem considerably.

No interference from experimental tube train

Measurements have been made to monitor interference signals induced in

Bathtime at the British Hovercraft Corporation has now advanced beyond the rubber duck stage to the remotely controlled model hovercraft which is here undergoing hydrodynamic tests using an SE Labs eight-channel portable magnetic tape recorder.

the running rails by London Transport's experimental tube train and it was found that resolved signals were obtained at considerably lower levels than expected. The train is experimental in that control of the traction motor's power unit is solid state, employing thyristors rather than banks of resistors. The result is a 5% saving in power, smoother control and less maintenance. Interference from the power unit could have affected vital signalling information but the tests have showed that operation of the train does not introduce spurious signals of sufficient level to affect running safety. While operating, interference in the region 500-600Hz was expected while on starting, a frequency of 16Hz could have been induced from the motor. The Fenlow instrumentation recorder used for monitoring the signals has facilities for recording on up to four channels using standard ¼in magnetic tape at a speed of 71/2 i.p.s. Signal to noise ratio is better than 43dB and linearity is 0.5%.

Briefly

And now Roberts Video. Roberts Radio has entered the colour television market and will operate Roberts Video from the same address and will trade within the same sales policy.

Electrical safety. The Department of Prices and Consumer Protection have just released information on the new guidance document dealing with the Electrical Safety Regulations 1975. This is available from HMSO.



Letters to the Editor

VANISHING COMPONENTS SHOPS

Can anyone tell me what has happened to the service that used to be provided by London's electronic component shops? I have been aware that the situation had deteriorated, but not until two recent occasions, when I attempted to make purchases in such shops, how far the deterioration had gone.

There was a time when you could take your "shopping list" for whatever equipment you were building to one of a score of shops in Edgware Road, Tottenham Court Road, and Lisle Street with a high probability of getting your requirements met, if not in one shop, in two, at the most. And these shops were manned by people with actual experience of circuitry, radio hams and the like. Now all these shops are owned by two or three big chains and staffed by salesmen who, generally speaking, know nothing about electronics and in many cases have only a limited grasp of English. Look in the advertising pages of this magazine: most of the component suppliers are in the North of England or in the West Country, which means buying components blind as no one seems to give manufacturers' type numbers of the components they advertise therefore volume and configuration of these items remain a mystery until purchase has been made.

Perhaps other readers would tell us how they manage to build complex electronic equipment to professional standards, using miniature close-tolerance components with such an impossible supply situation — or do they all use their employers' stores?

Perhaps one of the tycoons who own these super-chains of resistorless capacitorless radio shops will tell us why we are not getting the service we used to get and which, judging by the number of electronic magazines sold, many would be eager to take advantage of. Maybe such tycoons don't regard it as their function to provide a service — only to make a profit!

Perhaps, moving into the area of pipe-dreams, someone will open up an experimenters' materials supply supermarket, not just for electronics but also where one could buy optical components, mechanical engineering materials, chemicals, specialist photographic materials...let others add their special needs! And all at 8% VAT!

B. W. B. Pethers, Welling, Kent

PEAK READING LEVEL METER

On some of the issues raised by Messrs Dawson and Evans in October letters we find ourselves in agreement. In mid-1972 we built a resistor chain/comparator instrument, but later investigated the analogue/digital approach because this seemed a powerful and flexible method.

We appreciate that our design seems complex, but the two-channel prototypes were built for the authors' satisfaction and as a demonstration of the principle, not really for presentation as a design for construction — hence the absence of p.c.b. layouts. However, if one considers the application of our design to a multichannel system — e.g. on a 24/8 mixing console where 32 channels are to be monitored — it can provide a simple and economic solution, as we need use only one set of logarithmic, clock and display logic; we then multiplex sequentially:

(a) 1 out of 32 rectifier/storage capacitor outputs into the reference capacitor (C_9 , Fig. 3)

(b) 1 out of 32 columns of 1.e.ds, enabling that column alone to respond to the previously processed input signal.

Very little circuitry is needed to effect the multiplexing, the power consumption per channel is greatly reduced and calibration of the logarithmic intervals for all channels simultaneously is by a single potentiometer setting.

A digital system can permit variations in dB increments: for example, a system of 1 dB resolution may be designed so that each step is displayed at the highest levels, every other step at mid-levels for 2 dB resolution and 1 out of 4 at low levels for 4 dB resolution.

Referring to the question of drift, we should like to point out that:

- (a) The capacitor C_9 , Fig. 3, is a polystyrene type, as was mentioned in the article as submitted for publication but subsequently omitted on publication.
- (b) The reference voltage, V_{REP} tracks the 10V zener sub-rail voltage to almost 99%.
- (c) The hysteresis drift in the 74132 clock oscillator is typically less than 1% over a 25°C free air temperature change.

Our prototypes do indeed dissipate

heat, but this is minimised by the use of a 20V + 5V power supply; they were designed in 1973 and our article had been awaiting publication for some eighteen months. If we were now to up-date its design, we should certainly use c.m.o.s. logic, greatly reducing power consumption.

We consider the suggestion of a series l.e.d. chain an excellent one and are grateful for this.

For domestic/prototype use, the low-cost 748 amplifier has an acceptable h.f. performance, but we would agree with Messrs Dawson and Evans that for professional purposes faster devices should be used.

We are not concerned to attempt to imitate the inertia of a moving-coil instrument, nor do we claim to have produced a direct replacement for the BBC p.p.m.; we simply used the BBC specification for rise and decay times as a guide — other tastes or standards could easily be accommodated.

In 1973 the price differential between red and green le.ds determined our preference — that differential has now changed.

We would like to thank Messrs Dawson and Evans for their interest and suggestions, but feel that they may have mistaken our intentions somewhat. S. F. Bywaters and J. E. West, London, NW11.

'SORTING OUT SIGNS"

In his article in your September issue, on conventions in circuit and phasor diagrams, A. T. Morgan introduces it with the words "it is important to be logical and consistent. This article outlines a logical system . . ." And he goes on to repeat "logical and consistent" and "logical" with reference to the system he is about to commend. At the same time he is kind enough to refer to my book "Phasor Diagrams", but by contrast describes the system therein merely as "new and interesting". As for newness, it was given embryonically in Wireless World and Electrical Review more than 24 years ago, and fairly fully in Electrical Review, Jan. 1, 15 and 22, 1954). He finishes, in a Summary, with the observation that if his instructions are followed "no confusion should arise." So one reads on with high hopes.

His Figs. 1 and 3 show two opposite conventions for indicating positive directions of voltage and current, and Figs. 2 and 4 show the corresponding opposite phasor diagrams. But instead of coming down logically on one side or the other, Mr Morgan tells us neither is better than the other and we can take our pick as fancy moves us! This does not strike me as the emphatically logical and consistent approach we had been promised. And as for no confusion, I can hardly think of anything more likely to give rise to it.

Mr Morgan's opposing conventions are of course familiar, and in a recent paper* I showed that the existence of this conflict of viewpoint was due to the use of totally unnecessary arrows in circuit and phasor diagrams, and that the dispute just did not arise if my system was used. My claim that whatever arrow methods can do, even when used in such a way as to be valid, those I advocated can do better (often very much better) still after more than two decades does not appear to have been refuted. So what is the point of clinging to arrows, etc., with resulting diversity of conventions, risk of confusion, greater complication and restricted capability (strikingly exemplified in "Phasor Diagrams") when there is no need?

As regards restricted capability, it is significant that out of Mr Morgan's 35 diagrams no fewer than 25 are devoted to the simple series circuit. Parallel circuits are not mentioned at all (nor Kirchhoff's current law), except one complicated circuit (Fig. 18) for which again significally no phasor diagram is attempted. It would ne interesting to see Mr Morgan's phasor diagram for a two-stage amplifier with feedback, such as Fig. 7.63 in "Phasor Diagrams."

Fig. 1, a simple generator-and-resistor series circuit, shows, in variety (b), two voltage arrows pointing in the same direction around the circuit, both of them in the same direction as the current and therefore, one might think, in phase with it. But Mr Morgan says that the two voltages are opposite, and shows them so in the phasor diagram. Is that not likely to confuse? Especially when the reader has just been given two versions, each upside down relative to the other. Even after one of these has been selected for the remainder of the article. Figs. 15 and 16 show two different phasor diagrams for the same transformer. One of the features of the arrowless system is that every circuit has one and only one correct general phasor diagram shape; a fact that should endear it to student and exam paper marker alike!

Regarding the claim for consistency, one notes that some of the phasor diagrams have been drawn on the closed-figure principle while others are of the star form. Some of the current arrows are incorporated in the wiring; others are drawn alongside like the voltage ones. The same kind of arrow is used for both voltage and current. The usual convention of E for e.m.f. and V for p.d., upheld by the BSI, is reversed for no apparent reason. Since one undoubted merit of the system is that it does not necessitate distinguishing between e.m.fs and p.ds (just as well, since nobody, not even the BSI, has been able to define them in such a way that all can agree about which is which) one wonders why Mr Morgan bothers to use different symbols for them.

I am confused by a phrase near the top of the last page: "If the force F moves in the direction of the force." There are two obvious errors in Fig. 10(b), and eqn. 3 does not agree with the text.

I feel that Mr Morgan's article tends to confirm the case I put in "Phasor Diagrams", that "conventional methods of dealing with circuit and phasor diagrams" are so confusing and inadequate at best that it is a waste of time trying to bolster them up. Why not make a clean sweep of them, as was done so expeditiously with the c.g.s. systems of units?

M. G. Scroggie, Bexhill, Sussex.

Mr Morgan replies:

First of all, I would like to point out some printing errors in my article.

Page 436, column 2, the last equation should read

$$v = iR$$
 and $e_R = -iR$

Page 439, column 2, equation 3 should read

 $V_2 = -ZI_2$

In Fig. 10, (a) and (b) the equation should read

$$V_z = IZ$$

I will now try to answer Mr Scroggie's points.

It seems to me that what Mr Scroggie is saying is that no method is acceptable or can possibly be clear and logical unless it is the Scroggie method. I am well aware of the fact that Mr Scroggie's "new" method has been published from time to time over a period of over 20 years. However, it has still not been generally accepted and although I find it "interesting" and perfectly acceptable I certainly do not agree that it is the only acceptable method.

As explained in my paper, what I have tried to do is to take the traditional methods, which my students find in all the text books they read, and try to clarify the points which cause confusion.

I do indeed show two different conventions in Figs. 1 and 3, but as clearly explained in the article, I see no logical reason why one must be used in preference to the other. I have my own preferences, of course, but I do not wish, as Mr Scroggie appears to do, to force these on all other readers. All I ask is that the chosen conventions be clearly stated and that the writer then sticks to them. Having personally chosen in my paper the conventions of Fig. 1(a) and 3(a), I have not departed from this subsequently. Fig. 16, as stated in the article, is an example of a way of dealing with the transformer which is often used but which I do not find acceptable for the reasons stated.

The length of my article was obviously restricted for publication

purposes and the reason that considerable attention was paid to series circuits is because this is where the confusion often starts, i.e. right at the beginning. If the basic principles as outlined for series circuits is well understood, I don't think Fig. 18 would necessarily be described as "complicated". The method of dealing with it has been carefully outlined. The reason I have not attempted to draw a phasor diagram for Fig. 18 is because I don't see any useful purpose in doing so. The circuit would be solved from the equations as given.

I just cannot understand why Mr Scroggie thinks that in Fig. 1(b) the fact that both voltage arrows point the same way round the circuit as the current arrow indicates that all three quantities are in phase. As explained quite clearly, the arrows only indicate the chosen positive directions. If two quantities are in phase, they are always positive together and negative together. If in antiphase, vice versa. Clearly in Fig. 1(b) if ν is positive, then eR must be negative. Positive in one direction is the same thing as negative in the opposite direction.

Mr Scroggie apparently objects to my drawing some phasor diagrams closed and others in star form. As far as I am concerned this is perfectly acceptable as phasors, like vectors, have only magnitude and direction (with respect to other phasors). I agree it would be nice to have only one way of drawing the phasor diagram for a given circuit, but I live in a real world and I have to teach my students to understand the text books which they are likely to read.

The point about type and position of current and voltage arrows, I feel, is rather trivial as it doesn't affect the understanding of the diagrams.

I am not interested in the distinction between e.m.f. and p.d. for my method does not necessitate the distinction and, as Mr Scroggie admits, the distinction between the two is another point which causes confusion. I have used the symbol e for voltage across an impedance, whether it be resistance, inductance or capacitance. Everyone uses e for inductance so why not also for resistance and capacitance? They all impede the flow of current in an a.c. circuit. That is consistent, isn't it?

SMALL SHOPS CARE

I take exception to certain remarks in your September issue in the article "Electrical safety, standards and the law"

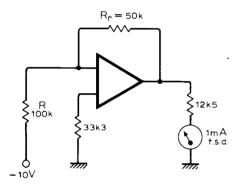
The impression is given that small retailers are a second best, technically dim section of the trading community. This is not so. For technical knowledge, experience and simply caring about what we sell and whether our customers will survive, we are far ahead of the multiples and others. How many

of these selling organisations even keep a Megger at the point of sale, let alone know how to use it? Perhaps a quick check by your readers would turn up some interesting figures on 13-amp plugs sold complete with 13-amp fuses and no enquiry about the appliance to be connected. Small is beautiful.

G. J. Badman, Watts Radio, Somerton, Somerset.

RESISTANCE COMPARATOR

I may be wrong — but! Surely the circuit shown solves the Griffiths-Choi problem (Letters, September issue) even more simply.



It uses a current instead of voltage meter, but as these are the only moving-coil types made it's of no practical concern.

A. Sandman, London NW3.

SAFETY REGULATIONS

With reference to the article "Electrical safety, standards and the law" in the September issue, I should like to draw your attention to a problem concerning the connection of electronic circuits to the earthed metal cases of instruments.

It is the practice of some manufacturers of electronic test equipment (such as oscilloscopes) to connect the low-potential terminal of the electronic circuit directly to the metal case and to provide a three-core cable to facilitate the earthing of the case. The combined use of a number of such equipments in a test may lead to the induction of a spurious e.m.f. into the loop formed by the low potential signal wire and the mains wiring between the two earthed metal instrument cases. To defeat this difficulty, some people (illegally) cut the earth lead(s) to one or more instruments. Following the test, the earth connection which has been severed is seldom repaired, with the result that the instrument now represents a hazard to the next unsuspecting user.

Having suffered many bad electric shocks from equipment which has been subjected to this illegal practice, I have very strong feelings on this subject.

The difficulty may be eliminated by insulating the low-potential terminal of the electronic circuit from the earthed case. Alternatively a manufacturer may connect a resistor of low value, say 100 ohms, between the low-potential terminal and the mains earth lead in order to reduce the magnitude of current that can flow around any such earth loop. In either case, the temptation to cut an earth wire is thus removed.

Finally, I suggest that the direct connection of the electronic circuit to the earth wire within the instrument be forbidden. There is nothing to stop the user from making his own external connection if he should so wish.

Roy C. Whitehead, Sutton, Surrey.

LAWN MOWER POWERED GENERATOR

It is to be expected that such a simple emergency generator as that described by J. M. Caunter (February issue) would not be free from danger, but something which most of your readers may overlook is the fact that the Electricity Boards expect all persons with their own generators to provide proper two-pole changeover switching. Otherwise, as they point out, it is possible for their workmen to be exposed to risk.

Not, I think, a very likey risk, but it is possible. My own Board started a rather acrimonious correspondence with me even after they had seen the installation but, it appears, failed to appreciate there was the necessary isolating switch. In my case the supply was 240V d.c. from accumulators, which could supply a very high current for a few minutes.

D.c.-to-a.c. converters are usually constructed so that the load is plugged in, so isolation is automatic. Otherwise quite extensive house wiring alterations may be needed to satisfy the Electricity Board.

L. Sreatfield, Poole, Dorset.

READ-OUT FOR THE VISUALLY HANDICAPPED

A near-blind physicist is in a good position to stimulate his electronics colleagues to think along the lines suggested by Mr John Osborne in his letter in your July issue and this has been going on here for some years. We should not like to see wasted effort so I am writing to give brief details of current activities.

With financial assistance from the RNIB Mr David Smith has produced an audio-output unit designed for adding on to three current Advance calculators and this is on the verge of commercial manufacture. He is also working on a similar unit for the Hewlett Packard calculators and has built a prototype audio read-out for a computer.

We have also produced a c.c.t.v. reader for the partially sighted which is based upon standard British equipment but which includes a circuit designed by our Mr John Ward which reverses black and white and also enhances contrast. Although similar equipment has been developed in parallel in other countries we believe ours to be better as well as much cheaper.

There are of course many other fields of activity in the application of electronics to helping the visually handicapped. Anyone wanting to find out what is being done should consult the International Register maintained by Dr John Gill of the University of Warwick.

A. J. Croft,

Clarendon Laboratory, University of Oxford.

BLOWERS ON AMPLIFIERS

Our attention has been drawn to the article in the August issue describing the Chicago Consumer Electronics Show.

In the third column is a report that suggests that, due to the new Federal Trade Commission ruling on amplifiers, Crown amongst others have had to incorporate blowers or fans on their amplifiers.

This is incorrect and your contributor may have been misled into believing this by seeing the M600 Amplifier which does have fan cooling but was designed some 3-4 years before the new ruling was introduced. The DC300A model has no fans incorporated but in America is offered with additional clip-on heat-sinks which greatly improve the heat dissipation.

I. M. Marshall, Macinnes Laboratories Ltd, Saxmundham, Suffolk.

The BS1852 resistance code contains the letters F, G, J, K, M which refer, respectively, to $\pm 1\%$, $\pm 2\%$, $\pm 5\%$, $\pm 10\%$, $\pm 20\%$ tolerance. For those who find it difficult to remember the letter sequence reader B. L. Hart suggests the following mnemonic:

FEW GOOD JUDGES KNOW MUCH

Audio Fair preview

New in amplifiers, tuners, tape recorders and turntables

Fighting the current trend against a declining market and reducing profits, audio manufacturers seem to be retaliating with an amazing range of technical innovations and new products for this season. It seems that every branch of technology has been drawn upon, from carbon fibres, popularly associated with Rolls Royce turbo-jet fan blades, to the recently developed power f.e.ts. Technique is not the only factor brought to bear upon the public since speakers, tuners and amplifiers all seem to have grown bigger since last year. One new amplifier, for example, weighs 115lb (52kg) and is unusual in that it is fitted with a pair of castors to help in moving it about the floor!

It will be interesting to see how the public reacts to the present sympathy for buying British, since many of the remaining British manufacturers seriously in the hi-fi business are making obvious attempts to fight back against the Japanese invasion, with high quality designs and a degree of innovation. What is disappointing is that so few of these British manufacturers have come to the Audio Fair. Perhaps they should be encouraged by the example of the small Northern company of North East Audio Ltd, which has not only survived since it was opened some years ago, but has actually thrived and is producing a wider range of models than ever before. Certainly, the hi-fi enthusiast is becoming more discriminating in the choice of products and not only demands value for money, but also a very high standard. That NEAL should have been able to meet these criteria in the face of competition from giant manufacturers from overseas is all credit to them.

This review cannot hope to survey the complete range of new products that appears at the 1975 Audio Fair. Instead, a few highlights will be selected from the major product divisions to illustrate some of the technical trends which can be expected in the New Year.

Surround-sound

Developments in surround-sound this year have centred mainly around improved equipment and a gradual

increase in the number of records available, notably for the CD-4 system. As far as the quest for system dominance goes, informed opinion is that the early systems were launched too soon — before the theory of surround-sound was properly developed and understood. This premature marketing, resulting in a less than wholehearted commitment by record companies and indifferent demonstrations, taken with the recent economic situation has given the surround-sound industry a slap in the face.

Nonetheless, new equipment continues to be developed. The initial spate of extended-response cartridges has been followed by some improved designs, for example Pickering's XUV/4500Q, JVC's X-1 and Empire's 4000D/111. The X-1 uses a beryllium cantilever, rather than the more usual aluminium or titanium, with lower density, higher sound velocity and higher Young's modulus. A special coating gives protection against possible beryllium poisoning. It uses the recently developed samarium cobalt polymer magnet, its high energy product (BH) allowing a significant reduction of weight in moving magnet systems. The magnetic circuit is improved by a laminated core and smaller gap, reducing dips in the h.f. response.

The Pickering XUV is the first low-tracking-force extended-response pickup $(1 \pm 0.5g)$. This is achieved using a tiny moving samarium-cobalt magnet (about 0.6×1.3 mm dia.) giving reduced damping, in addition to mass, with consequent improvement in mid-range tracking. The well-known Pickering slide-in stylus assembly carries a four-surface tip (Shibata has two) called Quadrahedral. Tracking force of the fixed-magnet Empire is also low at $0.75 \pm 0.5g$.

Notable recent demodulators are the Technics SH400, using the QS1 CD-4 chip. Facilities include pre-set controls that push into the front panel to avoid accidental alteration, a "high-blend" switch to reduce the effect of noise on worn recordings, and a facility for use with the Technics semiconductor car-

tridge. The JVC "professional series" CD4-1000 uses phase-locked loop demodulation with the full two-band a.n.r.s. circuit (earlier demodulators used the one-band version). Increased signal-to-noise ratio, decreased distortion and increased separation are claimed and the carrier-to-baseband time delay is adjustable to allow optimization with different pickups. A switchable 10kHz filter (-6dB) is provided in the carrier-channel circuits.

An extremely useful and under-publicized demodulator is the Denon type UDA-100 (Nippon Columbia). This features demodulation circuitry for both CD-4 and UD-4 systems, as well as having switched positions for the basic SQ and QS matrix systems. An optional expander circuit allows reduction of the carrier channel levels at low signal levels. (If this were used in the CD-4 system, loss of carrier channel would spoil sound localization but with UD-4 loss of carrier would result only in a broadening of directivity.) This decoder/demodulator is the only model on the market that caters for all four marketed surround-sound systems. (From Johnsons of Hendon Ltd.)

At the recording ends both JVC and RCA now use modulator equipment based on phase-locked loop principles. The JVC mark III equipment claims improved dynamic and frequency range and eliminates the need for advance heads on the tape transport (used for carrier level control). Price is around \$30,000. The Ortofon 731 cutter head has improved crosstalk - 30dB over the critical range of 10 to 22.5kHz, which range is equivalent to 20 to 45kHz as cutting is done at half speed. Positional feedback at low frequencies controls amplitude response down to 10Hz. Its "T-bar" structure is claimed to provide tight coupling between stylus tip motion and the motional feedback coils.

Though not in public use in the UK the artificial head recording technique is in popular use by broadcasters in Germany, especially for drama. While its limitations are widely recognised — particularly the loss of realhead movement, making front images difficult to place — it has stimulated one company

at least to investigate techniques of achieving an out-of-head stereo image with normal recordings (see page 523).

Amplifiers

Over the past three or four years, loudspeaker manufacturers have tended to produce loudspeakers with lower and lower efficiency. This, in turn, has brought the reaction of amplifiers with steadily increasing power outputs. This year must surely have seen the ultimate in the race for higher powers from amplifiers, since quite a large number of 200 and 300-watt amplifiers are on show on various manufacturers stands.

The 115lb amplifier with castors mentioned in the introduction, is the Luxman M6000. This is the power amplifier part of a complete system including a preamplifier-control unit in a separate cabinet. The specification 300-watt suggests a continuous power output per channel, into 8 ohm loads, from 20Hz to 20kHz at no more than 0.05% total harmonic distortion. Additionally, the rated intermodulation distortion is suggested as being no more than 0.05% into an 8 ohm load at 300 watts using test signals of 60Hz and 7kHz in an amplitude ratio of 4:1. (Such wealth of detail in a specification is a new trend to be welcomed, but it is questionable whether most consumers will understand what all this means.) The frequency response for the M6000 is said to be $\pm 1dB$ from 5Hz to 50kHz and the signal-to-noise ratio is better than 100dB, referred to the input voltage required to produce 300 watts output. Just as an added statistic, the power consumption is said to be 150VA with no input signal and 1.3kVA when driving the maximum output into an 8 ohm load.

As if all these statistics are not enough, combined with the weight of the unit mentioned above, the circuitry features 12 transistors arranged in 6 pairs, complementary symmetry for each channel, with each output transistor individually fused and protected (see circuit). The protection circuitry is quite complex, and occupies a remarkably large panel inside the amplifier. The high standard of mechanical engineering is undoubted, with almost every part of the chassis being hand made. This perhaps provides a clue to the sales potential of such an amplifier, and it is suggested that it is more of a prestige product than a practical part of an audio system for the home.

Coming to more practical aspects of amplifiers, of direct interest to many readers of this journal are the Dynaco kit amplifiers being offered by Sound Incorporated (Sutton) Ltd. One integrated amplifier, the SCA 80Q, is offered together with two pre-amplifiers, the PAT 4 and PAT 5 and a choice of up to six power amplifiers ranging in price from £75.95 up to £261.95 plus VAT. At least one of these amplifiers should interest many of our older readers, being the Model Stereo 70.

This is a valve amplifier offering a 70W continuous power output, with both channels driven at 1kHz into 4,8 or 16 ohms. The harmonic and intermodulation distortion is claimed to be under 1% at the rated output and under 0.05% at 1W. Hum and noise are claimed to be more than 90dB below 35W on each channel, and the frequency response ±0.5dB from 10Hz to 40kHz.

Circuit diagram of the Luxman M-6000 output stage for one channel.

87.5V PB-680 R133 330K R115 330K R123 330K ŠΧ Z. R143 0.47-5W ξ. .₹ R144 2.2K 10 - IW 10-IW Qu R114 330K R146 330K R138 330K R122 330K R130 330K -87.5V

It would seem that valve amplifiers are simply refusing to die!

Tape and cassette recorders

Tandberg deserve special attention for their interesting reel-to-reel tape recorder, the Model 10XD Stereo. This represents a step up in the existing range of machines offered by Tandberg, since the 10XD will accept 10½ in NAB centered spools. Capable of tape speeds from 3¾i.p.s. through 7½i.p.s. to 15i.p.s., the recorder uses three motors and a total of four tape heads.

However, all of this seems relatively mundane by modern standards, until it is realised that Dolby B noise reduction is offered at all tape speeds. This must make the Tandberg the first reel-to-reel tape recorder to 'officially' record a Dolby B processed signal onto a tape, running at what is normally regarded as a "professional" tape speed. Since the introduction of the Dolby B system there has been a resistance from Dolby to tape recorders being offered with the B system operative at 15 i.p.s.

Some time ago Revox planned to offer a model of this type, but were discouraged by Dolby. Obviously Tandberg have been able to persuade Dolby that their fears about the dangers of two systems of noise reduction at this tape speed (Dolby A being the professional system used at 15 i.p.s. and higher speeds) causing confusion were unfounded. Probably we will see a spate of new machines which later will incorporate Dolby B at a tape speed of 15 i.p.s. The 10XD Stereo features many other facilities familiar to the users of the other Tandberg tape recorder models and includes a remote control facility to operate the deck at some distance. Additionally, since electronic servo speed regulation is employed, it has been possible to fit an external control socket which permits the basic tape speed to be varied over a range of values, by a simple add-on accessory.

Among the large numbers of cassette recorders being introduced perhaps the most remarkable is that being offered by Akai, the model GXC325D. This machine is a development of the three-head principle in cassette recorders, but avoids the problem of having to rearrange other components in the tape path in order to accommodate the additional head.

This is achieved by combining the record and replay head into a single moulded block, occupying the normal position for the record/replay head.

Turntables and arms

Among the many turntables which will be shown for the first time at the Audio Fair will be a piece of innovative engineering from A. R. Sugden. This is the Connoisseur Transcription unit, which represents a considerable advance from their simpler, but very effective, BD1 and BD2 units. The turntable platter is driven by a 9V d.c.

Wireless World. November 1975 517



servo-controlled motor, at a choice of one of three speeds, 331/s, 45 or 78 r.p.m., selected by a control on the front edge of the plinth. The power supply for the system is housed in a separate unit, thus eliminating hum fields, and is convertible for 120 or 230V mains supply.

One of the unusual features of this turntable is its two-part platter, consisting of a continuously revolving flywheel, on the surface of which are a series of rubber studs. Set above this, and separate from the flywheel, is an aluminium platter 11½ in in diameter, which carries the record itself. Operating a lever on the left hand side of the plinth raises the large diameter flywheel up until the rubber studs come into contact with the underside of the aluminium plate causing it to revolve.

Further movement of the lever raises the flywheel and platter together, a fraction of an inch, to come into contact with the stylus tip. Thus the arm does not lower to the disc, rather the disc rises under the stylus tip. This means that the vertical movement of the arm is restricted, that instant start and rapid cueing is possible, and the problem of side drift caused by bias compensation on the tonearm during lowering, is avoided.

The tonearm is of unusual design, being of very low effective mass and mounted on a unipivot for horizontal motion and knife-edges for the vertical

(a) B&O Uni-phase loudspeakers. (b) Toshiba digital tuner. (c) Tandberg TR2075 tuner. (d) Strathearn STA4 turntable.

motion. Magnetic stabilization is used on the unipivot bearings to prevent side-slop. Magnetic bias, which is adjustable, and calibrated for spherical and elliptical styli is available via a large knob set on top of the housing for the tonearm bearings.

The headshell is lightweight and interchangeable, and fits into an aluminium anodized straight cube. As in many other turntables at present on the market, isolation from vibration from the outside world is provided by special rubber feet, while the platter and arm themselves are solidly mounted in the plinth. Clearly, this turntable is aimed directly at the semi-professional and professional market, particularly broadcast studios. The price is between £80 and £90.

Contrasting with the efforts of Sugden, Technics have developed a professional turntable with precisely the same market in mind, but bringing to bear a different technique. This turntable is the SP-10 MkII, utilizing a direct drive motor. Rather than use a clutch system to disengage the motor during run-up periods, the motor has been made to

have a very high starting torque, to provide a virtually instant start facility. From standstill, the motor can take the 3kg platter up to 33½ r.p.m. in 0.25s or only 25 deg of revolution. Braking the platter is equally as fast, taking only 0.3s or 1/12 of a turn to come to a standstill from the rated speed. Motor control is achieved by a quartz crystal controlled phase-lock loop servo. The main power supply for the system is housed in a separate box in the same manner as the Connoisseur turntable.

Since the torque of the drive motor is so high, the platter has had to be bolted to the motor shaft itself. Again, with the mass of the rotating system and the large torque of the drive motor, a significant problem has been to design a plinth which does not twist during acceleration or braking. In the example to be shown at the Audio Fair, the turntable has been mounted in a plinth consisting of finely ground black granite, compressed in a matrix of plastic. Technics claim that the plinth consists of over 75% granite! The price is estimated to be about £450 plus VAT and the system is expected to sell purely in the professional and semi-professional world.

Finally, before leaving the subject of turntables, it is interesting to mention another UK effort at designing advanced record players. This comes from Strathearn, the new Northern Ireland company set up by Government


grant. Two turntables will be shown by Strathearn and both use a direct drive motor developed in the UK. One of the two turntables, the STA 4 is remarkably priced at £58.75. This includes a low mass pick-up arm and provides two speed, automatic electronic servo operation.

Loudspeakers

As is customary with the loudspeaker market, the end of the summer usually sees the emergence onto the public market of a new design trend taking us one step nearer the state of "perfection" which audio engineers have the notion that they are approaching. This year's talking-point is "linear phase," several manufacturers having produced designs in which the phase characteristics have been tailored to be linear with respect to frequency, the aim being to reproduce the "ideal" amplitude and phase characteristics of a band-pass filter. It is claimed that benefits in clarity and definition of sound reproduction can be obtained in this manner. Those companies participating at the Audio Fair who are manufacturing linear phase loudspeakers include Bang & Olufsen with their Uni-phase range consisting of six loudspeakers, a selection of wall-, shelf-mounting and freestanding speakers whose power handling capacity ranges from 30W to 70W. Technics are also into linear phase with their SB-700 "Flat Phase" loudspeaker system. This is a three-speaker bass reflex system which produces an SPL of 93dB at 1m for a 1W input. External dimensions are $480 \times 845 \times 410$ mm.

Leak have introduced an improved treble unit into their 2000 series of loudspeakers which is claimed to have a smoother response than the previous unit while retaining similar power handling capabilities. The speaker units used in the 2000 system were designed using holographic test methods for spotting and control of unwanted resonances in the cone material.

Improvement of systems by paying extra attention to the drive units themselves has resulted from several developments in test and measurement techniques from the use of holography



Pickering XUV cartridge.

to the digital analysis of performance characteristics à la KEF (who are not, incidentally, exhibiting at this year's Audio Fair). Design techniques have not improved greatly from the classical work done during the 1950s but improvement of materials and manufacturing techniques have led to refinements hitherto unknown.


Bookshelf units are no longer necessarily so relatively inefficient and lacking in bass due to improvement in power handling capacity and reduction in natural resonant frequency of the smaller drive units used in bookshelf units. Reflex techniques also seem to be making a comeback, again advantage being taken of this technique in small cabinet volumes to keep efficiency up at low frequencies and also to extend the bass response.

Tuners

Despite the recent norm in quality f.m. tuner circuits of dual-gate f.e.ts, voltage-tuned front ends, piezo filters and i.c. demodulators and decoders, there is still a wide variation in specifications. Not so much in sensitivity or distortion — figures of 1 to $2\mu V$ for a mono signal-to-noise ratio of 30dB and 0.2 to 0.8% harmonic distortion on stereo being typical — but frequently with selectivity and susceptibility to unwanted signals.

Part of the service area planning process is to minimize the occurrence of difficult reception problems, but planners are much like ordinary mortals in

Denon surround-sound demodulator / decoder features UD-4, CD-4, QS and SQ decoding.



their ability to see into the future. The demands of a full stereo service were unknown when the U.K. mono service was planned in the 1950s; it is now well known that stereo reception is much more susceptible to interference from other stations than mono. But of course, most reception problems are parochial and it would be unfair to expect everyone to pay for refinements intended for a minority.

A new receiver whose specification appears to cover many eventualities is the Tandberg TR-2075, with a sensitivity of 1.8μV for 30dB signal-to-noise ratio (IHF, 300 ohms) and a distortion of 0.3% in stereo (75kHz deviation). The receiver gives low unwanted outputs of pilot tone and subcarrier (-70dB), and has an IHF signal-to-noise ratio of 68dB in stereo and lmV antenna voltage (61dB DIN). Suppression of unwanted signals is: a.m. 65dB, image frequency 70dB, i.f. 95dB and 1/2 i.f. 95dB. Selectivity for the alternate channel (±400kHz) is 100dB and 40dB for the adjacent channel. Facilities on this tuner include a 25us time constant (Dolby f.m.) switch for the American market. (It has many other facilities, such as tape copying, tape input prior to tone controls, peak power meter, that belong to the a.f. section.) Performance of the a.m. section is good too (image rejection 90dB) and it is relatively unusual to see a.m. distortion quoted (0.8% for 30% modulation, 1.5% for 80%). Appearance of the set is distinctive but the scales are of the type fitted to many Japanese made tuners.

Technics, who claim their range of receivers is the only one to include a phase-locked loop circuit in the decoder in all their models, use linearly-phased ceramic filters in three i.f. stages to maintain a flat group delay time. The range includes the ST3050 "budget" tuner, the ST3150 tuner, the SA5150, 5250, 5350 and 5550 receivers, all with very similar circuitry.

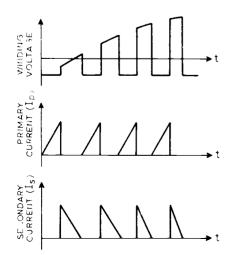
A few receivers are available now equipped with Dolby B processors, such as the NAD 300, but these are made primarily for the American market. Another feature becoming more common is that of a local oscillator frequency synthesized in steps, usually 200kHz (channel spacing). The Toshiba ST-910 goes the whole hog and gives a digital readout of frequency which, with its seven-station sensor panel, gives the tuner a distinctive appearance. Automatic tuning and stepped manual tuning is provided (100kHz or 1MHz steps) together with a memory. Such memories need to be kept supplied with power and in some tuners a battery is provided so that memory is retained for a limited time (48h) in the event of power failure. Three lamps indicate signal strength in 20dB steps the lowest two to indicate sufficient signal for mono and stereo reception, though one would have thought the ear would have been the best test. A useful feature is a three-level muting control.

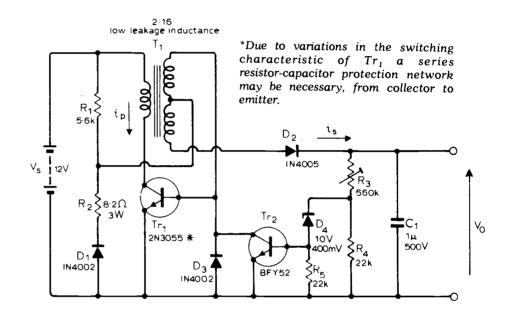
Circuit Ideas

Variable voltage-ratio transistor converter

Conventional square wave inverter circuits give an output voltage proportional to the d.c. supply. The efficiency of such a system can never exceed 50% due to voltage limiting and component losses. The circuit described can charge a capacitor from zero volts at efficiencies of over 80%. When a conventional series stabilizer is used to drop the voltage of a 9V battery to 5V the average efficiency, taking the end point voltage of the battery as 6V, is only 67%. The use of this inverter extends a battery life in two ways: firstly by the higher efficiency and secondly by allowing the battery to be used to a lower end point voltage.

The primary current in T_1 is controlled by Tr_1 and oscillation is started by a low current passing through R_1 and the feedback winding of T_1 to the base of Tr_1 . The transistor switches on due to the positive feedback action of the transformer and the main base drive is provided by the feedback winding through R_2 and D_1 While Tr_1 is conducting, D_2 is reverse biased and there is no current in the secondary winding. The collector current is therefore the sum of the referred base drive current and the





magnetizing current which rises linearly according to the equation

$$\frac{di_p}{dt} = \frac{V_{cc} - V_{ces}}{L_p}$$

where V_{ces} is the transistor saturation voltage, Lp the primary inductance of transformer and i_p the primary current. Thus the collector current rises until the base current is insufficient to saturate T₁, the positive feedback action then causes it to switch off. Reverse voltage on the transformer windings rises until D₂ and D₃ conduct and secondary current passes into the reservoir capacitor C₁. Diode D₁ is then reverse biased. Energy stored in the magnetic field of the transformer is transferred to C₁ and, when the current has dropped to zero, the winding voltages collapse and the oscillation is repeated until C1 has charged up to a voltage which causes D4 to conduct through the resistor R₃ and the base of Tr₂. This transistor then diverts the base current from Tr₁ and stops the oscillator until C1 has discharged through the load circuit. Resistor R₅ carries the leakage current of D₄ and so prevents Tr2 from conducting before the zener voltage has been reached. Waveforms are shown as C, is charged from zero. For fast switching it

is essential that the leakage inductance between primary and feedback winding is very low. The leakage inductance between primary and secondary must also be low because the energy stored in the leakage flux cannot be transferred to the secondary when the transistor switches off. Air-gapped cores have been found most successful. There are two types of application where the circuit is of particular interest. For pulse generators where repetitive charging of a capacitor in a pulse-forming network is required or for generating one or more stabilized voltages from a dry battery. The circuit enables voltages above or below the battery voltage to be generated and the efficiency remains high throughout battery life. In the case of capacitor-discharge ignition systems the power conversion efficiency is so high that a heatsink is not required and only one power transistor is needed. The full output voltage is obtainable when the battery voltage is less than half its nominal value which results in an improvement in cold starting.

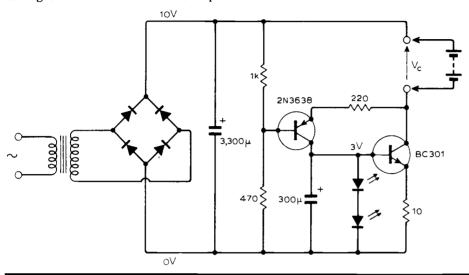
R. M. Carter, Lincarc Ltd, Lincoln.

Battery charger

The simple circuit shown is for charging four size D nickel cadmium cells in series at constant current and with automatic voltage limiting. The BC301 acts as a current source, its base voltage being stabilized at about 3V by two l.e.ds, which may also be used to indicate the charge condition. The 2N3638 provides voltage limiting by cutting off the BC301 when V_c ap-

proaches the voltage across the $lk\Omega$ branch of the voltage divider. For the component values shown, charge current is 260mA at low V_c . 200mA at V_c of 5V, and decreases to virtually zero at V_c of 6.5V.

N. H. Sabah, American University, Beirut.



Variable power supply with zener stabilization

In regulated power supplies it is advantageous to feed the reference zener diode from the stabilized line. This is more difficult with a variable voltage supply; however, a simple solution to

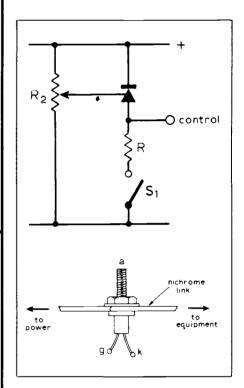
the problem is to use a dual linear potentiometer as in the circuit shown. L. J. Baughan, Charlbury,

2N3055 5 to 20V 1A 0 +30V **≶**330 330 203053 100 µ 25V 741 2,200μ 40 V 10µ 3V9 6.3√ 400mW

Oxon.

Thermal overload cut-out

Thyristors provide a simple and economic answer to the older mechanical overload cut-out. Four-layer devices have a trigger threshold that is temperature dependent. By arranging that the gate current is just below the threshold, any increase in temperature will cause triggering. Potentiometer \mathbf{R}_2 sets the bias current to the "just untriggered" level. Once triggered the thyristor latches and can only be reset by opening \mathbf{S}_1 . Circuit control can be via relays and/or transistors.



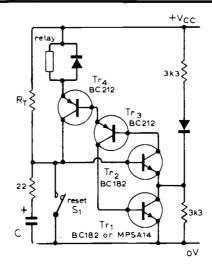
The heating element can be isolated from the thyristor case, or it can be a short resistive link, in the positive line or bolted to a heat sink, and connected to the thyristor anode as shown. In d.c. circuits a $1/25\Omega$ will monitor a 25A circuit with ease. Thyristor packaging and mounting govern the thermal inertia of the system.

C. Woolf, Swanland, Yorks.

One-shot timer circuit

The circuit shown is a four-transistor configuration which is similar in operation to the well-known 555 device but, since the normal state is all transistors on, the circuit has a high degree of impulse noise immunity — thereby avoiding the occurrence of spurious timing cycles which are sometimes troublesome in i.c. timing circuits.

In operation, the voltage on the timing capacitor C rises until Tr_2 begins to conduct which in turn causes Tr_3 , Tr_4 and Tr_1 also to switch on. Regeneration in the circuit is caused by the interaction of Tr_2 and Tr_4 , and the timing capacitor is discharged to about 0.6V by the operation of Tr_3 and Tr_1 . The timing



cycle is initiated either by the application of $V_{\rm cc}$ or by the opening of S_1 . As in the 555, the timing period is $V_{\rm cc}$ independent as long as it is stable during the timing cycle.

J. L. Linsley Hood, Taunton, Somerset.

Contributors to Circuit Ideas are urged to say what is new or improved about their circuit early in the item, preferably in the first sentence.

International Radio and Television Exhibition

Berlin, 29 August — 7 September Infra-red sound links and m.o.s. I.s.i. in colour receivers

With rising labour costs forcing German manufacturers to increase prices from September this year (colour television set prices had so far remained relatively constant or fallen slightly since colour tv was introduced in 1967), its not surprising that many of the innovations appearing in television sets are designed to reduce labour content and servicing time. Modular construction has enabled 95% of all components to be housed in modules, and 100% of the receiver circuits. Introduction this year of the Philips 20AX self-convergent in-line tubes by Valvo has made setting up simpler and self-diagnostic systems reduce servicing time. At the same time, integrated circuits are used wherever possible, especially thick-film circuits, the latest ideas involving digital m.o.s. i.cs in ultrasonic remote control links and programme selection.


Philips, for instance, are proposing a digital channel-selection technique that would provide up to 16 pre-selections (the numbers game applies to television as well as audio equipment!) replacing two costly pull-out drawers of specially-tested pre-set potentiometers with frequency-synthesis m.o.s. circuits and an m.o.s. memory. The technique is part of a concept to provide circuits for search tuning, remote control, local control and on-screen displays of memorized sound level, brightness, colour setting and tuning, with Valvo m.o.s. l.s.i. circuits that could be available in production quantities next year. A small current drain would be needed to keep the memory "alive", and a nickel-cadium battery would prevent loss during a mains failure.

Remote units have become digitized. The Blaupunkt and Siemens FM100 chassis, the Nordmende Spectra and Prestige sets and the Körting colour chassis 8 incorporates the ITT-Intermetall p.m.o.s. circuit SAA1025 for decoding a maximum of 30 commands. A c.m.o.s. SAA1024 coder in the remote unit, with a 4.43MHz oscillator, accepts control inputs and converts them to a 5-bit code for an adjustable divider. (Types SAA1000 and 1010 provide up to 15 channels). Twelve channel selections, mains on/off, sound on/off, and

At the time of going to press, attendance figures for the 1975 international radio and television exhibition were not available. But if the 1973 event is anything to go by, it will be over the half-million mark. With 386 manufacturers represented, showing around 800 new products in 23 halls and two pavilions, and in an area of 88,000 square metres, this report of the largest event of its kind cannot possibly be complete. What follows then is a mere sampling of some of the more interesting things seen.

"up" and "down" movements of colour saturation, brightness and sound level are typically provided by dividing the band into 30 frequencies, 346Hz apart, between 33.945kHz and 43.990kHz, this range lying between the second and third harmonic of the line oscillator frequency.

These frequencies, representing the commands, are received by a wideband pre-amplifier, measured by the 1025 i.c. and converted to 5-bit codes (4-bit for



On-screen display of time, channel number and tuning scale in Grundig S9000 chassis.

the 1010), and fed to programme selection circuits via a decoder. Signals for the analogue variables are stored and delivered in the form of variable mark-space ratio pulses.

Three Siemens circuits SAB1000, 1001 and 1002 provided similar functions for 36 channels of control, but these appear to have been superceded. Valvo have produced l.s.i. c.m.o.s. chips, SAB1011 and 1012, with a capability of 32 commands using a carrier pulse-coding system. The latest circuit—used in the Telefunken Supersonic sets - is capable of handling 32 commands using only two frequencies. In the coding circuit, a p.m.o.s. i.c. type SAB2000, the number of cycles from an external oscillator is counted until it agrees with the number allocated to the selected button (varying from 1760 to 7360 cycles at intervals of 160 cycles). After this number, the oscillator is changed to a second frequency, until the button is released, for 480 cycles. After release, the i.c. is disconnected from the supply to reduce consumption from 10mA to 100µA.


In the SAB2010 decoder, commands are identified by counting the number of initial cycles. Commands for any one of 16 programmes result in an output signal having a number of pulses corresponding to the selected programme. Six commands for increasing and decreasing colour, volume and brightness are passed in serial form to an SAB2020 and converted into an analogue voltage. If buttons are depressed for longer than 100ms the selected setting is changed by one out of 32 voltage steps at clocking time of 100ms (it therefore takes 3.2s to change from one extreme to the other).

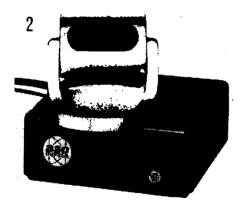
A facility is provided for bringing the analogue outputs to a mid-position-prior to entering commands, as on the ITT i.c., the command button or sensor for this having been dubbed "granny button" or, in more polite circles, Ideal Color (ITT).


With such remote units, the user has no indication of control setting. Some makers provide a display on the set, next to the screen, as in the Nordmende "spectra color TM-3-infra". There are three eight-point scales, illuminated by

l.e.d.s, for brightness (coloured yellow), saturation (red) and sound level (green) that light when a sensor key is touched. This remote unit also has a standby position which immediately restores picture and sound when one of the channel selections is made. A timer in the remote unit enables the receiver to be switched on or off at a pre-selected time. (This set also has the facility to transmit sound via infra-red transmission to headphones or tape recorder (see later). And it has a built-in 30-watt amplifier to DIN45,500, with a threeway loudspeaker system. Following Grundig's lead in 1973, this set can accept a Secam decoder for reception of programmes from the Democratic Republic.)

In the case of the Körting circuit the variable mark-space ratio outputs from the SAA1025 i.c. — which ratio is proportional to the value of the three analogue parameters — are used to produce horizontal bars across the bottom 30 lines of picture, the length representing that value. Green is used for brightness, red for saturation and blue for volume. A "band" is switched off a second or so after the control has been activated.









(Germany)

Licenceholders 19 million, estimated penetration: 34% colour, 84% with black and white

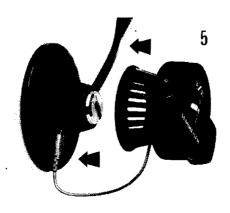
	Millions of units		
	1973	1974	1/2 1975
Production colour	2.1	2.4	1.1
b & w	1.6	1.7	0.66
Sales* colour	2.0	2.4	0.96
b&w	2.0	2.1	0.81
Exports: colour	0.53	0.60	0.30
b & w	0.77	0.90	0.33
Imports: colour	0.13	0.29	0.15
b & w	0.9	0.91	0.44

DISPLAY OF TIME and channel number on the screen for a few seconds after command is a feature of one Telefunken variant. After a mains failure, the need to reset the clock is indicated by flashing. Another Telefunken model includes a seven-watt sound i.c., type TCA940, with tone controls and remotely controlled switching for speech or music — giving two different amplitude-frequency responses (18dB boost at 100Hz and 10kHz for music).

Grundig's new colour S9000 set provides high-quality sound to DIN 45,500 from its 15-watt amplifier with tone

New infra-red equipment: 1-Sennheiser receiver and transmitter module; 2-Nordmende receiving adapter; 3-Saba tuner-amplifier with transmitters and AKG phones; 4-Beyer neck-slung receiver; 5-Sennheiser receiver adapter.





controls and two-way speaker system. This model, and eight others with various styles of cabinet all using 66m 20AX self-convergent tubes, includes a clock circuit and character generator for on-screen display of time, in addition to showing channel number. Digits are 4-cm high and coloured green. Seconds are indicated by a blinking colour. A tuning scale can also be superposed on the screen (see photograph) to facilitate setting the programme selector. Saba, Blaupunkt and Telefunken colour sets also display time and channel number on the picture.

Rather than indicate time on the picture area, ITT models 1789 and 2689, along with Philips model 567, include digital clocks that can be used as timers. In the ITT sets, a stand-by mode enables time to be normally displayed, but control buttons allow switch-on time to be set and memorized. The clock is normally switched off when the set is in operation.

Unlike the Loewe, Saba and Grundig sets, with their plug-in diagnostic aids, ITT, Blaupunkt and Siemens on-board l.e.d. indicators to speed fault location. Blaupunkt call their concept ISA, using nine l.e.d.s, and ITT (Schaub-Lorenz and Graetz) call theirs Vidom. Using six l.e.ds to signify correct voltages at various points, with another that flashes if the electronic fuse in the switched-mode power unit fails, the Vidom concept also includes board markings to ease component location, signal-path identification and to indicate test points, with voltage readings where appropriate.

These innovations of l.s.i. in remote controls, built-in clocks and timers, on-screen identification of channel, time and tuning, infra-red sound links, self-convergent in-line tubes, and almost total modular construction are complemented by options for addition of Secam converters and tuners for cable television at a later time. And all the new colour sets have provision for connection with audio and video recorders, often including automatic switching for line synchronization time constant.

Infra-red sound links

Our report of the 1973 Berlin exhibition mentioned the development by Nordmende of an infra-red link between television set and headphones. Now two years later most of the major German television receiver and headphone manufacturers were showing sets equipped with such links and the industry standardized on system details last June. In on the act are Blaupunkt, Grundig, ITT (with the Graetz and Schaub-Lorenz brand names), Loewe-Opta, Metz, Nordmende, Saba and Siemens, together with headphone makers AKG, Beyer and Sennheiser.

Use of a frequency-modulated subcarrier in the infra-red links is clearly the way to avoid noise problems from a.c. filament lamps and the frequency agreed is 95kHz with a maximum deviation of ± 50 kHz, although some makers are quoting other figures, e.g. Loewe-Opta with 93.7kHz (presumably to minimize beating with the sixth harmonic of the line frequency), Saba who quote 100kHz with a deviation of ± 10 kHz, and Beyer who use ± 30 kHz deviation. Pre- and de-emphasis of $50\mu s$ is used and with an a.f. bandwidth of 40Hz to 10kHz and distortion figures being quoted range from 1 to 3%.

The Sennheiser AD416 infra-red headset is a stethoscope-type headphone with transducer, receiver with volume control, and nickel-cadmium battery mounted as shown in the photograph and weighing 70g. Signalto-noise ratio achieved depends on the transmitter power; distance from transmitter, room size and surface absorption. Measurements taken 4 metres from a transmitter (60mW emitted) in a room $4 \times 6 \times 3$ metres with light walls and a tiled ceiling gave a signal-to-noise ratio of 58dB in daylight (200 lux). This worsens to 40dB when the receiver faces away from the transmitter. The 50mAh receiver battery module contains components for recharging at 1.5mA and one merely plugs it into a mains outlet.

Grundig, Nordmende, Blaupunkt (who also make sets for Siemens) and Metz have adopted the Sennheiser approach in their new ranges of television receivers. An add-on unit for existing sets will be available in February next year. To provide present owners of Sennheiser headphones with the capability to receive i-r transmissions a receiving adapter has been developed that clips on to both earpieces (see photograph).

AKG use Körting's circuitry in their new system. The infra-red transmitter type G-20wl can be connected to the line, loudspeaker or headphone outputs of monophonic equipment and provides 100mW of radiated power at 940nm, over an angle of $\pm 60^{\circ}$ in the horizontal plane and $\pm 35^{\circ}$ in the vertical plane (±6dB figures). Bandwidth is 30Hz to 12.5kHz. The headphones, a modified version of the K140 model, contain the receiver in one earpiece and an automatic-off manual-on switch. Loss of signal or very poor signal-to-noise ratio causes the circuit to switch off. Sockets on the phones allow them to be used with an ordinary stereo input and an a.f. output is provided for connection to a tape recorder or amplifier. The five-cell battery is charged by connecting to a separate charger unit. A miniature neck-slung receiver E-10sl is available too, for current owners of headphones, providing an output of 1.55V at the 1% distortion level.

Beyer Dynamic make a transmitter IS76, using ten diodes and operating with ±30kHz deviation at 1.5% distortion, a receiver IE76 for existing head-

phones (neck slung and about the size of a cigarette packet), a DT444 "infraphone" with 9-V rechargeable battery, and a charger.

Most transmitter circuits use a TBA120S limiter/demodulator whose input is the 5.5MHz sound signal. In the Loewe-Opta circuit the audio output modulates a 95kHz multivibrator, whereas in the Nordmende circuit there is no audio stage, the 95kHz signal being generated by mixing the 5.5MHz signal with the output of a 5.595MHz oscillator. Another difference in the Nordmende circuit is the use of a single 60mW infra-red diode. SLH8. transformer coupled to a BF457 output transistor. Most manufacturers fit ten COY38 diodes (Telefunken) or eight LD241 diodes (Siemens) in series, rather than use high-power Valvo or Texas emitters, on cost grounds. The Sennheiser transmitter circuit is the simplest, the Intersil 8038 circuit providing a pulse frequency modulated output (see Fig.1.). Constant-width pulses can be transmitted as an alternative to reduce dissipation in the emitting diodes.

Receiver circuits use the Siemens BPW34 p-i-n photodiode, reversed biased to give better linearity and low capacitances. Despite its large area 3 × 3 mm2 its capacitance is only around 15-33pF. This is followed by either an f.e.t. preamplifier and Siemens SO41P f.m. limiter/detector, as in the Körting circuit, or a three-stage bipolar preamplifier and SO41P, as in the Loewe circuit. Another variant, used in the Nordmende "infra-adapter", has a three-stage bipolar amplifier following an f.e.t., providing a signal voltage that is rectified and used to switch off the TBA120S i.c. when signal level drops below a certain threshold.

The infra-red transmission approach can of course be applied to stereo amplifiers and receivers by using two subcarrier frequencies. Though there is no agreement yet on frequencies and deviation, 200kHz and 280kHz have

Fig.1. Sennheiser's suggested circuit for mono transmitter.

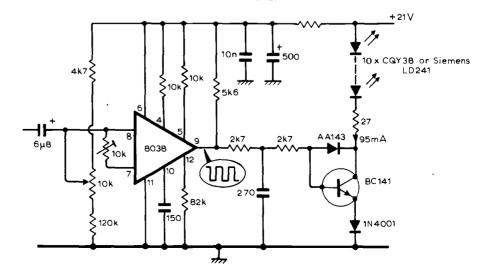
been used with a deviation of $\pm 20 kHz$. Page 522 has a photograph of a Saba receiver fitted with two infra-red transmitters — model 8101 "audiomatic".

Pot-pourri

The interest which the dummy-head stereo demonstrations created at the 1973 exhibition abounds: there were many demonstrations of the technique. especially by the broadcasting interests. One of the results of the artificial-head work, evidently, has been to stimulate interest in obtaining out-of-head images with headphones. Engineers from Matsushita were showing the results of their work in the form of a prototype "ambience phone" system. They have conducted experiments which led them to believe that out-of-head localization is possible by synthesizing a proper proportion of indirect to direct sound energy. These experiments showed that perception of out-of-head images depends not only on the amount of indirect sound present in recordings, but also to the decay time of the first reflected sound and to the decay envelope. A Matsushita "bucket-brigade" analogue delay device is used to obtain a simulation of indirect sounds. In addition some modification is made to amplitude-frequency response in cross-feeding left and right signals to simulate the effect of the head on high-frequency perception.

Full details are not available yet, but results of their preliminary work has shown that consistent in-head localizations are obtained when the ratio is zero, that out-of-head images obtain in 80% or more auditions when the ratio is about 0.5 or more, and that for a ratio of 0.12, localizations are 50:50 in or out. Initial tests used two loudspeakers, with narrow and wide directivity, which, together with sound absorbers and an anechoic room, enabled five values of energy density ratio to be investigated.*

'Additionally, the sound source direction was moved through 180° at 30° intervals, with the interesting result that the occurrence of out-of-head images depended on source direction, maximizing around 80-130°, and in particular for the case of zero reflected energy it reached 50% of auditions



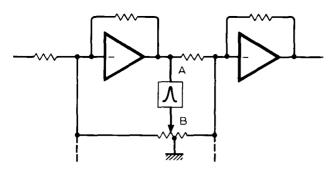
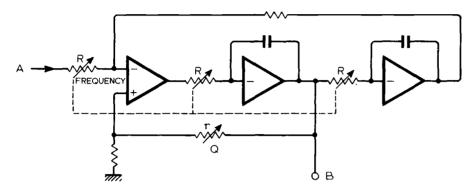


Fig.2. Two-integrator loop used in Technics equalizer permits independent control of Q and centre frequency (using three-gauged control).



Later experiments used two separate recording rooms, one anechoic and one reverberant with speaker facing away from the dummy head, signals from the two being mixed after electronically delaying the reverberant signals. (A corrective filter was included in the two combined stereo channels to take account of the coloration produced by transmission down, effectively, two auditory canals.) This time the percentage of in and out-of-head localizations of the listeners and subjective distance were investigated as a function of energy density ratio, with delay time and reverberation time as parameters. Results showed that out-of-head localizations could be achieved in anechoic conditions even for centre front sources some of the time and that perception depended not only on the energy density ratio but also on delay time and decay envelope. (For an r.t. of 0.25s a 98% score of outer localizations was possible with a ratio of unity - whether delay was 5 or 20ms - while for 0.15 s.r.t., ratio had to be 3 to produce the same effect.) T. Goto, manager of Matsushita's acoustics research lab., tells us that their further work on the correlation of these various parameters will be reported shortly.


An interesting product from Matsushita is the Technics equalizer, SH-9090. Interesting because it appears to be the first equalizer with independent control of centre frequency, level and Q. It achieves this using 12 two-integrator loop RC active filters, with tripleganged variable resistors for centre frequency (see Fig.2.). Each of the 12 octave-band sections is adjustable in centre frequency by ± one octave, and O is variable between 0.7 and 7.0. A wide range of curves can be synthesized with this unit by virtue of the ability to overlap three curves. Filter characteristics from one octave above and below a

selected frequency can be moved to coincide at that frequency. The equipment is mono, and harmonic distortion is below 0.05%. Phase response curves are given in the operating instructions.

Receivers and tuners

Two frequency synthesis tuners were shown for the first time in Europe, having been announced at the Chicago CES. Unlike the Kenwood/Trio tuner with its synthesized local oscillator frequencies and conventional analogue scale, mentioned in our report in the August issue, the Scott RD1000 receiver has digital readout and a frequency input keyboard. It adopts the same technique used in their five-year-old digital tuner but with the addition of a memory section. Up to ten frequencies may be stored and called up on command. To keep the memory "alive" a constant drain of 1.5mA is incurred provided by a nickel-cadmium cell in the event of short-term mains failure. Scanning, at 5 channels per second, can be on a stereo-only or all-station basis. Four l.e.d.s indicate signal strength; de-emphasis is switchable between 25,

Denon tuner has fixed pointer, moving tuning scale, and separate headphone level control. Meters can be used for external measurement.



50 and 75 μ s; tuning accuracy is 0.001%!

Three further tuners and receivers stood out. BASF introduced receiver with four audio channels in two versions, model 8440 with 40 watts output and 8425 with 25 watts output. Its outstanding feature is a slot that accepts plug-in modules for the Philips dynamic noise limiter, Dolby B processor unit, SQ decoder, CD-4 demodulator and a UD-4 demodulator (under development), making it an extremely versatile receiver. BASF are believed to be the first European company to plan a facility for the Nippon Columbia UD-4 surround-sound system. The new Thorens AT410 receiver has a very fresh appearance. With five preset f.m. channels and, unusually, two a.m. channels, its field strength meter also functions as a tuning scale for the preset controls. Two filters, one at 9kHz and one at 6.5kHz can be switched in simultaneously to give a 14dB/octave slope with a cut-off frequency of 4.8kHz for use with a.m. radio. The Denon tuner was shown by Bolex, together with the studio-quality amplifier PMA700Z. The tuner features a null balancing arrangement, a meter attenuator to enable the two level meters to be used with external signals (meters double as signal level and null balance indicators) and the all too rare facility of separate headphone level adjustment is provided. The tuning scale, with fixed pointer and moving scale, is a welcome change from most Japanese scales.

More motional feedback loudspeakers

Rather than use the motional feedback system to reduce distortion in normal-sized loudspeaker enclosures, Philips chose to reduce enclosure size (at the expense of weight) in their RH532 system. They have now taken this a step further with an even smaller system (eight litres) using two instead of three drive units. Model RH541 measures $23 \times 29 \times 17$ cm and weighs half of the RG532 (6.5kg). Amplifier power is 20 watts at 0.1% distortion and 30 watts at 1%. A new version of the 532 is also available finished in black (RH544).

Jamo of Denmark are producing a motional feedback system using the Philips bass drive unit in a box $46 \times 28 \times 24$ cm. Upper crossover frequency is 4.5kHz rather than the 3kHz of the RH544 and adjustable level controls are provided for the three speakers. The low-frequency amplifier provides 40 watts at 0.1% distortion and the lower half-power frequency is 30Hz.

Bolex were showing a speaker from 3a in France, that uses an apparently similar technique to the Servosound system. A bridge circuit is used to cancel out the static properties of the voice coil, leaving the dynamic effects to be used in a feedback arrangement (see, for example, WW 1947, pp.401/2).

Continued on page 539

Television tuner and design — 2

Gives quality sound as well as vision signals

by D. C. Read, B.Sc.

Using a varicap u.h.f. front-end, this tuner design provides quality sound and vision outputs for connection to a separate sound reproduction system and to a monitor-type receiver. It provides a group-delay corrected signal and proper black-level registration. Sound information is removed prior to the video demodulator, overcoming the problem of sound and colour subcarrier interference. Modifications, to be described subsequently, enable it to be used with a vaned-capacitor u.h.f. tuner, a domestic-type receiver — using an opto-coupler — and as a simplified sound-only unit.

The expected tuner performance up to the MC1330 demodulator input is illustrated by the frequency sweep photographs in Figs. 3 to 7. Fig. 3 was obtained by feeding the sweep signal to the base of Tr1, with the soldered link disconnected and using the oscilloscope to inspect the signal appearing at the test points provided across C_{22} (i.e. at the demodulator input). For this measurement, C_{23} and the L_{19}/L_{20} circuit were also disconnected and L21 was shorted. The response shown in Fig. 3 is therefore simply that of the second i.f. pass-band shaping circuit.

For Fig. 4, the sound trap/take-off circuit was reconnected and the resulting deep notch at 33.5MHz caused by phase cancellation is clearly shown both here and in the magnified version of the response in this region given in

Comparison of Fig. 3 with Fig. 4 reveals an unfortunate but not disastrous side effect caused by action in this circuit. Because the injected signal phase becomes additive on either side of the notch, there is an increase in signal level in the range 30 to 33MHz which includes the adjacent-channel visioncarrier frequency. Fortunately, transmitter siting and frequency allocation in the U.K. has been carefully arranged so that adjacent-channel interference is rarely a serious problem under normal reception conditions. Thus, the conventional 31.5MHz trap at the input to Tr₁ reduces the overall response in this region by a sufficient amount (about 15dB, see Fig. 6) despite the unwanted increase given here.

A more helpful result of the soundtrap/take-off circuit operation is that the video i.f. pass-band response cut-off between 33 and 34MHz is made steeper as is also shown by comparison of Figs. 3 and 4.

With the input link to Tr₁ replaced and the adjacent sound and vision trap circuits disconnected, or tuned out-ofband, a sweep injected at the ECL1043 test point gives the basic overall i.f. response, shown in Fig. 5. Re-connection of the traps then gives the final

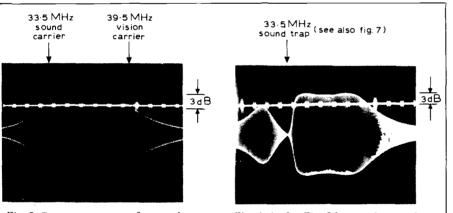


Fig. 3. Sweep response of second band-pass filter (L_4/L_6) feeding demodulator (sound trap/take-off circuit disconnected).

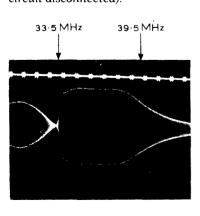


Fig. 5. Sweep response of i.f. chain (first and second band-pass filters); adjacent-channel traps (L1, L3) disconnected

Fig. 4. As for Fig. 3 but with sound trap/take-off circuit connected.

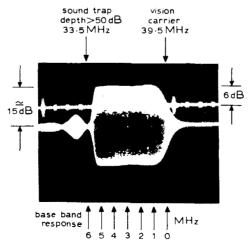


Fig. 6. As for Fig. 5 but with adjacent-channel traps connected. This is the complete response of the video i.f. chain.

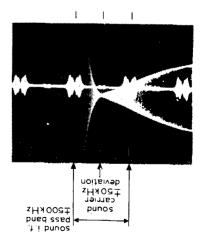


Fig. 7. Magnified response sweep showing phase cancellation of sound carrier giving >50 dB notch in vision response.

complete pass-band shape as in Fig. 6. An approximate scale indicating the eventual baseband signal frequencies has been added here to show that the shape obtained is a good approximation to the ideal receiver response (Fig. 8). In particular, the adjacent-vision trap has modified the response cut-off at the vestigial side band end so that the correct rate of fall is obtained with the vision carrier frequency positioned at the 6dB-down point.

The MC1330 video demodulator is connected in a standard manner with L_7 and C_{26} supplying the two necessary unmodulated carrier feeds in phase opposition; and Fig. 9 explains the essential circuit action in this type of synchronous demodulator.

Two other points regarding this circuit deserve comment. Because the following video circuits are directly coupled (allowing true blanking-level measurement and control) it is important that the demodulated output at pin 4 of the i.c. carries the correct d.c. component. Normally, the 200-300 ohm value of $R_{\rm 18}$ plus $R_{\rm 19}$ will provide for this, but as there is some spread in the MC1330 operating characteristics, it will be necessary to set $R_{\rm 19}$ so that the required clipping action occurs at $Tr_{\rm 13}$ emitter.

The dotted components including the 'line-linearity' variable, R₁₇, form an optional extra circuit which provides the means to adjust for accurate balance of the demodulator internal circuit. In practice, the degree of improvement possible is usually quite small and, in any event, can only be obtained by accurate measurement. Therefore, this part of the circuit should be omitted unless suitable high-grade test equipment is available.

Following the demodulator, two trap circuits L_8/C_{28} , L_9/C_{29} create notches in the video response at the sound carrier offset of 6MHz and 8.86MHz (twice colour subcarrier), as shown in the oscillogram of Fig. 10. Separate traps are used instead of a 5.5MHz low-pass network because it is an easier way to arrange the required baseband cut-off, and also reject the two out-of-band components likely to cause interference in subsequent circuits.

In view of the almost total removal of sound carrier by phase cancellation at the take-off point, it may seem that the 6MHz trap is an unnecessary extravagance; for most of the time that the tuner is operating this is true. Exceptionally, however, such as when first switching on in a cold room and before a.f.c. has become fully effective, there may be an appreciable frequency shift of the phase-cancellation point. As the 'expanded' sweep photograph of the sound take-off circuit response (Fig. 7) shows, a relatively small shift would result in a considerably increased 6MHz component in the tuner output and hence, in the absence of any other precaution, a large amount of interference on the picture.

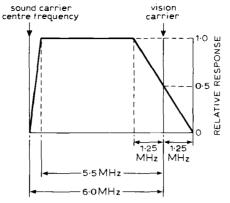


Fig. 8. Ideal receiver vision-channel response (taken from BBC/ITA publication: "Specification of television standards for 625-line system I transmissions". — 1971).

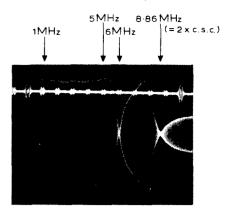


Fig. 10. Sweep response showing effect of 6MHz and 8.86MHz trap circuits.

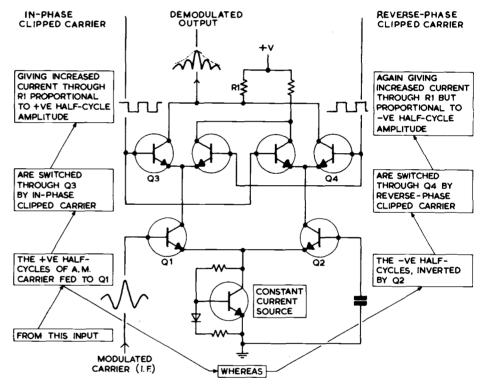


Fig. 9. Circuit action and waveforms of synchronous demodulator.

An even more important benefit obtained by having this 6MHz notch circuit is that its action is helpful during initial tuner line-up; various adjustments – particularly of the sound take-off circuit itself – would be more difficult without it, again because of high-level unwanted output-signal components.

The complementary-pair amplifier, Tr_4 , Tr_5 has three main functions. It provides about 7dB gain; it presents the correct terminating impedance for the notch circuits and feeding impedance for the group-delay equaliser; it produces an additional feed of video with the required amount of d.c. shift for the direct-coupled Tr_{13} to Tr_{18} circuits which measures blanking level and generates the a.g.c. voltage.

The group-delay corrector has two resonant sections each acting over a different part of the video band such that their combined effect changes the basic delay characteristic (lower curve in Fig. 11b) to the fully corrected (upper) curve. No attempt has been made to correct the sudden change in delay beyond 5MHz because the incoming video signal contains little information above this frequency. In fact, there is some compensation for delay variation at these higher frequencies given as a by-product of modifications to the PAL decoder to be discussed in a later article.

Fig. 11a has been included for reference. It shows the approximate spectral energy response curves relating to two important components of the insertion test signal (i.t.s.) radiated as part of the television signal by U.K. transmitters. The two components are known as the 2T luminance and 10T composite pulses which, as explained in the line-up procedure, are most useful when adjusting the four inductors in the group-delay equaliser.

The final stage of the video signal circuit is a complementary-pair ampli-

Wireless World, November 1975 527

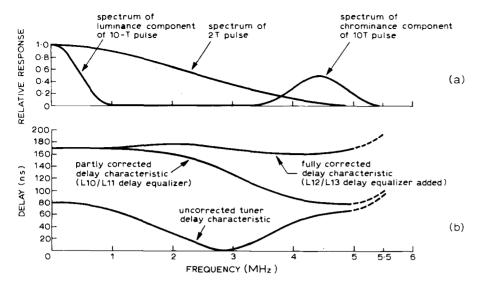


Fig. 11. (a) Spectral response of Insertion Test Signal pulses. (b) Curves showing result of two-stage delay correction.

fier which can provide up to three 75-ohm outputs or, if constructed as shown in the circuit diagram, gives one 75-ohm output for coax distribution and one medium-impedance output for direct connection to the monitor decoder (in the same box).

Fig. 12 illustrates the overall performance of the tuner using a line-repetitive frequency sweep test signal injected at the aerial input. The top trace shows the d.c. to 6MHz response up to the terminated tuner output; the lower trace displays the same signal in its i.f. carrier form before demodulation as observed at the C23 test terminals (see Fig. 2). To avoid adding confusing stray impedances here, a Hewlett-Packard 'twin-legged' oscilloscope probe attachment was connected in place of C23 to obtain this oscillogram; a photograph of this attachment together with possible home-constructed alternatives will be included in the line-up instructions.

Sound and a.f.c. circuit

The 33.5MHz sound carrier from the take-off point is fed first to an impedance-matching common-base stage, Tr₈, and thence to the 'top-C' over-coupled band-pass pair comprising L₁₄ and L₁₅ which gives a double-humped response with a band-width of about 1MHz. The tuning of the 'secondary' coil, L₁₅, is offset to give a lop-sided overall characteristic which counteracts the response tilt in the video band-shaping (i.f.) circuits. An asymmetrical response here is particularly important so that the resulting a.f.c. action is equally effective on either side of the correct tuning point.

Most of the sound i.f. amplification is provided by the cascode pair, Tr_9 , Tr_{10} . In this stage, part of the load is formed by a resonant circuit which is tuned to 33.5MHz so that it fills in the dip in the L_{14}/L_{15} response.

The amplfied signal is then fed to the long-tailed-pair limiter circuit of Tr_{11} and Tr_{12} . Only one stage of limiting is needed because a.g.c. action on the

tuner r.f. and video i.f. circuits maintains the level of the extracted sound carrier at a nearly constant value. (There is, of course, a specified fixed difference of 5 to 6dB between the sound and vision carriers leaving the transmitter.) The back-to-back diodes D₅ and D₆ are included to by-pass high-level signals which may exceptionally appear at the limiter input; e.g. such as might occur if the vision carrier level is drastically reduced at the transmitter because of a fault. Normal limiting takes place for signals in excess of about 0.2 volts peak-to-peak; the diodes clip signals of about 1.4 volts peak-to-peak.

The circuit including L_{17} , L_{18} and diodes D_7 , D_8 forms a discriminator of the Foster-Seeley type. 'Top-C' coupling between the two tuned circuits is provided by C_{53} to feed an in-phase 33.5MHz carrier component to the diodes; the quadrature component is injected via C_{50} to the secondary 'centre-tap' formed by C_{51} and C_{52} . Resistors R_{52} and R_{53} act as the diode loads, and the demodulated a.f. signal appearing across C_{54} is de-emphasized by R_{54} with parallel resistances and C_{56} .

There are two further points which

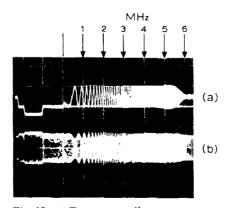


Fig. 12. (a) Tuner overall response (video terminated output) with line-repetitive sweep d.c. to 6MHz. (b) i.f. vision carrier envelope at input to MC1330 for the same signal as in (a).

need mention in respect of this circuit. One is purely practical and concerns the series inductors (not numbered) shown on either side of D_7 and D_8 . These are constructed by winding the diode leads in small-diameter coils using, for instance, a piece of 10-gauge wire as a temporary former. The inductance of a few turns here — as near to the diode body as possible — will help to prevent radiation of the sound-carrier harmonics which are generated as a result of diode non-linearity and which could cause interference in the r.f. circuits.

The second point is more important and relates to another function of this circuit: that of producing the a.f.c. voltage and combining it with the switched tuning-control voltage developed in a subsidiary circuit. Fig. 2 shows that the discriminator secondary circuit has no direct connection to earth. Therefore, in addition to the audio signal across C_{54} , the discriminator output contains a d.c. component varying by up to ± 10 volts from the mean value in proportion to the difference between the incoming sound i.f. (ideally, at 33.5MHz) and the frequency corresponding to the discriminator conversion curve centre (also set at 33.5MHz). When the a.f.c. inhibit switch is on, a reduced-voltage feed of this varying d.c. is taken via R₆₂ and other resistors to the high-impedance input of zero-gain amplifier IC2b where it is mixed with the switched tuning-control voltage which, for tuners operated in the London area, will have a value between 3.7 and 8.3 volts according to the station selected. The combined tuning and frequency control voltages are filtered by R_{64} and C_{60} to remove a.f. modulation before being fed to the u.h.f. module.

Diodes, D₁₅ and D₁₆, are included to restrict the a.f.c. range and so prevent the tuner capturing the wrong carrier when re-selection takes place. Figures quoted for the ECL1043 module indicate that a tuning-voltage change of ± 0.5 volts, i.e. the total available from the a.f.c. circuit without the catching diodes, would cause a frequency change of about ±10MHz. In practice, a maximum frequency change of ±2MHz is sufficient and this is the extent of control allowed by D_{15} and D_{16} which together with dividing resistors R₆₁, R₆₂ and R_{101} restrict the applied a.f.c. voltage excursion to about ± 0.1 volt. An inset drawing in Fig. 2 shows the alternative circuit which is necessary if a mechanically-controlled u.h.f. tuner is installed instead of the varicap one. In such an instance, a.f.c. sensitivity is much less, perhaps $\pm 2MHz$ for $\pm 4V$, and for the same amount of control a larger voltage swing can be tolerated; the catching diodes used are the 3.3-volt zeners connected in series as shown.

Amplifier IC_{2a} , connected as shown in Fig. 2, has a gain of 6dB and produces the unit audio output at about 0.5 volt r.m.s. from a low-impedance source. The gain of this stage can be set to suit a

particular installation by changing the ratio of R_{63} to R_{59} .

A.G.C. circuit

A feed of positive-going composite video at 4 volts pk-pk is taken from Tr₅ in the main circuit, filtered by R27 and C₆₂, giving a 6dB/octave reduction for frequencies above 1MHz, and then applied to emitter-follower Tr₁₃. When properly set, the output from Tr₁₃ has its blanking level at about +15 volts d.c. Clipping action at Tr₁₃ emitter, controlled either by D9 or by simple potential division from R₆₇/R₇₃ according to the circuit fitted, causes this waveform to be sliced at a nominal 16 volts so that the remaining signal comprises negative-going mixed-sync pulses together with a volt or so of the picture component. The clipped signal then follows two paths; one goes directly to the f.e.t. sample switch, Tr₁₆, and the other to Tr₁₄ which, acting as a sync-tip detector/amplifier, produces an output of 4-volt positive pulses labelled, logic-fashion, MS.

The blanking-level sampling pulse is generated as follows. During each sync-pulse period, C_{64} charges to the full pulse amplitude taking current through Tr_{14} and the base-emitter junction of Tr_{15} . At the end of the pulse, this transistor is momentarily cut off as C_{64} discharges through R_{72} and the base potential of Tr_{15} then rises from about -3.5 volts to the on value of +0.7 volt; this takes about 3μ s.

While Tr_{15} is conducting, its collector holds the gate of Tr_{16} near to 0 volts. As Tr_{16} source is fed with the clipped video at an average potential of about +15 volts, the gate voltage is well below that required for pinch-off in this type of f.e.t. But, during the $3\mu s$ period that Tr_{15} is cut off, the gate voltage rises above this inhibiting value so that the f.e.t. conducts, and charges storage capacitor C_{65} to the Tr_{13} emitter blanking-level voltage present at that time.

Emitter bias of Tr₁₇ is arranged so that conduction occurs for a base potential somewhere in the range +15 to +18volts, the precise value being pre-set by adjustment of R₇₈. Having fixed the bias conditions in this way, conduction in this transistor then depends on the blanking-level samples stored in C_{65} . Suppose, for instance, the blankingsample voltage moves negatively; the 'sense' of the MC1330 transfer characteristic is such that this indicates an increase in r.f. signal level. As a result, Tr₁₇ begins to draw more current, the a.g.c. voltage fed from the junction of R_{80} and R_{81} to Tr_2 in the main circuit rises, and the i.f. gain is reduced. Hence, the signal level re-established at the MC1330 input is that pre-determined to give the required unit output; thus, R₇₈ acts as a 'set output level' control.

Although the black-level sampleand-hold a.g.c. system requires some extra circuitry, it does offer at least two worthwhile advantages compared with the more usual methods. One is that it

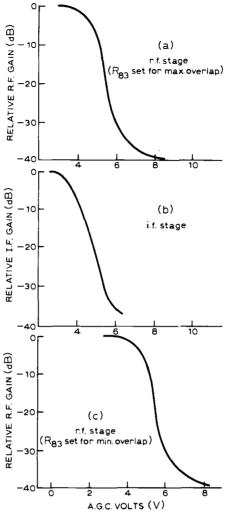


Fig. 13. Tuner a.g.c. characteristics (arranged to show the effect of crossover adjustment).

gives equal 'attack' and 'recovery' times for either sense of gain change, and therefore follows fast and repeated variations in incoming r.f. signal level (e.g. aircraft flutter) more faithfully. Second, it does not depend on the maintenance of a constant picture/sync ratio in the detected video signal.

The i.f. a.g.c. voltage produced as shown is also fed to the common-base stage Tr_{18} which is biased by the divider chain R_{82} to R_{84} so that a 'delayed' version of the control voltage is derived for application to the u.h.f. module. The amount of delay obtained depends on the setting of R_{83} which determines the positive value of emitter voltage required (i.e. the point on the i.f. gain-control range) necessary to cause conduction in Tr_{18} . For a continuing rise in this voltage, the current drawn by Tr_{18} then increases the p.d. across R_{86} which reduces the tuner r.f. gain.

Obviously, the overall tuner a.g.c. characteristic is governed by the degree of overlap between the i.f. and r.f. control ranges and hence depends largely on the setting of R_{83} . In practice, the crossover point is chosen to obtain the best compromise between conflicting requirements according to local reception conditions.

Figs. 13(a) and (b) illustrate the r.f. and i.f. a.g.c. characteristics separately.

Comparison between these two curves shows the relationship of their actions on the appropriate stage gain with R_{83} at its least positive setting i.e. for maximum overlap. Here, Tr_{18} is bottomed so that the two a.g.c. voltages are equal, tracking together and taking proportionate shares in the control of the overall gain. In this condition, the r.f. circuits tend to operate at relatively low gain and the noise they and the mixer produce is amplified by the i.f. circuits working at high gain so that the picture is thereby degraded.

The alternative limit condition, which obtains with R₈₃ at its most positive setting for minimum overlap, is illustrated by comparing Fig. 13(b) with Fig. 13(c). The last-mentioned is simply the r.f. a.g.c. characteristic from (a) redrawn with a displaced horizontal (voltage) scale. Transistor Tr₁₈ is now biased off until the i.f. a.g.c. reaches about 5.7 volts, i.e. reduction of r.f. gain is 'delayed' by this amount as indicated by the scale displacement. Over the same range of incoming signal levels as before, the r.f. circuits are at full gain and there is accordingly less i.f. amplification of r.f. stage and mixer noise. But the larger-voltage signals now acting in the r.f. stages may cause capacitance change in the varicap diodes, such changes being, of course, in sympathy with the a.m. vision carrier envelope. The resulting phase modulation of the outgoing i.f. signal has no effect on the video component, but the sound discriminator detects it as frequency modulation and hence produces a 'buzz' on the sound output. A secondary result of having excessive r.f. signal level is that there is then a danger of overloading the u.h.f. mixer stage with consequent intermodulation effects.

The choices open when setting up this section of the tuner can now be clearly seen. In those locations where all the stations which may be required for selection are received at low and constant level, the user will probably opt for high r.f. gain and so obtain the best possible noise performance. If, however, there is wide disparity in the received signal strength from different stations, or the signal from any one station is subject to large changes in level, then the alternative approach that of keeping the r.f. gain as low as possible to prevent sound-carrier phase modulation occurring when the incoming level is high - may be preferable.

Printed circuit boards. Wireless World has arranged a supply of printed circuit boards for the tuner design. The board, which measures approximately 25 × 13cm, is a double-sided glass-fibre type and is supplied roller tinned and drilled with test points marked. One off price is £6 inclusive; make cheques or postal orders payable to M. R. Sagin at 11 Villiers Road, London NW2.

A kit of parts, including board, will be available from Magnum Electronics, 25 The Rise, Elstree, Herts, details of which will be given in part three of the article.

Crossover networks and phase response

A problem solved in loudspeaker design

by S. K. Pramanik

Bang & Olufsen, Denmark

Linearity of phase response has long been an aim of audio equipment designers, although its benefits to listening quality is a much debated subject. Whatever the pros and cons of the argument, it will be realised that to reproduce exactly through a speaker system (at least the direct sound) the wave form as received at the microphone, the two major influencing factors are the frequency and phase response of the chain. For example, to reproduce the steep wave front of a transient sound, not only must the harmonics be present in the same ratio as in the original sound, but their phase relationship must be equally correct. Other factors, such as harmonic distortion, etc., have a smaller visible effect when wave shapes are compared on an oscilloscope. This does not imply that there is any direct proportionality between the audible effect of any factor and its effect on visible wave shape. Phase distortion may therefore be regarded as wave shape distortion. Equally, it may be regarded as a frequency dependent delay in arrival times of different parts of the sound spectrum.

Square waves have long been used to give a quick and meaningful check on audio equipment, where by custom it is linked with transient performance. In fact it is a combined amplitude/frequency and phase/frequency response test, and gives little indication of harmonic or intermodulation distortion, or any of the other parameters considered relevant to audio equipment. It has, however, never been used to test speaker systems, as the reproduced wave has always been so far from the original that no conclusions have been possible. Generally it has been assumed that it was impossible to reproduce square waves on speaker systems, and, since the best designs sounded so good, that it was obviously unnecessary.

Ashley¹ showed that the problem of phase response lay more in the design of crossover networks than in the units themselves. In all multiway systems it is assumed that the sound from all the units is integrated in the air, by the time it reaches the listener. Therefore,

provided the vector sum of the sounds from each unit is, at all times, equal to the input to the speaker system, the wave form from the system will be the same as the input. The stress here is on the vector sum and therefore includes phase, rather than the amplitude sum and therefore amplitude/frequency response. Provided the units respond perfectly to the signal input applied to them with respect to both frequency and phase, the wave shape of the sound from the speaker system will be an exact replica of the wave shape of the input signal.

In practice, speaker units have a perfectly acceptable frequency and phase response over a limited bandwidth, usually of the order of four octaves. Also, technology exists today for units to be designed to cover a bandwidth of this order anywhere in the frequency spectrum. The problem therefore, is to ensure that the vector sum of the signals from the crossover network to the units exactly equals the input. Additionally, a sufficient number of units must be used to cover the audio spectrum, with adequate attentuation outside the useable bandwidth of each unit, for the quality level and the power handling capacity required.

Equal input-output crossover networks

The simplest form of crossover network is the first order filter, which operates at 6 dB/octave. Limiting the argument to two-way systems only (the mathematics is less straightforward but can be extended to multiway systems) for the sake of simplicity, the voltages received by the bass and treble units for unity voltage input to the crossover network*

$$V_{\text{bass}} = \frac{1}{s+1}$$
 $V_{\text{treble}} = \frac{s}{s+1}$

The attenuation curves for these functions are shown in Fig. 1. The vector sum of voltages to each unit is therefore

$$V_{\text{output}} = \frac{1}{s+1} + \frac{s}{s+1} = 1$$

showing that the output is identical to the input in amplitude and phase. A speaker system therefore can be made to have linear phase response using crossovers of 6 dB/oct., with correct choice of crossover components. However, this will not solve any of the other problems associated with first order filters, such as the large overlap of four octaves for just 12 dB attentuation. These problems are so well known that they need not be restated. In fact first order filters are used today, almost exclusively for less expensive systems, designed for modest power handling applications.

Higher order crossover networks

For second and higher order crossover networks, the vector sum of the voltages will not be identical with the input. For example, for a second (12 dB/oct) order network, the voltages received by the bass and treble units for unity voltage input in the crossover network are

$$V_{\text{bass}} = \frac{1}{s^2 + \sqrt{2s+1}}$$

$$V_{\text{treble}} = \frac{s^2}{s^2 + \sqrt{2s + 1}}$$

If the two units are connected in phase, the vector sum is

$$V_{\text{output}} = \frac{1 + s^2}{s^2 + \sqrt{2s + 1}}$$
 (1)

This gives attentuation curves for each unit and total amplitude/frequency characteristic shown in Fig. 2. It can be seen that the suckout at the crossover frequency will give audibly poor results, and to get around this most designers connect the two units in opposed phase. This gives the same attenuation char-

For the mathematical models, voltage transfer functions are used, which include both amplitude and phase information. They are simplified by using the normalised frequency variable $s_n = s/\omega_0$, ω_0 being the nominal crossover frequency. In the text, however, " s_n " is replaced by "s" for the sake of clarity. The equations given are based on "maximally flat Butterworth filters", but the mathematics and results are valid for any other filter.

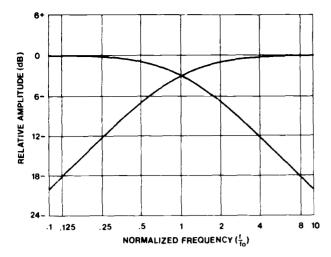


Fig. 1. Simple 6dB/octave crossover.

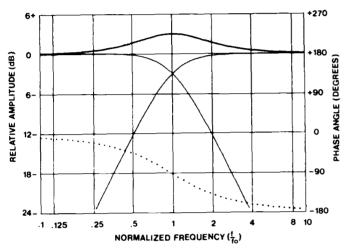


Fig. 3. As Fig. 2, but with tweeter phase reversed.

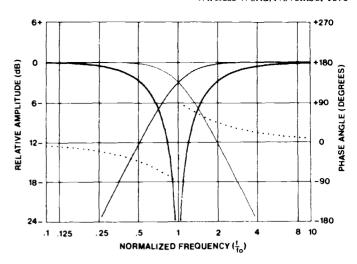


Fig. 2. Second order crossover network.

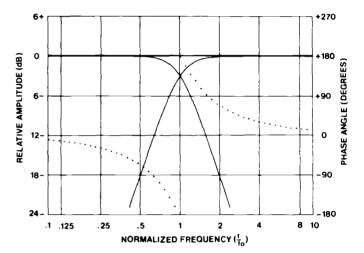


Fig. 4. Third-order crossover network.

acteristics for each unit, but the curve for the total amplitude/frequency characteristic (Fig. 3) shows a 3 dB rise at the crossover frequency. The vector sum of the voltages:

$$V_{\text{output}} = \frac{1+s^2}{s^2+\sqrt{2s+1}}$$

The dotted line in Figs. 2 and 3 shows the phase characteristics in the two cases, and it can be seen that in both cases a phase shift of 180° occurs in the crossover region. While the frequency response cam be improved slightly by juggling with crossover components, the phase shift is an inherent property of the filters and cannot be altered.

In the case of a third order network (18 dB/oct) one gets a perfectly flat amplitude/frequency characteristic (Fig. 4). Phase, however, shifts 360° over a broad band centred on the crossover frequency, the vector sum being given by the expression

$$V_{\text{output}} = \frac{1+s^3}{1+2s+2s^2+s^3}$$

As a third order crossover network has a large number of components it is basically expensive, but even more than this, components have to be matched to close tolerances, for the system to function as designed. Its application has therefore been limited to speaker systems in the highest price bracket and even then generally limited to two-way systems.

Active crossover systems

To achieve linear phase response through the crossover network, Ashley¹ proposed a mathematical solution, which was later modified by Ashley and Kaminsky² and Small³. The basic idea behind these solutions is the same, together with their advantages and disadvantages. If we go back to the equation (1) for the second order filter, we find that the vector sum

$$V_{\text{output}} = \frac{1+s^2}{1+\sqrt{2s+s^2}}$$

This expression can be made unity, i.e. identical with the input, by adding the term $\sqrt{2}s$ to the numerator. In a practical case this term can be added to either the bass unit, the treble unit, or split between the two. For example, one could design a crossover network so that the voltages received by the bass and treble units were

$$V_{\text{bass}} = \frac{1 + \sqrt{2s}}{1 + \sqrt{2s + s^2}}$$

$$V_{\text{treble}} = \frac{s^2}{1 + \sqrt{2s + s^2}}$$

This would give the attenuation characteristics shown in Fig. 5, and since their vector sum is unity, would result in flat amplitude/frequency and phase characteristics. This principle can be extended to higher order filters and an example of a proposed third order network by Small³ is shown in Fig. 6.

Systems such as these characteristically show a peak in the voltage to one or both units (depending on whether the crossover is designed to be assymmetric or symmetric), at a frequency near the crossover point. In passive crossover networks, power supplied by the amplifier will be referred to this peak and the required characteristic can only be obtained by dissipating power at all other frequencies in the crossover network. For a peak of 3 dB anywhere in the amplitude/frequency characteristics of either unit, therefore, virtually half the power supplied by the amplifier is dissipated before it reaches the units. rather than converted to acoustic energy.

The only practical answer for using this principle is to use a high impedance crossover network and individual amplifiers for each unit, the system being sometimes known as an active loudspeaker system. Even so, although

531 Wireless World, November 1975

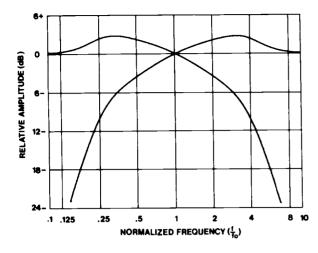


Fig. 5. Second order active crossover.

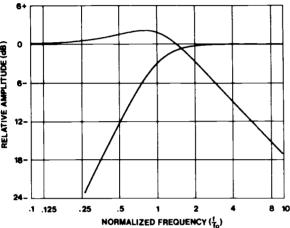
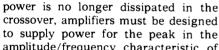


Fig. 6. Third order active network after Small.

RELATIVE AMPLITUDE (dB)



amplitude/frequency characteristic of each driver, although it is generally used at much lower levels for most of the frequency range.

Finally, perhaps the most significant drawback is that overlap at crossover frequency between the two units is appreciably increased. While the normal 2nd order network gives an overlap of two octaves for 12 dB attenuation, the modified network of Fig. 5 gives over 3.5 octaves. The third order network of Fig. 6 gives an even larger overlap of almost 4.5 octaves for the same attenuation. Compared to the 4 octaves of a first order network, which can also be designed to give a linear phase response, the performance gain is marginal for an enormous increase in

The filler driver solution

Baekgaard4 suggested that the missing term in the numerator of equations (1) could be added as an extra, completely separate unit, instead of attempting to alter the attenuation curves for the existing units. This unit, which he called a f i r driver, has the advantage that there is no alteration in the attenuation

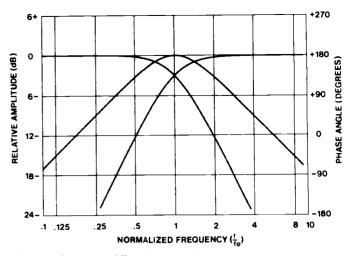


Fig. 7. Three-unit filler driver 2nd order system..

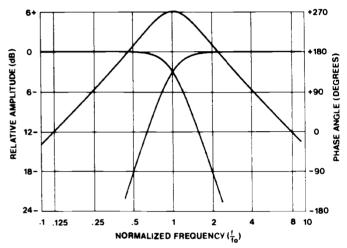


Fig. 8. Third-order filler driver system.

characteristics of the normal bass and treble units, and therefore overlap is unaltered.

The calculated amplitude/frequency characteristic of the three units in what is still nominally a two-way system is shown in Fig. 7, for a second order (12 dB/oct) crossover network. The characteristics of the filler driver show a peak at the crossover frequency, with an attenuation of 6 dB/oct on both sides. It is therefore asked to handle only limited quantities of power, in a limited bandwidth centred on the crossover frequency.

The mathematical expressions for the attenuation characteristics are now

$$V_{\text{bass}} = \frac{1}{s^2 + \sqrt{2s + 1}}$$

$$V_{\text{filler}} = \frac{\sqrt{2s}}{s^2 + \sqrt{2s + 1}}$$

$$V_{\text{treble}} = \frac{s^2}{s^2 + \sqrt{2s + 1}}$$

The vector sum is unity, showing that both the frequency and phase responses are linear, and therefore the input and output wave shapes are identical.

A similar solution can be used for third order (18 dB/oct) filters, the

attenuation characteristics being as

shown in Fig. 8. It will be noticed that the efficiency of the filler driver must be twice that of the basic units, a solution most easily realised by an active circuit. In passive crossover methods a special unit would have to be used, to obtain the required efficiency.

Listening for phase distortion

Whether phase distortion can be heard is a much debated subject, and the author does not wish to contribute to that debate in this article. A word of warning about the methods used may, however, be in order.

It is well known that no two speaker systems are identical, even when made under laboratory conditions using identical units and crossover networks. It is therefore imperative that the same cabinet and units are used for comparative tests

Phase shift may be introduced electronically by coupling a phase shifting circuit at a high impedance stage in the amplifier. A circuit may be made up to give an unaltered amplitude/frequency characteristic, but with frequency dependent phase shift corresponding to the relevant crossover network. A circuit published by Russel⁵ corresponds to the phase shift of a third order filter. Such a test will, of course, be relevant only if the basic speaker system has no more than modest phase shift over most of the audio spectrum.

Another test would be to start with a speaker system using a third order crossover network, which has a flat amplitude/frequency characteristic. The addition of a filler driver to such a system gives it, in addition, a flat phase characteristic. Provided switching the extra unit has no effect on the amplifier characteristics, or on the function of the crossover network, the effect of phase distortion can be estimated. This can again be done by using a high impedance "electronic" crossover network.

Testing with microphones in normal living rooms is largely irrelevant, because reflected sound has a very large influence on measurements. The ear, on the other hand, finds it very easy to distinguish between direct and reflected sound. If therefore in comparative tests, the ear is able to distinguish between loudspeakers having undistorted and distorted phase response, even on a few signals, the value of correctly designed loudspeaker systems will have been proved. We will then have to wait for signal sources with undistorted phase response from the software manufacturers, before the benefits of loudspeaker systems with linear phase response become fully apparent.

References

- 1. Ashley, J. Robert, On the transient response of ideal crossover networks, J.A.E.S., July 1962.
- 2. Ashley, J. Robert & Kaminsky, Allan L. Active and passive filters as loudspeaker crossover networks, *J.A.E.S.*, June 1971.
- 3. Small, Richard H. Constant-voltage crossover network design, J.A.E.S., January 1971.
- 4. Loudspeakers the missing link. Paper of the 50th Convention of the A.E.S., London 1975
- 5. Russel, Howard T. Design active filters with less effort, *Electronic Design*, January 1971.

The above article is based on a paper presented by Mr Pramanik at the Wireless World private conference on "linear phase" loudspeakers (see note in October 1975 issue, p. 482).

Electronic circuit calculations simplified. We regret that it has been necessary to postpone publication of Part 6 of this series, on LC circuits.

We also apologise that an error appeared in Part 4 on RC combinations in the September issue. The diagrams above the captions Fig. 6 (p.424) and Fig. 8 (p.425) should be transposed.


Viewdata on trial soon

In January 1976 the Post Office starts limited trials of Viewdata, its television-screen information service. Like Teletext (see first article in this issue), Viewdata presents "pages" of printed information on the home television set but there are two differences. First, the information is not broadcast but sent into the home by data transmission over the existing domestic line. It comes from a central "data base" - a digital computer with magnetic disc storage. Secondly, Viewdata is "interactive" in that the subscriber, by pressing buttons on a keypad, can interrogate the data base to obtain increasingly detailed information. This is arranged on a "tree" selection basis. For example, starting from the general item "eating out" on the index page, the subscriber can obtain successively: classes of restaurants (e.g. Italian, Greek); names, addresses and telephone numbers of restaurants in a particular class; and finally menus.

Viewdata is intended to be complementary to Teletext and technically compatible with it, so that the same domestic television sets and decoders can be used for both services. The page and character formats (960 characters per page, 7 colours, characters on a 7 x 5 dot matrix) are identical. The Post Office has already had discussions with BREMA, the set makers' organization, to ensure that suitable domestic equipment can be provided.

A demonstration of how the system will work was given at a recent computer conference, Eurocomp, at the Heathrow Hotel in London. Standard commerical Teletext receivers made by GEC were used, and to these keypads were connected for selecting pages and interrogating the data Information in ASCII telegraph code was transmitted to and from the sets via modems by the standard Post Office Datel 600 data transmission service at a rate of 1200 bits/second for incoming information to the sets and 75bits/second for outgoing information. The Datel 600 signals passed via the ordinary public telephone lines and exchanges to and from a data base consisting of a GEC type 4080 digital computer at the old Post Office Research Station at Dollis Hill, London. This machine has a magnetic disc cartridge store (capacity 2.4 megabytes) on which the pages are held in binary code. It is estimated that the computer system will give an enquiry response time of less than 2 seconds to 200 subscribers using it simultaneously. The machine will be moved to the new Post Office Research Station at Martlesham, Suffolk, for the start of the Viewdata trials, when initially it will be serving 20 to 50 home terminals.

Information for the service will be provided by outside organizations, and about 40 potential sources have already



Design for a purpose-made Viewdata terminal for business users. Home terminals will be domestic television sets

been approached by the Post Office. Classified advertisements might be accepted.

A full public service could start in 1978-9, say the Post Office, if the trials show that Viewdata is commercially viable. Assessments have yet to be made of the range of information to be provided, the likely demand and the charges to be made for the service. A typical domestic installation would consist of an "interface" or adaptor unit, to which would be connected the telephone line, the telephone handset. the television set (with built-in decoder) and the controlling keypad. Cost of a home installation might be in the region £50-£100. In addition to the facilities mentioned above, it might be possible for subscribers to contact by telephone the providers of displayed information and to send their own messages "electronic telegrams" - through the system.

Big demand for electronic watches

Production of electronic watch modules and the assembly of modules into cases will contribute over 30% of Hughes Microelectronics' turnover in 1976. This prediction was made by Dr Guy Barnes, the company's managing director who said that it was originally intended to develop production to 2,000 modules per month by August. This figure was rapidly lifted to 4,000 per month and the latest target is 6,000 modules per month. Plans are now advanced to include a two-button, five-function men's watch module and a ladies' module, and delivery will start later this year.

Optical sensor ignition system

Electronic switch replaces contact-breaker

by H. Maidment

A capacitive discharge (c.d.) system overcomes most of the problems inherent in the traditional Kettering system, and retains the option of reversion. The case for combining c.d. with a contactless timing source has been argued by J. R. Watkinson (WW July 74 and WW Annual 76), preferably with ignition advance determined by non-mechanical means. Although the last mentioned is desirable, it has not yet been proved to have superior reliability.

Having personally experienced timing drift, due to heel wear, with a contact-driven c.d. system and the longer term effects of cam-profile and distributor-shaft play on engine performance. I considered that a reliable contactless system, insensitive to the effects of shaft play, would be a worthwhile objective, provided that a roadside reversion was still possible.

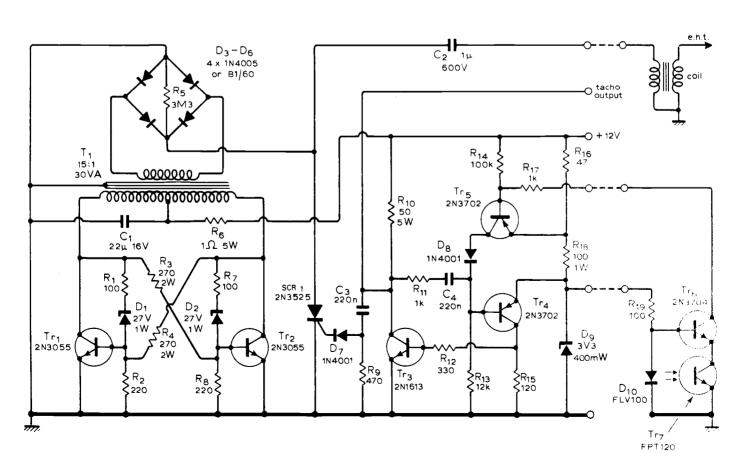
With the availability of relatively cheap point-source l.e.ds and high-sen-

This design combines the Marston capacitive discharge circuit with an optoelectronic switch to produce an ignition system which does not suffer from the timing drift or pointswear associated with a mechanical type.

Fig. 1. Complete circuit diagram showing remote sensing head which is connected to the main circuit by unscreened leads.

sitivity planar phototransistors of matched spectral characteristics, an optical sensor was developed for use with the basic R. M. Marston c.d. ignition system (WW Jan 1970). The aim was to achieve a compact sensor head small enough to fit most distributors without disturbing the existing circuit-breaker assembly, and a design relatively immune to interference without the use of screened leads.

As shown in Fig. 1. the c.d. circuit follows the Marston design with the addition of C_1 , to overcome a tendency for false triggering, and the deletion of the bounce-suppression circuit. The last mentioned may be left in if existing units are being adapted, and C_1 need only be added if the complete unit self triggers while the light path is interrupted. The trigger circuit operates in the following manner; l.e.d. D_{10} is energized from D_9 via R_{19} . Transistor Tr_6 provides a low impedance load for



phototransistor Tr_7 . These items form the remote sensing head in the distributor, connected by unscreened leads to the main unit. With an interrupted light path, Tr_5 , $_6$ and $_7$ are cut off and Tr_3 and $_4$ saturated. When light falls on Tr_7 and the voltage across R_{14} exceeds about 3V, a regenerative action follows, with Tr_5 conducting and Tr_4 being cut off, which causes the voltage across D_9 to rise by 0.5V, increasing the current in D_{10} . This ensures positive switching down to zero rev/min.

Transistors Tr_3 and Tr_4 are connected to form a complementary monostable which provides an output suitable for

triggering SCR_1 , to provide an average voltage proportional to engine speed, and an automatic engine speed limiter. It also provides a measure of false-trigger immunity. The time constants have been chosen for four cylinder engines to limit the speed to about 6,500; C_4 should be reduced to $0.15\mu F$ for six cylinder engines.

A double sided p.c.b. design is shown in Fig. 2. The earth or negative return area on the circuit side, and the heat-sink areas on the component side were covered with Fablon. The rest of the circuit was inked in with a resist pen before etching. The clearance areas in

the heat sinks were made after etching by lightly countersinking with a 3mm drill. If desired, a more compact assembly may be obtained by cutting the board at XX and mounting back to back as shown in Fig. 7. Readers wishing to adapt the trigger circuit for use with an existing Marston c.d. unit, may prepare a single-sided board as shown below the line YY, omitting D_7 , R_9 , C_3 and R_{10} . Note that $R_{3,4,6,10}$ and $_{18}$ are mounted clear of the board for better heat dissipation, and that C_2 is not mounted on the p.c.b.

Sensing-head design

The detail design of the shutter, sensing head and mounting bracket will depend on the type of distributor. Shown in Fig. 3 is a prototype assembly mounted on a Lucas distributor, with the optical axis vertical. This is the easier to construct, but to avoid the possibility of excessive dust on the phototransistor lens a horizontal optical axis is to be preferred. This type was used by the author on a Saab 99 employing a Delco-Remy distributor—Fig. 8.

The two types of shutter are shown in Figs. 4(a) and 4(b). The disc version can be fabricated from 18- or 20-gauge dural sheet, first scribing two lines accurately at right-angles for 4 cylinder engines, or three at 60° for 6 cylinder versions, and circles of radii to suit the distributor. The slots are only critical with respect to their leading edges, which should be filed accurately to the scribed lines and bevelled slightly on the underside, particularly the trailing edge. The bevelling eliminates stray reflections which can cause timing scatter.

An alternative approach, where facilities are available, is to black anodize the disc before attachment. The cylindrical type of shutter follows much the same principle except that it is more easily machined from dural stock in a lathe. To obtain the desired clearance between the lower edge of the shutter and the contact breaker, it is necessary to turn a shoulder on the rotor arm against which the inner diameter of the shutter locates. It is possible to hand file the slots to within 0.1mm of the scribed line using a suitable ward file. This represents about 0.5 crankshaft degrees error at 25mm radius, and compares well with the allowable cam lobe error, normally $\pm 2^{\circ}$. The width of slot is uncritical but less than 1mm will result in a loss of light and more than 3mm will increase the non-linearity of the tachometer output at low engine speed.

The two forms of sensing head are shown in Figs. 5(a) and 5(b). Both can be constructed from 6mm dural plate, although slightly thicker material would be an advantage when drilling the 5mm hole. This should be eased with a half round file and emery paper for a snug fit. The outer edges of each hole are rebated on one side to clear the device wires, which are bent at right-angles to align with the p.c.b. The height of the sensing head and form of

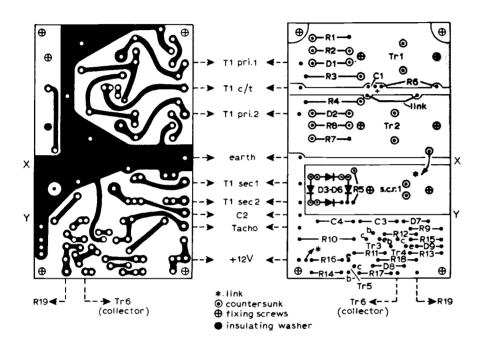

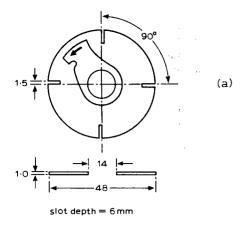
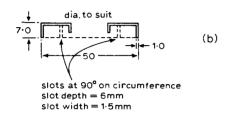


Fig. 2. Double sided p.c.b. layout measuring $2\frac{1}{2} \times 4$ in. This board can be cut across XX and the two halves mounted back to back. Alternatively, if the trigger circuit is to be used with an existing Marston c.d. unit the board below YY may be used.

Fig. 3. Vertical sensing head and shutter assembly mounted on a Lucas distributor.







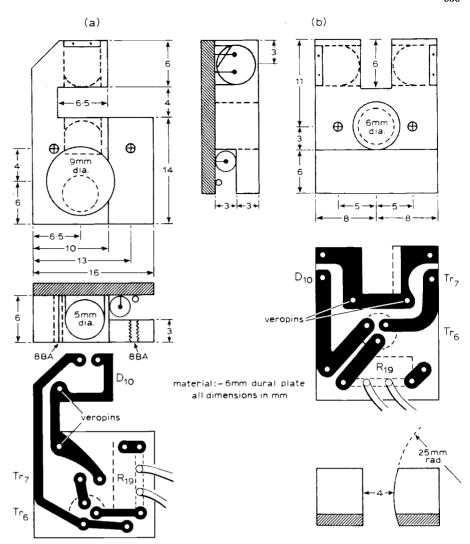
all dimensions in mm material 18 s.w.g. dural sheet

Fig. 4. Shutter design for vertical axis (a) and horizontal axis (b).

Fig. 5. Vertical and horizontal sensing-head details. The two Veropins in both types earth the circuit and act as locating dowels.

the mounting bracket will depend on the type of distributor used, but the arrangement shown using two 8 BA screws for attachment to a suitable mounting bracket should suffice for most types. The single sided p.c.b. was prepared and etched in the normal manner. In the case of the horizontalaxis sensor, the p.c.b. was first clamped to the body of the sensor after ensuring correct alignment, and two 1.0mm holes drilled, as indicated in Fig. 5, to receive a pair of 0.04in Veropins which serve to earth the circuit and act as locating dowels. At the same time the inner face of the slot is gently radiused to match the shutter curvature. A similar dowelling technique may be used for vertical sensors.

Before final assembly, Tr_6 R_{19} and two fly leads are soldered in place. The fly leads should be thin instrument wires which are doubled back through clearance holes for mechanical strength. Diode D_{10} and Tr_7 are positioned with their lenses 0.5mm behind the slot faces. Tr_7 occupies the inner or lower position with its base wire cut off flush. The p.c.b. is then aligned and soldered to the dowels, which have been force fitted to the block. The completed assembly is given a coat of polyurethane varnish which anchors the devices in place and



Components

Resistors

R ₁ R ₂ R ₃ R ₄ R ₅ R ₆ R ₇ R ₈ R ₉ R ₁₀ R ₁₁ R ₁₂ R ₁₃ R ₁₄ R ₁₅ R ₁₆ R ₁₇ R ₁₈ R ₁₉	100 220 270, 2W 270, 2W 3.3M 1.0, 5W 100 220 470 50, 5W 1k 330 12k 100k 120 47 1k	

All resistors ½W unless otherwise stated

Capacitors

Semiconductors

 Tr_1

 Tr_2

Tr_3^2	2N1613, 2N3053 or B F Y52
Tr ₄	2N3702, BC212 or ZTX500
Tr ₅	2N3702, BC212 or ZTX500
Tr_6	2N3704, BC182(3), or ZTX300
Tr ₇	FPT120 (Fairchild)*
SĆR₁	2N3525
D ₁ D ₂ D ₃₋₆ D ₇ , D ₈ D ₉ D ₁₀	27V, 1W zener 27V, 1W zener 1N4005 1N4001 3.3V, 400mW zener FLV100 .e.d. (Fairchild)
т	15:1 centre tanned trans

2N3055

2N3055

T₁ 15:1 centre-tapped transformer rated at 30VA, A l.t. or battery charger 240:16V type can be used. For details of modifying a transformer refer to WW Jan 70.

* Obtainable from Ambit International Ltd. 37a High Street, Brentwood. Essex CM14 4RH.

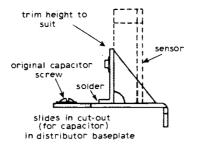
provides moisture protection. Care should be taken not to damage the lenses or contaminate them with varnish during construction.

Mounting

A suitable mounting bracket for the type of Lucas distributor shown in Fig. 3 is detailed in Fig. 6. This bracket is fitted in place of the capacitor whose original fixing screw provides a means for synchronizing the optical system to the contact breaker. Oversize holes in the vertical bracket and suitable washers behind the 8 BA screw heads holding the sensor permit adjustment of the shutter running-clearances. Brass was used as this allows the vertical bracket to be soldered in position on its base plate. Similar constructional methods may be adapted to suit most distributors.

The position of the sensor with respect to the rotor arm is uncritical except in the case of the vertical axis version, when it should not be in line at the triggering points. The orientation of the shutter with respect to the contact-breaker opening point, with the sensor bracket mid way in the angular range of adjustment, should be determined before Aralditing to the rotor arm. The disc shutter increases the height of the rotor arm; this should be checked by removing the brush from the distributor cap, and placing a knob of plasticine on top of the rotor arm before seating the distributor cap. If the clearance is less than 0.5mm, the base of the rotor arm should be carefully filed to suit. To maintain concentricity between the disc type shutter and rotor arm whilst Aralditing, a short length of split tube should be located through the shutter into the rotor arm and removed before the Araldite is fully cured.

In some distributors, significant angular backlash exists between the rotor arm and the shaft. This should be eliminated by shimming the clearance



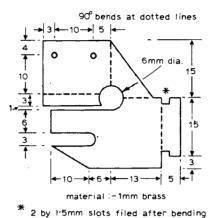



Fig. 6. Mounting bracket for use with a vertical sensing head in a Lucas distributor.

between the leading edge of the slot in the shaft and the key in the rotor arm. This may be achieved by forming a shim steel or beryllium copper strip in the shape of a question mark, the circular section fashioned to fit the hollow section of the shaft, and the tail bowed slightly, cut to suit the depth of the keyway, and located against the leading edge; thus taking up the backlash when the rotor arm is fitted. An alternative method is to oil the shaft spigot and coat the sides of the rotor arm with Araldite

Fig. 7. Main electronic unit showing the double sided p.c.b. cut in half and mounted back to back.



before locating on the shaft. The rotor should be gently eased off the shaft before the Araldite is fully cured.

The construction of the main unit is left to the reader, following the general advice given by Marston. The optical trigger amplifier and sensor should be checked on the bench as follows. When the light path is uninterrupted; Tr₃ collector should be cut off, the current in R₁₉ about 22.5mA and the current in R_{17} between 100 and 200 μ A. When the light path is interrupted; Tr₃ collector should not exceed 1V, the current in R₁₉ should drop to about 17.5mA, and in R₁₇ it should be less than $1\mu A$ provided that there is no background illumination. The circuit should change state cleanly when the current in R₁₇ exceeds about 30uA.


Installation

When installing the sensor and shutter, the mechanical clearances over the full rotation (taking account of distributor bearing play) should be carefully checked. Between the shutter edge and the base of the slot in the sensor there should be between 0.25 and 0.75mm clearance, and from 1.0 to 1.5mm on the sides. The fly leads should be wound into a four-turn helix around a 3mm drill shank and either taken through a grommet in the base of the distributor, or to a pair of feed through bushes; the fly leads must not foul or be strained over the range of vacuum advance travel. The capacitor from the distributor should be mounted alongside the coil and connected to the redundant contact breaker lead from which a lead may be taken to the c.b. connection of the coil as a "get you home" expedient. The contacts should be kept open with a slip of Tufnol to hold the heel clear of the cam when using the optical system.

The complete system should be monitored with a voltmeter at the tachometer output with the engine at tickover - there should be no voltage kicks indicative of false triggering. If this is not the case, the supply line impedance may be the most likely cause, as in the case of the basic c.d. system (WW January 1970). Similar checks should be made when selecting each of the electrical services in turn. The most probable source of interference will be horns operated directly from the button; however, the horn is infrequently used and the effect on the engine is only slight.

Some problems were experienced from relay transients during the circuit development, and better noise immunity was achieved by adopting a 3V threshold for ${\rm Tr}_5$ and transferring ${\rm Tr}_6$ from the main unit to the sensing head. The timing delay introduced by the optical system was measured in a test rig where a second l.e.d., driven from the tachometer output (with ${\rm C}_4$ disconnected) was mounted behind the shutter, 180° away from the sensor. The shutter, comprising two $0.5 {\rm mm}$ slots

Wireless World, November 1975 537



diametrically opposed, was run at 3,000 r.p.m. (i.e. 6,000 crank r.p.m.) and the angular movement of the l.e.d. needed to restore full brilliance when viewed through the slot was less than 30 μ s. The low voltage start performance was

also simulated in powering the ignition from 6 V, and good starts from cold were achieved. This is a stringent test because under realistic conditions low voltages are only severe during the starter motor transient from rest.

Fig. 8. Horizontal-axis sensor head mounted in a Delco Remy distributor on a Saab motor car.

The system described has operated with complete reliability and no timing drift for over 18 months in the author's car, as well as six months in a Singer Vogue. In the last-mentioned case, the electrical system used a positive earth, so a three-wire sensor was used with the main circuit wired upside down. Readers wishing to instal a permanent tachometer may use any suitable moving coil movement up to about 2mA f.s.d. The meter should be mechanically zeroed to offset the standing voltage present with the ignition on and the engine stationary. The desired f.s.d. may be set with an appropriate preset resistor. The linearity is good between 1,500 and 6,000 r.p.m., but will require calibration at a known roadspeed equivalent. As a guide, 9V is approximately equivalent to 5,000 r.p.m. on a four-cylinder engine. Although the trigger amplifier was specifically designed for use with the Marston c.d. unit, it should be readily adaptable to suit other designs in existence.

Literature Received

A catalogue, detailing transformer assemblies for use in 5-1500VA applications, has been sent to us by Custom Transformers Ltd. Only the mechanical parts are offered. Custom Transformers Ltd, Bristol Road, Malmesbury, Wilts SN16 0DU WW402

We have received a leaflet from Hipotronics, which gives details of a range of dielectric and insulation testers, working at potentials up to 10kV a.c. and 25kV d.c. Leaflet HP7107 is obtainable from Hipotronics, Inc., Brewster, N.Y.10509, U.S.A.

A new leaflet from BHS gives full constructional and technical data on the 2500VDC series of h.v. capacitors, which are epoxy-encapsulated and of polypropylene construction. The leaflet is available from BHS Electronics (Sales) Ltd, Bercourt House, York Road, Brentford, Middlesex WW405

We have received from Ferranti a 40-page catalogue of application information and data on

The 360-page Marconi Instruments catalogue for 1975/6 is now available, covering a wide range of measuring instruments for the communications and electronics industry. The catalogue is obtainable from Marconi Instruments Ltd, Longacres, St Albans, Herts.

Equipment for vacuum handling of small components and a range of de-soldering instruments is described in leaflets produced by Air-Vac Engineering of Connecticut, U.S.A. The leaflets can be obtained from Tony Chapman Electronics Ltd, 80a High Street, Epping, Essex CM16 4AE . . . WW413

Research Notes

Black holes to solve the energy crisis?

Atom-sized black holes could spell the end of man's frantic search for energy, according to American physicist George Chapline of California University. Just before a black hole swallows matter, a pulse of radiation is emitted. This fact, coupled with the notion that there may be quite sizeable numbers of these minute black holes about the universe (10²³ in our galaxy), prompted the suggestion that a captive hole could provide our energy needs for all time. As an added bonus its insatiable appetite for matter would neatly solve the problem of rubbish disposal. But where do you find a black hole, and perhaps more difficult still, how do you contain it when you've got it? One possibility would be to give it a charge and then suspend it in an electric field. Then simply add garbage (any old junk will do) and wait for a pulse of energy to emerge. So easy, but, maybe we'd better stick to nice safe plutonium reactors after all. Black holes, if they exist, are supposed to have a rather nasty habit of turning into white holes and then . . .

Come back, Geller, all is forgiven?

If the idea of generating power from black holes seems just a little on the dangerous side, then there may be a perfectly safe alternative. Indian research shows that when a metal rod is broken, electric and magnetic fields are produced around the fracture. In the experiment a test rod was placed near a small copper "aerial" connected to an oscilloscope and then stretched to the point of breaking. Although the effect only lasts for a few tenths of a second, a rod made from magnetic material does acquire a degree of permanent magnetism.

Just a second . . .

If you've built one of the recent designs for crystal-controlled digital clocks, you're probably congratulating yourself on how few seconds it gains or loses in a year. And indeed time and frequency are the most accurately measurable of all physical quantities. But oddly enough it appears that, even using atomic frequency generators, a perfectly standard second is a rather elusive commodity.

You probably recall an experiment a few years ago in which atomic clocks were synchronised and then flown around the world in opposite directions. The result, predicted by Special Relativity, was a discrepancy of several microseconds. This is the so-called Time Dilation Effect, and so paradoxically standard time must stand still!

Gravity is another factor affecting time, and indeed all the world's standard clocks are corrected according to their height above sea level. But even with this sort of precaution, standards labs still have to issue correction factors to bring themselves into line, and, until recently, for no obvious reason.

The solution, according to two Canadian physicists, may lie in the suggestion that we've all overlooked yet another aspect of relativity. Maybe the rotational acceleration of the earth needs to be taken into account, making time different in different latitudes. Curiously enough when the latitude correction was applied to data from all the world's time standards there was complete agreement, with however one exception — the Royal Greenwich Observatory. So maybe British Standard Time is quite unique after all!

Bat sonar is best

Bats can be trained to distinguish between targets which look the same on ordinary man-made sonars. Research in St Louis, Missouri, USA, used plastic objects of nearly identical size and shape. The only difference was that shallow depressions in the objects (square slabs of Perspex) differed in depth. The bats (rewarded by food when they responded to the correct target) learned to discriminate effectively between holes 7mm and 8mm in depth.

Sound waves to hold liquids in space lab?

One of the most striking demonstrations of standing waves is the generation of Chladni's figures. A vibrator, such as a square piece of metal sheet, suspended at its centre is set in harmonic motion by applying acoustic energy. Fine powder — traditionally lycopodium spores — sprinkled on the surface moves to the points of minimum

amplitude. The result is a visual standing wave display.

A three-dimensional acoustic standing wave in the air would show similar properties if gravity were absent. Solids or liquids placed in the sound field would be pushed to the points of minimum amplitude and held there.

It is proposed to use this effect in several crystal-growing experiments on board Spacelab, where ultrasonic standing waves will prevent alloys such as gold-germanium from coming in contact with any container. In this way it will be possible to achieve hitherto impossible standards of purity.

Meteorites: poor man's intelsat?

Those who can remember the good old days when wavelengths below 100m were "relegated" to amateurs will take pleasure in the belated arrival of the professional in yet another erstwhile amateur province; in this case meteorscatter. Scientists at Lahore University in Pakistan are now exploring the possibility of using the ionisation trails left by meteors as a sort of cheap substitute for the communications satellite. Full of eastern promise you might think, but the snag, of course, is the unpredictability of the meteor trails. Undeterred by this the Pakistani scientists plan to record digital data and then fire it off at high speed whenever conditions are ripe. Ouite obviously the wise men of old who followed the star in the east never guessed the habit would be catching!

Sixty Years Ago

The contents of our November 1915 issue must have been frustrating in the extreme for the thousands of amateurs who were forbidden even to possess "wireless" parts, be they for transmission or reception. The journal was full of the activities of military and marine operators, but the war had put paid to any participation by unofficial listeners or operators. The most tantalizing article was on the exposure of German neutrality violation at their station at Sayville in the USA. Apparently the Germans were using innocent-sounding commercial messages to convey military information from the US to German submarines, and an American experimenter, C. E. Apgar, had recorded the messages on wax cylinders. Sayville was promptly taken over by the US authorities.

The editorial of this issue contained what may have been one of the first references to a "black box." The writer of the editorial was promising a bumper Christmas issue and said "A notable feature will consist of a brightly written story covering the twenty years (more or less) which have elapsed since Senatore Marconi landed with his little black box on the shores of England."

More from the Berlin show

An improved model of the three-year-old Philips VCR video cassette recorder was introduced, model N1500 having sold an estimated 90,000 units. As well as the obvious areas of improvement, such as greater integration of components and re-styled appearance, stability has been improved, a "stop-motion" facility added and a greater bandwidth achieved — 3.1MHz for the luminance channel instead of 2.7MHz. Model N1460 also features the stop-motion and wider bandwidth, but is a playback-only unit. The new models sell for DM2750 (DM2450 for the N1500) and DM1980.

Sony gave the first European demonstration of their 305cm colour projection system, VPK1200E, using a specially-developed Trinitron tube. Sony's president, Akio Morita, said at a press conference that with tape recorders and colour television being the company's two main technologies, Sony saw their future in combining the two. He told Wireless World that in future colour tv sets would have a cassette system built in, especially as the choice of television broadcasts was small and receivers were in use for only a limited time. Units incorporating a 48cm colour receiver and Sony's new 1.3cm Betamax cassette system are being prepared for marketing in the US for \$2,295. The outstanding feature of the Betamax system is its very low tape consumption — lower in fact that BASF's LVR proposal. It achieves this by reversing colour phase polarity on alternate tracks, thus allowing guard bands between diagonal video tracks to be eliminated. A comb filter technique is used to deal with remaining crosstalk.

Because of the greater penetration of colour television receivers, and the joint venture with MCA, Philips plan to market their VLP video disc system first in the USA during the latter part of 1976. Marketing in Europe is planned for 1977, with "software" probably being mostly supplied by Polymedia, a 50:50 Philips and Siemens venture. There are hopes that the potentially competitive systems under investigation by Zenith and Thomson-CSF, will produce compatible discs — Zenith have now chosen an optical system and have demonstrated compatibility on a Philips player, and Thomson are reported to be thinking in terms of a reflective disc.

Since our last report on VLP players (pages 541/2, 1973), a further servo-controlled mirror has been added. The single pivoted mirror behind the objective lens and its control system allowed for radial tracking corrections due to eccentricity of the track. Though eccentricity of the hole and player combined is less than 50μ m a longitudinal correction is needed to avoid timing errors, provided by a second orthogonal mirror and servo system. Other improvements have enabled a full composite video signal to be recorded

with a 5MHz bandwidth, instead of translating the colour subcarrier downward and limiting luminance bandwidth to 3MHz.

The Rabe MDR magnetic video disc recorder appears now to operate at 33 rev/min — when we first reported this development, speed was 156 rev/min (p.542, 1973), but the unit wasn't available at the time of our visit. The unit is expected to be avilable at the end of the year for DM2,000-2,300. The most likely problem this will meet is that due to dust on the disc surface — good head to disc contact being important to prevent dropout. Then there is the duplicating problem to be tackled.

Transcription units

A host of new cassette decks have the Dolby B system fitted (many being front-loading decks) — Akai, Braun, Elac, Grundig, ITT, Kenwood/Trio, NAD, Pioneer, Saba, Sanyo, Sharp, Tandberg, Telefunken, Uher and Wega (now owned by Sony). Some have both Dolby B and the Philips d.n.l. built in, such as the Braun TGC450, Elac CD520 and Philips N2520, while the Grundig CN700, Sanyo RD4050 and Saba CR833 have d.n.l. only. A new trend is the use of Dolby circuits in music centres, and according to Dolby Laboratories there are now 10 such models. There is still a lack of quality cassette machines with built-in power amplifiers.

Automatic arm lift-off is provided in the new Thorens TD145 turntable unit whilst leaving the pickup arm completely free of any mechanical attachment. A ferrite magnet is attached to a vertical spindle at the pickup arm centre of rotation, and a sensing coil energized by an h.f. oscillator is situated close to it. When the acceleration of the pickup arm in the run-out part of the disc groove is sensed the motor is switched off and the pickup arm lifted using the cueing lift.

The astonishing Technics SP-10 Mk2 professional direct-drive turntable was given its first European showing. Speed drift is held to within $\pm 0.002\%$ by a quartz-controlled oscillator, giving a playing time repeatable to within ± 0.036 s for a 30 minute l.p. disc! It is insensitive to drag load, lkg not causing any change in speed. Full speed is achieved in 25 degrees of revolution (at 33 rev/min) and the 3kg platter can be stopped in 30 degrees. Speed change time from 33 to 45 rev/min is 0.1s. Needless to say wow and flutter are imperceptible. It includes a 78 rev/min speed, and the only slight disadvantage we could possibly pick out is the lack of a 16% rev/min speed which can sometimes be useful for pickup cartridge testing. But this is no loss for broadcasters, for whom the unit was intended. GBS.

Books Received

Principles and calculations for radio mechanics part 2 by R. A. Braney and A. P. Gilbert. This publication deals with subjects relative to the City & Guilds Radio Mechanics course 222 and is also suitable for courses 231 and 221. Price £1.90. Pp. 166. Newnes-Butterworth, Borough Green, Sevenoaks, Kent TN15 8PH.

Electronics Theoretical & Experimental is published monthly and contains a collection of papers by specialists in the electronics field. Most of the papers are theoretical with a full mathematical analysis making them suitable for knowledgeable engineers. Price (annual subscription) £50. Taylor & Francis Ltd. 10-14 Macklin Street, London WC2B 5NF.

SCR applications handbook edited by Dr Richard G. Haft is a very useful paperback devoted to thyristors and triacs. Thirteen chapters cover most aspects of s.c.rs including series/parallel operation, a.c. phase control, and choppers, with the final sections dealing with protection, cooling, and testing of devices. Numerous circuits are given together with the waveforms produced for different modes of operation. Price £1.50. Pp536, International Rectifier, Hurst Green, Oxted, Surrey.

Directional Broadcast Antennas by Jack Layton. This book deals with the practical aspects of installing, adjusting, and maintaining antennas using minimal theory and mathematics for explanation. Price \$12.95, pp.209. Tab Books, Blue Ridge Summit, Pa.17214, U.S.A.

The Use of Microphones by Alec Nisbett. This is a useful handbook for those wanting a working knowledge of microphones and recording techniques. The first chapter provides a crash course in sound and acoustics, with subsequent chapters covering speech, music balance, sound with picture techniques and the electronic control of sound. Price £1.75 (paperback), pp.168. Focal Press Ltd, 31 Fitzroy Square, London, W1.

International Handbook of Liquid Crystal Displays 1975-76 by Martin Tobias. At last! was the cry as I flicked through the pages, a book that will sort out one corner of the confused display market. After a general description of l.c. devices the chemistry of materials is discussed followed by the manufacture of displays. Subsequent chapters cover visual, optical and electrooptic characteristics of the devices with final sections describing drive systems, and lifetimes of l.cs. The book also contains an international directory of the l.c. industry together with manufacturers of associated components. Ovum Ltd, 14 Penn Road, London N7 9RD.

Integrated Circuits vol. 1 analogue circuits, vol. 2 digital circuits, published by A. E. Kluwer. These two data books list details and characteristics of i.cs sold with a PRO Electron classification. Price £6 and £7.50 respectively, available from The Technical Press Ltd, Freeland, Oxford OX7 2AP.

World of Amateur Radio

What goes wrong?

For several years the New Zealand Association of Radio Transmitters (NZART) has encouraged its branch groups to provide constructional kits for a variety of projects. For example, in 1970 the Otaga branch provided 120 kits of parts for an s.s.b. exciter. P. W. Johnson, ZL4LV, who designed the equipment, has kept careful record of the problems that have arisen during the construction of 30 of these kits, amounting to some 70 faults. Of these, 15 were due to dry joints in soldering; there were 9 wrong parts used; 7 were errors in reading resistor colour codes; 11 parts had been omitted during construction; 2 diodes had been connected the wrong way round; but the most frequent faults, amounting to 20, arose in the winding and connection of the various inductors, in particular a trifilar-wound wide-band toroid output transformer, even though a special diagram had been provided to help constructors with this component. Of the actual components, only 4 were found to be faulty, less than 0.08 per cent of the total supplied.

From Australia comes the suggestion that cigarette smoking by amateurs may not only be a personal health hazard but can account for a significant number of equipment faults. Ron Fisher, VK3OM. claims that "having looked at dozens of receivers, transceivers and transmitters over the years, there is no doubt that a smoking amateur will have more trouble with his gear that his non-smoking compatriots. The by-product of cigarette smoke will firstly discolour the front panel, fog up the dial and meter faces, and finally work their way into valve sockets, relay contacts and even into the bearings of v.f.o. tuning capacitors. It forms a sticky coating over valves and, in conjunction with dust, forms a substance that will reduce the efficiency of a final stage to a marked extent.'

Inflated awards?

A strong attack on the rapidly rising cost of amateur operating awards has been made by Jock White, ZL2GX, contest manager of the New Zealand

society. He suggests that amateurs are now being asked for excessive fees for some awards in what are "blatant money-making exercises" and believes that "the birth of the 'dollar per award'," derived from the "horrendous dollar per QSL" practice which grew rapidly about the time that specially mounted "DX-peditions" became popular.

Jock White accepts that return postage charges for QSL cards have risen alarmingly but considers these could be reduced by appointing accredited amateurs to check cards locally. He is particularly concerned at the recent imposition of the US\$10 charge for new applications for the DXCC (DX Century Club) and US\$20 for the five-band DXCC since these awards have become internationally accepted and recognised yardsticks of amateur radio operation.

But the cost of awards and certificates is only one aspect of the many problems that inflation and high postal rates are presenting to organised amateur radio operation. The R.S.G.B. has recently forecast "the worst financial result the Society has ever had in its history" which suggests that the deficit must be in the region of five figures. B.A.T.C. though still in surplus is urgently seeking ways of increasing revenue; many local societies are reducing the number of newsletters and other postal communications with members.

A. O. Milne, G2MI, who for over 30 years has been QSL Manager for the R.S.G.B., has urged amateurs to forget the old saying "the ultimate courtesy of a contact is a QSL card" pointing out that of the 1¼ million cards he receives each year some 600,000 are never claimed and have to be destroyed.

On the bands

After the summer doldrums, maximum usable frequencies for the h.f. bands rose steeply on September 5-6, bringing good long-distance openings back to 21 and 28 MHz. On September 5, the 21 MHz band remained open to the United States to beyond 2230 G.M.T. In view of recent suggestions that there may be a link between sunspot activity and earthquakes it may perhaps be significant that these high m.u.f.'s occurred at roughly the same time as the serious earthquakes in Turkey.

New Zealand amateurs believe they established a new world distance record for the 3.3 GHz band last February with a contact between Murray Willis, ZL2THW on Mount Murchison, 50 miles south of Nelson and Frances Brown-Douglas, ZL2TSM, on Mount Ruapehu, a distance of 238 miles. Height of the northern station was 5,650 ft. This follows an early 144-mile contact made with the same equipment (CV237 feeding a 3-ft dish aerial at both ends) to establish a Commonwealth record.

A recent "World Radio Club" visit to an RAF radio training centre near

Doncaster emphasised the continued importance (and problems) of h.f. radio and c.w. operation under difficult conditions. The 0815 G.M.T. transmission of this BBC World Service programme on Sunday mornings can now be heard on 1088 kHz medium-waves from the new external services transmitters in Suffolk.

Television topics

John L. Wood, G6AHT/T, in CQ-TV lists the following British amateur television stations as regularly active: G6ALT/T, Newcastle-upon-Tyne; G6ACK/T and G6AGC/T, Scarborough; G6AHW/T, Sheffield; G6AEP/T, Rotherham; G6MUR/T, Leicester; G6AHJ/T, Rugby; G6MXW/T, Warley; G6KQJ/T, Wolverhampton; G6ACH/T, Huntingdom; and also F6BQH/T, Calais, France.

Not all television and slow-scan television amateurs are happy with the latest IARU Region 1 band plans for 144 MHz and 432 MHz. M. T. Crampton, G6AHJ/T (G8DLX), urges that SSTV should use 144.23 MHz rather than the proposed 144.5 MHz which is not covered by a number of popular s.s.b. transceivers and which is used on Sundays for the R.S.G.B. news bulletins. B.A.T.C. is concerned that the proposed vision carrier frequency of 439.25 MHz is too close to the British band edge to permit use of 625-line vestigial-sideband transmissions to the System I used in the U.K. and appears to have been based on System G used in most of Europe.

In brief

The recent boom in the sale of Citizen's Band equipment in the United States may not be unconnected with a belief that many long-distance lorry-drivers and motorists are using the facilities to pass along thinly-disguised warnings of police speed traps. Recent F.C.C. decisions mean that CB radio can now legally be used "as a hobby or diversion", permit inter-state contacts, reduces the "silent period" between conversations and establishes Channel 11 as a national calling frequency. The demand for CB equipment has caused some manufacturers and distributors to reduce the amount of amateur radio equipment. . . . The Amateur Radio Retailers Association is holding its 4th amateur radio exhibition at the Granby Halls, Leicester, on October 30, 31 and November 1. . . . An R.S.G.B. evening symposium on "Amateur Radio Satellites" will be opened by Pat Gowen, G3IOR, and members of AMSAT-UK (IEE, Savoy Place, London WC2 at 6.30 pm. on November 4). . . . NZART are planning a Golden Jubilee conference in Auckland, New Zealand, from June 4 to 12, 1976 and have arranged group bookings with Air New Zealand.

PAT HAWKER, G3VA

Transmitter power amplifier design — 3

Practical considerations for a two-metre f.m. design using microstrip transmission line impedance matching

by W. P. O'Reilly, M.Sc., M.I.E.E.

The Plessey Company Ltd

The three stage amplifier to be described, which is intended for mobile use in the 144-146MHz amateur band, operates from a nominal 12-volt supply and provides an output of 20W for 150mW input. In order that the matching networks shall not be critically dependent upon capacitor tolerances. two section networks have been selected for all interstage matching and for the final output network. The resulting bandwidth of the amplifier is somewhat wider than the minimum required. If greater miniaturisation is required higher Q single section networks could be used, but unless close tolerance capacitors are available trimmers would be necessary and these are both expensive and lossy at v.h.f.

The power transistors used are BLY34, 2N5990, and 2N5991 having output power and gain capabilities of 2.5W, 12dB; 10W, 7dB; and 25W, 4dB respectively when operated in Class C at 144MHz with a 12.5-volt supply. In this design the input stage is operated in

REACTANCE $C_{15} = 0.32 \times 20 \Omega$

Class AB which provides a gain increase of about 2dB over Class C operation and provides a smoother increase in output power as the drive to the amplifier is increased.

From equation (1) in part 2 the output transistor requires a load resistance of 2.5Ω . The 50-ohms load is transformed to 2.5Ω by a two section matching network having an intermediate impedance of 12.5Ω . The parallel equivalent output capacitance of the 2N5991, which is typically 150pF and corresponds to a reactance of -7.5Ω at 144MHz, is tuned to resonance by a stripline collector choke.

The Smith chart of Fig. 1 illustrates the steps in designing the final stage output matching network: determine (e.g. from Fig. 5 in part 2) how many sections are required to achieve the required impedance ratio and bandwidth with an acceptable v.s.w.r. (note that more sections provide a lower loaded Q factor and hence smaller v.s.w.r., lower loss and less sensitivity to component tolerances). For this amplifier a two section network has been chosen.

Calculate intermediate impedance points at approximately equal geometric spacing. In this case 12.5Ω is selected as near to the geometric mean of 2.5 and 50.

Determine the stripline impedance to be used for the first section of the matching network. For maximum bandwidth the optimum impedance of

STRIPLINE =0.045 0.05 0.48 0.02 180° 0.00 -120° 0.3 120° 0.4 0.5 0.9 90° 1.0 REFLECTION

Fig. 1. Output matching network design using a Smith chart.

A member of the Wireless World staff has made available a printed circuit board for the strip line r.f. power amplifier. The board, which measures approximately 23 × 11cm, is a double sided glass fibre type and is supplied roller-tinned and drilled. The one-off price if £4.50 inclusive. All cheques and postal orders should be made payable to M. R. Sagin and sent to 11 Villiers Road, London N.W.2.

A component layout diagram will be supplied with the board but will also be published in the final part of this series,

542 Wireless World, November 1975

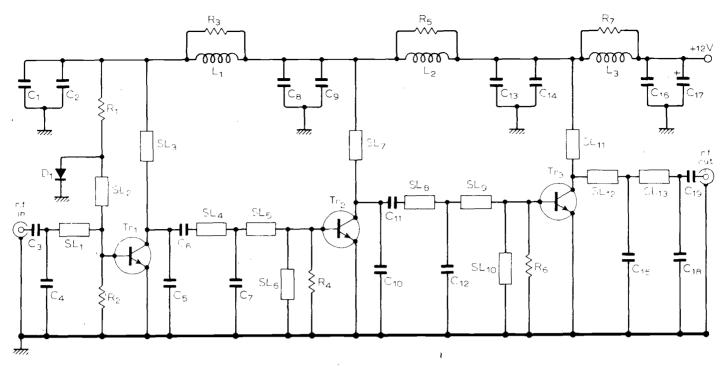


Fig. 2. Circuit diagram of the 20W v.h.f. power amplifier.

the line is $\sqrt{Z_1}$. Z_2 , where Z_1 and Z_2 are the start and end impedances of the section, in which case a line length of $\lambda/4$ would be required. When a smaller bandwidth is acceptable a higher loaded Q factor is obtained using a shorter length of higher impedance line. In the present case a 20-ohm line is used giving a loaded Q of two. Use of a higher impedance line would result in further miniaturization but efficiency would be reduced and closer toleran a capacitors would be necessary.

On the Smith chart draw a circle with centre at 1+j0-i.e. the centre of the chart — passing through the point 0.125+j0 corresponding to the required 2.5-ohm load resistance. At all points on the circumference of this circle the modulus of the voltage reflection coefficient, (ρ) , is 0.78. Traversing the circumference clockwise from the point 0.125+j0 corresponds to the change in impedance when moving along the stripline from the 2.5-ohm point towards the load.

Draw a second circle centred on the R_{σ} (ρ)=-1 line and passing through 0+j0 and 0.5+j0. The intersection between the two circles at the point 0.13+j0.255 corresponds to the junction of the stripline and the first shunt capacitor.

Draw a straight line from the centre of the chart passing through the point 0.13+j0.255. The required length of stripline is now read off from the calibrated scale around the chart. In this case a length of 0.04λ is indicated.

Calculate λ , the wavelength corresponding to 144MHz on the 20-ohm stripline. Due to the permeability of the dielectric, the wave travels at less than its free space velocity, and the guided wavelength is thus less than the free

space wavelength λ_0 From Fig. 8 in part 2, $\lambda/\lambda_0=0.5$ for 20-ohm microstrip in a medium of $\epsilon_r=5$, and the free space wavelength is $\lambda_0=3\times10^8/\text{frequency}=2.08\text{m}$ Thus $\lambda=0.5\times2.08=1.04\text{m}$. The required length of line is thus $0.04\lambda=4.16$ cm.

In this amplifier the output capacitance of each of the transistors is tuned to resonance by a stripline collector supply choke. When maximum bandwidth is required the output capacitance and input inductance of the transistors can often be used as components of the matching network. The value of the base return chokes is not very critical but a low unloaded Q factor is required. In this design stripline chokes have been used and the Q factor is lowered by means of shunt resistors.

To ensure that any r.f. power on the supply line does not reach the early stages of the amplifier at a sufficient level to cause instability, very low Q factor inductors are used for supply line decoupling. The inductors are constructed by winding enamelled copper wire around the body of a metal oxide or carbon resistor and terminating the inductor so formed to either end of the resistor. Collector feed networks of this type ensure that the transistors operate into their correct impedances at the required working frequency and into near resistive low impedances at lower frequencies where, due to the increased internal gain of the transistors, the probability of destructive oscillations is much greater.

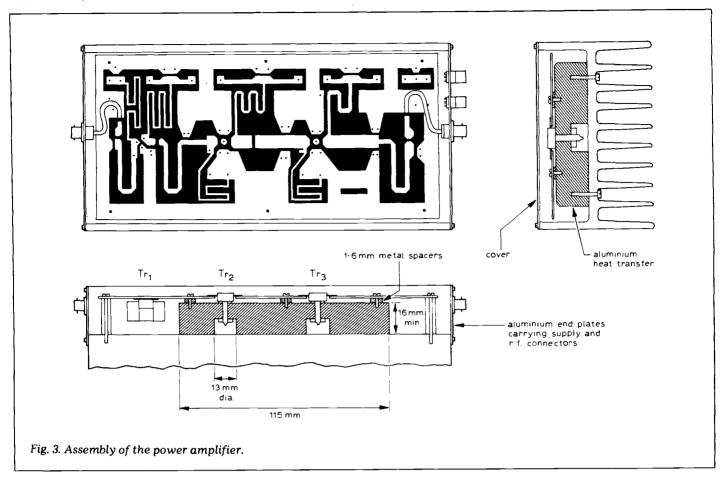
Printed circuit board

The striplines of the amplifier printed circuit board have been meandered to reduce the space which they occupy. A minimum meander spacing of twice the

conductor width is necessary to ensure that the characteristic impedance is not altered significantly. It is important to avoid running lines parallel to one another over distances approaching $\lambda/4$ since under these conditions quite strong coupling between the lines can occur. (This effect is made use of in directional couplers which will be discussed in the next article in this series.) Where a stripline abruptly changes direction a chamfer is used to reduce reflections caused by the discontinuity on the line. The p.c. board uses ordinary 1/16in epoxy-glass board with copper cladding of loz/sq. ft. on either side. It is essential to retain the copper on the reverse side of the board as this acts as an earth plane without which the striplines will not function correctly.

Components

Microstrip amplifiers contain only a minimum of discrete components. In this design apart from the power transistors the only unusual components are the capacitors used in the matching networks. Because of the very low impedances involved in v.h.f. solid state power amplifiers it is essential to use capacitors having very low internal inductance (e.g. at 144MHz only about 1nH inductance is required to create a 1-ohm reactance). Unencapsulated n-p 0 ceramic chip capacitors are ideal. Also suitable, but more expensive, are porcelain chips and uncased mica capacitors. To achieve reactances of 20 ohms or above, ceramic or mica capacitors with very short leads may be used, but it is advisable to connect several low value capacitors in parallel to achieve the required total capacitance.



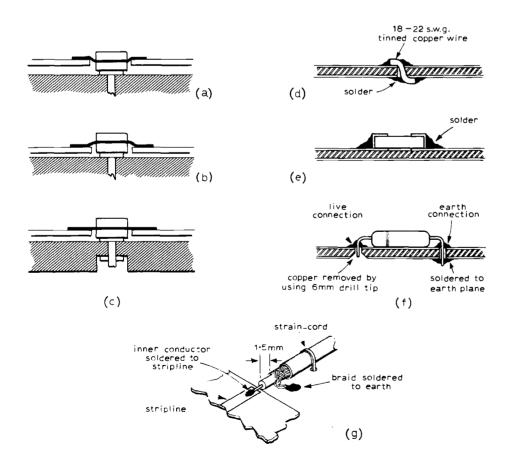


Fig. 4. Component mounting. In (a) and (b) spacers used in mounting a power transistor are not of the correct length, straining stripline leads and possibly causing fracture of package wall. In (c) the spacer is of the correct length. (d) through connection (e) chip capacitor mounting (f) typical resistor mounting (g) how low v.s.w.r. coaxial to stripline transition is made.

Construction

Fig. 3 shows a suggested method of constructing the power amplifier and the following notes should help in assembly.

- Select a heatsink having a thermal resistance to free air of <1°C/watt. This will permit safe continuous operation at ambient temperatures up to at least 50°C. If only intermittent operation is envisaged a less effective heatsink may be used, but the maximum duration of transmission must be restricted to avoid damaging the transistors.
- \bullet The input stage requires a < 40°C/watt heatsink and since the collector is connected to the case of $\rm Tr_1$ an insulated heatsink of the clip-on type having low capacitance to ground is most suitable.
- Fig. 4 shows the method of connecting the components and coaxial cables to the microstrip lines. The power transistors must be bolted to the heatsink prior to soldering. The recommended stud torque for transistors of this type if 3.5 to 6.5lb-in; excessive torque will result in damage to the threads of the copper stud. The surface of the heatsink should be smooth and flat with no burrs around the transistor mounting holes.
- If available, a smear of high thermal conductivity silicone compound such as Midland Silicones MS2623 should be used to improve the thermal contact between the transistors and their heatsink.

● Caution. Most stripline r.f. power transistors contain a layer of beryllium oxide between the silicon and the metal stud to provide high thermal conductivity and electrical insulation for the collector. This hard white material is extremely toxic and dust particles which result from fracturing the material must not be inhaled or allowed to enter the body via a cut or wound. Do not attempt to examine the interior of this type of transistor. In the event of damage faulty units should be returned to the manufacturer for disposal.

Testing

When a new power amplifier has been assembled there is always the possibility of a faulty component, badly soldered joints or an accidental short circuit and so it is essential that a careful initial testing procedure be carried out if the chance of an unexplained and expensive device failure is to be minimized. The following precautions, which are recommended for initial testing of the 2-metre mobile power amplifier, are generally applicable to the initial testing of solid state r.f. power amplifiers.

- Check that all components are correctly connected giving special attention to the orientation of stripline transistors. Ensure that the assembly is free from solder splashes and other foreign material.
- With the output of the amplifier correctly terminated, preferably via a wattmeter, and the input drive set to a very low level, monitor the supply current as the supply voltage is gradually increased to about 70% of nominal. The quiescent current for this amplifier should be less than 20mA at 8V supply. A power supply with a variable electronic current limit is ideal for initial testing. A heavy quiescent current is indicative of a faulty connection or component.

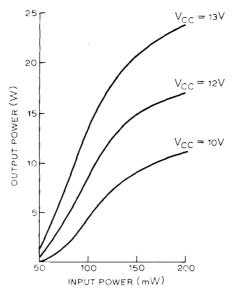


Fig. 5. Input/output characteristic of the amplifier over the 144-146MHz band.

- ◆ At the midband frequency gradually increase the drive to the amplifier. The output power and supply current should increase together. If they do not the current to each stage should be checked to determine the location of the fault. Any discontinuity in either output power or current consumption as drive is increased is an indication of instability and should be investigated and corrected before proceeding to test at full supply voltage when low frequency instability could result in destruction of the transistors.
- A spectrum analyser is extremely useful when the first prototype of a new design is being evaluated. The harmonic content of the output signal and any tendency for spurious or sub-harmonic instabilities under conditions of varying supply voltage, drive level or load mismatch may be monitored.

Matching network components

	Microstrip line				Capacitor		
Input to Tr ₁ Single section	Circuit Ref.	Z _o (ohms)	Width (mm)	Fraction of wave- length	Length (mm)	Circuit Refer- ence	Value (pF)
50 ohms to (12.5+j1) ohms	SL,	50	2.5	.073	79	C ₄	33.4
Interstage Tr ₁ to Tr ₂ 1st section							
50 ohms to 12.5 ohms	SL ₄	50	2.5	.073	79	C ₅	33.4
2nd section 12.5 ohms to (3+j1) ohms	SL ₅	50	2.5	.014	15	С,	100
Interstage Tr ₂ to Tr ₃ 1st Section							
10 ohms to 3 ohms 2nd Section	SL ₈	20	8	.037	38.5	C ₁₀	152
3 ohms to (1_j0.5) ohms	SL_9	20	8	.015	15.6	C ₁₂	525
Tr ₃ to Load 1st Section							
2.5 ohms to 12.5 ohms 2nd Section	SL ₁₂	20	8	.04	35.4	C ₁₅	172
12.5 ohms to 50 ohms	SL ₁₃	50	2.5	.073	79	C ₁₈	33.4

Components

Tr ₁	BLY33	Motorola, Ferranti
Tr ₂	2N5990	Motorola
Tr ₃	2N5991	Motorola
R ₁ R ₂ R ₃ R ₄ R ₅ R ₆ R ₇	$\begin{array}{l} 1.5 \text{k} \\ 82 \Omega \\ 15 \Omega \\ 2 \times 15 \Omega \\ 15 \Omega \\ 2 \times 15 \Omega \\ 15 \Omega \\ 2 \times 15 \Omega \end{array}$	

All resistors are ½W 10% carbon or metal oxide

L,	18-22 turns 30 s.w.g. wound on R ₃
L,	18-22 turns 30 s.w.g. wound on R _s
L ₃	10-15 turns 26 s.w.g. wound on R_7

C ₁ , C ₈ , C ₁₃ , C ₁₆	10nF±20%, 50V un- encapsulated ceramic chip
C ₂ , C ₉ , C ₁₄	1000pF ± 20%
C ₃ , C ₆ , C ₁₁ , C ₁₉	
C_{4} , C_{5} , C_{18}	$33pF \pm 5\%, 50V$
C ₁₀	$150 pF \pm 5\%, 50V$
C12	$2 \times 150 pF$ and $2 \times$
-12	120pF each $\pm 5\%$,
	50V n.p.o.
С,	100pF±5%, 50V
•	n.p.o.
C ₁₅	100pF and 82pF
13	n.p.o. each $\pm 5\%$,
	50V ·
C ₁₇	22µF 15V electrolytic
• •	

Capacitors 2, 9, 14, 3, 6, 11, 19, 4, 5, 18, 10, 7, and 15 are all 50V n-p 0 unencapsulated ceramic chip.

D₁ BAX12 or similar high conductance silicon diode

In this design, stability is ensured by careful supply line filter design and the use of low Q base return chokes. This ensures that a low source impedance is presented to the transistors at frequencies well below the operating band where the gain is much higher. Due to the inherent inductance of the low value resistors R_4 and R_6 very little gain at v.h.f. is sacrificed.

Fig 5 shows the input/output characteristic of the amplifier over the 144-146MHz band. A saturated output power approaching 25W is obtained for a total current consumption of 3.3A at 13.6V. This corresponds to an overall efficiency in excess of 50%. The collector efficiency of the output stage is over 75% when operating into a matched load.

(To be continued)

References

1. Jessop, G. R., A compact bandpass filter for 144MHz, Radio Communication, June 1971, Vol. 7, No. 6, p.390.

2. Matthaei, G. L., Young, L. and Jones, E. M. T., Microwave filters impedance matching networks and coupling structures, McGraw Hill, 1969.

New Products

Function generator kit

Two function generator kits based on the XR-2206 i.c. are now available from Rastra Electronics. Designated the XR-2206KA and KB both kits comprise a p.c.b., function generator i.c. and instruction manual but the last mentioned also contains the external components necessary for a complete circuit. The complete generator offers sine, triangle and square wave outputs with four overlapping frequency ranges which give an overall range from 1Hz to



WW 301 for further details

100kHz. Total harmonic distortion of the sine wave is typically 0.5%, and the sine/triangle output can be varied from 0 to 6V peak-to-peak from a 600Ω source. The square wave is available at a sync output terminal for oscilloscope synchronizing or driving logic circuits. The circuit also has a.m. and f.m. capabilities. Rastra Electronics Ltd, 275-281 King Street, Hammersmith, London W6 9NF.


WW 301 for further details

Video tape printer


This is a half-inch video cartridge copier comprising two separate units, a master tape recorder and a tape "printer." The tape recorder will accept inputs from a variety of media, including colour or black and white television cameras, monitor receiver, record player or microphone and produces a ½in master tape. The tape so produced can then be loaded into the duplicator and up to 1,000 copies printed off.

Copying is at 10 times normal speed and operation is fully automatic. National Panasonic (UK) Ltd, Whitby Road, Slough, Bucks.

WW 302 for further details



WW 303 for further details



WW 302 for further details


Low cost scope

Scopex have added the model 4S-6 oscilloscope to their range of instruments. This is a low-cost single-beam unit intended for educational and servicing applications. The instrument has a 6 \times 8cm screen and offers a bandwidth of 0 to 6MHz, a sensitivity from 10mV to 50V/cm, a maximum sweep speed of lµs/cm, and a maximum measurement error of 5%. The 4S-6 is priced at £88 and is available from Scopex Instruments Ltd, Pixmore Industrial Estate, Pixmore Avenue, Letchworth, Herts SG6 1JJ.

WW 303 for further details

Moving coil meters

A range of 240° moving coil meters called Linicators will measure any parameter that can be represented by a change in direct current or voltage. The makers claim that these meters have a completely linear, or exactly repeatable non-linear, scale with an accuracy to within 1% which is achieved by a patented self-compensating design. A range of cases with diameters from 52 to 250mm is available and movements with sensitivities of greater than 1mA



WW 304 for further details



WW 306 for further details

f.s.d. Smiths Industries Ltd, Industrial Division, Waterloo Road, Cricklewood, London NW2 7UR

WW 304 for further details

Power supply

Three types of laboratory bench power supply units are being offered by Gresham Lion. All have a maximum output voltage of 30V and two are dual output types. The GBS 30/25 is a single output, 0-2A, 0-30V unit; the GBS 30/1D is a dual output 0-30V, 0-1A unit and the GBS 30/2D is a dual output 0-30V, 0-2A unit.

Each of the units is fitted with a voltmeter and an ammeter, and has coarse and fine output voltage and current controls. Gresham Lion Electronics Ltd, Gresham House, Twickenham Rd, Feltham, Middx TW13 6HA.


WW 305 for further details

Quartz chronometer


The model 401 is a solid state chronometer which uses a 3MHz crystal to achieve an accuracy to within one second per month at room temperature. The unit is powered from either the mains supply of a 12/24V external battery, with an optional self-contained nicke-cadmium battery.

Seven-segment l.e.d. displays are used in the chronometer which has four versions available either as ready built units or as kits. Electro Systems and Timing Co, 48 Robinson Road, Loudwater, High Wycombe, Bucks HP13 7BJ.

WW 306 for further details



WW 305 for further details



WW 309 for further details

Push button tuner

The CT9 is a novel, patented push-button selector system, coupled to a car radio tuner. Being extremely slim, the design can be combined with a car cassette player mechanism and still be mounted in the normal dash aperture. Autonnic Ltd, Tollesbury, Essex.

WW 307 for further details

Push-button switch


The DSR1066 is an addition to the Bulgin DS1000 series of push-button switches. Requiring only a simple push-fit to a panel, it can be illuminated if required, carry messages and is a push-on, push-off action.

The contacts are twin s.p.c.o. rated at 5A, 250V with the low voltage illumination being isolated from the switches. Available with five lens colours, the components can be assembled with other items from the DS1000 series, to extend the choice of panel presentation and switching configurations. Bulgin & Co. Ltd, Bye-pass Road, Barking, Essex IG11 0AZ.

WW 308 for further details

X-Y recorder

A potentiometric X-Y recorder, suitable for use with A4 standard size graph paper, has been introduced by S.E. Labs (EMI) Ltd. Known as the SM225 Mk II, it features electrostatic chart retention, a zero point which can be set in any



WW 307 for further details

position and a 'zero check' switch for instant zero indenting. Chart location is achieved using two points of light as a reference.

Two versions are available, either with 14 steps of sensitivity from 0.5mV/cm to 10V/cm with an interposed vernier adjustment, or with 16 steps between 0.05mV/cm to 5V/cm.

Additional options include a fixed range input for single function operation and a chart feed and winding adaptor for 180mm wide roll-chart application. SE Labs (EMI) Ltd, North Feltham Trading Estate, Feltham, Middlesex.

WW 309 for further details

Digital multimeter


The TR-6656 is a digital multimeter with a d.c. voltage measurement accuracy of 0.01% of reading and a resistance accuracy of 0.015% of reading.

In addition to measuring a.c. and d.c. voltage, direct current, and resistance the unit also measures frequency, period, time interval and incorporates auto-ranging, start and stop inputs together with other separate inputs for the measurement of current, resistance and voltage. REL Equipment and Components Ltd, Croft House, Bancroft, Hitchin, Herts SG5 1BU.


WW 310 for further details

Instrument cases

A range of p.v.c.-clad Colorcoat steel cases is being introduced by Vero and is to be called Veropak. Five sizes are



WW 308 for further details



WW 310 for further details

offered with a fixed height of 158mm and depth of 220mm, these being in widths of 278mm, 316mm and 405mm. The 316mm wide case is also available in a 308mm high version and the 405mm case in an additional 114mm height.

Ventilation louvres are cut in the rear and base panels and the front panels are anodised. Vero Electronics Ltd, Industrial Estate, Chandler's Ford, Eastleigh, Hants.

WW 311 for further details

H.v. probe

A high-voltage probe with a meter mounted in the handle is being marketed by Precision Instrument Laboratories. The scale has an accuracy of 2% at 25kV and an f.s.d. of 40kV.

The probe tip is 13in long and capable of reading under the corona caps of most TV tubes. Price £22.00 plus VAT. Precision Instrument Laboratories, Instrument House, 212 Ilderton Rd, London SE 15 INT.

WW 312 for further details

D.i.y. potentiometers

The MOD POT components are designed to permit design engineers to assemble prototype potentiometers in a wide variety of configurations. They consist of parts for the Allen-Bradley Series 70, %in square potentiometers and can be offered in either hot-moulded carbon or cermet resistance elements and in single, dual, triple and quad control versions. In addition a variety of switch, drive, shaft, bushing lug and terminal arrangements are possible. Allen-Bradley Electronics Ltd, Pilgrimsway, Bede Industrial Estate, Jarrow, Tyne and Wear NE32 3EN.

WW 313 for further details

Tool cases

Topper are adding to their existing range of carrying and tool cases by offering specialist cases in sizes up to 30 \times 15 \times 7in. Suitable for use with audio-visual equipment, telecopiers and portable electronic units, they are designed to protect against a wide range of environmental hazards. Topper Cases Ltd, St. Peter's Hill, Huntingdon PE18 7ET.

WW 314 for further details

Resistance element

Suitable for measuring temperature on plane and slightly curved surfaces, the WF 60 resistance element can be used in the temperature range -250°C to +600°C. Designed to withstand vibration and display long term stability with a high response rate. Degussa Public Relations Department, D6000 Frankfurt am Main 1, Postfach 2644, Germany.

WW 315 for further details



WW 311 for further details



WW 312 for further details

WW 315 for further details



WW 314 for further details

P.c. connectors

A range of printed-circuit connectors are now available from Dieter Assmann Electronics, suitable for p.c.bs of thicknesses from 1.4mm to 2.54mm and having single or double sided contacts.

From six to 146 contacts per connector can be provided in the standard range or by using the modular connectors, series A2—MS or A3—MS a virtually unlimited number of contacts can be obtained.

Using appropriate end flanges, the connectors can be adapted for horizontal or vertical mounting, or used unmounted. Contacts are of gold or nickel plated phosphor bronze and can be supplied for 3A or 5A loads. Dieter Assmann Electronics Ltd, Victoria Works, Water Lane, Watford, Herts.

WW 316 for further details

Multi-turn trimmers

An addition to the capacitance range of p.t.f.e.-dialectric Tetfer trimmers has been announced by Jackson Brothers. It is called the 8mm, 20pF Tetfer Trimmer, Cat.No.6030 and is mounted on an 8mm diameter ceramic base. Tolerance at maximum 20pF is -0%, +30% in a temperature range from -55°C to $+125^{\circ}\text{C}$.

The temperature coefficient is zero within $\pm 100 \text{ppm}/^{\circ}\text{C}$, the power factor better than 0.001 at 1MHz and the tuning resolution, 18 turns from minimum settings to maximum. Jackson Brothers (London) Ltd, Kingsway, Waddon, Croydon, Surrey.

WW 317 for further details

Radiocom system

The SC905 is an addition to the SC900 series radio communications systems from Sonab. It consists of a simplex central processing unit, a u.h.f. transmitter operating on one channel in the 420-470MHz range and the option of a v.h.f. receiver providing duplex operation. Controlled by dial telephone, the c.p.u. converts the dial impulses to tones used to call the mobile stations.

These consist of pocket units, $53.5 \times 126 \times 19$ mm, containing a receiver, an f.m. transmitter operating in the 160MHz band and a decoder for selective calling. The range of the base unit is claimed to be 5 miles. Sonab Communications Division, Sonab Ltd, P.O. Box No. 4, Oldfield Road, Hampton, Middx TW12 2HN.

WW 318 for further details

Laboratory power supply

Powerlab is a novel design of power supply from ITT. Unlike most of its competitors, it provides no panel meter. Selection of voltages is by push button.

A choice of three voltages, 5V, 10V or 15V, is offered from two isolated outputs, or a further three, 10V, 25V or 30V by connecting the outputs in series by pushbutton. The output voltage is variable by slide control over a range of $\pm 10\%$ but can be reset, on the 5V range, to within 20mV without reference to an external digital voltmeter.

An l.e.d. indicates constant current limiting, which is adjustable from 10% to 110% of full load current, which is 2A on the twin 5V range and the 10V series range and 1A on the remaining twin and series ranges. This can be doubled by selecting parallel arrangement of the outputs. ITT Components group Europe, STC Ltd, Edinburgh Way, Harlow, Essex.

WW 319 for further details

Solid State Devices

Names of suppliers of devices in this section are given in abbreviation after each entry and in full at the end of the section.

Transient spike suppressor

Two "transtectors" designed for protecting circuit assemblies from transients and noise can be used in parallel with standard scr "crowbar" units for fast acting (5ns) protection. They operate by clamping input and output lines to a specified voltage. Types V26 and V216 offer instantaneous clamping at 6.5V d.c. at 1A, and 16.5V d.c. at 400mA $\pm 5\%$ and peak pulse currents of 120A and 67A within an operating temperature range of -55° C to $+100^{\circ}$ C.

WW 320 for further details Coutant

Video amplifier

The SL514 has an open loop gain of 70dB, temperature stable, giving a closed loop gain achievable using standard operational techniques. Slew rate is $175V/\mu s$ and a setling time of 50ns to 1%. The bandwidth is 0 to 100MHz at 20dB and the device is encapsulated in a 10-lead T0-5 package.

WW 321 for further details

Plessey

C.m.o.s. phase-locked loop

The MC14046 contains two phase comparators, a v.c.o. and a zener diode regulated internal supply line. The v.c.o. operates at frequencies up to 1.4MHz with a supply voltage of 10V d.c. Power dissipation is of the order of microwatts. WW 322 for further details Motorola

Dual transistor

The 2N5902 series of monolithic j.f.e.ts have a diode-isolated substrate designed to reduce leakage current to 0.1pA over input voltage swings up to 30V. Common mode rejection is typically better than 120dB and the transistors can be matched to within 5mV and drift to within $5\mu V/^{\circ} C$. The devices are offered in 8-pin, TO-99 cans.

National Semiconductor

WW 323 for further details

R.a.m.

The S1103X, is a dynamic 1024-bit r.a.m. with a data access time of 120ns. It has a read-write cycle time of 270ns and is available in an 18-pin d.i.p.

WW 324 for further details

AMI

D.c. — d.c. converter

A thick-film d.c.—d.c. converter, model TG311 has been designed to handle input voltages of 0.8 to 1.6V and to give up to 15V d.c. output. The efficiency is claimed to be 50% or greater over the operating temperature range and the circuit occupies approximately one cubic centimetre.

WW 325 for further details

Redac

Schottky clock

The CO-238 is a 14-pin, d.i.p. crystal oscillator available at frequencies up to 1000MHz to drive Schottky t.t.l. Power supply is 5V d.c. and the oscillator will fan out into 10 loads. Stability is claimed as $\pm 0.0025\%$ over the range 0-70°C.

WW 326 for further details

Lvons

Suppliers

Coutant Electronics Ltd, 3 Trafford Rd, Reading RG1 8JR.

Plessey Semiconductors, Cheney Manor, Swindon, Wiltshire SN2 2QW.

Motorola Inc, Semiconductor Products Division, York House, Empire Way, Wembley, Middx.

National Semiconductor UK Ltd, The Precinct, Broxbourne, Herts EN107HY.

AMI Microsystems Ltd, 108A Commercial Rd, Swindon, Wilts.

Redac Software Ltd, Newtown, Tewkesbury, Gloucestershire GL20 8HE.

Lyons Instruments Ltd, Hoddesdon, Herts.

LOW COST VOLTMETERS



PORTABLE INSTRUMENTS









These highly accurate instruments incorporate many useful features, including long battery life. All A type models have $3\frac{1}{4}$ " scale meters, and case sizes 5" x 7" x 5". B types have 5" mirror scale meters and case sizes 7" x 10" x 6".

A.C. MICROVOLTMETERS

VOLTAGE & db RANGES: $15\mu V$, $50\,\mu V$, $150\,\mu V$... $500\,V$ f.s.d. Acc. $\pm 1\% \pm 1\%$ f.s.d. $\pm 1\,\mu V$ at $1\,k$ Hz. -100, -90... +50dB, scale -20dB/+6dB rel. to $1\,mW/600\,\Omega$. RESPONSE: $\pm 3dB$ from $1\,k$ zto $3\,M$ Hz, $\pm 0.3dB$ from $4\,k$ zto $1\,M$ Hz above $500\,\mu V$. Type TM3B can be set to a restricted B.W. of $10\,k$ zto $10\,k$ Hz or $100\,k$ Hz. INPUT IMPEDANCE: Above $50\,m V$: $>4.3\,M\,\Omega < 20\,pf$. On $50\,\mu V$ to $50\,m V$: $>5\,M\,\Omega < 50\,pf$. AMPLIFIER OUTPUT: $15\,0\,m V$ at f.s.d.

type £73 type £88

BROADBAND VOLTMETERS

H.F. VOLTAGE & dB RANGES: 1mV, 3mV, 10mV . . . 3V f.s.d. Acc. \pm 4% \pm 1% of f.s.d. at 30MHz. - 50dB, - 40dB, - 30dB to + 20dB. Scale - 10dB/+ 3dB rel. to 1mW/50 Ω . \pm 0·7dB from 1 MHz to 50MHz. \pm 3dB from 300kHz to 400MHz. L.F. RANGES: As TM3 except for the omission of 15 μ V and 150 μ V.

AMPLIFIER OUTPUT: Square wave at 20Hz on H.F. with amplitude proportional to square of input. As TM3 on L.F.

type £120 type £135

D.C. MICROVOLTMETERS

VOLTAGE RANGES: $30\,\mu\text{V}$, $100\,\mu\text{V}$, $300\,\mu\text{V}$. . . 300V. Acc. \pm 1%, \pm 2% f.s.d., \pm 1 μV . CZ scale. CURRENT RANGES: $30\,\text{pA}$, $100\,\text{pA}$, $300\,\text{pA}$, $300\,\text{mA}$, Acc. \pm 2%, \pm 2% f.s.d., \pm 2 μPA . CZ scale. LOGARITHMIC RANGE: \pm 5 μV at \pm 10% f.s.d., \pm 5 μV at \pm 50% f.s.d., \pm 500 μV at f.s.d. RECORDER OUTPUT: \pm 1 ν at f.s.d. into > 1 μ 0

type £73

D.C. MULTIMETERS

VOLTAGE RANGES: 3 µV, 10 µV, 30 µV . . . 1 kV. Acc. \pm 1% \pm 1% f.s.d. \pm 0·1 µV. LZ & CZ scales. CURRENT RANGES: 3 pA, 10 pA, 30 pA . . . 1 mA (1A for TM9BP) Acc. \pm 2% \pm 1% f.s.d. \pm 0·3 pA. LZ & CZ scales. RESISTANCE RANGES: 3 Ω , 10 Ω , 30 Ω . . . 1 kM Ω linear. Acc. \pm 1%, \pm 1% f.s.d. up to 100 M Ω . RECORDER OUTPUT: 1V at f.s.d. into > 1 k Ω on LZ ranges.

type £105 type £125

LEVELL ELECTRONICS LTD.

Moxon Street, High Barnet, Herts. EN5 5SD Tel: 01-449 5028/440 8686

Prices include batteries and U.K. delivery, V.A.T. extra. Optional extras are leather cases and mains power units. Send for data covering our range of portable instruments.

Stable companions

Wide-range universal bridge **B602** 0.1-100MHz source/detector **SR268** from Wayne Kerr



the design, values from virtually a short circuit to an open circuit can be measured. This bridge has established a standard of performance and flexibility which is unobtainable from any other radio frequency bridge.

A standard inductor is included in the bridge network in addition to standards

The B602 transformer ratio arm bridge measures impedance in all four

quadrants of the complex plane over the frequency range 100kHz to 10MHz.

Because of novel features incorporated in

A standard inductor is included in the bridge network in addition to standards of capacitance and resistance enabling a periodic calibration of the scales which are correct at any frequency between 100kHz and 10MHz.

There are only two balance controls. One is direct reading in resistance and conductance, the other in capacitance and inductance and there is no interaction between them.

The stability realised allows a discrimination of 0.1% to be obtained for all types of measurement with a general accuracy of 1% over most of the impedance and frequency range.

The bridge is shown together with the SR268 Source and Detector which can also be used with other bridges in the Wayne Kerr range over the frequency band 100kHz to 100MHz. Nine frequency ranges are provided by this instrument and a single tuning control adjusts both source and detector to the exact frequency required.

Meticulous screening between the two sections provides freedom from bridge measurement errors due to leakage of the source signal into the detector. Common mode rejection transformers are incorporated in the input and output networks to reduce interference from unwanted signals, and push button attenuators are included to assist the logarithmic detector circuit to indicate approach of the bridge balance point.

SPECIFICATION

B602

Frequency range: Accuracy:

Overall impedance range:

SR268

Frequency Range:

Frequency accuracy: Short Term Frèquency Stability: Output level: Output attenuator: Input sensitivity for 10% mejet deflection: Input attenuator: Detector bandwidth: 100kHz to 10MHz 1% up to 3MHz, 1pF to 10nF 10Ω to 100kΩ 1μH to 10mH

1fF to 1mF $100\mu\Omega$ to $100M\Omega$ ($10n\Im$ to $10k\Im$) 10pH to 10H

100kHz to 100MHz in 9 bands (SR268L 46·5kHz to 46·5MHz) 2-3% according to band used.

0.01% 0.5-2.0V according to band used. 3, 6, 10, 20 dB additive steps, 75Ω

1 to $30\mu V$ according to frequency setting 4 steps of 20 dB, 75Ω

2-3% according to band used

For more information, either phone Bognor Regis (02433) 25811 or write to the address below:

WAYNE KERR

Durban Road, Bognor Regis, Sussex Telex: 86120. Cables: Waynkerr, Bognor

A member of the Wilmot Breeden group

MEET OUR SCIENTISTS

Q1 1420 — SENIOR



14-digit LED display

- Automatic selection of correct notation for result display (scientific or floating point)
- Dome keyboard for excellent response and preventing double entry input
- Algebraic mode operation
- Chain operations
- Change sign operation
- Three memories
- * Display and memory exchangeable
- Trigonometric functions (sin, cos, tan) Inverse-trigonometric functions (sin toos 1, tan 1)
- Radian or degree selectable
- π constant

- Logarithms (In, log)
 Anti-logarithms (e^x, 10^x)
 Combinatorial functions (n!, (ⁿ_k), (h)_k)
- Normal distribution function (Pr(x))

- Gamma function $(\Gamma (x))$ Group operations $(\Sigma \pm, 0, X, ||x||)$ Group controls $(K\uparrow, K\downarrow, \Sigma\uparrow, \Sigma\downarrow CL_{GRP})$ Power function (y^x)
- Reciprocal (1/x)
- Square root (\sqrt{x})
- Square (x2)
- Sum of squares (Σx²)
- Summation (XX)
- Item count (n)
- 10-digit mantissa with sign and 2-digit * Mean value (X)
- exponent with sign for data entry or Mixed chain operations with parentheses results (10⁻⁹⁹ ~ 10⁹⁹)

 approach (up to two levels)

PRICE: £61.55 (Excluding VAT)

01 1421 — PROGRAMMABLE



BESIDES HAVING THE CAPABILITY OF A SCIENTIFIC CALCULATOR:

- 9-digit LED display
- 8 digits capacity for data entry or results $(10^{18} \sim 10^8)$
- Full floating point
- Automatic display blanking
- * Three-register operational stack *Change sign operation

- Reverse polish notation
- Display and Y-register exchangeable
- One accumulating memory (Memory store, Memory recall, M + X, M X
- * Trigonometric functions (sin cos. tan)
- * Inverse trigonometric functions (sincos⁻¹, tan⁻¹)
- Radians and degrees exchangeable
- π constant
- * Logarithms (In, log)
- * Anti-logarithms (eX)
- * Power function (yX)
- · Reciprocal (1/x)
- Square root (√x)
- * Square (X2)

IT CAN LOAD ANY 102 STEPS PRO-GRAM TO HELP YOU SOLVE THE REPEATED, ENORMOUS, COMPLEX PROBLEMS:

The Qualitron Programmable Calculator can be used to memorize any combination of key entrys while in the LOAD mode, then automatically plays back the programmed sequences as often as desired in the RUN mode

Up to 102 steps can be stored in multiprogram sequence blocks. Each block. or program can be executed individually or you can make the decision to branch to specific program, run each in series or perform intermediate calculations from the keyboard.

PRICE: £45.97 (Excluding VAT)

O1 1439—FINANCIAL



SPECIFICATION

- Addig treen tube display
 8 digits capacity for data entry or
 results (10"=-10")
 Fixed point (0, 1, 2, ..., 7 places) or
 full floating point selectable
 Dome keyboard for excellent response
 and preventing double entry input
- BASIC FUNCTION (+, -, x, +,%) AND MEMORY

- SPECIAL FUNCTION

- PRICE: £24.63

(Excluding VATI

01 1419 - ADVANCED (OI 1449R)



- for result display iscientific or floating point)

 * Dome keyboard for excellent response and preventing double entry input BASIC FUNCTION [+-,x,÷ } AND MEMORY

PRICE: £31.25

hose, tarHyperbolic function.
Inverse hyperbolic functions in tash 1 and 1 a

* One accumulating memory * Display and memory exchangeable SPECIAL FUNCTION

(Excluding VATI

01 1444 — SLIDE RULE



- Algebraic mode operation
 Constant operations
 Repeat operations
 Chain operations
 Percentage with automatic addion and
 discount
 Chain operation
 Display and V register exchangeable
 One accumulating memory

BASIC FUNCTION (+,-,x,+,% I AND

* Reciprocal (1/x)

* Square root (\sqrt{x})

* Square (x^2)

PRICE: £14.44 (Excluding


Optional extras, A/C adaptors £2.50 + VAT rechargeable batteries £4.00 per set + VAT VAT is 8% on all calculators, P&P 75p per unit. Remittance with order please

An



Company

IMP HOUSE, ASHFORD ROAD, ASHFORD, MIDDX. Tel: Ashford 44211. Telex: 936291



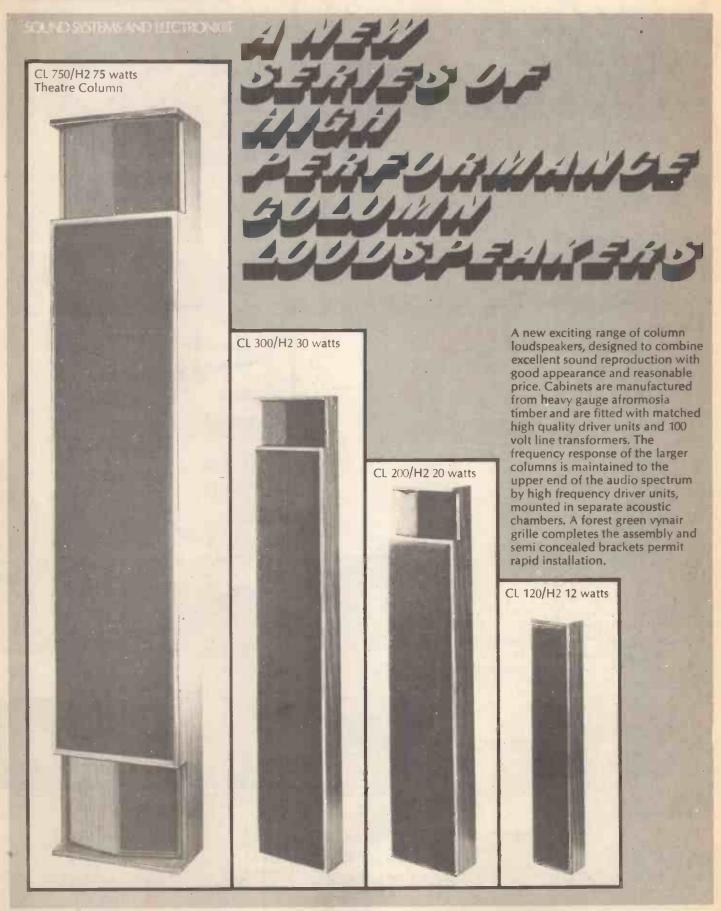
The world over-You get the best service from Haltron

For high quality electronic valves, semiconductors and integrated circuits – and the speediest service – specify Haltron. It's the first choice of Governments and many other users throughout the world. Haltron product quality and reliability are clearly confirmed. The product range is very, very wide. And Haltron export expertise will surely meet your requirements. Wherever you are, get the best service. From Haltron.



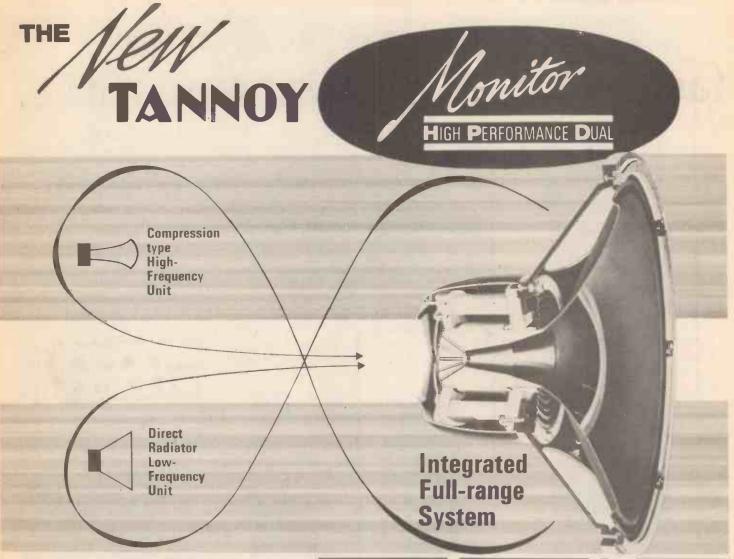
Hall Electric Limited, Electron House, Cray Avenue, St. Mary Cray, Orpington, Kent BR5 3QJ. Telephone: Orpington 27099 Telex: 896141

audix





MANUFACTURERS OF SOUND SYSTEMS AND ELECTRONICS AUDIX LIMITED · STANSTED · ESSEX CM24 8HS TELEPHONE : BISHOP'S STORTFORD 813132 (4 lines) (STD 0279)



The Monitor H.P.D. represents a further outstanding improvement of a loudspeaker system which has become regarded as a quality standard over the last 25 years by Recording Studios throughout the world. There is a very good chance that your favourite records and tapes were monitored on Tannoy Dual Concentric loudspeakers, and to select these superbly engineered, individually hand-assembled speakers for your music system assures you of the same professional performance.

	260 mm 10"	310 mm 12"	410 mm 15"
Power Handling Capacity*	50W	60W	85W
Frequency Response	27-20,000 HZ	25-20,000 HZ	23-20,000 HZ
Intermodulation Products	less than 2%	less than 2%	less than 2%
Impedance via Crossover network	8 ohms (5 ohms min)	8 ohms (5 ohms min.)	8 ohms (5 ohms min.)

INTEGRATED PROGRAMME MATERIAL



The Girdacoustic Cone improves frequency and transient response, gives much increased power handling capacity and greater mechanical stability.



Patented Magnetic Shunt combined with specially treated and selected steel gives maximum magnetic flux in the unique Tannoy twin gap system, Improves sensitivity and damping.



The High Temperature Voice Coil assures absolute climatic stability and great mechanical strength together with much improved power handling capacity



Unique High Frequency Unit with separate diaphragm and voice coil coupled to the horn by a 19 element phase-matching system.



The Tanoplas Surround gives low bass resonance with excellent mechanical stability and freedom from edge reflections.



High Power Crossover Unit with solid dielectric condensers throughout, combined with treble and roll-off controls.

Designed to sound better-naturally...

* TANNOY N

NORWOOD RD. WEST NORWOOD SE27 9AB Tel: 01-670 1131 Telex: 949755

You could easily make our 12-speed chart recorder faster than you thought possible.

Send away for our 12-speed, 10" chart recorder kit—the IR-18M. And you'll receive a very clear, easy to understand instruction manual with it. Which explains every single step. To make light work of assembly and provide you with a high quality chart recorder a lot quicker than you thought.

And just look what you'll be getting. Multispeed capability. With fast, pushbutton switch selection of speeds from 5 seconds per inch to 200 minutes per inch. To give you all the versatility you need.

You'll also get two input ranges, giving accurate voltage measurements of 1 millivolt and 10 millivolts full scale. Excellent repeatability. And a full scale pen response

time of one second many much higher the 1G-18 Solid State kit too. Outputs able using repeatable -comparing favourably with priced recorders. Take a look at Sine-Square Wave Generator from 1Hz to 100KHz are avail-switch selection.

And its sine and square wave outputs are available simultaneously. With less than 0.1% sine wave distortion. And less than 50 ns square wave rise time.

And, for quick accurate testing of diodes, FETs, transistors, SCRs and triacs, there's the IT-121 Tester kit.

You can see these and other
Heathkit electronic kits at the
London Heathkit Centre, 233
Tottenham Court Road. Or at our
showroom in Bristol Road,
Gloucester.

Otherwise just clip the coupon and


we'll send you the complete Heathkit catalogue.

Faster than you thought possible.

Heath (Gloucester) Limited,

Dept WW-115, Bristol Road,

Gloucester, GL2 6EE. Tel: Gloucester (0452) 29451.



To: Heath (Gloucester) Limited, Dept WW-115, Gloucester, GL2 6EE. Please send me my Heathkit catalogue. I enclose a 10p stamp for postage.

Name

Address

HEATH

Postcode

<u>Schlumberger</u>

Ferrograph Professional Studio 8 Console



Full logic control. Tape motion sensing. Two speeds. Servo-controlled capstan. Constant tape tension. Direct-reading tape timer (minutes and seconds). Three editing modes. Provision for synchronisation, remote control and remote display panel. Available for line-in/line-out or with mixing and monitoring facilities. IEC or NAB equalisation. Full or

half-track mono, dual track or stereo. Easy access for maintenance. Also available in transportable and rack-mounted versions.

For full details contact Ferrograph Professional Recorder Company, 442 Bath Road, Slough SL16BB. Telephone Burnham (06286) 62511. Telex 847297. Cables Britferro, Slough.

The new TEAC A-7300/2T. Technology to match your talent.

As a professional, you probably know all about TEAC. Our A-3300 Series tape decks have helped to set new standards in the recording industry.

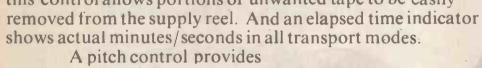
Now we'd like to introduce you to the new A-7300/2T. A superb ½ track stereo machine with servo controlled direct capstan drive and full IC logic circuits.

It's an entirely different breed of animal with lots of new features to meet

different demands and needs.

There's a built-in 4-in, 2-out mixer. You can plug up to four professional quality microphones or you can connect up to four line level sources, or combine two mic and two line sources together.

An Edit button overrides the take-up reel motor. When engaged from the play mode,



plus or minus approximately 8% at either of the two speeds of 15 ips and 71/2 ips. This can be used to compensate for pitch variation of musical instruments or as another element in the creative recording process.

And of course there are all the other advanced features you expect from TEAC. Master input level control, dual concentric output level control, 3-position bias and equalisation settings, 101/2 inch reel capacity, and much much more.

A quarter track version of the A-7300 is also available.

Write to the address below for full literature.

TEAC

TELEDYNE ACOUSTIC RESEARCH

High Street, Houghton Regis, Dunstable, Bedfordshire LU5 5QJ Telephone: Dunstable (0582) 603 151

WW-087 FOR FURTHER DETAILS






GRAMPIAN REPRODUCERS LTD. HANWORTH TRADING ESTATE FELTHAM, MIDDLESEX TELEPHONE 01-894 9141

WW-080 FOR FURTHER DETAILS

THE INSIDE STORY-2

SUPERB STEREO

Illustrated here is the stereo decoder sub-system board as used in our high quality F.M. tuner. This tuner has been setting new standards of performance on stereo, giving clear clean sound, in addition to its well thought out controls and operating system. Placed side by side with most top performance tuners, particularly in bad reception areas, the Icon Design tuner gives better and cleaner stereo sound with greatly reduced 'birdies' and other spurious sounds.



How does it do it? Well, these high frequency noises are produced by harmonics of the stereo sub-carrier beating with audio modulation on the adjacent channel transmissions, which are well inside the i.f. filter pass-band. The only way of stopping this interference is to prevent the adjacent channel sounds from reaching the stereo decoder by audio filtering after the f.m. demodulator. This decoder module has such a filter. In conjunction with the main tuner board, this active filter gives an 18dB per octave attenuation above the upper frequency limit of the stereo information. The result is clear clean stereo even in poor reception areas where 'birdies' are a problem.

The heart of the decoder is the well proven phase lock loop circuit, giving good separation at all audio frequencies without the use of coils. Two more active filters follow to attenuate the switching products in each channel output, ensuring clean recordings.

All our kits are fully guaranteed and backed by a complete after sales service, ensuring your satisfaction.

IN KIT FORM £7.05 READY BUILT £9.00

Postage 30p U.K. + 25% VAT

For full details of our complete range of kits for this tuner, send s.a.e. to:—

33 RESTROP VIEW, PURTON, WILTS SN5 9DG

The Greenwood guide to professional soldering.





Oryx SR3A desoldering tool. Ideal where components are tightly grouped. Instantly removes unwanted solder from printed circuits etc. Accurate, reliable, speedy, and safe.


Greenwood Electronics offer a range of highly advanced products specifically for professional soldering applications.

For more detailed information about the comprehensive Greenwood range, write to address below.

Greenwood Electronics

Portman Road, Reading RG3 1NE.Tel: Reading (0734) 595844. Telex: 848659.

Due to expansion we are seeking additional distributor/stockists.



Telford Oscilloscope cameras

Type A modular system with widest range of film backs, lenses, viewing systems and adaptors to meet virtually all requirements.

Plus inexpensive Type P (prices from £50) utilising coaterless Polaroid ® film and Type C with economical 35mm film for continuous feed,

More complete details available on request from:

Reg. Trade Mark.

Telford PRODUCTS LTD

WADSWORTH ROAD PERIVALE GREENFORD MIDDX, ENGLAND Telephone: 01-998 1011 Telex: 935524

WW-038 FOR FURTHER DETAILS

Inland motors do the things most motors can't do

Inland direct drive torque motors, tachogenerators and DC servo motors respond in milliseconds to rapidly programmed commands and give precise control of position, speed or tension. Their high quality and extreme accuracy makes them particularly suitable for instrumentation, data handling and computer peripheral sub-systems like magnetic tape drives, incremental transport drives and high speed printout systems.

Sizes range from a tiny "inch-cube" torque motor which will give 7oz.in., to larger motors capable of 3,000 lb.ft. Speeds from zero to 10,000 r.p.m. are typical. And all models have high thermal capacity under severe duty cycles. We offer competitive prices, prototype services and application engineering support.

Get in touch and see what Inland can do for you



Shil

INLAND MOTOR DIVISION

Kollmorgen (UK) Limited, 219 Kings Road, Reading, Berks. Tel: Reading (0734) 68980/65929 Telex: 847032

For larger motors for machine tool applications contact: Merit House, Edgware Road, Colindale, London NW9 Tel: 01-205 0500/0538 Telex: 923416

WW - 122 FOR FURTHER DETAILS

PETITE PRECISION!

A 12V DC POWER TOOL FOR THE DESIGN AND RESEARCH ENGINEER

AVAILABLE IN KIT FORM OR SEPARATES

Diameter 33mm Weight 160g Length 125mm Torque 105cmg RPM approx. 3000 at 12V DC Power 9/14V DC Batteries or AC/DC transformer



Drill. £7.00 P&P 35p



Flexible drive. £5.00 P&P 35p Now in use by the following GPO, BBC, Atomic Energy Authority, British Nuclear Fuels, Weekend TV, Ministry of Defence, Hospitals, Opticians, etc.



Stand £3.76 P&P 58p

UK DISTRIBUTOR
PRECISION PETITE LTD
(Les Applications Rationelles Paris)
119A HIGH STREET
TEDDINGTON, MIDDX. UK

TEDDINGTON, MIDDX. UK
TEL. 01-977 0878
SAE for leaflets, price list and order form

WW-037 FOR FURTHER DETAILS

Now ready!

A new line of VHF tetrodes with PYROBLOC® grids... for super-reliable FM-radio transmitters

- 3 kW to 30 kW of output power.
- Only one power tetrode needed.
- Direct solid-state drive for the output stage.

With a big extra plus: THOMSON-CSF's own RF line-circuit designs for optimum overall amplifier performance and reliability!



Eddystone EC 958/7 fixed, mobile or maritime

This latest development of the Eddystone 958 Series of high-grade professional receivers is ideal for general communication use, rietwork monitoring and surveillance, mobile and shipborne installations.

- Fully tuned front end
- High stability
- Digital readout to 1 Hz
- ISB version available
- Integral unit for FSK (optional)



Eddystone Radio Limited Member of Marconi Communication Systems Limited

Alvechurch Road, Birmingham B31 3PP, England Telephone: 021-475 2231 Telex: 337081

A GEC-Marconi Electronics Company

WW-015 FOR FURTHER DETAILS



LIGHT SOLDERING DEVELOPMI

97-99, Gloucester Road, Croydon, CRO 2DN. 01-689 0574

3009+DP-3000

Latest in our series of information sheets No. 17 details the use of SME precision pick-up arms with this superb turntable from Nippon Columbia.

A copy will be sent to you on request.

SME

The best pick-up arm in the world


Write to SME Limited Steyning · Sussex · England

DENON OP 3000 FURNIFAME

WW - 075 FOR FURTHER DETAILS

LTD/S33

Audio Test Set



for amplifiers, mixers tape recorders

Checks ... frequency response signal/noise ratio distortion cross-talk wow & flutter drift erasure sensitivity output power gain ... in one compact unit.

Auxiliary Unit provides extra facilities for Studio testing:

Send for leaflet RTS2

Ferrograph Company Limited Auriema House 442 Bath Road Cippenham Slough Buckinghamshire SL1 6BB Telephone: Burnham (062 86) 62511 Telex: 847297

FERROGRAPH

A member of the Wilmot Breeden group

Problem

Where to obtain a low-cost device to use as a linear output stage for mobile and marine radio under SSB conditions.

Solution

M-OV long-life beam tetrodes. A single TT21/22 gives 100W PEP at 1200V H.T. and one TT100 delivers 180W PEP at 850V H.T.

EEVand M-OV know how.

AP 80

THE M-O VALVE CO LTD, Hammersmith, London, England W6 7PE.
Tel: 01-603 3431. Telex: 23435. Grams: Thermionic London.

WW-010 FOR FURTHER DETAILS



0937 3541

FOR

BENCH POWER SUPPLIES
SUB-UNIT POWER SUPPLIES
SIGNAL SOURCES
MEASURING INSTRUMENTS
R.F. TEST EQUIPMENT
OSCILLOSCOPES
AVO & TAYLOR MULTIMETERS
AVO REPAIRS



FARNELL INSTRUMENTS LIMITED
SANDBECK WAY WETHERBY YORKSHIRE LS22 4DH
TELEPHONE 0937 3541 TELEX 557294

WW-054 FOR FURTHER DETAILS

WW-085 FOR FURTHER DETAILS







TDA 2020=20 watts from a chip: hi-fi!

Meaning only 1 per cent distortion over the audio band for a typical output of twenty watts. All for a few hundred millivolts in. The single or split supply arrangement lets you eliminate costly and troublesome electrolytics.

The standard package allows easy assembly. Thanks to thermal shutdown the heatsink

dimensions are not critical and the integral copper slug ensures efficient heat transfer.


No problems with loudspeaker connections either, because the output is short-circuit proof.

The TDA 2020 shares its versatile power op amp configuration with the lower-rated TDA 2010. Two soloists, but a full symphony of applications.

SGS - ATES (United Kingdom) Ltd. Distributors in the UK: Brandhurst Co. Ltd., High Wycombe, 0494 - 28951 - Distronic Ltd., Harlow 02796 - 32947 - Electronic Component Supplies Ltd., Windsor, 07535 - 68101 - Hawnt Electronics Ltd., Birmingham, 021 - 7842485 - ITT Electronic Services, Harlow, 02796 - 26777 - Quamdon Electronics Ltd., Derby, 32651.

WW - 030 FOR FURTHER DETAILS

HIGH POWER DC-COUPLED AMPLIFIER



- * UP TO 500 WATTS RMS FROM ONE CHANNEL
- * DC-COUPLED THROUGHOUT
- * OPERATES INTO LOADS AS LOW AS 1 OHM
- * FULLY PROTECTED AGAINST SHORT CCT, MISMATCH, ETC.
- * 3 YEAR WARRANTY ON PARTS AND LABOUR

The DC300A Power Amplifier is the successor to the world famous DC300 which is so widely used in Industrial, and Research applications in this country. It is DC-coupled throughout so providing a power bandwidth from DC to over 20,000Hz. The ability of the DC300A to operate without fuss into totally reactive loads while delivering its full power, and maintaining its faithful reproduction of Pulse or complex waveforms has established the DC300A as the world's leading power amplifier. Each of the two channels will operate into loads as low as 1 ohm, and the amplifier can be rapidly connected as a single ended amplifier providing over 650 watts RMS into a 4 ohms load, and still providing a bandwidth down to DC. Below is a brief specification of the DC300A, but if you require a data sheet, or a demonstration of this fine equipment please let us know.

Power Bandwidth
Power at clip point (1 chan)
Phase Response
Harmonic Distortion
Damping Factor
Hum & Noise (20-20kHz)
Other models in the range: D60—60 watts per channel

DC-20kHz @ 150 watts + 1db, - 0db. 500 watts rms into 2.5 ohms +0, -15' DC to 20kHz, 1 watt 8Ω Below 0.05% DC to 20kHz, Below 0.05% 0.01 watt to 150 watts Greater than 200 DC to 1kHz at 8Ω At least 110db below 150 watts

Slewing Rate Load impedance Input sensitivity Input Impedance Protection Power supply Dimensions 8 volts per microsecond 1 ohm to infinity 1.75 V for 150 watts into 8Ω 10K ohms to 100K ohms Short, mismatch & open cct. protection 120-256V, 50-400Hz 19" Rackmount, 7" High, 9¾" Deep

D150 — 150 watts per channel



MACINNES LABORATORIES LTD

MACINNES HOUSE, CARLTON PARK INDUSTRIAL ESTATE, SAXMUNDHAM, SUFFOLK IP17 2NL TEL: (0728) 2262 2615

WW-035 FOR FURTHER DETAILS

ELECTRONIC INDUSTRIAL THERMOMETER



THE MODERN WAY TO MEASURE TEMPERATURE

A Thermometer designed to operate as an Electronic Test Meter. Will measure temperature of Air, Metals, Liquids, Machinery, etc., etc. Just plug-in the Probe, and read the temperature on the large open scale meter. Supplied in zippered vinyl case with transparent front and carrying loop, Probe, and internal $1\frac{1}{2}$ volt standard size battery. Model "Mini-On 1" measures from -40° C to $+70^{\circ}$ C, price £17.50 Model "Mini-On Hi" measures from $+100^{\circ}$ C to $+500^{\circ}$ C, price £20.00 (V.A.T. EXTRA)

Write for further details to

HARRIS ELECTRONICS (LONDON), 138 GRAY'S INN ROAD, LONDON. WC1X 8AX ('Phone 01-837 7937)

WW-017 FOR FURTHER DETAILS

Great Sound ...



THE S3 PRESSURE UNIT has been designed to meet the growing demand for considerably increased power handling capacity without the sacrifice of either efficiency or frequency response. It features a powerful ceramic magnet and a strong but light diaphragm and voice coil assembly with many new features. It is a robust, reliable unit of exceptional quality. The S3 is one of the units of the Vitavox Power Range.

Please send me further information on your product range
Name
Company
Address



VITAVOX

Westmoreland Road London NW9 9RJ Telephone: 01-204 4234

On balance the best



Flying Spot Colour Telecine

The all in one 16mm/35mm Telecine for 625/525 Standards. Instant Start – Fast Shuttle – Still Frame Automatic Facilities. Economy with Super High Band Broadcast Performance the obvious choice for the cost and quality conscious user.

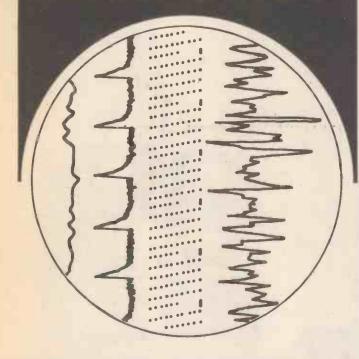




Watton Road, Ware, Hertfordshire, SG12 0AE, England. Telephone: Ware 3939, Cables: Rank Ware, Telex: 81415.

A trading unit within RPI Ltd.

SEND FOR THE FACTS ON FIBRE OPTIC RECORDING!



Medelec Limited, with a firmly established reputation earned in the exacting field of medical instrumentation, have developed a range of equipment combining the facilities of conventional oscilloscopes, strip chart and X-Y recorders, to provide unique capability.

Fibre Optic Recording increases the clarity and efficiency of data recording, gives low cost records and extends the field of application to new areas of industrial research and development.

To learn more about Fibre Optic Recording and Medelec equipment send today for a new publication "Medelec Fibre Optic Recording". This gives full information on development, comparisons, economics, case histories and general applications.

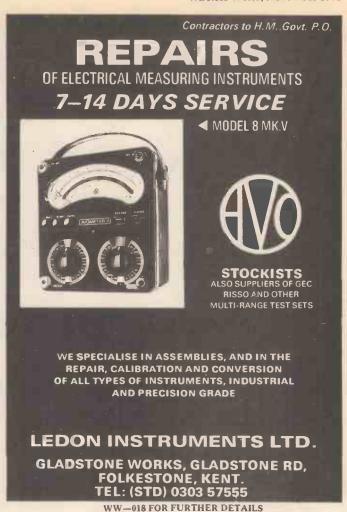
Medelec Limited, Woking, Surrey.
Tel: Woking (048 62) 70331 Telegrams: Medelec Woking






Leaders in Fibre Optic Recording

WW-004 FOR FURTHER DETAILS



DC-DC-CONVERTERS



WW-098 FOR FURTHER DETAILS

When you have to go from here to here



Go Dymar 1771.

The Dymar 1771 analyses complex waveforms and evaluates distortion and intermodulation products in the AF range.

Designed for the communications industry – where it enjoys international acceptance – the 1771 has achieved much wider recognition.

Mechanical engineers use it, for low frequency structural analysis. Obsessive purists, like audio engineers, swear by it. So do medical electronics specialists. And teachers.

No wonder when, in one package, they get a voltage range of 30µV fsd to 300V; a dynamic

range for relative measurement down to -74db; intermodulation better than 70db; and a frequency range of 20Hz to 50k Hz. Super-het techniques keep selectivity constant and independent of tuned frequency. Crystal filters in the IF amplifier provide the sharpest of selectivity.

Then, so simple it's a revelation, the 1771 has a large, easy-to-read meter. The perfect answer to endless complaints about Mickey Mouse scales that strain the eyes!


You'll want to know more. Use the Reader Reply Service or contact Dymar direct.

DYMAR
the name in radiotelephones

The Dymar range of instruments – designed for the mobile land, marine and air communications industry.

DYMAR ELECTRONICS LIMITED, Colonial Way, Radlett Road, Watford, Herts. WD2 4LA. Telephone Watford 37321. Telex: 923035. Cables: Dymar Watford.

A NEW STANDARD FOR SOUND REPRODUCTION HD250 High Definition Stereo Control Amplifier



Designed for disc and tuner input and two tape machines, with complete recording and reproducing facilities.

The HD250 amplifier establishes a new standard in amplifiers for sound reproduction in the home. Improvements have been made in respect of performance, engineering design and quality of construction. We believe that no other amplifier in the world can match the overall specification of the HD250. Look at extracts from the specification below.

Power output.

Rated:

50 watts average continuous power per channel, into any impedance from 4 to 8

ohms, both channels driven.

Maximum:

90 watts average power per channel into

5 ohms load.

Distortion.

Pre-amplifier:

Virtually zero. (Cannot be identified or measured as it is below inherent circuit

noise.)

Power amplifier. at rated output:

at 25w output:

Less than 0.02% (typically 0.01% at 1kHz).

Overload margin.

Disc input

40 dB min

Hum and noise output

Disc:

Line:

Size:

Weight:

-83dBV Measured flat with noise band-

width of 23kHz (ref. 5mV.)

-88dBV Measured with 'A' weighted

characteristic (ref. 5mV.)

—85dBV Measured flat (ref. 100mV.)

--88dBV 'A' weighted (ref. 100mV.)

17 inches \times 4 $\frac{3}{4}$ inches \times 11 inches deep overall.

21 lb.

Write or phone for leaflet which describes the design philosophy and conception of the HD250 together with a complete specification.

RADFORD AUDIO LIMITED, BRISTOL, BS3 2HZ Telephone: 0272 662301

WW-089 FOR FURTHER DETAILS



TRANSVERTORS

Valradio sinewave and square wave transvertors now incorporate SILICON transistors resulting in greater reliability and more stable performance at high ambient temperatures, including tropical climates.



A wide selection of types are available to drive practically any equipment within the power rating.

A random selection of types:

Please send for literature WW675

VALRADIO LIMITED BROWELLS LANE, FELTHAM, MIDDLESEX, TW13 7EN Tel: 01-890 4242/4837

WW - 076 FOR FURTHER DETAILS

A NEW DIMENSION IN SOLDERING



Iso-Tip Cordless Soldering Iron

Ideal for factory, field servicing, laboratory or home, the Iso-Tip Cordless offers a great advance in soldering. It is completely portable, heats in 5 seconds and recharges automatically in its own stand.

The Iso-Tip is powered by long-life nickel cadmium batteries giving tip performance up to 50 watts with a temperature of 370°C. Tips are available in five different sizes ranging from Micro to Heavy Duty to meet all soldering requirements.

Greenwood Electronics

Portman Rd, Reading RG3 INE, England. Telephone: Reading (0734) 595844. Telex: 848659.

WW - 079 FOR FURTHER DETAILS

Join the Digital Revolution

Teach yourself the latest techniques of digital electronics

Computers and calculators are only the beginning of the digital revolution in electronics. Telephones, wristwatches, TV, automobile instrumentation — these will be just some of the application areas in the next few years.

Are you prepared to cope with these developments?

This four volume course \rightarrow each volume measuring $11\frac{3}{4}'' \times 8\frac{1}{4}''$ and containing 48 pages — guides you step-by-step with hundreds of diagrams and questions through number systems, Boolean algebra, truth tables, de Morgan's theorem, flipflops, registers, counters and adders. All from first principles. The only initial ability assumed is simple arithmetic.

At the end of the course you will have broadened your horizons, career prospects and your fundamental understanding of the changing world around you.



£5.95 plus 50p

Also available – a more advanced course in 6

- 1. Computer Arithmetic
- 2. Boolean Logic
- 3. Arithmetic Circuits
- 4. Memories & Counters
- 5. Calculator Design
- 6. Computer Architecture

Offer. Order this together with Digital Computer Logic & Electronics for the bargain price of £9.25, plus 50p p&p.

Design of Digital Systems contains over twice as much information in each volume as the simpler course Digital Computer Logic and Electronics. All the information in the simpler course is covered as part of the first volumes of Design of Digital Systems which, as you can see from its contents also covers many more advanced topics.

Designer
Manager
Enthusiast
Scientist
Engineer
Student

These courses were written so that you could teach yourself the theory and application of digital logic. Learning by self-instruction has the advantages of being quicker and more thorough than classroom learning. You work at your own speed and must respond by answering questions on each new piece of information before proceeding to the next.

Guarantee - no risk to you

If you are not entirely satisfied with Digital Computer Logic and Electronics or Design of Digital Systems, you may return them to us and your money will be refunded in full, no questions asked.

Digital Computer
Logic and
Electronics

A Self-instructional Course

Book 1 Basic computer logic

Book 2 Logical circuit elements

Book 3 Designing circuits to carry out logical functions

Book 4 Flipflops and registers



£3.95

plus 50p packing and surface mail anywhere in the world.

Quantity discounts available on request.

Payment may be made in foreign currencies.

VAT zero rated

FREEPOST, St. Ives, Huntingdon, Cambs.
PE17 4BR

*Please send me set(s) of Digital Computer
Logic and Electronics at £4.45 each, p&p
included

*or . . . set(s) of Design of Digital Systems at
£6.45 each, p&p included

*or . . . combined set(s) at £9.75 each, p&p
included

To; Cambridge Learning Enterprises,

delete as applicable

No need to use a stamp — just print FREEPOST on the envelope.

WW11








MEASURE FREQUENCY ANY-WHERE WITH MULTIMETER SIZE INSTRUMENT POWERED BY FOUR PENCELLS

Latest technology miniature device uses four 0.3" LED digits to display frequency. 5 ranges with coupled decimal point give resolution of 0.1Hz to 1kHz in decade steps.

TAKES UP ALMOST NO BENCH SPACE.

NEW LOW PRICE. £67.50 inc p&p ex vat.

Mains PSU available which fits inside ready drilled case.



Also: FX-1 FREQUENCY MULTIPLIER (X 60,X 100)

*

MINIATURE BATTERY FREQUENCY METER FM-1

FOUR-DIGIT MEMORY
DISPLAY
FIVE RANGES
4 ppm CRYSTAL

SIZE 6½ x 3½ x 2¾ in
—including knob
and terminals

INSTRUMENTS LTD., 24 Copenhagen Street, LONDON N1 Tel: 01-278 6273

WW-107 FOR FURTHER DETAILS

itam

ITAM 805 (8TRACK) MASTER RECORDER



tronics using plugin PCB's throughout. Separate sync
and replay amps
give identica!
fevels. Switchable
VU's with slow
decay. Individual
oscillator for each
channel. Dolby A
switching facility.
Comprehensive
facilities include
sync on all channels, servo controlled capstan,
modular electronics, variable speed
loptional), relaysolenoid operation.
Compact presentation for easy portability.

Fully modular elec-

£1790 + VAT Full console optional extra.

Compatible 8-output Mixer available

£1260 + VAT

O|T|A|R|I

OTARI DP-4050 CASSETTE COPIER



Ideal for one copy or ten thousand. Eight times copy speed, foolproof operation for non-skilled personnel, modular construction, servo-controlled direct capstan drive.

Immediate delivery

THESE ITEM'S ARE INDUSTRIAL PRODUCTS AND SUBJECT TO 8% VAT

Industrial Tape Applications

5 Pratt Street, London NW1 0AE Telephone: 01-485 6162. Telex: 21879

WW-101 FOR FURTHER DETAILS

SPECIALISTS IN COIL AND TRANSFORMER WINDING:

Torroidal: c core: high speed high turn bobbin winding: chokes and wave winding any quantity, any rating.

Send for new catalogue.





27 STATION ROAD BRIMINGTON CHESTERFIELD

DERBYSHIRE, ENGLAND TEL: 0246 70297/8/9

TELEX 54284

FANTASTIC OFFER-DIGITAL CLOCK KIT SAVE £££s

Fast building

Easy to follow instructions

No knowledge of electronics required

The most comprehensive kit and instructions you have ever seen

NOW ONLY £12.50

+ £1.50 VAT & p&p

OR READY BUILT & FULLY TESTED £18 + £1.90 VAT p&p



COMET CLOCK DATA

Size 61/4 × 3 × 21/2 Mains Operation 50/60HZ 12/24 hour mode

KIT COMPRISES or separately at:-	£
1 MOS Clock Chip 12-24 hr option MM5314N	2.95
4 0.63" LED Displays NSN61L	6.60
1 Segment Driver Chip	0.50
1 Pack Resistors, Caps., Transistors, switch	1.60
1 Double Sided Glass Fibre P.C. Board	0.95
1 Double Wound Mains Transformer	1.50
1 Circuit/ Assembly Manual	0.50
1 Futuristically styled Case (state colour), Red, Black,	
White, Mauve, Green, Blue.	4.40
*NB All Prices INCLUDE VAT & p&p	

Pulse Electronics Ltd



C.W.O. to:

Dept. WW3, 202 Shefford Road, Clifton, Beds. Tel. Hitchin 0462 814477



VEW LOW CO TUNER DI

Ferranti now make high quality tuner diodes for domestic radio and TV applications. Low cost production quantities are available for immediate delivery

ZC100 comes in the proven E-line pack that gives you reliability with economy. Selections on parameter tolerances and matched sets available

Also in the series - Tuner diodes ZC700, 800 and 900 with different Q and tuning ranges to suit all needs.

Phone 061-624 0515 for prices, data and stock details or write to

Ferranti Limited, Discrete Components Marketing, Electronic Components Division, Gem Mill, Chadderton, Oldham, Lancs., OL9 8NP

MW VHF

Distributors

Semicomps Ltd., Wembley. 01-903 3161. Telex: 935243 Keighley. 05352 65191. Telex: 517343; Kelso, 2366 & 2369. Telex: 72692

Edmundson Electronic Components Ltd., Birmingham. 021-359 2410; London. 01-237 0404

Swift-Hardman Ltd., Rochdale. 0706 47411. Telex: 63237

Mercia Electronics, Coventry 0203 24091. Telex: 311243

SDS Components Ltd., Portsmouth. 0705 65311. Telex: 86114

McKeever Ltd., Dublin 764869 & 760589. Telex: Dublin 5608 semiconductors

WW-074 FOR FURTHER DETAILS

The Subutu is the most ad	avanced scient	tic and st	tatistical c	alculator in	1 its price	range
10 ADDRESSABLE MEMORIES	Alex.	THE	POV	VER	HOL	JSE
TO 50 FUNCTIONS	A CONTRACTOR OF THE PARTY OF TH	Racia	c Eunctions	Advan	mand Francisco	

50 FUNCTIONS

60 KEYBOARD COMMANDS

THE SC6010 WILL SOLVE YOUR PROBLEMS AT A PRICE THAT ISN'T A PROBLEM

£62 + VAT £4.96 Total £66.96

Size: 17cm x 9cm x 3cm

Basic Functions
There are so many we can list only some of them: 50 functions and 66 keyboard commands. Includes: 10 digits plus scientific notation. Algebraic logic with two parenthesis levels, Sin, Cos, Tan (plus inverse, In, Log 10%, e*, pi, y*, √x, x², 1/x. x←y, and x←m exchange, sign change, nl. low battery indicator, automatic battery saving circuit (display blanking), satorial and many other features.

Accessories include: NICd rechargeable batteries charging time 4-5 hours. A/C adaptor/charger, leatherette carry case, instructions, one year parts and labour warranty. U K. service station

ALSO AVAILABLE SC60. As SC6010 but 2 fully addressa-ble memories, 1 sum to memory, 1 index bremory.

Price £50 + £4.00 VAT

Advanced Functions
Combinatorial functions and binomial co-efficients, combinations, permutations, normal probability functions Pr(z).
Gama function i'(n), statistical functions: arithmetic mean, standard deviation r, variance r', sq. rt. of sum of squares 11x11. Memory: 10 operator accessible memories with protected group memory which includes: Sum memory sum of squares memory, index memory, plus much more:

Whatever your problem, engineering or statistical, the SC6010 is your answer.

Г			SC601				
E	Name						

Address

Kramer & Co., 9 October Place, Holders Hill Road, London NW4 1EJ. Phone 01-203 2473. Reg. No.



PROFESSIONAL LABORATORY

Silicone Damped Pick-Up Arm for Stereo or Quadraphonic Transcription

PLS4/D



Jewelled Unipivot Pivot friction below 0.005 gm

Bias compensation Effective mass 4.50 gm

Tracking force 0-3 gm Stylus/pivot 224 mm

Optimum performance with ultra high or low compliance cartridges weighing 3-10 gm

Reduced record wear Leaflet on request

r.r.p. £39 + VAT (Export Agencies available certain countries)

MAYWARE LTD

15 Heather Walk, Edgware, Middlesex HA8 9TS, England

WW-012 FOR FURTHER DETAILS

FREQUENCY COUNTERS

HIGH PERFORMANCE REASONABLY PRICED ELECTRONIC INSTRUMENTS



CRYSTAL OVEN
TWO TONE BLUE CASE

£370 **520** MHz

Sensitivity 10mV. Stability 5 parts 10 10

301M 32MHz 5 Digit £75 501 32MHz 8 Digit £175 801A/M 300MHz 8 Digit £285 801B/M 250MHz 8 Digit £260 401 32MHz 6 Digit £118
701A 80MHz 8 Digit £195
901M 520MHz 8 Digit £370
Memory versions available if not
suffixed M £25 extra

Start/Stop versions plus £12 | Suffixed M 5

Type 101 1MHz 100KHz 10KHz Crystal Standard £80

Type 103 Off/Air Standard £78

SUPPLIERS TO: Ministry of Defence, G.P.O., B.B.C. Government Dept., Crystal Manufacturers and Electronic Laboratories world-wide.



R.C.S. ELECTRONICS

NATIONAL WORKS, BATH ROAD HOUNSLOW, MIDDX. TW4 7EE Telephone: 01-572 0933/4

WW-014 FOR FURTHER DETAILS

LOW-COST INSTRUMENTS



VALUE!

£82 + £1.50 p.p. + VAT

745 COUNTER TIMER

Measures frequency, period, time and totalises 32 MHz frequency range (DC coupled) 5-digit .3" LED display 6 Gate times/Time units, 10µs to 1 S in decades

Sensitive, protected FET input



744 COUNTER TIMER

£74 + £1.50 p.&p. + VAT

Measures frequency, period and time 30MHz frequency range (DC coupled) 5-digit, long-life incandescent display Sensitive, protected FET input



643 FUNCTION GENERATOR

£86 + £1.50 p.&p. + VAT

Accurate, digital frequency setting .01Hz-1MHz
Wide range external control of frequency Triangle, Squarewave and Low Distortion Sinewave outputs
50Ω + simultaneous outputs
DC offset

Delivery is normally ex-stock—telephone for confirmation
Prices correct at time of going to press, subject to change without notice

OMB ELECTRONICS

Riverside, Eynsford, Kent DA4 0AE Tel. Farningham (0322) 863567

WW-040 FOR FURTHER DETAILS

brene!PROFESSIONAL TAPE TRANSPORTS

and multi-channel electronics for studio and industrial use



Tapewidths up to 25mm

Type 19

25mm model

* Speeds: 3mm/s minimum up to 152cm/s max

2 and 4 speed models

Finance available

- * Reel Capacity up to 29cm
- * Remote Control Facility
- * Tape Tension Control
- * Automatic Interlock against misuse
- * Special models to customer requirements

BRENELL ENGINEERING CO LTD


231-5 Liverpool Road, London N1 1LY, Tel: 01-607-8271

transformers

mains, audio, microphone, ferrite core and other wound components

A wide range of transformers manufactured in production quantities to customer's individual requirements

Prompt Prototype Service available TRANSFORMER WITH UNIVERSAL END FRAMES AND TURRET LUG CONNECTIONS



MICROPHONE TRANSFORMER IN MUMETAL CAN



TRANSFORMER WITH TWO HOLE CLAMP AND SOLDER TAG CONNECTIONS

Drake Transformers Limited

Telephone: Billericay 51155 Kennel Lane, Billericay, Essex.

WW-048 FOR FURTHER DETAILS





AEL GATWICK HOUSE, HORLEY, SURREY, ENGLAND Tel: Horley (02934) 5353 · Telex: 87116 (Aerocon Horley) · Cables: Aerocon Telex Horley

WW-064 FOR FURTHER DETAILS



How much does Transit Damage cost you?

In damaged goods. In doubled delivery charges. It need not cost you a penny. Because it needn't happen. PROTECTOMUFFS are tough, padded, weather-proof, dustproof. They are tailored to fit your product. Slipped on in seconds by unskilled staff, they provide all the packing required. And because



they are re-useable again and again and again, packing costs become a non-recurring item. Be like Hoover, Ferranti, Rediffusion—use Protectomuffs and show your customers you care.

PROTECTOMUFFS

TRADE MARK

To JOHN EDGINGTON & CO. LTD.

47 Old Woolwich Road, Greenwich, London SE10 9PU (01-858 7014-6)

Send me details of Protectomuffs

Name

Address

.....w.w.u11

Trip Amplifiers



SET-POINT CONTROL OF VOLTAGE, CURRENT & TEMPERATURE

When input signals derived from voltage, current or temperature sources, fall outside pre-determined limits, relay changeover contacts (rated at 30V d.c. 5A) operate within this unit to control peripheral equipment.

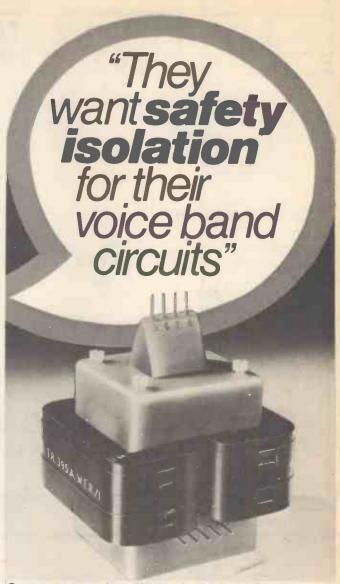
Single or twin trip levels are available set by lockable 3 digit dials or alternatively by multi-turn screwdriver operated controls. Units are ready for panel mounting or can be supplied to fit a standard I.S.E.P. rack. Both versions incorporate a regulated power supply. A compatible range of Alarm Annunciators and Digital Panel Meters is available.



INDUSTRIAL CONTROL DIVISION

FARNELL INSTRUMENTS LIMITED
WETHERBY · WEST YORKSHIRE LS22 4DH · TEL: 0937 3541 or 01-802 5359

WW-099 FOR FURTHER DETAILS



One more request item. We met it with a neat little transformer. Now, in two versions, it joins the list of useful Whiteley products, and everyone involved in communications system design will be interested in the protection they provide. Inserted in voice band circuits, they effectively isolate equipment from the hazards of adjacent high voltage power circuits on the 'line' side. High isolation level between line and equipment windings gives protection against voltage surges, lightning strikes and fault conditions. One version is designed for 17Hz signalling circuits, the other with several voltage ratios also suits a 50Hz ringing circuit. All are Post Office and C.E.G.B. approved, and the second version is also approved with extra protection diodes added. Requests for data sheets welcome. Or if you want to request a product spec of your own - we're always interested!

Surprising how often you'll find

Whiteley make it.

Whiteley Electrical Radio Co. Ltd Mansfield, Notts NG18 5RW, England. Tel: 0623 24762.

WW-059 FOR FURTHER DETAILS

FAST RESPONSE STRIP CHART RECORDERS

Made in USSR



Type H3020 -1 Single pen


Specification

Chart speeds, selected by

push buttons 0.1-0.2-0.5-1-2.5-

-5-12.5-25mm/sec.

Type H3020-3 Three-pen



Recording:

Syphon pen directly attached to moving coil frame, curvilinear co-ordinates

Equipment:

Marker pen, Timerpen, Paper footage indicator, 10 rolls of paper, connectors,

etc.

Dimensions:

H320-1: 285x384x16.5mm H320-3: 475x384x16.5mm

> PRICE: H320-1 £80.00 H320-3 £130.00

Exclusive of VAT

Available for immediate delivery

Z & I AERO SERVICES LTD.

44A WESTBOURNE GROVE, LONDON W2 5SF

Tel. 01-727 5641

Telex: 261306

WW-070 FOR FURTHER DETAILS

ANADEX CF-700

1 GHz COUNTER FOR £475



Features include: -

- ★ 1 GHz count rate with 1Hz resolution
- ★ 30mv sensitivity with high overload capability
- * 8 digit 'SPERRY' display

Also: Model CF-7.10 giving 0.001Hz resolution up to 10k Hz

aspen

electronics limited

18a HIGH STREET, NORTHWOOD, MIDDX HA61BN TELEPHONE NORTHWOOD 27688

WW-042 FOR FURTHER DETAILS



**
The
new
Rank

WOW & FLUTTER Meter

4742

for high reliability

Versatile

Meets in every respect all current specifications for measurement of Wow, Flutter and Drift on Optical and Magnetic sound recording/reproduction equipment using film, tape or disc

High accuracy

with crystal controlled oscillator

Simple to use

accepts wide range of input signals with no manual tuning or adjustment

Two models available:

Type 1742 ¹A' BS-4847: 1972 DIN 45507 CCIR 409-2 Specifications Type 1742 'B' BS 1988: 1953 Rank Kalee

Specifications

For further information please address your enquiry to Mrs B. Nodwell

Rank Film Equipment, PO Box 70 Great West Road, Brentford Middlesex TW8 9HR

Tel: 01-568 9222 Telex 24408 Cables Rankaudio Brentford



RANK FILM

ROGERS

AUDIO TEST EQUIPMENT

A comprehensive, versatile range of test equipment primarily designed for the measurement of high quality audio equipment but with additional applications in the electronics industry in general. The equipment is of particular interest to the professional audio engineer, recording studios, broadcasting authorities and educational establishments.



DM344A Distortion Factor Meter. Designed to make accurate and rapid measurements of total harmonic distortion generated within high quality audio amplifiers, recording and transmission equipment. Selling Price: c/w Bench Case £225.00 + VAT.

\$324 Low Distortion Oscillator. Generates a pure sine wave and has been designed as a general purpose low distortion signal source. The primary application, used in conjunction with the DM344A, is the measurement of total harmonic distortion. Selling Price: c/w Bench Case £94.00 + VAT.

AM324 AF Millivoltmeter. Designed for voltage measurements in the audio and low RF ranges and principally for measuring low level signals in high impedance circuits. Selling Price: c/w Bench Case £92.00 + VAT.

PS1A. Regulated Mains Power Supply. Selling Price: £22.50 + VAT.



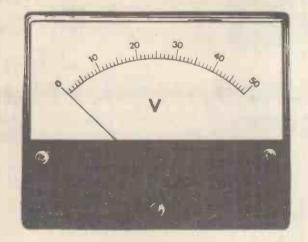
Model 'A' Noise Generator. A portable battery operated unit designed for carrying out listening tests on loudspeakers. 'Pink' or 'White' noise can be selected and output can be continuous or burst. Output is continuously variable. Selling Price: £47.50 + VAT.

Full Colour Literature describing the complete range may be had on request

ROGERS DEVELOPMENTS (Electronics) LIMITED 4/14 Barmeston Road, London SE6 3BN, England Telephone: 01-697 8511 (3 lines)

WW-039 FOR FURTHER DETAILS

METER PROBLEMS?



137 Standard Ranges in a variety of sizes and stylings available for 10-14 days delivery. Other Ranges and special scales can be made to order.

Full Information from:

HARRIS ELECTRONICS (London)

138 GRAYS INN ROAD, W.C.1 Phone: 01/837/7937

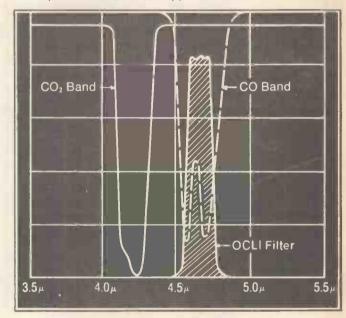
WW-016 FOR FURTHER DETAILS

1 to 50 microns

...that's OCLI's I.R. Filter capability.

OCLI manufacture a wide variety of Infrared Filters which fully cover the 1 to 50 micron spectral region. Strict quality control and inspection ensure that all OCLI I.R. Filters possess superior performance coupled with the highest degree of environmental stability and physical durability. The range available includes SQUARE BAND, WIDE BAND, and LONG & SHORT WAVELENGTH

Typical performance characteristics of an OCLI I.R. Square Band Filter used to isolate the CO band in a pollution detection application are shown below.



Other fields benefiting from OCLI Infrared Filters | Coatings include:

- GAS ANALYSERS/DETECTION SYSTEMS
- PASSIVE THERMAL IMAGING SYSTEMS
- FIRE DETECTION
- OPTICAL PROXIMITY FUSES
- INFRARED SPECTROSCOPY
- INFRARED PHOTOGRAPHY
- SPACE RECONNAISANCE



PASS Filters.

OCLI Optical Coatings Ltd., Hillend Industrial Estate, Dunfermline, Fife, Scotland KY11 5JE. Tel. Inverkeithing 3631 (038-34 3631).


OC-52B

SPANNING EUROPE

WW-057 FOR FURTHER DETAILS

OLSON

MINICASES



Standard minicases are made from 20g. mild steel sheets zinc-coated and finished in silver grey hammertone stove enamel. Front panels made from 18g. steel, finished in light grey high gloss enamel!

Tuna	Ove Width	erall Dime	ension Depth	Case no vents	Case with vents	Chrome
Туре	vviatn	neight	рерии	110 Verits	Willi Verits	
21	6½"	41/2"	41/2"	_	3.92	0.90
22	81/2"	51/2"	51/2"	_	4.40	0.90
23.	101/2"	61/2"	$6\frac{1}{2}''$		5.25	0.95
24	12½"	$7\frac{1}{2}''$	7 ½"		5.74	0.95
25A	61/2"	41/2"	41/2"	3.80	4.28	0.90
25B	61/2"	41/2"	61/4	4.00	4.48	0.90
26A	83"	5 3 "	61/	5.37	5.85	0.95
26B	83"	53"	81/1	5.62	6.10	0.95
27A	121/4	7½".	5½"	5.75	6.35	0.95
27B	121/	71/2"	8"	6.35	6.95	0.95
28A	14"	101/2"	$6\frac{1}{2}''$	6.95	7.55	_
28B	14"	101/2"	81/	7.55	8.15	_
29A	10"	4"	6"	4.85	5.33	0.95
29B	10"	4"	8"	5.15	5.63	0.95
30A	12"	5"	6"	5.25	5.85	0.95
30B	1,2"	5"	8"	5.56	6.16	0.95
31A	14"	6"	6"	5.75	6.35	0.95
31B	14"	6"	8"	6.05	6.65	0.95
61	15½"	7 ½ "	91"	-	8.75	_
62	17½"	81/2"	91/2	_	10.15	_
63	16½"	91/2"	91/	_	10.15	_
64	15½"	$7\frac{1}{2}''$	$12\frac{1}{2}''$	_	10.15	_
65	17½"	$8\frac{1}{2}''$	121/2"	_	11.60	-
66	16½"	91/2"	$12\frac{1}{2}''$	-	11.60	_

Types 21, 22, 23 and 24 are finished in olive green hammertone with front panels in light straw gloss enamel. Fitted with ventilated rear panels only. No louvres in the base

PORTABLE POWER DISTRIBUTION



COMPLETE WITH 6FT CABLE AND 13AMP PLUG

4 SOCKETS 13A.	€8.86
6 SOCKETS 13A.	£10.45
4 SOCKETS 13A/SW	€10.06
6 SOCKETS 13A/SW.	£11.11

Please add for postage and packing and VAT @ 8%. Trade Counter is open for personal callers from 9 a.m. to 5.00 p.m. Monday-Friday

OLSON ELECTRONICS LTD., 5-7 LONG ST., LONDON, E.2.

WW-063 FOR FURTHER DETAILS

Switching problems? Rely on Zettler.

Producing 30 basic types of relay and 15,000 variants with regard to contact stacks, terminals, energizing current and contact material, Zettler is among the largest manufacturers of electro-mechanical components.

Our product range comprises Low profile (flatform) Timing Miniature Low contact capacity · Hermetically sealed · Stepping · Mains switching · Latching Contact stacks · Solenoids



Flatform Relay AZ 531

for universal application with control circuits, i.e. for black and white operation. 2 independent changeover contacts.'Contact material: Fine silver, silver cadmium oxlde, fine silver with hard gold flashing. Printed circuit mounting land (27.5 × 22.5 × 11 mm). Coil voltages: 6 to 110 VDC. Contact rating: 110 VDC/125 VAC max. 1 A/2.5 A max., 30 W/100 VA.

We resolve your switching problems rapidly and expertly. Please contact us for further details.



Zettler UK Division

Brember Road, Harrow, Middx. HA2 8AS Tel. (01) 422 0061

A member of the worldwide ZETTLER electrical engineering group, est. 1877 Please look us up at the Electrical Engineering Exhibition, Manchester, 10-14 November, 1975. Stand No. D 13, Derby Hall, Belle Vue

WW-009 FOR FURTHER DETAILS



MODEL

USED THROUGHOUT THE WORLD. SANWA'S EXPERIENCE OF 30 YEARS ENSURES ACCURACY. RELIABILITY, VERSATILITY, UNSURPASSED TESTER PERFORMANCE

6 Months' Guarant	tee	Excellent	Repair Service
MODEL P28	£11.75	MODEL FROTRO	€26.40
MODEL JPSD	£12.80	MODEL AT45	£23.15
MODEL BX 505	£22.90	MODEL 38DCE	£29.12
MODEL YX360TR	£14.90	MODEL N101	£31.85
MODEL USDOX	£16.10	MODEL 460ED	£35.13
MODEL A303TRD	£19.15	MODEL EM800	£74.5D
MODEL K30 THD	£24.20	MODEL RIDOOCH	£75.27
	THESE PRICES DO NO	OT INCLUDE V.A.T.	

THESE PRICES DO NOT INCLUDE V.A.T.

Cases extra, available for most meters, but not sold separately
Please write for illustrated leaflet of these and other specialised Sanwa meters
SOLE IMPORTERS IN U.K. DUALIT

47-49 HIGH STREET, KINGSTON-UPON-THAMES, SURREY. KT1 1LP Tel: 01-546 4585

WW-044 FOR FURTHER DETAILS

ES AUDIO INSTRUMENTATION



Si 452£40.00 Distortion Measuring Unit. 15 Hz - 20 KHz - .01%

Illustrated the Si 451 Millivoltmeter - pk-pk or RMS calibration with variable control for relative measurements. 50 calibrated ranges £50.00

Si 453£50.00 Low distortion Oscillator. Sine - Square - RIAA PRICES plus VAT

J. E. SUGDEN & CO., LTD. Tel. Cleckheaton (09762) 2501 CARR STREET, CLECKHEATON, W. YORKS BD19 5LA

WW-007 FOR FURTHER DETAILS

Distributors of TOKO coils, tunerheads, filters for AM,FM etc.

INTERNATIONAL.

Ambit are the wireless specialists. We supply a comprehensive range of coils, filters, ICs, modules etc for AM/FM radio. We have systems for voltage tuned radio at ALL frequencies, available as components, kits, or ready built assemblies. A comprehensive folder of product information and prices is available for 40p., inc. PP. Alternatively, a complete shortform pricelist is available free of charge - to all requests accompanied by an SAE.

Tuners, tunerheads, IF modules Larsholt 7252 tunerset. 1uV for 26dB S/N. Scan, AFC, AGC, Scan, AFC, AGC, muting, dual MOSFET input 4 twin varicap tuned stages. A complete 88-108MHz receiver system for HiFi/Monitor uses. Built and tested ... £24.00 . Ambit ET8000: As described for the ETI international FM tuner. A kit, with TOKO tuner, 3089/1310 IF and decoder, ceramic IF filters, PSU with stabilizer, pilot tone filter.

Kit price (with EF5603) £28,00 EF5600 tunerhead .. .£10.00 .. £9.05 EF5603 tunerhead ... EC3302 tunerhead £5.00 Larsholt 8319 tunerhead £9.00 All the above are varicap tuned MT3302 FM tuner with AM gang capacitor and 3:1 drive (3 stage FM tuning) .. £5.00 993090 deluxe MPX decoder -40mV composite input, AF preamps, 19&38kHz filters. £7.60. Wireless system components.

Varicap tuning accessories: WS150: 150mm WW slider pot for direct scale readout. £3.00. 9932: 6 preset 40 turn pots for fixed station selection. £3.40. Edgewise meters for frequency, tuning, sig.strength. £2.50 ea. (Includes 12v bulb at 50mA). 78series voltage regs for tuning voltage 12, 15, 18v @ 1A £1.55. 1/2 A versions for 20, 24v £1.20. Varicap AM wireless systems: EC720:Ant, RF and Osc. tuned by MVAM varicap diode. IC signal processing system, ceramic IF filter. For ferrite rod or loop antenna. Kit £8.00 MVAM1 3x300pF varicap diode. £2.75, or MVAM2 2 diode version £1.05, (2% match).

All prices exclude VAT. PP is 20p per order. Minimum invoice £7.50, min. cwo £2.

37 High Street, Brentwood, Essex. CM14 4RH. tel: 227050 telex: 995194 (Ambit Brentwood).

PROFESSIONAL - FREQUENCY COUNTERS BY HOYMITZ

Up-to-the-minute design. All five of our range of frequency-period-ratio counters are directly gated. For best resolution - FAST

Stability. Electronic controlled crystal oven 3 parts 10st Bright. .63" character height display. (All Nine) CHOICE, Filament or LED with Polaroid Filter

All counters have suppressed leading zeros and auto decimal point positioning for easy positive readings. The memory is also standard.

Suffix F- Filament

Type DG110L Type DG100F Sensitivity 10mV Frequency 100 Mhz PRICE £199.00

Type DG32L Type DG32F (8 digit only) Sensitivity 10mV Frequency 32 Mhz PRICE £169.00

Type DG400L Type DG400F

PRICE £349.00 Sensitivity AMP 1.DC-150 Mhz. 10mV Sensitivity AMP 2.40 Mhz-400 Mhz. 10mV

Suffix L- LED

Type DG500L Type DG500F

PRICE £475.00

Sensitivity AMP 1.DC-150 Mhz. 10mV Sensitivity AMP 2.40 Mhz-500 Mhz.

SPECIALS TO ORDER

Telephone Today (43124 Mbro)

Hoymitz Electronics Ltd.

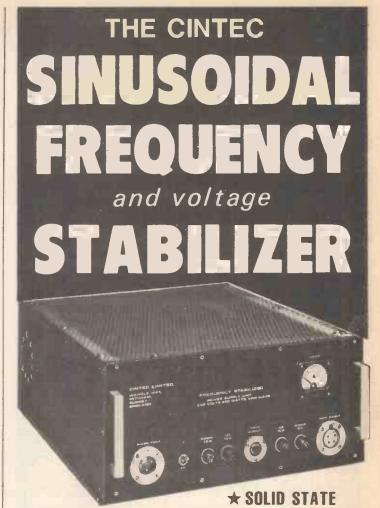
9 Albert Terrace Middlesbrough Cleveland, TS1 3PA

Type DG700L Type DG700F

Sensitivity AMP 1.DC-200 Mhz. 10mV, PRICE £569.00 Sensitivity AMP 2.40-700 Mhz. 10mV

Prices exclusive of VAT

WW-027 for further details



★500 WATTS ★SINGLE PHASE * SINUSOIDAL

The rapid growth in the use of Video Tape Recorders and other types of equipment which are extremely sensitive to electrical supply frequency variations, has increased the problems for recording engineers, particularly when operating mobile or in areas where no stable electricity supply is

The CINTEC Frequency and Voltage Stabilizer has been developed during the last two years to overcome this problem.

Just switch on and you have 230 volts 50Hz with a stability of better than 0.01% in frequency and 1% in voltage. Even if the electrical supply is fluctuating wildly between 200-255 volts and 40-60Hz the output remains rock steady from no load up to a full load of 500 watts. The harmonic distortion of the sinusoidal waveform is less than 2%.

Specification:

Input Output:

200–255 volts 40–60Hz Direct. 230 volts ± 1% 50Hz ± 0.01% No load to 500 watts. (60 Hz output on request)

Sinusoidal Waveform: Distortion: Continuous Duty: Efficiency:

60% at full load. 413(W) x 203(H) x 540mm(D) (16%" x 8" x 21%") Dimensions:

Weight: 33Kg (72lbs) Cabinet or 19" rack. Input-Cannon EP-3-14 Construction: Termination: Output-Cannon EP-4-13

An Inverter for 24v DC input, with similar output specification, available shortly.

Certificate of Calibration

The Stabilizer has been tested in accordance with National Standards by Bradley Services of London (Certification No. K5149/5832)

Full specification and performance figures available.

Wandle Way, Mitcham, Surrey, CR4 4NB England. Telephone: 01 - 640 - 2241

WIT - 110 FUR PURIMER DETAILS



the triangle and TTL compatible square wave we give away!



So you get four-in-one performance at the two-in-one price – or should we say five-in-one performance, since this instrument also has voltage-controlled frequency facilities. Other features include:

- * Dynamic frequency range 0.01Hz to 100kHz in seven decade ranges.
- * Output level continuously variable up to 10V pk-pk from 600Ω. TTL square wave at 5V fixed amplitude.
- * Low distortion visually pure waveforms.
- * Full stabilised power supply 200-250V or 100-125V, single tap change.

FEEDBACK INSTRUMENTS LTD

Home Sales, Crowborough, Sussex. Telephone: Crowborough (089 26) 3322



Feedback-the final test

WW-100 FOR FURTHER DETAILS

GROOVAC




Vacuum cleaning is the best way to remove dust, especially fine dust. Now with the Groovac, vacuum cleaning is available for extracting the particles from inside record grooves which are responsible for record and stylus wear — while your record is playing.

For full details please write to:-

RI AUDIO

Kernick Road, Penryn Cornwall TR10 9DQ, England Telephone: Penryn 72753

WW-036 FOR FURTHER DETAILS



telescopic tiltover tower in the field of radio communication Models from 25' to 120'



Look for the name

STRUMECH

Strumech Engineering Co Ltd Coppice Side, Brownhills, Walsall, Staffs.

WW-023 FOR FURTHER DETAILS

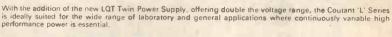
types available from stock variable power than ever before with . more




LB SERIES LB 200: 0 to 50V @ 0 to 2A LB 500: 0 to 30V @ 0 to 5A LB 1,000: 0 to 15V @ 0 to 10A



LA SERIES LA 100: 0 to 50V @ 0 to 1A LA 200: 0 to 30V @ 0 to 2A LA 400: 0 to 15V @ 0 to 4A





LQT SERIES LQT: 100 : 0 to ± 30v @ 0 to 1A x 2 COT: 100 : 0 to ± 30v @ 0 to 1A ;
or 0 to 30v @ 0 to 2A
or 0 to 60v @ 0 to 1A
LQT: 200 0 to ± 15v @ 0 to 2X x 2
or 0 to 15v @ 0 to 4A
or 0 to 30v @ 2A

Commerciale Chauvin Arnoux, 188 Rue Championnet, Paris 18, France Zentro-elektrik, 7530 Pforzheim, Postfach 2070, Sandweg 20, West

Air Parts International N.V., Ryswyk (A.H.), 149 Haagweg, P.O. Box 4094, Holland

Rapac Electronics Ltd., P.O. Box 18053, Tel Aviv, Israel Celdis Italiana S.P.A., Via Luigi Barzini 20, Milano 20125, Italy

LM SERIES LM 50: 0 to 30V @ 0 to 0.5A LM 100: 0 to 15V @ 0 to 1A LQ 50: 0 to 50V @ 0 to 0.5A LQ 100: 0 No 1 to 30v @ 0 to 1A LQ 200: 0 to 15V @ 0 to 2A



OVERSEAS REPRESENTATION

Dipl. Ing. Peter Marchetti, Elektron-ische Gerate, Wein 6, Sandwirtgasse 14, A 1061, Postfach 455, Austria Austria Ets. L. OeGreef S.P.R.L. Electronic, Chaussee d'Alsemberg 367, 1180 Bruxelles, Belgium Belgium Ouncan Instruments, 65 Millwick Orive, Weston, Ontario, Canada M9L 1Y4 Canada Nores & Co OY, Fabianinkatu 32, Helsinki 10, Finland Finland

France

Germany

Holland Israel

Norway

Skandinavisk Elektronik A/S. Ostre Aker vei 99, P.O. Bix 99—veitvedt, Oslo 5, Norway

South Africa Telkor Electronics, 29 Webber Street, Selby, P.O. Box 7784, Posbus Johannesburg, South Africa.

Sweden Gunnar Petterson, Box 117, 12321

Automation & Elektronik Industries-trasse, CH-B604 Voketswil. Schweiz, Switzerland Switzerland

Coutant Electronics Limited

Trafford Road, Reading RG1 8JR Tel 0734 55391 Telex 847519 Coutant take the initiative in new technology

WW-047 FOR FURTHER DETAILS

They use them here, they use them there, those engineers use them everywhere.



Being completely self contained, the Sullivan Multi-Purpose Potentiometer, Type 44228 is equally at home in a laboratory, on a production line or on-site.

This versatile unit is intended for the calibration and testing of thermocouples and associated indicators and recorders. It can measure or supply potentials up to 101 mV (to an accuracy of +0.1%!) An optional Voltage Ratio Box type 44763 extends measurements upto 500 V.

The Sullivan Multi-Purpose Potentiometer incorporates a solid state d.c. null detector which carries a centre zero logarithmic scale with sensitivity at 12 µV per division, for small deflections.

And to cap it all, this precision engineered unit is rugged enough to go anywhere and give accurate readings. Get in touch to-day for fully detailed literature.

H. W. Sullivan Limited, Dover, Kent. Tel: Dover (0304) 202620 Telex: 96283.



1 Thorn Measurement Control and Automation Division.

WW-032 FOR FURTHER DETAILS




SPECIALISTS

Telephone: 01-689-0441/5, Telex: 946149 WW—121 FOR FURTHER DETAILS

POWER AMPLIFIER

120 watts RMS into 4 ohms




For full details on our range of mixers, amplifiers and light control units, contact:

ICELECTRICS LTD

15 ALBERT ROAD, ALDERSHOT HANTS. TEL: 0252 28514

WW-034 FOR FURTHER DETAILS




IS CHILTON'S MIXER THE BEST FOR YOUR USE?


Magnetic tapes Itd make the 10/2 above as well as a 16/2 and a 12/4 with all the inherent flexibility and quality customarily found in big studio mixers. Most of our mixers are constructed to meet the varying demands of the customer, perhaps we can do one for you. Prices start at £365 for the basic 10/2 + VAI @ 8%.

MAGNETIC TAPES LTD.
Chilton Works, Garden Road, Richmond
Surrey TW9 4NS - 01-876 7957

DESIGN and MANUFACTURE of ELECTRO-MECHANICAL COM-PONENTS, including



JACK CONNECTORS





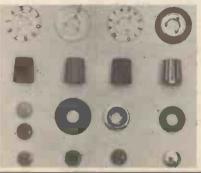




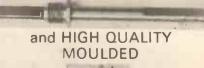




a range of INSTRUMENT KNOBS



Radio and tuner
DRIVE SPINDLES
PRECISION STAINLESS
STEEL




with various length and pulley combinations



BURNHAM ROAD, DARTFORD, KENT DA1 5BN

Telephone: DARTFORD 21333

What have Quad been up to recently?



Current Dumping that's what

Current Dumping is not East Anglia's answer to the black pudding but the name given to a totally new power amplifier circuit developed by QUAD.

A current dumping amplifier basically consists of a low power amplifier of very high quality, which controls the loud-speaker at all times and a high-powered heavy-duty-amplifier which provides most of the muscle.

The small amplifier is so arranged – it carries an error signal – that provided the heavy duty transistors (the dumpers) stay within the target area of the required output current, it will fill in the remainder accurately and completely.

The reproduced quality is solely depen-

dent on the baby amplifier, which because of its low power, can be made very good indeed.

The QUAD 405 is the first amplifier to incorporate current dumping.

There are no internal adjustments, so nothing to go out of alignment.

There are no crossover distortion problems and performance is unaffected by thermal tracking.

The QUAD 405 offers impeccable performance, reliably and predictably.

Details from your nearest QUAD retailer or write directly to Dept.WW Acoustical Manufacturing Co. Ltd., Huntingdon, Cambs., PE18 7DB.

QUAD

for the closest approach to the original sound

QUAD is a Registered Trade Mark ww—084 FOR FURTHER DETAILS

LITTLE WONDER... THE MINITEST IS PREFERRED

The SEI MINITEST has made a remarkable impact in the pocket-sized multi-range meter market, by making itself a firm favourite with discerning people in the industry.

First, the appearance. Diminutive, neat, wipeclean plastic cover with pressed steel case.

Controls are simple and easy to use. Second, the range. The Minitest measures a.c.

Peel Works, Barton Lane, Eccles, Manchester M30 0HL Telephone: 061-789 5081. Telex: 667711

and d.c. voltages d.c. current and resistance over 20 ranges to a sensitivity of 20,000 and 2,000 ohms per volt d.c. and a.c. respectively.

Third, High Voltage Probes. Will extend the range to 25kV or 30kV d.c. Ideal for T.V. sets and similar electronic equipment where source impedance is high. Little wonder the Minitest is preferred!



WW-111 FOR FURTHER DETAILS



Hard-to-find tubes and semiconductors are normally included in our quotations.
We try to give a complete answer.

AEL GATWICK HOUSE HORLEY SURREY RH6 9SU
Telex 87I16 Cables Aerocon Telex Horley Telephone Horley 5353

'WW-065 FOR FÜRTHER DETAILS





A member company of GEC Electrical Componi

BE FAIR TO YOUR MUSIC

Reproduction of sound and its acceptability is dependent on a combination of physical parameters not yet fully explored. We believe that only a compatible combination of specifications will enable a system to

reproduce music. We have taken care that the NAC 12 and NAP 160 pre and power amplifier will do so faithfully, while accepting the output of any pickup cartridge and driving any loudspeaker.



Naim Audio Ltd. 11 Salt Lane, Salisbury, Wilts. Tel: (0722) 3746

WW — 077 FOR FURTHER DETAILS

WW-046 FOR FURTHER DETAILS


(213) 968-4718

SUBJECT: Toroidal Cores - Data Sheets

USE: RF Coils, Chokes, Filters,

Transformers


FREQ: To 200 MC. SOURCE: Micrometals



WW-061 FOR FURTHER DETAILS

228 N. SUNSET, CITY OF INDUSTRY, CALIFORNIA 91744

Teonex are better known abroad... because we don't sell in the U.K.



Electronic valves (a really comprehensive range), semi-conductors (a wide variety), integrated circuits.

Teonex offers more than 4,000 devices.
They are competitively priced and they are superlative in performance, because the company imposes strict quality control. Teonex concentrates entirely on export and now operates in more than 70 countries, on Government or private contract. All popular types in the Teonex range are nearly always available for immediate delivery.
Write now for technical specifications and prices to Teonex Limited, 2a Westbourne Grove Mews, London W11.2RY, England.
Cables: Tosuply London W11. Telex: 262256



ELECTRONIC VALVES + SEMI CONDUCTORS

for Teonexport only

WW-104 FOR FURTHER DETAILS



The Best

ENCAPSULATED POWER SUPPLIES DC Input - NV Converter Series

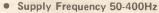
- Fully stabilized
- Input/output isolation
- Short circuit protection
- Fully shielded, low radiation
- Commutation spikes less than 20 mV P-P

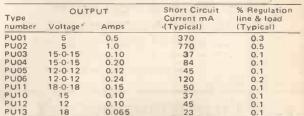
10				TY	PICAL
Cat. No.	Nominal DC Input Voltage	OU" Volts	TPUT Amps		ATION (Volts
N V 7300 N V 7308		2×15 180	0.25 0.05	.006 2.5	.006
N V7312 N V 7314	12	2x 5	1.00	.005	.024
NV7317 NV7319 NV7323	12 12 12	6 2x 6 2x12	1.00 1.00 0.50	.009 .009 .014	.021 .023 .011
NV7328 NV7336		2×15	0.50 0.5	.019	.011
N V 7342 N V 7344	24 24	2x 5	1.00 1.00	.004	.024
N V7349 N V7353 N V7357	24 24 24	2x 6 2x12 15	1.00 0.50 1.00	.008 .010 .024	.023 .012 .021
N V7358 *N V7366	24 24	2×15 24	0.50	.015 :07	.012
NV7368 NV7372	50	50	1.00	.002	.024
N V 7383 N V 7388 N V 7396	50 50 50	2x12 2x15 24	0.50 0.50 0.5	.007 .010 .07	.011 .012 .09
• NV7398	50	50	0.25	.3	.2

Based on ambient 20°C, 100sq. in heatsink 'modules facilitating polarity changes Additional designs are fully described in GT.21B.

AC Input - Minimod Series

- P.C. mounting interchangeable with most American types
- Linear stabilization
- Foldback current limiting
- Wide temperature range
- Modules available for U.K. (210-250v), European (200-240v) and American (106-121v) requirements





* Voltage tolerance 5v models ± 0.1v. All other models ± 0.2v.

Nickel-Cadmium Cell Charger Units

Constant current outputs permitting up to 10 cells to be charged in series. DC INPUT - NV7304 AC INPUT - PU07

ALL UNITS DESCRIBED ARE NORMALLY AVAILABLE FROM STOCK. SPECIAL DESIGN SERVICE. CUSTOM BUILT UNITS FOR APPLICATIONS REQUIRING DIFFERENT SPECIFICATIONS ARE PRODUCED AS PART OF OUR STANDARD SERVICE. TRY US FIRST.





Gardners Transformers Limited Christchurch · Dorset BH23 3PN Telephone: 0201-5-2284 Telex 41276 Gardners XCH

Approved manufacturers of electronic transformers modular power supplies, inverters and converters to Defence Standard 05-21

WW-102 FOR FURTHER DETAILS

ELECTRONICS INTERNATIONAL

ELECTRONIC COMPONENTS DISTRIBUTOR FOR INDUSTRY AND HOBBYIST

MONTHLY SPECI	ALS - Fre	e Data i	ncluded on	Calculato	r and Clock	Chip.		
CT 5001 40 Pi	n 12 Dig 4	Funct.	Chain up F	x Dec Cal.		£	1.49	3/3.95
	as 5001 or						1.49	3/3.95
	n 12 Digit	4 Funct	ion w/Mem	OFY			2.25	3/5.95
	lock Chip			C: C- 3			3.45	3/8.95
ICL 8038 Fund	t. Gen. Vol lator, Sine,	Source	Tri Outou	Sinc. Sq	I ri Output		1.95	
	Bit Ram Mo		111 Outpu	1 1 7 111,			1.25	3/2.95
1103 1024	Bit Ram N	los					2.25	3/5.95
	Bit Static	Ram					3.50	
555 Time	ers £0.40	556	Dual € 0.	70				
TTL 7400 SE	RIES							
		140	€ 0.11	7485	€ 0.85	74155	3 6	0.59
		141	0.60	7486	0.24	74156		0.59
		142	0.55	7488	2.50	74157		0.70
		143	0.75	7489	1.50	74158		0.70
		144	0.75	7490	0.73	74160		0.85 0.85
, 100		145 146	0.70	7491	0.71	74162		0.85
		147	0.75	7493	0.39	74164		0.25
		148	0.69	7494	0.42	74168		1.25
		150	0.11	7495	0.51	74166		1.15
		151	0.12	7496	0.55	74170		1.65
7411 (0.16 74	153	0.12	74100	1.25	74175	5	0.85
7413 (0.26 74	154	0.12	74107	0.25	74180)	0.85
		160	0.11	74121	0 25	74181		2.95
		170	0.25	74122	0.35	74182		0.85
		172	0.21	74123	0.49	74192		0.90
		173	0.26	74145	0.85	74193		0.90
		174	0.26	74150	0.75	74194		0.95
		175 176	0.37	74151 74153	0.57	74198		0. 80 1.70
1.01		183	0.26	74154	1 15	74199		1.70
		400	0.05	114134		11415	,	, ,0
HIGH SPEED								
		4H20	€ 0.16	74H52	£0.16	74H7		0.26
		4H21	0.16	74H53	0.16	74H7		0.28
		4H22	0.16	74H55	0.16	74H7	6	0.28
		4H30 4H40	0.16	74H60 74H61	0.16			
		4H50	0.16	74H62	0.16			
	0.10	11130	0.10	17-1102	0.10			
CMOS 4000 S	SERIES							
4000A £	0.21 41	014	£110	14028	£ 0 95	4073	£	0.29
		015	1.10	4030	0 50	4075		0.29
		016	0.55	4042	0.95	4078		0.29
	-14-0	019	1.10	4049	0.48	4081		0 29
		020	1 15	4050	0.48	4082		0.29
		021	1.10 0.21	4066 4068	0.75	4528		0.85
		324	0.85	4068	0.29	4585		1.25
		025	0.21	4071	0.29			
		327	0.75	4072	0.29			
DTL								
	0.10 93		€ 0.10	944	£ 0 10	962		0.10
932	0 10 93	37	0.10	946	0.10	963		0.10
LINEARS								
LM300 TO99	€ 0.45	1340U	T092	£ 1.25	1739		A DIF	£0.65
301 V DIP	0.25	380	A OIP	.80	741		V DIF	
302 TO99	0 45	546	V DIP	0.51	747		A DIF	0.44
304 TO100	0.50	550	ADIP	0.55	748		V DIF	0.25
305 TO99	0.60	555	V DIP	0.45	5556 (14		V DIP	
307 V OIP	0.38	556	BDIP	0.75	5558 (14		V DIP	
TO99 308 A DIP	0.45	560	BDIP	2.55	ULN 211	1	A DIP	
308 A DIP	0.65	567	B DIP	2,55 2.55	LM3900 75450		A DIP	
309K TO3	1.45	565	A DIP	1.45	75450		V DIP	
311 V DIP	0.90	566	V DIP	1.50	75452		V DIP	
320K TO 3 NE		567	V DIP	1.60	75453		V DIP	
5.2,12,1	5 1.25	709	A DIP	0.22	75454		VDIP	
324 A DIP	1.07	710	A DIP	0.25				
340K TO3	2.10	711	A OIP	0.30				
. 12V 1 A	IMP	723	A DIP	0.38				

V = Mini Dip A = 14L*Oip B = 14L Dip

Data sheets supplied on request. Add. 20 ea. excepted as noted.

MEMORIES w/DATA 1101 256 Bit Ram Mos 1103 1024 Bit Ram Mos 7489 (8225) 64 Bit Ram TMS 2223 Programmable ROM 5260 1024 Bit Ram Low Pow LEDS MV 5020 Jumbo Red or Clear MAN I Red 7 Seg. 270"	2.50	MIN ORDER £ 2.5	CALCULATORS & CLOCKS 5001 Cal Chip 5002 Cal Chip 5005 Cal Chip 5311 Clock Chip 5312 Clock Chip 5313 Clock Chip 5313 Clock Chip 5316 Clock Chip 0ata only for any of above	£ 1.95 1.95 2.95 2.95 2.95 2.95 2.95 3.95 0.50
			Refundable Against Purchase	
MAN 5 Green 7 Seg270 MAN 6 .6 Solid Seg.		TRANSISTO	DRS £ 0.37 2N 4124 TO	02 6 10

9 Digit Array Fairchild 37 with clear magnifying lens 10% Discount on € 10 orders over

2N 3227 ALL ITEMS NEW BRANDED SUBJECT TO MANUFACTURER'S GUARANTEE. 15% Discount on £ 25 orders over

2.95 2N 2369

TERMS:

PRICES AS LISTED ARE IN BRITISH POUNDS & PENCE. SEND BANK CHEQUE OR PERSONAL
CHEQUE WITH ORDER. ENCLOSE RECEIPT IF
INTER. POSTAL MONEY ORDER IS USED.
MASTERCHARGE, BANKAMERICARD ACCEPTED. CABLE DEMAFLINTL

TO18


TO5 TO18

DEMA Electronics International

P.O. Box 407A

San Ramon, CA 94583 U.S.A

0.10 2N 4401 T092 0.10 0.38 2N 5225 T092 0.10 0.32 2N 5226 T092 0.10



SHADED 4 POLE AC MOTORS

Slow drive speed

Smooth running and freedom from 50 Hz vibration

Low magnetic leakage field.

No electrical interference

Speed torque characteristics adaptable to individual requirements. Full load power up to 4 watts.

Particularly suitable for tape recorders, record players, instrumentation.

Also DC Motors up to 10 watts output

A. D. Bayliss & Son Ltd.

PFERA WORKS REDMARLEY **GLOUCESTER GL19 3JU**

Tel. Bromesberrow 364 & 273 STD 053-181-364 & 273

WW-117 FOR FURTHER DETAILS



Servodata Limited

Advanced Technology in Servo Control Components



DC Torque Motors and Tachometers

- High performance, brush and brushless versions and complementary tachometers.
- 840 Standard Models ranging from 15 oz-in to 120
- Military, Industrial or Space Qualified models are already used by most European Nations.

Servodata

Is able to offer a technical design service utilising these devices in control systems as well as supplying amplifiers, solid state synchro/resolver to digital convertors, readouts and other servo control transducers.


Servodata Limited

Highclere, Newbury Berkshire RG15 9PU
Telephone: Highclere (STD 0635) 253579 Telex: 847054



WW-005 FOR FURTHER DETAILS

BARR & STROUD MODULAR FILTERING



*UK List ex VAT

Cut-off frequency variable from 0-1Hz to 100kHz

EF3-03 High Pass

Cut-off frequency variable from 0.1Hz to 100kHz

EF3-02 Low Pass

Cut-off frequency variable from 0-01Hz to 10kHz

EF3-01 High Pass



WW-106 FOR FURTHER DETAILS

Now FOUR Modulesand more to come!

The introduction of our EF3 Electronic Filter System was a breakthrough in electronic filtering, a System with options and interchangeability.

Now we introduce two additional modules to extend the scope and versatility of the EF3. To appreciate fully the technical and economic merits of the EF3 System you ought to have our detailed literature which we will be pleased to send. Continuing development of the EF3 System means that we will be announcing yet more modules in the near future.

Send now for full details to

BARR AND TROUD

Glasgow and London

Barr & Stroud Limited, 1 Pall Mall East, London SW1Y 5AU. Tel: 01-930 1541 Telex: 261877



SHEET METAL PUNCHES FOR QUICK CLEAN HOLES



- Easiest and quickest way of punching holes in sheet metal (up to 1.625mm).
- Simple operation 100% British
- Burr-free holes no jagged edges
- 57 Metric and Linear sizes

Used all over the world by: Government services — Atomic, Military, Naval, Air, G.P.O. and Ministry of Works; Radio, Motor and Industrial manufacturers, Plumbing and Sheet Metal Trades, Garages, etc.

Wholesale & Export enquiries to:

"Q·MAX" (ELECTRONICS) LTD
44 PENTON STREET LONDON N1 9QA Tel: 01:278 2500

WW-031 FOR FURTHER DETAILS

21st EXHIBITION



COMPONENTS
MEASUREMENTS
CONTROL
REGULATION
INSTRUMENTS
SYSTEMS



BRUSSELS - HEYSEL HALL 8

25th to 29th november 1975 from 10 a.m. to 6 p.m.

Semiconductor Data 7 ESSENTIAL FOR ALL TESTING, INSPECTION AND MAINTENANCE.

THE SEMICON
INTERNATIONAL TRANSISTOR INDEX
1975/6 (6th Edition) NOW AVAILABLE

Easy reference alpha-numeric listings of about 24,000 transistors of international origin, European, Japanese, USA etc.. Maximum ratings and basic characteristics. 400+ pages of invaluable data.

EXTENSIVE SUBSTITUTION GUIDE CV & BS NUMBERED DEVICES TERMINATION OUTLINE DRAWINGS

ALTERNATIVE
MANUFACTURERS
AND AGENTS ADDRESSES

ORDER NOW, £10.60 includes postage in the UK (Elsewhere £11.90 by surface mail)

FROM SEMICON INDEXES LTD

2(W) DENMARK ST. WOKINGHAM, Berks. RG11 2BB Tel: Wokingham (STD 0734) 786161

This is Vol.1 of the Semicon Index Series.

Vol.2 (Diodes & SCRs) and Vol.3 (ICs) available soon. Same price

ORDER NOW AND AVOID DISAPPOINTMENT

WW — 088 FOR FURTHER INFORMATION



WW-025 FOR FURTHER DETAILS





soft

magnetic shields magnetic alloys and cores



We manufacture a wide range of Mumetal shielding cans and boxes and fabricate shields for CRT's, transformers etc., to customers' own designs. These are made to the highest standards and have optimum properties (as sole UK/European manufacturers of Mumetal we have years of experience). For large quantities we recommend the 'Telform' process which provides maximum uniformity, extra close tolerance and maximum performance. For R&D and prototype work — try 'Telshield', do-it yourself, wraparound foil. Supplied in handy packs costing around £5.00 — it's simple and quick to use.

	-	Marie	-				
ALLOYS Typical	Initial	Maximum		Remanence, Brem,		Hysteresis	
magnetic properties	(dc µ _b)	ermeability	ferric induction (Tesla)	from saturation (Testa)		Loss at Bsat J/m³/cycle)	
Mumetal	55 000	240 000	0.77	0.37	1.0	3.2	350
Mumetal Plus	69 000	300 000	0.77	0.37	0.8	1.3	350
Supermumetal	127 000	350 000	0.77	0.4	0.55	0.9	350
Orthomumetal			0.8	0.7	2.4	7.5	350
Salmumetal	65 000	240 000	1:5	0.7	2.0	12	550
Radiometal 50	",6 000	30 000	1,6	1.0	8.0	40	525
Super Radiometal	19:000	100 000	1.6	11.4	3.2	20	525
Radiometal 36	3 000	20 000	1.2	0.5	16,0	76	27,5
Hyrho Radiômetal	3 500	60 000	1.4	1.0	B.0°	45	525
Hyrem Radiometal		70 000	1.5	8,35	8.04	50	525
HCR Alloy		100 000	1.54	1.5	10	65	525
Permendur	1 000	7 000	2,35	1.5	135	1 270	975
Supermendur		70 000	2.35	2.05	19.0	170	975
Permandur 24	250	2 000	2.35	1,65	950		925
Vication			1.5	1.0	20 000	12 x 104	



We manufacture a wide range of strip wound, high permeability cores in the Mumetal, Radiometal, Permendur and HCR groups of alloys. These cover a wide range of applications including: current, pulse, telecommunication, earth leakage transformers, relays, magnetic amplifiers, synchros, high speed generators, and transducers. All Telcon products are made to the highest standards and undergo stringent testing before despatch.



TELCON

Telcon Metals Ltd. Manor Royal, Crawley, Sussex, Crawley: 28800

WW-112 FOR FURTHER DETAILS

It's New It's Versatile It's from Telequipment

Yes indeed!, yet another addition to Telequipment's range.

This time it's a series of low cost, **true dual beam** oscilloscopes. Setting new standards for high performance, versatility and value, the 63 series will appeal to the most budget, conscious of organisations.

Designed to meet the ever increasing demand for low cost 15 MHz oscilloscopes with plug-ins, the 63 series offers the choice of 5 different vertical amplifiers which include a TV monitor, a differential amplifier and 15 MHz general purpose plug-ins

with or without signal delay.


Two main frames are available - the D63

with a conventional c.r.t., or the DM 63 fitted with a variable persistence storage tube, both accepting any combination of two from the five vertical plug-ins available. These plug-ins cover a wide range of requirements in single, dual and four channel operation, in addition to X-Y applications requiring low phase-shift

characteristics.
UK provisional prices (excluding VAT)
£342—£733 depending on choice of main
frame and plug-ins.

Write now for details and find out the full scope of Telequipment's 63 series. You won't be disappointed.





Tektronix U.K. Ltd., Beaverton House, P.O. Box 69, Harpenden, Herts. Telephone: Harpenden 63141

Telex: 25559

Sales and Service throughout the world

TQ15A 1/75

wireless world

Electronics, Television, Radio, Audio

NOVEMBER 1975 Vol 81 No 1479

Contents

- 498 Wireless World Teletext decoder by Philip Darrington
- 505 The consultants by John Dwyer
- 508 H.F. predictions
- 509 November meetings
- 510 News of the month
 IEE to leave CEI
 Buy British audio campaign
 Push-button phones available
- 512 Letters to the editor
 Vanishing component shops
 Sorting out signs
- 515 Audio Fair preview
- 519 Circuit ideas
 One-shot timer
 Variable voltage-ratio converter
 Thermal overload cut-out
- 521 International radio and television exhibition
- 525 Television tuner design 2 by D. C. Read
- 529 Crossover networks and phase response by S. K. Pramanik
- 533 Optical sensor ignition system by H. Maidment
- 537 Literature received
- 538 Research notes. Sixty years ago
- 539 More from the Berlin show
- 540 World of amateur radio
- 541 Transmitter power amplifier design 3 by W. P. O'Reilly
- 545 New products
- a98 APPOINTMENTS VACANT
- all6 INDEX TO ADVERTISERS

Price 35p (Back numbers 50p, from Room 11, Dorset House, Stamford Street, London SE1 9LU.) Editorial & Advertising offices: Dorset House, Stamford Street, London SE1 9LU.


Telephones: Editorial 01-261 8620; Advertising 01-261 8339.

Telegrams/Telex, Wiworld Bisnespres 25137 London. Cables, "Ethaworld, London SE1." Subscription rates: 1 year, £6 UK and overseas (\$15.60 USA and Canada); 3 years, £15.30 UK and overseas (\$39.80 USA and Canada). Student rates: 1 year, £3 UK and overseas (\$7.80 USA and Canada); 3 years, £7.70 UK and overseas (\$20.00 USA and Canada).

Distribution: 40 Bowling Green Lane, London EC1R ONE. Telephone 01-837 3636.

Subscriptions: Oakfield House, Perrymount Rd, Haywards Heath, Sussex RH16 3DH. Telephone 0444 53281.

Subscribers are requested to notify a change of address four weeks in advance and to return envelope bearing previous address. © I.P.C. Business Press Ltd, 1975



This month's front cover shows a colour TV receiver displaying a Teletext page, processed by the Wireless World Teletext decoder seen on top of the set (see page 498). (Receiver lent by Thorn Television Rentals)

IN OUR NEXT ISSUE

Microprocessors for computer control. What they are and how they work, with a table of types on the market


New audio amplifier design uses "current dumping" output transistors and feedforward distortion correction

Interference from pocket calculators can cause trouble. Measurements of electromagnetic radiation from three named calculators

SIXTY-FIFTH YEAR OF PUBLICATION



When flashover is the danger. Use EEV spark gaps.



Photograph courtesy of C.E.G.B.

You name it. EEV spark gaps can stop it from happening.

Our range covers any voltage from 400-40,000V and handles powers up to 15 kilo joules. Types are available in glass or ceramic envelopes.

EEV spark gaps are very rugged and will work in any environment, unaffected by dust, damp or atmospheric changes. They are also compact, consistently dependable and long-lasting.

We make 2-electrode and 3-electrode types, and the whole range covers many applications including:

Flash-over protection. Crowbar protection circuits. Protection from transient phenomena. Protection circuitry for s/c drives for

thermionic tubes.

Capacitor discharge circuits. Firing circuits. Relaxation oscillator circuits for gas ignition equipment. Quench circuits. TIG welding equipment.

For data and any help you need, write or 'phone EEV at the address below.

Right, GXQ400, a crowbar protection device and GXU40, for protection circuits in ground/air communications equipment.




EEVand M-OV know how.

THE M-O VALVE CO LTD. Hammersmith. London. England W6 7PE. Tel: 01-603 3431. Telex: 234356. Grams: Thermionic London. ENGLISH ELECTRIC VALVE CO LTD. Chelmsford. Essex: England CM1 2OU. Tel: 0245 61777. Telex: 99103. Grams: Enelectico Chelmsford.



Ulars



INTERNATIONAL

DANAVOX (GT. BRITAIN) LTD. "BROADLANDS" BAGSHOT ROAD, SUNNINGHILL, ASCOT, BERKS. TEL: 0990 23732/6: TELEX: 84584

of research on components and accessories for dictating machines, tele-communications, hearing aids and electroacoustic equipment etc."









STETOMIKE BOOM MICROPHONE HEADSET




STANDARD & SUB-MINOR EARPHONES



PLASTIC EARHANGERS







2,5 mm and 3,5 mm JACK PLUGS & SOCKETS




DANASOUND HEADSET



DANASONIC INDUCTION AUDIO LOOP RECEIVER



SUBMINIATURE SWITCHES



For the ultimate high quality, high power professional loud-speaker drive units

12" STD

BASS

STUDIO BASS

Resonant Frequency Usable Frequency Response up to 6Khz

up to 5Khz

up to 3Khz

Power Handling

75 watts nominal

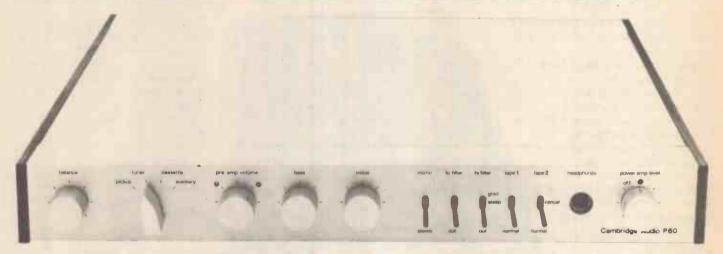
(Input Voltage)2

WATTS

Nominal Impedance

Pier House Laundry, Strand on the Green, Chiswick, London W4, Great Britain, Tel: 01-995 3654.

A WORLD FIRST FROM CAMBRIDGE AUDIO



THE NEW P60 INTEGRATED STEREO AMPLIFIER

Low profile design only 2" high. Recording with or without tone correction.

*Peak level indicator for tape recording. Suitable for continual high power operation.

Dual independent tape operation.
*Light Emitting Diodes for level monitoring in main and pre-amplifiers.

Toroidal mains transformer.

Facilities for three tape recorders.

*Separate main and pre-amp gain controls.

Fully protected output stages.

RIAA phono correction unaffected by cartridge inductance.

Ultra low distortion circuits.

*New tape monitoring, A-B and A-B-C facilities.

International state-of-the-art circuitry from Cambridge Audio in Britain.

*To the best of our knowledge these features have never been included in a comparable amplifier hitherto.



for people who listen to music

Cambridge Audio Limited The River Mill, St. Ives, Huntingdon PE17 4EP Telephone: St. Ives 62901 Please and me de plot me day are Stere and Andrine

N

Programmable calculator **NEW! Sinclair Scientific Property**

Three or four years ago, personal scientific calculators revolutionised the work of scientists, engineers and mathematicians.

With a wide variety of preprogrammed functions-logs, trig, \sqrt{x} , $\frac{1}{x}$, x^2 and many more complex functions-they took a lot of the drudgery out of calculations.

They were expensive.

But they were infinitely faster and normally more accurate than slide rules or tables

Programmable calculatorsunlimited power

Personal scientific calculators had limitations: the number of functions was determined by the number of keys that could be crammed onto a keyboard; and every extra function meant extra cost.

Programmability overcomes both limitations-and makes a calculator vastly more powerful. With a programmable calculator, the number of functions which can be performed

It becomes a true miniature computer.

is unlimited.

Sinclair Scientific Programmable: fastest, cheapest, most convenient The two or three personal scientific programmable calculators on the market so far have cost hundreds of pounds.

The Sinclair Scientific Programmable is a technological breakthrough.

1.2345-6

As a straightforward scientific calculator, it's remarkable. It gives access to the full range of scientific and mathematical functions. It uses true scientific notation. And it's the fastest personal scientific machine on the market-all functions are to all intents and purposes instantaneous.

It has an exceptionally convenient 19-key keyboard.

It's completely self-containedeven program-entry takes place



Functions and features of the **Scientific Programmable**

Keyboard-entry programmability Programs up to 24 steps entered simply by keying in a sequence equivalent to calculation. No program takes longer than 30 seconds to enter. Scientific notation

Full scientific notation, with floating-point entry option. Post-fixed operators (reverse Polish) for convenience in handling complex calculations. Exponent range: 10-99, to 10+99

Log and trig functions

Sin, cos, arctan (radians); log10, antilog10; other functions immediately derivable **Mathematical functions**

 \sqrt{x} , $\frac{1}{x}$, x^2 , sign change. Three-function memory Store, recall, exchange. Program store can be used to give up to three extra memories. Large green display Mains/battery option Program library Over 400 standard programs. Orie-year, no-quibble guarantee

156 mm × 77 mm × 33 mm. Weight: 200 g.

Sinclair Scientific Programmable - a personal computer for under £30

The Sinclair Scientific Programmable is startingly good value.

It represents a tremendous design achievement: all the functions of the calculator are packed onto a single chip-an outstanding example of large-scale integration.

Other calculators use up to five or more chips-expensive to produce, and expensive to assemble.

The unique single Sinclair chip means that the Scientific Programmable-the fastest personal scientific calculator in the worldcan be sold for £29.95 including VAT.

10-day no-ol

There's a lot more to this remarkable machine-far more than one advertisement can describe.

You need to see it and handle it ... to program it yourself in a few seconds to save you hours...to check its performance against tables and graphs...to see the full range of standard programs.

It's not everybody's calculatorand as yet, it's not in the shops.

Stan

So we're offering you a 10-day trial. Use the order form below and send us a cheque or your Access, Barclaycard, or American Express number. We'll send you a calculator direct. Or if you prefer, phone your credit card number to Ann Dent on St Ives (0480) 64646.

Use it for 10 days-and if you don't feel it's £29.95 well spent, send it

dramatic breakthrough!

rammable. For under £30!

Programmability-what it is... what it offers

Any calculation consists of a series of operations performed on constant or variable numbers.

With a non-programmable calculator, every step demands at least one key-stroke.

With a programmable calculator, constants and operations can be stored in the right sequence in the calculator, ready to operate on the variables as they are entered. (The calculator becomes a miniature computer.)

The task of the operator is reduced to entering the appropriate variables at the appropriate points.

Programs may be taken from the program library or devised by the operator, Either way, they are entered simply by keying in a sequence equivalent to the calculation.

This means

1. unlimited power-any function can be entered as a program;

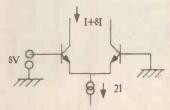
2. enormous time-saving-for repetitive or iterative calculations only the variables need be entered; 3. consistent accuracy - eliminates risk of operator error during program execution:

4. flexibility. The Sinclair Scientific Programmable offers the choice of mains or battery operation-and once programmed can even be given to an operator who does not understand the program.

How the Scientific Programmable saves you time

This is most evident in repetitive calculations and in iterative procedures like the Newton-Raphson method of successive approxi-

Typical examples of repetitive calculations An electronics engineer needs to plot the theoretical output waveform of a long tailed pair with current source tail for a sine wave input of peak value V pk.



The change of output current is described by the formula:

$$\frac{\$i}{1} = \frac{(10^{\frac{\$V}{60}} - 1)}{(10^{\frac{\$V}{60}} + 1)}$$
 where $\$V$ is in mV

By storing a 24-step program, from the program library, he can rapidly construct a plot of the output waveform by entering V pk in mV plus a series of linear steps corresponding to the time axis of the graph.

With no further instructions, the machine calculates the sinusoidal input waveform, applies it to the transfer function given, and displays the normalised change in output

If the calculation had to be performed step by step each time, graphing any substantial number of values could take hours. With the Scientific Programmable, each plot is instantaneous

2. An accountant raising a loan may have a number of quotations giving different repayment terms and interest rates. He can enter a standard program from the program library to calculate annual repayments for any number of combinations in a matter of minutes.

Typical example of iterative process

Solve the equation $\tan x = 1 + x$

By storing as a program the formula for solution by successive approximation, the solution can be obtained with high accuracy in a matter of seconds

Over 400 standard programs

The procedures above are derived from some of over 400 standard programs in the Sinclair program library. Other programs include:

and centigrade to fahrenheit conversion Degrees minutes and seconds conversion to radians Finance Compound interest Loan repayment Cashflow Electrical and electronic engineering Field variation from aerials Reactance frequency

Transistor noise minimisation Determination of values for ladder attenuators **Statistics** Sample mean

Chi2 test Geometry Solution of a triangle Surface area of a cone

Mathematics

Fahrenheit to centigrade Equation solving Hyperbolic functions Evaluation of polynomials Roots of quadratic equations (real and imaginary parts) Decimal to binary and binary to decimal conversion Resolution of forces via parallelogram law Beam deflection analysis Critical loading of struts Moments of inertia of square section torroids Thermodynamics
Heat conduction shape factor of a cylinder Fluid mechanics Flow rate in a venturi Materials Determination of crystal spacing from X-ray diffraction data

tion of

back. We'll refund your money without question.

There's nothing to lose, and so much calculating time to save. Post the coupon today.



Sinclair Radionics Ltd, London Road, Stives, Huntingdon, Cambs., PE174HJ. Tel: St Ives (0480) 64646.

VAT Registration No. 213 8170 88. Registration No. 699483





To: Sinclair Radionics Ltd, St Ives, Huntingdon, Cambs., PE17:4HJ.

Please send me(qty) Sinclair Scientific Programmable calculators, at the introductory price of £29.95 each (to include calculator, carrying case, battery, mains adaptor, full instructions, program library, VAT, postage and packing-no more to pay).

lunderstand that if I return the calculator and accessories within 10 days from receipt you will refund my money in full.

* I enclose cheque no.....for


* Please debit £..... to my

*Access/Barclaycard/American Express account number

* Please complete as applicable

Name (please print)

Address




M95ED: A Significant Technological Innovation



Shure now introduces a superb, moderately priced pick-up cartridge with a performance second only to the renowned V-15 Type III. The technologically advanced electromagnetic structure with a newly designed pole-piece virtually eliminates hysteresis loss. The frequency response from 20 to 20,000 Hz remains essentially flat. Operating at extremely light tracking forces of between ¾ and 1½ grams, the exceptional trackability of the M95ED enables it to trace the very high recorded velocities encountered on many modern recordings with the result that in addition to providing faithful reproduction of the recorded sound, stylus and record wear are reduced to minimum proportions. The M95ED: A notable addition to the Shure range with a performance never before available at such a competitive price.

Shure Electronics Limited Eccleston Road, Maidstone ME15 6AU Telephone: Maidstone (0622) 59881





It's easy to understand

...why B&Winvested more than two years' design and development work in producing this addition to their range of monitor loudspeakers. Easy that is, when you hear, and see, the result—the B&WDM6.

but it's difficult to explain

. . . how a robust three-unit dynamic system can reproduce sound with transient accuracy usually achieved only by the best electrostatic designs.

So, if you want to hear and see this new loudspeaker, contact your B & W Authorised Dealer. If you would like to receive literature explaining the principles and complexities of the DM6, drop a line to us.



BSW Loudspeakers

B & W Loudspeakers Ltd (Room 6) Meadow Road Worthing West Sussex BN13 10A

Tel. (0903) 205611

From Canada's largest manufacturer of video monitors, Bell & Howell present the extensive Electrohome range.

Questions to ask before buying a video monitor

It's an impressive number of models but what about the performance?

The performance/price ratio is equally impressive – perhaps the best in the CCTV business. More than 80% of the screen has a resolution capability greater than 1,000 lines and on the large monitors the minimum brightness in the white area is 130ft lamberts (under accepted test conditions). Other features include high video input impedance and external sync input.

I need a large screen. For what application has Electrohome's 23 in monitor been designed?

The long-term reliability of the EVM23 and EVM23AG make either ideal for surveillance systems in banks, factories and department stores. They are equally at home in the message centres of the world's airports, in schools and broadcast studios. Both models have a durable outer casing and the EVM23AG has a special tube face to reduce reflections important where lights or windows may reflect on to the screen. Lockable front panels make them ideal for unattended

What about mounting? I need the utmost flexibility.

There is no problem. Electrohome have wall and ceiling mount assemblies that allow a monitor to be swivelled or tilted about its centre of gravity. For mobile work like presentations and exhibitions there is an adjustable stand to support the EVM23 at four different heights - 63in, 55½in, 54in, and 46½in. If your requirement is for rack mounting versions, all sizes below 23in are available in rack mount options.

How do I decide the screen size to suit my application and do Electrohome have a complete range?

Screen size depends largely on viewing distance and available space. If the minimum viewing distance is 10ft then you should use a large monitor - 17in or above. At closer distances or where space is limited a 9in or 11in screen may be more suitable. If you intend TV to teach or persuade, avoid the mistake of sacrificing visual impact for the sake of economy. Electrohome's range is one of the most comprehensive available with seven different sizes from 9in to 25in (two in

What facilities do Electrohome's small screen monitors offer?

To complement this outstanding specification we have not forgotten the importance of switchable A-B inputs, switchable underscan, DC restoration and good geometry. Also the wide input sensitivity range and the input ground (which can be 'floated') will look after less favourable operating conditions. Input power requirement is also tolerant within 95-130V/185-265V, 50/60Hz.

When should I use a colour monitor?

We'll ask a question which will help you decide. Everything you show on TV will be shown with a purpose. Will colour help to achieve that purpose? If so, use colour - and choose an Electrohome colour monitor because, simply, you cannot make a better choice. (This is only part of the answer to a complex question which we would enjoy discussing with you in proper

What about audio? You have convinced me that the video signal is first-class, but I need to hear

Electrohome haven't overlooked audio, like some manufacturers. For large-screen monitors, both colour and monochrome, they produce an add-on audio pod with a combined 3W RMS amplifier plus speaker unit. It has tone and volume controls and can handle all common audio inputs.



Bell & Howell A-V Ltd., Freepost, Wembley, Middlesex HAO 1BR (no stamp required).



More questions? Write to us for the address of your nearest Bell & Howell Video Centre. You'll get the answers in the most convincing way possible - by seeing and hearing how Electrohome's monitors perform.

Specifications: the Electrohome monitor range from Bell & Howell

Models	Screen size	Specification	Individual features
EVM-910 (freestanding) EVM-910R (rack mounted) EVM-910R2 (double rack mounted)	9in (21.7cm) 38in² (245cm²)	© Input sensitivity 0.35V – 2V	
EVM-1110 (free standing) EVM-1110R (rack mounted)	11in (26.3cm) 61in² (393.5cm²)	of display area at 5ft	2 video inputs or 1 video blanked input plus sync.
EVM-1410 (free standing) EVM-1410R (rack mounted)	14in (32.2cm) 82in² (529cm²)	lamberts; more than 860 lines at 30ft lamberts brightness; capability 55ft lamberts in white area of test pattern	
EVM-1710 (free standing) EVM-1710R (rack mounted)	17in (41.3cm) 149in² (961cm²)	(23in monitor 15oft lamberts). EHT regulation, switchable scan size, DC restoration and 15Mhz bandwidth	
EVM-23	23in (57.5cm) 282in² (1819.3cm²)	∓3dB.	Lockable control cover
EVM-23AG	23in (57.5cm) 282in² (1819.4cm²)		Special tube face to reduce reflections. Lockable control cover
ECV-19P (colour)	19in (48.26cm) 185in² (1193.25cm²)	Input sensitivity 0.5V – 2V pp composite or separate sync. signal (sync. negative). D.C. restoration: keyed	
ECV-25P (colour)	25in (62.5cm) 315cm² (2032cm²)	clamp back porch maintains black level shift to less than 2% of peak luminance from 10% to 90% APL. Colour temperature: 6500°K. Continuously adjustable to 9300°K.	Lockable control cover
Accessories			
ECM-2	Ceiling mount		
EWM-1	Wall mount		
EVSA-2	Speaker/amplifier pod. 3W RMS amplifier available for large monochrome and colour monitors.		
EPC-1	Pulse-Cross kit. Allows VTR users to optimise tracking and tape tension (EV	M-23 only).	



BELL & HOWELL


all the 'scope you need... with Dynamco's new 7500

Designed to meet the increasing demand for low cost 40MHz oscilloscopes, Dynamco's new 7500 offers outstanding value when compared with instruments of similar specification.

Some of its many features are :-* 40 MHz band width at 10mV/div sensitivity * Dual trace * Mixed sweep * Calibrated sweep delay * Gated trigger * 3% accuracy * Small size lightweight and the option to operate from external DC supplies or clip-on battery pack.

Provisional price £470.00*

With todays demand for first class equipment at sensible prices Dynamco's 7500 fits the bill.



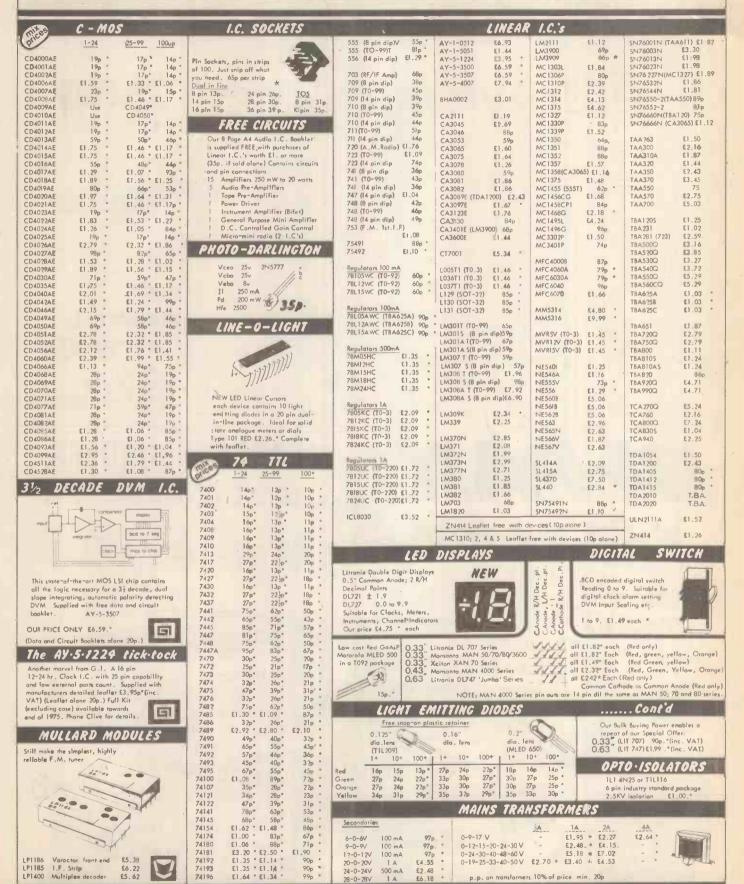
AST DYNAMCO

For full details please write or telephone

Cross Lances Road, Hounslow, Middlesex TW3 2AD Tel: 01-572 5411/20

GUROMASONIC electronics

Dept. 5, 56, Fortis Green Road Muswell Hill, London, N10 3HN. telephone: 01-883 3705



£6.22 £5.62

LP1186 LP1185

Items followed by a* Inc. VAT at 8% all others include 25%

74192

74193 74196

Overseas Customers deduct 2/27 from * tems. 1/5 from athe

90p

Orders for over £6, post free. Except transformer

Data Sheet and photocopy service available 10p. per page

nsformers 10% of price min

158															
TRANS	ISTO	IRS		Type F	rice ()	Туре	Price (9	Type P	nce (9	Type Pr	ice (7	Type P	nce (2	DIODES	S
Type Price	19.	Type Price	19	BD115	0.65	BF273	0.16	C106F	0.43	ZTX310	0.10	2N3790	4.15		rice
AC107	0.35	BC119	0.29	BD123 BD124	0.98	BF336 BF337	0.35	C111E CRS1/40		ZXT313 ZTX500	0.12	2N3794 2N3819	0.20	AA113	0.
AC117	0.24	BC125	0.22	BD130Y	1.42	BF458	0,60	CRS3/40	0.95	ZTX502	0.17	2N3820	0.49	AA129	0.
AC126 AC127	0.25	BC126 BC132	0.20	BD131 BD132		BF459 BF596	0.63	D40N1 E1222	0.45	ZTX504 ZTX602	0.42	2N3823 2N3866	1.45	AA143	0
AC128	0.25	BC134	0.20	BD185		BF597	0.15	E5024	0.20	2N525	0.86	2N3B77	0.25	AAZ13 AAZ17	0.
AC141	0.26	BC135	0.19	BD136 BD137		BFR39	0.24	ME6001		2N696	0.23	2N3904 2N3905	0.16	BA100	0.
AC141K AC142K	0.27	BC136 BC137	0.20	BD137	0.50	BFR41 BFR61	0.30	ME8001	0.17	2N697 2N706	0.15	2N3905	0.15	BA102 BA110U	0.
AC153K	0.28	BC138	0.20	BD139	0.55	BFR79	0.24	MJE340	0.68	2N706A	0.15	2N4032	0.43	BA115	0
AC154 AC176	0.20	BC142 BC143	0.30	BD140 BD144	0.62	BFT43 BFW10	0.55	MJE341 MJE370	0.72		0.35	2N4036 2N4046	0.52	BA141 BA145	0
AC178	0,27	BC147B	0.13	BD145		BFW11	0.55	MJE520	0.85	2N914	0.19	2N4058	0.17	BA148	0
AC179	0.27	BC148	0.12	BD163	0.67	BFW16	A 1.70	MJE521	0.95	2N916	0.20	2N4123	0.13	BA154	0
AC187 AC187K	0.25	BC149 BC149B	0.14	BD183 BD234	0.56	BFW30 BFW59	1.38	MJE3000		2N918 2N930	0.42	2N4124 2N4126	0.15	BA155 BA156	0.
AC188	0.25	BC152	0.25	BD519	0.76	BFW60	0.20	MJE3055		2N1304	0.21	2N4236	1.90	BA157	0
AC188K	0.26	BC153	0.20	BD520 BDX18		BFW90 BFX16	0.28	MM721	0.70	2N1305 2N1306	0.21	2N4248 2N4284	0.12	BAX13	0.
AC 193K AC194K	0.30	BC154 BC157	0.15	BDX32		BFX29	0.30	MPF102	0.40	2N 1307	0.22	2N4284 2N4286	0.19	BAX16 BAY72	0
ACY28	0.25	BC158	0.13	BDY16A	0.38	BFX30	0.35	MPSA55	0.50	2N1308	0.26	2N4288	0.13	BB105B	0
ACY39	0.68	BC159 BC161	0.15	BDY18 BDY20		BFX84 BFX85	0.25	MPS6566		2N1309 2N1613	0.36	2N4289 2N4290	0.20	BB1108	0
AD140 AD 142	0.50	BC167B	0.15	BF115	0.20		0.26	MPSU05	0.66	2N1711	0.45	2N4290	0.18	BR100 BY100	0
AD143 /	0.51	BC168B	0.13	BF117	0.45	BFX87	0.28	MPSU55	1.26	2N1890	0.45	2N4292	0.20	BY103	0
AD149	0.48	BC169C BC170	0.13	BF120 BF121	0.55	BFX88 BFY18	0.24	MPSU56 OC26	1.26	2N1893 2N2102	0.48	2N4871 2N4902	1.30	BY 126	0
AD161 AD162	0.48	BC171A	0.15	BF123	0.28	BFY40	0.40	OC28	0.65	2N2217	0.36	2N5042	1.05	BY127 BY133	0
AF114	0.25	BC172	0.14	BF125	0.25	BFY41	0.43	OC35	0.59	2N2218	0.60	2N5060	0.32	BY140	1.
AF115 AF116	0.25	BC173 BC176	0.20	BF127 BF158		BFY50 BFY51	0.25	OC36	0.64	2N2219 2N2221A	0.50	2N5061 2N5064	0.35	BY 164 BY 176	0.
AF117	0.20	BC177	0.20	BF159	0.27	BFY52	0.23	OC44	0.35	2N2222A	0.50	2N5087	0.32	BY 179	0
AF118	0.50	BC178	0.22	BF160		BFY57	0.32	OC45	0.32	2N2369A		2N5294 2N5296	0.35	BY206	0
AF121 AF124	0.32	BC178B BC179	0.22	BF162		BFY64 BFY72	0.42	OC70	0.32	2N2401 2N2484	0.60	2N5298	0.58	BYX10 OA47	0
AF125	0.25	BC179B	0.21	BF163	0,45	BFY90	0.70	OC72	0.32	2N2570	0.18	2N5322	0.85	0A81	0
AF126	0.25	BC182L BC183	0.11	BF167 BF173	0.25	BLY15A BPX25	1.90	0C73	0.51	2N2646 2N2712	0.53	2N5449 2N5457	0.30	OA90	0
AF127 AF139	0.25	BC 183K	0.12	BF4 77		BPX29	1.70	00075	0.25	2N2904	0.12	2N5458	0.35	OA91 OA95	0
AF147	0.35	BC183L	0.11	BF178		BPX52	1.90	OCB1D	0.57	2N2904A		2N5494	0.85	OA200	0
AF149 AF178	0.45	BC184L BC186	0.13	BF179 BF180	0.33	BRC44	43 0.68 0.47	OC140	0.76	2N2905 2N2905A	0.26	2N5496 2N6027	0.65	OA202	0
AF179	0.60	BC187	0.27	BF181	0.33	BRY56	0.40	OC170	0.25	2N2926G		2N6178	0.71	0A210 IN914	0
AF180	0.55	BC208 BC212L	0.12	BF182 BF183		BR101	0.47	OC171	0.30	2N2926Y		2N6180	0.92	IN916	0.
AF181 AF186	0.50	BC213L	0.12	BF184		BSW64 BSX19	0.38	OCP71 ON 188	2.19	2N29260 2N3019	0.12	2SC643A 2SC1172		IN4001 IN4002	0
AF239	0.40	BC214L	0.15	BF185	0.26	BSX20	0.19	ON236A	0.65	2N3053	0.21		2.80	IN4002	0.
AF279	0.84	BC238 BC261A		BF194 BF195	0.15	BSX76 BSX82	0.15	ORP12	0.55	2N3054 2N3055	0.55	3N140 40250	0.60	IN4004	0.
AL100 AL102	1.10	BC262A		BF196		B\$Y19	0.52	R2008B R2010B	2.05	2N3U55	0.60	40250	0.67	IN4005 IN4006	0.
AL103	1.10	BC263B	0.25	BF197	0.17	BSY41	0.22	TAG3/40		2N3134	0.60	40361	0.48	IN4007	0.
AL113 AU103	0.95	BC267 BC268C	0.16	BF198 BF199	0.20	BSY54	0.45	TIC44	1.54		1.32	40362	0.50	IN4148 IN4448	0.
AU110	1,90	BC294	0.37	BF200	0.35	BSY56		TIC44	0.29		0.28	40439	2.67	IN4448 IN5400	0.
AU113	2.40	BC300	0.60	BF218	0.35	BSY65	0.15	TIC47	0.58	2N3323	0.48	AC128/		IN5401	0.
BC107 BC107B	0.12	BC301 BC303	0.35	BF222 BF224J	0.15	BSY78 BSY91	0.40	TIC29A TIP30A	0.49	2N3391A 2N3702	0.23	AC176 AC141K/	0.52	IN5402	0
BC107B	0.12	BC307B	0.12	BF240	0.20	BT106	1.24	TIP31A	0.65	2N3703	0.15	AC142K	0.56	IN5404	0.
BC10BA	0.12	BC308A BC309	0.10	BF241 BF244	0.22	BT116	1.20	TIP32A	0.67	2N3704	0.15	AC187/ AC188	0.00	IN5404	0.
BC108B BC108C	0.13	BC323	0.15	BF254	0.18	BU108	3.25		0.99	2N3705 2N3706	0.11	AC187K	0.60	IN5406 IN5407	0
BC109	0.13	BC377	0.22	BF255	0.45	BU126	2.99	TIP41A	0.80	2N3707	0.13	AC188K	0.61	1149407	U.
BC109C	0.14	BC441 BC461	1.10	BF256 BF257	0.45	BU204 BU205	1.98	TIP42A	0.91	2N3715	2.30	AC193K/ AC194K		ZENER	S
BC113 BC114	0.13	BCY42	0.16	BF258	0.66	BU203	3.00	TIS43 TIS73	0.30	2N3724 2N3739	0.72	AD161/	.0.71	400mW	
BC115	0.20	BCY71	0.22	BF259	0.93		3.15	ZTX109	0.12	2N3771	1.70	AD162	0.95	3-33V	0
BC116 BC117	0.20	BCY87 BCY88	4.65	BF262 BF263	0.70	BU209 BUY77		ZTX300 ZTX304	0.16	2N3772 2N3773	1.90	BC142/ BC143	0.70	1W 3.3-100V	0
	0.20						2.50	1217304	0.22	13773	2.00	501.0	0.70	0.0-1000	V.

THYRISTORS, TRIACS AND TRIACS WITH TRIGGER

IF VRM	50V	100V	200V	400V	600V
		-/28/30			-/66/70
			38/-/-		75/-/-
			42/56/58		80/100/105
8A			47/64/61		90/114/120
10A				84/104/109	100/128/13
16A	-/-/-	-/82/90	-/88/95	-/132/140	

Notes: All prices are in pence per unit. First price in each group is thyristor, second is triac, third is triac with trigger. Encapsulation depends on current rating and device type. Connection data supplied with each device. Quantity enquiries welcomed.

All these items 8% v.a.t.

11-	lintegr	ATF	D CIRCU	ITS
52			5 011100	
15		ce 17		
50		1.40		
15	CA3046	0.70		
22	CA3065	1.90		ice (2
16	MC1307P		TAA630Q	
17	MC1310P			4.18
23	MC1327P		TAA630S	
10		1.01	,	4.18
55	MC1330P	0.76	TAA700	4.18
58	MC1351P	0.75	TAA840	2.02
70	MC1352P	0.82	TAA861A	
31	MC1358P			0.49
15		1.85	TAD100	2.66
07	MC1496L	0.87	TBA120S	0.99
12	MC3051P		TBA240A	
08	MFC40001			2.97
7	*******	0.43	TBA480Q	
07	MFC4060/			1.90
10		0.70	TBA500	1.99
10	MFC6040		TBA550Q	
29	NE555	0.72		2.00
27	NE556	1.34	T8A510	1.99
10	SL414A	1.91 3.84	TBA520Q	3.34
)5	SL9018	5.12	TBA530	2.71
06	SL917B SN76003N		TBA 530Q	2.71
8	3N760031	2.92	TBA540	3.21
9	SN76013N		TBA540Q TBA550Q	3.21
1	314760131	1.95	TBA 5500	4.10
4	SN76013N		TBA 560C	
)5	314700131	1.72	I BA SOUL	4.10
0	SN76023N		T8A570	1.17
15	314700231	1.72	TBA641	2.30
17	SN76023N		TBA673	2.28
20	0.11.0020.	1.95	TBA700	2.59
22	SN76033N		TBA7200	2.45
25		2.92	TBA7500	2.33
27	SN76530F	1.05	TBA800	1.75
30	SN76533	1.20	TBA810AS	
34	TAA300	1.76		1.75
	TAA320	0.94	TBA9200	4.23
	TAA350A	2.02	TBA990	4.10
	TAA435	0.85	TBA9900	4.10
1	TAA450	2.70	TCA270Q	4.18
12	TAA550	0.55	ZN414	1.25
	TAA570	2.02	u6A99515	
18	TAA611B	1.85		2.25

THIS MONTH'S SPECIAL OFFERS:

25k log pots double-gauged and 100k lin pots double-gauged 18p each £15/100 £90/1000 25k lin pots-short spindle 5p each £4.20/100 £35/1000

PLEASE ADD 25% FOR VAT EXCEPT AS INDICATED

P&P; U.K. £0.12 PER OROER. OVER-SEAS AIR MAIL: AT COST.

All items advertised ex-stock on magazine copy date. All prices subject to availability. Our new catalogue is now available at 1y. Our new casery 30p (refundable). GIRO A/C 23 532 4000

EAST CORNWALL COMPONENTS

CALLINGTON **CORNWALL PL17 8PZ**

Telephone: Stoke Climsland (05797) 439. Telex: 45457 A/B MERCURY CALGTON.

90



I.C. BUNDLE 2 x 7474 2 x 74141 x 7400 2 x 74121 2 x 741 PLUS FREE 2 x BPS8 and 2 x BPS16 I.C. Sockets ALL FOR ONLY

> £1.50 OFFER WORTH £3.27

DI TRANSISTOR BUNDLE 2 x BC108C 2 x OC71 2 x BF115 2 x 2N3819 2 x BC178 2 x BC107 2 x BC109 x 2N3646 ONE SHEET OF VEROBOARD 2 x BFX84 2 x BFX29

OFFER WORTH

PRINTED CIRCUIT KIT. INTED CIRCUIT KIT. Containing 6 eets of 6" x 4" single sided laminate, a nerous supply of etchant powder, etching h, etchant measure, tweezers, etch dish, etchant measure, tweezers, etch resistant marking pen, high quality pump drill with spares, cutting knife with spare blades, 6" metal ruler, plus full easy-to-follow instructions. £7.80. 0.12

O ME



3 for the PRICE of 2

Buy 2 x C60 cassettes for 72p per pair Buy 2 x C90 ABSOLUTELY FREE

Buy 2 x C90 cassettes for 96p per pair

— GET 1 x C90 ABSOLUTELY FREE

S.C.R. BUNDLE

2 x .6A 100v 2 x 3A 50v 2 x 5A 400v 2 x 1A 50v 2 x 1A 400 **PLUS FREE**

2 METERS OF 18SWG MULTICORE SOLDER ALL FOR ONLY £1.50 OFFER WORTH £3.00

BARGAIN BUND

Send to: BI-PAK SEMICONDUCTORS DEPT E.T.I., P.O. BOX 6, WARE, HERTS.

Bi-Pak bring you, for 2 months only a fantastic inflation beating offer designed to help you, the customer. With every Pak comes a useful FREE GIFT. In addition to this, our star attraction is the D.I.Y. Printed Circuit Kit. With every kit sold during this offer comes a voucher to the value of £1.50 to be spent on any items from our Retail Catalogue.

DIODE + RECTIFIER BUNDLE 20 GERM G.P. DIODES DIRECT REPLACEMENTS FOR (OA81-85

OA91-95) 2 x BY100 4 x 1.5A 4 x IN4001 4 x 1.5A 4 x IN4004 4 x 1N 50v 400v PLUS FREE BOOK

No. BP9 "38 PRACTICAL TESTED DIODE CIRCUITS FOR THE HOME CONSTRUCTOR"

ALL FOR ONLY £1.50 OFFER WORTH £3.00

CAPACITOR + RESISTOR BUNDLE 100 V/aw Resistors in assorted values ranging from 100 ohm to 1M ohm so C 280 Capacitors in assorted values ranging from .01uf to 2.2uf

PLUS FREE COLOUR CODE CHARTS

ALL FOR ONLY £1.50 OFFER WORTH £3.00

WATCH THIS SPACE FOR THE GREAT BI-PAK CHRISTMAS COMPETITION WITH A FIRST PRIZE OF A COLOUR TV PLUS 52 OTHER PRIZES

More than just a catalogue!

PROJECTS FOR YOU TO BUILD

4-digit clock, 6-digit clock, 10W high quality power amp., High quality stereo pre-amp., Stereo Tuner, F.M. Stereo decoder, etc., etc.

CIRCUITS . . . Frequency Doublers, Oscillators, Timers, Voltmeters, Power Supplies, Amplifiers, Capacitance Multiplier, etc., etc. . . .

Full details and pictures of our wide range of components, e.g. capacitors, cases, knobs, veroboards, edge connectors, plugs and sockets, lamps and lampholders, audio leads, adaptor plugs, rotary and slide potentiometers, presets, relays, resistors (even 1% types!), switches, interlocking pushbutton switches, pot cores, transformers, cable and wire, panel meters, nuts and bolts, tools, organ components, keyboards, L.E.D.'s, 7-segment displays, heatsinks, transistors, diodes, integrated circuits, etc., etc., etc.

Really good value for money at just 40p.



The 3600 SYNTHESISER

The 3600 synthesiser includes the most popular features of the 4600 model, but is simpler. Faster to operate, it has a switch patching system rather than the matrix patchboard of the larger

unit and is particularly suitable for live performance and portable use.

S.A.E. please for price list



The 4600 SYNTHESISER

We stock all the parts for this brilliantly designed synthesiser, including all the PCBs, metalwork and a drilled and printed front panel, giving a superb professional finish.

Opinions of authority agree the ETI International Synthesiser is technically superior to most of today's models. Complete construction details available now in our booklet price £1.50, or S.A.E. please for specification



the metal work drilled and printed as required to suit our components and PCBs. Complete reprint of article — price 15p.

We stock all parts (except

woodwork) including all

ELECTRONIC ORGAN

Build yourself an exciting Electronic Organ. Our leaflet MES51, price 15p, deals with the basic theory of electronic organs and describes the construction of a simple 49-note instrument with a single keyboard and a limited number of stops. Leaflet MES52, price 15p, describes the extension of the organ to two keyboards each with five voices and the extension by an octave of the organ's range.

Solid-state switching and new footages along with a pedal board and a further extension of the organ's range are shown in leaflet MES53, price 35p. (Pre-publication price 15p).




NO MORE DOUBTS ABOUT PRICES

Now our prices are GUARANTEED (changes in VAT excluded) for two month periods. We'll tell you about price changes in advance for just 30p a year (refunded on purchases). If you already have our catalogue send us an s.a.e. and we'll send you our latest list of GUARANTEED prices. Send us 30p and we'll put you on our mailing list—you'll receive immediately our latest price list then every two months from the starting date shown on that list you'll receive details of our prices for the next GUARANTEED period before the prices are implemented!—plus details of any new lines, special offers, interesting projects—and coupons to spend on components to repay your 30p

NOTE: The price list is based on the Order Codes shown in our catalogue so an investment in our super catalogue is an essential first step.

Call in at our shop, 284 London Road, Westcliff on Sea, Essex Please address all mail to



MAPLIN ELECTRONIC SUPPLIES

P.O. Box 3 Rayleigh Essex SS6 8LR

							WW
l er	iclose	Cheque/	P.O. val	ue			- "
For		copy/cop	pies of y	our Cata	logue		1
Nai	me						. i
Add	dress_						
							_
AAP	LINI	FLECT	RONIC	CHIPPI	IFCP.O	Box 3 Ra	yleigh

TAUT SUSPENSION MULTIMETERS Made in USSR



U4312: 41 ranges 0.3 mA - 6A D.C., 1.5 mA - 6A A.C., 0.3-900 v A.C./D.C., $0.2\text{-}50 \text{k}\Omega$; Mirror scale. Sensitivity $667 \Omega / \text{v}$; Accuracy 1% D.C.; 1.5 % A.C. £10.75.

D.C.; 1.5% A.C.; £10.75. U4313: 40 ranges $0.06 \, \text{mA} - 1.5 \, \text{A}$ D.C.; $0.6\text{-}1.5 \, \text{A}$ A.C.; $1.5\text{-}600 \, \text{v}$ A.C./D.C.; $0.06\text{-}60 \, \text{k} \, \Omega$; Mirror scale. Sensitivity $20 \, \text{k} \, \Omega$ /v D.C.; $2 \, \text{k} \, \Omega$ /v A.C. Accuracy 1.5% D.C.; 2.5% A.C.

U4315: 43 ranges 0.05mA-2:5A D.C.; 0.5mA-2.5A A.C.; 1-1000v D.C./A.C.; 0.3-500kΩ; Sensitivity 20kΩ v D.C., 2kΩ /v A.C. Accuracy 2.5% D.C., 4% A.C. £10.00.

U4324: 33 ranges 0.06mA 04324: 35 ranges 0.06mA = 3A D.C., 0.3mA = 3A A.C., 0.6-1200v D.C., 3-900v A.C., 0.5-500k Ω ; Sensitivity 20,000 Ω /v D.C., 4000 Ω /v A.C. Accuracy 2.5% D.C., 4% A.C. Re-chargeable cadmium cell operation, £9.85



TAA263 — 3 stage low level amplifier. Bandwidth DC to 600kHZ. Supply voltage 6-8V. Output power 10mW. To 72 4-lead £0.65.

TAA293 — Med, freq, amplifier up to 600 kHZ. Supply voltage 6V. Output 10 mW into 150Ω . TO 74 10 -lead case

TAA320 — Most stage followed by a bi-polar transistor. Gate-to-source voltage 9-14V. Power dissipation 200mW. Drain current 1 µA. TO 18 3-lead £0.60.

DIGITAL 7400 SERIES I.C.

	Made in	USSR	
7400 7401 7410 7420 7422 7430	£0.14 £0.14 £0.14 £0.14 £0.20 £0.14	7440 7450 7453 7455 7460 7472 7474	£0.14 £0.14 £0.14 £0.14 £0.14 £0.30 £0.25

A minimum of 10 assorted I.C. must be ordered. Discount of 10% for any mix, up to 25 and 20% for larger quantities.



OSCILLOSCOPE CI-5 Made in USSR

Extremely simple and easy to use single beam oscilloscope. Well proved design based on standard octal values makes servicing and maintenance straightforward and inexpensive. Because of its bandwidth of 10 MHz the instrument is suitable for bandwidth of 10 MHz the instrument is suitable for general electronic applications and educational purposes where a sophisticated instrument would be both too expensive and delicate. 3-in. tube giving a 50 x 50mm clear display. Amplitude and time base calibrations. Sensitivity 30mm/v max. Triggered and free-running time base, suitable for displaying pulses from 0.1 \(\mu\$ sec. to 3 m sec. A.C. mains operation. \)

Price £44.00 ex. works

Packing and carriage (U.K. only £2.50



EDUCATIONAL METERS Made in USSR

A range of small portable free-standing meters suitable A range of small portable free-standing meters suitable for experiments and demonstration work. Moving coil movements with centre-pole pieces. 69mm long open scale. Basic calibration accuracy 4%. The following ranges are available: 1, 2, 5, 10 Amps D.C.; 6, 15, 30 Volts D.C. Overall dimensions: 80 x 100 x 48mm.

Price £1.80 ex. works

Packing and postage £0.20 per meter

SPECIAL TELEVISION BARGAINS

FIRST GRADE TRANSISTORS

B2008B	€0.95
B2010B	£1.65
BU126	€1.55
BU133	€1.55
BU208	€2.00

Have you already got our illustrated 1975 catalogue/price list of valves, semiconductors, test equipment and passive components? If not, please send £0.20 for your copy now.

Prices are exclusive of VAT and unless stated otherwise, packing and postage. When remitting cash with order please add £0.80 per miltimeter, or £0.20 in £ for other items, as well as VAT (25% for valves, semiconductors and linear I.C.s., and 8% for other equipment).

Retail Branch: 85 Tottenham Court Road London W1. Tel: 580 8403

Z & I AERO SERVICES LTD. Head Office: 44A WESTBOURNE GROVE, LONDON W2 5SF

Tel.: 727 5641 Telex: 261306

WW-071 FOR FURTHER DETAILS

TRANSFORMERS =

CASED TRANSFORMERS

Housed in smarl resin coated steal cases with 3 pore power cable and outlet sockel, based primary winding . Isolation types are lifted with 3 pin outlet sockels and are available with 110 with 7 2-0 with output Please statel, Auto Types are lifted with 2 pin flat style sockets up to 500 Ms. 3 pin sockets from 750 to 500 Ms. 3 pin sockets from 750 to 500 Ms. 3 pin sockets from 750 to 100 Ms. 3 pin sockets from 7



SAFETY ISOLATING

40V Sec. 120/240V. Centre Tap with screen

VA	REF	PRICE	Plags	PRICE	
[WATTS]	No	Cased	2 Pin + 1 Earth	Open	Pas
		£	3	£	6
60	149	8:60	88.0	4.37	0.50
100	150	9.40	0.88	4.90	0.64
200	151	11.70	0.88	8.14	0.80
250	- 152	13.15	0.88	9.80	0.84
350	153	15.75	0.88	11.88	0.95
500	154	17.50	0.88	13.62	1.13
750	155	27.35	1.10	20,59	D.A.
1000	156	35.65	1,10	29.15	0.A.
1500	157	42,25	1.10	33.37	B.A
2000	158	49.95	2.64	37.10	0.4
3000	159	73.50	2.64	58.55	D.A.

MINIATURE & EQUIPMENT

Primary 240V with Screen								
V0	LTS	PHILI	IAMP	TYPE	PRICE	Post		
Sec. 1	Sec. 2	Sec. 1	Sec. 2	No	· E	٤		
3-0-3	_	.200	441	238	1,50	0.25		
0-6	0-6	500	500	234	1,38	0.25		
0-6	0-6	1000	1800	212	1.90	0.47		
9-0-9	_	100	_	13	1.40	- 0.25		
0.9	0.9	330	330	235	1,50	0.25		
0.8.9	0-8-9	500	500	207	1.93	0.34		
0.8.9	0-8-9	1000 .	1000	208	2.75	0.47		
15-0-15	_	40		240	1.35	0.25		
0.15	0-15	200	200	236	1.38	0.25		
20-0-20		30	-	241	1.35	0.25		
0-20	0.20	150	150	237	1.38	0.25		
0-15-20	0-15-20	500	500	205	2.73	0.56		
0-20	0-20	300	300	214	1.93	0.47		
0-20	-	3500	No Screen	1116	3.30	0.64		
20-12-0	-	700	-	221	2.20	0.47		
12-20		(D.C.)						
0-15-20	B-15-20	1000	1000	206	3.50	0.56		
0-15-27	0-15-27	500	500	203	3.60	0.56		
0-15-27	0-15-27	1000	1000	204	3.85	0.56		

12 and 24 VOLTS PRIMARY 200 240 Vals

12 and 24	AOFIS	PHIMARY	200-240 Volts	
		TYPE	PRICE	Post
12V	24V	No.	£	E
0.3	0.15	242	1.58	0 34
0.5	0.25	111	1.38	0.34
1	0.5	1213	1,74	0.47
2	1	71	2.30	0.47
4	2	18	2.96	0.56
6	3	70	4.18	0.56
8	4	108	4.56	0.64
10	5	72	5.20	0.72
125	6	116	5.51	0.72
16	В	17	7.00	0.80
20	10	115	10.42	86.0
30	15	187	13.25	1.01
40	20	232	14.85	D.A.
60	30	226	16.83	D.A.

30 VOLTS

ECOND/	RY 12.	15. 2	0, 24, 3	¥O¥	
MPS	Ret.		Price		Past
	No		3		£
1.5	112		1.90		0.47
1	79		2.40		0.56
2	3		3.50		0.56
3	20		4.50		0.64
4	21		5.15		0.72
5	51		6.40		0.72
6	117		7.16		0.88
В	88		9.55		0.95
10	89		9.67		0.95

PRIMARY SECONDAI	200/24	DV 5. 33. 40, 50V	
AMPS	Ref.	Price	Po
0.5	102	2.58	0.4
1	103	3 48	0.5
2	104	5.03	0.0
3	105	5.81	0.7
4	106	7.58	0.8
6	107	12.30	8.9

13.20

PRIMAR	DLTS Y 200/24 ARY 24. 3	0¥ 30, 48, 60¥
AMPS	Ret.	Price
0.5	124	2.30
1	126	3.41

AMPS	Ret.	Price	Post
0.5	124	2.30	0.56
	126	3.41	0.56
2 3	127	5.09	0.72
3	125	7.52	0.80
4	123	8.75	0.95
5	40	9.75	0.95
6	120	11.20	1.01
8	121	15.00	1,19
10	122	18,20	0.A.
12	189	18.50	D.A.

BRIDGE RECTIFIERS ONE AMP

	50 P.J.V.	0.20
	100 P.J.V.	0.20
	200 P.I.V.	0.28
	600 P.I.V.	0.30
	FOUR AMP	
11	100 PJ.V.	0.55
1 1	200 P.LV.	0.59
11	400 P.LV.	0.65
1	800 P.I.V.	0.75
[305]	000 1 11111	0.110
12:0	TWO AMP	
1	50 P.J.V.	0.35
11	100 P.J.V.	0.40
11	200 P.I.V.	0.45
1 .	400 P.I.V	0.50
	SIX AMP	
	50 P.I.V.	0.65
	100 P.J.V.	0.70
	200 P.I.V.	0.08
	400 P I V	0.90

Price



SAVES BATTERIES SAVES MONEY Housed in smart steel case, finished in hard epoxy coating Screened for safety.

Output switched 3. 4.5, 6, 7.5, 9 and 12 Volts at 500 mA D.C. Operates from 240 V mains, suitable for Radios, Tapa Recorders, Record Players, etc. Size 7.5 × 5.0 × 14.0 cm, Price £4.05 Post

AUTO TRANSFORMERS

VA (Watts)	Ref No.	PRICE Cased	PRICE Plugs 2 & 3 pin £	PRICE Open	Post £
Tapped at 115	5, 220, 240	Volts	L	L	Ł
20	113	4.10	0,20	1.74	0.47
Tapped at 115	6, 200, 220	, 240 Vo	its		
150	4	6.65	0.20	4.12	0.56
200	65	7.30	0.20	4.95	0.64
300 500	66	8.25	0.20	5.81 8.85	0.72
750	83	14.10	0.85	10.80	0.95
1000	84	17.50	0.85	13.68	1 13
1500	93	22.15	0.85	18,31	0 A.
2000	95	33.40	1.60	24.25	O.A.
3000	73	48.20	2.10	35.10	0.A

2" AND 4" NEW! PANEL METERS

		TE IIIE I EIIO	
2"		4"	
SIZE: 60mm Wide × 45m × 40mm Deep	m High	SIZE: 110mm Wide × 82mm He × 43mm Deep.	gh
Movement	1.8.		A.
	Ohms	Chr	
0-50 micro A.	1250	0-50 micro A 144	
*0-100 micro A.	580		30
0-500 Micro A.	170		00
0-1 mA	170		00
0-5 mA	170		00
0-10mA	6	D-10 mA	6
0-50 mA	0.5		.5
0-100 mA	0.5		1.5
0-500 mA 0-1 AMP	0.5		.5
II-2 AMP	0.5		.5
0-25 Volt	15K		516
0-50 Voll	50K	0-50 Voli 50	
B-300 Volt	300K	0-300 Vott 300	
"g" Meter	170		00
Vi Meter	9250	VU Meter 525	50

VII Meters are complete with detectors, Modern wide view, Price 2" £3.20 Post 10p. Price 4" £4.00 Post 10, Lamps 60p per set.

C1000 MULTI-METER

Compact General Purpose Main Multimeter impot Resistance 1000 ohers per volt Ranges AC Visit 9-15 50 250 1000 Volts OC Eurrent 9-1 50 250 1000 Volts OC Eurrent 9-1 8-0 250 1000 Volts OC Eurrent 9-1 8-0 250 1000 Volts Resistance 9-150K ohms Size 60 x-28 x-90 mm Complete with Balteries, Test Prods, Instructions

Special price £3.35 Post 30p



1/4-WATT CARBON FILM RESISTORS

also available ¼ watt at 70° CE 12 range 10Ω—1MΩ. 5% tollabove 470KΩ 10% toll at 95p per 100.

MINIATURE NEONS

6mm dia., 12mm length leads length approx. 20mm, Recommended ballast resistor, 150K ohms for 240 Volt operation, Price: Packet of 10 for 60p. Postage 15p.

I LLMUL MUL VMI

Send 25p for Catalogue



(DEPT. WW9), SIMMONOS ROAD, WINCHEAP CANTERBURY, KENT. Tel: (0227) 52436

Pac	<u> </u>	Price	Pack		Price
1	Fibreglass printed circuit board for front		9	Function switch, 10 turn tuning	
	end, I F strip, demodulator, AFC			potentiometer, knobs	£5.30
	and mute circuits	£2.15	10	Frequency meter, meter drive components,	
2	Set of metal oxide resistors, thermistor,			fibreglass printed circuit board	€8.60
	capacitors, cermet preset for		11	Toroidal transformer with electrostatic	
	mounting on pack 1	£4.80		screen. Primary: 0-117V-234V	€4.45
3	Set of transistors, diodes, LED, integrated		12	Set of capacitors, rectifiers, voltage	00.05
	circuits for mounting on pack 1	£6.25		regulator for power supply	€2.95
4	Pre-aligned front end module, coil		13	Set of miscellaneous parts, including	
	assembly, three-section ceramic	00.00		sockets, fuse holder, fuses, inter-	€1.50
_	filter	68.80	14	connecting wire, etc. Set of metal work parts including silk	£ 1.50
5	Fibreglass printed circuit board for	€1.10	14	screen printed facia panel, acrylic	
6	stereo decoder -Set of metal oxide resistors, capacitors,	£1.10		silk screen printed tuning indicator	
0	cermet preset for decoder	£2.60		panel insert, internal screen, fixing	
7	Set of transistors LED, integrated	12.00		parts, etc.	€6.50
	circuit for decoder	€3.45	15	Construction notes (free with complete	00100
8	Set of components for channel	23.43	15	kit)	€0.25
	selector switch module including		16		20.20
	fibreglass printed Circuit board,		10	Teak cabinet	€9.85
	push-button switches, knobs. LEDs			One each of packs 1-16 inclusive are	
	preset adjusters, etc.	£8.30		required for complete stereo FM tuner.	
	* * * * * * * * * * * * * * * * * * * *			Total cost of individually purchased packs	
				rotal cost of incividually purchased packs	£76.85



KIT PRICE only **£66.75** carriage free (U.K.) **NOVEL STEREO FM TUNER**

In the April and May issues of Wireless World there was published a novel design for an f.m. tuner which combines consistent high performance with the elimination of the critical setting-up procedure required by too many earlier tuners. This original circuit has been developed further and is used as the basis for our new slimline unit. The front end is a ready built pre-aligned module which then feeds an amplifier driven screened three section ceramic filter leading to an integrated circuit five-stage limiting amplifier providing excellent a.m rejection. This is followed by a single coil integrated balanced demodulator from which the audio output may be taken. Temperature compensated varicap tuning allows stations to be selected either by a ten-turn tuning potentiometer or by a choice of six preset push-button controls. Each of the preset controls can be adjusted on the front panel with the settings being indicated by six LED lamps behind an acrylic silk screen printed facia panel insert. Additional circuitry includes temperature compensated AFC restricted to less than station spacing, inter-station muting, a single-lamp LED tuning indicator and a linear scale frequency meter. The stereo decoder, built on a separate board, is based on a well-proven integrated circuit phase-locked-loop to which has been added active filters to remove sub-carrier harmonics and 'birdies'. The power supply, to ensure station holding stability, uses an integrated circuit voltage regulator which is powered via a low-hum field specially designed TOROIDAL TRANSFORMER.

STYLED TO COMPLEMENT THE WORLD-WIDE ACCIAIMED LINSLEY-HOOD 75W AMPLIFIER

THE FM TUNER KIT YOU HAVE WAITED FOR!

for further information please write for FREE LIST


FROM

POWERTRAN **ELECTRONICS**

MORE ON **NEXT** PAGE!

DESIGNER APPROVED KIT

In Hi-Fi News there was published by Mr Linsley-Hood a series of four articles (November 1972–February 1973) series of four articles (November 1972–February 1973) and a subsequent follow-up article (April 1974) on a design for an amplifier of exceptional performance which has as its principal feature an ability to supply from a direct coupled fully protected output stage, power in excess of 75 watts whilst maintaining distortion at less than 0.01% even at very low power levels. The power amplifier is complemented by a pre-amplifier based on a discrete component operational amplifier referred to as the liniac which is employed in the two most critical points Liniac which is employed in the two most critical points of the system, namely the equalization stage and tone control stage, positions where most conventional designs run out of gain at the extremes of the frequency spectrum. run out of gain at the extremes of the frequency spectrum. Unusual features of the design are the variable transition frequencies of the tone controls and the variable slope of the scratch filter. There is a choice of four inputs, two equalized and two linear, each having independently adjustable signal level. The attractive slimline unit pictured has been made practical by highly compact PCBs and a specially designed Toroidal transformer. Hi-Fi News Linsley-Hood 75W/Channel Amplifier Mk III Version (modifications as per Hi-Fi News April 1974)



Full circuit description

in handbook

(pack 15 - price 30p)

FREE TEAK CASE WITH FULL KITS

KIT PRICE only carriage free (U.K.)

Price Fibreglass printed-circuit board Fibreglass printed-circuit board for power amp. Set of resistors, capacitors, pre-sets for power amp. Set of semiconductors for power amp. (now using BDY\$6. BD\$29, BD\$30)
Pair of 2 drilled, finned heat sinks Fibreglass printed-circuit board for one-amp. €0.85 €1.70 £1.30 for pre-amp.
Set of low noise resistors, capacitors. Set of low noise resistors, capacitors, pre-sets for pre-amp,
Set of low noise, high gain semiconductors for pre-amp,
Set of potentiometers (including mains switch)
Set of 4 push-button switches, rotary mode switch
Toroidal transformer complete with magnetic screen/housing primary:
0-117-234 V, secondaries:
33-0-33 V, 25-0-25 V. £2.70 €2.05 €3.70 £9.15 Fibreglass printed-circuit board for power supply
Set of resistors, capacitors, secondary fuses, semiconductors for power supply
Set of miscellaneous parts including DIN skts, mains input skt, fuse holder, inter-connecting cable, control knobs
Set of metalwork parts including silk screen printed fascia panel and all brackets, fixing parts, etc.
Handbook Handbook Teak cabinet 2 each of packs 1-7 inclusive are required for complete stereo system Total cost of individually purchased packs

Price €0.65 €3.50 €4.25 £72.25

VAT Please add 25%* to all U.K. orders (*or at current rate if changed) U.K. ORDERS - Carriage free (MAIL ORDER ONLY) SECURICOR DELIVERY: For Securicor delivery to mainland-add £2 + VAT per kit. OVERSEAS-Postage at cost + 50p special packing

Dept. WW11 **POWERTRAN ELECTRONICS** PORTWAY INDUSTRIAL ESTATE ANDOVER, HANTS SP10 3NN

402		vinciess viola, itovember to
TRANSISTORS AC107 0.16 BC158 0.11 CV7464 0.10 2G106 0.21 AC127 0.16 BC159 0.13 CV7594 0.25 2G306 0.44 AC127 0.16 BC159 0.13 CV7594 0.25 2G306 0.44 AC127 0.16 BC171 0.18 CV7648 0.30 2G345A 0.18 AC128 0.12 BC172 0.16 CV7648 0.30 2G345A 0.18 AC128 0.20 BC173 0.18 MOS33 0.30 2K526 0.16 AC141 0.20 BC184 0.18 MOS33 0.30 2K526 0.16 AC141 0.20 BC184 0.18 MOS33 0.30 2K526 0.16 AC141 0.20 BC184 0.18 MOS33 0.30 2K526 0.16 AC142 0.20 BC208 0.12 MJE2021 0.85 2K715 0.35 AC153 0.22 BC209 0.13 MJE2955 0.95 2K726 0.25 AC154 0.22 BC209 0.13 MJE2955 0.95 2K726 0.25 AC167 0.21 BC213 0.12 MJE2021 0.85 2K715 0.35 AC168 0.27 BC214L 0.14 MJE3055 0.60 2K753 0.55 AC169 0.16 BG301 0.30 MK712 0.25 2K71300 0.19 AC178 0.15 BC337 0.15 MK7122 0.27 2K71309 0.25 AC178 0.15 BC337 0.15 MK7221 0.17 2K7309 0.15 AC178 0.15 BC311 0.20 MK7272 0.15 2K7248 0.30 AC177 0.26 B0131 0.40 MK7278 0.15 2K7242 0.30 AC178 0.25 B0131 0.40 MK7278 0.15 2K7242 0.30 AC178 0.25 B0131 MP 0C22 0.50 2K72924 0.78 ACY18 0.22 B0139 0.70 0C35 0.48 2K72926 0.14 ACY18 0.22 B0140 0.70 0C35 0.48 2K729266 0.14 ACY20 0.20 B0243 0.85 0C44 0.17 2K72926R 0.17 ACY21 0.18 B0244 0.85 0C45 0.71 2K72926R 0.17 ACY27 0.20 B167 0.24 0C70 0.11 2K72926R 0.17 ACY28 0.22 B1819 0.30 0C71 0.11 2K72926R 0.17 ACY28 0.23 B1819 0.40 0C92 0.75 2K72926R 0.17 ACY28 0.23 B1819 0.30 0C201 0.32 2K73703 0.12 AD162 0.43 B195 0.30 0C201 0.23 2K73703 0.12 AD162 0.43 B195 0.30 0C201 0.23 2K73703 0.12 AF126 0.33 BK784 0.33 SCS26929 1.15 2K73710 0.10 AF116 0.26 B195 0.30 0C201 0.28 2K7370 0.13 AF178 0.50 BK785 0.33 SCS26949 1.15 2K73710 0.10 AF126 0.33 BK785 0.33 SCS26949 1.15 2K73710 0.10 AF126 0.33 BK785 0.33 SCS26949 1.15 2K73710 0.10 AF126 0.33 BK785 0.33 SCS26949 1.15 2K73710 0.10 AF127 0.30 BK785 0.33 SCS26949 1.15 2K73710 0.10 AF126 0.33 BK785 0.33 SCS26949 1.15 2K73710 0.10	I.C.	JETS SUPER BARGAIN PACKS No. Cay. Contents J1 1 Fre-amp component kit plus data J2 3 Transistors AF115 new and marked J3 3 Transistors AF115 new and marked J4 4 Transistors 2N 728 new and marked J5 5 General cludes up hat type 75 volt J6 50 Metres con/wire mixed colours J7 50 Metres con/wire Macter 860/40 solder J8 100 Resistors H1/STAB 3 w mixed values J8 100 Resistors H1/STAB 3 w mixed values J8 100 Resistors H1/STAB 3 w mixed values J8 100 Resistors mixed values R8 100 Resistors mixed values R8 100 Resistors mixed values R8 100 Resistors R8
8C143 0.30 8SY40 0.31 V10/50 0.40 2N4291 0.22 8C147 0.10 8SY41 0.31 2116 0.75 2N4293 0.19 8C148 0.10 C111 0.50 ZTX107 0.12 2S322 0.46 8C149 0.10 C111E 0.55 ZTX302 0.17 2S712 0.46 8C157 0.11	47uF/35v 100uF/10v 0.8cach. 125uF/16v 220uF/40v 680 uF/16v 6.3V/1500uF 0.12cach 16-16uF/500v 32-32uF/275v 0.25 each. 32-32uF/450v 0.35 each BARGAIN PRICES. POLYCARBONATE. 0.01uF/250v 0.033uF/250v10uF/250v	RELAY KEYSWITCH 24v 1 POLE 2 WAY NEW & BOXED 0.55. RELAY T.M.C. MINIATURE 3.300 ohms 2 pole 4 way 0.55 SWITCH 4 POLE 2 CHANGE/OVER 0.15. OUR BONANZA CAPACITORS PACK IS STILL AVAILABLE ONLY £1.50
2//30/2 U.1/ 25/45 U.95	0.1 ±F/250v 0.22 ±F/250v all 0.5 each, 1 ±F/250v 0.12 each, 2.2 ±F/250v IDEAL CROSS-OVER 0.28 each,	100 MIXED VALUES & TYPES VALUED AT OVER £5 (LATEST TYPES) TWIN V/U METERS PLASTIC APPROX. 40mm BY 80mm BRAND NEW READS 20 TO 1 MINUS ZERO TO 3 PLUS, L/R BARGAIN ONLY
DIODES PARO DES CARGO DEL MANOS DEL	POLYESTER 0.0015/400v 0.022/160v 0.22/250v 6.8/400v 0.03 each. QUOTATION GIVEN FOR 1000 of.	€2.95.
AA119 0.06 BY127 0.12 0A202 0.07 IN4002 0.04 2/AA119 0.09 BY167 0.38 IN34A 0.08 IN4004 0.05	METALISED FILM CAPACITORS, 0.047 #F/250v 0.15/250v 0.04 each.	MINJATURE EDGE LEVEL METER LOTS OF USES ONLY 0.95 FREE OFFER ONE J PACK OF YOUR OWN CHOICE WITH ALL ORDERS
AA215 0.11 BYX3B/300 IN202 0.09 IN4005 0.06 BA90 0.10 0.46 IN252 0.10 IN4006 0.07 BA111 0.18 BYZ213 0.28 IN914 0.06 IN4007 0.08	CAPACITORS 0.0015/350v 0.0047/500v 0.047/400v 0.1 μF/160v 0.25μF/250v 125μF/10v all 0.05 each.	VALUED AT OVER £5 PLEASE ADO 10p MIN. TO ALL ORDERS WHERE NOT STATED
BA112 0.18 BZY95 0.15 IN984B 0.10 IN4151 006 BAX78/1 0.10 OA10 0.12 IN1124 0.09 IN4148 0.04 BAY31 0.14 OA47 0.10 IN3064 0.10 IN4244 0.07	SPECIAL OFFER I.C.a SPECIAL OFFER LOOK BULK PURCHASE BULK PURCHASE BRAND NEW 14 PIN BRAND NEW BC337 sistor	FOR P&P OVERSEAS POST AT COST
BAY74 0.12 OAB1 0.08 IN4001 0.04 IS3036A 0.15	DECADE COUNTERS 2 TRANSISTORS NPN TO SN7490 FOR ONLY 84 CASE 20 FOR £1.00.	MAIL ORDER DEPT. ONLY (Callers by appointment)
ZENER 0100ES: ZENER DIOCES ZENER 0100ES 400 mW 2-33v ALL 0.9 each 1Wat 1,5 & 2-33v ALL 0.19 each	SPECIAL OFFER RESISTORS	J.E.T. ELECTRONICS 90A MAWNEY ROAD, ROMFORD, ESSEX RM7 7DA TELEPHONE: ROMFORD 61486
	LOW LOSS CO/AX CABLE 17p A METRE. TWIN SPEAKER CABLE 8p	SPECIAL OFFERS ARE AVAILABLE ONLY WHILE STOCK LASTS

STANDARD TRANSFORMERS

The following types are stock items:

M	ai	n	8	0
Ph.				

Primary 120v + 120v. Two identical secondaries

	Each	Total		
Туре	Sec.	- VA	Quantity	£ p
SM15-6	0-6v		1-9	1.92
SM15-12	0.12v	15	10-49	1.82
SM15-15	0.15v	10	50-99	1.75
SM15-20	0-20v		100-499	1.69
SM24-6	0-6v)		1-9	2.30
SM24-12	0-12v	24	10-49	2.20
SM24-15	0-15v () L4	50-99	2.15
SM24-20	0-20v		100-499	2.10
SM50-6	0-6v)		1.9	3.75
SM50-12	0-12v		10-49	3.60
SM50-15	0-15v	> 50	50-99	3.49
SM50-20	0-20v)		100-499	3.40

Sub-miniature mains:

Primary 240v. Electrostatic screen. CT Secondary 1.2VA, PCB or clamp mounting

			z p	٤p
Туре	Sec.	Quantity	Clamp	No clamp
SMS3	3-0-3v	1-9	1.60	1.56
SMS6	6-0-6v	10-49	1.50	1.47
SMS12	12-0-12v	50-90	1.43	1.40
SMS20	20-0-20v	100-499	1.37	1.34

Data sheets are available. Minimum order charge £5, post & packing extra.

WOUND ELECTRONIC COMPONENTS LTD.

Excelcis Works, Gogmore Lane Chertsey, Surrey K16 9AP Phone: Chertsey 65147

WW—123 FOR FURTHER DETAILS

2 WAY CROSS ATLANTIC RADIO COMMUNICATION with 600 milliwatts to a 230 cm. long aerial — on 14 mHz Amateur Band — typifies the WORLD RECORD (patented) PARTRIDGE V.F.A. MULTI-BAND AERIAL SYSTEM for any location.

Details (stamp)


PARTRIDGE ELECTRONICS LTD. (W.W.) BROADSTAIRS, KENT Tel. Thanet (0843) 62535 G3VFA

ACCESS AND BARCLAYCARDS
ACCEPTED

WW-096 FOR FURTHER DETAILS

ANALOGUE & HYBRID COMPUTERS

Illustrated is the C180, one of our standard range of analogue and hybrid computers which offer high performance and extremely good value for money. This model has 18 I.C. operational amplifiers all of which may be switched for use as integrators, automatic function selection and meter switching, 3-Four quadrant Multipliers, Individual Pot-Set Facilities, 1% accuracy, built-in Stabilised Power Supplies, D.V.M. optional extra. Many other features at this very low price of £1,150 complete with patching leads and instruction Book.



We are specialists in producing computers designed for your own specific research or engineering requirements at prices which are very little more than those for our standard range.

Phone or write for details of our Analogue or Hybrid apparatus.

PHYSICAL & ELECTRONIC LABORATORIES LTD.

MANUFACTURERS OF PRECISION ELECTRONIC EQUIPMENT 28 Athenaeum Road, Whetstone, London N20 9AE, Tel. 01-445 7683

QUALITY AMPLIFIER KITS by POWERTRAN

WIRELESS WORLD AMPLIFIER DESIGNS

Component packs for a choice of three outstanding amplifiers are stocked together with packs for a regulated power supply suitable for use with a pair of any of them. Also stocked are packs for a very well-established pre-amplifier—the Bailey-Burrows design which features six inputs, a scratch and rumble filter and wide range tone controls which may be either rotary or slider operating.

	30W BAILEY	
,	Pk. 1 F/Glass PCB	.60.80
	Pk. 2 Resistors, capacitors, pots	£1.75
	Pk. 3 Semiconductor set	£4.70
	20W LINSLEY-HOOD	
	Pk. 1 F/Glass PCB	£0.85
	Pk. 2 Resistors, capacitors, pots	£2.40
	Pk. 3 Semiconductor set	£3.35
	60V REGULATED POWER SUPPLY	
	Pk. 1 F/Glass PCB	£0.75
	Pk. 2 Resistors, capacitors, pots	£1:40
	Pk. 3 Semiconductor set	£3.10
	241151/21100011/2005	
	BAILEY-BURROWS PRE-AMP	00.05
	Pk. 1 F/Glass PCB	£2.05
	Pk. 2 Resistors, capacitors, pre-sets,	
	transistors	£4.95


Pk. 3R Rotary potentiometer set	£1.60
Pk. 35 Slider potentiometer set (with knobs)	£2,70

STUART TAPE RECORDER

A set of three printed-circuit boards has been prepared for the stereo integrated circuit version of this high-performance Wireless World published design.

TRRP Pk. 1 Reply amplifier F/Glass PCB
TRRC Pk. 1 Record amp./meter drive cct.
F/Glass PCB
TROS Pk. 1 Bias/erase/stabilizer cct.

F/Glass PCB £1.00
For details of component packs for this design please write for free list.



ELECTRONICS

TOROIDAL T20 + 20

Developed from the famous Practical Wireless Texan

Designed by Texas engineers and published in a series of articles in **Practical Wireless**. The TEXAN was a remarkable breakthrough in delivering true Hi-Fi performance at exceptionally low cost. Now further developed to include a true Toroidal transformer, this slimline integrated circuit design, based upon a single F/Glass PCB, features all the normal facilities found on quality amplifiers, including scratch and rumble filters, adaptable input selector and headphones socket.

Pac	k	Price
1	Set of all low noise resistors	£0.95
2	Set of all small capacitors	£1.50
3	Set of 4 power supply capacitors	£1.40
3 4	Set of miscellaneous parts including	a
	DIN sockets, fuses, fuse holders	
	control knobs, etc.	£1.90
5	Set of slide and push-button	
	switches	£1.20
6	Set of potentiometers and	
-	selector switch	£2.00
7	Set of all semiconductors	£7.25
8	Special Toroidal Transformer	£4.95
7 8 9	Fibreglass PC Panel	£2.50
10	Complete chassis work,	
10	hardware and brackets	£4.20
11	Preformed cable/leads	£0.40
12	Handbook	£0.25
13	Teak Cabinet	€4.50
13	reak Cabinet	24.50

TEAK CASE and HANDBOOK with full kits

KIT PRICE \$28.25

post free (U.K.)

SEMICONDUCTORS AS USED IN OUR RANGE OF QUALITY AMPLIFIERS

2N699	£0,25	2N5830	€0.30	BC214L	£0.14	MJ481	£1.20	TIL209	£0.30
2N1613	£0.20	40361	£0.40	BCY72	£0.13	MJ491	£1.30	TIP29A	£0.50
2N1711	£0.25	40362	£0.45	BD529	£0.85	MJE521	£0.60	TIP30A	€0.60
2N2926G	£0.10	BC107	£0.10	BD530	£0.85	MPSA05	£0.25	TtP29C	£0.71
2N3055	£0.45	8C108	£0.10	BDY56	£1.60	MPSA12	£0.55	TIP30C	£0.78
2N3442	£1.20	BC109	€0.10	BF257	£0.40	MPSA14	£0.35	TIP41A	£0.74
2N3711	£0.09	BC109C	£0.12	BF259	£0.47	MPSA55	£0.25	TIP42A	£0.90
2N3904	€0.17	BC125	£0.15	BFR39	£0.25	MPSA65	£0.35	TIP 41B	£0.82
2N3906	£0.20	BC126	£0.15	BFR79	£0.25	MPSA66	€0.40	TIP 42B	80.03
2N4062	€0.11	BC182	£0.10	BFY51	£0.20	MPSU05	€0.60	1N914	£0.07
2N4302	£0.60	BC212	£0.12	BFY52	£0.20	MPSU55	£0.70	1N916	£0.07
2N5087	€0.42	BC182K	£0.10	CA3046	€0.70	SBA750A	£2.50	15920	£0.10
2N5210	€0.54	BC212K	€0.12	LP1186	€5.50	SL301	£1.30	5805	£1.20
2N5457	£0.45	BC182L	£0.10	MC1310	£2.90	SL3045	£1.60	FILTE	
			10.10	MC1351	£1.05		£0.40	FM4	€0.80
2N5459	£0.45	BC184L	£0.11						
2N5461	£0.50	3C212L	£0.12	MFC4010	£0.95	SN72748P	10.40	SFG10.7N	1A

ACTIVE FILTER CROSSOVER

An essential and critical component in a high-quality speaker system is the crossover unit conventionally comprising of a series of passive networks which unfortunately, though introducing reactive impedances between the amplifier and the speakers, result in the loss of the advantage of high amplifier damping factor and renders the speakers prone to overshoots and resonances. An elegant solution to this problem, described by D. C. Read in Wireless World, involves the use of a series of active filters splitting the output of the pre-amplifier into three channels, of closely defined bandwidth, each of which is fed to the appropriate speaker by its own power amplifier. A design for a suitable 20-watt amplifier, based on a proven Texas circuit, was also described by Mr Read. The printed-circuit board for this has been designed such that three amplifiers may be stacked and mounted together on a common heat sink to achieve a conveniently compact module.

ACTIVE FILTER	READ/TEXAS 20w amp.	PUWER SUPPLY
Pack 1 Fibreglass PCB (accommodates all filters for one channel) £1.05 2 Set of pre-sets, solid	Pack 1 Fibreglass PCB £0.70 2 Set of resistors, capacitors pre-sets (not including O/P coupling capa-	FOR 20W/CHANNEL STEREO SYSTEM Pack 1 Fibreglass PCB £0.50
tantalum capacitors, 2% metal oxide resistors, 2% polystyrene capacitors £4.20 3 Set of semiconductors £2.65 2 off each pack required for stereo	citors) £1.10 3 Sets of semiconductors £2.40 6 off each pack required for stereo system 4 Special heat sink as-	
SUITABLE ALSO FOR FEEDING ANY OF OUR HIGH-POWER DESIGNS	sembly for set of 3 amplifiers £0.85 5 Set of 3 O/P coupling .capacitors £1.00 2 off packs 4, 5 required for stereo system	MORE KITS ON PAGE 61

for further information please write for FREE LIST NOW!

★ SPECIAL OFFER ★ SLIDER POTENTIOMETER SALE! Most values 10K-1M lin, 1K-1M log available

 Normal price
 Sale Price

 Single
 35p
 25p

 Dual
 55p
 35p

 Knob
 15p
 10p

Pot luck: Mixed bags — our choice 10 singles £2 10 duals £3

V.A.T. Please add 25%* to all U.K. orders

(*or at current rate if changed)

U.K. ORDERS-Post free (mail order only)

SECURICOR DELIVERY—for this optional service (Mainland only) add E2.00 + VAT per kit OVERSEAS—Postage at cost + 50p special packing, handling

Dept. WW11

POWERTRAN ELECTRONICS

PORTWAY INDUSTRIAL ESTATE ANDOVER, HANTS SP10 3NN



Flantonias Lid

WINDSOR BERKS 58/60 GROVE RD: SEND C.W.O. ADD VAT TO ALL PRICES IN U.K. PAP 15p. EXPORTS 60p.

WONEY BACK IF NOT SATISFIED. LARGE STOCKS, LOW PRICES, ALL BRAND NEW TOP GRADE FULL SPEC DEVICES. CALLERS WELCOME, CATALOGUE/LIST FREE SEND SAE, BARCLAYCARD & ACCESS & POST.

Digital Displays

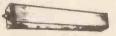


SLA7 RED LED 0.3" DIGIT 0-9DP 89p ea GREEN&YELLOW £1.40 JUMBO LED 0.6" 747 DISPLAY 62.25 ea. 3015F 0-9DP £1 ea ZENON FLASH TUBE £4. Data 15p.

LEDS red 13P

LEDS 209 STYLE ONLY 13p ea TIL 209 WITH CLIP RED 15p ea TIL 211 & CLIP GREEN 29p ea LARGE 0.2" & CLIP RED 17p ea LARGE 0.2" CLIP GREEN 30p ea 209 STYLE OR 2"ORANGE 29p ea INFRA RED LED :1.2N5777 33p.

PHOTO IC 81P
TEC12 PHOTO AMP/SCMITT/RELAY
DRIVER of LED TIL INTERFACE 81P



FLUORESCENT LIGHTS 12V MADE IN UK 8 WATT 13" £3, 13W 22" £3,50

DIGITAL CLOCK IC AY51224 4 DIGIT CLOCK £3.75 MM5311/4 6 DIGIT CLOCK £7

CASSETTE £13-75

NEW 8tk CARTRIDGE MECHANISM 68 STEREO CASSETTE MECHANISM 613.75 Suitable for 'PW ASCOT' recorder with heads etc.SEND 15p for DATA

INTEGRATED CIRCUITS

CINI	.0113
709 DIL14 29p	LM377 2x2W£2.87
555 TIMER 54p	LM380 2W AF 89p
703 RF/IF 28p	LM381 2xPre £2
709 T099 23p	LM3900 4xOPA69p
709 DIL 14 28p	MC1303 £1.20
710 DIL 14 34p	VC1306 49p
723 Reg. 54p	MC1310&LEDc2.65
741 DIL 8 · 27p	MC1312 SQ £2.10
741. DIL 14 29p	MC1330 69p
741 TO99 29p	MC1339 2xPre £1
747 2x741 70p	MC1350 55p
748 DIL 8 33p	NE536 fetOPA £2
7805 5V £1.40	NE540 Driver £1
7812 & 15 £1,40	NE550 2vRef 79p
76013 6W AF £1	NE555 Timer 55p
8038 SIG GEN £3	NE556 2x" £1.20
CA3028 £1	NE560 PLL £3.15
CA3028 £1 CA3046 55p	NE561 PLL £3.15
CA3048 £2	NE562 PLL £3.19
CA3052 £1.50	NE565 PLL £2.69
CA3054 £1	SN72709 709 28p
LM300 2-20V £2	SN72741 741 26p
LM301 OPA 45p	SN72748 748 33p
LM304 0-40V £3	SN76660 IF £1
LM307 OPA 49p	
LM308 H1Bo 95p	TAD110 &IF £2
LM309K 5V £1.48	TBA810 7WAF 99p
LM372 IF £1.80	ZN414 RX £1.09

SPECIAL OFFERS

2N3055 FULL HIGH SPEC 115W 37p 741C 8PIN DIL 27p,MFC4000B 33p NE555 TIMER 55p,ZN414 RX 61.09 BC109 9p,2N3819e 16p,BFY51 15p

	4	1731	79	Π	T	T	L	
	111	177"		74	73/	74/	76	2
7	400	GATES	13p	74	75			4
7	404	INVERT	17p	74	90			5

7404 INVERT 17p 7490 52p 7401/2/10etc14p 7491/2/3/4 59p 7413 SCYITT 31p 74100 74175 t1 7440 BUFFER 14p 74121 32p 7447 DRIVER 89p 74123 59p 7470 % 7472 29p 74141(%7441)73p

TRANSISTORS & DIODES

Price each	MATCHING 16p
AC127 & 128 16p	INS. BUSH SET10p
AC187 & 188 19p	
AD149 43p	TIP 41 70p
AD161 & 162 33p	TIP 42 88p
BC107 & 108 9p	TIP 2955 90p
BC109 10p	TIP 3055 55p
BC147/8/9 10p	TIS43 8ee 2N2646
BC157/8/9 ·12p	ZTX109&301 13p
BC167/8/9 12p	1N4001 4p
BC177/8/9 18p	1N4004 & 7 7p
BC182/3/444L10p	1N4148 & 914 4p
BC212/3/4A4L11p	2N697 14p
BCY70/1/2 17p	2N70688 11p
BD131 & 132 39p	2N2646 UJT 32p
BFR51	2N2904 & 5 20p
BFR50/51 23p	2N2926royg 9p
BFR50/51 23p	2N3053 17p
BFR88 250V 29p	2N3055 115W 37p
	2N3563 & 64 16p
BEY50/1/2 15p	2N3614 49p
BSX19/20/21 16p	2N3702 & 3 9p
MJE2955 90p	2N3704 & 5 10p
MJE3055 65p	2N3706 & 7 9p
мРU131 PUT 49p	2N3708 & 9 8p
OA91 OA81 6p	2N3710 & 11 10p
OA81 & OA91 6p	2N3819E FET 16p
TIP 29 & 30 52p	2N3823E FET 17p
T1P 31 # 32 69p	2N3904/5/6 15p
FHIL SELECTION I	N OUR FREE LISTS,

NEW TRAMPUS FULL SPEC PAKS

1A/50V SCR 36p TAG1/400, 55p C106 & 7 SCR D1 4A/400V 53p SC146D TRIAC 10A 400V BZY88 400mW ZENER DIODES 9p BRIDGE RECT 1A 50V 20p BR100 DIAC 25p

VEPO
VERO PINSX36 28p.
COPPER CLAD VEROBOARD 0.1"

21"x5" 29p 21x31" 26p.31x31"31p. 31"x5" 31p 31x 17" £1.50

DIL IC's BOARDS 6x4 1" £1.50 24 way edge connector 6Op. 36 way 90p. PLAIN 3{"x17" f1. FACE CUTTER 45p.FEC ETCH PAK 5Op

PRINTED CIRCUIT BOARD KIT 11.69
DECON NO MESS ETCH PAK MEW 699
DECON DESOLDER BRAID REEL 599 HEATSINKS

5F/T05 & 18F/T018 5p ea.TV4 15p TV3/T03 16p.EXTRUDED 4" 4Y1 29p TGS308 GAS DETECTOR £1.80 ea. LOGIC PROBE TTL TESTER PEN 65

CAPACITORS

CERAMIC 22pf to 0.1uf 50v 5p. ELECTROLYTIC:10/50/100 uf in 10v 5p.25v 6p.50v 8p.2uf/10v 5p 1000 uf/25v 18p.200/500 25v 9p POTENTIOMETERS (POTS) AB or EGIN LIN or LOG ROTARY 13p, SWITCH 14p DUAL 45p.SLIDERS 29p.STEREO 57p KNOBS 7p. PRESETS 6PRESISTORS 13p

SWITCHES: SPST 18p. DPDT 25p. DIN PLUGS ALL 12P, SOCKETS 10P, ALI CASES AB5/AB7 50P.AB13 65P TRANSFORMERS 1A 6v6v or 12v12v Only £1,34.100mA type CT 75p.

OIL sockets

TEXAS GOLD LOW PROFILE ea 8,14,& 16 PIN 13p

SOLDERCON STRIPS: 100 PINS 50p.1K £3.



WW-114 FOR FURTHER DETAILS

HART ELECTRONICS

Audio Kit Specialists since 1961



BAILEY/BURROWS/QUILTER PRE AMP This is the tone control section of the best pre-amp kit currently available. Consider the advantages:—"First quality fibreglass printed circuits with roller tinned finish and all component locations printed on reverse. "Low noise carbon film and metal film resistors throughout. "Finest quality low-noise ganged controls with matched tracks and shafts cut to length." "Well engineered layout for total stability. "Special decoupling and earthing arrangements to eliminate hum loops. "Controls, switches and input sockets mount directly on the boards to TOTALY ELIMINATE wiring to these components. (We know of one pre-amp kit which claims its controls mount directly on the board—and so they do, by their shaft bushes! You still have to wire them up!!)

to wire them up!!)

*We incorporate the Quilter modification which is most important as it reduces distortion and increases the bass and treble control range.

As can be seen from the photograph the tone control unit is very slim (only 1½" from front to back) and may therefore be used in many other applications than our Bailey metalwork which it is designed to fit.

METALWORK AND WOODEN CASES These have been under review for some time: please send for latest information.

METALWORK AND WOODEN CASES These have been under review for some time: please send for latest information. F.M. TUMER This latest addition to our range is designed to offer the best possible performance allied to the ease of operation given by push button varicap tuning. We have taken great care to look after the constructors' point of view and there are no coils to wind, no RF circuits to wire and no alignment is required, in fact the whole unit can be easily completed and working in an evening as there are only 3 transistors, one IC and two ready built and aligned modules comprising the active components. We have abandoned the concept of having a tuner as large as the amplifier and this new unit has a frontal size of only 1½ in. X 4 in. It can be mounted on the side of our Balley amplifier metalwork thus turning it into a tuner/amplifier whilst only increasing its width by 1½ in. Cost of tuner chassis (no case) is £22 for mono. £25.45 for stereo. Metal case £3.55. An extended wooden case to fit tuner and amplifier will be offered shortly.

STUART TAPE CIRCUITS Our printed circuits and components offer the easy way to convert any suitable quality deck into a very high quality Stereo Tape unit. Input and output levels suit Balley pre amp. Total cost varies but around £35 is all you need. We can offer tape heads as well if you want new ones.

All above kits have (fibrealass PCB's Prices exclude VAT but P&P is included.

All above kits have thereglass PCU's. Prices exclude VAI but P&P is included.

FURTHER INFORMATION ON ALL KITS FREE if you send us a 9 in, x*4 in, S.A.E.

REPRINTS Post free, no VAT.

Bailey 30W 18p.

STUART TAPE RECORDER All 3 articles under one cover 30p.

BAILEY/BURROWS/QUILTER Preamp circuits, layouts and assembly notes 15p.

Penylan Mill, Oswestry, Salop

Personal callers are always welcome, but please note we are closed all day Saturday







SQ QUADRAPHONIC DECODERS

SQ the leading quadraphonic system, designed by CBS engineers, offers not only 4 charnel ambiophony from the fast expanding range of SQ encoded discs but also immensely increased depth and fullness of sound from standard stereor recordings too.

Feed 2 channels (200–1000mW as obtainable from most pre-amplifiers) into your choice of any of our 3 decoders and take 4 channels out with no overall signal level reduction. On the logic enhanced decoders Volume Frontiers and the first properties of the standard properties of the standard properties on each for evolte 4 gang units!

These state-of-the-art circuits, used under licence from CBS, are offered in kit form comprising first grade components only—first glass circuit boards of professional quality designed for edge connector insertion, all resistors 28 metal oxide, all polystyrene and polycarbonatic capacitors 5% or better and in decoder L2 ultra low nose IMPS A18–0 GBB typ) transistors used in each amplifying stage.

M Basic matrix decoder with fixed "10–40" blend 10 Resistors, 14 Capacitors, 1 integrated Circuit, Printed Circuit Board, 85% of the decoder with fixed "10–40" blend 10 Resistors, 14 Capacitors, 1 integrated circuit, Printed Circuit Board, 85% of the decoder with fixed "10–40" blend 10 Resistors, 14 Capacitors, 1 integrated circuit, Printed Circuit Board, 85% of the decoder with fixed "10–40" blend 10 Resistors, 14 Capacitors, 1 integrated circuit, Printed Circuit,

L1 Full logic controlled decoder with 'wave matching' and 'front back logic' for enhanced channel separation using three specially designed Integrated Circuits, 24 Resistors, 42 Capacitors, 3 Integrated Circuits, Printed Circuit, 24 More advanced full logic recorder, with 'separation using three specially designed Integrated Circuits, 24 Resistors, 42 Capacitors, 3 Integrated Circuits, Printed Circuit, 24 More advanced full logic recorder, with 'separation's printed Circuits, Printed Circuit, 24 More advanced full logic recorder, with 'separation's printed Circuits, Printed Circuit, Printed Circuits, Printed Circuit, Printed Ci

Board, £19.80.

12. More advanced full logic decoder with 'variable blend', extended frequency response, increased front-back separation, 43 Resistors 44 Capacitors, 3 Integrated Circuits, 9 Transstors, 6 Diodes, Printed Circuit Board, £28.20.

All kits include IC Sockets and construction notes, Prices include CBS licence fee.

Please write for further details in FREE LIST.

United Kingdom: Post Free, Please add 25% VAT. Overseas; No VAT. Please, add (per kit) £2.00 p & p AIR MAIL or £1.00 p & p SURFACE MAIL.



WW-090 FOR FURTHER DETAILS

The people for component bargains



ORIGINATORS OF PRE-PACKED COMPONENTS IN BRITAIN — AND STILL LEADING!

AUDIO MODULES — today's most challenging values!

POWER AMPS



Compact I.C. amp. 3 watts R.M.S. Single channel (mono). On P.C.B. size 3½"x2". Needs 10-20V supply. £1 75

SS103-3

Stereo version of above. (Two I.Cs.)

£3.25



NEW! SS105 Mk. 2

A compact all-purpose power amp. Size $3\frac{1}{2}$ "x2". Useful 5w output (mono) into 3Ω using 12V. Excellent value. Two 20w at 12V 4 p.a.

Similar in size to SS105 but will give 10w.output into 4Ω using 24V (mono). Two in stereo give first-class results, suitable for many domestic applications. £2.75

the SS120 gives 20w R.M.S. into 4 ohms Now — the SS120 34V. Size 3½" x 2

SS140*



Beautifully designed. Will give up to 40w R.M.S. into 4Ω . Excellent S.N.R. and transient response. Fine for P.A., discouse, etc. Operates from 45V DC. Two in bridge formation will give 80w R.M.S. into 8Ω.

PRE-AMP/CONTROL MODULES

Active tone control to provide Bass and Treble (stereo). With

SS101

Pre-amp for stereo ceramic cartridges, radio and tape. £1,60

Pre-amp for low-output stereo magnetic cartridges, radio and tape £2.25

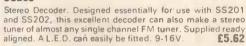
BUILD A STEREO F.M. TUNER WITH THESE MODULES

SS201

Front End assembly, Ganged tuning with well engineered slow-motion geared drive in robust housing. A.F.C. facility. Requires 7-10V. Excellent sensitivity. 88-108mHz. £6.25

I.F. Stage (with I.C.). Designed to use with SS201 uses I Carefully checked before despatch. For 9-16V.

SS203



SAVE £5 ON THE S/S TUNER

By buying Units SS.201, SS.202 and SS.203 together, the price is £12.12 — a genuine saving of £5 on this very efficient tuner. £12.12







SPECIAL

OFFERS
LM 380 AUDIO IC
(Marked SL60745). Brand
new and to spec. 3 watts
R.M.S. out. With data.

£1.00 2 X SN 7490. Brand new 1.C. to spec. decode counters. £1.00

3 X SN /400 Quad 2 input Nan gate ICs *50p

SUNDRY

SUNDRY
P.1 PAK — Approx. 170 short-lead semi-conductors and components. PNP, NPN, diodes, rectifiers, etc. on ex-computer panels. At least 30% factory marked. Some data supplied. '50p. UHF 625 line tuner, rotary. £2.50. Rev Counter (for cars) (8%). £1.00. Books by Bernard's Publications, Newnes-Butterworth's, etc.

THE FREE CATALOGUE

New edition better than ever. It's your's for free and well worth getting — only please send large S.A.E. with 10p stamp if we have to post it to you.

V.A.T. - IMPORTANT

Rates quoted in good faith in accordance with Customs & Excise rulings. In the event of overpayment by customers the difference will be credited.

marked.

TP23 Twenty NPN Silicon uncoded T05. Similar to BFY50/2. 2N696, 2N1613, etc. Complementary to TP24.

TP24 Twenty PNP Silicon, uncoded T05. Similar to BFY64. 2N2904/5.

TP29 8 nower diodes 400V 1.25A TP29 8 power diodes 400V, 1.25A Silicon FST 3/4.

TP SELECTION

TP5 20 Transistors, PNP Germanium, Red Spot A.F.
20 Transistors, PNP Germanium, White spot RF.
1 2N174 150w 80Vce Power Transistor, with mounting assembly.
TP19 100 diodes, mixed Germanium, Marked Certa Marked Un.

Gold-bonded, etc. Marked/Un-

NEW RANGE TRANSISTOR & COMPONENT PACKS UT SELECTION

UT1 50 PNP's Germanium, AF & RF

UT2 150 Germanium diodes, min.

100 Silicon diodes, min. glass, similar to IN914, IN916.

'40 250mW Zener diodes OAZ '240 range; average 50% good.

30 Silicon rectifiers 750mA mixed voltages, Top Hats, etc. UT7

UT9 40 NPN Silicon planers. Similar to 2N3707-11 range. Low noise

UT12 25 2N3702/3 Transistors, PNP Silicon, Plastic to 93

CP1 Mixed bag of capacitors — Electrolytic, Paper, Silver Mica (Approx. 150 — sold by weight).

CP2 200 (approx.) Resistors, various types, values, watts. (Sold, by weight.)

CP3*40 Wire-wound resistors, mixed.

CP4 12 pots — pre-set, w/wound, carbon, dual, with/without switches — all mixed.

CP7 Heat sinks, assorted. To fit SO-2 (OC72) TO-1 (AC128), etc.

ALL ABOVE PACKS — 60p EACH.TP Tested & Guaranteed; UT Untested, unmarked; CP Components.

CAPACITOR DISCHARGE IGNITION KIT

Simple to assemble and fit. Improves car performance, saves on fuel. P/P 30p.

BI-PRE-PAK X-HATCH GENERATOR MK. 2



Four-pattern selector switch 3" x 5 1/4" x 3"

Ready-built and tested In kit form £7.93

Please add 33p for postage and packing. Is invaluable to industrial and home user alike. Improved circuitry assures reliability and still better accuracy. Very compact; self-contained. Robustly built. Widely used by TV rental and other engineers. With reinforced fibreglass case, instructions, but less batteries. (Three U2 type required.)

TV SIGNAL STRENGTH METER*

kit ås described in "Television" £19.50 plus 40p for P&P

SS300 POWER SUPPLY STABILISER

Add this to your unstabilised supply to obtain a steady voltage from 12 to 50V for your audio system, workber Money saving and very reliable. £3 25

PLASTIC POWER TRANSISTORS

4U VVAII	ZILICOM			
Туре	Polarity	Gain	VCE	Price
40N1	NPN	15	15	20p
40N2	NPN	40	40	30p
.40P1	PNP	15	. 15	20p
40P2	PNP	40	40	30p
OO MAATT	SILICON *			
Type	Polarity	Gain	VCE	Price
90N1	NPN	15	15	25p
90N2	NPN	40	40	35p
90P1	PNP	15	15	25p
90P2	PNP	40	40	35p

If you prefer not to cut coupon out, please mention WW8 when writing ------

TERMS OF BUSINESS:
VAT at 25% must be added to total value of order, except for items marked ° or [8%], when VAT is to be added at 8%, No VAT on overseas orders, POST & PACKING Add 22p for UK orders except where shown otherwise, Minimum mail order acceptable—EL, Overseas orders, add £1 for postage. Any difference will be credited or charged. PRICES Subject to alteration without notice. AVAILABILITY All items available at time of going to press when every effort is made to ensure correctness of information.

222 224 WEST ROAD, WESTCLIFF-ON-SEA, ESSEX SSO 9DF. TELEPHONE: SOUTHEND (0702) 46344.

To BI-PRE-PAK, 222-224 WEST ROAD WESTCLIFF-ON-SEA, ESSEX

Please send

for which | enclose

NAME

ADDRESS

inc. VAT

FOUNDED IN 1959

VALVE MAIL ORDER CO. 16a Wellfield Rd., London, SW16 2BS Tel: 01-677 2424 Telex: 946 708

	lei: Ui	-0// 2424	ICICA	. 540	700.	
VALVES ECH35 1.50 EZ80 0.30 PEN45DD AZ31 0.50 ECH42 0.85 EZ81 0.31 AZ41 0.70 ECH83 0.50 EZ91 0.30 0.51 PEL200 0.75 AZ41 0.70 ECH83 0.50 GZ93 0.55 PL36 0.52 AZ41 0.70 ECH83 0.50 GZ93 0.55 PL38 0.52 AZ94 0.75 PL200 AZ94 0.75 PL200 AZ94 0.75 PL200 AZ94 AZ94	UL44	INDUSTRIAL VALVES	6067 60072 60073 60074 6080 6097C 6130 6136 6189 6197 6201 6202 6203 6205 63402 6442 6463 6550 6807 6923 6939 7193 7203 7366 8013 8013 8015 8019 9001 9002 9003 9004 90005	CV.132 CV.133 CV.135 CV.136 CV.136 CV.137 CV.138 CV.140 CV.144 CV.160 CV.173 CV.187 CV.188 CV.190 CV.220 CV.261 CV.273 CV.284 CV.286 CV.287 CV.315 CV.337 CV.342 CV.345 CV.354 CV.354 CV.3554 CV.3554 CV.3554 CV.3554 CV.3554 CV.3555 CV.377 CV.	CV3986 CV3988 CV3998 EF55 CV3999 EF804 CV3999 EF804 CV3999 EF804 EF55 EF804 EF55 EF804 EF960 EV4001 EL91 CV4002 EN30 EV4003 EN31 CV4004 EN31 CV4006 ESUT4 CV4007 ESUT6 CV4008 ESUT7 CV4001 F6057 CV4001 F6067 CV4012 F6061 CV4012 F6061 CV4013 F6063 FX212 CV4016 FX219 FX225 CV4016 CV4019 G180/2M G180/2M G180/2M G180/2M G180/2M G180/2M GTR120W GTR150MS GTR120W GV4023 GTR150MS GTR120W GV4024 CV4025 CV4025 CV4026 CV4033 GTR150MS GTR120W GV4034 CV4028 CV4026 CV4026 CV4035 CV4036 CV4036 CV4046 M8080 CV4059 M8080	OD3 OG3 OG3 OZ4 OZ4 OZ4A PTI5 QA2400 QA2403 QA2406 QA2406 QA2406 QA2407 QB3/300 QB3-5-750 QB4-1100 QF41 QF45 QV02-6 QV03-10 QV03-10 QV04-15 QV06-40 QV03-20A QV04-15 QS75/20
AC107	197 0.16 3N141 0.81 SN7480 0.87	3B/240M SEA8 4242A	13201A A1834 A2087 A2134 A2293 A2426 A2521 A2900 ACT6 ACT9 B1C IE BS90 BS156 BT5 BT35 BT45 BT45 BT45 BT79 BT83 SW C1C CV5 CV26 CV26 CV28 CV31 CV31 CV45 CV32 CV45 CV32 CV45 CV33 CV74	CV492 CV493 CV177 CV808 CV1072 CV1072 CV1076 CV1092 CV1219 CV1343 CV1476 CV1476 CV1477 CV1478 CV1480 CV1481 CV1482 CV1832 CV1833 CV1835 CV1833 CV1835 CV1835 CV1831 CV155 CV2160 CV2179 CV2235 CV2237 CV2238 CV2252 CV2522 CV3522 CV3729	CV4502 M8082 CV4503 M8083 CV4504 M8091 CV4506 M8096 CV4507 M8096 CV4507 M8096 CV4507 M8096 CV50004 M8100 CV6008 M8136 CV6004 M8100 CV6008 M8136 CV6045 M8137 M8141 DA41 M8142 DA42 M8144 DA412 M8144 DA100 M8149 DET22 M8167 E80C M8163 E80FC M8179 E80L M8204 E81L M8212 E82CC M8223 E83F M8224 E83CC M8223 E83F M8224 E83CC M8223 E99C M8237 E91H M8245 E90L M8237 E91H M8245 E90C ME1400 E180C E180CC E180C ME1400 E1650 OA3 ECC35 OA4G ECF804 OB2 EF50 OB3	OV04-7 OV05-25 OV06-20 OY3-125A OY4-250A OY4-250A OY4-400A R10 R17 R18 S11E12 S130P STV280/80 SU41 SU42 TD03-10 TT15 SU42 TD03-10 TT15 TT240 U17 U19 U27 VLS631 Z300T Z759 Z803U
BCY33 0.38 OA10 0.40 IN4003 0.8 2N BCY34 0.45 OA79 0.10 IN4004 0.8 2N BCY70 0.18 OA81 0.18 IN4005 0.10 2N BCY71 0.22 OA91 0.7 IN4006 0.12 2N BCY72 0.15 OA200 0.08 IN4007 0.12 2N	823 0.50 SN7472 0.38 SN74197 1.20 8903 0.15 SN7473 0.41 SN74198 2.77	VAT VALVES &	-		SCILLOSCOPE TUBES	l'S
	904 0.20 SN7474 0.42 SN74199 2.52 1905 0.25 SN7475 0.59	TRANSISTORS 25	0/0	TYPE OG	7-5, VCR 139A, CV 15	26

Terms of Business: Mon. to Sat. Open for callers 9 a.m. to 5 p.m. Closed Sat. 1 p.m. to 3 p.m. Express postage 12p for one valve; 2p each additional valve. Express postage: 12p per order for transistors. All orders over £5 post free. (Full valve availability list on request, S.A.E.). Prices correct when going to press. This applies to the U.K.

INTEGRATED **CIRCUITS 8%**



Audio Connectors

Broadcast pattern jackfields, jackcords, plugs and jacks.

Quick disconnect microphone connectors Amphenol (Tuchel) miniature connectors with

Hirschmann Banana plugs and test probes XLR compatible in-line attenuators and reversers.

Low cost slider faders by Ruf.

Future Film Developments Ltd. 90 Wardour Street London W1V 3LE 01-437 1892/3

WW-078 FOR FURTHER DETAILS

8 DECADE RESISTANCE BOX

Price £8.00 P & p 25p add VAT 8%

SPECIAL OFFER



TIME ELECTRONICS LTD. **Botany Industrial Estate Tonbridge, Kent** Tel. Tonbridge (07322) 5993 (3 lines)

WW-043 FOR FURTHER DETAILS



Why hunt around when there's Catalogue 7 issue no 3?

UP-DATED PRODUCT & PRICE INFORMATION REFUND VOUCHER

We have made it just about as comprehensive and up-to-the-minute as possible. Thousands of items from vast ranges of semi-conductors including I.C.s to components, tools, accessories, technical information and diagrams are included as well as a refund voucher worth 25p for spending on orders list value £5 or more. SEND NOW FOR YOUR COPY BY RETURN. It's an investment in practical money-saving and reliability!

+F V PRICE STABILIZATION POLICY

This is one of reviewing prices every 3 months rather than trying to keep up with day by day changes as they occur. We have in fact held prices for two such periods (Jan. 1-July1) and our next price review is due October 1st.

+E V. DISCOUNT PLAN

Applies to all items except the few where prices are shown NETT. 5% on orders from £5 to £14.99; 10% on orders value £15 or more.

+ FREE POST & PACKING

er £2 (except Baxandall cabinets). If under there is an In UK for pre-paid mail orders over additional handling charge of 10p.

+ QUALITY GUARANTEE

All goods are sold on the understanding that they conform to makers' specifications. No rejects, seconds or sub-standard merchandise.

ELECTROVALUE

28 ST. JUDES RDAD, ENGLEFIELD GREEN, EGHAM, SURREY TW20 OHB Telephone Egham 3603. Telex 264475. Shop hours: 9-5.30 daily, 9-1 p.m. 3 NORTHERN BRANCH: 680 Burnage Lane, Burnage, Manchester M19 1 NA

Telephone (061) 432 4945. Shop hours: Daily 9-5.30 p.m., 9-1 p.m. Sats.
U.S.A. CUSTOMERS are invited to contact ELECTROVALUE AMERICA. P.O. Box 27, Swarthmore PA 19081

SINCLAIR CALCULATORS

Cambridge £9.95. Cam Mem £14.10. Scientific £14.10. Oxford 100 £9.95. Oxford 200 £15.90. Oxford 300 £22.98. Mains units (state model) £3.65.

µDeCA £4.55 µDeCB £7.85

S-DECS AND T-DECS

K carriers:—
16 dil: plain £1.18
With sockel £2.21
10705: plain £1.09. With sockel £2.08

SINCLAIR

AMPLIFIERS

IC20 10+10W stereo amp. kit with free booklet and printed circuit £8.58. IC20

SINCLAIR PROJECT 80

SINCLAIR PROJECT 80
AFU £7.55 FM tuner £13.25
Z40 £5.75 Stereo decoder £8.55
Z60 £7.10 Trans. for PZ8 £5.40
016 £9.71 Stereo 80 £13.25
PZ5 £6.50 Project 805 £38.22

CBM CALCULATORS
774D 7 digit-4 function model £5.99
385R 8 digit rechargeable with charger

£10.99 8120D £20.95 SR9120D £26.95. SR6120R £35.95. SR4148R £43.95. Mains unit for D models £2.95

PZ20 power supply kit for above £5.91.

VP20 volume, Jane control and preamp ldt £6.79.

Mai

SEND S.A.E. FOR FREE DATA

BATTERY ELIMINATORS

6-WAY SPECIAL The most versatile battery eliminator ever offered. Switched output of 3, 4½, 6, 7½, 9 12V at 500mA €5.45



RADID MODELS 50mA with poppett battery terminals for radios, elc. 6V £4.05 9V £4.05 Double 4% + 4% V €4.43 6+6V £4.43

9+9V £4.43

CASSETTE MAINS UNITS
7½V output complete with 5 pin DIN plug
to run cassette tape recorders from the AC

IC12 Amplifier 6W IC audio amp with free data and printed circuit £4.10.

PZ6 €8.70 PZ8 €8.20

DELUXE KIT FOR IC12

Includes all parts for the pcb and vol, bass and treble controls for mono version £2.52. Stereo version with balance controls £5.20.

IC12 POWER UNIT Supplies 28V 0.5 amp £4.77

IC12 PREAMP KITS

Type 1 for magnetic pick-ups, mics and tuners. Mono model £2.15. Stereo £3.70 Type 2 for ceramic or crystal pick-ups. Mono £1.27. Stereo £2.33.

SEND S.A.E. FOR FREE DATA

Prices include post and VAT. Official credit orders from schools, etc., welcome. No VAT charged on overseas orders. All prices are special offers.

SWANLEY ELECTRONICS P.O. BOX 68, SWANLEY, KENT BR8 8TQ

WW-067 FOR FURTHER DETAILS

ALL EX-STOCK - SAME

MAINS ISOLATING

PRI 120/240V SEC 120/240V

CENTRE	TAPPED	AND SCR	FENED
Ref.	VA		P&P
No.	(Watt	s) £	р
07	20	2.80	38
149	60	4.37	45
150	1D0	4.89	45
151	200	8.13	53
152	250	9.83	73
153	350	11.88	73
154	500	13.65	91
155	750	20.51	BRS
156	1000	29.15	BRS
157	1500	33.23	BRS
158	2000	37.07	BRS
*116 or	240 sec	only	

12 and/or 24-VOLT

Ref.	Α	MP	S		P&P
No.	12v		24v	3	р
111	0.5	0.25		1.35	23
213	1.0	0.5		1.74	30
71	2	- 1		2.29	38
18	4	2		2.86	38
70	6	3		4.12	45
108	8,	4		4.56	45
72	10	5		5.14	53
116	12	6		5.52	53
17	16	8		7.28	60
115	20	10		10.39	73
187	30	15		13.59	83
226	60	30		16.83	BRS

30 VOLT RANGE

SECONDARY TAPS 0-12-15-20-25-30 Amps £ 0.5 2.40 3.49 4.53 5.13 6.41 7.16 6.0 8.0 9.87 9.90

50 VOLT RANGE

0-19-25-33-40-50							
Ref. No.	Amps.	£	P8.P				
102	0.5	2.58	30				
103	1.0	3.38	38				
104	2.0	4.68	45				
105	3.0	5.81	53				
106	4.0	7.60	67				
107	6.0	12.10	67				
118	8.0	12.98	85				
119	10.0	16.99	BRS				

60 VOLT RANGE

0-24-30-40-48-60							
Ref. No.	Amps	£	P&P				
124	0.5	2.33	38				
126	1.0	3.41	38				
127	2.0	5.08	45				
125	3.0	7.52	60				
123	4.0	8.75	67				
40	5.0	9.75	73				
12Q	6.0	11.30	85				
131	8.0	15.00	BRS				
122	10.0	17.52	BRS.				
189	12.0	19.98	BRS				

AUTO TRANSFORMERS

Ref. No.	VA (Watts	AU1	TO TAPS		P&P p
113	20	0-115-21	10-240	1.67	30
64	75	0-115-21	10-240	2.90	38
4	150	0-115-21	10-220-240	4.12	45
66	300			5.82	53,
67	500			8.82	67
84	1000			13.68	91
93	1500		- 0	18.11	BRS
95	2000			24.20	BRS
. 73	3000	"_		35.09	BRS

SCREENED MINIATURES

Volts

P& P

HIGH VOLTAGE

PRI 200/220 OR 400/440

SEC 100/120 OR 200/240							
			P&P				
VA	Ref.	£	P				
60	243	4.37	63				
350	247	10.41	75				
1000	250	27.06	BRS				
2000	252	41.07	BRS				

SPECIAL OFFER

Cased Isolator Transformer. 1KVA, PRI 240v, sec. 115v Few only £33.50. BRS.

Ref.

 Ref.
 mA
 Volts
 £

 238
 200
 3-0-3
 1.54

 212
 1A1A
 0-6, 0-6
 1.84

 13
 100
 9-0-9
 1.41

 235
 330.330
 0-9, 0-9
 1.56

 207
 500.500
 0-8-9, 0-8-9
 1.92

 208
 1A1A
 0-8-9, 0-8-9
 3.30

 236
 200, 200
 0-15, 0-15
 1.43

 214
 300, 300
 0.20, 20
 1.93

 221
 700 (DC)
 20-12-0-12-20
 2.17

 206
 1A 1A
 0-15-20, 0-15-20
 3.46

 203
 500, 500
 0-15-27, 0-15-27
 3.05

 204
 1A 1A
 0-15-27, 0-15-27
 3.85

 5112
 500
 12, 15, 20, 24, 30
 1.88
 30 38 38 38 38 37 CASED AUTO. TRANSFORMERS nput and USA 2-pin outlets 38p. Ref. 113W 54p. Ref. 4W. 8P 80p. Ref. 67W. 240v mains lead input 20VA £3.23, P&P 38p. 150VA £6.07, P&P 54p. 500 VA £10.45, P&P 80p. 1000 VA £17.51 BRS. Ref RAW

PLUS

BRIDGE

RE	CTI	FIE	RS
50v 100v 200v 400v	2A 2A 1A 4A		35p 40p 45p 65p
600v PM7A6	2A 500v P&P		50p €2.35

METERS

AV08 Mk. 5	£50.80
AV072	£19.75
U4313*	£13.85
U4315*	£11.80
'(USSR), inc. steel	

MAGNETIC TO CERAMIC CARTRIDGE CONVERTER perating Voltage 20/45v ONLY £2.65 p&p 18p

HIGH QUALITY MODULES 3 watt RMS Amplifier 5 watt RMS Amplifier 10 watt RMS Amplifier 25 watt RMS Amplifier £2.30 £2.65 £2.95 £3.95 25 watt RMS Amplifier
Pre-Amp for 3-5-10w
Pre-Amp for 25w
Power Supplies for 3-5-10w
Power Supplies for 25w
Transformer for 3w
Transformer for 5-10w
Transformer for 25w
P&P Amps/Pre-Amps/Power Supplies £4.08 £13.20 88p £3.00 £1.48 £2.13 £2.60 18p 37p P&P Transformers

> POWER UNITS CC12-05. Output switched. 3-4-5-6-7.5-9-12v at 500mA £4.08. P&P 30p

PLEASE ADD VAT AFTER P&P ELECTROSIL AND SEMICONDUCTOR STOCKISTS.— CALLERS WELCOME (MON.-FRI.) OR SEND STAMP FOR LISTS

Barrie Electronics Ltd.

3,THE MINORIES, LONDON EC3N 1BJ TELEPHONE: 01-488 3316/8

NEAREST TUBE STATIONS: ALDGATE & LIVERPOOL ST.

ANTENNAS



EACH ANTENNA WE MAKE IS BACKED BY 20 YEARS OF CONTINUOUS DEVELOPMENT AND MANUFACTURING EXPERIENCE. OUR FIXED ANTENNAS CARRY A 5-YEAR REPLACEMENT WARRANTY. YOU PAY NO MORE FOR THE RELIABILITY AND PERFORMANCE THAT THIS EXTRA QUALITY BRINGS, YOU WILL PROBABLY FIND THAT WE ARE LESS EXPENSIVE THAN YOUR USUAL SUPPLIERS. ARE YOU SATISFIED WITH YOUR PRESENT DELIVERIES? WE SPECIALISE IN FAST EXPORT SHIPMENTS, OUR **RANGE OF COMMUNICATIONS** ANTENNAS INCLUDES BOTH FIXED AND MOBILE - SO WHY NOT DROP US A LINE FOR A **OUOTATION AND A COPY OF** OUR LATEST CATALOGUE.

TELECOMMUNICATIONS LTD

FINGLAS, DUBLIN 11, IRELAND **TELEPHONE 342044 TELEX 4313**

WW-013 FOR FURTHER DETAILS

PRICES * RCA SLASH PRICES * RCA SLASH PRICES * RCA CMOS from the leading manufacturers at the new manufacturers' 1 off prices

SINTEL for CMOS

_		_		_		_				
	CD400DAE	0.17	1 CD4021AE	0.83	CD4039AD	7.47	CB4057AD	20.35	CD4082BE	0.18
	CD4001AE	0.17	CD4022AE	0.79	C04040AE	0.88	- CD4059A0	10.64	CD40858E	0.57
	CD4002AE	0.17	CD4023AE	0.17	CB46418E	0.69	CD40GOAE	0.92	CD40868E	0.57
	CD4006AE	0.97	CD4024AE	0.64	CD4042AE	0.69	C04061AD	16.43	CD4093BE	0.66
	C04007AE	0.17	C 04025AE	- 0.17	CB4043AF	0.83	CD4062A7	7.33	CD40958E	0.86
	CD4008AE	0.79	CD4026AE	1.42	CD4044AE	0.77	CD40638E	0.90	CD40968E	0.86
	CD4009AE	0.75	CD4027AE	0.46	CD4045AE	1.15	CD4066AE	0.58	C040998E	1.50
	CD4010AE	0.46	CD4028AE	0.74	CD4046AE	1.10	CD40688E	0.18	CD45018E	0.32
	CD4010AE	0.17	CD4029AE	0.94	CD4847AE	0.74	- CD4069BE	0.18	CD4502BE	1.02
			CD4030AF	0.46	CD4048AE	0.46	CD4070BE	0.18	CD45088F	4.20
	CD4012AE	0.17	CD4031AE	1.81	CD4040AE	0.46	C04071BE	0.18	CD45108E	1.26
	CD4013AE	0.46	CD403TAE	0.88	CO4050AE	0.46	CD4072BE	0.18	CD45118E	1.95
	CB4014AE	0.83					CD4073BE	0.18	CD45188E	1.03
	C04015AE	0.83	CD4033AE	1,14	C04051AE	0.77	CD4075BE	0.18	CD45700E	1.03
	CD4016AE	0.46	C 04034AD	- 7.83	CD4052AE	0.77				1.18
	CD4017AE	0.83	CO4035AE	0.97	CD4053AE	0.77	C040768E	1.27	C045328E	0.74
	CB4018AE	0.83	CD4036AD	7.47	CD4054AE	0.95	CD4077BE	0.18	CD4555BE	
	CD4019AE	0.46	CD4037AE	0.78	CD4055AE	1.08	CD40788 £	0,18	DCD45858E	1.45
	CD4020AE	0.92	- CD4038AE	0.88	C04056AE	1.08	CD4081BE	0.18	1	

CONCORE 0.92 | CONTROL 0.881 (DANSBAR 1.08 | DANSBAR 0.92 | CONTROL 0.881 (DANSBAR 0.881 | CONTROL 0.881 | CON

COMMON CATHODE LED

	DIS	171	LA.	12			
DL704E	0.3"					only 8!	ā
FND500						£1.5	
MAN3N	0.13					48	3p
DL33MF	ИВ 3 d	igs	in	DI	L	£1.2	25

BUILD A SIMPLE CLOCK 5LT01 4 digit 0.5" display + AY51202 new clock IC + suitable transformer: all for £13.10. (Only other compon-ents needed are 20 R's, 5 C's, 6 D's, 3 Sws).

MK50253 4 or 6 digit 12 or 24 hr Alarm Clock IC with snooze £5.60 MK50206 4 digit 12 hr clock and programmable appliance timer £11.50 MK5030M CMOS watch IC for LED display with date and seconds £19.50 M M5314 4/6 digit 12/24 hr clock £4.44, AY51224 4 digit clock £4.25


HARDWARE

MARDWARE
SOLDERCON PINS for Lowest Cost IC sockets for TTL. CMOS, IC's displays. Strip of 100 for 50p. 400 for £2. 1000 for £4. 3000 for 10.50 LSI Sockets (Soldercon Pins with nylon supports) 22, 24, 28 or 40 pin 30p. 20 way Colour-Coded Flexible Flat Cable £1 per m. £8.50 for 10m 7-way Boas Switch: 7 ultra-min. toggle sws in 14 pin DIL £2.60 ADD VAT AT 8% — new 25% rate does not apply to any of the above goods 15p P&P on orders under £3. All orders processed on the day of receipt Official orders welcomed, written, phoned or telexed, from Polys, Univs. Schools, Govt. Dept. Nat. Inds. Rated Cos: Faatest delivery for R & D. Exports: No VAT. 35p (Europe), £1 (Overseas) for Air Mail P&P. Full Price List and Data with any order, or free on request

SINTEL 53c Aston Street, Oxford
Tel: 0865 43203. Tix: 837650 A/B ELECTRONIC OXFD

RADFORD HD250

High Definition Stereo Amplifier



A new standard for sound reproduction in the home! We believe that no other amplifier in the world can match the overall specification of the HD250.

Rated power output: 50 watts av. continuous per channel into any impedance from 4 to 8 ohms, both channels driven.

Maximum power output: 90 watts av. per channel into 5 ohms.

Distortion, preamplifier: Virtually zero (cannot be identified or measured as it is below inherent circuit noise.)

Distortion, power amplifier: Typically 0.006% at 25 watts, less than 0.02% at rated output (Typically 0.01% at 1 Khz)

Hum and noise: Disc,—83dBV measured flat with noise band width 23 Khz (ref 5 mV); -88 dBV $^{\prime\prime}A^{\prime\prime}$ weighted (ref. 5 mV)

Line —85 dBV measured flat (ref 100v) —88d BV "A" weighted (ref 100v)

Hear the HD250 at

SWIFT OF WILMSLOW

Dept. WW

5 Swan Street, Wilmslow, Cheshire (Tel. 26213)

Mail Order and Personal Export enquiries: Wilmslow Audio, Swan Works, Bank
Square, Wilmslow (Tel. 29599)

In stock: All Radford speaker drive units and crossovers, 2D22 preamp, Low Distortion oscillator LD03 and Distortion Measuring set DMS3.

Celestion Dittons get the best out of any system

Buy a really good set of speakers and you've got yourself a better hi-fi system ... buy a set of Celestion Dittons and you've got one of the best!

Whether you already own or are thinking of buying


or are selecting your own individual units, a pair of good speakers will pay dividends in

Some people pay least attention to selecting the speakers. Given first priority they will vastly improve the performance of most systems

Celestion Dittons have a long standing reputation among enthusiasts for their outstanding achievements in high quality sound reproduction.

From left to right, the Ditton 11, 44 and 33.

Visit your Celestion dealer. See the beautiful appearance and hear the new sounds of the very latest Dittons. Full details on request.



Celestion [



Rola Celestion Limited, Ditton Works, Foxhall Road, Ipswich, Suffolk IP3 8JP. Telephone: Ipswich (0473) 73131 Cables: Voicecoil Ipswich. Telex: 98365. Please send full details of Ditton 11 Ditton 33 Ditton 44 (tick impropriate box/boxes)

Name

Address

100 WATTS! HY200

The HY200 is the latest hybrid amplifier from I.L.P. It has been designed to be virtually indestructible lending itself to domestic and industrial applications. Latest design techniques including thermal shutdown make the HY200 the most advanced amplifier of its kind in the World. Only five connections are required, input, output, power lines and earth.

Features:

Short Circuit Protection No External Heatsinking Thermal Shutdown Only Five Connections Low Distortion

Price £21.20 +VAT £5.30 P&P free

Specifications:

Output Power 100 watts R.M.S. into 8Ω Input Impedance 100K Ω Input Sensitivity 500mV R.M.S. Distortion 0.05% Typical Signal: Noise 96dB Power Band Width 10Hz - 45KHz \pm 3dB Power Supply 45-0-45v D.C. at 2 Amps Weight 1 Kilo (2.2lb) Power Supply PSV90 suitable for one HY200 Price £10.56 + VAT £2.64 P&P free

TWO YEARS GUARANTEE ON ALL OUR PRODUCTS

I.L.P. Electronics Ltd, Crossland House, Nackington, Canterbury, Kent CT4 7AD Tel (0227) 63218 Signature_

WW-130 FOR FURTHER DETAILS

MODERN COMMUNICATIONS DEMAND QUALITY COMPONENTS...



SMC Microsystems Corporation

DIL 40-pin Hermetic KR3600ST £12.00

ASCII Keyboard Encoder with 3600 bit ROM and N-Key Rollover.

KR2376ST£11.50

With on-chip oscillator encoder 88 S.P.S.T. Keyboard. Closures to 9-bit (with parity) ASCII Output.

COM2502P £4.65, COM2017P.

£4.75 (11/2 stop bits)

UART - Universal Asynchronous Transmitter/ Receiver. Features: Automatic parity framing and overrun error detection fully independent send/receive - 25KB

COM2601 £16.40

USRT — Universal Synchronous Receiver/Transmitter. 250KB — Automatic Synch. Character send/detect.

DIL 18-pin Hermetic

DIL

24-pin

Hermetic

NMX5010, £6.70

10.channel Multiplexer

COM5016£6.70 Dual Baud-Rate Gen. with on-chip crystal osc., two outputs selected by 4 binary address lines each. Outputs at 16x Baud rate.

DUADS for

SINGLE SUPPLY

Op Amps SG324N £2.25 Comparators

SG339N £3.42 TRANSISTOR ARRAYS

SG3081N/SG3082N£1.35

VIDEO AMPS

SG733CT -£1.76 SG3401N £0.91

Standard Op/Amps

SG741CM £0.59 SG741CN £0.50

Dual Op/Amps

£2.30 SG747CT SG1458M £0.95

Fast Slew Op/Amps

£1.73 SG318M SG7415CM £0.85

MAKES MIL-SPEC DEVICES TOO!

High Voltage Op/Amps

SG1436CT £1.55

Micropower Op/Amp £1.95 SG3250M

Low Drift Op/Amp SG308M

Low Drift Somp Op/Amp SG3118T

MONOLITHIC VOLTAGE REGULATORS

General Purpose +ve

£1.27 SG300T £1,48 SG305N

General Purpose + ve or -ve

SG723CT £0.84

Spot Power +5V SG309K

£2.25 £2.25 SG340K -05

Spot Power + ve £2.25

+5V SG340K -/5 +6V SG340K -06 +8V SG340K -08 +12V SG340K -12

+15V SG340K -15 +18V SG340K -18 +24V SG340K -24

Spot Power -ve £3.60

-5V SG320K - 05 - 5.2V SG320K - 5.2 12

-12V SG320K - 12 -15V SG320K - 15

Dual Tracking Types

£0.95

Phase-Locked

(Monolithic Modern)

(General purpose)

See also TONE

£3.25

£4.10

£15.35

Loops XR-210

XR-215

XR-S200

DECODERS

SG4501AN £1.94 SG3501AJ £4.02 ±15 volts, adjustable

SG3502N ±10-±23 volts variable

Modulators/Multipliers

SG1495J £2.00 £0.83 SG1496T SG3402N £1.40 EXAR

XR-1310P.... XR-1800P £1.75 (Stereo Decoders)

Ouad Line Circuits

XR-1488P £2.85 XR-1489AP £2.40

Timing Circuits XR-2240CP

£2.95 (Programmable counter/divider)

XR-320 £0.95 (Precision, wide range)

XR-555CP £0.60 XR-556CP £1.35

(Dual 555)

XR-2556CP £1.75 (Dual 555)

Functional Generators

XR-205 €5.25 £12.30 XR-205K

XR-2206CP £2.80 XR-2206KA £11.50

XR-2206KB £16.00 (Kit, inc. chip + p.c.b. +

XR-2207CP £2.10

(Sweep ratio 3000

Tone Decoders XR-567CP £1.50 XR-2567CP £2.85

Op-Multiplier XR-2208CP £2.80

USE

SOCKETS FOR ALL THESE INTEGRATED CIRCUITS

All goods brand new, to full manufacturer's spec. No substandard parts sold. Visitors welcome, by appointment. Colleges, Govt. and Account orders welcomed.

TERMS: Non-Account Customers, Cash with Order, Standard P&P 50p Please add VAT to



Rastra ELECTRONICS

275-281 King Street · Hammersmith · London W 6 9 NF · Tel. 01-748 3143/2960 · Telex 24443

Look AT THESE PRICES AND BUY QUALITY

TOSHIB	
Туре	
DY87	30.0
DY802 -	30.0
ECC82	28.0
EF80	29.5
EF183	34.5
EF184	34.5
EH90	35.5
PC900	24.5
PCC89	40.0
PCC189	41.0
PCF80	31.5
PCF86	39.0
PCF801	42.0
PCF802	40 0
PCL82	39 0
PCL84	39.0
PCL85	44.5
PCL86	41.0
PFL200	59.5
PL36	55.5
PL84	25.0
PL504	64.5
PL508	67.0
PL519	£1.20
PY88	35.5
PY800	33.0
PY500A	85.0
CENTI	

BF178 BF179 BF180 BF181 BF184 BF185

BF194 BF195 BF196 BF197 BF198 BF200 BF218 BF224 BF258 BF336 BF336 BF336 BF750 BFY50 BFY50 BFY50 BT106 BU108 BU208 E1222 MJE340 OC71 OC72

SEMI	
CONDUC	
_	Price
Туре	Each (p)
AC127	-17
AC128	13
AC141K	25
AC142K	25
AC151	20
AC154	18
AC155	18
AC156 AC176 AC187	20
AC176	22
AC187	19
AC187K	24
AC188	17
AC188K	26
AD142	45
AD149	40
AD161	38
AD162	38
AF114	24
AF115	21 22
AF116	22
AF117	19
AF118	50
AF139	35
AF178	45
AF180	45
AF181	45
AF239	40
AF240	60
BC107	11
BC108	10
BC108 BC109 BC109C	14
BC109C	. 14
BC113	13
BC116A	19
BC117	14

	Price	- Price
Туре	Each (p)	Type Each (p)
BC125B	15	R2008B £2.00
BC132	. 25	R2010B £2.00
BC135	15	RCA16334 80
BC137	19	
BC138	26	TIP31A 57
BC142	23	TIP32A 67
BC143	25	TIP41A 67
BC147	11	TIP42A 80
BC147A	11	2N3055 55
BC148	10	DIODES
BC149	10	BA115 7
BC153	15	BA145 14
BC154	15	BA148 19
BC157	14	BA154/201 11
BC158	10	BY126 11
BC159	11	BY127 12
BC173	18	
BC178B	20	BY199 27
		BY206 21
BC182L	12	BY238 25
B C183L	12	OA90 6
BC187	25	OA202 75
BÇ214L	15	IN60/OA91 5
BC328	28	IN914 6
BC337	19	IN4002 5
BD124	75	INTEGRATED
BD131	45	CIRCUITS
BD132	39	Price
BD160	£1.39	
BD 235	49	Type Each (p)
BD237	52	ETTR6016 £2.00
BDX32	£2.40	MC1351P 70
BF115	20	SN76003N £2.35
BF160	15	SN76013N £1.50
BF167	20	SN76013ND £1.50
BF173	20	SN76023N £1.50
DF173	35	SN76023ND £1.45

£1.39	Price
49	Type Each (p)
	ETTR6016 £2.00
52	MC1351P 70
£2.40	SN76003N £2.35
20	
15	SN76013N £1.50
20	SN76013ND £1.50
	SN76023N £1.50
20	SN76023ND £1.45
35	SN76033N £2.35
40	
31	SN76227N £1.45
32	SN76532N £1.45
	SN76660N 58
25	SN76666N 87
25	TAA550 49
9	TAA700 £2.95
8	
10	TBA120AS £1.00
12	TBA120SQ £1.00
	TBA4800 £1.40
23	TBA5200 £2.35
25	TBA5300 £1.75
30	
23	
34	TBA550Q £2.90
	TBA560CQ £2.40
28	TBA800 £1.50
35	TBA9200 f2.90
54	
28	
19	TCA2700 £2.90
20	EHT MULTIPLIERS
	MONOCHROME
35	
£1.20	(BRC) Price Each
£1.95	. 2HD 950MK1 960
£2.10	£1 70
£2 95	2TQ 950MK2 1400
30	£1.85
30	L1.00

2DAK 1500 (17" & 19") £1.85 2FAK 1500 (23" & 24") £2.00

1		- I
		- · I
	PRIC	
	LIT	
šEF		



COMBINED PRECISION COMPONENTS (PRESTON)LTD

Department W. 194-200 North Rd, Preston PR1 1YP Tel:55034 Telex:677122.

EHT MULTIPLIERS COLOUR	Price
Туре	Each
11TAO ITT CVC 1, 2 & 3	£4.50
ITN GEC Sobell	£4 50
11TAZ GEC 2110	£4.85
11TAM Philips G8	£4.50
11TBD Philips 550	£4.50
3TCW Pye 691/693	£3.50
1TH Decca 30 Series	£4.50
11TAQ Decca Bradford	£4 50
3TCU Thorn 3000/3500	£5.00
11HAA Thorn 8000	£1.90
11HAB Thorn 8500	£4.25

NeW TOSHIBA TUBES

with 12 months in service guarantee

19" A49-191X equivalents A49-192 and A49-120X 20" 510DJB22 equivalent A51-110X 22" A56/120X £48.95 £50.75 £54.25

PRICES SUBJECT TO 25% V.A.T. All goods subject to settlement discount of 5% 7 days and 2% monthly No postage charges or minimum order values Write or phone for full details now

Marshall's

A. Marshall (London) Ltd Dept: WW 42 Cricklewood Broadway London NW2 3ET Tel: 01-452 0161/2 Telex: 21492

& 85 West Regent St Glasgow G2 2QD Tel: 041-332 4133 & 1 Straits Parade Fishponds Bristol BS16 2LX Tel: 0272 654201/2

& 27 Rue Danton Issy Les Moulineaux Paris 92 Tel: 644 2356

Catalogue price 25p Trade and export enquiries welcome

OUR RANGE COVERS OVER 7,000 ITEMS THE LARGEST SELECTION IN BRITAIN

TOP 200 IC'S TTL, CMOS & LINEARS

CA3020A	1.80	CD3130	0.88	NE561	4.48	0417446	0.00	CHITALOC	
CA3028A	0.79	CD4510	1.25	NES65	4.48	SN7448	0.90	SN74160	1.10
CA3035	1.37	CD4510	1.25	SL414		SN7450	0.16	SN74161	1,10
CA3046	0.70	CD4511			1.80	SN7451	0.16	SN74162	1.10
CA3048	2.11		1.25	SL610C	1.70	SN7453	0.16	SN74163	1.10
CA3052	1.62	CD4518	1.87	SL611C	1.70	SN,7454	0.16	SN74164	2,01
		CD4520	1.87	SL612C	1.70	SN7460	0.16	SN74165	2.01
CA3089E	1.96	LM301A	0.48	SL620C	2.60	SN7470	0.33	SN74167	4.10
CA30900	4.23	LM308	2.50	SL621C	2.60	SN7472	0.26	SN74174	1.25
CD4000	0.36	LO05TL	1.50	SL623C	4.59	SN7473	0.36	SN74175	0.90
CD4001	0.36	LM380	1.10	SL640C	3.10	SN7474	0.36	SN74176	1.44
CD4002	0.36	LM381	2.20	SN7400	0.16	SN7475	0.50	SN74180	1.40
CD4006	1.58	LM702C	0.75	SN7401	0.16	SN7476	0.36	SN74181	1.95
CD4007	0.36	LM709		SN7401AN	0.38	SN7480	0.50	SN74190	2.30
CD4008	1.63	TO99	0.38	SN7402	0.16	SN7481	1.25	SN74191	2.30
CD4009	1.18	8DIL	0.45	SN7403	0.16	SN7482	0.75	SN74192	1.15
CD4D10	1.18	14DIL	0.38	SN7404	0.19	SN7483	0.95	SN74193	1.15
CD4011	0.36	LM710	0.47	SN7405	0.19	SN7484	0.95	SN74196	1.60
CD4012	0.36	LM723C	0.90	SN7406	0.45	SN7485	1.25	SN74197	1.58
CD4013	0.66	LM741C		SN7407	0.45	SN7486	0.32	SN74198	2.25
C04014	1.72	TO99	0.40	SN7408	0.19	SN7490	0.45	SN74199	2.25
CD4015	1.72	8DIL	0.40	SN7409	0.22	SN7491	0.85	SN76003N	
CD4016	0.66	14DIL	0.38	SN7410	0.16	SN7492	0.45	SN76013N	1.95
CD4017	1.72	LM747	1.05	SN7411	0.25	SN7493	0.45	SN76023N	1.60
CD4018	2.55	LM748		SN7412	0.28	SN7494	0.82	SN76033N	2.92
CD4019	0.86	8DIL	0.60	SN7413	0.35	SN7495	0.72	TAA263	1,10
CD4020	1.91	14DIL	0.73	SN7416	0.35	SN7496	0.75	TAA300	1.80
CD4021	1.72	LM3900	0.70	SN7417	0.35	SN74100	1.25	TAA350A	2.10
CD4022	1.66	LM7805	2.00	SN7420	0.16	SN74107	0.36	TAA550	0.60
CD4D23	0.36	LM7812	2.50	SN7423	0.29	SN74118	1.00	TAA611C	2.18
CD4024	1.24	LM7815	2.50	SN7425	0.29	SN74119	1.92	TAA621	2.03
CD4025	0.32	LM7824	2.50	SN7427	0.29		0.37	TAA661B	1.32
CD4027	0.43	MC1303L	1.50	SN7430	0.16	SN74122	0.50	TBA6418	2.25
CD4028	1.50	MC1310P	2.50	SN7432	0.28	SN74123	0.60	TBA651	1.69
CD4029	3.50	MC1330P	0.90	SN7437	0.35	SN74141	0.85	TBA800	1.40
CD4030	0.87	MC1351P	0.80	SN7438	0.35	SN74145	0.90	TBA810	1.40
CD4031	5.19	MC1466L	3.50	SN7440	0.16	SN74150	1.50	TBA820	1.15
CD4037	1.93	MC1469R	2.75	SN7441AN	0.85	SN74151	0.85	TBA920	4.00
CD4041	1.86	MC14553	4.07	SN7442	0.65	SN74153	0.85	14DILSKT	0.12
CD4042	1.38	NE555V	0.70	SN7445	0.90	SN74154	1.50	16DILSKT	0.12
CD4049	0.81	NE556	1.30	SN7446	0.95	SN74154	1.50	TOULSKI	0.13
CD4050	0.66	NE560	4.48	SN7447	0.95	SN74157	0.95		
		1.0000	-,40	3147-447,	0.55	314/413/	0.95		

LONDON, GLASGOW, PARIS - AND NOW

IT'S OUR SERVICE THAT MAKES US GROW

POPULAR SEMICONDUCTORS

2N696	0.22	2N3906	0.27	AFJ39	0.65	BD139	0.71	MPSA56	0.31
2N697	0.16	2N4037	0.42	AF239	0.65	BD140	0.87	OC28	0.765
2N698	0.82	2N4036	0.67	AF240	0.90	BF115	0.36	OC35	0.60
2N699	0.59	2N4058	0.18	AF279	0.70	BF117	0.55	OC42	0.50
2N706	0.14	2N4062	0.15	- AF280	0.79	BF154	0.20	OC45	0.32
2N708	0.17	2N4289	0.34	AL102	1.00	BF159	0.27	TIP29A	0.49
2N916	0.28	2N4920	1.10	BC107	0.14	BF180	0.35	TIP29C	0.58
2N918	0.32	2N4921	0.83	BC108	0.14	BF181	0.36	TIP31A	0.62
2N1302	0.185	2N4923	1.00	BC109	0.14	BF184	0.30	TIP32A	0.74
2N1304	0.26	2N5245	0.47	BC147B	0.14	BF194	0.12	TIP33A	.1.01
2N1306	0.31	2N5294	0.48	BC148B	0.15	BF195	0.12	TIP34A	1.51
2N1308	0.47	2N5296	0.48	BC149B	0.15	BF196	0.13	TIP35A	2.90
2N1711	0.45	2N5457	0.49	BC157A	0.16	BF197	0.15	TIP36A	3.70
2N2102 2N2147	0.60	2N5458	0.49	BC158A	0.16	BF198	0.18	TIP41A	0.79
2N2147 2N2148	0.78	2N5459 2N6027	0.46	BC167B	0.15	BF244	0.21	TIP42A	0.90
2N2148 2N2218A	0.22	3N128	0.45	BC168B	0.15	BF257	0.47	T1P2955 T1P3055	0.98
2N2219A	0.26	3N140	1.00	BC169B	0.15	BF258 BF259	0.53		0.50
2N2220	0.25	3N141	0.81	BC182	0.12	BFS61	0.55	TIS43 ZTX300	0.28
2N2221	0.18	3N200	2.49	BC182L BC183	0.12	BFS98	0.27	ZTX301	0.13
2N2222	0.20	40361	0.40	BC1831		BFR39	0.24	ZTX500	0.13
2N2369	0.20	40362	0.45	BC183L	0.13	BFR79	0.24	ZTX501	0.13
2N2646	0.55	40406	0.44	BC184L	0.13	BFX29	0.30	ZTX502	0.13
2N2904	0.22	40407	0.35	BC212A	0.13	BFX30	0.30	1N914	0.18
2N2905	0.25	40408	0.50	BC212LA	0.16	BFX84	0.24	1N3754	0.07
2N2906	0.19	40409	0.52	BC213LA	0.15	BFX85	0.30	1 N4007	0.10
2N2907	0.22	40410	0.52	BC214LB	0.18	BFX88	0.25	1N4148	0.10
2N2924	0.20	40411	2.00	BC237B	0.16	BFY50	0.225	1N4504	0.22
2N2926G	0.12	40594	0.74	BC238C	0.15	BFY51	0.23	1N540B	0.30
2N3053	0.25	40595	0.84	BC239C	0.15	BFY52	0.205	AA119	0.08
2N3054	0.60	40636	1.10	BC257A	0.16	BRY39	0.48	BA102	0.25
2N3055	0.75	40673	0.73	BC2588	0.16	ME0402	0.20	BA145	0.18
2N3391	0.28	AC126	0.20	BC259B	0.17	ME0412	0.18	BA154	0.12
2N3392	0.15	AC127	0.20	8C301	0.34	ME4102	0.11	BA155	0.12
2N3393	0.15	AC128	0.20	BC307B	0.17	MJ480	0.95	BB103B	0.23
2N3440	0.59	AC151	0.27	BC308A	0.15	NJ481	1.20	BB104B	0.45
2N3442	1.40	AC152	0.49	BC309C	0.20	MJ490	1.05	BY126	0.12
2N3638	0.15	AC153	0.35	BC327	0.23	MJ491	1.45	BY127	0.15
2N3702	0.12	AC176	0.30	BC328	0.22	MJ2955	1.00	BYZ11	0.51
2N3703	0.13	AC187K	0.35	BCY70	0.17	MJE340	0.48	BYZ12	0.51
2N3704	0.15	AC188K	0.40	BCY71	0.22	MJE370	0.65	OA47	0.06
2N3706	0.15	AD143	0.68	BCY72	0.15	MJE371	0.75	OA81	0.18
2N3708	0.14	AD161	0.50	BD121	1.00	MJE520	0.60	OA90	0.06
2N3714	1.38	AD162	0.50	BD123	0.82	MJE521	0.70	OA91	0.06
2N3716	1.80	AF106	0.40	BD124	0.67	MJE2955	1.20	OA200	0.08
2N3771	2.20	AF 109	0.40	BD131	0.40	MJE3055	0.75	BY164	0.57
2N3773	2.65	AF115	0.35	BD132	0.50	MP8113	0.47	ST2 diac	0.20
2N3789	2.06	AF116	0.35	BD135	0.43	MPF102	0.39	40669	1.00
2N3819	0.37	AF117	0.35	8D136	0.47	MPSA05	0.25	TIC44	0.29
2N3B20	0.64	AF118	0.35	BD137	0.53	MPSA06	0.31	C106D	0.65
2N3904	0.27	AF124	0.30	BD138	0.63	MPSA55	0.31	OPR12	0.60

Prices correct at October, 1975, but all exclusive of V.A.T.

Post & Package 25p

BENTLEY ACOUSTIC

CORPORATION LTD.

7A GLOUCESTER ROAD, LYTHUHAMPUND, SUSSEX. Tel. 6743

			ALL	PRICE	SS	HOWI	N IN	CLUD	EV.	A.T.				EL86	0.60	P
082	0.45					10.110				AC/PEN	107	EBC90	0.53	EL90	0.53	F
	0.45	6B8G	0.35	6L1	2.34	12AX7	0.39	30P4MR		1 MOTEL	1.17	EBC91	0.53	EL360	1.80	F
0Z4 1A3	0.55	6BA6	0.41	6L6GC	0.68	12AY7 12BA6	0.94		1.05	AC/TH		EBF80	0.40	EL506 ELL80	1.20 2.50	P
IA5GT	0.59	6BC8	0.90	6L7(M)	0.59			30P12	0.80	AL60	1.17	EBF83	0.50		0.53	F
1A7GT	0.60	6BE6	0.41	6L12	0.47	12BE6	0.59	30P19/		ARP3	0.60	EBF89	0.40	EM80	0.76	
1B3GT	0.59	6BG6G	1.23	6L18	0.64	12BH7	0.59	30P4	0.88	ATP4	0.50	EBL21	2.34	EM81		P
IC2		6BH6	0.75	6L19	2.00	12BY7	0.85	30P16	0.43	AZ1	0.50	EC52	1.00	EM83	0.64	F
1G6	1.15	6BJ6	0.64	6LD12	0.45	12E1	3.51			AZ31	0.60	EC53	1.00	EM84	0.47	P
1H5GT	0.80	6BK7A	0.85	6LD20	0.88	12J5GT	0.39	30P18	0.50		0.50	EC54	1.00	EM85		F
	0.25	6BQ5	0.36	6N7GT	0.70	12J7GT	0.70	. 30PL1	1.00	AZ41		EC86	0.90	EM87	1.10	P
1LA 1LD5	0.70	6BQ7A	0.64	6PL12	0.45	12K5	1.17	30PL12	0.45	BL63 CL33	2.34	EC88	0.90	EMM803	2.50	P
1LN5	0.70	6BR7	1.20	6P15	0.36	12K7GT		30PL13	1.20	CV6	0.62	EC92	0.55	E2/62		
1N5GT	0.76	6BR8	1.25	. 6Q7G	0.50	12K8	0.85	30PL14	1.29 0.90	CV63	1.00	ECC32	1.00	EY51 EY81	0.50	P
1R5	0.50	6BS7	1.64	6Q7GT	0.60	12Q7GT		30PL15		CV988	0.29	ECC33	2.00		0.70	
1S4	0.39	6BW6	1.00	6Q7(M)	0.64	12SA7G	0.70	35A3	0.76	CYIC	1.00	ECC35	2.00	EY83 EY84	0.70	F
155	0.40	6BW7	0.65	6R7G	0.70	10000		35C5		CY31	0.70	ECC40	1.20	EY87/6	0.40	ľ
1T4	0.30	6BX6	0.30	6R7(M)	0.88	12SC7	0.50	35D5	0.90	D63	0.30	ECC81	0.40	EY88	0.60	F
1U4	0.70	6BY7	0.40	6SA7	0.55	12SG7	0.55	35L6GT 35W4	0.88	DAC32	0.80	ECC82	0.39	EY91	0.50	P
1U5	0.88	6BZ6	0.57	6SC7GT	0.52	12SH7	0.50	35Z3	0.60	DAF91	0.40	ECC83	0.39	EZ35	0.50	F
2D21	0.60	6C4	0.47	6SG7		12SJ7		35Z4GT		DAF96	0.60	ECC84	0.40	EZ40	0.55	F
2GK5	0.75	6C5G	0.59	6SH7	0.55	12SK7	0.64	35Z4G1		DC90	0.70	ECC85	0.47	EZ41	0.55	F
2X2	0.70	6C6	0.47	6SJ7 6SK7GT		12SN7G	0.75	42	1.00	DD4	0.80	ECC86	1.00	EZ80	0.35	F
3A4	0.60	6C9	2.00			100000		50B5	1.00	DF33	0.76	ECC88	0.55	EZ81	0.35	F
3B7	0.53	6C10	0.80	6SQ7GT	0.82	12SQ7G	0.76	50C5	0.70	DF91	0.30	ECC189	0.80	EZ90	0.47	É
3B28	4.50	6CB6A	0.47	6U4GT 6U7G	0.55	12SR7	0.75	50CD6G		DF96	0.65	ECC804	0.80	FC4	1.00	É
3D6	0.47	6C12	0.40	6V6G	0.30	14H7	0.73	50EH5	0.88	DH63	0.50	ECC807	1.41	FW4/500		ľ
304	0.85	6C17	2.34			1487	1.10	50L6GT		DH76	0.50	ECF80	0.50	L 44 41/300	1.17	l P
3Q5GT	0.70	6CD6G	1.60	6V6GT	0.53	18	1.17	72	0.70	DH77	0.53	ECF82	0.50	FW4/800		ľ
354	0.47	6CG8A	0.88	6X4	0.50	19AQ5	0.65	77	0.70	DH81	0.88	ECF86	0.88	L M 4/900	1.17	P
3V4	0.82	6CL6	0.76	6X5GT	0.50	19BG6G	0.00	85A2	0.75	DK32	0.60	ECF804	2.63	GY501	0.82	l p
4CB6	0.75	6CL8A	0.94	6Y6G 6Y7G	1.17	1apGoC	1.17	85A3	0.75	DK40	0.82	ECH21	2.34	GZ30	0.55	P
5CG8	0.75	6CM7	0.88	7A7	1.00	19G6	7.00	90AG	2.93	DR91	0.50	ECH35	1.60	GZ32	0.59	1
5R4GY	0.94	6CU5	0.88	7B6	0.88	19G6 19H1	4.00	90CG	2.81	DK92	1.15	ECH42	0.80	GZ33	1.46	P
5T4	0.47	6CW4	1.17	7B7	0.82	20D1	0.80	90CV	2.81	DK96	0.70	ECH81	0.40	GZ34	0.80	ľρ
5U4G	0.50	6D3 6DE7	0.75	7F8	1.76	20D4	2.34	90C1	0.88	DL92	0.47	ECH83	0.52	GZ37	1.20	Ι.
5V4G	0.59		0.88	7H7	0.88	20F2	0.88	150B2	1.00	DL94	0.82	ECH84	0.50	HABC80		l p
5Y3GT	0.55	6DT6A 6EW6	0.88	7V7	1.76	20L1	1.29	215SG	0.59	DL96	0.64	ECL80	0.50	II/LDC00	0,80	l p
5Z3	0.88	6E5	1.17	7Y4	0.80	20P1	0.64	301	1.17	DM70	0.80	ECL82	0.45	HL13C	0.60	١.
5Z4G	0.55	6F1	0.80	7Z4	0.80	20P3	0.94	302	1.17	DM71	1.76	ECL83	0.82	HL23	0.70	P
5Z4GT	0.55	6F6G	0.60	9BW6	0.88	20P4 ·	1.17	303	1.17	DW4/35		ECL84	0.70	HL23DD		Ι'n
6/30L2	0.80	6F12	0.50	9D7	0.70	20P5	1.50	305	1.17		1.17	ECL85	0.70	I LLWOD D	0.80	4
6A8G	1.46	6F13	0.90	10C2	0.76	25A6G	0.70	807	1.17	DY87/6	0.41	ECL86	0.47	HL41	1.00	P
6AC7	0.60	6F14	0.88	10D1	0.82	25L6G	0.70	956	0.60	DY802	0.47	EF22	1.00	HLAIDD		Ė
6AG5	0.35	6F15	0.76	10DE7	0.88	25Y5	0.80	1821	1.17	E80CC	2.57	EF40	0.88		1.00	P
6AH6	0,80	6F18	0.64	10F1	0.88	25Y5G	0.60	4033X	7.61	E80F	2.20	EF41	0.82	HL42DD		P
6AJ5	0.76	6F23	0.80	10F3	1.17	25Z4G	0.50	5702	1.20	E83F	1.60	EF42	0.90		1.00	P
6AJ8	0.40	6F24	1.00	10F9	0.76	25Z5	0.75	5763	1.76	E88CC	1.20	EF73	1.76	HN309	1.76	P
6AK5	0.47	6F25	1.17	10F18	0.60	25Z6G	0.80	6057	1.00	E92CC	0.70	EF80	0.30	HVR2	1.00	P
6AK6	0.70	6F26	0.40	10L14	0.53	28D7	2.00	6060	1.00	E180CC	0.82	EF83	1.45	HVR2A	1.17	P
6AK8	0.45	6F28	0.78	10LD11	0.82	30A5	0.76	6067	1.00	E180F	1.17	EF85	0.40	KT2	0.88	P
6AL5	0.23	6F32	0.70	10PL12	0.45	30C1	0.47	7193	0.62	E182CC	3.00	EF86	0.50	KT8	2.93	P
6AM8A	0.70	6G6G	0.60	10P13	0.88	30C15	0.80	7475	1.17	E1148	0.62	EF89	0.35	KT41	1.17	P
6AN8	0.82	6GH8A	0.88	10P14	2.34	30C17	0.85	9002	0.59	EA50 ,	0.40	EF91	0.50	KT44	1.17	
6AQ5	0.53	6GK5	0.76	10P18	0.49	30C18	0.85	9006	0.50	EA76	1.40	EF92	0.60	KT63	0.60	P
6AQ8	0.47	6GU7	0.88	12A6	0.75	30F5	0.75	A1834	1.17	EABC80		EF93	0.41	KT66	2.93	
6AR5	0.80	6H6GT	0.29	12AC6	0.90	30FL1	1.10	A2134	3.00		0.45	EF94	0.40	KT81	2.10	
6AR6	1.17	6J5GT	0.53	12AD6	0.90	30FL2	1.10	A3042	6.00	EAC91	0.65	EF97	0.94	KTW61	1.76	1
6AS7	1.17	6J6	0.35	12AE6	0.90	30FL12	1.05	AC2PEN		EAF42	0.88	EF98	0.95	KTW62	1.76	
6AT6	0.53	6J7G	0.35	12AT6	0.47	30FL13	0.64		1.17	EAF801	0.80	EF183	0.40	KTW63	1.17	
6AU6	0.40	6J7(M)	0.65	12AT7	0.40	30FL14	0.82	AC2PEN	DD	EB34	0.35	EF184	0.40		1.00	
6AV6	0.53	6JU8A	0.88	12AU6	0.53	30L1	0.40		1.00	EB91	0.23	EF804	1.75	MHLA	1.00	
6AW8A	0.90	6K7G	0.35	12AU7	0.39	30L15	0.82	AC6/PE		EBC41	0.88	EH90	0.44		1.00	
6AX4	0.88 1	6K8G	0.53	12AV6	0.80	30L17	6 78 t		0.60	EBC81	0.45	EK90	0.41	MKT4	1.17	
												-				
															_	_

	E . 00	** ****														
п	EL32	0.60	MU12/1		PL508	1.10	URIC	1.00	XSG 15	1.17	AF114	0.33	BYZ11	0.33	OA211	0.88
	EL33	3.00	1	1.17	PL509	1.65	UU5	1.17	Z329	0.75	AF115	0.20	BYZ12	0.33	OC19	1.62
п	EL34	1.00	N308 -	1.05	PL801	0.80	UU9	0.55	Z749	0.80	AF117	0.25	BYZ13	0.33	OC22	0.49
П	EL35	3.00	N339	1.29	PM84	0.76	UU12	0.35	Z759	5.85	AF121	0.25	BYZ15	2.26	OC23	0.49
	EL37	3.00	N379	0.50	PY31	0.52	UY41	0.50	Transist	Ope			CG12E	0.26	OC24	0.49
	·EL41	0.60	P61	0.60	PY33/2	0.50	UY42	0.60	and Dioc		AF124	0.33	CG64H	0.26	OC25	0.49
	EL81	0.70	PABC80	0.45	PY80	0.47	UY85	0.50	IN1124A		AF125	0.22	FSYIIA		OC28	0.77
	EL83	0.70	PC86	0.70	PY81	0.40	U10	1.17			AF126	0.23	FSY41A	0.29	OC29	0.81
ц	EL84	0.36	. PC88	0.70	PY82	0.40	U12/14	1.17	1N4744A		AF139	0.84	GD4		. OC36	0.55
П	EL86	0.60	PC95	0.70	PY83	0.45	U16	1.17	1N4952	0.64	AF178	0.88		0.42	QC38	0.55
П	EL90	0.53	PC97	0.42	PY88	0.47	U17	0.80	2N404	0.23	AF180	0.62	GD5		OC41	0.64
1	EL360	1.80	PC900	0.30	PY301	0.59			2N966	0.68	AF186	0.71	GD6	0.36	OC42	
	EL506	1.20	PCC84	0.40	PY500	1.11	U18/20	1.17	2N1756	0.64	AF239	0.49	GD8	0.26		0.81
	ELL80	2.50	PCC85	0.50	PY500A	1.11	U19	4.00	2N2147	1.10	ASY27	0.55	GD9	0.26	OC43	1.52
.	EM80	0.53	PCC88	0.65	PY800	0.45	U22	0.85	2N2297	0.29	ASY28	0.42	GD11	0.26	OC44	0.13
	EM81	0.76	PCC89	0.50	PY801	0.45	U25	0.70	2N2369A	0.18	ASY29	0.64	GD12	0.26	OC45	0.14
		0.64		0.60	PZ30	0.50	- U26	0.65	2N2613	0.50	BA102	0.59	GD14	0.64	OC46	0.20
	EM83	0.47	PCC189			1.10	U31	0.50	2N3053	0.42	BA115	0.18	GD15	0.52	OC65	1.45
	EM84	1.20	PCC805	0.82	QP21		U33	1.75	2N3121	3.22	BA116	0.23	GD16	0.26	OC70	0.16
. 1	EM85		PCC806	0.76	QQV03/		U35	1.75	2N3703	0.25	BA129	0.16	GET113	0.26	OC71	0.14
1	EM87	1.10	PCF80	0.47	0075 100	2.10	U37	2.05	2N3709	0.26	BA130	0.13	GET118	0.26	OC72	0.14
	EMM803	2 50	PCF82	0.50	QS75/20		U45	1.17	2N3866	1.29	BA153	0.20	GET119	0.33	OC74	0.29
1	F2/62	2.50	PCF84	0.70	QS95/10		U47	0.70	2N3988	0.64	BCY10	0.59	GET573	0.49	OC75	0.14
J	EY51	0.50	PCF86	0.50	QS150/1		U49	0.65	2S323	0.64	BCY12	0.64	GET587	0.55	OC76	0.20
1	EY81	0.50	PCF87	0.90		1.90	U50	0.55	AAI19	0.20	BCY33	0.26	GET872	1.23	OC77	0.35
. 1	EY83	0.70	PCF200	1.00	QV03/12		U76	0.82	AA120	0.20	BCY34	0.29	GET873	0.20	OC78	0.20
П	EY84	0.92	PCF201	1.05	QV04/7		U78	0.47	AA129	0.20	BCY38	0.29	GET882	0.64	OC78D	0.20
П	EY87/6	0.40	PCF800	0.82	QV08/20	3.50	U81	0.80	AAZ13	0.23	BCY39	0.33	GET887	0.29	OC79	0.52
1	EY88	0.60	PCF801	0.65	RII	0.80	U153	0.40	AC107	0.20	BC107	0.16	GET889	0.29	OC81	0.14
1	EY91	0.50	PCF802	0.50	R16	2.05	U191	0.50	AC113	0.33	BC108	0.16	GET890	0.29	OC81D	0.14
П	EZ35	0.50	PCF805	0.85	R17	1.00	U192	0.40	ACI14	0.52	BC109	0.16	GET896	0.29	OC82	0.14
П	EZ40	0.55	PCF806	0.60	R18	0.92	U193	0.47	·AC126	0.16	BC113	0.33	GET897	0.29	OC82D	0.14
. 1	EZ41	0.55	PCF808	0.82	R19	0.75	U251	0.94	AC127	0.22	BC115	0.20	GET898	0.29	OC83	0.26
1	EZ80	0.35	PCH200	1.00	R20	0.65	U281	0.75	AC128	0.26	BC116	0.33	GEX13	0.23	OC84	0.31
1	EZ81	0.35	PCL82	0.45	R52	0.55	U282	0.70	AC132	0.26	BC118	0.29	GEX35	0.29	OC123	0.29
H	EZ90	0.47	PCL83	0.50	RK34	1,00	U291	0.50	AC154	0.33	BCZ11	0.49	GEX36	0.64	OC139	0.29
П	FC4	1.00	PCL84	0.50	SP13C	0.74	U301	0.65	AC156	0.26	BF154	0.33	GEX45	0.42	OC140	1.23
-1	FW4/500		PCL86	0.55	TH4B	1.00	U329	0.94	AC157	0.33	BF158	0.23	GEX55	0.97	OC169	0.29
П		1.17	PCL88	1.29	TH233	1.00	U339	0.50	AC165	0.33	BF159	0.33	GT3	0.33	OC172	0.46
1	FW4/800		PCL800	1.11	TP2620	1.00	U381	0.50	AC166	0.33	BF163	0.26	M1	0.20	OC200	0.59
П		1.17	PCL805/		TP22	1.00	U403	0.90	AC167	0.77	BF173	0.49		0.50	OC201	0.59
П	GY501	0.82	PCL85	0.70	TP25	1.00	U404	0.75	AC168	0.49	BF180	0.39	MAT101		OC 202	0.55
Н	GZ30	0.55	PEN4DD		UABC80	0.47	U801	0.80	AC169	0.42	BF181	0.52	MAT120		OC203	0.39
1	GZ32	0.59	DENIG	2.00	UAF42	0.75	U4020	0.75	AC176	0.71	BF185	0.52	OA9	0.16	OC204	0.39
1	GZ33	1.46	PEN45	1.00	UBC41	0.60	VP13C	0.60	AC177	0.36	BF194	0.20	OA10	0.55	OC205	0.55
ı	GZ34	0.80	PEN45D		UBC81	0.60	VP23	0.65	ACY17	0.33	BFY50	0.29	OA47	0.13	OC206	1.17
J	GZ37	1.20	DENIAC	1.00	UBF80	0.47	VP41	0.88	ACY18	0.26	BFY51	0.25	OA70	0.20	OC812	0.52
U	HABC80	0.00	PEN46	0.60	UBF89	0.47	VR105	0.59	ACY19	0.25	BFY52	0.26	OA73	0.20	ORP12	0.68
1	111 105	0,80	PEN453I		UBL21	2.34	VT61A	0.76	ACY20	0.23	BTX34/	400	OA79	0.12	S6M1	0.33
1	HL13C	0.60		2.00	UC92	0.60	VT501	0.59	ACY21	0.25	-C3.7853/	2.57	OA81	0.12	SM1036	0.64
	HL23	0.70	PENA4	1.17	UCC84	0.90	VUIII	0.80	ACY22	0.20	BY100	6.23	OA85	0.12	ST1276	0.64
1	HL23DD	0.00	PENDD/		.UCC85	0.53	VU120	1.17	ACY28	0.23	BY101	0.20		0.26	SX1/6	0.23
		0.80	4020	1.00	UCF80	0.90	VU120A		AD140	0.47	BY105	0.23	OA90	0.16	U14706	0.33
-	HL41	1.00	PFL200	0.82	UCH21	2.34	VU133	0.80	AD149	0.64	BY114	0.23	OA91	0.12	XZ30	0.33
-	HLAIDD		PL33	0.50	UCH42	0.88	W76	0.50	ADI61	0.59	BY126	0.20	OA95	0.12	¥543	0.23
П		1.00	PL36	0.70	UCH81	0.47	W81M	1.17	AD162	0.59	BY127	0.23		0.12	Y728	0.23
1	HL42DD	1.00	PL38	1.76	UCL82	0.45	W107	0.75	AF102	1.16	BYY23	1.29		0.13		1
1		1.00	PL81	0.53	UCL83	0.64	W729	1.17	AF106	0.64	BYZ10	0.33	OA210	0.62 7		
	HN309	1.76	PL81A	0.60	UF41	0.82	XE3	5.85	-	10000	,				1 10 7	
1	HVR2	1.00	PL82	0.43	UF42	0.82	XFY12	0.56			RANSIS'					
1		0.88	PL83	0.50	UF80	0.41	XH15	0.56					AA120), 6	вер ре	r pack.	
1	KT2 KT8	2.93	PL84 PL302	0.50	UF85	0.52	X41	1.00			2/OC81,					
1		1.17	PL302 PL504/50		UF89	0.47	X61	1.46			/OC45, 5			700 0		
1	KT41 KT44	1.17	PL304/30	0.82	UL41	0.75	X65	1.46	1/OC82	and	2/OC82,	02p. S	et of 3/00	203, 8	۹р.	
1	KT63	0.60	PL505	1.65	UL84	0.49	X66	0.85	1 Watt	enne	18. ZAV.	Z./V., 4	30v., 3.0V.,	9.JV.,	4.7v., 5.1	V.,
	KT66	2.93	17000	1.00	UM80	0.60	X76M	0.65	13v., 15v	., 16V	., 18V., ZU	V., 24V	., 30v., 23 _J	each	la	
ı	1,100	0.00		_		_										

All goods are unused and subject to the manufacturers' guarantee. Business hours Mon. Fri. 9-5.30 p.m. Closed 1-2 p.m.

Terms of business. Cash or cheque with order. Despatch charges:—Orders below £10 in value, add 25p for post and packing. Orders over £10 post and packing free of charge. All orders cleared same day. Any parcel insured against damage in transit for 5p extra per parcel. Conditions of sale available on request. Many others in stock too numerous to list. Please enclose S.A.E. for reply to any enquiries.

TRANSISTORS + DIODES

	Туре	Price excluding VAT	Price including VAT	Туре	Price excluding VAT	Price including VAT
, я	BC 107 BC 107A BC 107B BC 108 BC 108A BC 108C BC 109 BC 109B BC 109C BC 184(K) BC 212A(K) BC 212B(K) BC 214B(K) BC 214B(K)	0.090 0.130 0.140 0.090 0.130 0.140 0.090 0.140 0.140 0.140 0.110 0.110	0.113 0.163 0.175 0.113 0.163 0.175 0.175 0.175 0.175 0.175 0.150 0.138 0.138 0.138 0.138	2N 930 2N 1132 2N 2129 2N 2218A 2N 2219 2N 2219A 2N 2221 2N 2221A 2N 2222 2N 2222A 2N 2904 2N 2905A 2N 2906 2N 2906A 2N 2907A	0.200 0.240 0.240 0.220 0.220 0.220 0.180 0.210 0.200 0.250 0.190 0.230 0.170 0.170 0.220 0.240	0.250 0.300 0.300 0.275 0.275 0.275 0.225 0.263 0.250 0.313 0.238 0.288 0.213 0.213 0.275
	BCY 71 BFY 50 BFY 51 BD 131A BD 135 BD 136 BD 137 BD 138 BD 139 2N 929	0.220 0.200 0.200 0.360 0.360 0.396 0.432 0.450 0.495 0.230	0.275 0.250 0.250 0.450 0.450 0.495 0.540 0.563 0.619 0.288	2N 2907A 2N 3053 2N 4037 1N 4001 1N 4002 1N 4003 1N 4004 1N 4005 1N 4006 1N 4007 1N 4148	0.240 0.180 0.250 0.050 0.065 0.070 0.075 0.080 0.085 0.090	0.300 0.225 0.313 0.054 0.070 0.076 0.081 0.086 0.092 0.097 0.050

REPLECOMPS Ltd. Telephone: Hastings 427914

123 Bohemia Road, ST. LEONARDS-ON-SEA, Sussex TN376RL

quality

Manufactured strictly to stringent specifications. 12 months guarantee.

Orders actioned in 24 hours. Over one million transistors in stock.

special discounts

For large quantities ordered by retailers, educational establishments and hobby clubs.

Cash with order, please. Post and Packing 20p Minimum order 50p.

st GRADE COMPONENT

MOTOROLA . MULLARD . SIGNETICS MONSANTO FERRANTI GIM

We hold £250,000 worth of components and all items listed in this advetisement are ex-stock at the time of going to press. All products guaranteed. No minimum order charge.

G.

610	WEYICE 34	771
	NETICS 74 series	
N7400 14p	N7453 18p	N74148 £1.26
N740.1 14p	N7454 18p	N74150 £2.45
N7402 14p	N7460 18p.	N74151 £1.44
N7403 18p	N7470 36p	N74153 68p
N7404 18p	N7472 24p	N74154 £1.44
N7405 20p	N7473 36p	N74155 72p
N7406 41p	N7474 30p	N74156 72p
N7407 41p	N7475 54p	N74158 68p
N7408 41p	N7476 37p	N74160 99p
N7409 20p	N7480 50p	N74161 99p
N7410 15p	N7483 99p	N74162 99p
N7411 21p	N7485 £1.17	N74163 99p
N7413 29p	N7486 32p	N74164 £1.26
N7414 45p	N7490 63p	N7416501.26
N7416 27p	N7491 90p	N74166 £1.26
N7417 27p	N7492 63p	N74170 £1.80
N7420 15p	N7493 48p	N74174 £1.13
N7421 21p	N7494 90p	N74175 81p
N7426 23p	N7495 72p	N74180 90p
N7430 15p	N7496 £1.63	N74181 £3.24
N7432 23p	N74100 £1.35	N74182 90p
N7433 27p	N74107 32p-	N74190 £1.44
N7437 27p	N74109 54p	N74191 £1.44
N7440 18p	N74116 £1.35	N74192 £1.44
N7442 70p	N74121 36p	N74193 £1.44
N7443£1.35	N74122 50p	N74194 £1.08
N7444 £1.35	N74123 90p	N74195 90p
N7445 €1.35	N74125 43p	N74198 £1.98
N7446 £1.35	N74126 43p	N74199 €1.80
N7447 £1.12	N74128 45p	N74221 90p
N7448 £1.35	N74132 45p	N74279 72p
N7450 18p	N74145 90p	N74298 £1.28
N7451 18p	N74147 £1.44	

ML	JLLARD CONSU	MER
	f.C.s	
*TAA350A £1.96	± TBA548Q £2.97	± 18A990Q £3.77
*TAA550 60p	+TBA55D €4.14	*TCA160B £2.84
TAA570 E2.19	*T8A5500 £4.23	*TCA160C £1.93
TAA630 £3.80	+ TBA560C €4.14	*TCA270 £4.09
*TAA700 £4.03	+ TBA560CQ €4.23	*TCA2700 £4.19
*TA0100£1.35	★TBA570£1.38	* TCA290A £2.76
*T8A480£1.75	±T8A5700 €1.47	* TCA420A £ 1.96
#T8A4600 £2.84	TBA673 E2.19	★TCA730 £3.22
#T8A500 E2.42	*TBA690£2.23	*TCA740 £2.88
*TBA5000 £2.53	*T8A6900 £2.35	TCA750 £2.19
* T8 A5 10 £ 2.42	+ T8A700 € 1.84	± TCA760 £1.73
★TBA5100 £2.35	+T8A7000 €1.96	*TCA800 £5.75
* T8A520 £2.99	± TBA720AQ €2.23	*TOA1002 ET.61
* TBA5200 €3.08	+ TBA750 €2.23	TDA1003 £1.38
+ T8A530 £2.53	★TBA7500 £2.35	*TDA1004 £2.99
*TBA5300 £2.62	* TBA920 E3.68	₩ TOA1005 £3.45
*TBA540 E2.88	* T8A92DQ £3.77	TDA 2640 £1.96
	irban Resistors, Mullar	
Series -	I ohm 1M ohm 1p ea	ch.
	are a com	

Motorola Vi	pos. or neg.	2-37V 15	50mA d.c.	
Motorola Fi MC7805CP MC7812CP MC7815CF MC7818CP	5V positive 12V positive 15V positive 18V positive	£1.28 £1.28 £1.28	INIC / STOCE	
MC7824CP	24V positive	£1 28	MC7924CP	

MLM309K 5V positive TO—3	3 can	£1.72
1.M. CONSUMER CIRCUITS Y-5-1224 12.24 hour digital clock circuit Y-5-3510 3/4 digit DVM dircuit Y-1-0212 Master tone generator Y-1-5051 4 stage divider Y-1-6721/55 stage divider Y-1-6721/56 stage divider Y-1-5050 7 stage divider	£4.25 £6.10 £5.55 £1.20 £1.30 £1.45 £1.75	TRIACS MAC92-2 60V 0.8A

147447 21.12		120 400 1474221 300
N7448 £1.35		132 45p N74279 72p
N7450 18p	N 7 4	145 90p N74298 £1.28
N7451 18p	N741	147 £1.44
MOTOROLA C	MOS.	MC14028CP £1.31
MC14000CP	19p	MC14032CP £1.70
MC14001CP		
MC14002CP	19p	
MC14006CP		
MC14007CP	19p	
	€1.54	
MC14008CP		
MC14009CP	91p	
MC14010CP	19p	
MC14011CP	19p	
MC14012CP	19p	
MC14013CP	53p	
MC14014CP	£1.42	MC14081CP 19p
MC14015CP	£1.17	MC14500 SERIES
MC14016CP	53p	MC14510CP €1.26
MC14017CP	€1.13	MC14511CP €1.95
MC14021CP	€1.17	MC14528CP 87p
MC14022CP	£1.54	
MC14023CP	19p	

Series - I ohm IM ohm 1p each.	. 1
MULLARD AUDIO AND RADIO MOD	ULE
LP1162 5W Audio Amp	€4.2
LP1173 10W Audio Amp	6.83
LP1181 RF-IF	€3.9
LP1183/2 Stereo Pre-amp Module	€4.3
LP1184/2 Very low distortion pre-amp stereo	£7.1
LP1185 FM IF Amplifier	€5.5
LP1186 FM Tuner Module	€6.8
LP1400 Stereo Decoder Module	€7.2
Data and suggésted circuits available price 5p per Module	

FERRANTI ICS ZN1040E Universal counter/display cct ZN1034E Precision timer cct ZN1034E Precision timer cct ZN1034E Precision timer cct ZN10414 A. M. radio circuit Data and circuits on ZN414 Data and circuits on ZN414 E12.00 MV5074B red MV5174B orange MV5274B green MV5374B yellow	15p 32p 32p 32p

Data an	Data and suggested circuits available price 5p per Module.															
						1	HE	HALF-	PO	UND S	SALE					
		TO CLEAR	R OUR ST	TOCKS OF	BIN-ENG	S. ANY P	ACKA	GE - 50p I	NC. V.	A.T. THIS	SECTIO	N ONLY. P	ost and	d packing 20 pence per o	order.	
DEVICE	OTY/PACE	DEVICE _	QTY / PACK	DEAJCE	QTY/PACK		Y/PACK	DEVICE OT			OTY/PACK	15862	2	- F		
1N28		2N3808		BC121	4	BD597	3	HS7027	3.	MEL11	2	7472	.3	POTENTIOMET	ERS	
1N62		2N3824		BC125A		BD598	3.	ITT44	15	MJ2955		74153	1	Davail - 10 Mixed our		
1N93		2N3906		BC131	4	BD607	2	MC1312P	1	MJE520		74155	1			
1N93	23RB 1	2N4059 2N5089		BC136	3	BD608 BF121	4	MC1314P	1	MJE295		74174	1	Reliance helical pots -	250K	
1N35		2N5128		BC137 BC153	6	BF125	4	MC1315P MC1357P	1	MJE305		74196 74H87	1	I .	500R)	
1N43		2N5447		BC157	8	BF153	2	ME0411	2	ML1537 MP8113		7485	1		2.5K)	
1N53		2N5485		BC170A		BF160	3	ME0414	10	MPS657		74122	1		100R)	
2N13	04 3	2N5591	1	BC171	3	BF222	4	ME0462	2	MPSA05		SW6432N	1 2		250R) 500R) 2 i	per mack
2N22		3N174	5	BC181A		8F251	3	ME0492	3	MZ1000		SX4061	- 1		1K)	рег раск.
2N27		AC122	3	BC20BA		BF3950		ME1002	1	MZ1000		TIP29A	1		5K)	
2N29		AC175K		BC214K		8F3950	8	ME4003	3	SD4	3	TIP30B	2		10K 1	
2N29		AC193K		BC 261 BC 261A	5	BFX37 BFY57	2	ME4102	10	SE7055		T1P31A	1		25K)	
2N29 2N30		AC1948 AF239	3	BC268A		BU105	4	ME4104	11	7406	- 5	TIP42A	1		50K)	
2N32		BA 163	1	BCY21	8	BUY24	1	ME6101 4 ME6102	3	7412N	5	TIS60M TIS61	2		5K }	
2N35		BC113	6 -		2	CA302	1	ME8001	5	7420 7425	2	SN72741	N 2	MONSANTO 0.12" Red	deplays - 1	ner nack
2N35		BC115	4	BD361	3	DM747		ME8003	4	7425	5	V658		G.I.M. C500 Calculator		
2N36		8C116/	5	8D362	3	FD300	3	MEF104	2	7460	3	ZS712		'Data available on these of		
ź								-					_			

OMPONENTS Telephone: 01-903 3168

Dept. WW, 5 Northfield Industrial Estate

Terms of Business: Cash with order

Beresford Ave, Wembley, Middx. HAO 1SD PRICES EXCLUSIVE OF V.A.T. WHICH MUST BE ADDED AS SHOWN BELOW Postage 20p U.K. £1 Overseas, V.A.T. 8% except where marked thus *. These items 25%

WW-069 FOR FURTHER DETAILS

Don't miss your copy of

00

- OVER 5,000 ITEMS largest UK range of electronic components for home constructors.
- 200 PAGES every aspect of electronics and components for amateurs and hobbyists. kits, projects, test gear.
- DOZENS of new lines and new ranges.
- MANY price reductions throughout the new Catalogue.
- A Discount Voucher with every copy, worth 50p.

NOW OPEN 2 NEW STORES NOTTINGHAM & TOTTENHAM COURT ROAD

Write for your copy, enclosing 70p remittance

ELECTRONIC FOOTBALL & TENNIS WITH THE FABULOUS

VIDEO SPORT

ON YOUR OWN TV

OUR INCREDIBLE PRICE

£29.50 inc. VAT Now available as a kit £19.50





DEMONSTRATIONS

AM/FM MODULES LP1179 LP1171

Combined AM/FM uner modules, together, with a small number of R.C.s Ferrite Acrials, make up a sensitive FM/MW/LW tuner.

6 Volts supply, supplied with late and circuit sheets.





nd new. (Post/packing 25p each).

er £5.20

BUILD THE TEXAN + FM TUNER TEXAN 20 + 20W STEREO AMP.



lass fibre PC board, Gardners low field transformer 6-lc's, 10-transistors plus diodes, etc. Lesigned by Foxas anstruments engineers for Henry's and PW, 1972. Overall size 15½ x 24½ x 65½ m and perated. Free teak sleeve

£29.95 (CARRIAGE 50p) so built and tested £39.95)

Stereo FM Tuner

High performance and sensitivity. Overall size in teak sleeve 8" x 2%" x 6%" Complete kit with teak sleeve.

£26.25 (CARRIAGE 50p). (also built and tested £31.20)

JOIN THE LARGE BAND OF CONSTRUCTORS!

SPECIAL OFFER. GARRARD CT4 STEREO CASSETTE TRASPORT MECHANISM

BUILT-IN MOTOR STABILISOR AUTO STOP + EJECT PAUSE CONTROL 12v DC OPERATION

Robust precision engineered mechanism based on the "STARR" patented design, Ideal for use in car stereo cassette players, hi-fi stereo cassette recorders, industrial and many other applications. Suitable for the "PW" Ascot Stereo Cassette Dock.

£13.50 inc. VAT P&P 35p

nctair DM1 DIGITAL MULTIMETER

3 Vy. Digit multimeter reading AC & OC Volts and current and Resistance. Reads from 1 μ V to 1000 V D C (100 A L) Prosistance. Please from 1 μ V to 1000 V D C (100 A L) Presistance, Individually 100 to 1000 V AC (100 K to 10m 1 μ presistance). Current 1 μ A to 1 A AC or DC, Resistance from 12 to 1000 Working but may go out of calibration £17.00 Also some not working, with circuits.

No Guarantee

Also at 94-96 Upper Parliament Street, Nottingham. Nottingham 40403. 231 Tottenham Court Road W1, 01-636 6688.



Electronic Centres
404-406 Electronic Components & Equipment 01-402 8381
354 PA-Disco-Lighting High Power Sound 01-402 5854
Electronics
Centres Op
9 am - 6 pm

S. In

All mail to 303 Edgware Road. London W2 1BW ces correct at time of preparation. Subject to change without notice. E.&O.L

S-2020TA STEREO TUNER/AMPLIFIER KIT

NEW PRODUCT


A high-quality push-button FM Varicap Stereo Tuner combined with a 20W r.m.s. per channel Stereo Amplifier.



MAHOGANY CABINET

Brief Spec. Amplifier: Low field Toroidal transformer, Mag. input, Tape In/Out facility (for noise reduction unit, etc), THD less than 0.1% at 20W into 8 ohms. All sockets, fuses, etc, are PC mounted for ease of assembly. Tuner section: uses Mullard LP1186 module requiring no RF alignment, ceramic IF, INTERSTATION MUTE, and phase-locked IC stereo decoder. LED tuning and stereo indicators. Tuning range 88-104MHz. 30dB mono S/N @ 1.8µV.THD typ. 0.4%.

PRICE: £47.95 + 99p p&p + VAT.



NELSON-JONES STEREO FM TUNER

A very high persormance tuner with dual gate MOSFET RF and Mixer front end, triple gang varicap tuning, and dual ceramic filter/dual IC IF amp.

Brief Spec. Tuning range 88-104MHz. 20dB mono quieting @ 0.75µV. Image rejection—70dB. IF rejection—85dB. THD typically 0.4%. IC stabilized PSU and LED tuning indicators. Push-button tuning and AFC.

unit. Choice of either mono or stereo with a choice of stereo decoders.

PRICE: Mono £25.46 + 85p p&p + VAT; With Portus-Haywood Decoder £31.96 + 85p p&p + VAT; With ICPL Decoder £29.73 + 85p p&p + VAT.

NEW PRODUCT

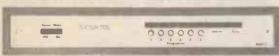
S-2020A AMPLIFIER KIT

Developed in our laboratories from the highly successful "TEXAN" design. PC mounting potentiometers, switches, sockets and fuses are used for ease of assembly and to minimize wiring.

Typ. Spec. 20+20W «.m.s. into 8-ohm load at less than 0.1% THD. Mag. PU input S/N 60dB. Radio input S/N 72dB. Headphone output. Tape In/Out facility (for noise reduction unit, etc). Toroidal mains transformer.

PRICE: £29.95 + 99p p&p + VAT.





STEREO MODULE TUNER

A low-cost Stereo Tuner based on the Mullard LP1186 RF module requiring no alignment. The IF comprises a ceramic filter and high-

performance IC. Variable INTERSTATION MUTE. PLL stereo decoder IC.

Typ. Spec. Sens. 30dB S/N mono @ 1.8µV. Tuning range 88-104MHz. LED sig. strength indicator. LED Stereo indicator. THD typically 0.4%.

PRICE: Stereo £26.32 + 85p p&p + VAT. Mono £22.40 + 85p p&p + VAT.

ALL THE ABOVE KITS ARE SUPPLIED COMPLETE WITH ALL METALWORK, SOCKETS, FUSES, NUTS AND BOLTS, KNOBS, FRONT PANELS, SOLID MAHOGANY CABINETS AND COMPREHENSIVE INSTRUCTIONS.

SUB ASSEMBLIES

BASIC NELSON-JONES TUNER

Supplied as a printed circuit board with all components and screening box to build a varicap tuner module. Performance spec as above for complete N-J Tuner. For suitable stereo decoders see below. (Illustrated without screening box.)

PRICE: £12.88+ 25p p&p+VAT.



BASIC MODULE TUNER

Supplied as a printed circuit board with all components and screened Mullard LP1186, to build a mono or stereo tuner module. Performance spec as above for Stereo Module Tuner complete kit.

PRICE: Mono £11.11 + 25p p&p + VAT; Stereo £13.89 + 25p p&p + VAT.



PORTUS-HAYWOOD PHASE-LOCKED STEREO DECODER

Mk II version of this design (WW Sept. 1970). The lowest distortion phase-locked stereo decoder kit available (Typ. 0.05% @ N-J Tuner O/P level). Separation 40dB up to 15KHz. Complete kit comprises PCB and all components, inc. stereo LED.



PRICE; £7.68 + 25p p&p + VAT.

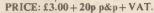
PHASE-LOCKED IC DECODER

Integrated circuit phase-locked stereo decoder based on the MC1310. THD typically 0.3%. Separation 40dB @ 1KHz. PRICE: £4.27 + 20p p&p + VAT.



PUSH-BUTTON UNIT


The six-position push-button unit used in our tuners and tuner/amp. Each track has the required diode law for stability of tuning. There are approx. 40 turns on each button and there are six separate moving pointers. An AFC disable switch is incorporated with each button. The unit is finished in black with red pointers



Please send SAE for complete lists and specifications.

INTEGREX LIMITED, Portwood Industrial Estate, Church Gresley, Burton-on-Trent, Staffs, DE11 9PT. Tel. Swadlincote (0283 87) 5432. Telex 377106.

For Just £1, the orld is vours!



The world of electronics, television, radio/audio is on parade in the second great Wireless World annual. Constructional articles include making a photographic timer. Surveys cover video, magnetic tape compatability, electronic ignition and radio astronomy in schools. 'How to . . . ' features range from using oscilloscopes to making printed circuit boards. And there's a reference section listing standard frequency transmissions and much, much more. All written with the clarity, authority and expertise you'd expect from Wireless World.

*£1 from newsagents or £1.35 inclusive by post from the publishers.

Order Coupon To General Sales Dept., Room 11, Dorset House, Stamford St.,

ondon SE1 9LU.

Please send me copy/copies of Wireless World Annual 1976 at

enclose remittance value £ (Cheques payable to IPC Business Press Ltd).

Name (please print)

Company regd. in England No. 677128 Regd. office: Dorset House, Stamford St., London SE1 9LU.

Fully guaranteed Individually packed VALVES

	£		3				£
A1065	1.25	ECL82	0.35	GZ37 ~	1.00	PY33 -	0.60
AR8	0.55	ECL83	0.70	KT66	2.50	PY80	0.40
ATP4	0.50	ECL86	0.50	KT88	3.85	PY81	0.40
B12H	3.00	EF36	0.65	MH4	0.75	PY82	0.40
CY31	0.50	EF37A	1.20	ML6	0.68	PY83	0.40
DAF96	0.55	EF40	0.75	OA2	0.45	PY88	0.45
DF96	0.55	EF41	0.75	082	0.45	PY500	1.00
DK96	0.70	EF80	0.30	PABC80	0.40	PY800	0.45
DL92	0.40	EF83	1.25	PC97	0.50	PY801	0.50
DL96	0.60	EF85	0.35	PC900	0.50	00V03-10	
DY86/87	0.40	EF86	0.35	PCC84	0.40	00400-10	1.40
DY802	0.45	EF89	0.30	PCC85	0.40	QQV06-40	
E88CC/01	1.20	EF92	0.50	PCC89	0.50	davoo vo	8.00
E180CC	0.70	EF95	0.40	PCC189	0.60	R19	0.75
E182CC	1.25	EF183	0.35	PCF80	0.40	SC1/400	3.00
EA50	0.40	EF184	0.35	PCF82	0.40	SC1/600	5.00
EABC80	0.40	EFL200	0.75	PCF84	0.60	SP61	0.75
EAF42	0.75	EL34	0.70	PCF86	0.60	TT21	5.00
E891	0.30	EL36	0.60	PCF200	0.75	U25	0.85
EBC33	1.00	EL37	1.80	PCF201	0.75	U26	0.75
EBC41	0.75	EL41	0.80	PCF801	0.55	U27	0.65
EBF80	0.40	ELB1	0.60	PCF802	0.50	U191	0.75
E8F83	0.50	EL82	0.55	PCF805	0.90	U801	0.75
EBF89	0.40	EL84	. 0.30	PCF806	0.75	UABC80	0.40
EC52	0.35	EL85	0.60	*PCF808	0.90	UAF42	0.65
ECC81	0.40	ELB6	0.45	PCH200	0.80	UBC41	0.60
ECC82	0.35	EL90	0.45	PCL81	0.55	UBF80	0.40
ECC83	0.35	EL504	0.80	PCL82	0.40	UBF89	0.40
ECC84	0.35	EM31	0,60	PCL83	0.65	UBL1	1.00
ECC85	0.40	EM80	0.55	PCL84	0.45	UBL21	0.70
ECC86	0.90	EM84	0.40	PCL86	0.50	UCC85	0.45
ECC88	0.50	EM87	1.00	PCL805	0.60	UCF80	0.75
ECC189	0.70	EY51	0.45	PFL200	0.70	UCH42	0.75
ECF80	0.40	EY81	0.45	PL36	0.60	UCH81	0.45
ECF82	0.40	EY86	0.40	PLB1	0.50		0.45
ECF801	0.75	EY88	0.50	PL82	0.45	UCL83	0.65
ECH35 ECH42	0.80	EZ40 EZ41	0.70	PL83	0.45	UF41 UF80	0.70
ECH42 ECH81	0.80	EZ41	0.75	PL84	0.45	UF85	
ECH83	0.45	EZ81	0.30	PL504 PL508	1.00	UF89	0.45
ECH84	0.45	GY501	0.30	PL508	1.35	UL41	0.50
	0.55				1.75	UL41	g. 70
ECL80	0.00	GZ34	0.70	PL802	1.75		

A lot of these valves are imported and prices value for each delivery, so we reserve the right change prices for new stock when unavoidable

		£		E		£		£		£		£	
	UL84	0.40	3A4	0.60	6AL5	0.30	6AX5GT	1.00	6C6	0.50	6J7 G	0.40	
	UY41	0.45	38P1	7.00	6AL5W	0.55	687	0.70	6CB6	0.50	6K6GT	0.80	
	VR105/30	0.45	3D6	0.40	6AM6	0.60	68A6	0.35	6CH6	1.45	6K7	0.55	
	VR150/30	0.45	354	0.40	6AN8	0.45	68E6	0.40	6CL6	0.75	6K7G	0.30	
	X61M	1.40	3V4	0.85					6D6	0.55	6K8GT	0.50	
	X66	0.65	58/254M	4.50		VA	\T		SEAB	0.85	6K25	1.00	
	Z800U	2.70	58255M	4.50					6F7	1.10	6L6	1.90	
	Z801U	2.70	5R4GY	1.10	Plea	se a	dd 25	%	6F8G	0.75	6L6G	0.60	
	Z900T	1.20	5U4G	0.50					6F23	0.90	6L7G	0.40	
	1A3	0.55	5V4G	0.55	10	a11 (orders		6F32	0.75	6SA7	0.50	
	1L4	0.25	5Y3GT	0.60					6F33	3.50	6SA7GT	0.40	
	1R5	0.40	5Z3	0.80	6AQ5	0.45	6BG6G	0.90	6H6	0.40	6SC7GT	0.40	
	154	0.30	5Z4GT	0.55	6AQ5W	0.70	6 B J6	0.65	6J4WA	1.25	6SG7	0.50	
l	1T4	0.30	6AB7	0.60	6AS6	0.80	6BQ7A	0.60	6J5	0.65	6 S J7	0.55	
	1X2A	0.75	6AC7	0.60	6AT6	0.60	6BR7	1.20	6J5GT	0.50	6SJ7GT	0.35	а
	1X2B	0.75	6AH6	0.70	6AU6	0.40	68W6	1.00		0.30	6SK7	0.55	
ı	2D21	0.50	6AK5	0.40	6AV6	0.45	68W7	1.00	6J6				
ı	2K25	9.00	6AK8	0.40	6AX4GT	0.75	6C4	0.40	6J7	0.60	6SL7GT	0.50	
				,				- 1		,			

TRANSISTORS, DIODES etc.

AC113	AF178	BSY38	OAZ200	OC206	2N3054
AC126	AF186	BSY95A	OC22	SX754	2N3055
AC127	AF239	8YZ16	OC25	ZR11	2N3391
AC128	AFZ12	CRS1/10	OC26	ZR 21	2N3638A
AC176	ASY26	CRS1/20	OC28	1N23A	2N3730
ACY18	ASY27	CRS1/30	OC29	1N25	2N3819
ACY19	ASY28	CRS1/40	OC35	1N32A	2N4038
ACY20	BC108	CRS3/10	OC36	1N38A	2N4058
ACY39	BC118	CRS3/20	OC42	1N43	2N4061
ACY40	BC119	CRS3/30	OC44	1N70	2N4785
AD149	BC136	CRS3/40	OC45	1N277	2N 5295
AD161	BC137	CRS25/C25	OC70	1N415C	3N128
AD162	BC148A	GET115	OC73	1N4148	3N154
ADZ11	BC172	GET116	OC 78	2N456A	3N159
ADZ12	BC172A	GEX66.	OC78D	2N708	28303
AF114	BC212A	NKT222	OC81	2N918	2082
AF115	BCY31	OA5	OC82	2N1304	40250
AF116	BCY33	OA47	OC82D	2N1305	40251
AF117	BCY72	0A70	OCB2DM	2N1307	40310
AF118	BF115	OA71	OC83	2N13D9	40668
AF124	BF167	0A73	OC139	2N2062	
AF125	8F185	OA79	OC140	2N2147	
AF126	BFY51	OA91	OC170	2N2411	
AF127	BFY52	OA200	OC172	2N2989	
AF139	BSY27	OA202	OC200	2N3053	

MINIMUM POSTAL ORDER E1. PERSONAL CALLERS WELCOME MANY OTHERS IN STOCK include Cathode Ray Tubes and Special Valves U.K. Postage £1-£2 20p, £2-£3 30p, £3-£5 40p, over £5 free

ALL valves quaranteed

		-		The Control		No.
ı	6SN7GT	0.50	30C17	1.00	6064	0.60
н	6SQ7	0.55	30C18	0.90	6065	1.00
ı	6V6GT	0.55	30F5	1.00	6067	0.70
ı	6X4	0.40	39FL1	1.00	6080	2.30
1	6X5G	0.40	30FL12	1.10	6146	3.35
ł	6X5GT	0.50	30FL14	0.90	6146B	3.85
Ì	6Y6G	0.90	30L15	0.95	8020	5.00
ł	6Z4	0.65	30L17	0.95	9001	5.00
ŀ	6-30L2	0.90	30P12	1.00	9002	0.50
ŀ	787	0.80	30P19	1.00	9003	0.70
ı	774	0.80	30PL1	0.95	9004	0.35
ı	906-	0.40	30PL13	1.10	9006	0.35
ı	11E2	6.00	30PL14	1.10	0000	
ı	12A6	0.55	35L6GT	0.75		
1	12AT6	0.45	35W4	0.50		
ı	12AT7	0.40	35Z4GT	0.70	C. R. T	UBES
ı	12AU7	0.35	50C5	0.60		
ı	12AV6	0.50	50CD6G	1.10	DG7-5	
ı	12AX7	0.35	75	1.00	DG13-2	
ı	12BA6	0.45	75C1	0.75	MW13-3	
1	12BE6	0.50	76	0.75	VCR139	
l	12BH7	0.50	78	0.70	38P1	4.50
ŀ	1208	0.55	80	0.75	883	8.00
ŀ	12E1	3.50	85A2	0.75	88L	9.00
ı	12K5	1.10	723a/b	9.00		
ı	12K7GT	0.50	803	6.00		
L	12K8GT	0.70	805	14.00	SPEC	IAL
L	12Q7GT	0.70	807	0.65	VALV	/ES
L	12SA7GT	0.70	813	6.50		
L	12SG7	0,55	866A	1.20	CV239	
I	12SJ7	0.55	931A	6.00	M503-2	
1	12Y4	0.40	954	0.50		42.00
ł	1457	1.00	955	0.50	K301	7.00
1	19AQ5	0.65	956	0.50	KRN2A	6.00
1	19G3	8.00	957	0.50	OY4-250	
I	19G6	6.60	1305	0.20		19.00
1		14.00	1629	0.70	TY4-500	
ı	20P3	0.60	2051	1.00		30.00
Į	20P4	1.10	5933	3.00	725A	23.00
I	25L6GT	0.70	6057	0.75	2J/192	
1	30C15	1.00	6060	0.70		140.00
I						

VALVES AND TRANSISTORS

Telephone enquiries for valves, transistors, e retail 749 3934; trade and export 743 0899.



RACAL RECEIVERS
Models RA17, RA17 Mk II, RA 17L,
RA17W, RA117E, in condition from
working "as seen" to brand new in cabinets. Prices on application.
DIVERSITY SWITCH
MA1688, solid state, £45.00.
RA98A SSB ADAPTOR. P.O.A.

KAHN SSB ADAPTOR MODEL RSSB = 62=1B. Designed for receivers with 455-500kHz I.F. (eg Collins 511; AR88D etc) at 100mV (max) input. Features: Electronic A.F.C.. carrier frequency diversity to combat fading; 20 sec R.C. memory to maintain tuning during severe fading; individual carrier meters; nowistors: low distortion production demodulator, Full spec & P.O.A.

TEKTRONIX

OSCILLOSCOPES

545-33 MHz. Separate time bases with delay. Price on application. PLUG-IN UNITS
G-20 MHz differential 50MV-20V.
D-High gain differential 1MV-50V.

CT 480 SIGNAL GENERATOR 70KMc/s

DIGITAL VOLTMETER DM 2003 1kV peak input, 2v to 1kV £75.

TECHNICAL MATERIAL CORP: EXCITER/TRANSMITTING MODE SELECTOR Freq. 2–32MHz. M.O. and 10 crystal positions. Vernier tuning U.S.B./L.S.B. var carrier insertion etc. £200. F.S.K. EXCITER. Freq. 1–6.5MHz. O–100Hz continuous frequency shift. Up to £ 600Hz switched frequency correction. Modes F.A.X.; F.S.: M.S.C.; C.W. £50.

BOONTON FM/AM SIGNAL
GENERATOR TYPES 202E & 202H.
54-216 MHz in two ranges, complete with
separate power supply unit £275.

EHV POWER SUPPLY 115V input 100KV at 5mA output £150.

SOLARTRON

CD 1400 Oscilloscope Few left, only £110.

Open 9-12.30, 1.30-5.30 p.m. except Thursday 9-1 p.m.



2

TF 526B OSCILLATOR AND DETECTOR

TF 1226B, TF1225A, TF 577A. WHITE NOISE TEST SET 6185-00. Full spec.

TF 1400S DOUBLE PULSE GENERATOR WITH TM 4600/S SECOND-ARY PULSE UNIT. For 1esting radar nucleonics, 'scopes, counters, filters etc. SPEC. TF 1400S, Rep. freq. 10Mz to 100kHz, pulse width 0-1 to 100µ sec., delay -1.5 to +3000µ sec., rise time 30N sec. SPEC. TM 4600/S. As for TF1400S except pulse width 0-5 to 25µ sec., delay 0 to +300µ sec. £175.

TF 893 AUDIO OUTPUT METERS

NOISE GENERATOR TF1053 (CT207). Range 100-600MHz. Noise factor up to 150 (21,74b) at 75 ohms. Audio power up to 500MW. £95. MARCONI TF893 AUDIO OUTPUT-METERS. Price on application.

MARCONI HR23 TRIPLE DIVER-SITY IS RECEIVERS. Freq 3-27.5. MHz, VFO or 6xtal positions. Reception of independent, single or double-side band transmissions. Full specification and price on application.

HEWLETT-**PACKARD**

175A OSCILLOSCOPE with 1750A dual trace vert plug-in and 17818 delay time base plug-in, 50MHz minimum bandwidth at 50mV/CM. T/B modes: main, main single, mixed, main delayed, delaying, Full Spec & P.O.A.

540B TRANSFER OSCILLATOR.
Measures frequency up to 12.4gHz. May
be used on its own or with freq. counter.
P.O.A.

200AB AUDIO OSCILLATOR 19kHz, 600ohm balanced or unbalanced, small

6000hm balanced or 61750 size. £25. 300A HARMONIC WAVE ANALY-SER Freq. 0-16kHz. Full spec & P.O.A.

MULLARD

PRECISION VARIABLE CAPACITOR TYPE F.2. 15pF to 336pF. Supplied with individual calibration certificate. Brand new in original packing. £12. Carriage £1.

MS 111D DANISH PRODUCTION SIGNAL GENERATOR 10Kc -110Mc £150.



TF 801D/1/S SIGNAL GENERATOR. Range 10-485 MHz in five ranges. R.F. output 0-1 uV-IV source e.m.f. Dial calibrated in volts, decibels and power relative to thermal noise. Piston type attenuator. 50Ω output impedance. Internal modulation at 1 kHz as up to 90% depth, also external sine and pulse modulation. Built-in 5MHz crystal calibrator. Separate R.F. and mod, meters. P.O.A.

TF801B/2. Spec as for TF801D but minor circuit differences. Working order, £95.

TF 1370 R.C. OSCILLATOR sine/square wave 10Hz to 10MHz £140,

TF995 A/1 or A/2 or A/2M SIGNAL GENERATORS. AM/FM freq. GENERATORS. AM/FM 1.5-220MHz. Prices on application.

TF 934 DEVIATION METER 250MHz/FM £55.

TM 8517 VIDEO AMPLIFIER #60

ROHDE & SCHWARZ

Z-g DIAGRAPH TYPE ZDU. 30–420 MHz, 500. Directly measures multi-terminal networks, phase shift, phase angle etc. with complementary POWER SIGNAL GENERATOR TYPE SML High Freq. resolution, internal/external mod... up to 3V out. P.O.A.

VHF WATTMETER & MATCHING INDICATOR 30/80W, 230MHz, 75Ω. P.O.A.

VHF VOLTMETER' TYPE UDND

P.O.A. MICROWAVE POWER METER TYPE NRD. 0-3200MHz at 500. 0-200mW in 4 ranges, built-in calibration check with measuring head \$125. FREQUENCY SYNTHESIZER TYPE XUA. 30Hz-30MHz with FREQUENCY INDICATOR TYPE FKM, 15-30MHz; 30-100MHz, P.O.A.

AVO

CT 537 Transistor/Diode test set £50. CT 160 Valve Characteristic meter

CT410 Noise Generator £30

BEST PRICES PAID FOR TEST AND COMMUNICATION EQUIPMENT, Single items or quantities. Private or Industrial. RACAL UNIVERSAL COUNTER/TIMER SASSO (CT488)

8 digit in-fine read-out. Facilities include: dir-rectfrequency measurement up to 100MMz; pulse, period, ratio, time interval and totalising measurements. Inputs



me a s u r e -ments. Input sensitivity variable from 300MV to 9V, three independent inputs, self-check etc. Full spec. on request. £145.

500/250W MEDIUM WAVE BROAD-CAST TRANSMITTERS, Price and detalls on application.

PLEASE NOTE Unless offered as "as seen ALL EQUIPMENT

ordered from us is completely over-hauled mechanically and electrically in our own laboratories

FOR EXPORT ONLY TRANSMITTERS:

BC 610 Hallicrafters.
RCA ET 4336 also modified version of increased output to 700w.
COLLINS TYPE 231 D 4/5kw, 10 channel, autotone and manual tuning. All above complete installation and spare parts. TRANSCEIVERS

19, 19HP, 38, 62. C-13 TRANSMITTERS

C43-TRANSMITTERS
RACAL COMMUNICATIONS
EQUIPMENT
We are able to offer a comprehensive
selection from the range of this modern
high class equipment including,
receivers, L.F. Converters, SSB adaptors, panoramic adaptors, diversity
switches, transmitter driver units,
linear ampliflers can be built to
customers' requirements. Please send
us your enquirles.

ARSS SPARES. We hold the largest stock in U.K. Write for list.

R.F. METER 0-8 amp. 21" (U.S.A.) 41-80 P. 4 P. 15p.

TELEPHONE TYPE "J" (Tropicalised)
10 line MAGNETO TELEPHONE
SWITCHBOARD

50 line AUTOMATIC PRIVATE TELEPHONE SWITCHBOARD Price of each of the above on application.

TEST EQUIPMENT

for direct line for all enquiries regarding test equipment only, phone 01-748 5496.

PLEASE ADD 25% VAT

COLOMOR (ELECTRONICS) COLOMOR (LTD.)
170 Goldhawk Rd., London, W.12 Tel. 01 - 743 0899

RECORD PLAYBACK TAPE HEADS

Individual prices of these are:
2 track record playback heads 75p each.
4 track record playback heads £1.10 each.
Erase heads are also available separately —
2 track 50p — 4 track £5p.
2 track 50p — 8 shields 60p each.
2 tracks are also available to the shield for the shield £1 as the shield £1

£1.85. ALL PLUS 25% VAT.



DRILL CONTRA
NEW TKW MODEL

Electronically changes speed from approximately 10 revs. to maximum. Full power at all speeds by finger-tip control. Kit includes all parts, case, everything and full instructions, £2.50 plus 45p post 8 V4T. Made up model also available. £3.50 plus 55p post 8 V4T.



SWITCH

Double Leaf Contact. Very slight pressure closes both contacts, 12p each. Plastic pushred suitable for operating, 10p each, 10 for 68p

1 R.P.M. MOTOR + GEAR BOX

Made by the famous Chamberlain & Hookham Ltd. These could be made to drive clock or similar. Really robust, reliable unit. Price £1.50 + 30p post & VAT.



OC

MULTI-SPEED MOTOR

Six speeds are available 500, 850 and 1,100 r.p.m. and 8,000, 12,000 and 15,500 r.p.m. Shaft is ¼ in. diameter and approximately 1 in. long. 2307/240v. Its speed may be further controlled with the use of our Thyristor controller. Very powerful and useful motor, size approx. 2 in. dia. x 5 in, long. Price £1.40 + 45p post & VAT.

SLIDE SWITCHES

Slide Switch. 2-pole changeover panel mounting by two 68 A. screws. Size approx. I in. x ½in. rated 250V lamp. 15p. 17p. post 6 VAT. Sub Miniature Slide Switch. DPDT 19mm (¾in. approx.) between fixing centres. 28p each + 9p post 6 VAT or 10 for £1.90. SP Change over spring return 250V 1 amp. 25p + 8p post 6 VAT.

PRESSURE SWITCH

Containing a 15 amp change over switch operated by a diaphragm which in turn is operated by air pressure through a small metal tube. The operating pressure is adjustable but is set to operate in approx. 10 in. of water. These are quite low pressure devices and can in fact be operated simply by blowing into the inlet tube. Original use was for washing machines to turn off water when tub has reached correct level, but no doubt has many other applications. £2.10 each + 25p post & VAT.

LIGHT DIMMER KIT

For dimming up to 250w without heat sink or 750w with heat sink. This comprises quadrac variable control potentiometer, condenser, resistors, tag strip for mounting and data. Price £1.95 + 30p post & VAT

MULLARD POLYESTER CAPACITORS C280 SERIES

SWITCH TRIGGER MATS

thin is undetectable under carpet but will switch on with slight saure. For burglar alarms, shop doors, etc.
in x 18in, £1.90, post & VAT 30p 13in, x 10in, £1.50, post & VAT 25p.

SMITHS CENTRAL HEATING CONTROLLER



Push button gives 10 variations as follows: (1) continuous hot water and continuous central heating (2) continuous hot water but central heating off at night (3) continuous hot water but central heating on only for 2 periods during the day (4) hot water and central heating on hot but day time only (5) hot water all day but central heating only for 2 periods during the day (6) hot water and tentral heating only for the day time only — then for summer time use with central heating off (7) hot water continuous (8) hot water day time only (9) hot water twice daily (10) everything off.

A handsome looking unit with 24 hour movement and the switches and other parts necessary to select the desired programme of heating. Supplied complete with wiring diagram. Originally sold, we believe, at over £15 — we offer these, while stocks last at £6.95 each, VAT & Postage &5p each.

AUDIO AMPLIFIER

AUDIO AMPLIFIEM
Part of the famous Reditune background music system, secondhand, but believed in good order. However, no guarantee; we are selling for spares value only. These are 6 valve amplifiers, the output valves are 2 x EL 84 in push/pull, complete with mains transformer, rectifier and ample smoothing equipment. The mains transformer alone, today would copil at least E4. Size is 9½" x 5½" x 4½". Price only £2.00 + postage



15A ELECTRICAL PROGRAMMER



Learn in your sleep. Have radio playing and kettle boiling as you awake—switch on lights to ward off intruders— have a warm house to come home to. All these and many other things you can do if you invest in an electrical programmer. Clock by famous maker with 15 amp. on/off switch. Switch-on time can be set anywhere to stay on up to 6 hours. Independent 60 minute memory jogger. A beautiful unit. Price £2.45, VAT & Postage 60p, or with glass front, chrome bezel £1.50 extra.

- THIS MONTHS'S SNIP -

Smiths 24 hr. timer heart, really the "Autoset" without its plastic case. This is a 24 hr. twice on, twice off, clock switch which will repeat until re-programmed. Switches rated at 15 amps. Limited supplies - £3.95 each + VAT & post 55p.



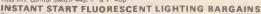
12 VOLT 11/2 AMP POWER PACK

This comprises double wound 230/240V mains transformer with full wave recidier and 2000 mtd smoothing. Price £3.75 plus VAT & post £1 Meavy Darty Mehas Power Pack. Output voltage adjustable from 15-40V in steps — maximum load 250W — that is from 6 amp at 40V to 15 amp at 15V. This really is a high power heavy duty unti with ceans of workshop uses. Output voltage is very quick — simply interchange push on leads. Stilcon rectifiers and smoothing by 3,00mf. Price £10.50 plus £1.25 VAT & post.

EATER INIT

TANGENTIAL HEATER UNIT

This heater unit is most efficient and quert running. Is as fitted in Hoover and blower heaters costing £15 and more. Comprises motor, impeller, 2kW element and 1kW element allowing switching 1, 2 and 3kW, and with thermal safety cut-out. Can be fitted into any metal line case or cabinet. Only needs control switch. £5.82 plus post 8 VAT £1. 2kW Model as above except 2kW £4.25 plus VAT 8 post 75p. Don't miss this. Control Switch 44p. P. & P. 40p.



Starterless control gear, complete with tube ends and tube clips for window lighting, signs, fascas, etc. 4t. 40x. £1.90; £ft. 65x £2.00; £ft. 80x. £2.20; £ft. 80x. £2.20; £ft. 80x. £2.45; and for pairs as follows.— tuber 2th. 20x. £2.55; twin 3th. 30x. £3.55; twin 4tl. 40x. £3.25; twin 5tl. 65x. £3.25; twin 5tl. 80x. £3.95; twin 8tl. 125x. £5.75. These are about one half of maker's current prices and can't be repeated once stocks are cleared. Please add 30p per piece to cover postage or carriage and 8% VAT.

J. BULL (ELECTRICAL) LTD. (Dept. W.W.), 103 TAMWORTH ROAD CROYDON CRO IXX



ial) 1.75
.85
1.25
1.75
.95
2.50
1.50
1.50
2.25
3.50
1.20
1.50 5 amp 2 amp 3 amp 1 amp 1.5 amp 1 amp 1 amp 1 amp 2 amp 3 amp 50mA 50mA 50mA 12 amp 2 amp 6.5v-0.6 ov 18v 24v . . . 24v . . . 12.0-12v 6.0-6v 8.0-8v 18.0-18v 3.50 1.95 4.50 7.50 4.50 22.00 5.50 1.75 2.25 5.50 1 amp 1 amp 8 amp 37 amp 30v 80v tapped 75v & 70v 230v-60mA & 6.3v 275-0.275v at 90mA & 6.4v EHT Transformer 5000v 23mA 4 amp 1.5 amp 3 amp (intermittent)

2 amp 3 amp 5 amp Add 30p per piece to cover postage and VAT

RELAY BARGAIN RELAY BARGAIN Type 600 relay, 2 changeover one open and one closed contact. Twin 500 ohm coils make this suitable for closing of DC 6v, DC 12v, DC 24v or AC mains using resistor and rectifier. 40p each. Resistor and rectifier 20p extra. Post and VAT 20p.

20p extra. Post and var. zup.

BLACK LIGHT

As used in discotheques and for stage effects, etc.

Virtually no white light appears until the rays impinge
on luminous paint or white shirts, etc. We ofter 9" 6w
tubes complete with starter, choke, lamp-holders and
starter-holder. Price 62.75 + 30p post. Tubes only £2.

MULLARD AUDIO AMPLIFIERS



MAINS TRANSISTOR PACK

Designed to operate transistor sets and amplifiers. Adjustable output 6v, 9v, 12 volts for up to 500mA (class B working). Takes the place of any of the following batterles: PP1, PP3, PP4, PP6, PP7, PP9 and others. Kit comprises: main transformer rectifier, smoothing and load resistor, condensers and instructions. Real snip at only £1.50. VAT & Postage 60p.

GIRO NO. 331 7056. Access accepted C.W.O. only. p. 9 p. 20p on orders below £5 Discount: £10 — 10% (except net items) Export Order enquiries welcome (VAT free)

Official Orders accepted from Educational & Government Departments ALL PRICES include vat at 8 %

.OV P.C. Mounting: 0.01μF, 0.015μF, 0.022μF, 3 ½p; 0.033μF, 0.047μF, 4p; 0.68μF, 0.1μF, 4½p; 0.15μF, 5p; 0.22μF, 8p; 0.33μF, 8p; 0.47μF, 10p; 0.68μF, p; μF, 17p; 15μF, 26p; 22μF, 28p.

13p; 1/p; 1/5pf. 26p; 2/pf. 24p.

**MULLARD POLYESTER CAPACITORS C296 SERIES

400V. 0.001 uF. 0.001 uF. 0.0022 uF. 0.0033 uF. 0.004 7 uF. 0.0068 uF. 0.01 uF.

0.015 uF. 0.022 uF. 0.033 uF. 4p; 0.047 uF. 0.068 uF. 0.1 uF. 5p; 0.15 uF. 8p;

0.22 uF. 10p; 0.33 uF. 15p; 0.47 uF. 18p.

160V. 0.01 uF. 0.015 uF. 0.022 uF. 0.047 uF. 0.068 uF. 4p; 0.1 uF. 5p; 0.15 uF. 6p;

0.22 uF. 7p; 0.33 uF. 8p; 0.47 uF. 10p; 0.68 uF. 14p; 1 uF. 17p.

MINIATURE CERAMIC PLATE CAPACITORS 50ν 6pf 22, 27, 33, 39, 47, 56, 68, 82, 100, 120, 150, 180, 220, 270, 330, 390, 470, 560, 680, 820, 1κ, 1κ5, 2κ2, 3κ3, 4κ7, 6κ8, μF) 0.01, 0.015, 0.022, 0.033, 0.047, 2 ½p each; 0.1, 30∨, 5p.

POLYSTRENE CAPACITORS 160V 5% (pf) 10, 15, 22, 33, 47, 68, 100, 150, 220, 330, 470, 880, 1000, 1500, 2200, 3300, 4700, 6800, 10,000, 43p.

Please add 15% extra VAT to total order, except for test meters and Vero Board. We would appreciate separate listing of 8% and 25% items to avoid delay.

SPECIAL RESISTOR KITS (Prices include post and packing). 10E12% W KIT. 10 of each E12 value. 22 ohms—IM, a total of 570 (CARBON FILM

SI	STORS	CF - High Stab	Carbon Film, 5	596. MF -	High	Stab Met	al Film, 5%.
	Type	Range 1-99	100-499	500-999		1000+	Size mm
	CF	12-IM 1	0.90	0.85		0.80	2.4×7.5
	CF	22-2M2 1	0.90	0.85		0.80	3.9 x 10.5
	MF	10 -2M72	1.7	1,4		1.2	3×7 ·
	MF	10 -2M22	1,6	1.3		1.1	4.2×10.8
	MF	10-10M 3	1.98	7.81		1.65	.6.6×13
	MF	10-10M 4 5	3.52	3 08		7 75	D = 17 E

(Price in pence each)
VALUES AVAILABLE ← £12 Series only. (Net price above 100).

PRESET SKELETON POTENTIOMETERS 4K7, 10K, etc., up to 1M Ω SUB-MIN 0-05W Vertical, 100 Ω to 220K Ω 7p each.



MULTIMETER U4324

34 Ranges High sensitivity, 20,0002/Moth, Overfload protected, Vdc.—0.6—1.200V in 9 ranges, Vdc.—0.6—1.200V in 9 ranges, Vdc.—0.6—3.4 in 6 ranges, Vdc.—0.6—3.4 in 6 ranges, Vdc.—0.6—3.50.—500 in 5 ranges, Vdc.—0.6—3.6 in 5 ranges, Vdc.—0.6—3.6 in 5 ranges, Vdc.—0.6—3.6 in 5 ranges, Vdc.—0.6 in 5 ranges, Vdc

Supplied complete with storage case, test leads, spare diode, and battery. PRICE £10.64 net + P. & P. 50p U4324

diode, and battery. PRICE & 10.64 net + P. & MULTIMETER U4313

33 ranges. Knife edge with mirror scale, 20.0000/Noit. High accuracy. mVdc—75 mV. Vdc—15—800V in 9 tanges. Vac—15—800V in 9 tanges. Vac—15—800V in 8 tranges. Idc—80—1200 mai to franges. Idc—80—1500 mA in 6 tranges. Idc—80—1500 mA in 6 tranges. Resistance—1KQ—1MQ in 4 ranges. do scale——10 to 1+260. Accuracy—dc—1\$%. Size—15×2.75×9.0mm. Complete with steel carrying ase. test leads, and battery.
PRICE £14.90 net + P. & P. 50p. U4313



B. H. COMPONENT FACTORS

(W.W.), LEIGHTON ELECTRONICS CENTRE, 59 NORTH STREET, LEIGHTON BUZZARD LUT 7EG. Tel. Leighton Buzzard 2316 (Sid. Code 05253).

Miniature M	ullard Elec	trolytics		VEROBOARD	0.1	0.15
1-0µF 63V	- 7p	68µF 63V	14p	21/2×5"	45p	45p
1.5µF 63V	7p	100µF 10V	7p	2½×3¾"	41p	30p
2-2µF 63V	7p	100µF 25V	7p	3%×5"	51p	53p
3-3 µF 63V	7p	100µF 63V	170	3%×3%"	45p	45p
4 Duf 40V	7p	150µF 16V	7p	21/2×1"	11p	10p
4.7µF 63V	7p	150µF 63V	17p	21/2 + 5" (Plain)		22p
6-8µF 63V	70	220µF 6-4V	7p	21/2×31/4" (Plain	}	20p
10µF 16V	7p	220µF 1 DV	7 _p	5×3¾" (Plain)		37p
10µF 25V	7p	220µF 16V	8p	Insertion tool	87p	87p
10µF 63V	7p	220µF 63V	25p	Track cutier	68p	68p
15µF 16V	7 p	330µF 16V	140	Pins, Pkt. 25	25p	25p
15µF 63V	7p	330µF 63V	280			
16µF 40V	7p	470µF 6-4V	Вр	TRANSISTORS		
22µF 25V	7 p	470µF 40V	25p		3C212L	21p
22µF 63V	7p	680µF 16V	17p		BC213L	22p
32µF 10V	7p	680µF 40V	28p		BC214L	12p
33µF 16V	7p	1000µF 16V	25p		OC44	12p
33µF 40V	7p	1000µF 25V	28p		OC71	13p
47µF 10V	7 p	1500µF 6-4V	17p		0081	13p
47µF 25V	7p	1500µF 16V	28p		DC170	13p
47 µF 63V	8p	2200µF 10V	28p		ris43 2N 292 6	45p
68µF 16V	7p	3300µF 64V	26p		2N2920 2N3702	
				DC104F 14b	2010113	140 p

Carbon Track 5K Ω to 2M Ω log or lin (and 1K lin). Single, 17 V_2 p. Qual Gang 48p. Log single was witch 28p. Slider pots, 60mm, 5K to 500K log or lin, 45p. Dual 55p, Knob 10p.

N4001 61p N4002 7ip N4003 9p N4004 9p N4005 12p N4006 14p	PLUGS Din 2 Pin 12p 3 Pin 13p 5 Pin 180° 16p Std. Jack 20p 2-5mm jack 13p Phono 7p	200/25, 10p. 250/50, 18p. 500/10, 10p. 500/25, 17p. 500/50, 25p. 1000/10, 17p. 1000/25, 25p. 1000/50, 40p. 2000/10, 20p. 1000/100, £1.10.
N914 7p N916 7p A100 10p A5 42p A47 9p A81 11p A200 8p	SOCKETS Oin 2 Pin 10p 3 Pin 10p 5 Pin 180° 12p Std. Jack 18p 2.5mm Jack 13p Phono 7p	MI-VOLT: 4/350, 20p. 8/350, 23p. 100/103, 20p. 16/350, 35p. 16/450, 38p. 32/350, 38p. 50/250, 27p. 100/250, 40p. METALLISE OPAPER CAPACITORS 250V. 0.05 μ F. 0.1 μ F. 6p. 0.25, 6p. 0.5 μ F. 7 $\frac{1}{2}$ p. 1 μ F. 9p. 500V. 0.25, 0.05, 6p. 0.1, 6p. 0.25, 7 $\frac{1}{2}$ p. 65, 9p. 1000V: 0.01, 12p. 0.022, 13p. 0.047, 0.1, 13p. 0.22, 28p. 0.47, 36p.

LEIGHTON ELECTRONICS CENTRE

New Electronics Centre Is now open in Leighton Buzzard and all callers are welcome. As well as our normal stock of over 3,000 products, we have a large range of surplus bergains and calculators, etc. Open six days, 9-12.30, 1.30-5 p.m.

MUITIMETER U4323

22 Ranges plus AFIF 0scillator
20,000/NoIr
40-05-1000V in 7 ranges
Vac-25-1000V in 6 ranges
Vac-25-1000V in 6 ranges
Vac-25-1000V in 6 ranges
Resistance-5(2-1 M Q in 4 ranges
Accuracy-5% of F.S.0
DSCILLATOR-1KHz and
45KHz (A M II a approx. 1 Volt.
Sluc-160 x 97 x 40mm
Supplied Voltage with carrying case test leads

Supplied complete with carrying case, test leads and battery, PRICE £8.64 net + P. & P. 50p. U4323

MINTIMETER HASAT MŪTIMETER
27 Ranges plus Transistor Tester.
16,700Ω/Notr..Overload protected
Vdc—0:3—900V in 8 ranges
Vac—15—750V in 6 ranges.
Idc—0:06—600mA in 5 ranges.
Idc—0:3—300mA in 4 ranges lac—03—300mA in 4 ranges
Resistance—2x0—2MQ in
4 ranges, Accuracy—dc—2½%,
ac—4% of FS.D.
hte—10—350 in 2 ranges
Size—115 X 215 X 90mm,
Complete with stee Carrying case, test leads, and
battery, PRICE £11.88 net + P. & P. 50p



NEW CAPACITOR KITS

C280 Kit—PC Mounting polyester 250V 5 of each value: 0.01, 0.022, 0.047, 0.1, 0.22 µF. 2 of 0.47, 1 µF. £1.40 net.

C298 Kit—Tubular polyester, 400V. 5 of each value: 0.01, 0.022, 0.047, 0.1, 0.22 µF. 2 of 0.47 µF. £1.40 net.

Ceramic Kit—Square plaquetre 50V 5 of each value: 22, 33, 47, 100, 220, 330, 470, 1000 pf. 200, 4700 pf. 0.1 µF. £1.40 net.

250V Paper Kit—Tubular metal case. 3 of each value: 0.05, 0.1, 0.25, 0.5, 1 µF. £1.00 net.

500V Paper Kit—Tubular metal case. 3 of each value: 0.025, 0.05, 0.1, 0.025, 0.5 µF. £1.00 net.

1000V Paper Kit—Tubular metal case. 3 of each value: 0.01, 0.025, 0.05, 0.1 µF. £1.20 net.

HAVE YOU GOT YOURS?



CATALOGUE NO. 4A FULLY ILLUSTRATED

COMPLETE WITH DISCOUNT **VOUCHERS** WORTH 20p



MAIL OROER

ANO SHOP

* DISCOUNTS * ALL NEW STOCK

* SATISFACTION GUARANTEE * DEPENDABLE

SIEMENS PLESSEY, etc. MINIATURE RELAYS

58 185	4-8 5-9 8-12 9-18	2c/o 6 c/o 6 M 2 c/oHD	75p* 85p* 65p*	1250	18-36	4 M2B 4 c/o 2 c/o 6 M	65p° 65p° 65p°
430 700	15-24 12-24	4 c/o	75p° 85p° 65p°			2 c/oHD 2 c/o	65p 65p

(1) Coil ohms; (2) Working d.c. volts; (3) Contacts; (4) Price HD=Heavy Duty. All Post Paid. (*including Base)

OPEN TYPE RELAYS

6 VOLT D.C. 1 make con. 35p, Post 15p. 9 VOLT D.C. RELAY 3 c/o 5 amp contacts. 70 ohm coil 75p. Post 15p.

12 VOLT D.C. RELAY 3 c/o 5 amp contacts. 120 ohm coil 75p. Post 15p.

24 VOLT D.C. 3 c/o 600 ohm coil 75p. Post 15p. 2 HD c/o 700 ohm coil 75p. Post 15p.

ENCLOSED TYPE RELAYS

24 VOLT A.C. Mf.g. ITT 3 h.d. c/o contacts 55p.

55 VOLT A.C. s. Price 55p. Post 20p. Base 15p.

100 VOLT A.C.

e 75p. Post 20p. Base 15p. 240 VOLT A.C. RELAY

220/240 VOLT AC RELAY

Sealed M.f.g. ISKRA, £1.25, Post 20p.

ARROW 230/240V AC 2 c/o 15 amp contacts.

Amp connectors. £1.00. Post 20p.
110 VOLT A.C. 2 c/o. 20 amp. £1.25. Post 15p.
CLARE-ELLIOT Type RP 7641 G8
Miniature relay. 675 ohm coil. 24 volt D.C. 2 c/o. 70p. P.P.

MANY OTHERS FROM STOCK, PHONE FOR DETAILS

PRECISION CENTRIGUGAL

Mfg. by Smiths Industries Miniature model. Series SF / 200. Size 95mm x 82mm x 82mm. Aperture 38mm x 31mm x 31mm. 12 c.f.m. 22.75. Post 50p.
Mfg. by Airflow Developments Ltd.
Precision made, continuously rated, smooth running. 230/240v A.C. motor 80c.fm. As illustrated but with round aperture. £6.50. Post 75p.

Mtg. by Woods Extremely powerful, 220/250v A.C. 0.3 amp. 2,700 r.p.m. continuously rated. Capacitor start. Cast construction. Aperture 68mm x 50mm. 0/A 200mm. £12.00. Post £1.00.

230 VOLT FAN ASSEMBLY

Continuously rated, removable aluminium blades. Price £1.25. Post 50p.

SUB-MINIATURE REED RELAY 3-9 VOLT D.C. 250 ohm coil Single make, size 1¼" x ½" x ½".

OUTSTANDING VALUE ONLY £1.00 for six.
£1.50 for ten. Post 15p. (Min. order six).

水

C/O MICRO SWITCH

VERY SPECIAL OFFER. Mfg. by C.E.M. 3 amp 250 volt. 10 amp 125 volt. 50 for £3. Post 36. 100 for £5. Post 50p. 1,000 for £45. Post paid.



OOUBLE POLE C/O or 2 make/2 break micro switch. 10 amp 250 v A.C. With detachable roller assembly. 10 for £2.50. Post 50p. (Min. order 10)

LATCHING RELAY

rching relay, flip-flop 2c/o each relay, contacts, 115 volts A.C. or 50 volt D.C. or or 240 volts A.C. with 2.5K resistor, 85p.



COIN MECHANISM (Ex-London Transport)

Unit containing, selector mechanism for 1p. 2p & 5p coins. Micro switches, relays, solenoid-operated hopper, 24 volt D.C. Precision built to high standard. Incredible VALUE at only £2.50. Post £1. VAT 25% (Total price inc. VAT & Post £4.21)

230-250 VOLT A.C. SOLENOID

Similar in appearance to illustration. Approximately $1\frac{1}{2}$ lb. pull. Size of feet $1\frac{3}{4}$ " \times $1\frac{3}{4}$ " Price £1.00. Post 25p.



SOLENOID HEAVY DUTY MODEL

230/250v A.C. Apprx. 10lb. pull, 4" long x 2%" wide x 3" high. £2.50. Post 50p.

24 VOLT DC SOLENOIDS

UNIT containing: 1 heavy duty solenoid approx. 25 lb. pull at 1 in. travel. 2 solenoids of approx. 1 lb. pull at 1 in. travel. 6 solenoids of approx. 4 oz. pull at 1 in. travel. Plus 1 24V D.C. 1 heavy duty 1 make relay. Price: £2.50. Post £1.00. ABSOLUTE BARGAIN.



600 WATT DIMMER SWITCH

Easily fitted. Fully guaranteed by makers. Will control up to 600 watts of all lighting except fluorescent at malns voltage. Complete with simple instructions. £2:75. Post 25p.

€4.00. Post 25p €8.00. Post 40p

ALL MAIL ORDERS, ALSO CALLERS AT:

57 BRIDGMAN ROAD, CHISWICK, LONDON, W4 5BB. Phone: 01-995 1560 Closed Saturdays.

VARIABLE VOLTAGE TRANSFORMERS

Carriage extra



INPUT 230 v. A.C. 50/60 OUTPUT VARIABLE 0/260 v. A.C.

1 Amp OPEN TYPE (Panel Mounting)

£10.00

LT TRANSFORMERS

£5.60 Post 70p £7.90 Post £1.00 £9.00 Post £1.00 £9.20 Post £1.00 £9.90 Post £1.00 £10.40 Post £1.00

AUTO TRANSFORMERS

Step up step down 0-115/200/220/240 volts.
At 75 watt £2.64 Post 40p. 150 watt £3.50 Post 50p. 300 watt £6.20 Post 60p. 500 watt £9.20 Post 75p. 1000 watt £12.00 Post 90p.

STROBE! STROBE! STROBE!

FOUR EASY TO BUILD KITS USING XENON WHITE *LIGHT FLASH TUBES, SOLID STATE TIMING + TRIGGERING CIRCUITS, PROVISION FOR EX. **
TERNAL TRIGGERING. 230-250v. A.C. OPERATION.

HY-LITE STROBE Mk IV

Designed for use in large rooms, halls and utilizes a silica tube, printed circuit. Speed adjustable 1-20 f.prs. Light output greater than many (so called 4 Joule) strobes. Price £14.00. Post 75p. 26-

RANGE OF THREE OTHER STROKE KITS FROM STOCK.

*

4ft. 40 want £5.50 (callers only). 2ft. 20 want £4.25. Post 60p. (For use in stan bi-pin fittings). MINI 12in. 8 want £1.50. Post 25p. 6in. 5 want £1.30. Post 25p. 6in. 5 want £1.30. Post 31p. 4 post 25p. 3in. 5 want £1.30. Post 32p. 6in. 5 want £1.30. Post 30p (9" x 12" waneasures approx.).

******** U.D.I. SINGLE CHANNEL. 750 watt * MANUAL/AUTO DIMMER

750W Solid Static Fader, with three functions. Manual fade; Auto fade-up; Auto fade-down. Automatic cycling up and down. Functions selected with three position rocker switch. Two ranges of cycling for "Flashing" or "Slow blending," Ready built module 6" x 3" glass fibre board incorporating 10 amp TRIAC. Two or more modules for top quality colour blending and flashing effects. PRICE £15.00, Post 65p.

SQUAD LIGHT



A new conception in light control: Four channels each capable of handling 750 watts of spotlights, floodlights, or dozens of small mains lamps. Seven programs all speed controlled plus flash modulation, effectively giving 14 different displays. Makes sound-to-light obselete. Completely electrically and mechanically noise free. Can be used on same circuit as radio mikes or sensitive ampliffers. A whole new range of lighting effects possible with astounding results. Already in use in London's foremost theatres, night clubs and discos. Conforms to all R.F.I. tests, including Common Market regulations. Supplied in lough, well designed case with embossed front panel. Price only £60.00. Post 75p. 8.4E. (Foolscap) for further details. Post 75p. S.A.E. (Foolscap) for further details.

WHY PAY MORE?

MULTI RANGE METER. A.C. volts 2.5-500, D.C. volts 2.5-500 (Sensitivity 200 Q/V DC & AC). DC current 0/1/10/10/100 mA, Ohms range. Sturdy compact moving coil instrument with 21 ranges, dimensions 120x 80x 44mm. Weight 0.32 kg. SERVICE TRADING CO. Price £5.00, Post 50p. (Total price inc. VAT & Post £5.94).



METERS NEW

m Diameter, 65C5: 2A D.C. M/C; 5A D.C. M/C; 10A D.C. M/C; 1 D.C. M/C; 50A D.C. M/C. 62T2: 1A A.C. M/I; 20A A.C. M/I; 300V A.C. M/I; ALL ABOVE

.50. Post 30p. e 65L5. 300V A.C. R/M/C; £2.75. Post 30p



VAT AT 8% **MUST BE ADDED** TO ALL ORDERS

FOR THE TOTAL VALUE OF GOODS INCLUDING POSTAGE UNLESS OTHERWISE STATED

SHOWROOMS NOW OPEN AMPLE PARKING

230/240 volt A.C., smooth, powerful, continuously rated. Two types: 32 r.p.m. or 110 r.p.m. Either type £4.75. Post 50p.



REVERSIBLE MOTOR

REVERSIBLE MOTOR
General Electric, 230v A.C. 1,600 r.p.m. 0.25 amp. Complete with anti-vibration mounting bracket and capacitor. 0/A size 110mm x 95mm Spindle 5/16" dva. 20mm long. Ex-equipment tested. £3.00. Post 50p.

20 r.p.m. GEARED MOTOR

BODINE TYPE N.C.I.

GEARED MOTOR (Type 1) 71 r.p.m. torque 10 lb. in.
Reversible 1/70th h.p. cycle .38 amp.
(Type 2) 28 r.p.m. torque 20 lb. in.
Reversible 1/80th h.p. 50 cycle .28 amp. The above two
precision made U.S.A. motors are offered in as new
condition. Input voltage of motor 115v A.C. Supplied complete with transformer for 230/240v A.C. Input.

Price, either type £6.25. Post 75p or less transformer £3.75. Post

These motors are ideal for rotating aerials, drawing curtains display stands, vending machines, etc, etc.

BENDIX MAGNETIC CLUTCH

A superb example of Electro-mechanics! The main body is in two sections. The coil section is fixed and has a %in. Sleeve. The drive section rotating on the outer perimeters. The uniting plate has %in. ID bearing concentric with main section and 18-tooth cog wheel.
When energized transmission is extremely powerful, 24V d.c. at 240 MA, OUR PRICE JUST £2.50. Post 45p.



ROTARY VACUUM AIR COMPRESSOR AND PUMP

Carbon vane, oil-less. 100/115V A.C., 1/12 h.p. motor, 50/60 cycle, 2875/3450 r.p.m., 20" vacuum. 1.25 c.f.m., 10 p.ai, (approx. figures). New unused surplus stock, with elect. connection data. Fraction of maker's price. £12.00. Post £1.00. Suitable transformer £3,50. Post 50p.



UNISELECTOR SWITCHES—NEW
4 BANK 25 WAY FULL WIPER 25 ohm coil, 24v. D.C
operation £6.90. Post 50p. BANK 25 WAY FULL WIPER 25 ohm

coil, 24 v. D.C. £7.90. Post 50p. 8 BANK 25 WAY FULL WIPER 24 v. D.C. operation £9.50. Post 65p.



TIME SWITCH

'Horstmann' Type V Mk II Time Switch. 200/250 volt
A.C. Two on/two off every 24 hours, at any maually
pre-set time. 30 amp contacts. 36-hour spring reserve
in case of power failure. Day omitting device. Fitted in
heavy high impact case, with glass observation
window. Built to highest Electricity Board spec.
individually tested. Price £7.75, Post 50p. (Total inc.
VAT £8.91.)



A.C. MAINS TIMER UNIT

Based on an electric clock, with 25 amp, single-pole switch, which can be preset for any period up to 12 hrs, shead to switch on for any length of time, from 10 mins, to 6 hrs, then switch off, An additional 60 min, audible timer is also incorporated, Ideal for Tape Recorders, Lights, Electric Blankets etc. Attractive satin copper finish, Size 135 mm x 130 mm x 60 mm, Price £2.25, Post 40p. (Total inc. VAT & Post £2.87.)

PROGRAMME TIMERS
230/240 Volt A.C. 15 RPM Motors.
Each cam operates a c/o micro switch. Ideal for lighting effects, animated displays etc. Ex equipment tested, similar to illustration. 2 cam model 15 r.p.m. £2.00 post 35p 4 cam model 15 r.p.m. £2.50 post 40p B cam model 20 r.p.m. £4.75 post 60p



8 cam model, each cam fully adjustable, 6 r.p.m. M.f.g. by Magnetic Devices, £7.50, Post 60p.

POWER RHEOSTATS

New ceramic construction, vitreous enamel embedded winding, heavy duty brush assembly, continuously rated. 25 WATT 10, 25, 100, 150, 250, 500, 1k, 1-5k, 2-5k ohm. E1.70, Post 20p. 50 WATT 1, 5, 10, 25, 50, 100, 500, 1k ohm E2.10, Post 35p. 100 WATT 1, 1/10/25/50/100/250/500/1k/1.5k/2.5k/5k ohm, E3.30. Post 35p.

Black Silver Skirted knob calibrated in Nos. 1-9. 11 in, dia brass bush, Ideal for above Rheostats, 22p ea.

'GENTS' 6" ALARM BELL 200/250 volt AC/DC. Brand New. Price: £5.00. Post 75p (illus.). VAT 25%. STC' 6" RED ALARM BELL



nd New. Price: £4.00. Post 50p. 24/48V DC. VAT 25% INSULATION TESTERS (NEW)

Test to I.E.E. Spec, Ruged metal construction, suitable for bench or field work, constant speed clutch. Size L. 8 in., W. 4 in., H. 6 in., weight 6 ib.

500 VOLTS. 500 megohms £30.00.



1000 VOLTS 1000 megohms £36.00.



SERVICE TRADING CO.

PERSONAL CALLERS' ONLY

9 LITTLE NEWPORT STREET, LONDON, WC2H 7JJ. Tel.: 01-437 0576

You've asked for it!

Time and again we are asked for reprints of Wireless World constructional projects: tape, disc, radio, amplifiers, speakers, headphones. Demand continues long after copies are out of print. To meet the situation we have collected fifteen of the most sought after designs and put them in one inexpensive book. And we've updated specifications where necessary to include new components which have become available. A complete range of instruments is presented, from the Stuart tape recorder and Nelson-Jones f.m. tuner, through the Bailey, Blomley and Linsley Hood amplifiers, to the Bailey and Baxandall loudspeakers - some of which have been accepted as standard in the industry.



£1 from newsagents and bookshops or £1.35 (inclusive) by post from the publishers.

Wireless World



To: General Sales Department, Room 11, Dorset House, Stamford Street, London, SE1 9LU

Please send me


copy copies of High Fidelity Designs

at £1.35 inclusive. I enclose remittance value £ (cheques payable to IPC Business Press Ltd.).

NAME (please print)

Company registered in England No. 677128 Regd. office; Dorset House, Stamford Street, London SE1 9LU

REED SWITCH INSERTS



Overall length 1.85in. (Body length 1.1in.), Diemeter 0,14in. to switch up to 500mA at up to 250vDC. Gold clad contacts 74p per doz. £4.15 per 100, £28.85 per 1,000, £272 per 10,000. All carriage paid U.K. Operating Magnets 88p per doz. £6.95 per 100. £67 per 1,000. All carriage paid U.K. Operating Colls for 12 vsupply to accept up to four standard reeds £2.50 per doz. £12.60 per 100. All carriage paid U.K. Meavy duty type. (Body length 2/m). Diemeter 0,22in. to switch up to 1A at up to 250vAC. Gold clad contacts. £1.45 per doz., £6.95 per 100, £52.00 per 1,000. Changeover Heavy Duty type £2.80 per doz. All carriage paid U.K. Magneta for HD reeds £1.50 doz. A few coils available for HD reeds POA.

C- SCOPE METAL DETECTORS

Represent today's BEST VA			
BF050 integral speaker			€24.99
BFO60 integral speaker an	d meter		€31.99
18100 with headphones 18300 with headphones an			252.59
TR200 with headphones and			
TR400 with headphones at	nd meter		€72.79
	ation on receip		

INDUCTION GENERATOR. Requires a supply voltage of 50V 50Hz and provides an output of 7V per 1,000 r.p.m. directly proportional to speed. This instrument has a wide variety of applications, e.g. anemometers, measuring shaft speed, etc. In brand new condition £5.60 post paid.

ITT OFFICE INTERCOM. 20 way with modern manual SWB and facilities. Lightweight desk sets. Brand new in cartons £160 inc. P.&P. and VAT. Spare deltaphones £7.50 ea.

TELEPRINTER PAPER. Standard rolls. 1 ply £5.00 per doz. 2 ply £5.00 per doz. 3 ply £5.40 per doz. 4 ply £5.70 per doz. All P.Pd. U.K. Telex your order now.

TAPE STORAGE CANS. Brand new finished steel cans originally intended for 16mm film but ideal for storing 7in, reels of tape. Our last supply of these tems was quickly earhausted at 30p each but as a result of a massive new purchase we can now offer a case of 55 at £6,80 inc. P. &P and VAT.

SOLAR CELLS. Ferranti silicon MSIIBE, active area 390 sq. mm. Open CCT voltage 550mV at 3000 lumens/sq. ft. Sht. Cct. Current 60mA. Optimum load 90 ohms, Dia, 34mm. Thickness 6mm. Ex. made up panel. £1.35 (inc. P. & P. and V4T).

CONTINENTAL CUSTOMERS — we have a direct link by air from Lydd to Beauvas (also Channel Islands) and are 35-45 minutes drive from Dover-Folkestone with direct hovercraft and sea links with France and Relgium.

AIRCREW CHRONOGRAPHS



Stainless steel case with screw back, luminous hands and markings. One-fifth sec, sweep hand controlled independently of main movement by press to start stop and return to zero button. 15 jewel movement. Many of these watches are as new but all have been completely overhauled and checked for accuracy. Fitted strap. White face £18.30. Black face £18.25 inc. P.8P. All watches; Inspection against remittance.

GS WATCHES all with brushed steinless steel case with screw back and black face. Manufactured by CYMA VERTEX RECORD, stc., to a standard specification. Completely overhauled. Fitted strap E.8.5 (inc. P.AP.). We also have limited quantities of these watches by OMEGA. LONGINES, BUREN, HAMILTON. JAEGER LE COULTRE and IWC at £15.30 inc. P.&.P.



ANALYTICAL EQUIPMENT

GAS CHROMATOGRAPHY RESEARCH OVEN
PV4051/4056 (other GC items in stock)
A large capacity oven of low thermal mass for use between 35 and 400 C.
Provides a forced air circulating system yielding 1000 changes of air per min. The oven has forced air cooled outer surfaces when the internal temperature is high, 210-240V, 50Hz. 2.6KW. £31.50 (C. Pd. England and Wales).

IONISATION AMPLIFIER PV4075

IONISATION AMPLIFIER PV4075

A modern high grade low noise solid state amplifier to feed a potentiometer recorder. 18 input ranges from 10⁻¹² to 5 x 10⁻⁷ A with 5 outputs of 1mV to 100mV Linearity 0.1% f.a. Noise less than 0.5% f.a. at max sensitivity. Back off facility, Dimensions 28 x 10 x 43 cm deep. With operating information £28.50. (C.Pd.U.K.)) Details of these three and other gas chromatography items, price 25p (C.W.O. only). Handbooks (complete) available.

COMPUTER PROCESSORS AND PERIPHERALS. Printers Readers,

AIRCRAFT INSTRUMENTS for industrial and educational use. Released

COMMUNICATIONS RECEIVERS. Hammarlund SP600 JX in superb

400Hz ROTARY CONVERTERS. Both-DC & AC input available. E.g. 415v 50Hz to 115v 400Hz 1ph 50w AJ £27.50.

Multiway Cables in stock up to 50 way or up to 750 amp, Also PTFE insulated types.

MARCONI SPECTRUM ANALYSERS 0A1094A/S. Listed at £2700.

ACTUATORS, RELAYS, FLOODLAMPS, POWER UNITS, TRIMPOTS FANS MICROWAVE EQUIPMENT, All ex-stock.

SPECIALIST STOCKISTS OF SERVOMOTORS, SYNCHROS, TEST EQUIPMENT, METERS AND CONNECTORS

ervo lectronic and

24 HIGH ST., LYDD, KENT TN29 9AS. Tel. Lydd 20252 (STD 0679) VAT No. 201-1296-23 TELEX 965265

PLESSEY GROUND BASED U.H.F. GROUND/AIR TX/RX FOR EXPORT ONLY OR SALE TO LICENSED USERS Single Channel Receiver 5820-99-932-5694. Single Channel Transmitter 5820-99-932-5701. Power Unit for Ampifier 5820-99-932-5700. Cooler Unit 5820-99-932-3700. Cooler Unit 5820-99-932-3995. These assemble into free standing rack unit providing U.H.F. communications over 225.0 to 399.9MHz, the TX/Ampifier unit giving 100 Watts R.F. output into 50 Ohms. Spare sub-units available. All are guaranteed new and unusued. Full details on request.

SOLARTRON OSCILLOSCOPES in stock CD1183. CD1212. CD1220. CD1400. P.O. A. and INSTRUMENTS SR151. 152, VP253. OS103. JM1600, etc. P.O.A.

HEWLETT PACKARD SAMPLING 'SCOPE HP185A, £324 inc. carr. and V.A.T. HP185B £357.

STAINLESS STEEL VACUUM CONTAINERS FOR LIQUIDS.
Capacity 2 U.S. GALLS, FITTED WITH DELIVERY TAPS. Brand new in cartons—£25 (C. Pd. U.K.).

cartons—E25 (C. Pd. U.K.).

PANEL DISPLAY RECORDING CAMERA. Manufactured A.G.I. Specifically for the recording of complex instrument displays on 294 in z. 274 in ... shots. Fitted 80mm F3.5 lens. Shutter speeds 1/100, 1/50.

1/25 sec and time exp. Focusing at 1.75 to 50th. in 18 steps. Aperture strgs. F3.5 to F22. Prismatic viewfunder and facility for viewing direct on ground glass screen Rotating filter attachment Cord film advance and shutter cock with septe. Button control and electrical release facility (24 VC). Spool holds 40 exposures Camera may be wall mounted on bracket, supplied Tripod mounting socket provided In wooden case Two grades available as new Grade A.E35.50 (inc. P. and P. and VAT). Somewhat used but serviceable Grade B.E28.40 (inc. P. & P. and VAT).


POLARAD SPECTRUM ANALYSER, SAB4W. 10 MHz to 40.88GHz With handbooks P.O.A.

FTHER TRANSISTORISED A.C. MAINS STABILISER. 190-260v 50 Hz in, output 220-240v (adjustable) 1000 VA 17" x 7" x 11" £42.50 (inc. carr. U K Mainlands & VAT).

BRUSH CLEVITE 2-CHANNEL RECORDER, 4" sprocketiess chart. Push-button gearbox, 1, 5, 25, 125 mm/min. Tyum inthi, amphrs. Giving 10mV-10V range, variable sensy elect. Zeroing, twin event markers, 13" x 12", 115v, 60Hz input. £82.50 (inc. carr. & VAT).

Metal Oxide Resistors (ELECTROSIL & WELWYN) Tantalum Capacitors (KEMET, ITT, PLESSEY, ETC.) ALL AVAILABLE EX STOCK in MANUFACTURING QUANTITIES

MIL AND SERVOMOTORS EX STOCK



OVER 300,000 RF AND MULTI-WAY CONNECTORS IN STOCK. TELEX YOUR REQUIREMENTS NOW.

REACH FOR THE PEAKS OF MEASURING INSTRUMENT **ENGINEERING!**





TYPE TAD

Dims	48	56 :	85	116	. 150
in .	R	1	X	X	X
mm.	42	50	70	106	110
50 uA	£3.63	€3.81	£4,00	£4.90	£5.46
500 MR.	£3.34	€3.51	€3.72	£4.62	€5.32
ImA	£3.27	£3.44	£3.64	£4.53	€5.23
15v0€	€3.30	€3.49	€3.67	£4.57	€5.26
300 yAC -	£3.47	£3.66	£3.84	£4.73	£5 30

TYPE SA

Dims	43	51	61	82
10	1	X	X	X
mm	43	.51	61	78
50 uA	£3.52	£3.59	£3.87	£4.12
500 uA.	€3.21	£3.28	€3.53	€3.76
BmA .	€3.11	£3.18	£3.43	£3.72
. 15vDC	€3.15	£3.22	£3.50	£3.76
300vAC	£3.39	€3.45	€3.57	£3 92



FOR YOUR PRODUCTION REQUIREMENTS USE ALPS PANEL METERS

FULL RANGE PRICE LIST—SAE PLEASE! Substantial quantity discounts to manufacturers

Remember! We are the sole importers!



		TALE	SH	
	Dims	73	78	92
1	ĺn	I	I	X
	ខាខា	56 .	63	72
	50 µA	E3.93	£4.18	£4.42
	500 µA	£3.58	£3.83	84.08
	1mA	£3.48	£3.73	£3.98
	15v0C	€3.60	E3.84	£4.09
	300vAC	£3.73	€3.87	£4.22
	000110	20.70	63.07	14.23

LABORATORY TYPE SA65E 82 x 78mm

	Matein	-ine
	Metric	215.8
50 uA .	£6.51	
500 µA	₹6.26	
1mA	66.06	
1A	26.16	
15v0C	£6.16	
30v0C	26.16	

ALL ABOVE PRICES INCLUDE



NEW ADDITIONS to our range of PANEL METERS available at present only in MANUFACTURING QUANTITIES

SE45	64	×	52 mm
SE52	80	×	60 mm
SE65	100	×	80 mm
SE85	120	X	100 mm
			:





69 × 53 mm 87 × 63 mm 105 × 77 mm SU55 SU65

Above meter forms are for moving coil movements only and may house S-meter and VU-meter instruments.

ALL VU METERS SF100 72 × 68 mm SF10463 × 60 mm

SF106 63 × 60 mm



All meters can be supplied with special or personalised scales, internal illumination, coloured front lenses, mirror scales, special pointer forms, etc.

Full details and prices on request

AUTOMOBILE TEST EQUIPMENT

SERVO AUTOTESTER No. 1. 0.3.2 & 0.16v, 0.80 A-DC & 0.20k Ohms, dwell angle and speed for 4, 6 & 8 cyc. engines and E.H.T. SEC. VOLTS. A substitute capacitor is incorporated. Size 26.5 x 14 x 0-20K Ohms, dwell angle and speed for 4, 6 & 8 cyc. engines an SEC. VOLTS. A substitute capacitor is incorporated. Size 26.5 16.5cm. wt 3.25Kg. With handbook £30.37 inc. P.&P. & V.A.T.

SERVO AUTOTESTER No. 2. 0-16v, 0.80A dwell angle and speed for 4, 6 & 8 cyc. engines. Size 16 x 9.5 x 6:5 cm. Wt. 0.45Kg. With mstns. £11.18 inc. P.&P. & V.A.T.

SERVO AUTOTESTER No. 3. Simultaneously on separate meters 0.16v & 0.80A. Size 17 × 10 × 7 cm. Wt. 0.45Kg. Price £9.78 inc. P.&P. & VAT.

SERVO AUTOTESTER No. 4. Dwell angle and engine speed. Hand held instr. Size 14 x 8 x 5 cm. Wt. 0.26kg, Price-£6.35 mc. P.&P, &V.A.T.

THE NEW SEMICONDUCTOR SOURCE

ALL PRICES ARE VAT EXCLUSIVE. PLEASE ADD THE APPRO-PRIATE AMOUNT OF VAT TO YOUR ORDER

		ALI	ITE	MS IN	THIS	SECTIO) NI E	ATED	AT 2	5% VA	т	-	
AA119	0.10	BC159	0.09	BF220	0.28	BYX22-200						2014000	
AA213	0.10	BC160	0.32	BF224J	0.18	BYX22-200	0.26	0C81 0C83	0.14	2N1131 2N1132	0.15	2N4922 2N5060	0.58
AC126	0.15	'BC161	0.38	BF244	0.17	BYX36-600	0.15	OC84	0.14	2N1302	0.15	2N5308	0.2
AC127	0.16	BC168B	0.09	BF245	0.30	BZX61-C10	0.20	OC122	0.69	2N1303	0.15	2N5257	1.40
AC128 AC12BK	0.13	BC171 BC171A	0.11	BF257 BF25B	0.30	BZX61-C12 BZX61-C13	0.20	00170	0.23		0.20	2SC643A	
AC12BA	0.18	BC182	0.11	BF259	0.50	BZX61-C15	0.20	0C200 0C201	0.55	2N1305 2N1306	0.20	2SC11721 BDX32	Y2.90
AC141K	0.28	BC182L	0.11	BF336	0.30	BZX61-C16	0.20	OC206	1.35	2N1307	0.24	BU105	1,80
AC142	0.18	BC183	0.10	BF337	0.32	8ZX61-C18	0.20	OCP71		2N1308	0.26	BU105/0	
AC142K	0.28	BC183L	0.10	BF338	0.40	BZX61-C20	0.20	(Mullard)		2N1309	0.26	BU108	3.00
AC176 AC176K	0.16	BC184 BC184L	0.11	BFT42 BFT43	0.40	BZX61-C22 BZX61-C24;	0.20	RAS310A	0,55	2N1613 2N1711	0.18	8U126	1.60
AC187	0.18	BC186	0.20	BFW30	1,10	BZX61-C30	0.20	TAA550	0.40	2N2102	0.44	BU133 BU204	1.60
AC187K	0.25	BC187	0.24	BFW59	0.18	BZX61-C39	0.20	TAA611	1.49	2N2217	0.30	BU205	1,90
AC188	0.18	BC207B	0.12	BFW60	0.17	BZX61-C43	0.20	TAA861	0.50	2N2270	0.28	BU206	2.60
-AC188K AF114	0.25	BC212 BC212L	0.11	BFX29 BFX30	0.26	BZX61-C47	0.20	TBA530 TBA570	2,64	2N2368	0.18	BU207	2.80
AF115	0.20	BC212L	0.11	BFX52	0.40	BZX61-C51 BZX61-C68	0.20	TIC44	0.32	2N2369 2N2369A	0.14	BU208	3.00
AF116	0.20	BC213L	0.12	BFX81	1,40	BZX61-C72	0.20	TIC45	0.36	2N2401	0.44	BU209 CRS1/05	0.2
AF117	0.20	BC214	0.14	BFX84	0.23	BZX70-C30	0.30	TIC46	0.48	2N2405	0.72		
AF11B	0.50	BC214L	0.14	BFX85	0.25	BZX83 Series	0.11	TIC47	0.69	2N2483	0.16	CRS1/20	
AF124 AF125	0.25	BC237	0.16	BFX86 BFX87	0.20	OF .		TIP29A	0.44	2N2484	0.18	CRS1/40	
AF125	0.25	BC238 BC300	0.16	BFX88	0.20	3.3-33V	0.11	TIP30A TIS26	0.52	2N2613 2N2711	0.30	2N404A	0.28
AF139	0.33	BC301	0.32	BFY11	1.50	BZX79-C5V1		U235	2.50	2N2712	0.10	2N505 2N709	0.50
AF239	0.37	BC303	0.46	BFY18	0.35	BZY96-CBV2		ZTX 109	0.12	2N2800	2.70	2N722	0.70
AF279	0.85	BC307	0.10	BFY40	0.40	C103Y	0.30	ZTX313	0.20	2N2894	0.30	2N743	0.36
AF367	0.65	BC323	0.60	BFY41	0.40	C103F	0.35	ZTX504	0.36	2N2894A		2N731	0.76
AFZ11 AFZ12	1.05	BC327 BC328	0.18	BFY50 BFY51	0.20	C103A C103B	0.40	1N542 1N645	0.06	2N2904	0.18	2N910	0,50
BA108	0.40	BC337	0.17	BFY52	0.19	CRS1/05	0.25	1N746A	0.12	2N2905 2N2905A	0.18	2N1595 2N1596	1.00
BA115	0.08	BC338	0.17	BFY53	0.25	CRS1/10	0.25	1N750A	0.12	2N2925	0.12	2N221B	0.30
BA130	0.14	8C377	0.23	BFY53	0.25	CRS1/20	0.35	1N914	0.04	2N2926R	0.10	2N2219A	
BA141	0.31	BCY30	0.45	BFY57 BFY64	0.30	CRS1/40	0.40	1N914A	0.06	2N2926D		2N2221A	0.20
BA144	0.14	BCY31 BCY32	0.52	BFY81	0.35	CRS1/60 D32(DIAC)	0.65	1N1199A 1N1200A		2N2926Y 2N2926G		2N2222	0.20
8A148	0.13	BCY33	0.40	BFY90	0.65	E1222	0.30	1N1201A		2N3D53	0.15	2N2222A 2N2324	2.20
BA154	0.12	BCY34	0.48	BR101	0.40	GET885	0.30	1N1202A	0.68	2N3133	0.20	2N2324A	
BA155	0.13	BCY38	0.45	BRY39	0.40	LM301	0.55	1N1204A		2N3134	0.24	2N2590	0.60
BA156 BA157	0.12	BCY40	0.70	BSV68 BSX21	0.40	LM307 LM309K	0.55	1N1206A 1N1208A		2N3440	0.56	2N3019	0.70
BA 158	0.22	BCY42	0.22	BSX76	0.15	MJE340	0.40	1N2069	0.14	2N3415 2N3570	0.12	2N4427	1.08
BA159	0.25	BCY54	0.85	BSX77	0.20	MJE370	0.55	1N2070	0.16	2N3702	0.10	2N5023 2N5039	1.50
8C107	0.14	BCY70	0.12	BSX78	0.25	MJE371	0.60	1N4001	0.04	2N37O3	0.10	2N5042	1.40
8C1078	0.18	BCY71	0.18	BSY41	0.20	MJE520	0.45	1N4002	0.05	2N37O4	0.10	2N5108	6.30
BC108 BC109	0.13	BCY72 BD115	0.12	BSY52 BSY53	0.36	MJE521 NE555	0.55	1N4003 1N4004	0.06	2N3705	0.10	2N5308	0.30
BC109C	0.20	BO157	0.60	8SY54	0.44	OA5	0.50	1N4005	0.08	2N3706 2N3707	0.10	2N5322	0.96
BC117	0.19	BD410	0.60	B\$Y55	0.74	OA9	0.20	1N4006	0.09	2N3708	0.09	2N5323 2N5757	1.60
BC119	0.25	BF120A	0.63	8SY56	0.75	OA10	0.40	1N4007	0.10	2N3709	0.09	2N6107	0.64
BC125	0.18	BF157	0.21	BSY65	0.16	OA85	0.10	1N4148	0.04	2N3710	0,10	25304	1.50
BC126 BC140	0.20	BF177 BF178	0.25	BSY76 BSY78	0.20	OA90	80.0	1N4454 1N5060	0.09	2N3711	0.10	OC200	0.90
BC141	0.28	BF179	0.30	BSY95A	0.12	OA91 OA95	0.08	1N5837A		2N3724 2N3725	0.50	T1C44	0.30
BC142	0.23	BF180	0.30	BY 100	0.17	OC41	0.15	2N404	0.20	2N3B19	0.28	T1C45 T1C46	0.32
BC143	0.23	BF181	0.30	BY103	0.20	OC42	0.15	2N696	0.14	2N4032	0.40	T1C47	0.60
BC144	0.30	BF182	0.30	BY133	0.20	OC43	0.30	2N697	0.12	2N4123	0.14	40264	0.48
BC147 BC148	0.09	BF184 BF185	0.20	8Y142 8Y184	0.20	OC44 OC45	0.12	2N706 2N718	0.10	2N4124 2N4290	0.14	40310	0.50
BC149	0.09	BF194	0.10	BY 198	0.20	0C45 0C46	0.20	2N731	0.52	2N4290 2N4291	0.12	40324	0.52
BC152	0.25	BF 195	0.10	BY199-40	00.20	OC70	0.10	2N929	0.14		0.70	40695	1.20
BC153	0.18	BF196	0.12	BY206	0.15	OC71	0.10	2N930	0.14	2N4918	0.60		
BC157	0.09	BF197	0.12	BY207	0.20	0072	0.22	2N966	0.48		0.70		
BC158	0.09	BF219	0.28	BYX10	0,20	OC75	0.12	2N995	9.84	2N4921	0.50		

ITEMS IN THIS SECTION **RATED AT 8% VAT**

AD 140	0.50	BD182 0.92	BT109 1.00	CRS3-60 0.85
AD142	0.50	BD183 0.97	BT116 1.00	FCH101 0.70
AD143	0.46	BD184 1.20	BYX38-3000.50	FCH141 0.70
AD161	0.35	BOY10 0.97	BYX38-6000.55	FCJ101 0.70
AD162	0.35	BDY11 1.03	BYX38-9000.60	MJ480 0.80
AL100	0.95	BOY20 0.80	BYX38-1200	MJ481 1.05
		80Y38 0.60	0.65	TIP31A 0.54
AL102	0.95			
AL103	0.93	BDY60 0.60		TIP32A 0.64
BD116	0.85	BOY61 0.65	BYZ11 0.28	TIP41A 0.68
BO124	0.60	BDY62 0.55	BYZ12 0.24	TIP42A 0.72
BD130	0.80	BLY15A 0.70	BYZ13 0.20	IN1190A 2.10
BD131	0.36	BRC4443 0.65	C106Y 0.30	2N457A 1.20
BD132	0.40	BSV64 0.66	-C106F 0.35	2N3054 0.40
BQ133	0.60	BT101-300R1.50	C106A 0.40	2N3055- 0.50
BO135	0.36	8T101-50081.60	C106B 0.45	2N3233 1.00
BD136	0.39	BT102-300R1.30	C106D 0.50	2N3442 1.20
		BT102-500R1.30	CRS3-05 0.34	2N3772 1.60
BD137	0.40			
BD138	0.48	BT106 1.00	CRS3-10 0.45	2N3773 2.10
BD144	2.20	BT107 1.60	CRS3-20 0.50	2N4347 1.10
B0181	0.86	BT108 1.60	CRS3-40 0.60	2N4348 1.20
				2N5496 0.85

DL704/7-segment led (0.3") DL707 7-segment led (0.3") DL750 7-segment led (0.6") Large leds 0.2" dia. (clear)

THYRISTORS (PLASTIC TO-220 PKGE)

	3 Amp	6 Amp	8 Amp	10 Amp
50 V	0.35	0.41	0.42	0.47
00 V	0.40	0.47	0.48	0.54
V 00	0,45	0.58	0.60	0.68
00 V	0.50	0.87	0.88	0.98
no v	0.70	1.09	1.19	1.26

TRIACS (PLASTIC TO-220 PKGE, ISOLATED TAB)

		4	A	6.	5 A	8.5	iΑ	10)A	15	A
			(b)	(a)	(b)	(a)	(b)	(a)	(b)	(a)	(b)
100		0.60	0.60	0.70	0.70	0.78	0.78	0.83	0.83	1.01	1.01
200	V	0.64	0.64	0.75	0.75	0.87	0.87	0.87	0.87	1.17	1.17
400	V	0.77	0.78	0.80	0.83	0.97	1.01	1.13	1,19	1.70	1.74
600	V	0.96	0.99	0.87	1.01	1.21	1,26	1.42	1.50	2.11	2.17

N.B. Triacs without internal trigger diac are priced under column (a). Triacs with internal trigger diac are priced under column (b). When ordering please indicate clearly the type required.

Matching charge 20p per pair. P.&P. (U.K. only) 20p. P.&P. (Overseas) 80p.

LYNX ELECTRONICS LTD.

92 BROAD STREET, CHESHAM, BUCKS TEL: 02405-75154

KINNIE COMPONENTS

10 NELMES WAY. HORNCHURCH, ESSEX RM11 2QZ QUADROPHONIC DECODER MODULE. C.B.S. /S.Q. Type, HORNCHURCH 45167

COPPER LAMINATE P.C. BOARD 8½ x 6 x₂/16 inch, 3 for 75p. P.P. 25p. 10 x 4 x ½ is inch, 5 for 75p. P.P. 25p. 10½ x 5½ x ½ is inch, 3 for 75p. P.P. 25p. 10½ x 5½ x ½ inch, 3 for £1. P.P. 25p. 17 x 9½ x ½ inch, 2 for £1. 20. P.P. 25p.

PRECISION A.C. MILLIVOLTMETER (SOLARTRON).
1.5mv. to 15v., 60dB to 20dB. 9 ranges. Excellent condition.
£24. P.P. £2.

TELEPHONE DIALS (new) £1. P.P. £15p. TELEPHONE DISES (Type 706). Various colours. £3.95. P.P. 75p. RATCHET RELAYS (310 ohm). Various RATCHET RELAYS (310 ohm). Various types £1.20. P.P. 20p.
UNISELECTORS (New) 25 way, 12
Bank (Non bridging), 68 ohms.
£6.50. P.P. 50p.

1,000 TYPE KEY SWITCHES.
Single 2 x 4 c/o Locking, 50p. P.P. 10p Bank of 4—2 x 4 c/o each switch (one biased), £1.20. P.P. 15p.

OVERLOAD CUT-OUTS. Panel mounting (1 ½ x 1 ½ x ½in.). 800 M/A/1.8 amp.-10 amp. **45p.** P.P. 5p.

ADVANCE TRANSFORMERS "VOLSTAT". Input 242v.

A.C. 50. 38v. at 1 amp; 25v. at 100·m/a; 75v. at 200 m/a, £2.50. P.P. 65p.
C.V.75. 25v. at 2½ amp. £3. P.P. 75p.
C.V.100. 50v. at 2 amp; 50v. at 100 m/a. £3.75. P.P. 75p.
C.V.250. 25v. at 8 amp; 75v. at 1½ amp. £6.50. P.P. £1.50.
C.V.250. 25v. at 8 amp; 75v. at 1½ amp. £6.50. P.P. £1.50.
C.V.500. 45v. at 3 amp; 35v. at 2 amp. £10. P.P. £1.75.
H.T. TRANSFORMER. Prim. 110/240v. Sec. 400v. 100 m/a. £2.50. P.P. 65p.
L.T. TRANSFORMER "TOROIDAL". Prim. 240v. Sec. 30v. at ½ amp. £10 size 3 in, dia. thick, £1.65. P.P. 20p.
L.T. TRANSFORMER. Prim. 240v. Sec. 27-0-27 at 800 m/a. 7.5 amp. £2.25. P.P. 50p.

ALL PRICES INCLUDE V.A.T. EXCEPT WHERE SURCHARGE IS INDICATED

using I.C. MC 1312P. With slight modification direct substitute for P.E. "RONDO" Board. Complete with Data. £4 each.

15% V.A.T. Surcharge

S.T.C. CRYSTAL FILTERS (10.7 Mhz), 445-LQU-901A (50 Khz spacing), £3. P.P. 20p. 445-LQU-901B (25 Khz spacing), £4. P.P. 20p.

V.H.F./U.H.F. POWER TRANSISTORS (type BLY38). 3 watt output at 100-500 Mhz, £2.25, P.P. 10p.

HIGH CAPACITY ELECTROLYTICS

1,000μ/100v (4 x 1½in.) 60p. P.P. 20p. 2,200μ/100v (4 x 1½in.) 90p. P.P. 20p. 2,200μ/100v (4 x 1½in.) 90p. P.P. 20p. 2,200μ/100v (4 x 1½in.) 90p. P.P. 20p. 2,500μ/100v (4 x 2in.) 90p. P.P. 20p. 10,000μ/125v (4½ x 1½in.) 75p. P.P. 20p. 25,000μ/140v (4½ x 2½in.) €1. P.P. 20p. 47,000μ/140v Powerlytic (5½ x 3in.) €2. P.P. 50p. 100,000μ/10v Powerlytic (4½ x 3in.) €1.50. P.P. 30p. 160,000μ/10v Powerlytic (6 x 3in.) £2. P.P. 50p.

MULTICORE CABLE. 6-core (6 colours) 14/0076 Screened P.V.C. 22p per yard; 100 yards at £16.50, P.P. 2p a yard, 7-core (7 colours) 7/22mm. Screened P.V.C. 22p per yard; 100 yards £16.50, P.P. 2p per yard, 30-core (15 colours) 25p per yard; 100 yards £20, P.P. 2p per

RIBBON CABLE (8 colours). 10m. £1.65, P.P. 20p. 100m. 8-core 7/.mm Bonded side by side £11.50, P.P. £1.

TRANSFORMERS

L.T. TRANSFORMER. Prim. 110/240v. Sec. 0/24/40v. 1½ amp. (Shrouded) £1.95. P.P. 50p.

L.T. TRANSFORMER. Prim. 200/250v. Sec. 20/40/60v. at 2 amp. (Shrouded) £3. P.P. 50p.

LT. TRANSFORMER (H.D.). Prim. 200/250v. Sec. 18v. at 27 amp.; 40v. at 9.8 amp.; 40v. at 3.6 amp.; 52v. at 1 amp; 25v. at 3.7 amp. £17.50. P.P. £2.50.

L.T. TRANSFORMER prim. 240v. Sec. 18v @ 1.5 amp. & 12v @ 1 amp. £2. p.p. 50p. L.T. TRANSFORMER PRIM. 120-0-120v. Sec. 12v. at 1

L.T. TRANSFORMER PRIM. 240v. Sec. 18v. 1 amp. £1. P.P. 20p.

WE REGRET THAT ALL ORDERS VALUE UNDER £5
MUST BE ACCOMPANIED BY THE REMITTANCE.

HIGH-SPEED MAGNETIC COUNTERS. 4 digit (non reset) 24v. or 48v. (state which), 4 x 1 x 1in, 65p. P.P. 15p.

5 digit (non reset) 24v. £1.15. P.P.

3 digit 12v. (Rotary Reset) 2½ x 1¾ x 1¼in. £1.30. P.P. 15p 6 digit (Reset) 240v. A.C. £3.50. P.P. 25p.

M.D. ALARM BELLS. 6in. Dome, 6/8v. d.c. Heavy cast housing for exterior/interior use. £2.75, P.P. 75p. Connecting wire (twin/twisted) 220yd. reel £3, p.p. 75p. MINIATURE REED RELAYS (3/6v).1 make (30 x 8mm) 20p;2 make (32 x 12mm) 30p
12v. 2 c/o5 amp. H.D. RELAY, 65p. P.P. 15p. 240v. A.C. RELAY (PLUG-IN TYPE). 3 c/o 10 amp. contact with base. 85p. P.P. 25p.
10 TURN POTENTIOMETERS (M.P.C.) 10 K ohm. 0.5% Lin. 38mm x 22mm. 14mm Standard Spindle. £2, P.P. 15p. (Dials 50p each.)

GARRARD PLINTH & COVER. For 'Zero-100' etc. beautifully finished in brushed aluminium and black with hinged smoke/grey perspex lid.£9.75 P.P. £1.

24v. A.C. RELAY (PLUG-IN). 3 pole c/o 75p. P.P. 15p. 2-pole change over. 55p. P.P. 15p. BULK COMPONENTS OFFER. Resistors/Capacitors, 600 new components. £2.50, P.P. 36p. Trial order 100pcs. 60p. P.P. 20p.15% V.A.T. REGULATED POWER SUPPLY. Input 110/240v., output 9v. D.C. 1½ amp., 12v. D.C. 500 m/a. £4.75. P.P. 75p.

D.C. SUPPLY. Input 240v a.c. giving 17½v d.c. @ 1½ amp. (unsmoothed) 2¼ x 2½ x 2¼in. £2.25p. p.p. 45p. MINIATURE "ELAPSED TIME" INDICATORS. (0-5000

hours), 45 x 8mm. 75p.

L.T. TRANSFORMER prim, 240v. Sec. 20v @ 2.5 amp. £2. p.p. 50p.

p.p. 50p.
LT. TRANSFORMER ("C" CORE). 200/240v. Secs.
1-3-8-9v. All at 1.5 amp. 50v. at 1 amp. £2.50. P.P. 50p.
LT. TRANSFORMER ("C" CORE). 200/240v. Secs.
1-3-9-27v. All at 4 amp. £4. P.P. 50p.
LT. TRANSFORMER ("C" CORE). 200/240v. Secs.
1-3-9-27v. All at 10 amp. £7.50. P.P. £1.50.
LT. TRANSFORMER ("C" CORE). 200/240v. Secs.
1-3-9-20v. All at 4 amp. £5.50. P.P. 75p.
LT. TRANSFORMER ("C" CORE). 200/240v. Secs.
1-3-9-20v. All at 4 amp. £5.50. P.P. 75p.
LT. TRANSFORMER ("C" CORE). 120/120v. Secs.

1-3-9-2-0. All at 4 amp. £5.30. F.F. 75p.
L.T. TRANSFORMER ("C" CORE). 120/120v. Secs.
1-3-9-9v. All at 10 amp. £6.50. P.P. 75p.
L.T. TRANSFORMER ("C" CORE). 110/240v. Secs.
1-3-9v. 10 amp. 35v. 1a.: 50v. 750 M/A. £6.50. P.P. 75p.

Fashionable Leatherwear

A Wireless World special offer

We show four models from our new range of top grade leather clothing. Hand-cut by craftsmen, these soft, light and supple garments are a pleasure to wear and will give years of service. Items are interchangeable, warranted for six months under fair wear and tear and carry a money-back guarantee if returned within seven days of receipt. They are easily cleaned at specialist cleaners — we will recommend one if required. This special price offer closes on 31st January, 1976.

JB 53 A stylish Norfolk jacket, fully lined and incorporating a number of distinctive features. Available in pigskin (illustrated), leather or suede. Colours: Pigskin-Pastel Blue, Golden Tan, Truffle; Leather-Golden Brown, Dark Brown, Maroon, Bottle Green, Dark Blue, Black; Suede—Pastel Blue, Beige, Avocado Green, Milk Chocolate Brown, Dark Brown.

JB 265 A smart, suede-fronted cardigan, lined inside, twin pockets, single breasted fastening and featuring a detachable collar. An ideal 'all round' leisure garment. Colour: Dark Brown.

JB 304 A distinctive men's full length (41in) sheepskin coat which is both luxurious and hard wearing. Leather bound, large feature collar, double breasted styling with leather buttons and vertical slit-pockets in seams. For the man who wants style and comfort without being too "trendy". Colours: White Wool/Mid-Brown, 2-tone Brown.

JB 307 A classic sheepskin coat for men. Leather bound edges, twin pockets and side vents, inset sleeves, single breasted styling. Colour: 2-tone Brown.

SIZES: Chest measurement in inches

PRICE CHART

SPECIAL OFFER

CATALOGUE We are able to supply a wide range of leather, suede, pig-skin and sheepskin coats, dresses, skirts, tunics, jackets,

rugs, slippers,

seat covers at preferential prices. Please tick box on

order form to

receive free catalogue and price list.

34 36 38 40 42 44 46 34-42 44-46 Approx. Ret. Value £56.80 £59.99 £15.93 £17.37 £90.59 £96.07

£130.00-£145.00 £100.98 £107.32 £90.00- £95.00 €75.76

JB 53 JB 265 JB 304 White/M. Brown 2-tone Brown £70.28









(JB 53)



To: Wireless World Offers GPO Topsham, Topsham, Devon

Please send me the following items:

I enclose cheque/P.O. value £

Please send me your free catalogue [] (tick if required)

(please print)

(JB 304)

Extra

£80.00- £85.00 £25.00- £27.00

ADDRESS....

Prices include postage, packing and VAT. Cheque or PO payable to Wireless World Special Offers must accompany all orders for goods. Offer applies to U.K. only. Allow 28 days for delivery.

Registered in England No. 677128 and a subsidiary of Reed International Limited. Regd. Office: Dorset House, Stamford Street, London SE1 9LU

(JB 256)

REDIFON TELEPRINTER RELAY UNIT No. 12: ZA-41196 and power supply 200-250V a.c. Polarised relay type 3SEITR, 80-0V 25mA. Two stabilised valves CV 286. Centre Zero Meter 10-0-10. Size 8in. x 8in. x 8in. New condition. £10.

SOLARTRON PULSE GENERATOR TYPE G1101-2: £75.00 each. Carr. £2.00.
TELEPRINTER TYPE 7B: Pageprinter 24V d.c. power supply, speed 50 bauds per min. second hand cond. (excellent order) no parts broken. £20 each. Carriage £3.
INSULATION TEST SET: 0-10 kV negative, earth with amplifier provision for checking ionisation. i 10/230v a.c. input. S/hand, good cond. £35 + £1 carr.

BRIDGE MEGGER: 250V. (Evershed Vignoles) series 2. £30 each. Carr. £1.
BRIDGE MEGGER: 2,500V., series 1. £30 each. Carr. £1.
CRYSTAL TEST SET TYPE 193: used for checking crystals in freq. range

3000-10,000KHz. Mains 230V 50Hz. Measures crystal current under oscillatory conditions and the equivalent resistance. Cr conjunction with a freq. meter. £25. Carr. £1.50. Crystal freq. can be tested in

SOLARTRON VARIABLE POWER UNIT S.R.S. 1535; 0-500 volts at 100 mA and 6.3 volts C.T. 3 amps d.c. 110/250 volts a.c. input. £18.50. Carr. £1.50.

TELEGRAPH TERMINAL UNIT (A.P.E.) TYPE TFS3: Converts signals from Receivers into d.c. pulses. Complete with monitor. £75 each. Carr. £2

FURZHILL SENSITIVE VALVE VOLTMETER V.200: Freq. 10Hz-6MHz (can be used beyond 6MHz). Probe in circuit — voltage range ImV-lkV in 6 decade ranges; full scale deflection 10mV, 100mV-lkV. Without probe 100µV-100V in 6 decade ranges; full scale deflection 1mV, 10mV-100V. Accuracy ±5%. £30 each.

NOISE FIGURE METER TYPE 113A (Magnetic AB, Sweden): Complete with

Noise Source 121 and 122, £125, Carr. £1.

PRECISION PHASE DETECTOR TYPE 205: Freq. 0.1-15MHz in 5 ranges.

Variable time delay microseconds 0-0.1c, 115V input. £55 each. Carr. £1.

RHODE & SCHWARZ HF MILLIVOLTMETER: 30Hz-30MHz Type UVH, 1mV-1V in 7 ranges, 220V. £75 each. Carr. £2.

PHILIPS VALVE VOLTMETER TYPE GM6014: 1-300mV in 6 ranges, 70-20dB, probe 1000Hz-30MHz, 300mV maximum. £35 each. Carr. £1.

CT.343 VALVE VOLTMETER: in ruggerised steel case. Range 1.2mV to 400V, 6 ranges indicated on 3" meter. 230v a.c. input. £25. Carr. £2.

UHF MICROWAVE MILLIWATTMETER TYPE 14: Direct reading, can be used to measure power from 100MHz upwards. F.S.D. on 4in. scale meter 2.5mW. £40 each. Carr. £1.

S-BAND RADAR TEST SET MW69S (Decca) Oscilloscope and Spectrum Analyser. Further details on request. £200.

Q METER: 30MHz-200MHz. £55. Carr. £1.

AVO TRANSISTOR ANALYSER CT.446: £35 carr £1.50.
ALL CARRIAGE QUOTES GIVEN ARE FOR 50-MILE RADIUS OF LONDON ONLY.

CT.420 SIGNAL GENERATOR: 200-8000c/s Variable tuning. Two fixed C1.320 SIGNAL GENERATOR: 200-3000c/s Variable tuning. I wo fixed frequencies 9000 and 10,000. Internal calibrator 100 & 500 c/s. £75 each carr. £2. NOISE GENERATOR TF-1106: Frequency 1 to 200 Mc/s Direct noise factor calibration. Output impedance 70 ohms £65 each. Carr. £1.50.
COUNTER EXTENSION UNIT TF-1434/2: Complete with plug-in units £75 carr.

MW-59 UNIVERSAL KLYSTRON POWER SUPPLY: £85. Carr. £3

TF-1278/1 TRAVELLING TUBE WAVE AMPLIFIER: £25. Carr. £2. BPL A.C. MILLIVOLTMETER TYPE VM.348-D Mk. 3: 2 millivolts-2 volts, 6 ranges. £30. Carr. £1.

MARCONI DUAL TRACE UNIT TM-6456: £30. Post 60p.
SIGNAL GENERATOR TS-403B/U (or URM-61A): (Hewlett Packard). portable, self-contained, general-purpose test equipment designed for use with radio and radar receivers and for other applications requiring small amounts of RF power such as measuring standing-wave ratios, antenna and transmission ine characteristics, conversion gain, etc. Both the output freq. and power are indicated on direct-reading dials. 115V, AC, 50 c/s. Freq.—1800-4000 Mc/s. CW, FM, Modulated Pulse — 40-400 pulses per sec. Pulse Width — 0.5-10 microsecs. Timing — Undelayed or delayed from 3-300 microsecs from external or internal pulse. Output — 1 milliwatt max., 0 to —127 dB variable. Output Impedance —

500. Price: £120 each + £2 carr. H.V. TRANSFORMER: 8000/8000. Output 300mA. rms. Size: 12in. x 12in. x 36in. 230V input. £40. Carr. £4.

FIREPROOF TELEPHONES: £25.00 each, carr. £1.50. POWER UNIT: 110/230 volts a.c. input. 28 volts d.c. at 40 amps output. £30.00 each, carr. £3.00.

SMOOTHING UNIT (for the above): £10.00 each, carr. £2.00.

X-BAND MODULATOR CALIBRATOR TYPE MC-4420-X: Mnfr. James Scott. £125 each.Carr. £1.

HP-766D DUAL DIRECTIONAL COUPLER: 940-1975MHz. £35 each, 75 post. BACKWARD WAVE OSCILLATOR TYPE SE-125: 6.3 heater, 105V Anode, 7.9mA. Mnfr. Watkins & Johnson. £85 each. Carr. £1.

TEKTRONIX TIME MARK GENERATOR TYPE 180-S1: 5, 10, 50 MHz. £65.

MARCONI SIGNAL GENERATOR TYPE TF-144G: Freq. 85 Kc/s-25 Mc/s in 8 ranges. Incremental: ±1% at 1 Mc/s. Output: continuously variable 1 microvolt to 1 volt. Output Impedance: 1 microvolt to 100 millivolts, 10 ohms 100mV-1 volt - 52.5 ohms. Imternal Modulation: 400 c/s sinewave 75% depth. External Modulation: Direct or via internal amplifier. A.C. mains 200/250V, 40-100 c/s. Consumption approx. 40 watts. Measurements 29in. x 121/4in. x 10in. Secondhand condition. £32.50 each. Carr. £2:50.

ROTARY INVERTERS: TYPE PE.218E — input 24-28V d.c., 80 Amps. 4,800 rpm. Output 115V a.c. 13 Amp 400 c/s. 1Ph. P.F.9. £20.00 each. Carr. £2.50.

FREQUENCY METER BC-221: 125-20,000 Kc/s complete with original calibration charts. Checked out, working order £20 + £1.50 carr.

ALL U.K. ORDERS SUBJECT TO VALUE ADDED TAX. THIS MUST BE ADDED TO THE TOTAL PRICE (including post or carriage)

If wishing to call at stores, please telephone for appointment

W. MILLS

3 & 3a BALDOCK STREET, WARE, HERTS WARE 66312 (STD 0920) and at ELSTOW STORAGE DEPOT. Phone: Bedford 740605 (STD 0234)

Samson's

9 & 10 CHAPEL ST., LONDON, N.W.I 01-723 7851 01-262 5125

ADJACENT TO EDGWARE ROAD MET, LINE STATION

REDCLIFFE HEAVY OUTY L.T. TRANSFORMERS 240», Sec. tapped. 15-20-25-30-35-40-45-50-55-60», 40 amps servatively rated. Size 12-X11X11 ins. Open type terminal block rections. £35.00. Carr. £5.00.

3-PMASE HEAVY DUTY L.T, TRANSFORMER
Pri. 415v ±3% sec. 13.1v. 100 amps. Star/delta, One only, £35.00, Carr, £5.00.

TEC TRANSFORMER
Pri. 200-220-240v, Sec. 150v. 30 amps, Conservatively rated, £25.00.

PARMEKO POTTED TYPE
ISOLATION TRANSFORMERS
PH. 230v. Screen. Six. 230v. 5 amps, conservatively rated. Size 10×8×8
ins. £25.00. Carr. £3.00.

G.E.C. HEAVY OUTY L.T. TRANSFORMER
Pri. 200-220-240v. Sec. 46v. 29 amps, conservatively rated, £15,00, Carr
£2.00.

QARDNERS MAINS ISOLATION TRANSFORMERS
Pri, 10v, 0-200-220-240v, Screen, Sec. 242v, 750 watts. Conservatively rated. Enclosed in metal case, Size 8 x 7 x 7 ins. £15.00. Carr. £1.50.

PARTRIDGE MAINS ISOLATION TRANSFORMERS
5-200-220-240-250-260v. Screen. Sec. 240v. 13 amps
tively rated. Open frame type. Size 12x9x9 ins. £35.00. Carr £3.00.

STEP DOWN 240/110v AUTO TRANSFORMERS aux V wats built into steel case with two American 2 pin grounded socker outlets, carrying hendle, 6 ft. mains lead, £2.50. Carriage £2.00. Without case and littings £22.50. Cerr. £1.50. Other types available 80-1500 wats. Fully shrouded with American socket outlets. Send s.a.e. for list. Also available American 2-2 plug and sockets, adaptors, et

LT. SMOOTHING CHOKES

C core types 140 M/H 5A £3.00, P.P. 75p. 10 M/H 25A £8.75, carr. £1.00. 15 M/H 3.8A £1.75, P.P. 35p. Potted types 4.6 M/H 11A £3.00, P.P. 50p. 100 M/H 2A £2.50, P.P. 50p. 130 M/H 115A £1.00, P.P. 25p. Open type 150 M/H 3A £3.00, P.P. 50p. 50 M/H 2A £1.50, P.P. 35p. 20 M/H 1A £1.00, P.P. 25p. 48 M/H 10A £2.50, P.P. 40p. Swinging types. Ccore, 7.5 M/H 6A-75 M/H 0.5A £3.75, P.P. 50p. 10 M/H 4A-100 M/H 0.5A 0.5A open type £2.50, P.P. 25p. 50 M/H 5A-100 M/H 0.5A C core £2.25, P.P. 35p.

PLEASE ADD 8% VAT TO ALL ORDERS INC. CARR.

LEMARK L.T. TRANSFORMERS 240v. 16-0-16v. 2.5a. 24v. 630 m/s a. 24v. 65 m/s and 115v. 2a, auto tap of permay. Open frame table top connections. £4.00, P.P. 75p. Pft. 240v. Sec. 200-020/s. 5-0-5 2a. £2.00, P.P. 40p. All above transformers have a screen winding. Pft. 220-240v. Sec. 56v. CT. 10a. Shrouded terminal block connections. £10.00, P.P. £1.00.

PARMEKO L.T. TRANSFORMERS
Open types. Pri. 110-220-240v. Sec. 30v 5.5 amps and 12v. 2.2 amps. Table top connections. 44.95, P.P. 75p. Pri. 240v. Sec. 26v. 10 amps and 12v. 0.1 amps. Table top connections. 65.50, P.P. 75p. Prict 49v. Sec. 26v. 10 amps and 12v. 0.1 amps. Table top connections. 65.50, P.P. 75p. Prict 49v. Pri. 115-230v. Sec. 24-30-32v. 2 amps. 22-75, P.P. 35p. Pri. 220-240v. Sec. 50v. 0.4 amps. 61.50, P.P. 35p. Pri. 115-220-230v. Sec. 6.6v. 6A. twice, and 5v. 6A. 11.6v. 6A. 15. 6v. 6A. 6v. 6A. 6v. 6A. 5v. 6A. 13.6v. 6A. 5v. 6A. 6v. 6A. 11.6v. 6A. 11.6v

Table top connections. Primaries 200-220-240v. No. 1 size 2.65-0-2.65v. 42 amps. £8.50, P.P. 70p. No. 2 2.25v. 10 amps and 2.5v. amps twice. £3.50, P.P. 60p. No. 3 24v. 3 amps. £3.00, P.P. 60p. No. 3 24v. 3 amps. £3.00, P.P. 60p. No. 3 24v. 3 amps. £3.00, P.P. 40p. No. 5 24v. 3 amps. £3.00, P.P. 40p. No. 5 24v. 3 amps. £3.00, P.P. 40p. No. 6 75v. tapped at 58v. 0.6 amp and 6v. 1 amp. £3.00, P. 35p. No. 7 4.2v. 1 amp. 75p, P.P. 25p.

GRESHAM. Type 1 16.3v. 1a. twice 10v. 1a. twice 22-5-25-28v. 5a. 26v. 2.5a. 23v. 1a., 6.3v. 2a. 145-0-145v. 200 m/a °C core 4.95, carr. 75p. Type 2 38v. 4a. 20v. 4a. 40v. 7a. 29v. 2a. 30v. 2.6a. 26v. 3.8a. 51v. 200 m/a. All separate windings. °C core 68-50, carr. £1.00. Type 3 25v. 2a. twice, 15v. 4a. twice, 25v. 5a. 31v. 7a., all separate windings, open frame table top connection,

HOWELLS "C"
CORE TRANSFORMERS
. 200-220-240v. screen. Sec. 70-0-70v;
amp. table top connections, size 7x7x7
hes, £15.00, carr. £2.00. Pri. 220-240v.
c. 18-0-18v. 12.5 amps. conservative
ed, Table top connections, £10.00, carr.

CLAUDE LYONS REGULAC V/TRANSFORMERS 400H2 Input 120v. 400H2. Output 0.135c. 6 at Enclosed base mounting type with co knob. £3.50, cerr. 75p.

PARMEKO OIL FILLED POTTED

PARMEKO OIL FILLEO POTTED M.T. TRANSFORMERS No. 1, Pn. 115-220-230v. Sec. 400-0.400v. 400 M/A. 65.75, Carr. 61.00, No. 2, Pri. 115-220-230v. Sec. 350-0.350v. 200 M/A. 6,3v. 6A, 5v. 3A, 64.50. Carr. 75p. No. 3, Pri. 115-220-230v. Sec. 330-0.330v. 200 M/A. 6,3v. 6A, 5v. 3A, 64.00. Carr. 75p. No. 4, Pri. 110-220-240v. Sec. tapped 408-200-0.200-409v. High taps 165 M/A. Low taps 500 M/A. 6.5 50. Carr. £1,00, No. 5, Pri. 115-220-240v. Sec. 1875v. 60 M/A. and 500v. 31 M/A. £4.95; Carr. £1.00.

M.T. TRANSFORMERS BY
FAMOUS MAKERS
No. 1, Pri. 110-210-230-250V, Sec. 230V.
200 M/A and 6.3v, 7A, potted type £3.50, P7 75p.
No. 2, Pri. 110V-220-240V, Sec. 250V, 80
M/A. 15v. 1.2A, 6.3V. 4.5A, Open type.
£2.25, PP, 50p.
No. 3, Pri. 220-240V, Sec. 250-0-250V, 78
N/A. 6.3v. 3A, £2.60, P.P. 50p.
No. 4, Pri. 200-220-240V, Sec. 260-0-260V, Sec. 400-375-350-0-350-375-400V, 150 M/A.
6.4v. 1A, 6.4v. 0.5A, potted type £5.00, P.P. £1.00,
No. 5, Pri. 110-220-240V, Sec. 70V, 1A, and 30V, 1A, potted type £3.75, P.P. 75p.
No. 6, Pr. 220-240V, Sec. 1875V, 60 M/A.
and 500 31 M/A, potted type £4.95, P.F.

no. 6, Ph. 220-240v. Sec. 1975v. 50 M/A. and 500 31 M/A. potted type, £4,95, P.P. £1.00. No. 7, Prl. 220-240v. Sec. 630-0-630v. 105 M/A. 5v. 4A. 5v. 2A. £4.50, P.P. 75p. No. 8, Prl. 220-240v. Sec. 140v. 195 M/A. 6.3v. CT 1.25A. 50v. portled type 1A. £3.50, P.P. 50p. No. 9, Prl. 220-240v. Sec. 385v. 175 M/A. and 218v. 175 M/A. potted type £3.50, P.P. 50p.

50D. No. 10. Pri. 220-240v. Sec. 480-0-480v. 150 M/A. 6.3v. 2.8A. 6.3v. 1.2A. twice open type £4.50, P.P. 75p.

E.H.T. TRANSFORMERS
Pri. 240v. Sec. 2300 M/A. 6.3v. 1.5A. Table
top connections, Size 5×3¼ ×3¼ ins. £3.00.
Carr. 50p.

H.T. SMOOTHING CHOKES

10H 350 M/A £3.50, carr. £1.00, 20H 180
M/A £2.50, carr. 75p. 5H 180 M/A £1.50,
P.P. 50p. Potted types 15H 80 M/A £2.50,
carr. 75p. 10H 250 M/A £2.00, carr. 75p.
20H 40 M/A 75p, P £ 25p. Parmeke Potted
type 10H 180 M/A £2.00, carr. 50p.
Swinging type 5H 0.04A-4H 0.25A, £H 250
M/A £1.00, P.P. 25p. 10H 75 M/A £1.00,
P.P. 25p. 40H 40 M/A 4KV, WKG, £1.00,
P.P. 35p. 50H 25 M/A £1.00, P.P. 25p. 5H
450 M/A £2.00, P.P. 75p. 10OH 20 M/A,
£2.00, P.P. 35p.

MOTOR START CAPACITORS
Block type, 18MFD 300v. AC, £1.00, 4MFD
300v. AC wkg, £5.92, 25MFD 300v. AC, Wkg,
50p. 1.5MFD 400v. RMS. 50p. 0.25MFD
700v. RMS, 80p. P.P. all types 28p. Tubular
types, 4MFD 250v. RMS. 2.5MFD 360v.
RMS. 2.2MFD 250v. RMS. All types 60p.
P.P. 20p. 75MFD 250v. AC, Wkg, 75p, P.P.
20p. 6MFD 440v. £1.00, P.P. 20p.

MIGH CAPACITY ELECTROLYTICS
Sprague / Mailory 5800MFD 20v. DC. Wkg. 2800MFD 40v. DC. Wkg. 20,000MFD 50v.
CC. Wkg. 61.00 each. P.P. 40p. Plessey 45,000MFD 12v. DC. Wkg. 3,000MFD 50v.
CC. Wkg. 2,500MFD 50v. DC. Wkg. 5,000MFD 50v. DC. Wkg. 5,000MFD 50v. DC. Wkg. 5,000MFD 35/40v. DC. Wkg. 50p. each. P.P. 15p. TCC block type. 250MFD 250v, DC. Wkg. 75p. P.P. 30p.

OIL FILLED BLOCK CAPACITORS

OIL FILLEO SLOCK CAPACITORS
TC/Tubuleer, 8MFD 800v. DC, Wkg. 75p.
8MFD 800v. DC, Wkg. 85p. 8MFD 350v. DC,
Wkg. 85p. 8MFD 200v. DC, Wkg. 85p. 8FD
300v. DC, Wkg. 85p. 8MFD 350v. DC,
Wkg. 85p. 8MFD 250v. DC, Wkg. 25p.
4MFD 250v. DC, Wkg. 25p.
MFD 250v. DC, Wkg. 25p.
MFD 250v. DC, Wkg. 85p. 1MFD 200v.
DC, Wkg. 80p. 1MFD 600v. DC, Wkg. 25p.
0 5MFD 250v. DC, Wkg. 50p. 0, 1MFD 3000v. DC, Wkg. 50p. 20, All
wkg. voltages are at 60°C.

Type LS6-L11-02, 2 make, 2 break contacts, 20 amps, £1.25, P.P. 20p. Type LS6-L11-01, 3 make, 1 break contacts £1.25, P.P. 20p. 110v, AC types also available.

RELAY CONTROL CO. American Miniature relays 6v DC. 1 CO contact. Size 114×1×16 ins. 35p. post 5p

TYPE EVER SWITCHES
Type 601 AAO 72-42 4 CO contacts, overall size 14×2×½ ins. White lever gold flash contacts, 60p. Three for £1.50, post paid.

PLESSEY MINIATURE MICRO

SWITCHES
Type LIC 7134. One CO one break, Gold flash contacts
Size %x%x% in. Three for 50p,

GENTS ALARM BELLS 6 volt DC 6 inch dia, Gong, O 4½×6×6 inches, £3.50, P.P. 50p

BENSON SOLENOIDS


SANGAMO SYNCHRONOUS A.C. 240v, MOTOR TYPE 7 4 rev. per hour. Size 1¾ plus ½ spind inch dia. £1,25, P.P. 25p.

For all who want to know about electronic circuits

Here's a book of very special appeal to all concerned with designing, using or understanding electronic circuits. It comprises information previously included in the first ten sets of Wireless World's highly successful Circards — regularly published cards giving selected and tested circuits, descriptions of circuit operation, component values and ranges, circuit limitations, modifications, performance data and graphs. Each of the ten sets — including additional circuits — in this magazine size hard cover book has been updated where necessary, and is preceded by an explanatory introduction. Circuit designs (1) is the first collection of its kind.

Circuits covered are:

Basic active filters
Switching circuits
Waveform generators
AC measurements
Audio circuits
Constant-current circuits
Power amplifiers
Astable circuits
Optoelectronics
Micropower circuits



A new book from Wireless World

ORDER FORM

To: General Sales Department, IPC Business Press Limited, Room II, Dorset House, Stamford Street, London SEI 9LU.

Please send me copy/copies of Circuit Designs — Number I at £10.40 each inclusive. I enclose remittance value £. (cheques payable to IPC Business Press Ltd.)

NA	ME	(p	lea	se	pri	int)) .
			_				

Company registered in England and a subsidiary of Reed International Limited Registered No 677128 Regd. office Dorset House, Stamford Street, London SE1 9LU.

13 F - 1/

SEMICONDUCTOR

	_		
		COMPONENTS	
CAL	RBO	RESISTOR PAKS	
		aks contain a range of Car	rbon
		s, assorted into the follow	
	ups:-		-
RI	50	Mixed 100 ohms -	
		820 ohms 1/8th W.	0.60
R2	50	Mixed 1K ohms —	0.00
ICL.	00	8.2Kohms 1/8th W.	0.60
R3.	50	Mixed 10K ohms —	0.00
540.	00	- 82Kohms 1/8th W.	0.60
R4.	50	Mixed 100K ohms -	
.,		820Kohms 1/8th W.	0.60
R5.	30	Mixed 100 ohms -	
	_	-820 ohms 1/4 W.	0.60
R6.	30	Mixed 1K ohms -	
		8.2Kohms 1/2 W.	0.60
R7.	30	Mixed 10K ohms -	
		82Kohms ½ W.	0.60
R8.	30	Mixed 100K ohms —	
		820Kohms 1/2 W.	0.60
	The	se are unbeatable prices.	
LO	N C	OST CAPACITORS	
		50V Elect 0.09 each	
01	hr.	400 V 0.03 each	
		CO CHOKES & COILS	
RF	Cho	kes CH1 2.5mH 0.27	

01	pxl	F 4	00 V	- 0	.03 eac	ch
RE	PAN	CO	CHO	KES 8	COIL	S
RF	Cho	kes	CHI	2.5m	H 0.27	7
			CH3	7,5m	H 0.25)
			CH5	1.5m	H 0.26	1

CH2 5.0mH 0.28 COILS DRXI Crystal set 0.29
DRR2 Dual range 0.42 CARBON POTENTIOMETERS

Log and Lin 4.7K, 10K, 22K, 47K, 100K, 220K, 470K, 1M, 2M.

VC				Switch		0.14
VC3	Ta	anden	Les	Switc	h	0.43
VC				Switch nti-Log		0.14
HOI	0170	ATA	LCA	PRON	DDEC	FTC

100, 220, 470, 1K, 2.2K, 4.7K, 10K, 221 47K, 100K, 220K, 470K, 1M, 2M, 4.7M,

0.1 Watt 0.06 each

REPANCO TRANSFORMERS 240V. Primary. Secondary voltages available from selected tappings 4V, 7V 8V, 10V, 40V, 50V and 25V-0-25V.

Type	Amps	Price P&P
MT50/1/2	1/2	£1.79 0.45p
MT50/1		£2.24 0.48p
MT50/2	2 .	£3.06 0.60p
COLL FOR	MERS & COL	REC

NORMAN 4" Cores & Formers Cores & Formers

SWITCHES
DP/DT Toggle 0.28p SP/ST Toggle 0.22p FUSES

1¼" and 20mm, 100mA, 200mA, 250mA, 500mA, 1A, 1.5A, 2A QUICK BLOW *0.5p each Anti-surge 20mm only*0.8p each

Anti-surge 20mm only			
VEROBOARDS.		_	
VB 1			

containing sizes all 0.1					
VB 2 containing	approx.	5Ò	sq.	ins.	various

DECON-DALO 33PC Marker *
Etch resistant printed circuit marker
pen. Full instructions supplied with
*0.92p

each pen *0.92p
BATTERY HOLDERS *
Takes 6 H.P. 7s complete with terminal clip and lead *0.31p each

cup.	arre	reau	Cacii
CAE	LE		
			Metre
CP	1	Single lapped screen	*0.08
CP	2	Twin Common Screen	*0.11
CP	3	Stereo Screened	*0.12
CP	4	Four Core Common Screen	en
			*0.21
CP	5	Four Core individually	
		screened	*0,28
CP	6	Microphone Fully Braided	d .
		Cable	*0.11
CP	7	Three Core Mains Cable	*0.11
CP	8	Twin Oval Mains Cable	*0.08
	-		0100

SEE OUR COMPLETE RANGE

*0.14

CP 9 Speaker Cable CP 10 Low Loss Co-Axial

IN PRACTICAL ELECTRONICS, PRACTICAL WIRELESS, RADIO CONSTRUCTOR, EVERYDAY ELECTRONICS, WIRELESS WORLD

OR SEND 5p FOR THE FULL LIST OF ALL BI-PAK PRODUCTS

INSTRUMENT CASES



(In 2 sections, Black Vinyl covered top							
and sides and bezel)							
No.	Len	gth		Height	Price		
BVI	8"	X	51/4"	x 2"	*£1.25		
BV2	11"	X	. 6"	x 3"	°£1.62		
BV3	6"	X	4¾"	x 11/2"	0.92		
BV4	9"	-30	51/4"	x- 21/3"	*£1.39		
-		_			-		

	20.	-				
	AL	UMI	NIUN	/I B	OXE	S
	No. Len	gth	Width	Н	leight	Price
	BA1 51/4"	х	21/4"	х	11/2"	*0.45
	BA2 4"	x	4"	ж	114"	*0.45
	BA3 4"	x	21/466	х	11/2"	*0.45
	BA4 5¼"	x	4"	х	11/2"	*0.54
	BA5 4"	x	21/2"	Х	2"	*0.45
	BA6 3"	x	2"	х	1"	*0.39
	BA7 7"	x	5"	х	21/2"	*0.79
-	BA8 8"	X	6"	х	3"	*£1.02
	BA9 6"	'x	4"	X,	2"	*0.65
	(Lacn con	mplete	with	1/2"	deep	lids &
	screws)	-				

PLEASE ADD 20p POSTAGE AND PACKING FOR EACH BOX COMPONENT PAKS

Pak	Description Pri
No.	Qty.
Cl	200 Resistors mixed values
	approx. count by weight
C2	150 Capacitors mixed values
	approx. count by weight
C3	50 Precision Resistors mixed
	values
C4	75 1/8th width Resistors mixed
-	preferred values
C5	5 Pieces assorted Ferrite Rods
C6	2 Tuning Gangs. MW/LW
	VHF
C7	Pak Wire 50 metres assorted
	colours
C8	10 Reed Switches
C9	3 Micro Switches
C10	
CH	5 Jack Sockets 3 v 35m 2 v

C9	3 Micro Switches
C10	15 Assorted Pots & Pre-Sets
CII	5 Jack Sockets 3 x 3,5m, 2 x
	standard Switch Type
C12	30 Paper Condensers preferred
	types mixed values
C13	20 Electrolytics Trans, types
C14	1 Pack assorted Hardware-
	Nuts/Bolts, Grommets, etc.
C15	5 Mains Slide Switches, 2 Amp
	20 Assorted Tag Strips & Pan-

010	20	els	ing Du	ips a ran	400
		Assorted			.60
C18	_ 4	Rotary	Wave	Change	
		Switches			.60
	2	Relays 6-			,60
				Laminate.	
		approx. 2	ou sq. in	IS.	*.60

Please add 20p post and packing on all component packs, plus a further 10p on pack nos. C1, C2, C19 & C20.

AVDEL BOND

SOLVE THOSE STICKY



CYANOACRYLATE C2 ADHESIVE The wonder bond which wo seconds — bond plastic, rubber train

OUR PRICE ONLY 60p for 2gm phial

BIR HI-FI ACCESSORIES

1	710	0 3 0 - 1		001		2111	- 0
REJ	F					P	RICE
12	Cont		d to one	stable	alann	ina l	. : -

845	A&	1 2410
В	Stylus and turntable cleaning	kit
	i i	*31
J	Tape head cleaning klt	*68
P	Hi-Fi cleaner	*30
9	Wire stripper/Cutter	*94
31	Cassette head cleaner	*58
32	Tape editing kit	* £1.6
32/	A Stylus balance	*£1.2
36/	A Record stylus cleaning kit	*32
42	De Luxe Groov-Kleem	*£1.8
43	Record care kit	*£2.6
45	Auto changer groove cleaner	*98
46	Spirit level	+68
56	Hi-Fi stereo hints & tips	*38
60	Chrome finish as above	*£1.7

BI-PAK 1975

NEW EDITION

JUST OUT! Send S.A.E. And 10p

ANTEX EQUIPMENT

SOLDERING IRONS	
x25. 25 watt	*£2,45
Model G. 18 watt	°£2.70
CCN 240. 15 watt	*£2.90 .
SK2. Soldering Kit	*£3,90
BITS AND ELEMENTS *	
Bit No.	
102 for model CN240	3/32" *42p
104 for model CN240	3/16" *42p
1100 for model CCN240	3/32" *42p
1101 for model CCN240	3/8" *42p
1102 for model CCN240	14" *42p
1020 for model G240	3/32" *42p
1021 for model G240	1/8" *42p
1022 for model X25	3/16" *42p
50 for model X25	3/32" *44p
51 for model V25	1 /8" *44=

E	LEME	NTS+		
	51 fo	r model r model	X25	3
-		r model		3
10	022 for	r model	X25	3

£1.10* £1.35* £1,55* Model ECN 240 Model EG 240 Model ECCN 240

Model FX 25	£1.20*
SOLDERING IRON STAND	
ST3 Suitable for all models	*61.10

PLUGS	PRICE
PSI D.I.N. 2 Pin (Speaker)	0.10
PS 2 D.I.N. 3 Pin	0.11
PS 3 D.I.N. 4 Pin	0.14
PS 4 D.LN. 5 Pin 180°	0.15
PS 5 D.1.N. 5 Pin 240°	0.15
PS 6 D.1.N. 6 Pin	0.16
PS 7 D.I.N. 7 Pin	0.17
PS 8 Jack 2.5mm Screened	0.17
PS 9 Jack 3,5mm Plastic	0.11
PS 10 Jack 3.5mm Screened	0.17
PS 11 Jack ¼" Plastic	0.14
PS 12 Jack ¼" Screened	0.20
PS 13 Jack Stereo Screened	0.33
PS 14 Phono	0.09
PS 15 Car Aerial	0.14
PS 16 Co-Axial	0.14

0.35

0.09

INLINE SOCKETS

Antex heat shunt

.60

.60

.60

.60

PS 21 D.I.N. 2 Pin (Speaker)
PS 22 D.I.N. 3 Pin
PS 23 D.I.N. 5 Pin 180°
PS 24 D.I.N. 5 Pin 240°
PS 25 Jack 2.5mm Plastic
PS 26 Jack 3.5mm Plastic
PS 27 Jack ¼" Plastic
PS 28 Jack ¼" Screened
PS 29 Jack Stereo Plastic
PS 30 Jack Stereo Screened
PS 31 Phono Screened
PS 32 Car Aerial
PS 33 Co. Avial

SOCKETS PS 35 D.I.N. 2 Pin (Speaker)

PS	36	D.I.N. 3 Pin
PS	37	D.I.N. 5 Pin 180°
PS	38	D.I.N. 5 Pin 240°
PS	39	Jack 2.5mm Switched
PS	40	Jack 3.5mm Switched
PS	41	Jack ¼" Switched
		Jack Stereo Switched
PS.	43	Phono Single
PS	44	Phono Double
PS	46	Co-Axial Surface
PS	47	Co-Axial Flush

P.C.B. KITS & PENS

ROFESSIONAL D.I.Y. PRINTED CIRCUIT KIT

Containing 6 sheets of 6" x 4" single sided laminate, a generous supply of etchant powder, etching dish, etchant measure, tweezers, etch resistant marking pen, high quality pump drill with spares, cutting knife with spare blades, 6" metal ruler, plus full easy to follow increasing.

follow instructions.

*£7.80 per kit
Spare container of etchant for above,
complete with instructions *60p

P.C.B. MARKING PENS

2 x quality market pens, specifically designed for drawing fine etchant resistant circuits on copper laminate. Complete with full instructions *£1.53 per pair

LOW-NOISE CASSETTES *33p *44p *56p

SLIDER PAK

_					
	Containing a range of slider pots.				
	SP1 6 mixed values sliders				
	SP2 6 47OR Lin. sliders	0.60			
	SP3 6 10K Lin. sliders	0,60			
	SP4 6 22K lin. sliders				
	SP5 6 47K log. sliders				
	SP6 6 47K lin. sliders	0.60			

AUDIO LEADS

S221 5 pin DIN plug to 4 phono plugs length 1.5m £1.08

connected to pins 3 & 5 length 23cm .68p S318 5 pin DIN socket to 2 phono plugs connected to pin 3 & 5 length 23cm .68p

S404 Coiled stereo headphones exten sion cord extends to 7m £1.40

S217 3 pin DIN plug to 3 pln DIN plug length 1.5m .80p S219 5 pin DIN plug to 5 pin DIN plug length 1.5m .80p

length 1.5m .80p S474 3.5mm Jack to 3.5mm Jack length 1.5m .68p S600 5 pin DIN plug to 3.5mm Jack connected to pins 3 & 5 length 1.5m .80p S700 5 pin DIN plug to 3.5 jack connected to pins 1 & 4 length 1.5m .80p

CROSSOVER NETWORK

K4007 1/P Impedance 8 ohms. (2-way) Insertion Loss 3dB. Crossover Frequency 3 KHz. PRICE £1.12

3-WAY-STEREO H/PHONE JUNCT BOX H 1012 Enables change-over from loudspeaker to headphone listening. Also has a centre position for both outputs. PRICE £1.73

HANDBOOKS

TRANSISTOR DATA BOOK. DTE 2
227 Pages packed with information on
European Transistors. Full specification
including outlines Price #£2.56 each
TRANSISTOR EQUIVALENT BOOK
BPE 75 256 Pages of cross references
and equivalents for European,
American and Japanese Transistors.
This is the most comprehensive
equivalents book on the market today
and has an Introduction in 13 languages and has an introduction in 13 language

and has an introduction in 13 languages

Price # £2.86 each

DIODE EQUIVALENT BOOK DE 74

144 Pages of cross references and
equivalents for European, American
and Japanese Diodes, Zeners,
Thyristors, Triacs, Dlacs and L.E.D.'s

Price # £1.98 each

MILITARD DATA BOOK 1974/75 MADR

Thyristors, Triacs, Dlacs and L.E.D. s
Price # £1.98 each
MULLARD DATA BOOK 1974/75 MDB
74 The latest edition of this popular
handbook contains information on
Semiconductors, Integrated Circuits,
Television Picture Tubes, Valves,
Capacitors and Resistors. Included in
the 161 informative pages are 21 pages
on Semiconductor Comparables
Price # £0.40 each
TTL DATA BOOK DIC 75 Now
complete Data book of 74 series TTL
(7400-74132). Covering 13 maIn
manufacturers in the U.S.A. and
Europe, this book gives full data as well
as equivalents
Price # £3.74

as equivalents as well as equivalents. THE WORLD'S BROADCASTING STATIONS WBS 75 An up-to-the-minute guide for those interested in DX-ing. Contains all the world's broadcasters on SW, MW and LW, as well as European FM/TV stations. A full range of the second state of A full range of technical books available

INDICATORS

3015F Minitron 7 Segment Indicator

MAN 3M L.E.D. 7 SEGMENT DISPLAY £1.76*

ZENER DIODES FULL RANGE 1 STOCK VOLTAGE RANGE 2-33v 400 mw 1.5 w 8p 17p 30p

C280 CAPACITOR PAK

Containing 75 of the C280 range of capacitors assorted in values ranging from .01µF to 2.2µF. Complete with identification chart. PANTASTIC VALUE ONLY £1.20

CERAMIC PAR

Containing a range of ceramic capacitors in mix unrepeatable value.

MC1 24 ceramic capacitors: 33pF, 39pF, 47pF, 56pF 82pF

MC2 24 ceramic capacito 120pF, 150pF, 180pF, 22 270pF, 330pF, and 390pF MC3 24 ceramic capacite 560pF, 683pF, 830pF 1500pF, 2200pF, and 3300 MC4 21 ceramic capacitor 6800pF, 01μF, .015μF, .02 and .047μF

MAMMOTH I.C.

APPROX. 200 PIECI

Assorted fall-out integrate including: Logic, 74 series, Lir and D.T.L. Many coded d OUR SPECIAL P

WORLD SCOO

JUMBO SEMICONDUCTO

Transistors — Germ. an Rectifiers — Diodes — Thyristors — I.C.'s and Z NEW AND CODED.

APPROX. 100 PIECI Offering the amateur a fantas PAK and an enormous

identification and data she

UNTESTED LIN F

Manufacturers "Fall Out, include Functional and part | Units. These are classed as 'o from the maker's ve specifications, but are ideal for about I.C.'s and experimenta

п	PAK NO.		CONTENTS		
n	ULIC709	==	10	х	7
	ULIC710	=	7	х	3
	ULIC741	-	7	х	7
	ULIC747	=	5	Х	7
١,	ULIC748	-	7	X.	7

ALL PRIC EXCLUDE V

Postage & pad add 20p : over add extra for ai Minimum order

SIL G.P. DIODE

300 mW 40 PIV(min) SUE FULLY TESTED Ideal for Organ build 30 for 50p, 100 for £1.50, 5 1,000 for £9

G.P. SWITCHING TI

TO18 SIM. TO 2N706/ BSY27/28/95A. All usable de open and shorts. ALSO AVAII PNP similar to 2N2906, BCY 70 20 for 50p, 50 for £1, 100 for £1, £8, 1,000 for £14. When ordering please state N

GP 100

30W GERMANIUM TO3 CASE. Vcbo 80V, Vceo 50V, Hfe 30-170 replaces the ma Germanium power Transistor OC, AD NKT range.

1-24 25-99 44p 41p

GP 300

115 WATT SILICON TO3 MI CASE

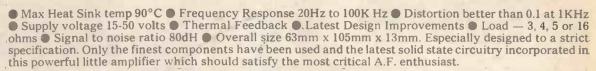
Vcbo 100V, Vceo 60V, IC 1 20-100 suitable replacement for BDYII or BDY20.

48p

PO BOX 6 WARE HERTS

AL 60 | ONLY £3.95

50w. PEAK (25w. R.M.S.)






STABILISED POWER MODULE SPM80

SPM80 is especially designed to power 2 of the AL60 Amplifiers, up to 15 watt (r.m.s.) per channel simultaneously. This module embodies the latest components and circuit techniques incorporating complete short circuit protection. With the addition of the Mains Transformer BMT80, the unit will provide outputs of up to 1.5 amps at 35 volts. Size: 63mm x 105mm

These units enable you to build Audio Systems of the highest quality at a hitherto unobtainable price. Also ideal for many other applications including: - Disco Systems. Public Address Intercom Units, etc. Handbook available 10p.

TRANSFORMER BMT80 £2.60



STEREO PRE-AMPLIFIER TYPE PA100

Built to a specification and NOT a price, and yet still the greatest value on the market, the PA100 stereo pre-amplifier has been conceived from the latest circuit techniques. Designed for use with the AL50 power amplifier system, this quality made unit incorporates no less than eight silicon planar transistors, two of these are specially selected low noise NPN devices for use in the input stages.

Three switched stereo inputs, and rumble and scratch filters are features of the PA100 which also has a STEREO/MONO switch, volume, balance and continuously variable bass and treble controls.

£13.20

MK 60 AUDIO KIT

 $Comprising: 2 \times AL60, 1 \times SPM80, 1 \times BTM80, 1 \times PA100, 1 \ front panel, 1 \ kit of parts to include on-off switch, neon indicator, stereo headphone sockets plus instruction booklets.$

COMPLETE PRICE: £27.55 plus 45p postage.

TEAK 60 AUDIO KIT

Comprising: Teak veneered cabinet size 16¾" x 11½" x 3¾", other parts include aluminium chassis, heatsink and front panel bracket, plus back panel and appropriate sockets, etc.

KIT PRICE: £9.20 plus 45p postage.

PLEASE ADD V.A.T. AT 25% TO ALL ITEMS EXCEPT * 'ADD 8% 井 NO V.A.T. GIRO NUMBER



STEREO 30 COMPLETE AUDIO CHASSIS

7 + 7 WATTS R.M.S.

The Stereo 30 comprises a complete stereo pre-amplifier, power amplifiers and power supply. This with only the addition of a transformer or overwind, will produce a high quality audio unit suitable for use with a wide range of inputs, i.e. high quality ceramic pickup, stereo tuner, stereo tape deck, etc.

Simple to install, capable of producing really first-class results, this unit is supplied with full instructions, black front panel, knobs, mains switch, fuse & fuse holder and universal mounting bracket, enabling it to be installed in a record plinth, cabinets of your own construction or the cabinet available.


Ideal for the beginner or advanced constructor who requires Hi-Fi performance with a minimum of installation difficulty. Can be installed in 30 mins.

Plus 45p PRICE £15.75 postage & packing

TRANSFORMER £2.45 postage & packing

TEAK CASE £3.65 postage & packing,

AL10 £2.30, AL20 £2.65, AL30 £2.95



AL 10/AL 20/AL 30

The AL10, AL20 and AL30 units are similar in their appearance and in their general specification. However, careful, selection of the plastic power devices has resulted in a range of output powers from 3 to 10 watts R.M.S.

The versatility of their design makes them ideal for use in record players, tape recorders, stereo amplifiers and cassette and cartridge tape players in the car and at home.

SPEAKERS

E.M.I. LEK 350 Loudspeakers Enclosure kit in teak veneer, including speakers. Rec. retail price 64:50 per pair. OUR SPECIAL PRICE ONLY 627.75 per pair P&P 63 WHILE STOCKS LAST!

4-16 ohms Impedance HEADPHONES 20 to 20,000 Hz stereo/mono switch and Volume Control £4.55

£3.06

FRONT PANEL

FOR PA100.
Attractive matt sliver.
Finish with black trim
and lettering. Adds
that professional
touch. £1.10 only.

M.P.A.30

Enjoy the quality of a magnetic cartridge with your existing ceramic equipment using the new Bi-Pak M.P.A.30 which is a high quality pre-amplifier exist for the use of ceramic cartridges only.

Used in the construction are 4 low noise, high gain, silicon transistors and it is provided with a standard DIN input socket for ease of

Supplied with full, easy to follow instructions

PRICE £2.65

STORAGE-CARRY CASES

RECORD CASES
7 in E.P. 18 3/8th in. x 7 in x 8 in (50 records)
*£2.48 12 in L.P. 13%in x 7 3/8th in x 12% ln (50 records) *£3.30

CASSETTE CASES
Holds 15, 10in x 3%in x 5in, Lock and handle

*£1,50

8-TRACK CARTRIDGE CASES Holds 14. 13in x 5in x 6in. Lock and handle *£2.20

Holds 24. 13 3/8th in x 8 in x 5 3/8th In Lock and *£3.26

CARTRIDGES

ACOS GP91-1SC200mV at 1.2cms/sec GP93-1 280mV at 1cm/sec GP96-1 100mV at 1cm/sec TTC J=2005 Cm⁻¹ £1.11 £1.43 £2.31 £0.97 1 100mV at 1cm/sec
J—2005 Crystal/Hi Output
J—2010 Crystal/Hi Output
Compatible
J—2105 Stereo/Hi Output
J—2105 Ceramic/Med Output
J—2203 Magnetic 5mV/5cm/sec
including stylus
AT—55 Audio-technic a magnetic
cartridge 4mV/5cm/sec £1.11 £1.52 £1.81 £2.88

DYNAMIC MICROPHONE

TYPE B1223 200 ohms impedance. Complete with stand, on/off switch and 2.5mm and 3.5mm plugs. Suitable for cassette tape recorders.

PRICE £1.67

JUST OUT!

STEREO FM TUNER

WRITE NOW FOR FULL DETAILS

The SECOND-L mputer Specia

COMPUTER SALES Peripherals and Systems for Data Processing AND SERVICES Systems, Equipment and Components

Mini~Computer Excharige

Our Mini Computer Exchange has systems for immediate delivery at greatly reduced prices. A few examples of our stock include:

PDP8L 8K Processor PC81 Reader Punch & Control PDP8E 8K Processor + ASR33 PDP 8E 32K Processor + ASR33 PDP8M 8K Processor + LA30 PDP11/15 4K Processor PDP11/15 16K Processor DEC 6ft, Cabinets DEC Modules - send for list

Ring now for prices. Other models becoming available all the time - let us know your requirements.



PAPER TAPE PUNCHES & READERS

TELETYPE BRPE 110
cps Synchronaus Punch
5/7/8 channal. Self-con5/6/7/8 channal. Com-

cps Synchronous Punch 5/7/8 channel, Self-contained, mains-operated unit consisting of punch unit, base, moter and tape supply spool. Price £145.00. Sound - reducing cabinet available at £25.00.

pact unit 7½" × 6½" × 5½" × 5. Power requirements: Tape transport solenoids 26V OC 2A, Punch solenoids 26V 4.5A. Punch return solenoids 26V 2A. Minimum pulse width 16 millisec. Price £69.50.

DATA DYNAMICS 1114 Rack-Mounted 110 pp Punch, as new, Mounted in sound-reducing rack cabinet and complete with control and newface electronics and power supply unit with short circuit and overload protection. Asynchronous operation up to 110 cps. Our special price 5560.

DIGITAL PRINTING MECHANISM TYPE EP101

Capacity 21 columns, 16 print positions((0.9 + -T s), Parallel data entry. Column specing 3.5mm. Line specing 5.1mm. Character Dimensions 1.8mm wide x 2.9mm high. Power requirments: 15V DC. Current 150mA non-printing up to 4.10mA maximum printing load. Very compact up the maximum printing load.



Add 8% VAT to all prices shown.

Carriage extra – details on request.

COMPUTER SALES & SERVICES (EQUIPMENT) LIMITED HAZELTINE 1000 Video Display 13 lines of 80 characters with a viewing surface of 8" x 44", while the 402.24 deplays 13 lines of 40 characters with a viewing surface of 8" x 44", while the 402.24 deplays 13 lines of 40 characters with a viewing surface of 8" x 44", while the 402.24 deplays 13 lines of 40 characters with a viewing surface of 8" x 44", while the 402.24 deplays 13 lines of 80 characters with a viewing surface of 8" x 44", while the 402.24 deplays 13 lines of 80 characters with a viewing surface of 8" x 44", while the 402.24 deplays 13 lines of 80 characters with a viewing surface of 8" x 44", while the 402.24 deplays 13 lines of 80 characters with a viewing surface of 8" x 44", while the 402.24 deplays 13 lines of 80 characters with a viewing surface of 8" x 44", while the 402.24 deplays 13 lines of 80 characters with a viewing surface of 8" x 44", while the 402.24 deplays 13 lines of 80 characters with a viewing surface of 8" x 45", 6", 64 deplays 13 lines of 80 characters with a viewing surface of 8" x 45", 6", 64 deplays 13 lines of 80 characters. Date 10 deplays 13 lines of 80 characters. Date 10 deplays 13 lines of 80 characters. Date 10 deplays 14 deplays 14 deplays 15 deplays 14 deplays 15 deplays

Keyboards

NEW REED-SWITCH KEYBDARDS BY CLARE-PENDAR WITH



READ ONLY MEMORY ASCII-CODED OUTPUT

Ideal for communications equipment. VDUs, prototype designs, etc. 68-key positions plus 11 instruction keys. Positive logic, input voltage

OUR INCREDIBLE PRICE

DUR INGREDIBLE PRICE

E29.50

ELECTRO-MECHANICAL NUMERIC
NUMERIC KEYBOARDS originally designed for 80-column card punch and verifiar machines. Numeric with 12 character keys and 8 instruction keys and 8 instruction keys. Alpha-numeric with 47 character keys and 8 instruction keys. Alpha-numeric e18 + E3.00

P&P. Alpha-numeric £18 + E3.00

P&P.

P&P. 4 SAMK MÖNEYWELL ALPHANUMERIC KEYBOARO — BRAND NEW Mounted on printed circuit board (non-coded). 53 character keys + 10 instruction keys and 2 space bers. Layout can be re-arranged as required. Ideal for prototypes and special applications. Mall-affect awlitches. Power requirement + 5V 420 m.A. Price 520.00 (P&P £1).


requirement + 5V 420 mA. Price £20.00 (PBP £1).

*REED-SVITCH 4-BÄRK ALPMA-NUMERIC KEYBOARD mounted on printed circuit board with ASCII coded output, 43 character keys + 2 shirt keys and 12 instructional keys. Ideal for data displays, computer programming, etc. (a) Ex-equipment, housed in metal case: £30.00 + £3.00 P&F; (b) Brand new, mounted on PC board only: £30.00 + £1.00 P&F.

TERMINALS

WW-134 FOR FURTHER DETAILS

Wireless World FULL COLOUR WALLCHART **ALLOCATIONS**



The wallchart shows the allocation of frequencies within the radio spectrum ranging from 3 kHz to 300 GHz and is scaled on eight logarithmic bands contriving 15 main categories of transmissions which are identified by colours. All the important spot frequencies and 'special interest' frequencies are marked. The information is taken from the ITU and has been condensed into easily read chart form. Measures 2'11" x 1'11"

ORDER FORM

To: IPC Electrical-Electronic Press Ltd., General Sales Dept., Room 11, 32 Stamford Street, London SE1 9LU

copies of the Wireless World Wallchart of Frequency Allocations at 80p each inclusive.

l enclose remittance value £ (cheque/p.o. payable to IPC Business Press Ltd.)

Name (please print) Address

Registered in England No. 677128 Regd. office: Dorset House, Stamford Street, London SE1 9LU

TTLS by TEXAS		OP. AMPS			10100 4	TRANS	ISTORS	'2N4060 13p	'OA90 7p
	C-MOS LOGIC	1458 Dual Op. Amp. Int. Com	p 8 pin DiL	70p.	AC126 11	P		'2N42B9 20p	
7400 13p 7483 80p		301A Ext. Comp.	8 pin DIL	36p	AC127 12		ZTX502 18p	2N4347130p	
7401 14p 7484 95p	I.Cs NEW	3130 COSMOS/Bi-Polar MosFet		100p	AC128 11		2N697 13p	2N4348160p	
7402 14p 7485 120p 7403 16p 7486 30p		*3900 Quad Op. Amp.	14 pin DIL	70p	AC141 18		2N698 30p	40360 40p	'OA200 8p
7403 16p 7489 270p	LOW PRICES	536T FET Op. Amp.	TO-99	275p	AC142 18		2N706 12p		'OA202 10p
7405 16p 7490 40p		'709 Ext. Comp.	8/14 pin DIL		AC176 11	p BF195 9p	2N708 18p	40361 38p	'IN914 . 4p
7406 38p 7491 75p	CD4000AE 19p	'741 Int. Comp.	8/14 pin DIL		AC187 13	BF196 14p	2N918 40p	40362 40p	'IN4148 4p
7407 36p 7492 45p	C04001AE 19p	'747 Dual 741 '748 Ext. Comp.	14 pin DIL	70p	AC188 12	BF197 15p	2N928 20p	40364 120p	
7408 14p 7493 40p	CD4002AE 19p	748 Ext. Comp. 776 Programmable Op. Amp	8 pin DIL TO-5	36p	AD149 43		2N930 18p	40409 55p	
7409 20p 7494 75p	CD4009AE 67p	Charles and the same of the sa	, 10.5	140p	AD161 36		2N1131 18p	40410 55p	RECTIFIER
7410 13p 7495 65p	CD4011AE 19p	LINEAR I.C.s			AD162 36		2N1132 18p	40411 225p	'BY100 25p
7412 23p 7496 78p	CD4012AE 19p CD4013AE 55p	*CA3028 Diff, Cascade Amp.	TO5	90p	AF114 18		2N1304 21p	40594 75p	'BY126 12p
7413 32p 74107 30p 7414 60p 74121 30p	CD4013AE 55p CD4016AE 50p	*CA3046 5 Transistor Array	14 pin DIL	50p	AF115 18		2N1305 21p	40595 85p	'BY127 12p
7416 33p 74122 46p	CD4017AE 120p	'CA3048 Quad. Low Noise A		200p	AF116 18	P	2N1306 28p		'BYZ10 45p
7420 14p 74123 68p	CD4018AE 175p	CA3089E FM IF System		200p			2N1307 28p		'BYZ11 45p
7422 18p 74141 65p	CD4020AE 250p	CA3090 FM Stereo Multi. D		160p	AF117 18		2N1308 28p	FETs	'BYZ12 45p
7423 34p 74151 72p	CD4022AE 170p	*LM380 2W Audio Amp	14 pin DIL 14 pin DIL	275p 90p	AF139 33	The second second		'BF244 25p	'BYZ13 45p
7425 30p 74153 85p	CD4023AE 19p	'LM381 Stereo Preamp	14 pin DIL	160p	AF239 38		2N1309 28p	'MPF102 30p	IN4001 5p
7427 37p 74154 150p	CD4024AE 120p	'M252 , Rhythm Generator	16 pin DIL	900p	BC107 9		2N1613 20p	'MPF103 30p	IN4004 6p
7430 14p 74155 76p 7432 25p 74156 76p	CD4025AE 19p CD4026AE 196p	'MC1310P FM Stereo Dec.	14 pin DIL	175p		p BFX86 25p	2N1711 20p	'MPF104 30p	IN4004 7p
7432 25p 74156 76p 7437 25p 74160 99p	CD4027AE 75p	'MC1312)			BC109 10		2N1893 30p	*MPF105 30p	1144007 /p
7440 14p 74161 99p	CD4028AE 140p	'MC1314 > SQ Quad, Dec	14 pin DIL	1100p	BC109C 12		2N2218 21p	'2N3819 22p	
7441 65p . 74162 99p	CD4029AE 175p	'MC1315)	202	20	'BC147 7	p BFY50 16p	2N2219 20p	2N3820 57p	ZENER
7442 60p 74163 99p	CD4030AE 55p	MFC4000B 1/4W Audio Amp.	PCB	70p	*BC148 7	p BFY51 15p	2N2220 19p		3.3V to 33V
7447 75p 74164 120p	CD4042AE 137p	MFC6040 Electronic Attenuate NE555 Timer	or PCB 8 pin DIL	90p 45p	'BC149C 8		2N2221 20p		400mW 9p
7448 70p 74166 126p	CD4043AE 202p	NE556 Dual 555	14 pin DIL	100p	'BC157 11		2N2222 20p	2N5457 30p	
7450 15p 74174 120p	.CD4046AE 140p	'NE561 PLL with AM Demo		325p	'BC158 10		2N2369 14p	'2N5458 30p	11W 18p
7451 16p 74175 85p 7453 16p 74180 100p	CD4047AE 154p CD4049AE 63p	*NE562 PLL with VCO	16 pin DIL	325p	BC159 11		2N2484 30p	'2N5459 30p	
7453 16p 74180 100p 7454 16p 74181 298p	CD4054AE 196p	'NE563 PLL FM / IF Demod	16 pin DIL	300p	*BC169C 12		2N2904 20p		TUNNEL
7460 15p 74182 82p	CD4055AE 196p	NE565 PLL	14 pin DIL	200p	BC177 18		2N2905 20p	MOSFETs	AEY11 50P
7470 27p 74185 135p	CD4056AE 135p	NE566 PLL Fun. Gen.	8 pin DIL	150p	BC178 17		.2N2906 20p	3N128 85p	ALITI JOI
7472 25p 74190 144p	CD4060AE 229p	NE567 PLL Tone Dec. 2567 Dual 567	8 pin DIL 14 pin DIL	200p 370p	BC179 18		'2N2926R 7p	3N140 85p	
7473 30p 74191 144p	CD4069AE 37p	2567 Dual 567 'SN72733 Video Amp.	14 pin DIL	120p			2N2926B 7p	3N141 85p	VARICAP
7474 30p 74192 120p	CD4071AE 27p	TBA800 5W Audio Amp.	OIL DIE	90p	'BC182 10			40603 58p	'BB105 25p
7475 45p 74193 120p	CD4081AE 19p CD4082AE 27p	TBAB10 7W Audio Amp	QIL	100p	'BC183 10		'2N29260 8p	40673 58p	
7476 30p 74194 108p 7480 50p 74195 75p	CD4510AE 130p	TBA820 2W Audio Amp	QIL .	8 0 p	'BC184 11		*2N2926Y 9p	40070 зар	
7480 95p 74199 75p	CD4511AE 200p	XR2240 Prog. Timer/Count		3700	BC1B7 30		'2N2926G 9p	11.17	NOISE
7482 70p 74199 180p	CD4528AE 120p	*ZN414 TRF Radio Receive		110p	'BC212 11		2N3053 18p	UJTs	
7102 100 71100 1000	1	Basic data sheets on above at 10	p each +S.A.E.		'BC213 10		2N3054 40p	'TIS43 27p	'ZIJ 90p
VOLTAGE REGULATORS FIXE	D PLASTIC - 3 Terminals	TRIACS	OTHER	2	'BC214 14	p OC2B 55p	2N3055 50p	2N2160 80p	
1 Amp +VeVe	200mA (TO5)	100V 400V	500V		BC478 30		2N3439 67p	2N2646 38p	BRIDGE
5V 7805 140p 7905 20		3 Amp 85p 99p	120p 40430°	99p	BCY7D 18	D 0C36 56p	2N3442140p	'2N4B71 30p	
12V 7812 140p 7912 20		6 Amp 88p 120p	150p 40486	99p	BCY71 22		'2N3702 11p		RECTIFIERS
15V 7815 140p 7915 20		10 Amp 109p 154p	165p 40669	95p	BD123 100		'2N2703 11p	PUJT	.25A 100V20p
18V 7818 140p 7918 20 24V 7824 140p 7924 20		15 Amp 145p 180p	220p 'BR 100		BD124 65		'2N3704 11p	'2N6027 48p	*1A 50V 22p
Hamasani m			Diac	21p	BD131 36		'2N3705 11p		
	ata sheets on regs	CCD THYDICTORS	BT106		BD132 40		'2N3706 10p		
723 14 PIN DIL 45p at	10p each + s.a.e.	SCR-THYRISTORS	1A/700V Stud	140p	'BD135 43		'2N3707 11p	OIODES	
ODEO EL COTROLLIOS		1A 50V TO5 40p	C106D		'BD139 63		'2N3708 9p		11A 600V 30p
OPTO-ELECTRONICS	OLIGINE BLOOK AND	1 1 1 1 1 1 1 1 1 1 1 1 1 1 1 1 1 1 1	3A/400V Plastic MCR101	55p	'BD140 70		'2N3709 9p	SIGNAL	*2A 5DV 30p
	GMENT DISPLAYS	1A400V TO5 52p	0.5A/15V TO-92	25p	BF115 22		2N3773	*OA47 7p	'2A 100V 35p
OCP71 90p 3015F 0.3		1A600V TO5 70p	2N3525	200			220p	'OA70 9p	E 1001 10p
ORP12 50p MAN3M 0. ORP60 60p DL704 0.3 i		3A100V Stud 49p	5A/400V TO-66	90p			2N3866 90p	'OA81 8p	6A 50V 60p
ORP60 60p DL704 0.3 i ORP61 60p DL707 0.3 i		3A400V Stud 75p 7A100V T05+HS 84p	2N4444		BF170 23			OAB5 10p	6A 100V 65p
2N5777 40p DL747 0.6		74400W TOF LUC 00-	BA/600V Plastic	185p	BF173 25		'2N3903 18p		-
LEDS: TIL209 Red 14p; TI		8A 50V Plastic 130p	2N5060 0.8A/30V TO-92	24-	BF177 26		'2N3904 18p	VAT RATES	
		12A400V Plastic 160p	0.8A/30V TO-92 2N5062	34p	BF178 28		'2N3905 18p	ALL ITEMS	AT 8% EX-
LOW PROFILE DIL SOCKI	TS BY TEXAS	TBATUUV Plastic TOUP	0.8A/100V TO-92	37p	BF179 33		'2N3906 18p	CEPT where	
8 pin 13p, 14 pin 14p, 16 pii	15p. 24 pin 50p.	16A400V Plastic 180p	2N5064		BF1BO 33		'2N4058 15p	which are rate	
INSULATORS: Mica + 2 Bushes for		16A600V Plastic 220p	0.8A/200V TO-92	40p	BF181 33	3p 'ZTX500 15p	'2N4059 10p	winding are rate	u at 2070.
	ALCOHOL: NAME OF THE PARTY OF T	Minimum Onder 63		st grade d	ovices.		TECHN	OBAATI	CITD
Fully branded devices by	Texas, RCA	Minimum Order £2				icomo	IECHN	OMATI	LIU.
Motorola, National, Mullar		P&P 20p			ointment, we		54 SANDHUR	ST ROAD, LON	DON, NW9
THOTOTOIG, FIBITORION, ITTORIBLE		Please add VAT to total	Govt	Lolleges	etc orders a	3(3(3(3)3)(3(3)	Tal. 01 204 42	22	

TURNHAM GREEN TERRACE, CHISWICK, LONDON, W.4. TEL: 01-994 2784

100 WATT AUDIO AMPLIFIER MODULE



- SPECIFICATION:

 **Power output: 100 Watts R.M.S. Continuous into B ohms.

 **Frequency response: 15Hz 23kHz.

 **Distortion: 0.8% at full output. Typ. 0.4%.

 **Signal/Noise ratio: —95dB.

 **Input Impedance: 10K ohm.

 **Input Impedance: 10K ohm.

 **Input Sensitivity: 150mV. R.M.S.

 **Power supply requirements: 45 0 45 Volts. d.c. max.

 **Full short and open circuit proof protection.

 **Complete with large anodised heatsink no further heatsink required.

 **Utilises first grade glass-fibre P.C.B.

 **Requires only 5 external connections.

 **Size: Approx. 150 x 120 x 65 mm.

 **PRICE: 1 + £23.00. 10 + Less 25%.

 **Kit comprising: 1 x 3 Amp Mains Transformer, 2 x 63 Volt Smoothing Capacitors, 1 x 6 Amp Bridge Rectifier. Price £12.00.

 Prices include VAT and U.K. Postage

OR	DI	FR	FO	R	M

TO: LEKTROPACKS, DEPT. W.W.11
17 TURNHAM GREEN TERRACE, CHISWICK, LONDON, W.4

Please supply: 100 Watt Modules at .

..... Power Supply Kit at

I enclose cheque / P.O.'s for .

C.O.D. Service also available

RADIO TELEPHONE **OPERATORS**

HAVE YOU 'LOST' YOUR DRIVER?

- IF SO -

Equip him with a personal pocket monitor receiver on your mobiles frequency and retain contact with your driver when away from his vehicle.

Small 5 x 21/2 x 11/2 (approx.) self-contained unit. Xtal controlled, superhet with squelch. AM - FM - SSB TO SUIT YOUR MODE 70-175 MHZ

SIMPLE OPERATION, LONG BATTERY LIFE

Full six-month warranty with all units

Unit Price, from £38.50 + VAT depending on specification. Units made to your requirements.

MOBILE AUTOMOTIVE SERVICES LTD.

76 Pershore Street, Birmingham 5 Tel. REDDITCH 24550 (Technical Dept.)

ALL MAIL ORDER BY RETURN, C.O.D. SERVICE WELCOME

C. T. ELECTRONICS

We are open from 9.30 a.m.-6.00 p.m., Monday-Saturday

MDA952/2 6A

Unless otherwise stated all prices are exclusive of VAT. Please check whether the goods you are ordering are 25% or 8%. Carriage: orders under £5 please add 33p, Orders over £10 post free in U.K. only. This to be at our discretion.

All mail order and enquiries to 270 Acton Lane, Chiswick, London W4 5DG. Tel: 01-994 6275

	- do							
SEN	11C	ONI	DU	CTO	RS	OC44 OC45	20p 25p	0
AAZ12	25p	8C183L	12p	8FX85	30p	OC70	15p	II
AC107	35p.		12p	BFX86	30p.	0C71	30pi	ii
AC125	25p		12p	BFX88	30p.		20pi	ii
AC126	125p	BC185	35p	BFY10	35p	OC75	25p	11
AC127	25p	BC 186	27p	BFY44	50p	OC 76	25p	lii
AC128	250	BC212	12p	BFY50	25p	OC77	40p	11
AC176	25p	BC212L	14p	BFY51	25p	OC81	25p	2
AC187	27p	BC213	12p	BFY51	25p	OC83	25p	2
AC188	27p	BC213L	12p	BFY52	25p	, OC84	25p	2
ACY17	25p.	BC214	14p	BFY53	25p	OC139	30p	2
ACY18	25p	BC214L	15p	BFY90	65p	OC170	25p	2
ACY19	25p	BC238	15pl	BSV458	65p	OC171	30p	2
ACY20	25p	BC239	15p	BSV 68	40p	OC200	60p	2
ACY21	25 p	BC300	30p	BSW63	65p	OC201	60p	2
AD140	60p	BC 301	30p	8SW68	80p	OC202	75p	2
AD142	60p	BC302	30p	BSX21	25p	TIP29A	45p	2
AD161	45p	BC 303	40p	BY127	20p.	TIP30	55p	2
AD162	45p	BCY31	55p	BY164	65p.	TIP31A	57p	2
AF114	25p	BCY32	95p	IS100	15p	TIP32A	69p	2
AF115	25p	BCY33	60p	15103	15p	TIP33A	£1.00	2
AF116	25p	BCY34	65p f	MJ340	50p	ПРЗ4А	€1.40	2
AF117	25p	BCY38	65p	MJ481	95p	TIP35A	£3.20°	2
AF1 18	50p	BCY 39	95p	MJ2801	£1.25	TIP41A	70p	1.2
AF124	30p	BCY55	€1.50	MJ2901	£1.95	TIP42A	85p	2
AF239	60p	BCY70	20p	MJE340	50p	TIP42A	85p	2
BA 102	30p	.BCY 71	20p	MJE370	75p	TIP29B	54p	2
BA112	50p	BCY72	20p	MJE371	90p	TIP30B	60p	2
BA114 BA155	16p	BD121	75p	MJE520	65p	TIP31B TIP32B	65p	2
BA156	16p	BD124	85p 70p	MJ2955		TIP338	77p	12
BC107	13p	BD131	40p	MJE305		TIP34B	£1.06	2
BC108	12p	BD132	50p	MM1613		TIP35B	£1.62	2
BC109	14p	BD135	50p	MM1712 MPF 102	2 60p 45p	TIP35B	€2.71	2
BC109c	16p	BD136	50p	MPF102	45p	TIP36B	€3.50	2 2
BC113	13p	BD139	75p	(2N5457) 35p	T1P418	78p	2
BC114	13p	BD140	87p	MPF104	, 30p	T1P42B	95p	2
BC115	15p	BD153	80p	(2N5458	35p	TIP29C	68p	2
BC116	15p	BD156	80p	MPF105	, 000	TIP30C	72p	l 2
BC117	20p	BDY17	€1.50	(2N5459) 40p	TIP31C	80p	2
BC11B	15p	BDY18	£1.75	0A47	10p	TIP32C	£1.00	-
BC119	30p	BDY19	€1.90	0A70	10p	TIP33C	£1.20	-
BC143	25p	BDY20	£1.20	.OA79	10p	TIP34C	£1.80	
BC147	12p	BF152	20p	OA81	10p	TIP35C	£3.00	
BC148	12p	BF166	30p	OA 90	10p	TIP38C	£3.70	
BC149		BF180	35p	0A91	10p	TIP41C	90p.	
BC149c	14p,	BF130	35p	OA200	10p	TIP4 204	£1.00	
BC157	14p	BF194	16p	OA202	10p	TIS50	40p	
BC158	14p	BF105	16p	OA210	35p	ZTX 107	15p	
BC159	15p	BF196	qoı	OA211	35p	ZTX300	15p	
BC167	14p	BF197	16p	0¢16	90p	ZTX500	16p,	
BC168	14p	BF200	35p	OC19	85p	ZTX501	20p	
BC169 BC169c	14p	BF224	18p	OC22	55p	ZTX504	50p	
	15p 13p	BF 244	18p	OC26	65p	ZTX531	30p	
BC172 BC182		BF245	45p	OC28	60p	XTX550 IN659	25p	
BC182L	12p	BF259	55p	OC35 OC36	60p	IN914	8p.	
BC183	12p	BFX29	30p	OC42	65p		8p 8p	
		BFX34	30p	•	40p			}
25% VAT	QTY.	DISCOU	NTS: 1	2+10%	25+	15%; 10	00 + 20)%

55p 50p 35p 35p 40p 55p 55p 65p 40p 45p 30p 60p 15p 2 N3866 2 N3904 2 N3905 2 N3906 2 N4014 2 N4036 2 N4037 90p 80p 25p 25p 25p 2N6027 2N6028

POTENTIOMETERS Rotary Pots
Rotary Switched TO3 VOLTAGE REGULATORS Single 17p 25p L005 5V 650mA L036 12V 600mA L037 15V 450mA

BRIDGE RECTIFIERS W02 1A 200V 38p BY164 1 4A 200V 57p LINEAR I.C.s LINEAR I.C.s
LM304 Neg Voltage
Reg. £2.10
LM309K 5V. 1A.
Voltage Reg. £2.10
LM 723C 2.37V.
150mA
Voltage Reg.
£1.05.
MFC4000 250mW ZENER DIODES
BZY88 Series
400mW Audio 75p.
TBA800 5Watt TBABOO SWatt Audio 99p
709C Op Amp
D.I.L./7099 35p
741C Op Amp 8/14
D.II.L./7099 35p
747C Dual Op
Amp
£1.20
748C Op Amp
D.I.L. 75p
ZN414 Radio I.C. each
UHF (N) PLUGS at
50p each UHF VSWR probes ex UHF

transmitters £5 each

+ 8%VAT

All the above are new
in original packets.

Please add 8% VAT

P&P 30p

D.I.L. 75p
ZN414 Radio I.C. 1.25
TAD 100 Radio I.C. inc. Filter £1.90 (CA3014 £1.55 (CA3018 £1.00 (CA3028 £1.00 (CA3028 £1.00 (CA3046 95p) (CA3046 95p) (CA3046 £1.90 (CA3098 £1.90 (CA30990 £1.90 (CA30900 £1.90 (CA309

★★ SPECIAL OFFERS ★★
MINIATURE MAINS TRANSFORMER, PRI240V
SEC. 12V, 100Ma Manuf.: Hinchley, Size 36 x 45 x
40mm, F.C. 53mm.
Price 1.85, 100 60p ea. 1,000 50p ea. 10,000 40p
ea. 88VAT. e.s. 8%VAT.
MINIATURE MAINS TRANSFORMER. Primary
115/240v Sec. 18v/250 Ma at 80p es. + VAT &
postage 33p, 8% VAT.
MULLARD POT CORE TYPE FX2241 at 60p es. + MULLARD POT CORE TYPE FX2241 at 60p ea. + 33p pp.8 %VAT.
24 V D.C. SOLENOID by MAGNETIC DEVICES 60p each. 2½ long % x %in. + 8% VAT.
240 VA.C. SOLENOID. Reversible operation; rivin oil. Sire approx. 2½ x 1½ x 1¾in. 90p.
30 unmarked 9C71 transistors
25 Unmarked 250mW Zener diodes, 4.7V, 5.1V, 6.2V, 7.5V, 9.1V, 10V, Measured and tested £1.00 Please stage voltage required.
50 GE Diode 0A47 equivalent . £1.00 & £1. JACKSUM AIRSTRACE
spread:
100pF Two Gang at 75p + 25%
500pF Two Gang at 75p + 25%
MULLARD TUBULAR CEREAMIC UHF TRIMMERS (PROFESSIONAL)
Type 092 0.8:2.2p
801 0.8-2.2p
991 0.5-1.3p Price 10p ea.

METAL BOXES .8% VAT

		VVIIP	BASI	E Or	P.R.	SUMEV		
AB7		234"	Long	5"	Nide	11/2"	high	55p
AB8		4"	_	4"		11/5"		55p
AB9		4"		23/4	,	11/2"		55p1
AB10		4"		51/4	,	11/2"		55p
A811		4"		21/2	*	2"		65p
AB12		3"		2"		3"		50p
AB13		6"		4"		2"		77p
AB14		7"5		5"		21/2"		90p
AB15		8"		6"		. 3"		£1.16
AB16		10"		7"		3"		£1.32
AB17		10"		41/2	7	3"		£1.10
AB18		12"		5"		3"		£1.32
AB19		a12"		8"		3"		£1.80:
ALUM			BOXE	S	WITI	4 SLO	PING	TOP
PANEL	L-I	DEAL	FOR	PR	E-AN	IPS. E	TC 1	JSING

SLIDER CONTROLS
A820 8" Long 9" Wide 3½" High at back
2" High at front 6" Slope to front
With P.K. Screws £2.20

** SPECIAL OFFERS **

MULTICORE CABLE. 20 way KOKUSAI MECHANICAL FILTER. 455 Kc/S. 14/0076+Screen at 70p per yard+postage by 6 Kc/S overall. ideal for A.M. E5 each INC VAT.

Postage 33p each. weight.
MULTICORE CABLE, 25-way, individually screened, 14/0076. £1.00 per yard+VAT.

3 CORE PVC INSULATED MAINS CABLE. GREY ML6650. 3x7/0.2mm. Price 100m£4.50. 1,000m.£35. 10,000m.£330.

METAL OXIDE RESISTORS TR4/5/6 in ock. All values. 1-off price 3p each. Discount on

10 TURN TRIMPOTS by Bourns, Mec, Painton, etc. All values in stock. 50p each. Discount on

Double 45p

TRANSFORMER 240V A.C. Primary 1185-Q-1185V at 360Ma Secondary £12+8% VAT+£1.60 postage...


OMRON OCTAL RELAY 240V A.C. 3P c/o 75p each+8%VAT.

SLEEVING 2000 pieces approx. *size 1 1/2 x 2mm, Price £1+33p P&P+VAT 8%.

FREE basic short form list available. Sae

here the facts are

Hi-Fi Year Book tells you everything you need to know about Hi-Fi equipment on the market—what it does, who makes it, what it costs and where to buy it. The directory section alone lists prices and specifications of over 2,000 audio products. Included are authoritative articles by leading experts on the latest Hi-Fi developments and their application. So if you want information like you want Hi-Fi, order your copy today before it sells out!



R BOOK 19

Available direct from the publishers at £2.35 inclusive or from leading booksellers & newsagents price £2.00.

ORDER FORM

To: Room 11, IPC Electrical-Electronic Press Ltd., Dorset House, Stamford Street, London SE1 9LU

Please send me.....copy/copies of Hi-Fi Year Book 1976 at

Name (please print)

Address

Registered in England No. 677128 Regd. Office Dorset House, Stamford Street, London SE1 9LU

DATA AND COMMUNICATIONS TERMINALS

Teletype 28, 32, 33, 35, 40 TermiNet 30, 300 & 1200 (30 and 120 cps) Teleterm 1030 & 1132 (portable 30 cps with integral coupler and RS 232C) Other page printers (by Siemens, ITT Creed, etc.) TermiNet 120 line printer

- ★ Spares, repairs, overhauls and maintenance
 - ★ Other types and models available
 - * Refurbished units also available
 - ★ Short and long period rentals
 - ★ Minicomputer interfaces
 - * Quantity discounts
 - ★ Immediate delivery

TELEPRINTER EQUIPMENT LTD. 70-80 AKEMAN STREET, TRING, HERTS., U.K.

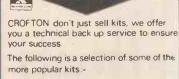
Telephone 0442-82-4011 Cables RAHNO Tring Telex 82362 A/B Batelcom Tring



WW-113 FOR FURTHER DETAILS



Whether professional student, teacher or amateur, the field of electronics can open up a new world for you.



Multard CCTV Camera
PE CCTV Camera
PE Rondo Quadraphonic Four Channel Sound
(Designer Approved I

CROFTON ELECTRONICS LTD Dept.D, 124 Colne Road, Twickenham, Middx, 01-898-1569

WW-026 FOR FURTHER DETAILS

STEREO IC DECODER HIGH PERFORMANCE PHASE LOCKED LOOP (as in 'W.W.' July '72)

MOTOROLA MC1310P EX STOCK DELIVERY

Separation: 40dB 50Hz-15kHz I/P level: 560mV rms Input impedance: 50kΩ Distortion: 0.3% ms O/P level: 485mV rms per channel δοk Ω Power requirements: 8-14V at 16mA Will drive up to 75mA stereo on lamp or LED.

KIT COMPRISES FIBREGLASS PCB (Roller tinned), Resistors, I.C., Capacitors, Preset Potm. & Comprehensive Instructions WHY PAY MORE? ONLY £3.98 RED GREEN post free 29p 59p LIGHT EMITTING DIODE uitable as stereo 'on' indicator for above

MC1310P only £2.15 plus p.p. 10p

As the supplier of the first MC1310P decoder kit, of which we have sold literally thousands, our customers can benefit from our wide experience V.A.T.

Please add V.A.T. to all prices FJ-COMP ELECTRONICS
PORTWOOD INDUSTRIAL ESTATE, CHURCH GRESLEY
BURTON-ON-TRENT, STAFFS. DE11 9PT



The West Hyde prestige case
The smartest of the West Hyde cases, all anodised aluminium, with top and bottom panels only; in black PVC-covered steel (plain or louvred). Free standing or 19" rack mounting with aluminium brackets. Supplied ex-stock, fully assembled with Pozidriv screws.

BRIGHTCASE MARK 11

BC212 (3½" Whole Rack ... £16.35
With ½ panels ... £16.90
With ½ panels ... £17.65

With ½ panels
With ½ panels
BC222 (3½" Half Rack)
With ¼ panels
Rack Brackets 3½"
5¼" £16.90 £17.65 £15.10 £15.64 86p per pair £1.22 per pair

BC312 (51/4" Whole Rack)	£17.43
With 1/2 panel	£17.98
With 1/4 panel	£18.79
With ¼ panel BC322 (5¼" Half Rack)	£16.18
With 1/4 panel	

No extra charge for Louvres — Add L Prices incl. panels, P&P, VAT, and expanded polystyrene pack. Prices correct Oct. 75.



ar Ha	19 00	10 off 100 off
ia:	leads	volts incl. P. & P.
s" PC/A to I	6"	110 or 160-260 £.193 ea. £.182 ea.
's" PC/A to I	30"	110 or 160-260 £.215 ea. £.204 ea.
2" PP/A	6"	110 or 160-260 £.193 ea. £.182 ea.
4" PP/A	30"	110 or 160-260 £.215 ea. £.204 ea.
1 type	none	110 or 160-260 £.319 ea. £.297 ea.
type	none	£.253 ea. £.231 ea.

Add 8% VAT. Min. quantity each type 10 off. Prices correct Oct. 1975.

Brightlife neons (illustrated are PC/A or C, PC/F, PC/E. PC/G or I. PP/A or 8, Q and S) are brighter and give an average of 25,000 hrs. life. The O.5" dia, are red or white, the 0.375" are red, amber or white: these have three cap shapes and all may be supplied for 115. 240V or the PP neons in 110, 240, and 440V with 6" or 30" leads.



M2 65mm \times 100mm \times 50mm $2\frac{1}{2}'' \times 3\frac{3}{4}'' \times 2''$ M3 100mm \times 130mm \times 50mm $3\frac{3}{4}'' \times 5^{\frac{1}{4}} \times 2''$ Prices include P. & P. and VAT Also available without panel and screws. Prices correct October, 1975.

59p 75p 50p 65p Less for quantitles

CONTIL handles

(1) No. 265.55. Anodised aluminium centre bar. Black plastic brackets with moulded-in core. 77mm @ £1_31. Five more sizes fip to 254mm.
(2) No. 281. 1 Nylon 112mm. Load 50Kg

high-gloss ABS. Fron

(2) (2) (2) (2) (2) (3) No. 277. Ali. ground polished anodised 88mm. @ €1.27. 120mm. @

anodised 88mm. @ £1.27. 720mm. £1.27; £1.43. (4) No. 268. Satin ali, 57.5mm. £1.27; 102mm. @ £1.37; 146.5mm @ £1.57. (5/6) No. 250 Black nylon very comfor-

table 75mm. @ 38p. 110mm. @ 56p. 155mm. @ 88p



30p any quantity Prices correct October 1975

Prices include VAT.

Less for

Add P&P

The design of these cases permits the instrument to be built or serviced within their external panels, 48 shapes, Low cost. Blue PVC/steel with grey PVC-coated aluminium panels.

	Width	Height	Depth	1 off	Wit	dth	Height	Depth	1 off
Α	4.5"	3"	6.5"	£5.14	M	4.5"	3"	13"	£6.05
В	4.5"	7"	6.5"	€6.05	N	4.5"	7"	13"	€8.08
C	4.5"	10"	6.5"	€7.35	0	4 5"	10"	13"	€10.67
D	9"	3"	6.5"	£7.35	P	9"	3"	13"	£8.08
E	9"	7"	6.5"	80.83	Q	9"	7"	13"	£10.67
F	9"	10"	6.5"	£9.53	R	9"	10"	13"	£13.11
G	13"	3"	6.54	£8,08	S	13"	3"	13"	€10.67
H	13"	7"	6.5"	£9.53	T	13"	7"	13"	£13.11
-	13"	10"	6.5"	£10.67	U	13"	10"	13"	£16.17
J	18"	3"	8.5"	€9.63,	V	18"	3"	13"	£13,11
K	18"	7"	6.5"	£13.11	W	18"	7"	13"	£16.17
L	18"	10"	6.5"	£16.17	X	18"	10"	13"	£19,11

Mod-2 in Woodgrain finish or Black, In sizes A, B, C, D, E, N, G, F, H, J, I, K & L.
Prices as for one price up on Mod-2, e.g. Mod 2A Woodgrain or black is £6.05
Prices include screws, rubber feet, one or two chassis according to size. P&P and 8% VAT
Write or phone for our latest catalogue, Prices correct October, 1975
NFW POSTAL INCREASES NOT INCLUDED

WEST HYDE



WEST HYDE DEVELOPMENTS Ltd, Ryefield Cres, Northwood Hills, Northwood, Middx HA6 1NN

LECTRONIC BROI

SIGNAL SOURCES

FM AM SIGNAL GENERATOR TYPE 202H



erator in grade one condition, F.M., A.M., C.W. & put C.W. & pulse coverage 54 to 216MHz. Used ing and calibration

F.M. receiving systems, V.H.F., T.V., Mobile and general Communications. Freq. range 54-216MHz + 2 Bands. R.F. stability 0.01%. R.F. output 0.1 µV-0.2V. V.S. W.R. 1.2. Signal to noise ratio 50dB below 10KHz. Drensigns 164″ x 101/4″ x 181/4″. PRICE NEW OVER £1,0001

OUR PRICE £495

ADVANCE ADVANCE Audio Signal Generator HIB 15Hz-50 KHz, 200 μV-20Vm± 2dB. Sine Wave & Square Wave £65 Audio Signal Generator JIB 15Hz-50KHz 0.2V-25V

0.2V-25V £65
VHF Square Wave Generator SG21
9KHz-100MHz. Max 0/p 2V £35
Signal Generator D1 £39

A.F. Signal Generator J. 2E 15Hz to 50KHz in 3 ranges Cal. Accuracy ±2%+1Hz; Output 250mV to 25V variable. Overall distortion at full Power output above 100Hz is <2% £65 A.F. Signal Generator J. 28. £45 A.F. Signal Generator J. 28. £35

Signal Generator 702 30Hz-30KHz in 3 bands

Signal Generator 701 £60 H. F. Signal Generator 201 30KHz-30MHz in 7 Bands. Int.Xtal calibrator o/p level variable 1,4V-1.1V-75 ohms impedance Int. Mod. at 1KHz. Ext. Mod 30Hz-10KHz . . . £75-£115

Unit Oscillator 1218-A P.O.A.
Unit Oscillator General Radio Type 1209C.
Freq. 250-920 MHz. Accuracy 1% Drift 0.2%
Output into 50 ohms = 150 MW with PSU
1201 — CQ18 as illustrated £215

HEWLETT PACKARD

U.H.F. Signal Generator 614A 900-2100MHz 1% Accuracy. Output 0.1uV-0.2V into 50 ohms. Modulation; CWInt. or EXT. FM & Pulse S.H.F. Signal Generator 618C 3.8-7.6GHz ± €550 Signal Generator 608B 10-400MHz 0.1 µV-0.8V % 50 ohms Signal Generator 60BE

Signal Generator 612A 450MHz-1230MHz Internal & Ext. A.M. 50 ohms £495 Audio Oscillator Type 201C. 20 Hz-20 KHz. 0-40 dB in 10 dB steps. Distortion less than 0.5%. Also 200 CD & 200B £95 Audio Generator 206A 20Hz-20KHz. Calibration accuracy ±2%. Distortion < 0.1% at frequencies above 50Hz and < 0.25% from 20Hz to 50Hz. O/P Attenuators 111 dB in 0.1 dB steps.

dB steps. £145
Audio Oscillator 201C 20Hz-20KHz. Calibration Accuracy ±1%. Output (600 ohms) 3W
Max. Distortion 0.5% £95
Audio Oscillator 202C 1Hz-100KHz Cal.
Accuracy ±2%, Max. Distortion 0.5% (above 5Hz) 0/P Impedance 600 ohms £95 dB steps.

MARCONLINES



Phase/AM Signal Generator TF 2003: 0.4-12 MHz. Bargain price — super condition £150

EM /AM Signal Generators:

THIT AIR SIGNAL GETTER OF THE STATE OF THE S	
TF995A	£185
TF995A/2	€225
TF995A/2M	€385
FM/AM Signal Generator TF 995A/3	3S. 1.5
Mhz-220 MHz, 24 V-200mV.	Superb
condition	
U.H.F. Signal Generator TF 10	
450-1200 MHz. 0.15 UV-447 mV. Si	ne and
pulse mod. facilities	£420
U.H.F. & S.H.F. Signal Generator TF	1058
1600-4000 MHz. 0.1 μV-445mV	£295

PULSE GENERATORS



ADVANCE

Pulse Generator PG.55 P.O.A.

Modular Pulse Generator Advance Type
PG.52. System of 5 Signal generating &
Processing units. Repetition freqs. up to
20MHz & Output pulses to 20V (50 ohms)
Rise & Fall times 5nsec. Its versatility enables
the production of complex pulse & ramp
waveforms not obtainable from conventional
pulse generators £250

SWEEP GENERATORS



HEWLETT PACKARD Sweep Oscillator 6920 2-4GHz Sweep Oscillator 6938 4-8GHz

VOLTMETERS



1041B V.T.V.M. AC, DC Sensitive Valve Voltmeter TF 1100 £65-£80

D.C. Vacuum Tube Voltmeter 412A 1mV-1000V 1% Accuracy. Can also be used as Ohmeter & Ammeter £75 VTVM. 400D 1mV to 300V FSD. 12 ranges 10Hz to 4MHz. 2% accuracy. Input Impedance 10Mohms. £85 VTVM. 400L. Logarithmic version of 400D. Reads RMS value of sine wave. Log. voltage scale 0.3 to 1 & 0.8 to 3, Linear d8 scale. Input Impedance 10Mohms. £90

PHILIPS L.F. Millivoltmeter GM 6012 . . H.F. Millivoltmeter GM 6014 . . D.C. Microvoltmeter GM 6020 . £60

Voltmeter VM 80 AC Volts 0-500. DC Volts 0-1500V. R 0-1000 Mohms £45

INSULATION TESTERS

EVERSHED & VIGNOLES
Circuit Tester Ohmeter 0-3 ohms 0-39 ohms
 Cirouit Tester Ohmeter 0-1000 ohms
 618

 100-200 kohms
 £18

 Megger Series + II 250V
 £1

 Megger Series III Mk. 3 250V
 £20

 Megger 250V
 £20

 Battery Megger 500V
 £37
 £20 £20

TELEPHONE **TEST EQUIPMENT**



Siemens Level Meter 3D 335 10KHz-17MHz. Complete system by Siemens. Comprising: 3W.518 Level Oscillator, 3D. 335 Level Meter, 3W.933 Sweep Attachment, 3D.346 Screen Level Tracing Receiver. P.O.A. Siemens Level Meter 3W.29, 0.3-1200KHz, Level Oscillator 3W.29, 0.3-1200KHz, P.O.A.

S.T.C. Octave Filter 74143A. 37.5-12,800Hz. For analysing noise and interference on comms. systems, particularly useful with 74142 psophometer P.O.A. Selective level Measuring Set 741848 60-1364KHz P.O.A. Measuring Set 74831A P.O.A.

WANDEL & GOLTERMAN Level Transmitter TFPS 10KHz-14MHz Level Meter TFPM 43 10KHz-14MHz €375



Wandel & Golterman VZM.2. Distortion measuring set for phase & amplitude mod. For multichannel FM Radio Systems up to 12MHz. Base bands

MARCONI Sine Squared Pulse & Bar Generator TF.2905/8

COMPONENTS

Numeric Tub B.5853 0-9 Digit 1.4" height Brand New £1.00 Also Alpha

Numeric Nixie Tube



OSCILLOSCOPE TEST EOUIPMENT



TEKTRONIX TEKTRONIX
Pulse Generator Type III. 0.5 µsec distime:
Amplitude ± 5V. 30 to 250 nsec. difference between trigger and output pulses £60 Time Mark Generator 180A £85 Pulse Generator 109 0.25 nsec. Risetime 0.55V Calibrated variable amplitude. Impedance 50 ohms £35 Pre-Trigger Pulse Generator III £60

MISCELLANEOUS



Transfer Oscillator Type 7580HBy Beckman. DC-15GHz with counter, 7.5MHz-15GHz without counter. Sensitivity 100mV (R.M.S.) MARCONI (£350

MARCONI
Distortion Factor Meter TF. 142F. Fundamental Freq. Range 100Hz-8KHz. Dist. measurement ranges 0.5% & 0.50% £60
Portable Recener Tester TF. 88 8/3.
70KHz-70MHz, Xtal check \$00KHz & 5MHz, 1KHz A.F. Oscillator, A.F. Power 10mW, 100mW & 100.

100mW & 1W £69
Wave Analyser TF 455E £95
Noise Generator TF 1301. 200-1700 MHz

Amplitude Modulator TF 1102. Basic Carrier Frequency Range 100KHz-300MHz/500MHz GV or FM output of any conventional signal generator can be amplitude modulated, including sine waves, square waves pulses, picture signals £25 SOLARTRON

SOLARTRON Resolved Component Indicator VP 253.3 P.O.A.
Low Freq. Decade Oscillator OS 103.3 P.O.A.
EKCO INSTS

(Nucleonics)
Ratemeter N.600B
S.T.C.
Level Measuring Set 74307A P.O.A RADIOMETER BELL P.O.A.

HEWLETT PACKARD Microwave Link Analyser 3701/02/03 £2000 P.O.A. P.O.A

MUIRHEAD

Facsimile Transmitter Receiver Type 900.
Easily convertible to receive weather pictures from satellite systems £850 SAVAGE Amplifier Mark II Star Model 1KM2Z, 1 KW output. Freq. 50-10 KHz. Good condition WAYNE KERR £1650

WAYNE KERR Video Noise Level Meter M 131 £75 B.P.L. nent Comparator CZ457/5... AIRMEC Modulation Meter 210 . Modulation Meter 210A €135

HEWLETT PACKARD Trolley for 175A scope Digital Recorder 561B £150 MARCONI
Blank & Sync. Mixer TF 2908 ...
VHF/UHF Probe TM 9650 (New) TEKTRONIX

Camera C-13 P.O.A MUIRHEAD Pametrada Analysers P.O.A. SOLARTRON Analogue Tutor TY 1351. Ask for AC/DC Converter LM 1219 . . £200

P.R.D. Noise Generator 904A P.O.A. TELEMAX-SOUTHERN
TD1 Freq. Meter/Generator, 10KHz-3000 MHz

POTENTIOMETERS


Manuf. Type 0705/1001/A 100 ohm 200 ohm 50 ohm Relcon Relcon Beckman £1.7 £1.7 £2.0 £1.9 £2.0 £1.0 £2.0 £3.0 £2.0 0705/05/F11 7246/5019 35005-2-500 Bourns Bourns 35005 Beckman A/S303 72212/5 10 5K Beckman Relcon Beckman 10K 10K 20K 0710-1-1-001A A KS1302512 Borg Beckman 10 20K 10 50K 7223 £3.5

e test equipment peo

ome and visit Europe's first Electronic nstrumentation Centre


9-53 Pancras Road ondon NW1 2QB el: 01-837 7781

Next-to KING'S CROSS ST. PANCRAS



TESTER 680R ICE 20,000 Ohm per Volt

OSCILLOSCOPES & PLUGS INS



r	ε	K	T	R	O	N	ı	X		
B.	a.	Δ	18	4	c	D /	a.	BAI	E	C

P	MAILE													
	546											. €	27	75
	547											£	32	2 !
	585												35	50
	661											P.C).	A
F	LUG	IN:	S											
	1A1											10/	AΙ.	a l
	IA2											83		
												-		
	2A6											'8	5	R
	2A6											В		S
	286											D		.1
	3A6											G		
	383											1.4		
	317													

PLUS OTHER PRICES ON REQUEST HEWLETT PACKARD



Model 130C 200 µV/cm Öscilloscope. This scope is a versatile all purpose instrument for laboratory, production line, industrial process measurements and medical applications. The outputs of rf detectors, strain gauges, transducers, and other low level devices may be viewed directly without preampilification. The Model 130C is easy to operate even by inexperienced personnel. Specification: Time Base: Range — 1 µs/cm to 5 s/cm, 21 ranges in a 1,2,5 sequence; accuracy ± 3%; vernier provides continuous adjustment between steps and extends the 5 s/cm step to at least 12,5 s/cm. Automatic triggering (baseline displayed in the absence of an input signal). Vertical and horizontal amplifiers. Bandwidth: d.c. coupled, dc to 500 KHz; ac coupled (input), 2 Hz to 500 KHz; ac coupled (amplifier), 25 Hz to 500 KHz ac Campled (accoupled (a deflection factor £175
Sampling Scpe 1858 DC-3 5 GHz £395

AVAILABLE SOON:		
1700A - 35MHZ 1707A - 75MHZ		
1710A - 150MHZ		£900
RM 503- X-Y		
549		
SPECTRUM ANALYSI	R PLUG IN	

TELEQUIPMENT eam Scope D31R DC-6MHz €75

The most Comprehensive Test Equipment Catalogue ever compiled in the U.K.

FREE COPIES now available for U.K. companies. Please apply on letter-headed paper.

Private individuals please remit 50p towards cost & carriage.

Overseas Customers please remit £1 for airmailed copy.

POWER SUPPLIES



LMD 20 I/P 115V O/P 20V ± 5% 7A £75

ALSO OTHER TYPES & MAKES

& U/V RECORDERS



ADVANCE	
X-Y Recorder HR.92/1	£150
BELL & HOWELL	
U.V. Recorder 5/127, without Galvo's	£225
BRYANS	CIOE.
X-Y Recorder 20021 ELECTRONIC ASSOCIATES	£133.
Vari-Plotter	£145

MULTIMETERS



creened against external magnetic fields. 95 x 32mm). Accuracy and stability 11% in D.C., 2% in A.C.) of indicated reading. Simplicity and ease of use and readability. Full ranges of accessories. 1000 times overload. Printed Circuit board is removable without-de-soldering. More ranges than any other meter. Ask for free catalogue ... £18.50

FANTASTIC NEW

MEASURES ONLY Electronic zero Ω 90 × 70 × 18mm



Amazing Value at £11.95 8 fields of measurement and 40 ranges

> PRINTED CIRCUIT **BOARO IS REMOVABLE** WITHOUT SOLDERING

Volts d.c., 6 ranges: 100mV, 2V, 10V, 50V, 200V, 1,000V (20kg)/V), 2% precision on d.c. and a.c. Volts a.c. 5 ranges: 1.5, 10V, 50V, 250V, 1,000V (4kg)/V), Amp. d.c. 6 ranges: 50 μA, 500 μA, 5mA, 50 mA, 50

Amp. s.c. 5 ranges; 250 µA, 2.5mA, 25mA, 250mA, 2.5A

2.5A Ohms 4 ranges: Low Ω , Ω × 1, Ω × 10, Ω × 100 (from 1/10 di Ω until 5M Ω). V Output 5 ranges: 1,5V, 10V,-50V, 250V, 1,000V. Decibels 5 ranges: +6dB, +22dB, +36dB, +50dB,

+02dB Capacity 4 ranges: 25μβ, 250μF, 2,500μF 25,000μF.

Accessories (extra) available to convert Microtest 80 & Supertester 680R into following: SIGNAL INJECTOR, GAUSS METER, ELECTRONIC VOLTMETER, AMPER-CLAMP, TRANSISTOR TESTER, TEMPERATURE PROBE, PHASE SEQUENCE INDICATOR — Send for details.

MORE RANGES



DC +4% AC

mensions: 167 98 x 63mm. Only £9.56

Accuracy: ±2.5%
All above Multimeters (except AVO) are brand

POST & PACKING 50p

DIGITAL VOLTMETERS



D.C. Digital Voltmeter. Solartron Type LM.1420.2 2.5uV-1 KV in 6 Ranges. 0.05% DC Accuracy. 250KHz Counter Facility £235 DYNAMCO

DYNAMCO
DM.2022S 10µV-2kV. Max. reading 39999.
Accuracy 0.02% £245
0.V.M. DM2001 Mk. II £125
D.V.M. DM2004 £95
SOLARTRON

SOLARTRON
Autoranging Digital Voltmeter LM 1480.
Accuracy: 0.005%, 10 µV — 2kV DC.
Resolution 1 part in 30,000. 20,000 M input resistance. 6 Operating modes. Long term accuracy stability. Suitable for the Standards

RECORDERS

Room, Laboratory or Industrial uses

RECORD ELECTRICAL

500 u A version

Single Pen Recorder, 3" chart sensitivity 1 mil-liamp chart speed 1 and 6" per hr. Size 8" x 11" x 6". Offered complete x 6". Offered complete with pen assembly. Listed at over £120 — this month's special price due to bulk purchase.



SPECIAL OFFER



High Precision **Miniature** Motor 1.5V-4.5V DC MOTOR

Suitable for Tape Recorders, Toys etc. 1001 uses. BULK OFFER.

Minimun	n	0	rd	e	r	1	0	F	Þ	ec	e	s						
10																		€2.0
100																		€15.0
1,000 .																	£	120.0
10,000													۰			Æ	1,	0.000
25,000																		P.O.A



LIMITED | 34 5 A member of the EB Group ELECTRONIC

Carriage and packing charge extra on all items unless otherwise stated,

Please note: All instruments offered are secondhand and tested and guaranteed 12 months unless otherwise stated.

ADD 8% VAT TO ALL PRICES

Designer-approved

...from Henry's Radio. The Sole UK Distributors.

Here's your opportunity to build the superb Texan amplifier and tuner! Designed especially for Henry's by Richard Mann of Texas Instruments, the Texan amplifier was featured in Practical Wireless. Through bulk buying, Henry's areable to offer both these kits of quality components at low cost. Naturally, as sole appointed UK distributos, Henry's offer a full after sales service – so if your kits don't result in properly functioning units, we'll help you sort them out!

TEXAN AMPLIFIER

ng fully integrated stereo preamp and power amp, with 6 IC's, 10 transistors, and zener diodes. Plus stabilised, protected circuitry; glass fib pcb; Gardeners walling mains transformer; and sand controls. Slim design,

low-field low-tine that all facilities and controls. Slin chassis 14 "X 6" x 2" overall. Professional appearance and performance. 20 watts per channel RMS, less than 0.1% distortion at 1 kHz.

KIT PRICE £29.50 inc. VAT

+£1.00 p & p.
Built & tested £39.50 inc. VAT
+£1.00 p & p:



TEXAN TUNER

Featuring varicap turing and phase lock loop decoder in a professionally designed circuit, this tuner has a glass fibre pcb; built-in AFC; 9 transistors, 11C, 9 dlodes; and a teak cablnet. Aerial sensitivity 2.5 uV; stereo separation 40 dB; frequency response on stereo 20 – 15,000 Hz ± 3 dB (upper limit set by transmitter), on mono 20 – 22,000 Hz ± 3 dB./ Circuit can be altered to cover amateur and aircraft bands. Mains operated.

KIT PRICE £25.95

inc. VAT+£1.00 p & p.
Built & tested £30.95 inc. VAT
+£1.00 p & p.

ELECTRONIC FOOTBALL & TENNIS

ON YOUR OWN TV

Play three exciting electronic ball games © FOOTBALL © TENNIS © HOLE IN THE WALL on your own TV! Just plug Video Sport into the aerial socket of your TV and away you go. Completely safe for you, your children and your TV. Mains operated.

HENRY'S PRICE ONLY £27.50 inc. VAT+£2.50 p & p.



404/6 EDGWARE ROAD LONDON W.2 01-402 8381

10,000

SOLD!

LOWER SALES FLOOR

231 TOTTENHAM COURT ROAD LONDON W.1 01-636 6682 NEW MIDLANDS STORE

94/96 UPPER PARLIAMENT STREET, NOTTINGHAM 0602-40403

All mail to Henry's Radio, 303 Edgware Road, London W.2

Benefit from our 30 years' experience in retail electronics!

P. F. RALFE 10 CHAPEL ST. LONOON NW1. Phone 01-723 8753

SIGNAL GENERATORS

MARCONI TF801D/IS. 10-480 mHz P.O.A. MARCONI TF801B/2S. 10-480 mHz £225. HGN MS3/U. 9.7-11.9 and 77-109 mHz. AM/FM. ADVANCE SG63D. AM/FM 7.5-230mHz £125. RACAL/AIRMEC 201A. 30kHz-30mHz. As new. P.O.A ADVANCE SG21 VHF Square-wave generator 9kHz-100mHz. £25.

OSCILLOSCOPES

SOLARTRON CD1400 DC-15mHz. COSSOR CDU110. DC-80mHz.
TEKTRONIX 545A with CA unit. DC-30mHZ. Price

only £295.00
TEKTRONIX 531 DC-15mHz with L type plug-in

TEKTRONIX 535 DC-15mHz with L type plug-in TEKTRONIX 545B DC-30mHz with 'CA' plug-in. TEKTRONIX 585A. DC-80mHz with type 82 plug-in.

TEKTRONIX 654B. Storage oscilloscope. TEKTRONIX 502. 200uV. Sens. X-Y.

TEKTRONIX C27 Polaroid Camera. Series 125 with 560 series adapter.

MISCELLANEOUS TEST EQUIPMENT

MARCONI TF1400S double pulse generator with TM6600/S secondary pulse unit. £105.

MARCONI TF791D deviation meter, 4-1024mHz, 0-100kHz deviation.

MARCONI 455E Wave Analyser £120.

MARCONI TF2600 Valve Voltmeter 1mV-300V, Excellent. £75.

ROHDE & SCHWARZ USVD calibrated receiver 280-940mHz (4600mHz) LEVELL TG200 DM. RC Oscillator, c/w case, £65.

ROHDE & SCHWARZ URV milli-voltmeter BN10913 (late type) 1mV-10V. With 'T' type insertion unit, free probe and attenuator heads. 1kHz-1,600mHz. £175.

COSSOR 1453 True RMS milli-voltmeter. Excellent. £75.

AIRMEC TYPE 210 modulation meter. Excellent condition.

ROHDE & SCHWARZ "SCR" V.H.F. Signal Generator 1000-1900 mHz.

MARCONI type TF936 Impedance Bridge, £85.00.

GERTCH Phase Angle V. Meters. Range 1mV-300V, in 12 ranges.

SOLARTRON oscillator type CO 546. 25Hz-500kHz. £30.00.

GAMBRELL Precision 4 Decade Resistance Box. 1-11, 110 ohms £24.50.

BOXER INSTRUMENT

BOXER INSTRUMENT FANS Dimensions 4:5 x 4.5 x 1.5 ins. Very quiet running, precision fan specially designed for cooling electronic equipment, amplifiers etc. For 110V. AC operation—(practise is to run from split primary of mains transformer or use suitable mains dropper). CC only 11 Watts. List price over £10 each. Our price, in brand new condition, is £4.50.

POWER SUPPLIES

WEIR Electronics modular unit. Model OCAR. Regulated & sta-bilised. 0-7V @ 2A. £9.50.

Centrifugal blowers by WOODS. 8 inch snail type. Outlet 2½ x 2in. 24V DC 2.8A. 2400 r.p.m. Grey stove finish. All brand new. Price is £10.50 + carriage.

MANY TYPES of RF plugs and sockets in stock:-

BNC plugs 50Ω. 30p. BNC sockets 50Ω. 25p. N. Type plugs 50Ω. 50p. Burndept plugs. 40p. Burndept sockets. 40p. Miniature PYE. 20p. Miniature sockets. 20p.

All connectors are brand new, Immediate delivery, Please add appropriate postage,

AEI miniature uniselectors. Type 2200C. 3 banks. 1 bridging, 2 non-bridging wipers. 12 positions. Coil resistance 50 ohms. Complete with bases. Brand new. £4.50 each.

20-way BPO Jack strips to accept 316 type Jack plugs. Also quantity of 316 plugs available. All good condition.

GENTS/FRIEDLAND fire alarm bells. Operating voltages 12v dc/24v dc. All in as new condition and tested before despatch. Sizes 6/8/12 inch. Prices £4.80, £5.20 and £6.50 resp.

COMPUTER PERIPHERALS. Tape punches, 8 hole by Westrex and other well known manufacturers. Tape readers by Elliot. All virtually brand new. Prices are better than one half the maker's. Write or 'phone for quotation.

An exceptional buy enables us to offer An exceptional buy enables us to offer stabilised and regulated power supplies by APT at a very cheap price. 16-24 of & 10 Amps, and 8-10 v dc @ A. Both supplies are extremely stable with low ripple voltage. Price each £18.50 + carriage.

DEAC Nickel-cadmium batteries type 2000DK. 6V 2AH. 85mm x 50mm diameter. £2.50.

GEC Courier Walkie-Talkies, 3 Channel. Re-chargeable batteries. Midband. £55 pair.

E.M.I. oscilloscopes model WM16 with type 7/1 W.B.A. plug-in unit. Sup-plied in perfect condition complete with trolley. £125.00.

HEWLETT PACKARD/
BOONTON TYPE 8900B
Peak-power calibrator. Measures
true peak power ±.6 db absolute.
Frequency range 50-2000Mhz. RF
power range 200mW peak, fullscale. RF Impedance 50 ohms.
P.O.A.

MARCONI TF995A2/M AM/FM R.F. SIGNAL GENERATORS. 1.5-220mHz. 0-100kHż Φeviation. 1μV—100mV output. Sold in excel-lent condition. P.O.A.

PLEASE ADD 8% V.A.T. TO THE TOTAL AMOUNT WHEN ORDERING. INCORRECT AMOUNTS WILL CAUSE DELAY IN DESPATCH. THANK YOU.

MANUFACTURERS SURPLUS AUDIO AMPLIFIERS AND COMPONENTS



Power: 1/2 Watt, R.M.S. Sensitivity: 100 mV R.M.S. min. at 4 Hum: 20 mV R.M.S. max. Ripple: 10 mV R.M.S. max. (vol. min.) Volume control Supply: 18V A.C. (from transformer or motor sec.) £1.00 each




Power: 2 + 2 watt R.M.S Sensivitity: 100mV R.M.S. min. at 1 KHZ. Tape Outlet: 90 mV R.M.S. min. at 1 KHZ Hum: 20mV max Ripple: 3 mV. max Frequency response: 40 HZ to 25 KHZ.
Channel Separation: 20 dB min.
Speaker impedance: 8 ohms. Supply: 18V A.C. £2.75 each



Power: 1/2 + 1/2 watt R.M.S. Sensitivity: 100 mV R.M.S. min. at 1 Tape outlet: 90 mV R.M.S. nominal at 1 KHZ. Hum: 20 mV R.M.S. maximum. Ripple: 10 mV R.M.S. maximum (vol. Controls: Vol. balance, tone Supply: 18V A.C. (from transformer or motor sec.)

£1.75 each



Power: 7 + 7 R.M.S. Sensitivity: 100mV, R.M.S. min. at 1 Tape Outlet: 90 mV. R.M.S. nominal Hum: 20 mV max.

Frequency Response: 20 HZ to 25 KHZ. Channel Separation: 20 dB min. at 1K. Speaker impedance: 8 ohms Controls: Vol, balance, bass, treble. Supply: A.C. 25V 1.5A.

Above amplifiers of highest quality and meet UL (USA) standards. Brand new and tested, total quantity 50,000 available. Vast quantity of components also available for above.

5.000,000 ¼ and 1/6 W Resistors. UL standard £3.50 per 1,000 most values.

4,000,000 capacitors price on application. 1,000,000 RF, audio and power 1,000,000 diodes and rectifiers

Stereo decoders complete wired and tested £1.50 each.

Wire, heat sinks, tags, connectors, printed boards, controls, etc. All prices quoted FoB Dublin and do not include any duty or VAT payable on entry into UK. Min. order value £1,000

Full details from:

ARMSTRONG ELECTRONICS LTD.

37 Golden Lane, Dublin 2, Ireland. Tel. 788107. Telex 5712 AEL

WW - 127 FOR FURTHER DETAILS

Newnes Radio Engineer's Pocket Book 14th Edition

Revised by H. W. Moorshead

A ready reference source of formulae, tables and definitions of electrical and electronic terms, including many mathematical tables. The book is very carefully indexed for quick and accurate slection of material.

1972 188 pp illustrated 0 408 00074 0£1.50

Sound with Vision

Sound Techniques for Television and Film

E. G. M. Alkin

For the first time the methods developed by the BBC are here made available in book form for the benefit of television and sound operators and production staff. The book discusses the problems of simultaneous production of sound and picture, giving practical instruction in methods of overcoming them. There are detailed discussions of operation equipment and trends which will be useful to designers and manufacturers of sound equipment.

1974 294 pp illustrated 0 408 70236 2 £6.55

Video Recording

Record and Relay Systems

Gordon White

The book describes the principles of video recording and discusses the various systems which are on the market or will soon make an appearance. Inevitably the book is technical, but it is designed so that people who have an interest in the subject should find no difficulty in understanding the principles, advantages and disadvantages of the various systems.

1972 215 pp illustrated 0 408 00085 6 £3.75

Obtainable through any bookseller or from

Newnes-Butterworths

Borough Green, Sevenoaks Kent TN15 8PH. Tel. Borough, Green 884567



LIGHT CONTROLLED SILICON CONTROLLED RECTIFIERS

(General Electric L.A.S.C.R. Type L9F)

£1.20 for two, post paid data and circuitry)

Complete with full technical

S.C.R.s with light controlled gates can be used for most applications which require an S.C.R. and where isolation is necessary. These low voltage devices are ideal for a wide range of applications such as:

- Locking Relays
 Optical Logic Controls
- Meter Relays
- Counting

- Precision Indexing
 Explosion-proof
 isolated switches
 - Static Relays

Brief Technical Data

Peak Forward Voltage: 5DV within temp. range ~65°C to +100°C. Resistor Gate—Kathode (RGK); 56K max. RMS Forward Current-on-state; 1.6A Peak Reversed Gate Voltage: 6V. Temp. Stability < 0.2mW/°C Holding Current: 560 µA DC. Turn-off Time* 40us.

Mail Order: Proops Bros. Ltd., The Hyde Industrial Estate, Edgware Road, Hendon, London NW9 8JS, Tel, 01-205 8006, Personal Shoppers: 52 Tottenham Court Road, London W1P 08A, 9-6 Mon-Set.

WW-128 FOR FULL DETAILS

COLOUR TELEVISION SERVICING

-Second Edition

Gordon J. King

TEng (CEI), R. Tech Eng, MIPRE, FISTC, FSCTE, MAES,

- ★ This new edition takes into account the improvements in techniques since the first edition was published
- ★ Covers the servicing of PAL receivers in a down-to-earth manner and with the minimum of mathematics.
- ★ Contains a new fault-finding procedure chart that is also printed as a pull-out four-colour wall chart.

£4.40 0 408 00137 2 352 pages Illustrated 1975

NEWNES-BUTTERWORTHS. Borough Green Sevenoaks, Kent, TN15 8PH

ONDON'S LEADING CONSULTANTS AND P.A., STUDIO AND PROFESSIONAL AUDIO EQUIPMENT



NEW TEAC 3340S INDUSTRIAL

The Teac A 3340S profes sional model is a very high quality, 4 track (separate) recorder. Operating at 7½ and 15 i.p.s. with full built-in sel-sync facility. Potential 8 input source (4 line and 4 mic) incorporating separate mixing conecho send controls
NETT PROFESSIONAL PRICE ON APPLICATION

MICROPHONES

REW Audio Contracts are able to offer the following microphones at professional prices (subject to stock), to bona-fide pro users

AKG SHURE CALREC BEYER RESLO

SONY ELECTROVOICE **DAN GIBSON** SENNHEISER SNS Radio Microphone

Phone for a fantastic quotation!

AMCRON AMPLIFIERS Sole London **Distributors**

AMCRON D150 100 + 100W rms AMCRON D60

40+49W rms AMCRON VEX2 Electronic Crossover

AMERON DESIGNA

NEW MODEL MGOO 750W rms mono Phone for Lowest PROFESSIONAL PRICES



REW Nett Pro Price £99 + VAT

BRITAIN'S WIDEST RANGE OF MIXERS All models ex stock SPECIAL OFFER **FAMOUS MIXER**

This high quality inexpensive 4/2 mixer incorporating 3 band eq, pan pots, faders, limiters and echosend controls make it a good starting point for the basic mini studio set

R.R.P. £139+VAT Power supply extra

ALLEN & HEATH POP MIXER 16/2. ALLEN & HEATH MINI MIXER 6/2. ALLEN & HEATH MON MIX. BOX 5/2. SOUND-CRAFT 12/4. SOUND-CRAFT 16/2. ALICE AD62 6/2. AUDIO TECHNICS MM42 4/2. SONY MX16 8/4. LAMB PML422 4/2 (PROVISION FOR 8/4).

SOUNDCRAFT 12/4

Just arrived-12/4 Recording Console Just arrived – 12/4 Recording Console which is built into a teak case, incorporating 12 input and 4 output channels, output limiters, and full monitoring facilities. All input and output connectors are Switchcraft (XLR equiv.) except line input which are ¼ pack, 200 ohm mic. inputs are balanced. 4 band E.Q.; if /b send only send of the send send; echo send; pfl; channel switch; pan pots and faders



NETT PROFESSIONAL PRICE AN APPLICATION

NEW TRADE PRICE LIST JUST OUT — SEND FOR YOUR FREE COPY NOW

lideo Contracts, 10-12 High St., Colliers Wood, London SW 19. Tel:01- 540

WW- 135 FOR FURTHER DETAILS

DIGITAL CLOCK


£9.56 Inc. VAT, Post & Packing

MATCHED CHIP & DISPLAY

DISPI AY Only Price £6.36 Inc. VAT

FUTABA 5-LT-01. 7 SEGMENT

Phosphor Diode. 12.5mm Digit AM/PM and colon



CHIP Only Price £5.50 Inc. VAT

CALTEX CT7001, MOS LSI

28/30/31 Day Calendar 24-hour Clock Snooze Alarm Clock Radio Feature Easily Settable Counters



TRANSFORMER - £2,50 INC. VAT

Payment with order

IMTECH PRODUCTS LTD. IMP HOUSE, ASHFORD ROAD, ASHFORD, MIDDX.
Telephone: Ashford 44211

Telex: 936291



Latest transistorised Telephone Amplifier is completely automatic with detachable plug-in speaker. Placing the receiver on to the cradle activates a switch for immediate two-way conversation without holding the hand-set. Many people can listen at a time. Increase efficiency in office. shop, workshop. Perfect for "conference" calls: leaves the user's hands free to make notes, consult files. No long waiting, On/Off switch, volume control. Model with tape-recording facility £13.95 + VAT £1.12. P. & P. 70p. C.W.O. 10-day price refund guarantee. C.W.O. 10-day price refund guarantee.



This NEW, versatile De Luxe 4-Station Transistorised. Intercom (1 Master and 3 Subs) for desk or wall mounting can solve your communication problems instantly. Effective range 300ft. Call/talk/listen from Master to Subs and Subs to Master. With selector switch. Ideally suitable for office, shop, home or surgery. Adaptable for Mains. Complete with three 66ft. connecting wires and accessories. On/Off switch volume control. P. & P. 75p.

WEST LONDON DIRECT SUPPLIES (W/W)

169 Kensington High Street, London W.8



POST OFFICE TYPE 3000 AND 600 BUILT TO YOUR OWN SPECIFICATIONS AND REQUIREMENTS. THE BEST KNOWN OF ALL RELAYS WITH A LARGE, VARIETY OF CONTACT ARRANGEMENTS. KNOWN THROUGHOUT THE WORLD. COMPLETE BANKS OF CONTACTS MADE TO ORDER AND COMPONENT PARTS SUPPLIED. MIGHEST QUALITY AT COMPETITIVE PRICES WITH A QUICK DELIVERY SERVICE. QUOTATIONS BY RETURN HOME AND OVERSEAS. WE ARE NOW ABLE TO SUPPLY FROM STOCK A LARGE NUMBER OF RELAY SETS AND SELECTORS WITH A VARIETY OF TYPE 300 RELAYS AND ASSOCIATED COMPONENTS ALL MOUNTED IN CASES WITH COVER. VARIOUS PRICES FOR MINIATURE UNISELECTOR P.O. Type 201a. 12 outlets. 2 Dringing, Inno-bridging wipers. This compact ratched driven 3-level selector is of unique design and occupies no more space than a standard 3000 pe fieldy. Exod ea. Available from stock a complete range of G.E.C. Miniature Sealed and Evicacy per fieldy. Exod ea. Available from stock a complete range of G.E.C. Miniature Sealed and Evicacy per fieldy. Exod ea. Available from stock a complete range of G.E.C. Miniature Sealed and Evicacy per fieldy. Exod expenses and type 100 AM 2 c 53 ohms. P.O. TYPE TERMINAL STRIPS of (par row of 25 terminals) 5 x 20 (five rows of 20 terminals). These are double sided terminal strips assembled in movided sections and mounted one above the other on a moulded fanning strip. P.O. TYPE 316 TELEPHONE PLUGS on 8 ft. cord 66p ea. Type 201 on 4ft. 6in. cord 25p ea.
P.O. FLAT TYPE 4-WAY JACKS 25p ea., 6:way 40p ea.
2 POINT (FRANIC TYPE JACK PLUGS with bakelite screw on cover 15p ea.
BALANCED ARMATURE HEADPHONES 1600 ohms Type DHR E2 pr. 200 available at special price.
INTERNAL TELEPHONE EXTENSIONS S.1.C. Deltaline Interphone for instant communication, very

price.
INTERNAL TELEPHONE EXTENSIONS S.T.C. Deltaline Interphone for instant communing the state type of handset and push-button unit. £8.50 ea. Master station available All prices shown are carriage paid U.K. only but subject to VAT at the standard .


L. WILKINSON (CROYDON) LTD., LONGET HOUSE LONGLEY ROAD, CROYDON CRO 3LH. Phone 01-684 0236. Grams: WILCO CR.

Magnat

From the TURBO (built in power amplifier — 375w music power per enclosure LED power output display four speaker system (10" x 12" x 25" high) to the TWIN (45w power handling in an enclosure approx. 9" x 11" x 15" high), our six loudspeakers offer a range of specifications and sizes to suit every situation.


All speakers carry a no nonsense 3 year guarantee.

Please send for literature to



TELEPHONE: PENN (049 481) 4615

WW-125 FOR FURTHER DETAILS



MEMOREX TDK /Jafa **POST FREE ON BASF SCOTCH ORDERS OVER £10** **** LEADING BRANDS OF CASSETTES - REPLACEMENT GUARANTEE **** BASE SUPER S/M PLASTIC SNAP PACK ONE 1 10 ONE 10 ONE 10 ONE 10 ONE 10 £4.35 £6.20 £7.90 £0.88 £1.18 £1.47 £0.57 £0.79 £1.06 £0.46 £0.65 £0.87 £5.60 £7.80 £10.50 £14.85 PLASTIC SNAP PACK ONE 10 ONE 10 ONE 10 ONE ONE 10 £0.71 £8.90 £0.61 £0.94 £9.35 £0.87 £1.27 £12.60 £1.17 **** LEADING BRANDS OF TAPES - FULLY GUARANTEED **** LOW NOISE REEL TO REEL TAPES LONG PLAY 10 5" 900" 5%" 1200" 7" 1800" £15.00 £17.50 £23.00 £17.90 £22.76 £25.50 £1.34 £12.90 £2.10 £20.50 DOUBLE PLAY ONE 10 ONE 10 ONE 5" 1200' 5¼" 1800' 7" 2400' £1 80 £17.75 £2.40 £2.57 £25.00 £3.00 £2.85 £28.00 £3.35 £22.76 €1.48 £14.00 £1.52 £14.49

Prices shown include VAT at 8%, but are subject to change without notice. Mall Order Only — Cash with order. Offers apply to U.K. Mainland only. Add 15p for postage & packing for orders under £10.

10

ONE

TRIPLE PLAY

b" 1800' 5¾" 2400' 7" 3600'

101/1 3600' LP NAB 101/1 4200' LP NAB or CINE

£28.52 £32.50

£28.52 £35.95 £51.92

62.60

ONE

€25.00

10

£2.20 £21.00 £2.60 £28.50

10

ONE

€4.82 €46.00 €5.20 £49.00

CITY AUDIO STRAND HOUSE, GREAT WEST ROAD, BRENTFORD, MIDDX

TEL: 01-560 4191
SPECIAL AUDIO & VIDEO TAPES SUPPLIED - PRICES ON REQUEST



ANY MAKE-UP OR COPY QUERIES CONTACT JOHN GIBBON 01-261 8353




HAMWORTHY, POOLE, DORSET.

ppointments

Advertisements accepted up to 12 noon Monday, November 3rd, for the December Issue subject to space being availa-

DISPLAYED APPOINTMENTS VACANT: £6.99 per single col. centimetre (min. 3cm). LINE advertisements (run on): 99p per line (approx. 7 words), minimum three lines. BOX NUMBERS: 40p extra. (Replies should be addressed to the Box numbers in the advertisement, c/o Wireless World, Dorset House, Stamford Street, London SE1 9LU). PHONE: Allan Petters on 01-261 8508 or 01-261 8423.

Classified Advertisement Rates are currently zero rated for the purpose of V.A.T.



Radio Officers-now you can enjoy the comforts of home.

Working for the Post Office Maritime Services really makes sense. You still do the work that interests you, but with all the advantages of a shore-based job: more time to enjoy home life, job security and good money. To qualify, you need a United Kingdom Maritime Radiocommunication Operator's General Certificate or First Class Certificate of competence in Radiotelegraphy, or an equivalent certificate issued by a Commonwealth Administration or the Irish Republic.

Starting salaries, at 25 or over, are £2905 rising to £3704 after three years service. Between 19 and 24, the starting salary varies from £2234 to £2627

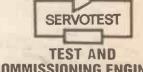
according to age. You'll also receive an allowance for shift duties which at the maximum of the scale averages £900 a year and there are opportunities to earn overtime. There's a good pension scheme, sick pay benefits and prospects of promotion to senior management.

Right now we have vacancies at some of our coastal radio stations, so if you're 19 or over, write to: ETE Maritime Radio Services Division (R/B/11), ET 17.1.1.2., Room 643, Union House, St. Martins-le-

Grand, London EC1A 1AR.

Post Office Telecommunications





COMMISSIONING ENGINEER

Servotest Limited, leading manufacturers of electro-hydraulic servo equipment, have vacancies for competent engineers to work in testing, commissioning and servicing.

Some travel is involved, both in the U.K. and abroad. The successful candidates will have a sound practical and theoretical electronics background with a knowledge of several of the following:

knowledge of several of the following:

Analogue circuits using integrated and discrete components; operational amplifiers, simple digital circuits, servo systems, hydraulics.

Appropriate qualifications would be HNC, C&G Radio and Television, etc. The ability to work without supervision and to deal with customers at all levels is essential. Applicants must hold a current driving licence. Salary around £3,500 p.a.

Telephone for interview.

Servotest Limited

Sarsfield Road, Perivale

Sarsfield Road, Perivale Middlesex UB67AA Tel. No. 01-998 1552

4510

RADIO OFFICERS See a different world with us.

Because our job is to keep the ships of the Royal Navy supplied with fuel, stores and equipment wherever they happen to be, RFA ships tend to operate off the beaten track of commercial shipping lanes. As a Radio

Officer on one of our ships you will visit ports rarely frequented by other merchant fleets; and you'll enjoy the social and sporting facilities laid on for RN Officers. Yet you remain firmly civilian.

You need a 1st Class P.M.G. or M.P.T. General Certificate or (with previous sea experience) 2nd Class P.M.G. Certificate and D.O.T. Radar Maintenance Certificate. You'll find that service with us offers

considerable technical challenge, as our ships have a more extensive communications fit than is usually found in commercial vessels.

> Basic pay: at least £3,370 for less than 6 months sea service, at least £3,921 for more than 6 months sea service.

depending on qualifications and experience Regular increases thereafter. Promotion can lead to salaries of £7,000 and more.

* Leave: 183 days per annum served.

* Study leave on full pay.


* Generous sick leave and welfare arrangements

* Non-contributory personal pension scheme.

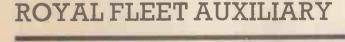
* Special training courses on full pay.

* Opportunities for wives to travel.









Appointments 100

VHF/UHF TELEVISION INSTALLATION ENGINEERS

(Spain)

Well qualified and/or highly experienced INSTAL-LATION ENGINEERS are invited to apply immediately for INTERVIEWS IN ENGLAND to fill THREE IMPORTANT VACANCIES leading to senior positions in Spain.

The posts are based in Madrid but knowledge of Spanish, though desirable, is not essential because the equipment being installed is of an international nature.

Please write today to: CARLOS SYMMES, Engineering Manager 29 The Rookery, Balsham CAMBRIDGE CB1 6EU, England.

and send brief summary of experience and qualifications.



NORTRON of Spain

Designers and Manufacturers of TV and FM Broadcast Equipment

(4923)

REPRESENTATIVE REQUIRED

One time opportunity exists for a suitable candidate for this excellent job offered by a leading West German Manufacturer of Electronic Components.

Applicant must be able to prove some technical qualifications, should have good connections into Radio, Television and Electronic Industry and be willing to call on customers in any part of UK.

As this appointment carries with it a directorship at a later date in an already well-established agency, he must also be capable of working entirely on his own initiative and look after the administrative side of the Company.

German an advantage but not a necessity.

Salary and other remunerations subject to negotiation.

Write to Box No. WW 4974.

MUSIC RECORDING ENGINEER

A major overseas studio has a vacancy for a Chief Recording Engineer.

The successful applicant will take charge of a studio complex fitted with the world's latest and most sophisticated equipment for the multi-track recording and mixing of Pop Music. He will have had at least 5 years' experience in professional Music Recording Studios, of which at least two years will have been spent as a balance and mixdown engineer. A knowledge of Electronics and maintenance techniques, although not essential, will be an advantage.

This is a Senior position and carries a top salary plus exceptional fringe benefits, therefore only top people in this field need apply.

For further particulars apply to Box WW 4986.

G. R. INTERNATIONAL ELECTRONICS LTD.

is seeking

ELECTRONICS ENGINEERS

These positions are as members of a busy Engineering Department engaged on a variety of projects, but with particular emphasis on audio and audio-visual consumer items. Duties will encompass design and the control of build and commissioning of in-house test equipment for sub-assemblies and finished products, with prospects of increasing involvement in product design work.

Applicants should ideally be qualified to H.N.C. standard or better, but this requirement might be waived for anyone able to offer a sufficient degree of practical experience coupled with enthusiasm and integrity. There are good prospects of advancement for hard-working and ambitious engineers who would like the opportunity to aid the successful growth of new product activities.

The Company is currently 300 strong, embarked on a major programme of expansion, and based in one of the most attractive parts of Central Scotland. The social and sporting amenities and general living environment of Perth are outstanding and assistance is offered with re-housing and removal costs.

Good salaries will be offered, consistent with age and experience.

Please apply in writing for interview, giving details of age, marital status, qualifications (if any), experience and current salary, to:

Mr. J. Bandeen, Executive Director Administration GR INTERNATIONAL ELECTRONICS LTD. Almondbank, Perthshire PH1 3NQ

Interview expenses would be fully reimbursed.

pointments

HER MAJESTY'S GOVERNMENT **COMMUNICATIONS CENTRE**

HANSLOPE PARK, MILTON KEYNES MK19 7BH

has vacancies in the following fields of R & D work:

(a) VHF/UHF COMMUNICATIONS EQUIPMENT DESIGN

ACOUSTICS

- (d) GENERAL CIRCUIT DESIGN ANALOGUE, DIGITAL
 (e) STATISTICS/OPERATIONAL ANALOGUE, DIGITAL

STATISTICS/OPERATIONAL ANALYSIS

- RELIABILITY FROM COMPONENTS TO OVERALL SYSTEMS
- SMALL SCALE MECHANICAL ENGINEERING -HYDRAULICS/SMALL MECHANISMS

Post (e) will be in London and will attract London allowance of £410 p.a. Appointments will be made within the grades of:

£2149-£3527 (Candidates under age 27)

Qualifications:- (a)

Scientific or Engineering Degree

or (b)

Degree standard membership of a

Professional Institution

HNC or HND in a scientific or engineering subject or equivalent qualification.

Higher Scientific Offi

£3254£4454 (Candidates underage 30)

Qualifications:

As for Scientific Officer, with the following experience since qualifying:

(a) Candidates with 1st or 2nd class honours degree or equivalent qualifications - at least 2 years post graduate experience.

(b) Other Candidates - at least 5 years of appropriate experience

Senior Scientific Officer

£4185-£5778 (Candidates at least age 25 and under age

Posts (c) and (e) only.

Qualifications:

1st or 2nd class honours degree in a scientific subject and a minimum of 4 years appropriate post-graduate exper-

For further details and application form please write to:

Administration Officer **HM Government Communications Centre** Hanslope Park Hanslope MILTON KEYNES MK19 7BH

Looking

new job?

Perhaps we can help!

We have regular contact with hundreds of electronics and electrical companies needing qualified electronics engineers and technicians and TV service engineers.

We can, therefore, help you to find an interesting and well paid job. All you need to do is to return the coupon below or give us a ring. Our service is confidential and costs you nothing.

TJB Technical Services Bureau, 3A South Bar, Banbury, Oxfordshire. Banbury (0295) 53529



Technical Services Bureau is a division of Technical & Executive Personnel Ltd and is solely concerned with job placement in the Electronics and Electrical Industries

Please sen	d me a	an ''Z	App	licat	ion	for	Reg	istra	tion"	form
NAME .										
ADDRE	SS						* 10 * * *			
										(4519

C.A.T.V.

Television Communal Aerial Systems

We are acquiring an increasing volume of business in this field including many very long term contracts, and we are seeking to expand the range of our activities. Consequently, we have immediate requirements in London, Leeds and Birmingham for engineers with good practical experience and ability in any of the following aspects of the work:—

System Design
Planning and Estimating
Project Control
Installation Supervision
Test and Commissioning

Duties are varied and interesting, with frequent opportunities for travel, and for acquiring experience in new fields. Enquiries and application for interviews will be treated in strict confidence, and should be sent to:—



The General Manager, British Relay (Electronics) Limited, 41 Streatham High Road, London SW16 1EP. Tel. 01-677 9681.

4990

We know some of the best jobs in the £2000-£5000 p.a. bracket. But do we know about you?

Unless you fill in this coupon and post it off to us, there are hundreds of rewarding jobs you'll never get to hear about. You'll either miss them reading your paper or they just won't be advertised. And all you needed to do to be considered as a candidate was to have your name entered on our register. It costs you nothing but a 7p stamp and could make all the difference to your future. What are you waiting for?

langdowne fippointments Register Find out more by writing to Stuart Tait, Lansdowne Appointments Register, Design House, The Mall, London W5 5LS. Tel: 01-579 6585 (any time --24 hour answering service).

Please send me a full explanation of your free service.

Name_____Address_____

WW 15/10

Northampton Borough Council

ENGINEERING DEPARTMENT

Area Traffic Control

A comprehensive Area Traffic Control scheme is being installed in the expanding town of Northampton and is due to be commissioned in Summer 1976. The system will comprise a dual computer system connected by data transmission links to on-street traffic signal; pelican crossing and flow detector equipment, together with closed circuit television for surveillance purposes. The following specialist post is to be filled on the Council's permanent establishment:—

Engineering Assistant

(Systems-Hardware) £2922-£4095 p.a.

For the implementation of contracts for the provision of computer equipment, CCTV and traffic signals, the day-to-day running of the ATC system and design of hardware for future extensions to the system. Applicants should have a degree in electrical engineering or a directly relevant discipline and have at least one year's experience in an appropriate field.

The successful applicant will join an enthusiastic team who are at present working on all aspects of the installation and commissioning of the Area Traffic Control system and associated traffic signals; and must be prepared to assist in associated fields as the workload demands.

Starting salary will be commensurate with experience and qualifications. Assistance with housing and removal expenses, temporary lodging or travelling allowance in approved cases.

Further details and application forms from the Chief Executive (Personnel), Northampton Borough Council, 61 Derngate, Northampton NN1 1UU. Telephone: Northampton (0604) 34881 ext. 583.

Closing date for applications: 31st October, 1975

UNIVERSITY OF LONDON INSTITUTE OF EDUCATION

ELECTRONICS

TECHNICIAN - GRADE 5

The Department of Child Development and Educational Psychology seeks a second technician to set up and run a modern electronics workshop in the Institute's new building; pleasant working conditions. Experience in maintaining psychological and/or physiological equipment and in general workshop practice desirable, together with some ability to advise on and construct special purpose equipment as needed. The appointment is to commence as soon as possible. Salary £2849£3305, including London Allowance.

Further details and application forms from The Secretary, University of London Institute of Education, Malet Street, London WC1E 7HS, quoting ref. Tech/CDEP. Completed applications required by 30 October.

(4517

Technical Officer

Telegraph Engineering

There is a vacancy in the Telegraph Services Department of British Airways for someone with extensive experience in modern telegraph engineering. The chief responsibility is with the development of new projects. Thus there is involvement at all stages from initial assessment of a user's technical requirements, through systems planning, development and progress chasing, up to acceptance testing and hand-over. Associated with this is the drawing-up of technical specifications, writing of documentation, and staff training where necessary.

Useful experience would therefore include traffic evaluation, written specifications, instructions and reports, and the drawing of circuit diagrams. There is considerable liaison with both user and communications departments within British Airways, and certain organisations outside, which involves some travelling, normally within the United Kingdom.

Applicants should be qualified to City and Guilds Intermediate Certificate at least, or its equivalent in relevant subjects. They should be familiar with telegraph engineering practices, message-switching networks and line disciplines, with experience on modern mechanical/electronic telegraph and teleprinter equipment and semi-intelligent video terminals.

The post is based at Heathrow Airport and carries a starting salary of £3483 per annum including London Allowance. Other benefits include a contributory pension scheme, sports and social facilities and opportunities for concessional holiday air travel worldwide.

Please write or phone 897 5602 or 5329 for an application form, quoting reference 509/ /MA to: Manager Selection Services, British Airways, PO Box 10, Heathrow Airport - London, Hounslow, Middlesex TW6 2JA.

British airways



UNIVERSITY OF THE
WITWATERSRAND,
JOHANNESBURG
BERNARD PRICE INSTITUTE OF
GEOPHYSICAL RESEARCH

RESEARCH OFFICER (SEISMOLOGY)

Applications are invited for appointment to the above post for 3 years in the first instance. Experienced science or engineering graduate is required for crustal structure investigations, based mainly on explosive energy sources including the initial planning, execution and analysis of data from refraction and reflection profiles. Results obtained may be used for a higher degree. Starting salary on the scale R6300 x 360 — R9180 according to qualifications and experience.

The University offers an annual vacation savings bonus, pension and medical aid facilities.

The policy of the University is not to discriminate in the appointment of staff or the selection of students on the grounds of sex, religion, race. colour or national origin. Applications giving full personal and career details, including the name and addresses of 3 persons who may be called upon to act as referees, should reach the Registrar, University of the Witwatersrand, Jan Smuts Avenue, Johannesburg, not later than 19th November, 1975.

University of Birmingham

ELECTRONICS TECHNICIAN

required for Department of Physics, to work with the High Resolution Spectroscopy Group, constructing and maintaining electronic instruments. The group is carrying out research work in laser spectroscopy and solar physics. O.N.C. or City and Guilds Final in electronics preferred with some experience.

Salary on scale £2013 to £2343 p.a.

Ref: 113/C/876

Apply

Assistant Secretary
Personnel Office
University of Birmingham
P.O. Box 363
Birmingham B15 2TT



Telecommunications Technician

IBM Information Services Limited at Havant, Hampshire, is responsible for the installation and maintenance of the Company's internal telecommunications network. It provides international access to the USA, Europe and Middle East for a complex network of voice, telegraph and on-line data systems.

A vacancy exists for a Telecommunications Technician to work on the operational installation and maintenance of this network. The job is Havant based with occasional international travel when on-site support of our overseas installations is necessary. Applicants should have experience or knowledge of FDM, TDM or Datel techniques and of telegraphic and data transmission systems from 50 baud upwards. They should be educated to HNC, City and Guilds or equivalent standard and be prepared to work a rotating shift covering the hours between 7.00 a.m. and midnight. We offer good starting salaries plus a premium for working shifts, a comprehensive employee benefits scheme, generous assistance with removal expenses and an opportunity to live in one of the most pleasant parts of the south coast.

Please send details of age, experience and qualifications to Mrs. Jill Christison, Personnel Officer, IBM Information Services Limited, P.O. Box 11, Langstone Road, Havant,

Hampshire PO9 1RQ.

Quoting Ref: WW/92485.

4997

Avery-Hardoll

Manufacturers of Meter Pumps for Petrol and Fuelling Equipment for Aircraft, require a

TECHNICAL SERVICE ENGINEER

to reside in South East of England (South of Thames and East of Bournemouth) the successful applicant, who has reached ONC in electrics or electronics and preferably has had experience in electro-mechanical servicing.

The duties are concerned with the commissioning, diagnosis of faults, and rectification of electronic equipment associated with liquid flow measuring devices, mainly on readout and control.

Permanent staff position with a Company car, four weeks' holiday after one year of service, contributory pension scheme,



Please write with brief details of experience to date to:

Personnel
Manager
Avery-Hardoll Ltd.
Downley Road
Havant,
Hants PO9 2NW

4513

ELECTRONIC ENGINEERS

Design, R & D and Technical Authors permanent and contract. Always



Technical Reserves

362 Euston Road London, NW1 Tel: 388 1609

(4518

THE POLYTECHNIC OF CENTRAL LONDON SCHOOL OF ENGINEERING AND SCIENCE DIVISION OF ENGINEERING

TECHNICIAN Grade 3 £2424-£2754

to join a small team investigating digital navigation receivers. The applicant should have some experience with digital integrated circuits for this expanding research programme. Apply to The Establishment Officer, PCL, 309 Regent Street, London W1R 8AL. 01-580 2020 Ext. 212.

(4972)

Technician

£2,737 - £3,382

The Independent Broadcasting Authority, which is responsible for independent television and independent local radio requires a technician who will operate and maintain a wide range of broadcast television equipment and arrange viewing sessions for internal departments. Other duties include driving, rigging and operating equipment aboard the mobile video tape recorder vehicle for lecture and exhibition support.

You should have some relevant experience and may currently be studying for a recognized electronics engineering qualification to ONC or HNC level. The post will provide an excellent opportunity to acquire knowledge of television and radio equipment in studio techniques.

Starting salary will be within the above range according to experience and qualifications.

The post is based at our modern offices in London – opposite Knightsbridge Underground Station but visits to the Authority's technical centre near Winchester and to Programme Company studio centres to assist in code of practice measurements will also be required.



Please apply for an application form either by telephoning 01-584 7011 extension 390 or, if you prefer, by writing to:
The Establishments Officer,
Independent Broadcasting Authority.

Independent Broadcasting Authority, 70 Brompton Road, London, SW3 rEY.

4978

FOREIGN AND COMMONWEALTH OFFICE

COMMUNICATIONS DIVISION

has vacancies for

Communications Technicians

Central London and North Bucks

installation at missions overseas.

With experience of telegraph and line equipment maintenance, to work in UK and also on PABX

North Bucks

Successful applicants will be mainly employed on watchkeeping duties at Wireless Telegraphy Transmitting stations in North Buckinghamshire. The duties will consist of maintenance of modern HF transmitters up to 10 kW rating, drive equipment including synthesisers, telegraphy logic panels and UHF link equipment. In addition, there are also a small number of posts requiring short trips abroad.

Minimum qualifications required: City and Guilds Intermediate Certificate in Telecommunications or its equivalent.

SALARY is according to age, e.g. £2450 per annum at age 21; £2675 at age 23; £2905 at age 25 (or over on entry), rising by annual increments to a maximum of £3385 per annum. The appointments attract 4 weeks' paid holiday and prospects of pensionable employment.

For further details and application form

Recruitment Section, Foreign and Commonwealth Office, Hanslope Park, Hanslope, Milton Keynes MK19 7BH.

4973



CAPITAL APPOINTMENTS LTD

FIELD SERVICE ENGINEERS (ELECTRONICS)

If you're not earning over £3,500 p.a. plus a car — then you had better contact us!

34 Percy Street, London, W.1 01-636 9659 (day) or 550 0836 (evg.)

SERVICE ENGINEER

NUCLEAR AND CLINICAL

An additional engineer is required to join our present enthusiastic team in this expanding field. A thorough knowledge of digital electronics is essential and experience in the Nuclear counting field would be desirable. The successful applicant could expect not less than £3000 p.a. plus Company VOLVO car. 4 weeks' holiday profit sharing bonus scheme. Applicants must be resident within 20 miles Greater London or prepared to move.

Application forms from Service Manager.

L.K.B. Instruments Ltd. 232 Addington Road Selsdon, South Croydon Tel: 01-657 8822

(4984

Opportunities for Electronics Engineers

To change to wider fields of electronics — join the EMI Service Team at Hayes.

Vacancies exist on repair and calibration of a wide range of electronic test gear including oscilloscopes, DVMs, pulse generators, power supplies etc.

Also

Servicing and commissioning closed circuit television equipment including cameras, VTRs, Monitors etc.

Applicants should have at least 5 years practical experience.

These positions offer varied and interesting work. Attractive starting salaries, subsidised lunches, 4 weeks holiday and excellent sick pay and pension schemes.

For further details telephone or write to:- M. Ford, 01-573 3888, Ext. 2167, EMI Service, 254 Blyth Road, Hayes, Middlesex.



The international music, electronics and leisure Group.

(4926

SENIOR **TELEVISION** TECHNICIAN

For Educational Television Unit at Guildford County College of Technology.

The Unit operates a well-equipped closed-circuit television studio and mobile system producing and distributing educational material for use within the College and elsewhere in the County.

To be responsible to the Senior Lecturer in Charge for the daily operation and maintenance of black and white television equipment, including cameras, monitors, vision and sound mixers, video tape recorders, etc.

Candidates should preferably have had practical experience with vidicon cameras and helical-scan recorders. An interest in photography is desirable, but not essential.

Salary £2307-£2709 or £2709-£3033 (inclusive) depending on qualifications and experience plus a qualification allowance where appropriate

Application form and further particulars obtaining on receipt of S.A.E. from the Vice Principal, Guildford County College of Technology, Stoke Park, Guildford, Surrey.



(4509

PATE PARK AIR ELECTRONICS

RF DESIGN ENGINEER

Our planned Company expansion has created an opportunity to join our team engaged on the design of VHF Transmitters and Receivers for use in the Airports of the World.

The man we are looking for must be keen to work as a member of this specialist team and be prepared to take the responsibility of working on the project as a whole. He will be formally qualified and will have had really relevant experience in our field. Reporting to the Development Manager he will be keen to progress' his career in the expansion phase the Company is entering at the moment.

Salary will be in line with the job responsibility. There is an excellent contributory pension scheme, World Wide Air Fare rebates for holiday travel, and relocation assistance will be given.

If you would like to work for a small company which offers career prospects and big company benefits in this pleasant rural area, please contact Clive Picking at:



Ryhall Road, Stamford, Lincolnshire, England Telephone: Stamford 2187 Member of the International Aeradio Group



Well-organised German enterprise working on the sector loudspeaker chassis and accessories is looking for an

ACTIVE REPRESENTATIVE

with good contacts to manufacturers and relevant quarters of special commerce.

We supply loudspeaker chassis for all applications such as Hi-Fi, Ela, bass guitars, autocars, frequency converters; also fabrics for loud-. speakers.

Please contact us quoting Box No. WW 4915



Opportunities in the **ELECTRONICS**

Men with analogue or digital qualifications / experience seeking higher paid posts in: TEST - SERVICE - DESIGN -SALES

Phone: Mike Gernat, Ref. W.W.

NEWMAN APPOINTMENTS 360 Oxford Street, W.1. 01-629:0501

UNIVERSITY OF THE WITWATERSRAND, **JOHANNESBURG** BERNARD PRICE INSTITUTE OF GEOPHYSICAL RESEARCH

ELECTRONICS ENGINEER OR TECHNICIAN SEISMOLOGY

The successful applicant will be expected to maintain and take responsibility for the Institute's sophisticated system for replay and digitising of seismic tapes. Furthermore he will be responsible for the mobile seismic replay laboratory during field programmes. Salary scale will be R6300 x360 -

The University offers an annual vacation savings bonus, pension and medical aid facilities.

The policy of the university is not to discriminate in the appointment of staff or the selection of students on the grounds of sex, religion, race, colour or national origin. Applications giving full personal and acreer details, including the name and addresses of 3 persons who may be called upon to act as referees, should reach the Registrar, University of the Witwatersrand, Jan Smuts Avenus, Johannesburg, not later than 19th November, 1975.

(94)

ELECTRONIC & MECHANICAL TECHNICIANS

(PERMANENT) NIGHT WORK) Phonodisc Limited, part of the International Polygram Group of Companies, manufactures and distributes records and pre-recorded tapes for the Marketing Companies whose labels include Philips, Polydor, DGG, Contour and many others.

We are in urgent need of an **ELECTRONIC TECHNICIAN** to join a busy team of technicians engaged in the servicing of professional high speed tape duplicating, disc cutting and ancillary equipment, incorporating NOBIT and TTL logic.

A City and Guilds qualification (or equivalent) is desirable and experience in the Hi-Fi field meeting industrial professional standards is an advantage.

We also need a MECHANICAL TECHNICIAN who has served a five year apprenticeship as an instrument maker and has five years' experience servicing and maintaining complex light production machinery. Preference will be given to technicians with some electrical knowledge and experience with electro-mechanical devices.

The wage for both positions is £82.76 per five night week with the prospect of extra after a satisfactory probationary period. Benefits of service include an annual bonus, staff discount shop, 4 weeks holiday, subsidised canteen, a sick pay and pension scheme.

For further details and an immediate interview please write or telephone:

Peter Garfield, Record Works, Phonodisc Limited Walthamstow Avenue, London, E.4. Tel: 01-527 2256



OPENINGS IN

ELECTRONICS

TO £5000

Experienced Personnel urgently required for a variety of current vacancies, ring now for confidential free service.

TUDOR APPOINTMENTS

11 Muswell Hill London N10 3TH Tel: 01-444 9121

450

SUNDERLAND POLYTECHNIC FACULTY OF ENGINEERING

RESEARCH ASSOCIATE

(Salary scale: £2,591 x £126 (2) — £2,843)

Applicants should be good honours graduates in Electrical Engineering Computer Systems or an allied field. The research, which is in the area of image analysis by mini-computer, is jointly sponsored by the Polytechnic and Joyce Loebl Ltd.

The appointment is for three years, subject to satisfactory progress, and candidates will be expected to register for a higher degree. A range of computers will be available for the project.

An application form may be obtained from the Personnel Officer, Sunderland Polytechnic, Chester Road, Sunderland SR1 3SD, and should be returned as soon as possible.

TELECOMMUNICATIONS ENGINEERS

Going to the Middle East with IAL/Lockheed makes a lot of sense right now

Here's why. £6,500 p.a., free of local tax for a start. £2,000 bonus at the end of your $2\frac{1}{2}$ year contract is another happy thought. Free accommodation, free life & medical insurance and generous home leave make the actual take-home pay a very warming prospect. Especially with things as they are at home.

One of our contracts in the Middle East needs degree, or equivalent, standard engineers with relevant experience in

telecommunications. They will analyse the various performance characteristics of both radio and wire communications equipment and systems, and submit reports and recommendations. Equipment training will be given where necessary.

Apart from the money it's invaluable experience in a tough environment which will say a lot in your favour when you get back.

If you'd like to make a profitable decision about the next $2\frac{1}{2}$ years, please contact John Davies now at

International Aeradio Limited, Aeradio House, Hayes Road, Southall, Middlesex. Tel No: 01-571 1808.



TECHNICAL

If you are an electronic engineer or technician with an interest in writing on electronics, you may be the man we are looking for to join the editorial team of Wireless World. We have a vacancy for someone with an industrial background and practical experience of amateur radio communication. A wide interest in radio and electronics is essential, as is the ability to write good English quickly. Preferred age is around 25.

Please write briefly in first instance to:

wireless world

The Editor
Wireless World
Dorset House
Stamford Street
London SE1 9LU

(4922

ARTICLES FOR SALE

Economise on Semiconductors

All prices include VAT

★ Low Price CMOS

★ Low price DIL sockets

* Lower Price 741C

* Plastic 3 terminal Regulators

	1+ 10+ 25+		1+	25+		1+	25+
709C + data 8 pin OIL	38 36 34	7400	14	12	4000	18	17
723C + data 14 pin OIL	70 68 64	7402	14	12	4001	18	17
741C + data 8 pin DIL	26 25 24	7403	14	12	4002	18	17
748C + data 8 pin OIL	39 37 35	7404	16	13	4006	102	95
NE555 + data 8 pin DIL	48 47 46	7405	16	13	4007	18	17
CA3046 14 pin DIL	84 81 77	7410	14	12	4008	102	95
TDA 1405 5v 650mA	80 76 74	7413	29	24	4009	50	46
T0A1412 12v 500mA	80 76 74	7420	14	12	4010	50	46
TDA1415 15v 450mA	80 76 74	7430	14	12	4011	18	17
80107, 108, 109	41 10.5 10	7442	64	54	4012	18	17
8C182. 184	12 11.5 11	7447	90	80	4013	50	46
80212, 214	13 12.5 12	7473	30	25	4014	90	82
H-P 0.2" LED red	19 18 17	7474	32	26	4015	90	82
H-P 0.125" LED red	18 17 16	7476	32	26	4016	50	46
DIL Low profile 8	11 10 9	7486	32	26	4017	90	82
Sockets 14	12 11 10	7490	48	39	4020	97	88
Sockets 16	13 12 11	7492	55	50	4023	18	17
0000000	10 12 11	7493	48	39	4024	68	62
		74121	34	28	4025	18	17
		1			4027	50	45
					4028	78	71
BC109C 11	BZYB8C	IN914		5	4030	50	43
BC177 21	3V3-15V	12 IN400	1	5	4040	93	84
BC179 22	2N3702	12 IN400	2	6	4042	74	67
BF244B 30	2N3704	13 IN400	4	7	4046	117	107
BFY51 18	2N3708	10 IN414	8	4	4049	50	45
	2N3055	49			4050	50	45
					4068	18	17
					4071	18	17
AY-5-1224 16 pin OIL clo					4078	18	17
Clock kit IC + 4 digits Clock kit IC + 4 digits, t				11.00	4081	18	17
Clock kit IC + 4 digits.	transistors & transfo	rmer		13.00	4507	50	45
TBAB10AS 7W Audio Am					4511	138	126
TCA940 10W Audio Amp					4518	109	99
TA0100 Radio IC + IF fi	iler + data			1.70	4520	109	99
Carbon film resistors 1/41	W 5% E1Z, 1.2 es, 1	U 11p, 100 9	p.		4527	138	126

By return service. P&P 10p (UK). SAE enquiries, lists. Schools, Colleges supplied

SILICON SEMICONDUCTOR SERVICES
41 Dunstable Road, Caddington, Luton LU1 4AL

ELECTRONICS DEVELOPMENT ENGINEER

required to assist in the design, development and maintenance of specialised instrumentation covering a wide range of research projects at low and at radio frequencies. There is also the opportunity of working on thick-film circuits. Applicants should be of at least HNC standard and preferably have had experience in both linear and digital circuits and systems. Assisting in teaching laboratories is NOT involved. Salary range (grade 5 Technician) £2,849£3,305. Annual leave is 25 days plus public holidays.

Further details and application forms are obtainable from:

Mr. R. E. Webb Electronics Unit Queen Elizabeth College (University of London) Campden Hill Road London W8 7AH BRITISH MEDICAL ASSOCIATION
Department of Audio Visual Communication

ASSISTANT ELECTRONICS OFFICER

required to assist in the development and building of equipment, maintaining a small CCTV recording studio also audio recording and editing. Practical experience essential.

Starting salary up to £2766 depending on qualifications and experience.

Forward full curriculum vitae to Cyril Young, Electronics Officer, Department of Audio Visual Communication, British Medical Association, Tavistock Square, London WCIH 9JP.

ARTICLES FOR SALE

DIGITAL CLOCK CHIP, AY-5-1224, with data and circuit diagram £3.66 plus VAT, LJumbo' LED digits (16mm high) type economy DL/747 only £2.04 each plus VAT, post free Greenbank Electromics, 94 New Chester Road Wirral Merseyside L62 5AG. (83

LADDERS unvarnished 14ft lin, closed, 25ft 4in extd. £21.40 delivered. Tel: Telford 586644.

16MM B & H 631 Sound projectors c/w speaker and transformers £135. — Hilton Cine, 9 West Hill, Dartford -T. 20009. (15

C.R.T. REGUNNING PLANT. New and secondhand reconditioned training, demonstration, colour or B/W. Barretts, Mayo Road, Croydon, Surrey, CRO 2QP. (36) DISCOLIGHTS. Best. Cheapest. Reliable.
Bumper Catalogue — Aarvak, 98A(W) West
Green Road, Nil5 5NS. 01-800 8656. (23

LOW COST IC MOUNTING. Use Soldercon IC socket pins for 3 to 40 pin DILs, 70p (plus 5p VAT) for strip of 100 pins, £1.50 (plus 12p VAT) for 3 strips of 100, £4 (plus 32p VAT) for 1,000. Instructions supplied. Send for sample. Sintel, 53c Aston Street. Oxford. Tel: 0865 43203.

MUNDREDS of Dual Standard Colour TV's for sale. Contact: S. H. C. Televisions Ltd., 024-026 (Radnage) 3321. (20

VACUUM is our speciality, new and secondhand rotary pumps, diffusion outfits, accessories,, coaters, etc. Stilicone rubber or varnish outgassing equipment from £40. V. N. Barrett (Sales) Ltd., 1 Mayo Road, Croydon 01-684 9917.

60 KHz MSF Rugby and 75 KHZ Neuchatel Radio Receivers Signal and audio outputs, Small, compact units. Two available versions. Toolex, Bristol Road, Sherborne (3211) Dorset.

SURPLUS TEST EQUIPMENT AND RADIO AMATUER GEAR. Bench power suppliers 200/400 v. Precision millivolt meters, chart recorders, Vanguard, Cambridges, etc., etc., precision standards room equipment. B&H COMPONENT LTD., Dept, WW, Leighton Electronics Centre. 59 North Street, Leighton Buzzard. Beds, LU7 7EG. (05253 2316). (49

TRADE BUYERS required for selling battery type antenna amplifiers in all parts of the world. The type we make are B11-stereo VHF/FM radio, B12-VHF television, B45-UHF colour and monochrome television. Trade price £2.75.— Electronic Mail Order Ltd., Ramsbottom, Bury, Lames, England. (4882)

TERMS OF BUSINESS: CASH WITH ORDER

PLEASE FUCLOSE STAMPED ADDRESSED ENVELOPE WITH ALL ENGURRIES

ALL PRICES INCLUDE POST AND PACKING (UK ONLY)

EXPORT ENQUIRIES WELCOME. CALLERS WELCOME TUES.-SAT.

PLEASE ADD VAT. MINIMUM ORDER £1

B. BAMBER ELECTRONICS

5 STATION ROAD, LITTLEPORT, CAMBS, CB6 1QE TEL: ELY (0353) 860185 (TUESDAY-SATURDAY)

ALL BELOW - ADD 8% VAT

SPECIAL OFFER. Miniature 50 ohm coax, high quality, PTFE insulation and blue PTFE cover, solid silver-plated inner, and silver-plated braid, approx. 3mm overall diameter, (ideal for unit wiring of RF stages up to 23cms, etc.) 4 metres for 50p.

WE NOW STOCK SPIRALUX TOOLS for the electronics enthusiast. Screwdrivers, nut spinners, BA and Metric sizes, pop rivet guns, etc. SAE for list.

PHOTOMULTIPLIERS, E.M.J. TYPE 6094. Brand new with base. £20 each

PLUGS AND SOCKETS

25-WAY ISEP PLUGS AND SOCKETS,
40p set (1 plug + 1 skt). Plugs and sockets
sold separately at 25p each.
ANDREWS 44AN FREE SKTS. (N-type) for
FH4/50B or FHJ4/50B cable, £1.00 each.
BULGIN ROUND FREE SKTS. 3 pin, for
mains input on test equipment, etc., 25p
each

SO239 BACK TO BACK SOCKETS, £1.25

BNC INSULATED SOCKETS (single hole

BNC INSULATED SOCKETS (single noie-type), 65p each.
PL259 PLUGS (PTFE). Brand new, 50p
each or 5 for £2.26.
Reducers for above 15p each.
SO239 SOCKETS (PTFE). Brand new (4
hole fixing type), 50p each, or 5 for £2.25.
N-TYPE SKTS. (4 hole chassis mounting,
50ohms, small coax lead type), 50p each.
N-TYPE PLUGS 50ohm, 60p each.
RNC PLIIGS (Amphanal new packed), 35p.

N-TYPE PLUGS 50ohm, 60p each.
BNC PLUGS (Amphenel, new, packed), 35p
each (4 for £1.20).

BULGIN FLAT 2 pin FLEX CONNECTORS.
Non-reversible. 40p each.

HELLERMAN LUBRICANT GRADE C. The
ideal lubricant for all rubber goods. Good
electrical insulator. 75p per bottle.

GREENPAR (GE35012) CHASSIS LEAD

TERMINATIONS (These are the units which bolt on to the chassis, the lead is secured by screw cap, and the inner of the coax passes through the chassis), 30p each, 4 for £1.00. MULLARD SCOPE TUBE DN7-78. 3in. face complete with base and mu-metal screen. £8.50 each.

ALL BELOW - ADD 8% VAT MAINS TRANSFORMERS

MAINS TRANSPURIMENS
All 240V input, voltages quoted
approx. RMS
(Please quote Type No. only when ordering)
TYPE 10/2 10-0-10V at 2A, £1.50.
TYPE 18/2 18V at 2A, £1.65.
TYPE 28/4 28V at 4A, 125V at 500mA,

£4.00.
TYPE 129 400V at 20mA, 200V at 10mA, 6.3V at 500mA, £1.25.
TYPE 72703 400V at 10mA, 200V at 5mA, 6.3V at 400mA, £1.25.
TYPE 70482 250-0-250V, 50-0-50V, 6.3V, £1.75.
TYPE 1258\$, approx. 125V at 30mA, 45m.

65p. MAINS ISOLATING TRANSFORMER

MAINS ISOLATING TRANSFORMER (ex. equip), in metal cases, totally enclosed, tapped mains input, 110-240V etc., output 240V at 3A + 12V at 0.5A, £11.00.

AS above, output 240V at 12A + 12V at 3A + 22V at 2.5A, £27.50.
PYE WESTMINSTER W15 AM. 12½kHz channel spacing, G.P.O. approved. High Band AM. Dash mount, less crystals. Good condition. £100.00.

THE TOOLOG.

PYE BASE STATION F30M. TX 100 mHz Rx 140 mHz, low power MID BAND, good condition. £200.00.

MANUFACTURERS — SEND SAE FOR OUR LATEST BARGAIN CAPACITOR LIST.
PLESSEY COLOUR SCAN COILS. 90° brand new £4.00 each

COLOUR MONITOR DECODER PANELS.
By leading British manufacturer. Designed to B.B.C. standards. Units consist of chrominance module, PAL filter and delay module, luminance module and encoded video input module. All units brand new and complete including edge connectors and service manual. £30.00. Manual supplied separately. £1.00 each. PHILIPS STAB. POWER 0.35 volt, 3 amp. Metered type PE 4806. £65.00 each. TINNED COPPER WIRE. 0.234mm. Looks like 15a fuse wire. 12 oz. reel. 30p. CHART RECORDER PAPER. 10 4 in x 120ft. Type M1299. £1.00 per roll. MINIATURE Panel mounting Rocker Switches, bolt-on type, smärt appearance, 3

Switches, bolt-on type, smart appearance, 3 for 50n

ALL BELOW - ADD 8% VAT MULLARD TUBULAR CERAMIC TRIM-

MULCARD TUBULAR CERAMIC TRIM-MERS, 1-18pf, 6 for 50p. (as featured in Rad. Comm. Jan. p.25). ICa, some coded, 14DIL type, untested, mixed, 20 for 25p. TO3 TRANSISTOR INSULATOR SETS,

10 for 50p.
24V MIN. REED RELAYS, encapsulated single-pole make 2 for 50p.
CHASSIS TAGS, 25p pack.
RELAYS, single pole, changeover, 12 DC, approx. &in. x ½in. x 1½in., 35p each.
MINIATURE SLIDER SWITCHES, 2 pole,

MINIATURE SLIDER SWITCHES, 2 pole, 2 way, 5 for 50p.
2-6 PF., 10MM CIRCULAR; CERAMIC TRIMMERS (for VHF/UHF work), 3 pin mounting, 5 for 50p.
CERAMIC HIGH VOLTAGE PILLARS (metal ends, tapped 4BA), approx. 1in. long. 10 for 60p.

PYE RADIO-TELEPHONE EQUIPMENT

Cambridge, Westminster, Motofone, Europa series. Send s.a.e. for full details.

WELLER STOCKIST. All irons and spares available. S.A.E. for list.

VALVES

QQV03/20A (ex-equipment), £3.00, QQV03/10 (ex-equipment) 75p or 2 for

QQV03/10 (ex-equipment) F1.00 each.
2C39A (ex. equipment), £1.00 each.
QQV02/6 (ex. equipment), £1.00 each.
4CX250B (ex. equipment), £1.10 each.
4X250B (ex. equipment), £1.50 each.
DET22 (ex. equipment), 2 for £1.00,
15082 MULLARD 150V REG. (Equiv. OA2)

(new, boxed), 40p.

TRANSISTOR MEATSINKS, to make 2 x
TO18 transistors, screw-in clamps, block size
1in. x ½in. x ¼in. with 2 holes for mounting.

RADIOSPARES 500WATT AUTO TRANSFORMER, 100 / 110 / 150 / 200 / 220 / 240V tapped input and output step up or step down facility, ex. new equip.,

ALL BELOW - ADD 25% VAT

HIGH QUALITY SPEAKERS, 8%in x 6in. elliptical, 2in. deep, 4ohms, inverse magnet, rated up to 10W. £1.50 each, or 2 for £2.75 (Quantity discount available).

T.V. PLUGS (metal type). 6 for 50p.
T.V. SOCKETS (metal type). 5 for 50p.
T.V. LINE CONNECTORS (back-to-back skt.). 5 for 50p.
MIXED ELECTROLYTICS, large bag.

£1.00. OC200 TRANSISTORS, 6 for 50p BCY72 TRANSISTORS, 6 for 50p.
BCY72 TRANSISTORS, 4 for 50p.
PNP AUDIO TYPE TO5 TRANSISTORS,

12 for 25p.
STUD RECTIFIERS, BYX42/300R, 300V
at 10A, 30p each, or 4 for £1.00
DIN SPEAKER SKTS, 2-pin, 4 for 50p.
IF CANS, ½in square, suitable for rewind, 6

for 30p.

DUBILIER ELECTROLYTICS, 50uf, 450V.

DUBILIER ELECTROLYTICS. 100uF. 275V, 2 for 50p.
PLESSEY ELECTROLYTICS. 470uF, 63V,

3 for 50p.
TCC ELECTROLYTICS, 1000uF, 30V, 3 for

FUNDAMENTAL SET OF STREET STREET

35V. 50p ech.

DUBILIER ELECTROLYTICS. 5000uF.

DUBILIER ELECTROLYTICS, 5000mfd, at

/. 65p each.

ELECTROLYTICS, 6800mfd at 25V.

n grade, screw terminals, with mounting high grade, screw terminals, with mounting clip. 50p each.
PLESSEY ELECTROLYTICS. 10000mfd. at

PLESSEY ELECTROLYTICS. 1000Umrd. at 63V. 75p each.
MULLARD BLACK/WHITE C.R.T.
A65-11W. Brand new. £11.00.
T.V. LINE SOCKETS. 18p each, 5 for 75p.
T.V. SOCKETS. Mounted on Bakelite panel.

Fig. 1. Sockets. 15p each.

DIN 3 pin LINE SOCKETS. 15p each.

E.M.T. V/HOLDERS 89A. (Both PHILIPS and PYE types available.) 20p each.

4995

LINSLEY-HOOD 75 watt amplifiers constructed and repaired. Comprehensive selection of spares in stock, BDY56 £2.40, BD529, BD530 65p each, filter switch click and mains borne interference suppression kit 1.35, SAE for list.—I. G. Bowman. 35 Park Hill Road, Torquay. S. Devon. (4980

VALVE BARGAINS. Any 5-45p, 10-75p, 50-£3.60. ECC 82 ECL 80 EF 80/183/184 PC 86/88 PCF 80/802 PCL 82/84/85/805 PL 36/504 PY 33/81/800/88 30PL14. COLOUR VALVES. 12p each PL508/509 PY 500A. No VAT required. P&P under £1/10p. £1 to £3/15p. Above £3/20p. Money back guarantee. — LANCASHIRE MAIL ORDER, 6 WILLIAM STREET. STUBBINS. RAMSBOTTOM, BURY. LANCS.

MICRO ELECTRONIC TRANSMITTER

Receive on a VHF RADIO

The smallest Transmitter available in the UK.

Only 2" X 1". Can pick up and transmit minute sounds and voices. Range 500 yards plus. Can be worn round the neck, held in the hand, or operated in a drawer.

Works almost anywhere, uses PP3 battery (very long life). Completely selfcontained, transistorised printed circuit. Used the world over. Fully guaranteed. Latest model now dispatched.

£15.30 Transmitter

If required, Pocket Radio for receiving transmissions £15.30

P.&P. 50p MAIL DRDER & COD Welcome

Mulhall Electronics, (WW) Ardglass, Co. Down, UK. BT30 7SF. Tel: 039-684 461. (4520

GOING DIGITAL? From TEA-MAKERS to PULSARS!

You can change your clock to astronomical time by simply fitting a different crystal, of course. But our Clock (7 or 10 digits) is programmable. It will boil your tea for you' resetting of course, just as easily as it will keep track of the hours, or months. Five programs a day, all of variable length, ideal for homes, schools, offices, etc. And tea-making. Thumb-wheels or adjustable ROMs. Programmable Clock Plans and Data . . . £1.10.

tea-making. Thumo-wheels of adjustable Hows. Programmable Clock Plats and Data 12.110.

Also our popular Digital Multimeter (4 dights):

Mod. 1: Frequency to Mhz, Period, Events, Geiger Circult. Plans 1.110.

Mod. 2: Rather a long Spec, but 22 ranges of nearly everything, including pH and Capacitance. Ac/Dc. No cramped analogue scales or fiddling with nulls. Volts, Resistance, Current. Interfaces with Mod. 1 for readout. Plans and data 2.1.05 Also Multimode Alarm Circuits (Baby, Burglar, Optical) . . €0.80

R & E PUBLICATIONS, Highland, Needham Market, Suffolk Designers of advanced circuits since 1969

Subject to a supply of water, etc.!

18

(4511

PHOTO ETCH LIMITED

9 LOWER QUEEN STREET PENZANCE, CORNWALL, TR18 4DF

Prototype or long run - we will supply your printed circuit requirements Also facilities for Design, Assembly and Test

Prompt and efficient service assured

contact David Webster

THE SCIENTIFIC WIRE CO

Copper — Nickel — Chrome — Eureka Litz — Manganin Wires. Enamelled — Silk — Cotton — Tinned Coverings.

- No minimum charges or quantities.
- Trade and export enquiries welcome.
- S.A.E. brings List.

P.O. BOX 30, LONDON E4 9BW

VALVES — Radio — TV Transmitting & Industrial 1930 to 1975. 2200 Types in stock many obsolete. List 20p. Quotation S.A.E. Postal export service. We wish to buy new and boxed valves, wholesalers, dealers, etc. stocks purchased. — Cox Radio (Sussex) Ltd.. The Parade, East Wittering, Sussex, West Wittering 2023. (4999)

VIATRON VDU TERMINAL incorporating Keyboard. 320 character VDU, MOS microprocessor, and twin Philips-type cassette station, £190. VIATRON incremental DATA RECORDER, manufactured 1972. £95. MDS 1320 LINE PRINTER, as new. 1200. FLEXOWRITERS (paper tope typewriters with 1/0) from £50. EMI AUDIO Echo Unit. 55. GE Model 661A High Speed incremental paper tape reader (half rack mount) c/w drive & read amps. £50. NEW paper tape golfball typewriter, £350. HONEYWELL G-115 PROCESSOR Module with 4k store, Power Supply Module, and Control Console (System installed 1971), ALL £165. (Honeywell Series 200 Magtapes (four with controller), £65 per unit of £225 the lot. COM-PUTER APPRECIATION, Godstone 3106, (4500)

ARTICLES FOR SALE



SCOPES AVAILABLE

Tele-equipment. Absolutely perfect condition.

D.52 6 meg. £90 DM.53 15 meg. storage £225

Ring: Mr. Lewis at 01-882 1644 now and avoid disappointment

ENAMELLED COPPER WIRE

\$.W.G.	1 lb. reel	1/2 lb. reel
10 to 19	2.40	1.35
20 to 29	2.45	1.40
30 to 34	2.60	1.50
35-to 40	2.85	1.60

All the above prices are inclusive of postage and packing in U.K.

COPPER SUPPLIES

102 Parrswood Road, Withington, Manchester 20 Telephone 061-445 8753

14 CHANNEL TAPE DECK 9 AMPEX, £250. Remscope storage scopes, one working £40, two faulty £15 each or £60 the three, Marconi T.V. Monitor £15. Nombres RF Generator £10. S.A. Further details: Ferris, 27 Halley Street, London, W1N 1DA. Phone 01-580 4075. (4502)

MANPACK TRANSCEIVERS Plessey type A13 (2-8 MHZ), low power sets in original packing. plus charger stabiliser batteries and accessories. Enquiries Box WW 4503.

"MOTIVATOR" Curtain Cord Controllers.
Mains battery models and kits for use with
corded domestic curtains. From £18-£20. Aid-Us
Products, Dept. WW10. 3 Hillview Road, Pinner
HA5 4PA Middlesex. (4930)

60 KHz MSF RUGBY RECEIVERS. BCD TIME-OF-DAY OUTPUT. High performance, phase locked loop radio receiver. 5V operation with LED indication. Kit complete £9.50; assembled and tested unit £11.12 (prices include postage and V.A.T.) Also available low power receiver with signal and audio outputs. Send for details Toolex. Sherborne (4359) Dorset. (21

FOR SALE: Transformers. 240/110v 20amps 2kva unshrouded with leads £9.50, same but shrouded with 2-pin Socket and lead to sell for American Appliances £22.50. Small 50watt Auto with lead and American socket £4, New Amplifier (Valve) transformers 345-0-345v 150mA 6v 4amp 5v 3amp £5, Transformer 12-0-12v 2amp £2.20. Others. Malden Transformer, 134 London Road, Kingston-on-Thames, 01-546 7534.

COLOUR. UHF and TV SPARES. Colour and UHF lists available on request. New cross hatch kit Ancl Sync and UHF Modulator units aerial in-put type £11 p&p 45p. CRT reactivator kit for colour and mono £16.80 p&p 60p. Signal strength meter kit £18.00. P/P 45p. 625 TV. If unit, suitable for HI-FI amp or tape recording. £6.75 P/P 35p. Bush CTV 25. New convergence panels plus yoke and blue lat., £3.85, P/P 40p. New Philips single standard convergence panels complete, incl. 16 controls, colls, P.B. switches, leads £3.75 P/P 50p. New Colour Scan Colis, Mullard or Plessey plus convergence panels complete, incl. 16 controls, colls, P.B. switches, leads £3.75 P/P 50p. New Colour Scan Colis, Mullard or Plessey Blue Laterals, 75p P/P 50p. Mullard at 1023/05 Convergence Yoke £2.30 p/p 50p. Mullard or Plessey Blue Laterals, 75p P/P 20p. BRC 3000 type Scan Colis, £2.00 P/P 40p. Delay Lines DL20. £3.50, DLIE, DLI, £1.00, P/P 35p. Lum Delay Lines, 50p, P/P 15p. EHT Colour Quadrupler for Bush Murphy CTV 25 111/174 series, £7.50. P/P 60p ERT. Colour Tripler ITT TH25/UTH suitable most sets, £2.00 P/P 35p. GEC 2040 colour tripler £1.75 P/P 35p. Colour surplus/salvaged Phillips G8 panels part complete; Decoder, £2.50, IF incl. 5 modules, £2.25 T. Base, £1.00, P/P 25p. CRT base, 75p, P/P 15p. GEC 2040 panels, for spanes Decoder £3.50, Time Base £1.00 P/P 50p. B9D valve bases 10p, P/P 6p. VARICAP TUNERS. UHF ELC 1043 NEW, £4.20. ELC1043/05 £5.00. ELC1042 (VHF) £5.50. Salvaged VHF and UHF Varicap tuners, £1.40, P/P 25p. UHF TUNERS NEW, Transistorised Incl. show motion drive, £3.80. 4 position and 6 pos. push-button transistorised £4.20. P/P 45p. Philips, Bush, Decca, Integrated UHF/VHF transd tuners £4.50 P/P 60p Murphy 600/708er-ies com. UHF conversion kits incl. tuner, drive assy, 625 IF amplifier, 7 valves, acces., housed in cabinet piinth assembly, £5.50, P/P 65p. THORN 850 Dual standard time base panel, 50p, P/P 50p. PHILIPS 625 IF amplifier panel incl. cct., 50p. P/P 45p. WHF turret tuners AT7650 4ncl. valves for K.B. Featherlight, 1

BUDGET MINI AUDIO MIXERS

With Professional Facilities

Slider Faders'★ Tone Controls ★ Monitoring ★ VU Meter
Mono or Stereo * Ready to use or kits

Details Ref. WW

PARTRIDGE ELECTRONICS 21-25 Hart Road, Benfleet, Essex

CRYSTALS

Fast delivery of prototype and production quantities to your specification for digital clocks, mobile radio, radar, etc. Examples:

0.03% T05 £2.22 each: £1.020 per 1.000 0.005% HC13/U £3.00 each: £1.900 per 1.000 0.005% HC6/U £2.50 each: £1.600 per 1.000 0.0025% HC6/U £3.05 each: £1.550 per 1.000 0.0025% HC6/U £2.70 each: £1.500 per 1.000 0.0025% HC6/U £2.70 each: £1.100 per 1.000 2 097152 MHz 3.2768 MHz 10.0 MHz

INTERFACE QUARTZ DEVICES Ltd., 29 Market Street, Crewkerne, Somerset Telephone: (046031) 2578 Telex: 46283 Importers and exporters of crystals, filters, oscillators and frequency
counters from worldwide sources (57)

PMR, TV, BROADCASTING, AMATEUR

1.9MHz-500MHz. Do you work on RF on these Frequencies? Then the new Range of Watt Meters, Thru-Line Watt Meters and Dummy Loads will be of interest. Four Instruments up to 1KW rating are available. For full details send to:

J. H. ASSOCIATES 52 Silver Street, Stansted, Essex

(4846)



THE SPACE-AGE GADGET FOR THE ELECTRONICS ENGINEER LITEPROBE— BENDS LIGHT

ROUND CORNERS Throw light on those dark, inaccessible places. Find that dropped part, see that connection clearly. Liteprobe is fast, accurate — and flexible!
Small hand torch with extension lead of glass fibres protected by plastic eleeve. High concentration of flight at tip. No external bulb. Requires two

E1.99, post free, from

obe' Mait Order (Dept WW1), 304 Edgware Road, London W2

Money refunded in seven days if not completely satisfied. 4976

CAPACITY AVAILABLE

LABELS, NAMEPLATES, FASCIAS on anodised aluminium or perspex. Any quantity, superb quality, fast delivery. G.S.M. Graphics Ltd., 1-5 Rectory Lane, Guisborough (Tel. 02873-4443), Yorks. (26

PRINTED CIRCUIT BOARDS — Quick deliveries, competitive prices, quotations on request, roller tinning, drilling, etc., speciality small batches, larger quantities available. Jamiesons Automatics Ltd, 1-5 Westgate, Bridlington, N. Humberside, for the attention of Mr. J. Harrison. Tel: (0262) 4738/77877. (18)

DESIGN, development, repair, test and small production of electronic equipment. Specialist in production of printed circuit assemblies. YOUNG ELECTRONICS LTD., 184 Royal Col-lege Street, London NW1 9NN. 01-267 0201. (29

BATCH Production Wiring and Assembly to sample or drawings. Deane Electricals, 198 Station Parade, Ealing Common, London, W.5. Tel: 01-992 8976. (13)

CAPACITY available to the Electronic Industry. Precision turned parts, engraving, milling and grinding both in metals and plastics. Limited capacity available on Mathey SP33 jig borer. Write for lists of full plant capacity to C.B. Industrial Engineering Ltd., 1 Mackintosh Lane E9 6AB. Tel: 01-985 7057 (14

AIRTRONICS LTD., for Coil Winding — large or small production runs. Also PC Boards Assemplies. Suppliers to P.O., M.O.D., etc. Export enquiries welcomed. 3a Walerand Road, London, SE13 7PE. Tel: 01-852 1706.

A.A.A. SERVICE. Small batch production wiring, assembly to sample or drawings. Specialists in printed circuit assembly. Cableforms to order. Rock Electronics Ltd., 42 Bishopsfield, Harlow. Essex. Tel. Harlow (0279) 33018.

AVOMETERS repaired and calibrated, trace-able calibration certificate given if required. AVOMETERS and ELECTRONIC COMPONENTS wanted, good prices paid. 'Q' Services Elec-tronic (Camberley) Lid., Yateley (0252) 871048 any time. (4998)

ARTICLES WANTED

WANTED, all types of communications receivers and test equipment. Details to R. T. & I. Electronics, Ltd., Ashville Old Hall, Ashville Rd., London, E.11. Ley 4986. (63

B-D ELECTRONICS offer prompt settlement for your surplus components. Our main field of interest is consumer electronics. Please telephone our Miss Hughes, Sandy (0767) 81616

WANTED R. F. SPECTRUM analyser minimum frequency range 10 to 1500 MHz e.g. Hewlett — packard 8551/851 or similar. — Box No. WW4981.

AVD VCM 163 Valve tester. TF 1041c Valve voltmeter digital multimeter TDMS. 70. Fletcher, 62 Moorbridge Lane Stapleford, Nottingham, 0602 397446. (4985)

BRENNEL TAPE TRANSPORT wanted with or without Electronics. Also Truvox TSA100 AMP. Repairable non-workers considered. — Phone Bracknell 51308. (4982

SURPLUS COMPONENTS, Equipment and Computer panels wanted for cash. Ring Southampton 722501. (4506

WANTED T.V. COLOUR bar generator and particulars to HUBY, 31 Beckfield York.





Wireless World Dolby noise reducer

Complete kits for the *Wireless World*Dolby B noise reducer are available through the address given below.
The two-channel design features:

- a weighted noise reduction of 9dB
- switching for both encoding (low-level h.f. compression) and decoding
- a switchable f.m. stereo multiplex and bias filter
- provision for decoding Dolby f.m. radio transmissions (as in USA)
- no equipment needed for alignment
- suitability for both open-reel and cassette tape machines
- check tape switch for encoded monitoring in three-head machi-

The kit includes

- —complete set of components for a stereo processor
- -regulated power supply compon-
- board-mounted DIN sockets and push-button switches
- -fibreglass board designed for minimum wiring
- solid mahogany cabinet, chassis, two meters, front panel, knobs, mounting screws and nuts.

Price is £43 inclusive.

A single-channel printed-circuit board, with f.e.t. costs £2.50 or £8.63 with all components inclusive (excluding edge connector, £1.37 extra). Selected field-effect transistors cost 68p each inclusive, £1.20 for two and £2.20 for four.

Calibration tapes are available, costing £1.94 inclusive for 9.5cm/s open-reel use and for cassette (specify which).

Send cash with order,
making cheques payable to
IPC Business Press Ltd, to:
Wireless World noise reducer
General sales department
Room 11, Dorset House
Stamford Street
London SE1 9LU

DOLBY KIT ORDER FORM

Please supply me with the complete Wireless World kit for a Dolby noise reducer.	
I enclose remittance value £43.00 inclusive	
Name	·
Address	
Additional items required	
I enclose remittance value £ payable to I.P.C. Business Pr	ress Ltd.

Wilmslow Audio THE firm

for speakers!

Baker Group 25, 3, 8, or 15 ohm Baker Group 35, 3' 8 or 15 ohm £8.64 £10.25 Baker Group 35, 3' 8 or 15 ohm
Baker Beluxe, 8 or 15 ohm
Baker Major, 3, 8 or 15 ohm
Baker Regent, 8 or 15 ohm
Baker Superb, 8 or 15 ohm
Celestion HF1300 8 or 15 ohm
Celestion MF 1000 horn, 8 or 15 ohm
Decca London and X over £13.75 £11.87 £10.00 £18.12 £7.75 £15.60 Decca London and X over £37.50 £24.06 Decca DK30 and X over £24.06

EMI 13 × 8, 150 d/c, 3, 8 or 15 ohm £2.94

EMI 13 × 8, 7ype 350 £9.56

EMI 13 × 8, 25 watt bass £9.00

EMI 2½" tweeter 8 ohm £0.77

EMI 8 × 5, 10 watt, d/c, roll/s 8 ohm £3.44

Elac 59RM 109 15 ohm, 59RM 1148 ohm £3.44

Elac 6½" d/c roll/s 8 ohm £4.06 Elac 6½" d/c roll/s 8 ohm
Fane Pop 15 watt 12"
Fane Pop 20T 10" 20 watt
Fane Pop 25T 30 watt 12"
Fane Pop 55 watt, 12"
Fane Pop 55, 12" 60 watt
Fane Pop 60 watt, 15"
Fane Pop 100 watt, 18"
Fane Crescendo 12A or 8, 8 or 15 ohm
Fane Crescendo 15, 8 or 15 ohm
Fane Crescendo 18, 8 or 15 ohm
Fane 80TT 8" d/c, rolls/s, 8 or 15 ohm
Goodmans 8P 8 or 15 ohm
Goodmans 10P 8 or 15 ohm
Goodmans 10P 8 or 15 ohm £5.25 £6.50 £7.50 £13.95 £14.75 £29.95 €34.50 €62.95 £5.75 €5.50 Goodmans 10P 8 or 15 ohm Goodmans 12P 8 or 15 ohm £5.80 Goodmans 12P-D 8 or 15 ohms Goodmans 12P-G 8 or 15 ohms £16.95 Goodmans 12P-G 8 or 15 ohms
Goodmans Audiom 100 8 or 15 ohm
Goodmans Audiom 200 B ohm
Goodmans Axent 100 B ohm
Goodmans Axiom 402 B or 15 ohm
Goodmans Twinaxiom B" B or 15 ohm
Goodmans Twinaxiom 10" 8 or 15 ohm £13.90 £13.90 £8.44 £10.14 £10.75 Kef T15 Kef B110 €6.94 £8.37 Kef B200 Kef B139 Kef DNB €9.50 £16.50 £2.31 Kef DN12 Kef DN13 £5.75 €3.87 Richard Allan HPBB 8" 45 watt Richard Allan CGST 8" d/c roll/s STC 400 1 G super tweeter £12.95 €7.37 £6.56 Baker Major Module, each . . . Goodmans Mezzo Twinkit, pair Goodmans DIN 20, 4 ohm, each £13.44 £47.19 Helme XLK25, pair Helme XLK30, pair Helme XLK50, pair £25.44 £17.19 £46.25 Helme XLK50, pair
Kefkit 1, pair
Kef kit III, each
Peerless 3/15(3 sp. system) each
Richard Allan Twinkit, each
Richard Allan Triple 8, each
Richard Allan Triple, each
Richard Allan Super Triple, each
Wharfedale Linton 2 kit (pair) £48.44 £42.50 £17.19 £10.37 £15.94 £23.12 £27.50 £23.12 Wharfedale Glendale 3 kit, pair £40.63.12
Wharfedale Bovedale 3 kit, pair £63.12
All Radford, Gauss, Castle, Jordan Watts, Eagle,
Lowther, Tannoy units in stock

INCLUDING VAT AT 25%

Cabinets for PA AND HiFi, wadding, Vynair, etc.
Send stamp for free booklet "Choosing a Speaker" FREE with all orders over £7 — HiFi

Loudspeaker **Enclosures Book**

All units are guaranteed new and perfect
Prompt despatch
Carriage: Speakers 38p each, 12" and up 50p each,
tweeters and cross-overs 25p each, kits 75p each (£1.50 pair).

WILMSLOW AUDIO

Dept. WW

Dept. WW
Loudspeakers & Export Dept: Swan Works,
Bank Square, Wilmslow, Cheshire SK9 1HF.
Discount HiFi, PA, etc: 10 Swan Street,
Wilmslow. Radio, HiFi, TV: Swift of Wilmslow, 5 Swan Street, Wilmslow. Tel. (Loudspeakers) Wilmslow 29599, (HiFi, etc.)
Wilmslow 26213

WW-066 FOR FURTHER DETAILS

When you need to hire Video-

it pays to contact the most experienced video company in the business



R.E.W. HOUSE 10. 12 HIGH STREET **COLLIERS WOOD** LONDON SW19 2BE PHONE: 01-540 9684

Also at CENTRE POINT 20/21 ST. GILES HIGH STREET LONDDN, WC2 PHONE: 01-240 3066



THE QUARTZ CRYSTAL CO.LTD. Q.C.C. WORKS, WELLINGTON CRESCENT,

NEW MALDEN, SURREY. 01-942-0334 & 2988

SAVE IT" BARGAIN

500 WATT DIMMER SWITCH

(not suitable for fluorescent lights)
Basic Module with 1" Knob £2.00
Complete on MK switch plate £2.50
Larger 2" knob (BULGIN) 25p extra, P&P 25p.
Please add 8% VAT to all orders Inc. P&P.

FRASER-MANNING LTD. 40 TUDDENHAM ROAD, IPSWICH, IP4 2SL

ELECTRONIKIT

STARTING IN **ELECTRONICS?**

Our kits provide the ideal introduction to this fascinating hobby.

Actual working projects are constructed without soldering, wiring or screwing and the components are used over and over again.

"An ideal introduction to electronics" (D.I.Y. magazine)

"Educational kits of exceptional quality" (AUDIO magazine)

With ONE kit build Radios, microphones, burglar alarms, Inter-comms, ferrite detectors, solar cell, voice relay, photoelectric cell, electronic cats, birds, guns, organ, illuminometers, voltmeters, meters of all types, etc, etc, plus your own circuit designs.

These kits are very useful to experienced engineers too, for testing new layouts.

COMPLETELY SAFE . operation — fully explanatory manuals included with every kit.

16 different projects £8.80 30 different projects £10.45 100 different projects £20.45 105 different projects £25.25 150 different. projects £33.95

Prices include Valuable Manuals. Battery, p&p VAT, etc.

Enquiries welcomed from Educational Establishments

Cheque / P.O. / Cash (or 7p for literature) to DEPT. WW.

Satisfaction guaranteed.
ELECTRONI-KIT LTD, 408 St. John's Street,
London, EC1. [01-278 4579]

WW-058 FOR FURTHER DETAILS

. LINSLEY HOOD

HIGH QUALITY AMPLIFIERS AND TEST EQUIPMENT available from

TELERADIO HI FI Examples-75 Watt Amplifier, PA Module £11.00 (Kit) Pre-amp Module £10.25 (Kit) £14.95 [Made]

£14.50 (Made) £21.00 (Made) P.S.U. Irom F.M. Tuner, basic kit de luxe p.b. version

£10,25 (KII) £14 £17,70 (KII) £21. £32.00 (p.p. 70p) £37.50 (p.p. 70p) £4.85 (KII) £5 £15.25 (KII) {Tax 8%} £19.50 (KII) [Tax 8%] Steren Decoder £5.85 (Made) Millivollmeter Kit Low Distortion Audio Dsc. Third Harmonic Analyser Reg. P.S.V. 0/60v 1A £17.50 (Kit). Tax 8%.

Tax extra 25% where unmarked. P/P extra (min. 25p)

FOR DETAILED AND ILLUSTRATED LISTS SEND S.A.E.





325 Fore St, Edmonton, London, N.9 01-807 3719 **Closed Thursdays**

LINEAR INTEGRATED CIRCUITS NATIONAL

Price: €2.90

VOLTAGE REGULATOR HANDBOOK by National. Price: £1.35

ELECTRICAL CIRCUITS & SYSTEMS by N. M. Morris. Price: £4.20

DESIGNING CIRCUITS WITH IC OPERATIONAL AMPLIFIERS by R. G Seippal. Price: £3.40

OPERATIONAL AMPLIFIERS by G. B. Clayton, Price: £4.25

RADIO & ELECTRONIC LABORA-TORY HANDBOOK by M. G. Scroggie. Price: £6.65

COLOUR TELEVISION SERVICING by G. K. King. Price: £4.80
TELECOMMUNICATION TRANS-

MISSION HANDBOOK by R. L Freeman. Price: £16.00

COMPUTER DATA-BASE ORGANI-ZATION by J. Martin. Price: £16.40

* PRICES INCLUDE POSTAGE *

THE MODERN BOOK CO.

SPECIALISTS IN SCIENTIFIC & TECHNICAL BOOKS

19-21 PRAED STREET LONDON W2 1NP

Phone 723 4185 Closed Sat. 1 p.m.

1	
	VHF Signal Generator Type TF 801A
2.	VHF Sweep Generator 450-900mcs
3.	(Telonic)
	bands £40.00 pp £2.00
4.	(Solatron)
5.	Signal Generator (Airmec) 300kcs-30mcs in 7
6.	Signal Generator CT 202 6-75mcs £25.00 pp £3.00
7.	VHF Signal Generator Type TF 801A 10-300mcs £50.00 pp £3.00 VHF Sweep Generator 450-900mcs Cfelonic) £40.00 pp £2.00 Noise Generator CT 410 15kcs-166mcs In 3 bands £40.00 pp £2.00 PUIse Generator Type G 1005 S(Solatron) £35.00 pp £2.00 Signal Generator Generator C35.00 pp £2.00 P £2.00 D £
8.	Ac £30.00 pp £2.00 Frequency Calibrator Type 221.125-20,000 kcs. Ac
0	Power Supply £40.00 pp £1.50
J.	6625£25.00 pp £2.50
10.	Calibrator Type TC 99 100-205mcs £25.00 pp £2.00
	7360JH£25.00 pp £2.00
12.	Kerr) Standard (Wayne
13.	TV Line Selector Type L 190 (Mullard)£40.00 pp £2.00
15.	Klystron Power Supply Model Z816B
16	(Elliot) £45.00 pp £2,00
	220/240v£50.00 pp £4.00
17.	(Dawe) Oscillator Type 400C
18.	Ac
19.	Universal Impedance Bridge (Marconi) TF
20	373C £15.00 pp £1.25
20.	Cintel)£20.00 pp £1.00
21.	Wave Analyser Type 705B £30.00 pp £2.50
23.	RF X Band Test Set Type TC 118 £50.00 pp £2.00
24.	Storage Scope (Remscope) Type SO1 £70.00 pp £3.00 Sweep Generator .005-100 cycles, square sine &
26	sawtooth. Advance Type SG 88 £360.00 pp £4.00
20,	£25.00 pp £1.50
27.	Radio Telephones, Mobile, VHF, Under Dash
	mic. Transistorized, 12v DC £40.00 pair pp £1.50 ea.
28,	Transreceiver (Walkie talkie) Type
29.	Power & Modulator Unit Type 4 04 LRV 3B Built in
30.	2nd VFO units with film scale for RA
21	17
32.	RA 17 Mk 2 £285.00 pp £3.00
33.	RA 17 A £275.00 pp £3.00
35.	RA 1217 Transistorized £400.00 pp £3.00
36.	RA 6217 Transistorized North
37.	Universal Counter Timer, Racal Type CT
38	
vo.	RA 98 Single Side Band with AFC £85,00 pp £1.50
39.	RA 98 Single Side Band with AFC £85,00 pp £1.50 RA 121 Single Side Band with AFC and Tuning
39.	RA 98 Single Side Band with AFC £85.00 pp £1.50 RA 121 Single Side Band with AFC and Tuning Scope £145.00 pp £ RA 218 Single Side Band Fine Tune unit for
39. 40.	RA 98 Single Side Band with AFC £85.00 pp £1.50 RA 121 Single Side Band with AFC and Tuning Scope £145.00 pp £ RA 218 Single Side Band Fine Tune unit for RA117 £45.00 pp £ RA 63 Single Side Band Fine Tune £45.00 pp £
39. 40. 41. 42.	RA 98 Single Side Band with AFC. £85.00 pp £1.50 RA 121 Single Side Band with AFC and Tuning Scope. £145.00 pp £ RA 218 Single Side Band Fine Tune unit for RA117 £45.00 pp £ RA 63 Single Side Band Fine Tune £10.00 pp £ RA 288 Single Side Band Fine Tune £100.00 pp £ RA 288 Single Side Band Transistorized £160.00 pp £
39. 40. 41. 42. 43. 44.	RA 98 Single Side Band with AFC. £85.00 pp £1.50 RA 121 Single Side Band with AFC and Tuning Scope £145.00 pp £ RA 218 Single Side Band Fine Tune unit for RA117 £45.00 pp £ RA 63 Single Side Band Fine Tune £10.00 pp £ RA 288 Single Side Band Fine Tune £100.00 pp £ RA 316 F.S.K. Teleprinter Terminal Unit £150.00 pp £ RA 316 F.S.K. Teleprinter Terminal Unit £150.00 pp £ RA 316 F.S.K. Teleprinter Terminal Unit £150.00 pp £
39. 40. 41. 42. 43. 44. 45.	RA 98 Single Side Band with AFC. £85.00 pp £1.50 RA 121 Single Side Band with AFC and Tuning Scope £145.00 pp £ RA 218 Single Side Band Fine Tune unit for RA117 £45.00 pp £ RA 63 Single Side Band Fine Tune £100.00 pp £ RA 288 Single Side Band Fransistorized £160.00 pp £ RA 298 Single Side Band Transistorized £160.00 pp £ RA 316 F.S.K. Teleprinter Terminal Unit £150.00 pp £ Racal Teat Rig Type MA 91 for RA17's £45.00 pp £ RA 349C LK W Linear Amplifier £250.00 pp £
39. 40. 41. 42. 43. 44. 45. 46.	
47. 48. 49.	MA 152 S.W.R. Bridge 1.K.W. £80.00 pp £ TA 104H S.S.B. Transmitter 100w £150.00 pp £ Lorenz Teleprinter with tape feature, send/receive
47. 48. 49.	MA 152 S.W.R. Bridge 1.K.W. £80.00 pp £ TA 104H S.S.B. Transmitter 100w £150.00 pp £ Lorenz Teleprinter with tape feature, send/receive
47. 48. 49.	MA 152 S.W.R. Bridge I.K.W
47. 48. 49. 50. 51. 52. 53.	MA 152 S.W.R. Bridge I.K.W. £80.00 pp £ TA 104H S.S.B. Transmitter 100w £150.00 pp £ Lorenz Teleprinter with tape feature, send/recelve Similar to 444 £80.00 pp £3.00 Creed 75 Mk 4 Receive Teleprinters £60.00 pp £ Paper Winders for above. £25.00 pp £ Sperry Gryro's Compass Mk 4 £18.00 pp £1.00 Inverter Type 100B. 22-28v DC in 1150 3 Pages 400
47. 48. 49. 50. 51. 52. 53.	MA 152 S.W.R. Bridge I.K.W. £80.00 pp £ TA 104H S.S.B. Transmitter 100w £150.00 pp £ Lorenz Teleprinter with tape feature, send/recelve Similar to 444 £80.00 pp £3.00 Creed 75 Mk 4 Receive Teleprinters £60.00 pp £ Paper Winders for above. £25.00 pp £ Sperry Gryro's Compass Mk 4 £18.00 pp £1.00 Inverter Type 100B. 22-28v DC in 1150 3 Pages 400
47. 48. 49. 50. 51. 52. 53.	MA 152 S.W.R. Bridge 1.K.W. £80.00 pp £ TA 104H S.S.B. Transmitter 100w. £150.00 pp £ Lorenz Teleprinter with tape feature, send/recelve Similar to 444 £80.00 pp £3.00 Creed 75 Mk 4 Receive Teleprinters. £60.00 pp £ Paper Winders for above. £25.00 pp £ Sperry Gryro's Compass Mk 4 £18.00 pp £1.00 Inverter Type 100B- 22-28v DC in 115v 3 Phase 400 cycles out 150 VA PF.8 £25.00 pp £1.00 Dial Telephones £3.50 pp £0.75
47. 48. 49. 50. 51. 52. 53.	MA 152 S.W.R. Bridge I.K.W. £80.00 pp £ TA 104H S.S.B. Transmitter 100w £150.00 pp £ Lorenz Teleprinter with tape feature, send/recelve Similar to 444 £80.00 pp £3.00 Creed 75 Mk 4 Receive Teleprinters £60.00 pp £ Paper Winders for above £25.00 pp £ Sperry Gryro's Compass Mk 4 £18.00 pp £1.00 Inverter Type 100B 22-28v DC in 115v 3 Phase 400 cycles out 150 VA PF.8 £25.00 pp £1.00 Dial Telephones £3.50 pp £0.75 Klaxton Horns 24v, 240v £5.00 pp £1.00 Geared motors with built in 600-1 gearing: Electronic
47. 48. 49. 50. 51. 52. 53. 54.	MA 152 S.W.R. Bridge I.K.W. £80.00 pp £ TA 104H S.S.B. Transmitter 100w £150.00 pp £ Lorenz Teleprinter with tape feature, send/recelve Similar to 444 £80.00 pp £3.00 Creed 75 Mk 4 Receive Teleprinters £60.00 pp £ Paper Winders for above £25.00 pp £ Sperry Gryro's Compass Mk 4 £18.00 pp £1.00 Inverter Type 100B 22-28v DC in 115v 3 Phase 400 cycles out 150 VA PF.8 £25.00 pp £1.00 Dial Telephones £3.50 pp £0.75 Klaxton Horns 24v, 240v £5.00 pp £1.00 Geared motors with built in 600-1 gearing: Electronic
47. 48. 49. 50. 51. 52. 53. 54. 55.	MA 152 S.W.R. Bridge 1.K.W. £80.00 pp £ 17A 104H S.S.B. Transmitter 100w £150.00 pp £ Lorenz Teleprinter with tape feature, send/recelve Similar to 444 £80.00 pp £3.00 Creed 75 Mk 4 Receive Teleprinters £60.00 pp £ Paper Winders for above £25.00 pp £ Sperty Gryro's Compass Mk 4 £18.00 pp £1.00 Inverter Type 100B- 22-28v DC in 115v 3 Phase 400 cycles out 150 VA PF.8 £25.00 pp £1.00 Dial Telephones £3.50 pp £0.75 Klaxton Horns 24v, 240v £5.00 pp £1.00 Geared motors with built in 600-1 gearing: Electronic brake, reversible, limiting switches, Rough Appear- ance 12-24v DC £15.00 pp £1.50
47. 48. 49. 50. 51. 52. 53. 54. 55. 56.	MA 152 S.W.R. Bridge I.K.W. £80.00 pp £ TA 104H S.S.B. Transmitter 100w £150.00 pp £ Lorenz Teleprinter with tape feature, send/recelve Similar to 444 £80.00 pp £3.00 Creed 75 Mk 4 Receive Teleprinters £60.00 pp £ Paper Winders for above. £25.00 pp £ Sperry Gryro's Compass Mk 4 £18.00 pp £1.00 Inverter Type 100B 22-28v DC in 115v 3 Phase 400 cycles out 150 VA PF.8 £25.00 pp £1.00 Dial Telephones £3.50 pp £0.75 Klaxton Horns 24v, 240v. £5.00 pp £1.00 Geared motors with built in 600-1 gearing: Electronic brake, reversible, limiting switches, Rough Appearance 12-24v DC. £15.00 pp £1.50 Electric Hand Dryers £4.00 pp £1.50 Ferrograph Series 6 Tape Recorder 100-240vAC
47. 48. 49. 50. 51. 52. 53. 54. 55. 56.	MA 152 S.W.R. Bridge 1.K.W. £80.00 pp £ TA 104H S.S.B. Transmitter 100w £150.00 pp £ Lorenz Teleprinter with tape feature, send/recelve Similar to 444 £80.00 pp £3.00 Creed 75 Mk 4 Receive Teleprinters £60.00 pp £ Paper Winders for above. £25.00 pp £ Sperry Gryro's Compass Mk 4 £18.00 pp £1.00 Inverter Type 100B- 22-28v DC in 115v 3 Phase 400 cycles out 150 VA PF.8 £25.00 pp £1.00 Dial Telephones £5.00 pp £1.00 Geared motors with built in 600-1 gearing: Electronic brake, reversible, limiting switches, Rough Appearance 12-24v DC £15.00 pp £1.50 Electric Hand Dryers £4.00 pp £1.00 Ferrograph Series 6 Tape Recorder 100-240vAC Strong Durel Case £70.00 pp £3.00
47. 48. 49. 50. 51. 52. 53. 54. 55. 56.	MA 152 S.W.R. Bridge 1.K.W. £80.00 pp £ 17A 104H S.S.B. Transmitter 100w £150.00 pp £ Lorenz Teleprinter with tape feature, send/recelve Similar to 444 £80.00 pp £3.00 Creed 75 Mk 4 Receive Teleprinters £60.00 pp £ Paper Winders for above £25.00 pp £ Sperry Gryro's Compass Mk 4 £18.00 pp £1.00 Inverter Type 100B 22-28v DC in 115v 3 Phase 400 cycles out 150 VA PF.8 £25.00 pp £1.00 Dial Telephones £3.50 pp £0.75 Klaxton Horns 24v, 240v £5.00 pp £1.00 Geared motors with built in 600-1 gearing: Electronic brake, reversible, limiting switches, Rough Appear- ance 12-24v DC £15.00 pp £1.00 Ferrograph Series 6 Tape Recorder 100-240vAC Strong Durel Case £70.00 pp £3.00 Ferrograph Series 3 Tape Recorder 100-240vAC,
47. 48. 49. 50. 51. 52. 53. 54. 55. 56.	MA 152 S.W.R. Bridge 1.K.W. £80.00 pp £ Lorenz Teleprinter with tape feature, send/recelve Similar to 444 £80.00 pp £3.00 Creed 75 Mk 4 Receive Teleprinters £60.00 pp £3.00 Creed 75 Mk 4 Receive Teleprinters £60.00 pp £ Paper Winders for above. £25.00 pp £ Sperry Gryro's Compass Mk 4 £18.00 pp £1.00 Inverter Type 100B- 22-28v DC in 115v 3 Phase 400 cycles out 150 VA PF.8 £25.00 pp £1.00 Dial Telephones £3.50 pp £0.75 Klaxton Horns 24v, 240v. £5.00 pp £1.00 Geared motors with built in 600-1 gearing; Electronic brake, reversible, limiting switches, Rough Appearance 12-24v DC £15.00 pp £1.50 Electric Hand Dryers £4.00 pp £1.00 Ferrograph Series 6 Tape Recorder 100-240vAC, Strong Durel Case £40.00 pp £3.00 Phamphenic 25 watt High/Low Inpedance input
47. 48. 49. 50. 51. 52. 53. 54. 55. 56.	MA 152 S.W.R. Bridge 1.K.W. £80.00 pp £ Lorenz Teleprinter with tape feature, send/recelve Similar to 444 £80.00 pp £3.00 Creed 75 Mk 4 Receive Teleprinters £60.00 pp £ Paper Winders for above. £25.00 pp £ Sperry Gryro's Compass Mk 4 £18.00 pp £1.00 Inverter Type 100B- 22-28v DC in 115v 3 Phase 400 cycles out 150 VA PF.8 £25.00 pp £1.00 Dial Telephones £3.50 pp £0.75 Klaxton Horns 24v, 240v £5.00 pp £1.00 Geared motors with built in 600-1 gearing: Electronic brake, reversible, limiting switches, Rough Appear- ance 12-24v DC £15.00 pp £1.00 Ferrograph Series 6 Tape Recorder 100-240vAC Strong Durel Case £70.00 pp £3.00 Ferrograph Series 3 Tape Recorder 100-240vAC, Strong Durel Case £40.00 pp £3.00 Phamphenic 25 watt High/Low Impedance input switchable output 15 ohms-70v, Wooden
47. 48. 49. 50. 51. 52. 53. 54. 55. 56. 57. 58.	MA 152 S.W.R. Bridge I.K.W. £80.00 pp £ Lorenz Teleprinter with tape feature, send/recelve Similar to 444 £80.00 pp £3.00 Creed 75 Mk 4 Receive Teleprinters £60.00 pp £ Paper Winders for above. £25.00 pp £1.00 Inverter Type 100B- 22-28v DC in 115v 3 Phase 400 cycles out 150 VA PF.8 £25.00 pp £1.00 Dial Telephones £3.50 pp £0.75 Klaxton Horns 24v, 240v £5.00 pp £1.00 Geared motors with built in 600-1 gearing: Electronic brake, reversible, limiting switches, Rough Appearance 12-24v DC £15.00 pp £1.00 Electric Hand Dryers £4.00 pp £1.00 Ferrograph Series 6 Tape Recorder 100-240vAC, Strong Durel Case £70.00 pp £3.00 Ferrograph Series 3 Tape Recorder 100-240vAC, Strong Durel Case £40.00 pp £3.00 Phamphenic 25 watt High/Low Inpedance input switchable output 15 ohms-70v, Wooden Case £10.00 pp £2.00
47. 48. 49. 50. 51. 52. 53. 54. 55. 56.	MA 152 S.W.R. Bridge 1.K.W. £80.00 pp £ Lorenz Teleprinter with tape feature, send/recelve Similar to 444 £80.00 pp £3.00 Creed 75 Mk 4 Receive Teleprinters £80.00 pp £3.00 Creed 75 Mk 4 Receive Teleprinters £80.00 pp £3.00 Creed 75 Mk 4 Receive Teleprinters £80.00 pp £ Paper Winders for above. £25.00 pp £ Sperry Gryro's Compass Mk 4 £18.00 pp £1.00 Inverter Type 100B- 22-28v DC in 115v 3 Phase 400 cycles out 150 VA PF.8 £25.00 pp £1.00 Dial Telephones £3.50 pp £0.75 Klaxton Horns 24v, 240v. £5.00 pp £1.00 Geared motors with built in 600-1 gearing; Electronic brake, reversible, limiting switches, Rough Appearance 12-24v DC £15.00 pp £1.50 Electric Hand Dryers £4.00 pp £1.00 Ferrograph Series 6 Tape Recorder 100-240vAC, Strong Durel Case £70.00 pp £3.00 Ferrograph Series 3 Tape Recorder 100-240vAC, Strong Durel Case £40.00 pp £3.00 Phamphenic 25 watt High/Low Inpedance input switchable output 15 ohms-70v, Wooden Case £10.00 pp £2.00
47. 48. 49. 50. 51. 52. 53. 54. 55. 56. 57. 58. 60.	MA 152 S.W.R. Bridge I.K.W. £80.00 pp £ Lorenz Teleprinter with tape feature, send/recelve Similar to 444 £80.00 pp £3.00 Creed 75 Mk 4 Receive Teleprinters £60.00 pp £ Paper Winders for above. £25.00 pp £1.00 Inverter Type 100B- 22-28v DC in 115v 3 Phase 400 cycles out 150 VA PF.8 £25.00 pp £1.00 Dial Telephones £3.50 pp £0.75 Klaxton Horns 24v, 240v £5.00 pp £1.00 Geared motors with built in 600-1 gearing: Electronic brake, reversible, limiting switches, Rough Appearance 12-24v DC £15.00 pp £1.00 Electric Hand Dryers £4.00 pp £1.00 Ferrograph Series 6 Tape Recorder 100-240vAC, Strong Durel Case £70.00 pp £3.00 Ferrograph Series 3 Tape Recorder 100-240vAC, Strong Durel Case £40.00 pp £3.00 Phamphenic 25 watt High/Low Inpedance input switchable output 15 ohms-70v, Wooden Case £10.00 pp £2.00
47. 48. 49. 50. 51. 52. 53. 54. 55. 56. 57. 58. 60.	MA 152 S.W.R. Bridge I.K.W. £80.00 pp £ Lorenz Teleprinter with tape feature, send/recelve Similar to 444 £80.00 pp £3.00 Creed 75 Mk 4 Receive Teleprinters £80.00 pp £3.00 Creed 75 Mk 4 Receive Teleprinters £60.00 pp £ Paper Winders for above. £25.00 pp £ Sperry Gryro's Compass Mk 4 £18.00 pp £1.00 Inverter Type 100B- 22-28v DC in 115v 3 Phase 400 cycles out 150 VA PF.8 £25.00 pp £1.00 Dial Telephones £3.50 pp £0.75 Klaxton Horns 24v, 240v. £5.00 pp £1.00 Geared motors with built in 600-1 gearing; Electronic brake, reversible, limiting switches, Rough Appearance 12-24v DC £15.00 pp £1.50 Electric Hand Dryers £4.00 pp £1.00 Ferrograph Series 6 Tape Recorder 100-240vAC, Strong Durel Case £70.00 pp £3.00 Ferrograph Series 3 Tape Recorder 100-240vAC, Strong Durel Case £40.00 pp £3.00 Phamphenic 25 watt High/Low Inpedance input switchable output 15 ohms-70v, Wooden Case £10.00 pp £2.00 Tape Cartridge Player built in 10 watt
47. 48. 49. 50. 51. 52. 53. 54. 55. 56. 57. 58. 60. 61.	MA 152 S.W.R. Bridge 1.K.W. £80.00 pp £ Lorenz Teleprinter with tape feature, send/recelve Similar to 444 £80.00 pp £3.00 Creed 75 Mk 4 Receive Teleprinters £80.00 pp £3.00 Creed 75 Mk 4 Receive Teleprinters £80.00 pp £3.00 Creed 75 Mk 4 Receive Teleprinters £60.00 pp £ Paper Winders for above. £25.00 pp £ Sperry Gryro's Compass Mk 4 £18.00 pp £1.00 Diverter Type 100B- 22-28v DC in 115v 3 Phase 400 cycles out 150 VA PF.8 £25.00 pp £1.00 Dial Telephones £3.50 pp £0.75 Klaxton Horns 24v, 240v. £5.00 pp £1.00 Geared motors with built in 600-1 gearing; Electronic brake, reversible, limiting switches, Rough Appearance 12-24v DC £15.00 pp £1.50 Electric Hand Dryers £4.00 pp £1.00 Ferrograph Series 6 Tape Recorder 100-240vAC, Strong Durel Case £70.00 pp £3.00 Ferrograph Series 3 Tape Recorder 100-240vAC, Strong Durel Case £10.00 pp £3.00 Phamphenic 25 watt High/Low Inpedance input switchable output 15 ohms-70v, Wooden Case £10.00 pp £2.00 Tape Cartridge Player built in 10 watt amp. £10.00 pp £3.00 Radar Aircraft (No indicator) £40.00 pp £2.00
47. 48. 49. 50. 51. 52. 53. 54. 55. 56. 57. 58. 60. 61.	MA 152 S.W.R. Bridge 1.K.W. £80.00 pp £ Lorenz Teleprinter with tape feature, send/recelve Similar to 444 £80.00 pp £3.00 Creed 75 Mk 4 Receive Teleprinters £60.00 pp £ Paper Winders for above. £25.00 pp £ Sperry Gryro's Compass Mk 4 £18.00 pp £3.00 Inverter Type 100B- 22-28v DC in 115v 3 Phase 400 cycles out 150 VA PF.8 £25.00 pp £1.00 Dial Telephones £3.50 pp £0.75 Klaxton Horns 24v, 240v. £5.00 pp £1.00 Dial Telephones £3.50 pp £0.75 Klaxton Horns 24v, 240v. £5.00 pp £1.00 Dial Telephones £15.00 pp £1.00 Geared motors with built in 600-1 gearing; Electronic brake, reversible, limiting switches, Rough Appearance 12-24v DC. £15.00 pp £1.50 Electric Hand Dryers £4.00 pp £1.00 Ferrograph Series 6 Tape Recorder 100-240vAC, Strong Durel Case £70.00 pp £3.00 Perrograph Series 3 Tape Recorder 100-240vAC, Strong Durel Case £10.00 pp £3.00 Phamphenic 25 watt High/Low Inpedance input switchable output 15 ohms-70v, Wooden Case £10.00 pp £2.00 Tape Cartridge Player built in 10 watt amp. £10.00 pp £2.00 Radar (Decca) Type: Marine £350.00 pp £1.00

Mail order only please to: Dept. MO2

SOUTHERN AVIATION

Station Approach, Epsom, Surrey Telephone (03727) Epsom 20691

EX-COMPUTER STABILISED POWER SUPPLIES

RECONDITIONED, TESTED AND GUARANTEED

Ripple < 10mV o/v protection 120/130v 50 c/s i/p. Stepdown transformer to suit £3. P&P £2. 5/6v 8A £15. 5/6v 12A £18. 5/6v 16A £22.

PAPST (or similar) FANS 41/2 x 41/2 x 2" 100 c.f.m. 50/60 c/s £4 (40p).

PAPST FANS Type 7576, new, 6" dia x 23/16 deep £5

LIGHT DIMMERS 250w £2.70 (16p). BC107/8/9, BC147/8/9, BC157/8/9 all 9p ea. (11p).

ELECTROLYTICS
12000μ 100ν £1.75 (45p). 800μ 100ν £1.50 (45p). 2800μ 100ν 80p (25p). 2240μ 100ν 75p (25p). 11000μ 63ν £1 (25p). 4500μ 35ν 60p (15p). 2000μ 50ν 35p (11p). 4000μ 70ν 80p (20p). 4700μ 63ν 80p (15p). 2500μ 60ν 50p (12p).

EX-COMPUTER PC PANELS. 2 x 4".50 boards for £2.40 (62p).

OPCOA SCA7 7mm 7-seg. led display QH bulbs 12v 55 \(\mu \)
250 mixed resistors
250 mixed capacitors
Si recs 20A 100 piv 60p (10p) 60p (18p) 60p (18p) 60p (18p) 4 for £1 (15p) 4 for £1 (15p) 2N3055 equiv EXTRUDED HEAT SINK for 2 x TO3 ... 50p (15p)

SMALL ELECTROLYTICS
2.2μ 10v, 10μ 35v, 50μ 40v, 100μ 40v, 100μ 6v, 150μ
10v, 64μ 10v, 300μ 10v, 200μ 10v, 12 for 45p (12p).
PIHER PRESETS 100mW
220Ω 470Ω 1k, 4k7, 10k, 47k, 100k, 220k, 12 for 50p

(12p).

(12p).

CALCULATOR KEYBOARDS, TEXAS, p.c. type
60p (10p) REED RELAYS 6v coll h/d contacts . . 5 for £1 (15p)
REED INSERTS h/d contacts 10 for £1 (12p) WATER-COOLED HEATSINKS ex. eqpt. £1.20 (40p)

CHROMED HANDLES ... per pair £1 (20p) per pair £1.50 (25p) 5" mtg. centres 8" mtg. centres

P&P shown in brackets ADD 25% VAT to TOTAL 8% VAT on PSUs, FANS, DIMMERS, BOARDS

KEYTRONICS

Please note new address 332 LEY STREET, ILFORD, ESSEX 01-478 8499

DIRECT **ELECTRONICS LTD.**

INTERCOMMS AND TELEPHONES

All Genuine Instruments NOT Toys

- Simple 2-way wall-fixing kit assembled with 100ft, cable. Only needs 6v Battery and Power Supply, £16+£1 P&P.
- 7-way simple instrument only. Suit 2 to 7-way system. Supplied with installation diagram. £8.50 per unit + £1 P&P.
- 6-way Siemens & Halske superior instrument with wall/desk conversion unit and term, block/cord for easy installation and diagram. £10 + £1 P&P.
- INSTRUMENTS for automatic circuits: 332; 706; 746; 722 (trimfone), etc.
- ULTRA MODERN TYPES, e.g. "Gondola" International; Ericofone (One-piece Horn type); Touch-Button-Dial; Charleston (Candlestick); etc. From £32.85.
- Entrance Phones and Door Locks.
- Large stocks of refurbished and recovered items at extra-cheap prices: G.P.O. & similar types; Loudspeaking phones; Special instruments; all tested to work.
- Jacks; Plugs; Cords; Term. Blocks; Cables (up to 25-way and 50 pairs); etc.
- VIDEO CAMERAS AND MONITORS
- (special purchase direct from importer)
- Trade and privare customers welcome.

MANY SURPLUS ELECTRONIC BARGAINS . FROM OLD STOCK STILL LEFT — COME AND DO A DEAL!

34 LISLE STREET LONDON WC2H 7BD Tel. 01-437 2524

EXCLUSIVE OFFERS

WORLD-WIDE RANGE NEVER BEFORE OFFERED

COMPLETE TRANSPORTABLE H.P. COMMUNICA-TIONS CENTRE housed in Air Conditioned TRAILER fitted two COLLINS KWT-6 500W S.S.B. Transmitter-Receivers and one COLLINS Receiver all fully uneable 2 to 30 m/cs digital readout synthesised frequency control, with line amplifiers and inputs, operating position and remote control facilities and anciliary equipment. Power input 115V or 230V A.C. Full details on application.

PHILCO HC-150 POINT-TO-POINT STRIP RADIO HF RECEIVERS 2/30 m/cs. Ten fully tuneable channels to 0.5 kes with synthesisers. Single and diversity reception on 18B. DSB, SSB with 4 sub-bands to each channel. Full details and prices on application.

HIGHEST QUALITY 19" RACK MOUNTING CABINETS & RACKS

			IBINETS		
Our	Height	Width	Depth	Rack Panel	
Ref.	in inches	in inches	in inches	Space in ins	Price
CL	30	60	36	42	£12.50
·CR	69	30	20	_	€24.00
DM	70	20	26	138	£21.00
FA	85	22	36	160	£22.00
FC	52	25	22	47	€17.00
FG	117	19	18	10	£11.00
FH	15	21	17'	11,	£12.00
FJ	15.	21	15-	12	£12.00
FN	70	24	20	68	£17.00
1.1.6	11	21	17	9	£15.00
LL7	16.	.20	12	14	£15,00
1.1.8	10	20	10	. 9	£15.00
LLS	17	21	17	14	£15.00
LLI	0 52	21	18	46	£15.00

Also Consoles, twin and multi-way Cabinets.

OPEN RACKS Our Height Channel
Ref. in inches Depth
RF 85 3
RG 57 2 Space 79 51 £11.00 £9.00

Full details of all above on request.

We have a large quantity of "bits and pieces" we cannot list—please send us your requirements we can probably help—all enquiries answered.

9		
-	Rhode & Schwarz HUZ Field Indicators	€65.00
4		£47.00
4		P.U.R.
. 1		€2.00
	Dow Key Co-ax. Relays SPST 12 to 110v A.C.	€4.00
4		P.U.R.
- 1		P.U.R.
- 3		£18.00
		€3.00
		P.U.R.
-	The state of the s	€40.00
		€48.00
1		£65.00
		£22.00
- 1	2 KVA Auto-Transformers Coutant 40v 30A Powe Supplies	£30.00
		€29.00
		£35,00
		£22.00
		£60.00
- 1		£4.00
		£70.00
1		£70.00
- 3		€1.00
6		£50.00
1		£75.00:
- 1		P.U.R.
-		P.U.R.
- 1		P.U.R.
		£47.00
- 4		£30.00
1		£23.00
-		£140.00
-		€30.00
-		£24.00
-		P.U.R.
		£24.00.
-		€48.00
		£250.00
10		£250.00

We have a varied assortment of industrial and

INSTRUMENTATION-TAPE RECORDER-REPRODUCERS AMPEX

FR-600 1" and 1/4" 14 and 7 racks Transistorised.
Also 4" 2 track 6 speeds

MINCOM

CMP-100 4" 4" 1" 7 tracks 6 speeds

E.M.I.

BTR-1 R-301. Several other smaller Full details on request.

Prices of above are from £100 to £400



COMPUTER HARDWARE

★ CARD READER 80 col. 600 c.p.m. ★ PRINTER, High speed 1000 lines p.m. ★ TAPE READER, High speed 5/8 track 800 c.p.m.

Prices on Application PLEASE ADD V.A.T. AT APPROPRIATE
RATE TO ABOVE.

P. HARRIS ORGANFORD-DORSET BH16 6BR BOURNEMOUTH-765051

INTRODUCING THE **CUB "COMBI" BLOWTORCH**

up to 2,500° F

Vest pocket size, yet will braze, silver solder small jewellery items, etc., soft solder, strip paint, putty, burn-off oiled spark plugs, etc. Burns up to 1 hour on tiny gas cylinder "Cub". Complete with 2 cylinders and instruction book and

£4.25, Inc. VAT, P&P (extra cylinders 80p per 2)



No. 1000 BRAZING TORCH

Up to 5,000° F

Combined gases gives a small precision flame at up to 5,000° F. — perfect for all hobby crafts. Comp. with 2 Micronox cyls, 1 Butane, fine-wire silver solder and flux (extra cyls. 80p inc. per 2 of

No. 1000 Torch
£13.75 incl. VAT P&P
Butane only Tip £1.03 inc.
"No. 4000 de luxe Set' includes Butane
only Tip plus spark lighter, Bench
Bracker, 6 Micronox. 3 Butane, Silver
Solder and Flux.
£18.25 incl, VAT P&P
Soft solder fit fits No. 1000 and 4000
set via Butane only tip.
92p incl. VAT P&P



'CRAFTSMAN'S' TORCHES up to 6,000° F



A range of mini-torches for all gases, incl. Oxy/Acetylene. Operates from standard gas cyls, or our own mini-packs, for all ultra-line welding, brazing, fusion or cutting, incl. steel, glass, ceramics, in labs. or workshops, 0.002-1in. capacity. Send for leaflet and price list."

MICROFLAME (UK) LIMITED 'FREEPOST', RICKINGHALL, DISS NORFOLK, LP22 1BR TEL: BOTESDALE (037-989) 555

WW-072 FOR FURTHER DETAILS

EURO CIRCUITS

Printed Circuit Boards - Master layouts

EURO CIRCUITS LTD Highfield House West Kingsdown Nr. Sevenoaks, Kent.

IN-CIRCUIT DIOTESTOR TRANSISTOR TESTER

The DIOTESTOR detects faulty diodes and transistors when still in circuit without need for unsoldering.

BRITEC LIMITED 17 Devonshire Road, London SE23 3EN Tel. 01-699 8844 Telex: 8 Telex: 896161

WW-008 FOR FURTHER DETAILS

BROADFIELDS & MAYCO DISPOSALS

21 Lodge Lane, N. Finchley London, N12 8JG Telephone:

01-445 2713

01-958 7624

MAY WE ASSIST YOU TO DISPOSE OF YOUR SURPLUS AND REDUNDANT STOCKS

We will call anywhere in the British Isles, and pay SPOT CASH for Electronic Components and Equipment.

NO WIRING NEEDED

WIRELESS INTERCOM



Each unit plugs into the mains and transmits down the mains cable (up to ¼-mile is possible). Way below the recommended price at ONLY £19.20 + 75p P&P.

MAINS ADAPTORS All for 240v 50/60 Hz input. 6, 7½ and 9 volts DC at 250mA. All 3 voltages. 4-way multi-plug suits almost all Cassettes/ Radios/Calculators

Philips DIN connector (illus.) 35p extra



ONLY £3.30 + 30p P&P. SIX VOLTAGE model. Switchable 3, 4½, 6, 7½, 9 & 12 volts DC at 500mA. Sturdy case, pilot light and on/off switch. Will suit all your present and possible future voltage requirements. Output wired to stid batt, cut-out plus ONLY

std. batt. cut-out plug. ONLY £4.95 + 45p P&P.
Or available with 4-way multiplug outlet for 50p extra.

MAINS ADAPTOR for Pocket Calculators. British made. 6, 7½ or 9 volts at 50mA (state which) and whether 2.5mm or 3.5mm jack plug, or 6mm dia. power plug is required. ONLY £2.65 + 35 P&P.

MAINS ADAPTOR

To suit Philips 71/2 volt DC Cassette Recorders 2202/3, 3300/1/2, 2211, etc. Appearance similar to six-voltage unit above. **ONLY £2.95** + 35p P&P.

DC VOLTAGE REGULATORS



Input: 12 volt car battery.
Output: 6 v 250mA, 7½v
300mA or 9v 350mA
(state which). Module,
black, 1" × 1½" × ½" plack, 12 2 72 approx. Transistor NPN regulator, but suitable POS or NEG earth vehicles. Protected againt reverse polarity input and short-term shorting of output. ONLY £1.95 + 20p P&P.

AUDIO PRE-AMP MODULE

Requirements: 9v to 15v DC or 250 to 350v DC (2.6mA at 9v). Input impedance 50k. Suitable for microphones/auitars, etc. Output imp. 50k of higher. Max. input: 120mV. Max. output: 3 volt. Voltage amplification typically ×20. Characteristic: Flat. ONLY £1.25 + 20p P&P

JEC (Dept WW), Box 60, Crawley, Sussex RH11 7UF

WW-131 FOR FURTHER DETAILS

Illustrations in Applied Network Theory

F. E. Rogers

A hundred numerical and algebraic illustrations designed to exemplify practical circuit problems and introduce, in analysis, principles consistent with studies of synthesis that may be pursued

1973 240 pp., illustrated 0 408 70425 X cased £5.75 0408 70426 8 limp £2.65

Obtainable through any book-

Newnes-Butterworths

BOROUGH GREEN SEVENOAKS **KENT TN15 8PH**

TEL. **BOROUGH GREEN 884567**



QUARTZ CRYSTAL UNITS from

- 1.0-60.0 MHZ
- · FAST DELIVERY
- HIGH STABILITY
- TO DEF 5271-A



TEL. HYTHE 848961

STD CODE 0703

WRITE FOR LEAFLET AT - 1

McKNIGHT **CRYSTAL Co. Ltd.**

HARDLEY INDUSTRIAL ESTATE HYTHE SOUTHAMPTON SO4 BZY.

Mail order protection scheme

Members of the Periodical Publishers Association have given to the Director General of Fair Trading and undertaking to refund the monies sent by readers in response to mail order advertisements (except for classified advertisements) placed by mail order traders who fail to supply goods or refund monies owing to liquidation or bankruptcy. This arrangement does not apply to any failture to supply goods advertised in a catalogue or in a direct mail solicitation. Publishers in membership of the Periodical Publishers Association are making these refunds voluntarily and readers' claims can only be entertained in cases where the mail order advertiser is the subject of liquidation or bankruptcy, where proof of payment can be established and if lodged within three months of the date on which the advertisement appeared. Any claims received after the three month period will be considered at the discretion of the publisher.

LONDON CENTRAL RADIO STORES

TELEPHONE CABLE. Plastic covered grey 4-core colour

coded. 10p per yard.

ELECTRICITY SLOT METERS (5p in slot) for A.C. mains. Fixed tariff to your requirements. Suitable for hotels, etc. 200/250c. 15A. £9.31, 20A. £10.24. P.P. 75p. Other amperages available. Reconditioned as new. 2 years

MODERN TYPE DESK PHONES, red, green, blue or 2-tone grey or black, with internal bell and handset with 0-1 dial £6.50.

5-WAY PRESS-BUTTON INTER-COM TELEPHONES in Bakelite case with junction box handset. Throughly overhauled, guaranteed. Price £5.25. Send s.a.e. 10-WAY PRESS-BUTTON INTER-COM TELEPHONES

20-WAY PRESS-BUTTON INTER-COM TELEPHONES Thoroughly overhauled.

Guaranteed. £7.75 per unit. Send s.a.e.
QUARTERLY CHECK METERS 15A £4.30. 20A £4.64.

25A. £5.31. P. & P. 50p.

All prices subject to fluctuation

Multi Relay Units, Group selectors, Final end selectors and Relays in stock, 20-way Jack strips and tip ring and sleeve plugs. For callers only.

23 LISLE STREET, LONDON, W.C.2 437 2969 Open all day Saturday

SOWTER TRANSFORMERS FOR SOUND RECORDING AND REPRODUCING EQUIPMENT

We are suppliers to many well-known companies, studios and broadcasting authorities and were established in 1941.

and unaccasing. Competitive prices. Large or small quantities. Let us quote.

E. A. SOWTER LTD.

Transformer Manufacturers and Designers
12 Dadham Place, Waterworks Street
Ipswich IP4 1JP. Telephone 0473 52794

WW-024 FOR FURTHER DETAILS

WE PURCHASE ALL FORMS OF ELECTRONIC EQUIPMENT AND COMPONENTS, ETC. SPOT CASH

CHILTMEAD LTD.

7, 9, 11 Arthur Road, Reading, Berks. Tel: 582 605

PRECISION POLYCARBONATE CAPACITORS

RANGE:	DIME	NEIONS				B-,		
VALUE	(mi	m)	LIKE		*	*	土	
(F)	L	D	EACH:	63V Range	1%	2%	5%	
0.1µF	27	12.7	51p	0.47µF	67p	50p	43p	
0.22 pF	33	16	64p	1.0μF	82p	62p	52p	
0.25µF	33	16	67.p	2.2µF	96p	75p	61p	
·0.47 µF	33	19	80p	4.7 uF	€1.62	£1.13	94p	
0.5µF	33	19	87p	16.8µF	£1.96	£1.38	£1.13	
0.68µF	50.8	19	93p	10μF	£2.40	£1.95	£1.64	
1.0µF	50.8	19	£1.03	15μF	€3.22	£2.79	£2.24	
	0.8	25.4	£1.44	22µF	£4.28	£3.68	£3.08	
TABLE	AT I The	DE'A D	CABAC	PEOPLE 11-1	i	** * *		

TANTALUM BEAD CAPACITORS — Values available: 0. 0.22, 0.47, 1.0, 2.2, 4.8, 6.8μF at 15V/25V or 35V; 10μF at 16V/20° or 25V; 22.0μF at 6V or 16V; 33.0μF at 6V or 16V; 47.0μF at 3V or 16V; 47.0μF at

ov, 100.0µr at 5v. ALL at 10p each, 10 for 95p, 50 for E4.								
TRÂNSISTOR								
AC128 14p	BC213/213L 11p	BF173 24p	,					
· BC107/8/9 9p	BC214/214L 11p	BF 178 26p						
BC114 12p	BC267 12p	BF184 22 p						
BC147/8/9 10p	BC268A/384 10p	BF194/BF195 12g	,					
BC153/7/8 12p	BC547/558A 12p	BF196/BF197 13p	,					
BC182/182L 11p	BCY72 12p	BF200 27p	,					
BC183/183L 11p	BD131 39p	BF262/BF263 60p	,					
BC184/184L 12p	BD132 39p	BFY50/51/52 20T						
BC212/212L 14p!	BF115/BF167 22pl	BR101 41r	,					
GET872 25p	2N2926Y 11p	TIP30 A 52g						
OC44/OC45 14p	2N3054 65p	TTP31A 55p	ď.					
OC71 12p	2N3055 50p	TIP32A 64p						
2N2926G L2p.	2N3702/	-TIP3055 55p						
· 2N2926O 11p	2N3704 Tip	MPU131 49g	,					
TAA611B £1.50	SN76013ND £1.50	MPU131 49g ZN414 £1.15	į					
POPULAR DIODES-1N914 6p, 8 for 45p, 18 for 90p, 1N916 8p, 6								

45p, 14 for 90p: 1S44 5p, 11 for 50p, 24 for £1.00; IN4148 5p, 6 27p, 12 for 48p; IN4001 54p; 002 6p; 003 64p; 004 7p; 006 8p;

for 27p, 12 for 48p; 1N4001 54p; 002 6p; 003 64p; 004 7p; 006 8p; 007 84p.

107 84p.

LOW PRICE ZENER DIODES—400MW. Tol. ±5% at 5mA. Values available: 3V, 3.3V, 3.6V, 4.7V, 5.1V, 5.6V, 6.2V, 6.3V, 7.5V, 8.2V, 9.1V, 10V, 11V, 12V, 13V, 13V, 15V, 15V, 16V, 16V, 18V, 20V, 22V, 24V, 27V, 30V. All at 7p each; 5 for 33p; 10 for 65p. SPECIAL OFFER: 100 Zeners for 6.80.

RESISTORS—High stability, low noise carbon film 5%, 4¼W at 40°C, 4½W at 70°C. E12 series only—from 2.20 to 2.20ft, Δ.LL at 1p each, 8p for 10 of any one value. SPECIAL PACK. 10 of each value 2.2Ω to 2.2MΩ (730 resistors) 65.

ES.
SILICON PLASTIC RECTIFIERS—1.5 amp. brand new wire ended DO27; 100 P.I.V. 7p (4 for 26p), 400 P.I.V. 8p (4 for 30p).
BRIDGE RECTIFIERS—2½ amp. 200V 40p, 350V 45p, 600V 55p.
SUBMINIATINE VERTICAL PRESETS—0.1W only, ALL at 5p each; 50Ω 100Ω, 220Ω, 470Ω, 680Ω, 1kΩ, 2.2kΩ, 4.7kΩ, 6.8kΩ, 10kΩ, 2.2kΩ, 4.7kΩ, 6.8kΩ, 10kΩ, 15kΩ, 2.2kΩ, 4.7kΩ, 6.8kΩ, 100Ω, 2.5kΩ, 5MΩ, 2.2kΩ, 4.7kΩ, 6.8kΩ, 100Ω, 2.5kΩ, 5MΩ, 2.5kΩ, 2.5kΩ, 5MΩ, 2.5kΩ, 2

PILEASE ADD 15p POST AND PACKING ON ALL ORDERS BELOW 65. ALL EXPORT ORDERS ADD COST OF SEA/AIR MAIL.

PLEASE ADD 25% VAT TO ORDERS
Send S.A.E. for lists of additional ex-stock items
Wholesale price lists available to bona fide compan

MARCO TRADING

(Dept. D10)

The Old School, Edstaston, Nr. Wem **Shropshire** Tel. Whixall (Shropshire) (STD 094872)

464/5 (Proprs: Minicost Trading Ltd.)

STABILIZER

With two years' experience of frequency shifters the new Stabilizer includes all the features which have shown themselves to be desirable in a unit for how reduction. It provides shifts between 1 and 10 Hertz either upwards or downwards and has a front panel gain control, signal overload LED and SHIFT/BYPASS switch as well as a mains switch and neon. This unit has a considerably lower noise level than any previous shifter and hum pickup within the small case is avoided by the mains transformer, and input vansformer in the balanced version, being in mumetal screening cans. The input amplifier is protected from high voltage spikes on the signal line, whether from valve eculpment or occurring through static or earth leakage voltages while a system is being plugged up. The output line driving amplifier is preceded by a 24Hz high pass filter which not only provides further rejection of the shifting accillator but is general good practice before feeding shot a power amplifier. Available as a boxed unit with either balanced or unbalanced signal lines. Rack mounting version also available offering studio quality slider 'SHIFT' control, duplicated jack and XLR connectors and a smart anodised finish with an engraved front panel.

A British invention designed in the sunshine outside The Forge during summer 75, based on a shifting technique developed at the University of longer state Institute of Science and Technology and manufactured under longer.

Manchester trisusure of the content of the content

The microphuse tasks of the control of the small non-reveruerate groups 10Hz round the loop, which is effective in the small non-reveruerate rooms involved. Group hearing aid systems for teaching deaf children Microphones or radio microphones for discussion groups or 'floor questioners' who are within the intended coverage of the PA loudspeakers as well as for straightforward sound reinforcement and public address. CHOICE OF SHIFT FREQUENCY
Actual sustained howling is suppressed even by very small shifts as low as 1Hz
As the gain is advanced above the previous howltround point, coloration develops gradually until, with 6-10dB extra gain, a sustained 'warbling' starts. In general, the greater the frequency shift, the more the onset of coloration is delayed. There is, however, a limit to useful frequency shift, which may be 3Hz or less in large and/or reverberant halls, In small and/or dead rooms shifts as high as BHz may be necessary for optimum results.

+5Hz FIXED SHIFT CIRCUIT BOARDS for WW July 1973 article

Small enough to be built inside the cabinets of many amplifiers

Complete kit and board £24 Board built and aligned £31

Including psu and

DESIGNER

Write or ring for leaflet giving full specifications for these or any other items— STEREO DISC AMPLIFIER, 10 OUTLET DISTRIBUTION AMPLIFIER, MICROPHONE PREAMPLIFIER, PPM DRIVE CIRCUITS and Ernest Turnel PPM MOVEMENTS 642, 643 and TWIN, all meeting IBA requirements.

SPECTRUM SHIFTER:
Variable shifts 0.1 — 1000Hz for weird special effects of

SURREY ELECTRONICS

The Forge, Lucks Green, Cranleigh Surrey GU6 7BG (STD 04866) 5997

Cash with order less 5%. UK post free

Add VAT at 8%

Towers' International **Transistor** Selector

T. D. TOWERS

MBE, MA, BSc, CEng, MIERE

No professional or enthusiast engineer should be without this time saving comprehensive reference work. Compiled by an expert to cater for the requirements of industry it is equally essential to the hobbyist, teacher, component buyer and

The 142 large pages are crammed with concise information on over 10,000 British, U.S., European and Japanese devices, sensibly tabulated for easy reference.

Contents include electrical specifications, base types and connections, source of manufacture, maker's addresses and much other vital informa-

All for £3.40

including postage

To: Technical Book Services (WW1) 25 Court Close, Bray, Maidenhead, Berks. SL6 .) copies of Towers' International Transistor Selector. I enclose cheque/postal order for £.

CAPACITY AVAILABLE

FARNBOROUGH ELEC-TRONIC SERVICES

Electronic prototype wiring, printed circuit board assembling, at competitive prices.

Design, Manufacture and finishing of metal work for the Electronic/Electrical fields.

TEL. FARNBOROUGH 44592

4505

SERVICE AND REPAIRS

AUDIOMASTER BACKGROUND MUSIC . . . service, sales. Tape programmes. P. J. Equipments, 3 Onslow Street, Guildford 4801. (12

THOR-HOLE CONVENTIONAL P.C.B.'s gold plating, roller tinning, prototypes, silk screening, drilding. All or part service. — ELECTRO-CIRCUITS (P.C.) LTD., Delamare Road, Chesnut, Herts. Tel. Waltham Cross 38600 or 20344.

TUBE POLISHING, mono, £5.63, colour £5.94. C.W.O. Return carriage and VAT paid. Phone: N.S. 300, Retube Limited, North Somercotes, Lough, Lincs. (27

RECEIVERS AND AMPLIFIERS -

HRO Rx5s, etc., AR88, CR100, BRT400, G209, S640, etc., etc., in stock, R. T. & I. Electronics, Ltd., Ashville Old Hall, Ashville Rd., London, E11, Ley 4986. (65

SIGNAL Generators, Oscilloscopes, Output Meters, Wave Voltmeters, Frequency Meters, Multi-range Meters etc., in stock. R. T. & I. Electronics, Ltd., Ashville Old Hall, Ash-ville Rd., London, E.11. Ley 4986. (64

COURSES

Scholarship Awarded by The Institution of **Electrical Engineers**

The Council of the Institution of Electrical Englneers will consider for award this year Undergraduate and Postgraduate Scholarships with a maximum value of £600 per annum.

The closing date for the receipt of applications is 1st May, 1975, and late applications cannot be considered.

Full particulars of the conditions governing the award of these Scholarships may be obtained from:

The Director, Qualifications Department, The Institution of Electrical Engineers, Savoy Place, London WC2R 0BL

RADIO and Radar M.P.T. and C.G.L.I Courses. Write: Principal, Nautical College, Fleetwood, FY7 8JZ. (25

TAPE RECORDING ETC.

RECORDS MADE TO ORDER

DEMO DISCS MASTERS FOR RECORD COMPANIES

VINYLITE **PRESSINGS**

Single disc: , 1.20, Mono of Stereo, delivery 4 days from your tapes. Quantity runs 25 to 1,000 records PRESSED IN VINYLITE IN OUR OWN PLANT. Delivery 3-4 weeks. Sleeves/Labels. Finest quality NEUMANN STEREO/Mono Lathes. We cut for many studios UK/OVERSEAS. SAE list.

DEROY RECORDS

PO Box 3, Hawk Street, Carnforth, Lancs. Tel. 2273 (82

VALVES WANTED

WE BUY new valves, transistors and clean new components, large or small quantities, all de-tails, quotation by return — Walton's, 55 Wor-cester St., Wolverhampton. (62

NEW GRAM AND SOUND EQUIPMENT

GLASGOW. Hi Fi, Cassette Decks, Tape Recorders, Video Equipment, always available we buy, sell and exchange for Hi Fi sets and photographic equipment. VICTOR MORRIS Audio Visual Ltd, 340 Argyle Street, Glasgow, G2, 31 G1, 8/10 Glassford Street, Glasgow, G2, 31 Sauchiehall Street, Tele: 041-221 8958.

CONFIDENTIAL **BOX NUMBER** SERVICE

Advertisers who wish to reply to BOX NUMBERS have the assurance that no personal details or other information relating to their identity will be disclosed to enquirers.

READERS who do not wish their replies to be forwarded to a particular company or individual should enclose their letter in a sealed envelope, addressed to the Box Number in the usual manner, and post this together with a note giving details of whom any replies should not be forwarded, to the Box Number Manager, Wireless World.

Letters not forwarded will be destroyed and no correspondence can be entered into.

BUILD YOURSELF A 25W AMP FOR ONLY

COMPLETE KIT SUPPLIED

FEATURES

* TR

* PO

* 250

* MO

OVERSEAS ORDERS £34.50 GENUINE BIG SOUND VALUE!

DORAM, ONE OF BRITAIN'S LEADING MAIL-ORDER DISTRIBUTORS OF AUDIO ACCESSORIES AND COMPONENTS BRINGS YOU THE 'INTERNATIONAL 25' · A 25W STEREO AMP · THAT YOU CAN BUILD YOURSELF! THIS 'REAL VALUE FOR MONEY' KIT IS SUPPLIED WITH CLEAR ASSEMBLY INSTRUCTIONS AND RELIABLE COMPONENTS TO GIVE YOU A BIG SOUND TO BE PROUD OF.

- * TRIPLE OP-AMP PRE-AMPLIFIER
 - * POWER 'DARLINGTONS' IN OUTPUT STAGE
 - * 25W R.M.S. PER CHANNEL INTO 8 OHMS
 - * MODERN, ELEGANT STYLING

DOLAM

MANY MORE INTERESTING AUDIO KITS AND COMPONENTS LISTED IN DORAM'S CATALOGUE PRICED AT ONLY 60p

THE DOORWAY TO AMATEUR ELECTRONICS

P.O Box TR8, Leeds LS12 2UF Tel: Leeds (0532) 34222

INDEX TO ADVERTISERS

Appointments va	icant Advertisements appear (on pages 98-110
PAGE	PAGE	PAGE
Acoustical Mfg. Co. Ltd	Gardners Transformers Ltd	Radford Audio Ltd
Acoustic Transducer Co. Ltd 48	Grampian Reproducers Ltd 10	Ralfe, P
Aero Electronics Ltd	Greenwood Electronics Ltd	Rank Cintel
Ambientacoustics	Hall Electric Ltd 4	Rank Film Equipment
Ambit International Ltd	Harmsworth Townley & Co. Ltd. Readers Reply Card	Rastra Electronics Ltd
Ancom Ltd 20	Harris Electronics (London) Ltd 18, 31	R.C.S. Electronics
A.O.T. Dynamco 56	Harris P	Rean Products Ltd
Armstrong Electronics Ltd95	Hart Electronics 64	Replecomps Ltd. 73 R.E.W. Audio Visual Co. 96, 112
A.S.P. Ltd	Heath (Gloucester) 7	R.I. Audio 34
Aspen Electronics Ltd	Henry's Radio Ltd	Rogers Developments (Electronics) Ltd
Audix Ltd 5	Hi-Fidelity Designs 80	Rola Celestion Ltd. 69
B. Bamber Electronics	Hi-Fi Yearbook 90	Rownsgem Ltd. 97
Barr & Stroud Ltd 41	Hoymitz Electronics Ltd	R.S.T. Valves Ltd. 66
Barrie Electronics Ltd 67	I.L.P. (Electronics) Ltd 70	Salford Electrical Insts. Ltd. 38
Bayliss, A. D. & Sons Ltd	Icelectrics Ltd	Salon de L'Interelectronique 42
Beli & Howell Ltd 54, 55	Icon Design	Samsons (Electronics) Ltd. 84
Bentley Acoustic Corp. Ltd	Imtech Products Ltd. 3, 96	Scopex Ltd
B.H. Component Factors Ltd	Industrial Tape Applications Ltd	Scott, James (Electronics) Ltd
Bi-Pak Semiconductors Ltd	Inland Motor Services (Reading) Ltd 12	S.C.S. Components
Bi-Pre Pak Ltd. 65 Brandenburg Ltd. 36	Integrex Ltd	Semicon Indexes Ltd 43
Brenell Eng	J.H. Associates Ltd	S.E. Laboratories Ltd Loose Insert
Britec Ltd. 114	James Electrical Co	Service Trading Co
Broadfields & Mayco Disposals	J.E.T. Electronics 62	Servo Data Ltd
Bull, J., Electrical Ltd	Keytronics Ltd	Servo & Electronics Sales Ltd. 81
Butterworth & Co. (Publishers) Ltd. Loose Insert	Kinnie Components Ltd	S.G.S. Ates U.K. Ltd
B&W Loudspeakers Ltd	Kramer & Co	Shelton Instruments Ltd. 25
	Ledon Instruments Ltd	Shure Electronics Ltd
Cambridge Audio Ltd	Levell Electronics Ltd. 1	Sinclair Radionics Ltd. 50, 51 Sintel 68
Cambridge Learning	Lexor Electronics Ltd	S.M.E. Ltd.
Chiltmead Ltd. 114 Chromasonic Electronics 57	Lektropaks Ltd	Sowter, E. A., Ltd. 114
Cintec Ltd	Light Soldering Developments Ltd 14	Southern Aviation
City Audio	London Central Radio Stores 114	Spectronics 97
Colomor (Electronics) Ltd	Longs Ltd	Strumech Eng. Ltd. 34
Combined Precision Components Ltd	Lynx (Electronics) London Ltd 82	Suggen, J. E. & Co. Ltd
Computer Sales & Services 88	Macinnes Labs. Ltd	Sullivan, H. W. Ltd
Condor Electronics Ltd. Cover 3 Coutant Electronics Ltd	Magnat Sound Systems Ltd 97	Surrey Electronics
Coutant Electronics Ltd	Magnetic Tapes Ltd	Swanley Electronics Ltd. 67
Crofton Electronics Ltd	Mail Order Protection Scheme	Swift of Wilmslow 68 Tannoy Products Ltd. 6
C.T. Electronics Ltd	Maplin Electronic Supplies	Technical Book Services
Danavox (G.B.) Ltd	Marco Trading Co. 115 Mayware Ltd. 27	Technomatic Ltd
Deimos Ltd. 43 Dema Electronics International 40	McKnight Crystal Co	Telcon Metals Ltd
Direct Electronics Ltd	McLennan Eng. Ltd 28	Telecommunications Ltd
Dolby Noise Unit	Marconi Instruments Ltd Cover 2	Teledyne Acoustic Research9
Doram Electronics Ltd	Marshall, A., & Sons (London) Ltd 72	Teleprinter Equipment Ltd 91
Drake Transformers Ltd	Medelec Ltd	Telequipment Products (Tektronix U.K.) Ltd 44
Dymar Electronics Ltd	Meteronic Ltd	Teleradio Special Products
East Cornwall Components	Microflame (U.K.) Ltd	Telford Products Ltd
Edgington, John & Co. Ltd	Micrometals	Teonex Ltd
Edicron Ltd	Mills, W	Thomson CSF (Electronic Tubes) Ltd. 13 Time Electronics Ltd. 66
Eddystone Radio Ltd	Modern Book Co	Trampus Electronics
Electrokit Ltd	Multicore Solders Ltd Cover 4	Valradio Ltd
Electronic Brokers Ltd		Vitavox
Electro Systems & Timing Co	Naim Audio	Wayne, Kerr, The, Co. Ltd 2
Electrovalue Ltd	OCLI Optical Coatings Ltd	West Hyde Developments Ltd 91
English Electric Valve Co. Ltd	Olson Electronics Ltd	West London Direct Supplies 96
	Partridge Electronics Ltd 62	Whiteley Electrical Radio Co. Ltd
Famell Instruments Ltd	Physical & Electronic Labs. Ltd 62	Wilmslow Audio
Fashionable Leatherwear 83 Feedback Instruments Ltd. 34	Powertran Electronics 61, 63	Wilkinson, L. (Croydon) Ltd. 96 Wireless World Annual 76
Ferranti Ltd	Precision Petite Ltd	Wireless World Wallchart 88
Ferrograph Professional Recorder Co. Ltd 8	Proops Bros. Ltd	Wireless World Circuit Designs 85
Ferrograph Co. Ltd	Pulse Electronics Ltd	Wound Electronic Components Ltd. 62
Fi-Comp Electronics 91	Q-Max Electronics Ltd	Wye Electronics Ltd
Fraser-Manning Ltd	Quality Electronics Ltd 32	Wye Electronics Ltd. 25 Z. & I. Aero Services Ltd. 30, 60
Future Film Developments Ltd 66	Quartz Crystal Co. Ltd	Zettler (U.K.) Division
a tan appear		

Printed in Great Britain by QB Ltd., Sheepen Road, Colchester, and Published by the Proprietors LP.C. ELECTRICAL-ELECTRONIC PRESS LTD., Dorset House, Stamford St., London, SET 9LU telephone 01-261 8000. Wireless World can be obtained abroad from the following: AUSTRALIA and NEW ZEALAND: Gordon & Gotch Ltd. INDIA: A. H., Wheeler & Co. CANADA: The Wm. Dawson Subscription Service, Ltd. Gordon & Gotch Ltd. SOUTH AFRICA: Central News Agency Ltd.: William Dawson & Sons (S.A.) Ltd. UNITED STATES: Eastern News Distributors Inc. 155 West 15th Street, New York, N.Y. 10011. CONDITIONS OF SALE AND SUPPLY. This periodical is sold subject to the following conditions namely that it shall not without the written consent of the publishers first given be lent, re-sold, hired out or otherwise disposed of by way of Trade at a price in the United Kingdom in excess of the recommended maximum price shown on the cover, and that It shall not be lent, re-sold, hired out or otherwise disposed of in a mutilated condition or in any unauthorised cover by way of Trade or affixed to or as part of any publication or advertising, literary or pictorial matter whatsoever.

T2001

THIS CARTRIDGE CAN EQUAL THE PERFORMANCE OF ALL THESE

SHURE M75/8 TYPE 2 £12.37
Rec R.P.
SHURE M75/6 £8.10

SHURE M44/7 £7.45

PHILIPS GP400 E17.06

GOLDRING G820 E11
GOLDRING G820 E11

GOLDRING G800 £8.10

AUDIO TECHNICA AT/66 £5.9

tenorel

STEREO 'MAGNEDUCT' CARTRIDGE

TECHNICAL SPECIFICATIONS:

 Separation
 More than 25db at 1000 Hz

 Frequency Response
 15 to 25000 Hz

 Compliance
 20 x 10⁻⁶ CM/DYNE

 Output
 5.5 mV at 1000 Hz – 5cm/sec

 Playing weight
 1½ – 3 grammes

 Weight
 7 grammes

 Inductance
 550 mH

 DC Resistance
 520 ohms

Measuring Records......DECCA SXL 2057 B + K QR 2009

a cartridge of tomorrow...TODAY!

COME AND SEE US ON STAND No. D15 AT THE AUDIO FESTIVAL AND FAIR 20th - 26th OCTOBER, OLYMPIA **£5.45**

EXCL. VAT
Recommended Retail Price
MADE IN HOLLAND



DISTRIBUTORS REQUIRED IN ALL COUNTRIES. FOR FURTHER DETAILS CONTACT: TENOREL LAMBOSTRAAT, 2 BUSSUM, HOLLAND.

CONDOR ELECTRONICS LIMITED, 100 COOMBE LANE, LONDON SW20 0AY. TELEPHONE: 01-946 0033 (4 LINES). TELEX: 928502.

The fastest bird in the business

Distributors of cartridges, styli, record cleaners, condenser microphones, headphones, and adaptors etc. Guaranteed 24 hour despatch service.

Multicore Solder preforms, a little something for automatic processes.

Multicore Preforms.

Multicore precision made solder preforms come in virtually any shape or size Rings, washers, discs, pellets. and lengths of solder tape - in most soft solder alloys. Designed, with or without flux cores, to make the most of automatic soldering processes, a solder preform is simple and accurate to use. It's just positioned between the parts to be soldered and the temperature of the metal surfaces raised to about 50°C above the melting temperature of the solder. The solder preform does the rest. Heating techniques can include gas flame, hot plate, oven conveyor, induction coils, resistance/electrode soldering, hot gas and infra-red.

Multicore Solder Preforms just get on with the job. Automatically.

Our Solder Creams, something else again...

New Multicore Solder Creams are designed for electronics assembly where quality is vital. Like manufacturing diodes, for instance, or making a tuner chassis, or soldering thickfilm circuits.

A finely graded solder alloy powder in a thixotropic organic vehicle. It's often quicker, cheaper, easier and more reliable than other soldering techniques. It's different. It doesn't spit or need stirring. It can be applied by syringe, automatic dispenser or screen printing—giving instant soldering with good spread, strong joints with low contact angles. It can act as a temporary adhesive during assembly and the clear colour flux residue—without solder globules—simplifies inspection.

There are three types of Multicore Solder Cream—one of them may be just what you've been looking for. Approved USA Federal Specification QQ-S-571E

of them may be an looking for.
pecification QQ-S-571E

XM 27330

XM 27298

62/36/2 Sn/Pb: Ag 60/40 Sn/Pb

239 Low Melting Point Soldering of silver and gold-plated surfaces 188

250 General purpose joints requiring high quality solder

On Qualified Products List of U.S.A. Defense Supply Agency


XM 27328

96/4 Sn/Ag

221

Higher lemperature

resistant joints. Lead free. Higher joint strength than Sn/Pb





Multicore

Product Ref.
Alloy Composition

Melting Point or Liquidus °C

Recommended Flow Temperature °C Typical Application





For full information on these or any other Multicore products, please write on your company's letterhead direct to: Multicore Solders Limited, Maylands Avenue, Hemel Hempstead. Hertfordshire HP2 7EP.

Tel: Hemel Hempstead 3636. Telex: 82363.