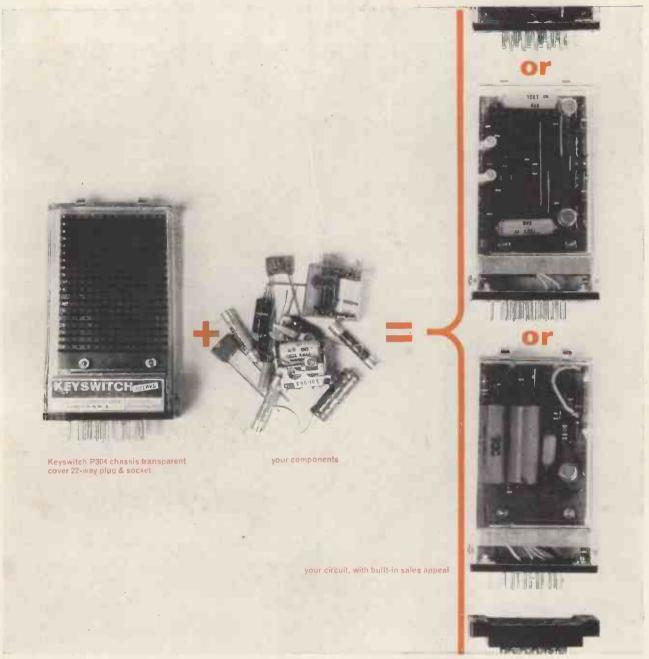
OCTOBER 1967 Three Shillings DOMESTIC RECEIVER TECHNIQUES Vorld ELECTRONICS • TELEVISION • RADIO AUDIO



assembled units courtesy of South London Electrical Equipment Co. Ltd.

We've got the biggest little chassis in town

SAVE TIME & MONEY with precision-built Keyswitch plug-in chassis. They're the ideal way to put a handful of circuitry together, and not necessarily a small handful either. Even relays and small motors can be mounted in these versatile units. Here's your choice of mounting space:

Keyswitch P304S - 53in3 Keyswitch P304 (illustrated) - 7½in3

Keyswitch 2P304 (with 44-way connectors) - 15in3

Whether you use your own mounting board, or the

optional Keyswitch printed-circuit board with its mounting-hole grid backed by interconnecting copper strips, you have an infinite variety of circuit and layout possibilities. And all this for as little as 15/- a time, from Keyswitch Relays Ltd, 120 Cricklewood Lane, London NW2; telephone 01-452 3344; telex 262754.

KEYSWITCH RELAYS

Editor-in-chief:

W. T. COCKING, F.I.E.E.

Editor:

H. W. BARNARD

Technical Editor:

T. E. IVALL

Editorial:

B. S. CRANK

F. MILLS

G. B. SHORTER, B.Sc.

Drawing Office:

H. J. COOKE

Production:

D. R. BRAY

Advertisements:

G. BENTON ROWELL (Manager)

J. R. EYTON-JONES

Iliffe Technical Publications Ltd., Managing Director: Kenneth Tett Editorial Director: George H. Mansell

Dorset House, Stamford Street, London, S.E.1

Subscribers are requested to notify a change of address four weeks in advance and to return wrapper bearing previous address

© Iliffe Technical Publications Ltd., 1967. Permission in writing from the Editor must first be obtained before letterpress or illustrations are reproduced from this journal. Brief extracts or comments are allowed provided acknowledgement to the journal is given.

VOLUME 73 No. 10 PRICE: 3s.

FIFTY-SEVENTH YEAR OF PUBLICATION

Wireless World

ELECTRONICS, TELEVISION, RADIO, AUDIO

OCTOBER 1967

463	What	is the	Electronics	Industry?
-----	------	--------	-------------	-----------

- 464 Domestic Receiver Techniques
- 472 Stereo Signal Simulator
- 476 Colour TV Standards Converter
- 482 Semi-stabilized D.C. Supply
- 483 German Colour Television Starts
- 488 Wireless World Digital Computer-3
- 496 New Measurement Techniques
- 500 Colour TV Circuit Round-up

by T. D. Towers

by G. W. Short

by D. E. O'N. Waddington

SHORT !TEMS

- 470 R.S.G.B. Show
- 471 BBC-2 Reception
- 471 Stroboscopic Hologram Interferometry for Transducers
- 475 Temperature Compensation Method for Oscillators
- 495 Manchester Electronics Show
- 498 Bistable Resistors
- 505 Component Specifications

REGULAR FEATURES

463	Edit	orial	Con	meni

- 478 World of Wireless
- 480 Personalities
- 482 Books Received
- 487 October Meetings
- 494 Books Received
- 495 Literature Received


- 499 World of Amateur Radio
- 506 Letters to the Editor
- 509 News from Industry
- 510 New Products
- 516 Conferences and Exhibitions
- 516 H.F. Predictions

PUBLISHED MONTHLY (3rd Monday of preceding month). Telephone: 01-928 3333 (70 lines). Telegrams/Telex: Wiworld Hiffepres 25137 London. Cables: "Ethaworld, London, S.E.1." Annual Subscriptions: Home: £2 6s 0d. Overseas; £2 15s 0d. Canada and U.S.A.; \$8.00. Second-Class mail privileges authorised at New York N.Y. BRANCH OFFICES: BIRMINGHAM: 401, Lynton House, Walsall Road, 22b. Telephone: Birchfields 4838. BRISTOL: 11 Marsh Street, 1. Telephone: Bristol 21491/2. COVENTRY: 8-10, Corporation Street. Telephone: Coventry 25210. GLASGOW: 123, Hope Street, C.2. Telephone: Central 1265-6. MANCHESTER: 260, Deansgate, 3. Telephone: Blackfriars 4412. NEW YORK OFFICE U.S.A.: 300 East 42nd Street, New York 10017. Telephone: 867-3900

O.K.

-so you're not a

patient...



only when you have been seriously ill yourself do you realise the importance of immediate communication. It may only bring simple re-assurance—it can mean the difference between life and death. G.E.C. have a communications system for every need, not the least of which is G.E.C. Nurse Call, a simple bed-side system easily operated by

children or the chronic sick. Particularly if you are connected with hospital administration, you should know more about Nurse Call. Ask G.E.C. about it today.

G.E.C. systems are adaptable to industrial or commercial use where instant communications are essential. Could you use such a system?

G.E.C. Communications—increasing efficiency, helping the community.

Radio Telephones, Mobile Air-to-Ground, Long Distance & Hospital Communications. Closed Circuit Television. Remote Control & Supervisory Systems.

Electronics

Information Centre, G.E.C. (Electronics) Limited, Communications Division, Spon Street, Coventry Telephone: Coventry 24155. A subsidiary of the General Electric Company Limited, of England

Wireless World

ELECTRONICS, TELEVISION, RADIO, AUDIO

What is the Electronics Industry?

THIS, strangely enough, is the question posed by the Economic Development Committee for the Electronics Industry, in its recently issued survey of the industry's statistics. This is no new question. Indeed, on more than one occasion during the past fifteen or twenty years we have sought to define "electronics." At one time the generally accepted definition was "radio-like techniques and devices, especially valves, applied to non-communication purposes," but electronics, the child of the radio family, has now grown to maturity and the offspring's name has, by common usage, become the family name.

However, to get back to the E.D.C's question, the definition of an industry is essentially arbitrary. Among the criteria which can be used as the basis of a definition are "the physical nature of the product; the technology used in production; or the need which the product meets." Sometimes these criteria coincide and the defining of the industry is not difficult. However, where, as in electronics, "a technology is advancing rapidly and spreading its influence widely." giving a clear definition of the industry concerned is particularly difficult. The E.D.C. survey points out, that because some car ignition systems use semiconductors no one would suggest that this makes a car an electronic product. Similarly the electronic distributor, probably made by a motor accessory manufacturer, is unlikely to be regarded as an electronic product.

Although, so far as the Government is concerned, any definition is arbitrary, and would appear from the report to be made primarily for the purpose of statistics, "it will tend to change as technology and industrial structure change." The present "minimum list headings" (M.L.H.) of the Government's "standard industrial classification" defining the electronics industry are (a) valves, (b) consumer goods, (c) capital goods, and (d) components.* The E.D.C. also includes telegraph and telephone apparatus in

the industry.

According to the latest survey "no precise definition of the electronics industry has ever been accepted by the E.D.C." and it is now proposing a major regrouping. First there would be one M.L.H. for the components sector of the industry with three sub-divisions: active and passive components and microcircuits. It is stated that "the microcircuit sector is included in case by the time of the next census or the one after a substantial number of establishments making these circuits exist independently as off-shoots of both active and passive component (or other) firms." Secondly, there would be one M.L.H. for each of the main product sectors—capital goods, telephone equipment, and consumer goods. Lastly an M.L.H. for "the rather small but mixed sector of firms making audio products and components."

It may well be that integrated circuits (l.s.i. devices particularly, which combine active and passive component manufacture, assembly and testing) will provide a unifying influence on the whole industry. It is blatantly clear that the number of i.c. manu-

facturers is going to be small but their influence could be very extensive.

One other aspect of the past industrial structure has been a proliferation of trade associations, each one speaking for a particular section without an effective co-ordinating body bringing together the various sectors of the industry.

VOL 73 NO 10 OCTOBER 1967

^{* (}a) valves, c.r.ts. semiconductors and electronic rectifiers; (b) radio and television receivers and sound reproducing and recording equipment including gramophones, gramophone records and tape recordings; (c) capital goods—radio and television transmitters, communication receivers, radar and electronic navigational aids, electronic computers, industrial electronic equipment, electronic medical equipment, high-frequency heating apparatus, electronic testing and measuring equipment, X-ray apparatus, etc.; and (d) components, including resistors, capacitors, inducers, circuit breakers for electronic equipment, sound reproduction components, printed circuits, etc.

Domestic Receiver Techniques

Developments in circuitry and construction seen at recent trade shows in London

SOUND RECEIVERS

FTER looking round the trade shows at domestic radio receivers the feeling that one has seen it all before becomes very strong. The development of sound radio in Britain has to a large extent been overshadowed by that of colour television, manufacturers having concentrated the major part of their resources on this. As a result a large number of this year's models consist of last year's printed boards in new cabinets. It could be argued that there is no point in developing the domestic radio further as the public is on the whole satisfied with what it is getting and that this after all is what counts.

However, it is a well-known fact that modern sets last longer and because of this sales are falling as the market approaches saturation. Surely, then, it is up to set designers to produce something sufficiently tempting to encourage the public to consign that old, but still serviceable, receiver to the scrap heap in favour of a new one. People are not going to throw away a three waveband a.m./f.m. receiver for another three waveband a.m./f.m. receiver that has more plastic gold trim and sounds only marginally better. The answer probably does not lie in improved performance, the majority of purchasers caring little for improved selectivity and lower harmonic distortion. An approach should be to make the receiver perform some other useful function in addition to receiving broadcasts. Some examples of this are already to be seen, but additions should lean towards the electronic rather than the mechanical. With a little ingenuity the domestic receiver could be made to perform all manner of extra tasks—burglar alarm, baby alarms, intercom, electronic timers; if a car radio, an antitheft device, etc.

The integrated circuit and the f.e.t. are still not to be seen in domestic receivers and most of the large manufacturers do not seem to be doing much along these lines. The general impression is that everybody is adopting a "we'll wait and see" attitude. However, varicaps are being used in increasing numbers, mostly

in f.m./a.f.c. circuits.

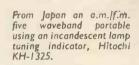
For some time now many portable radios have included a switch to cut out the internal ferrite aerial and bring in a separate aerial coupling coil when the receiver is to be used in a car, the idea being to improve the signal/noise ratio. The Pye group have adopted a somewhat different system in one of their models (Pye 1373 Ekco PT305, Ferranti 5503), a medium- and longwave portable. In this the ferrite rod is left in circuit but when the car aerial is plugged in a single stage wideband r.f. amplifier is brought into play that gives about an extra 6dB of gain. The circuit of the r.f. amplifier, shown in Fig. 1, has been designed to operate when coupled to the car aerial via a "standard" length of

coaxial cable (32 in). This set's brother (Pye 1372, Ekco PT304, Ferranti 5501) is a v.h.f., medium- and long-wave version that does not include the r.f. amplifier. The sets retail at 16gn and £20 9s, respectively.

Incorporating one of the features suggested in the introduction and looking most unlike a radio receiver is the Beolit 500 (35gn) from the Bang and Olufsen range—a continental design, of course. This is an eleven transistor v.h.f. receiver that can receive five push-button-selected stations and, if an external loudspeaker is connected, will also function as an intercom. The preset tuning system is interesting in that the conventional multi-gang tuning capacitor has been replaced by two



Alba 535 (£14-19-6), a three waveband seven transistor portable using modular circuit techniques.







This portable from Grundig (Yacht Boy 208 33.5gn) provides 2 W output to a 5.75 x 3.75 inch loudspeaker, it has three a.m. wavebands plus v.h.f.|f.m.

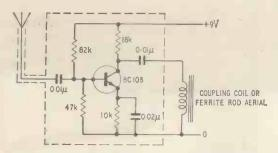


Fig. 1. The r.f. amplifier employed for car aerial coupling in some portables from the Pye Group.


varicap diodes, the actual tuning being carried out by potentiometers (Fig. 2). Only one of the five potentiometers is shown in the drawing. The 22.5 V control voltage for these is obtained from a separate battery, thus avoiding trouble that could be caused by stray coupling with other circuits via the power supply line. It will be noticed that the collectors of both the r.f. amplifier and the oscillator are tuned; the varicaps also provide the means for applying a.f.c. B. & O. have restyled the Beomaster 1000 and the 900. They have respectively become the 1000K (84gn) and the 900K (73gn), and incorporate some improvements. It is interesting to note that these models have a fully stabilized power supply rail, the stabilizer circuits using three transistors.

Turning now to a portable from Japan at the higher end of the price range (£57 9s 8d) the FV 1700, from Sharp, has a very full specification. Significant features are f.m. with switchable a.f.c. (varicap), five a.m. wavebands (800-25 m), 17 transistors, b.f.o., fine tuning control, I watt output and 11 lb in weight. The tuning indicator on this model is a departure from the norm. Instead of a miniature meter two coloured incandescent bulbs are used. These are focused on a glass honeycomb panel that turns from red to green as a station is tuned in. The circuit to achieve this shown in Fig. 3. Under no-signal conditions Trl is off and Tr2 is turned hard on, lighting the red bulb; Tr2 collector is close to OV so the green bulb will be extinguished. On receipt of a signal, taken from the second i.f., Trl turns on and the condition of the two bulbs reverse. To conserve battery energy the circuit is only operative when the dial light switch is depressed. Also in the Sharp family is the GS:5500 (£154) a 6 W/channel stereo-gram with separate loudspeaker cabinets.

While talking of sets from Japan it is refreshing to note that in spite of all the multi-transistor receivers the humble crystal set still flourishes. They are available ready built or in kit form from Eagle Electronics at about 15s each.

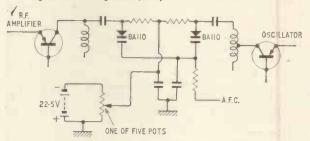
The :RP36 (£33) is a new portable from Hacker Radio. It is a five waveband a.m. receiver incorporating 11 transistors and covering 1090-25 metres (152 kc/s-30.64 Mc/s) and has bandspread tuning effective on all wavebands. A separate oscillator is used for each waveband, eliminating the stray capacitance associated with conventional switching and improving performance on the short-wave bands. At the a.f. end a fixed 4 dB of bass lift (at 100 c/s) is provided, the output stage delivers 750 mW at less than 1 % distortion into an 8 × 5 in speaker.

Changes in the components being used by manufacturers are more or less as would be expected, in-



The Beolit 500 from the Bang and Olufsen range is a typical example of continental 'low-line' styling.

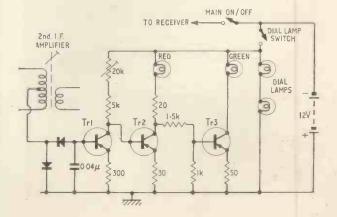
Fig. 2. The tuning and a.f.c. system used in the Beolit 500.

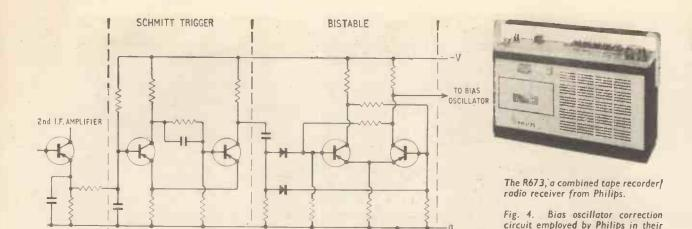




Sharp FV 1700, a 17 transistor multi-waveband portable from Japan.

Fig. 3. The lamp tuning indicator from Sharp, battery power is conserved by coupling this circuit to the dial lamp switch.





m

creasing use being made of silicon epitaxial transistors. Mullard pre-built modules are also being used to a greater extent and, as pointed out last year, there is a marked swing in favour of modular construction with its attendant advantages. It is surprising to note the preponderance of Japanese components, particularly capacitors, being used in British sets.

National have introduced a portable mains/battery tape recorder with a built-in medium-wave receiver (Model RQ120S—£30 9s). This is a twin-track machine

that will accommodate 3-inch spools.

Philips have adopted a different approach in that they have built their cassette recorder into a portable radio (RL673—55 gn). The radio section covers the l.w., m.w., s.w. and v.h.f. bands. Sensitivity on v.h.f. is quoted as being $4 \,\mu V$ for a 26 dB signal-to-noise ratio; non switch-switchable a.f.c. is incorporated. Facilities are available for recording direct from the radio, a microphone or a pickup, and, of course, it is possible to play back standard Musicassette tape records.

With recorder/radio combinations it is possible that

harmonics of the bias oscillator will fall in the passband of the receiver and cause unwanted beat notes. Philips have overcome this problem in a rather novel way. First the programme to be recorded is tuned in, then a button is fully depressed. This switches the equipment into the recording mode and switches out the ferrite aerial, disconnecting the signal source and a screened aerial coil is connected in place of the ferrite aerial. Now any signals being received will be due to harmonics of the bias oscillator. These are amplified in the i.f. strip and detected, causing a.g.c. action. Any change in a.g.c. voltage is sensed at the 2nd i.f. amplifier emitter and used to operate a Schmitt trigger which in turn complements a bistable (Fig. 4). The bistable is coupled, via a switching transistor, to the bias oscillator in such a way as to effect a change in oscillator frequency, thereby removing the spurious harmonics. When the finger is removed from the button, the ferrite rod aerial is reconnected and the control circuit is switched out, the recorder remaining in the record condition.

combined tape recorder/radio.

TELEVISION RECEIVERS


N Britain television receiver design is rather in the doldrums, mainly because of the present and impending broadcasting arrangements. At the end of this decade there will be a major switch-over to a single television standard—625 lines on u.h.f.—and all the manufacturers can be expected to come out then with completely new, all-solid-state single-standard receivers. Meanwhile, with most of their development effort going into these future designs, the manufacturers are virtually marking time with the current hybrid dual-standard sets, which have not changed much since last year and are not likely to change substantially next year. This applies to both monochrome and colour receivers. In monochrome the minor developments that have taken place have been largely aimed at improving the attractiveness and maintaining the sales of black-and-white sets in the face of the coming (at least, hoped-for) colour boom. Means have been found for reducing production costs (for example, using one large printed circuit in place of several small ones) and adding small picture improving features (such as the Bush black-level correction circuit and the K-B "Deep Scene" optical filter

in front of the c.r.t.—both of which are in fact revivals of old ideas).

The trade shows did, however, provide one or two



H.M.V. 16-inch portable dual-standard monochrome set, Model 2645, with hybrid circuit on a single printed circuit board. It weighs 27½ lb.



Rear view of self-supporting inner cabinet of Decca "Professional" monochrome set. The circuit panel above the tube is hinged and opens out to give easy access to the components.

exceptions to this rather dull technical vista. One was the Thorn all-solid-state colour receiver, which has already been dealt with in Wireless World*. The other was the first full demonstration of the Decca "Professional" receiver, a monochrome set providing superior vision and sound reproduction which was unveiled at the R.T.R.A. conference earlier this year. This 23-inch dual-standard set has been designed to make the best possible use of the signal available within the limitation of a reasonable "quality" price which discerning people can be expected to pay—actually £131 5s. It is not, of course, the ultimate in "hi-fi" television, which would cost many hundreds of pounds (starting with a special £200 c.r.t.).

On the vision side, the set offers clear resolution of 4.5 Mc/s test-pattern bars (625 lines) and 2.5 Mc/s bars (405 lines); a scanning linearity such that no two squares of Test Card D differ by more than 15%; a geometrical distortion such that opposite edges of Test Card D are parallel within a inch; interlacing not worse than 45/55 over 50% of the vertical hold range; a picture height and width held constant up to $\pm 10 \text{ V}$ mains variation; elimination of "caption streaking" by d.c. coupling of the transistor video amplifier to the c.r.t. cathode; and, of course, maintenance of correct black level by the use of gated a.g.c. Cross modulation between sound and vision is reduced by using separate sound and vision i.f. amplifiers (the sound take-off being immediately after the tuner), and the noise figures of the transistor integrated tuner are 5.5 dB on Band 1, 7.5 dB on Band 3 and 13.5 dB on Bands 4 and 5.

On the sound side the set is characterized by the separate i.f. already mentioned, a transistor a.f. amplifier with push-pull output giving a maximum of 3 watts, a tone control, and a forward facing 8 in × 5 in elliptical loudspeaker. This audio section, the makers say, is the sort "normally only found in a good record player." For users who require even better sound quality there is a take-off point before the a.f. amplifier providing a connection for external high-quality sound reproducing equipment. (There is also a socket for a tape

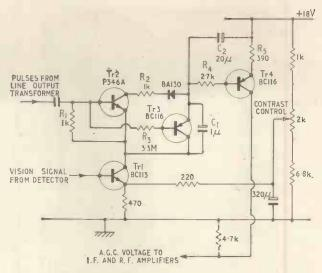


Fig. 5. Gated vision a.g.c. circuit, with anti-blocking modification, used in Decca "Professional" monochrome receiver.


recorder.) One of the inherent problems in television receiver sound channels is signal pick-up from the vision timebases, and this sets a limit to what can be achieved within the confines of the same cabinet.

Other unusual features of the set include an electrically isolated chassis (a mains transformer and a bridge rectifier are used); a separate on-off mains switch to allow the volume control to be left set at a required level; facilities for connecting a television camera and a video tape recorder; and a self-supporting inner cabinet assembly, designed for ease of maintenance, which can be supplied as a separate unit for building-in to user's furniture.


The gated vision a.g.c. circuit is interesting because it includes a device to prevent blocking of the system when the line timebase is not working and there are consequently no gating pulses (e.g. during warm-up). Fig. 5 shows the circuit. Tr4 is biased so that it will not conduct unless a video signal is received at the base of Tr1. Transistor Tr2 is a gate which is norm-



^{* &}quot;Transistor Line Output and E.H.T. for Colour TV," August issue, p. 396.



Rear view of Philips six-button integrated tuner. By means of the controls shown any of the six buttons can be tuned to any channel over four bands, so that when BBC-1 or ITV transfer to 625-lines/u.h.f. the viewer can use the same buttons for these programmes as at present.



The first imported colour receiver in the U.K. is this 25-inch Swelish model from Luxor Radio (available from Scandinavian Sound Corporation Ltd.). It is single-standard only (625 lines), has two loudspeakers and uses a hybrid circuit with 14 valves and 88 semi-conductor devices.

ally closed (cut-off) but, when opened by positive pulses from the line output transformer during the back porch period, allows the signal from Tr1 to have effect on Tr4. During this period, the effect of Tr1 conducting in proportion to the vision signal amplitude is to produce a negative potential at the base of Tr4 via the diode. This allows Tr4 to conduct, making its collector positive and so applying an a.g.c. voltage to the controlled stages. Capacitor C₂ becomes charged and so maintains the negative base potential on Tr4, while the diode prevents any discharge. If the line timebase is not working and no gate pulses are available at Tr2, transistor Tr3 will conduct and allow a mean-level a.g.c. process to take over, but C₁ prevents it from conducting

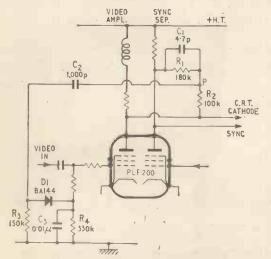


Fig. 6. Black-level correction circuit in Bush and Murphy monochrome 19-inch and 23-inch receivers.

when line scanning is in operation. The contrast potentiometer supplies a positive voltage which, applied to the emitter of Tr1, backs off the effect of vision signal on the base of the transistor, thereby delaying the a.g.c.

Constant criticism about the failure of television receivers to maintain correct black level seems to be having some effect, for now another manufacturer, Rank Bush Murphy, has done something about it, this time in a normal-price domestic receiver. Misleadingly described as "black level clamp" in the publicity literature, the system is actually a form of automatic correction applied through the video amplifier to the c.r.t. cathode. In Fig. 6, a proportion of the vision signal from the video amplifier valve, tapped off at point P through R, has applied to it reverse-polarity sync pulses from the anode of the sync separator. The network is arranged so that the sync pulses in the vision waveform are slightly "over-cancelled," and so changed into small-amplitude reverse-polarity sync pulses. The resulting waveform, in which black level is positive-going, then measures, by its peak value, the variation of black level at the output of the video amplifier. As shown in Fig. 6 the waveform is passed through C2 to diode D1, producing across R4 and C3 a direct voltage which is applied as a varying positive bias to the grid of the video amplifier.

It can be seen that this bias acts in such a direction as to offset the incorrect voltages applied to the c.r.t. cathode as a result of the a.c. coupling to the video amplifier. With an overall dark picture, for example, the c.r.t. cathode would normally be too negative on black, resulting in too much beam current and making the actual black displayed on the screen too light. Here the reduction of the "black-level" amplitude at P would lower the positive bias on the grid of the video amplifier and so drive the anode and c.r.t. cathode more positive. Thus the beam current would be reduced and the displayed "black" brought nearer to its correct value. The RBM receivers on show incorporating this circuit certainly

demonstrated a substantial improvement over uncorrected sets.

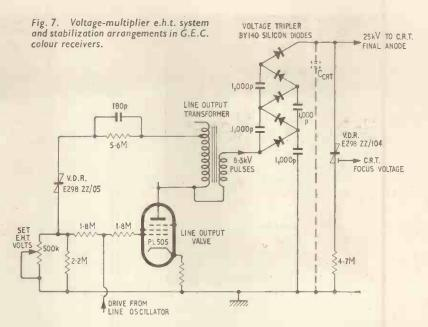
In colour television the most obvious trend this year was the appearance of 19-inch receivers. At last year's Earls Court Show everybody seemed to think that there was no future for this size of set and that the 25-inch receiver would be virtually the standard. It now seems that pressure on the manufacturers to reduce prices, plus favourable reaction from the retail trade and public, has encouraged the introduction of the smaller size. Examples were shown by G.E.C. and Sobell, Decca and K-B. This, however, does not result in any significant changes in circuit design, although the tube drive requirements are slightly smaller. In general, colour circuitry follows the techniques described by T. D. Towers in our current "Colour Receiver Techniques," series and variations tend to be small "extras" such as the Philips "Autowhite" switching system which, when the set

is displaying monochrome pictures, automatically adjusts the voltages on the three guns of the tri-colour c.r.t. to give the familiar bluish-white picture of monochrome receivers. (If this monochrome "white" were used for the colour programmes the colour pictures would have an incorrect bluish tinge.) Philips, in fact, had two other "extras" in their latest sets. One is a "colour-off" button to assist the user to adjust his brightness and contrast



Colour receivers with 19-inch screens are now becoming available. This example is the G.E.C. Model 2028. It has a forward facing loudspeaker and a "colour beacon" which lights up only during transmissions in colour.

controls correctly (and, perhaps, to allow him to convince himself repeatedly that colour is worth paying all those extra pounds for!). The other is a tuning indicator which shows when the set has been correctly tuned on colour transmissions.



The one section of the colour receiver which does show variations in design approach is the e.h.t. generation. Some receivers (e.g. Decca, Murphy) use the conventional overwind on the line output transformer to supply the full voltage which is rectified then stabilized by a shunt regulator valve. Others are using a lower voltage winding giving pulses of 7-8 kV, plus a Cockcroft-Walton voltage multiplier to obtain the 25 kV. This technique avoids the insulation problems resulting from the use of a 25-kV overwind. Here one type of circuit has selenium stick rectifiers for the multiplier and uses a shunt regulator valve. Thorn, in their solid-state receiver, have the selenium rectifiers but dispense with the regulator valve by using a feedback arrangement for stabilization. One gets the impression, in fact, that there is now a general move to drop the regulator—understandably, since it is a large, hot valve which emits X-rays. This has become possible with the availability of high-voltage silicon diodes for the voltage multiplier, which have lower impedance than selenium rectifiers and so give better regulation.

Fig. 7 shows the e.h.t. arrangement in the latest G.E.C. and Sobell colour receivers. Regulation of the e.h.t. derives partly from the low impedance of the silicon diodes in the voltage tripler, partly from the voltage-dependent resistor connected across the 25-kV supply and partly from the v.d.r. used in the line output stage primarily to stabilize the width of the picture. In addition the e.h.t. winding on the transformer is tuned to the 5th harmonic of the output fundamental frequency, so that the waveform from the transformer is made into something more like square pulses and as a result the silicon rectifiers conduct for a longer time in each line-flyback period.

STYLING AND MECHANICAL FEATURES

SIGNIFICANT mechanical developments were not in abundance at the trade shows this year. Most companies were emphasizing styling and cabinet design; for example, the cabinets of the Murphy 19in Painted Range are available in a choice of seven polyester colours, intended to blend in with contemporary colour

schemes within the home. Leather type finishes were shown on some of the K-B television sets at the STC show, and one set, named Deep Scene, possesses a dark tinted screen and integral front control panel which, with the set switched off, is intended to become unobtrusive in appearance. Some manufacturers, including Bosch,



Convergence controls on the Pye CT70.

STC, Rank-Bush-Murphy, and Pye have made serious attempts to improve the acoustics of radiograms by the use of properly designed loudspeaker enclosures, notwithstanding that in most cases the enclosures still remain an integral part of the cabinet work.

Switches and controls for both radio and television sets continue for the most part to remain static in design, but perhaps for colour television sets, the most interesting feature was the disposition of all the convergence controls on the Pye CT70 25 in model (applying also to the comparable Ferranti, Ekco, and Invicta sets). These controls were at the front of the set as shown in the photograph, concealed behind a removable decorative front panel and adjacent to the tuner. This has been done with the service engineer in mind, so that setting up can be carried out easily and directly. Should any of the convergence controls themselves become suspect, the whole panel as a separate unit can be detached from the set via a cable harness and 14-way plug. Although the use of solenoid switching in television chassis is not new, more manufacturers such as Baird, Pye and K-B were showing colour television chassis where solenoids were employed for switching the i.f. strips, timebases, and convergence. On the Pye (Model 60) and Ferranti (Models T1164/1165) monochrome sets, a new rotary multiband tuner employing silicon transistors-known as the Programme Master-is being used. With just this one switch, ITA or BBC 1 or 2 can be obtained without recourse to a separate tuner for BBC 2. Any six channels drawn from any of the bands can be quickly chosen in any order desired, through the six-channel selector mechanism, by pressing and rotating a memory control. Thus any channel combination can be arranged in the sequence desired by the viewer. On some of the K-B television cabinets, the circular v.h.f. and u.h.f. dials are illuminated from the rear by low-voltage torch-type bulbs, indicating which channel has been selected, controls on some of the K-B radiograms were similarly illuminated. Thumbwheel controls on portable radios exhibited by Ferranti have international symbols for tuning, volume and tone adjacent to them, while the volume and tone controls (see photograph) have a broken tapered line marked on them to indicate the relative



This Ferranti portable has International symbols by the thumbwheel controls.

position of either control. A useful mechanical feature on the Sovereign portable radio by Hacker was that of adjustable station markers providing accurate indication of the local f.m. station, a facility simplifying tuning for the general user. This set also has the new B.B.C. titles for the principal sound services, and is mounted on a small turntable permitting the set to be rotated through 360° to assist in station selection and interference reduction.

The design of the Pye 1373, Ekco PT305 and Ferranti 5503 a.m. portable radio indicates that ease of servicing has been kept well in mind. The printed circuits, tuning gang, controls and loudspeaker are mounted on a wrap round metal tray which can be completely withdrawn from the plastic moulded cabinet. Volume and tone controls are each mounted on separate brackets and can be changed without disturbing other components. Finally, in the direction of stereo signal reception, it was noted that only a few radiogram manufacturers including Bosch and K-B indicated that they were offering a plug-in modular type decoder as an optional extra on some of their sets.

R.S.G.B. SHOW

THE International Radio Engineering and Communications Exhibition is the title of this year's R.S.G.B. show to be held at the Royal Horticultural New Hall, Westminster, London, S.W.1. The central feature will be a radio and space research display by the Science Research Council, and Dr. J. A. Saxton, director of the Radio and Space Research Station will open the exhibition at 12.00 on September 27th, and it will remain open until September 30th from 10.00 to 21.00 each day. On the Wireless World stand will be displayed the digital computer being described in our current series of articles, the amateur s.s.b. transmitter described by C. J. Salvage in the March and April issues, the Dinsdale stereo/mono transistor amplifier and D.E.O'N. Waddington's stereomecoder (January). Admission 3s. The exhibitors are:

Amateur Radio Mobile
Society
Baden-Powell House
Scout Amateur Radio
Group
Brit. Amateur Radio
Teleprinter Group
Brit. Amateur Television Club
Daystrom
Electroniques (STC)
Enthoven Solders
G.P.O.
Imhof
International Short
Wave League
J. Beam Engineering
K. W. Electronics
L.S.T. Components
Northern Polytechnic

Partridge Electronics
Peter Seymour
P.F. Ralfe Radio
Philadelphian Electronics
Practical Electronics
Radar and Electronics
Association
R.S.G.B.
R.A.F.
R. Navy
Royal Signals
Science Research
Council
Short Wave Magazine
Swanco Products
T.W. Electronics
Wamrac
Weller Electric Corporation
Wireless World

BBC-2 RECEPTION

Survey in service areas of Crystal Palace, Sutton Coldfield and Winter Hill

N inadequate or badly installed aerial was found to be the major cause in more than 50% of the households where reception of BBC-2 was unsatisfactory. Of the total sample of over 1,500 households within the 70 dB field strength contours of the Crystal Palace, Sutton Coldfield and Winter Hill u.h.f. transmitters 24% were using aerials which were not designed for u.h.f. reception and only 31% had outdoor aerials. Because of these and other factors, e.g. incorrectly adjusted receivers, only 64% of the householders assessed their reception as satisfactory. However, investigations proved that more than 90% of viewers in the total sample of households, and 98% in the Crystal Palace service area, would be able to receive BBC-2 satisfactorily "provided they have a properly installed [10-element] aerial of the correct type and a correctly adjusted receiver with a reasonable performance." Incidentally, the effect of an inadequate aerial was found to be much more severe on u.h.f. reception than on v.h.f.

These are some of the findings of a survey carried out by the Engineering Division of the B.B.C. in order to obtain reliable information on the standard of BBC-2 reception in viewers' homes, and where possible to compare this with the reception of BBC-1 and ITV.

Some 40 technical staff were employed in this operation; they visited and checked receiver installations at over 1,500 households. The sample of households was provided by the B.B.C's Audience Research Department after a preliminary investigation to find homes where there were BBC-2 receivers. They were selected from areas within the 70 dB (reference 1 µV/m) field-strength contours of the transmitters, avoiding known major pockets of poor reception which will be served by BBC-2 relay stations. The contour corresponding to a median

field strength of 70 dB above $1 \mu V/m$ represents the approximate limit of the service area of a u.h.f. transmitter.

The grade of reception was assessed by the viewer as well as by the more critical B.B.C. technical staff and the results recorded on detailed questionnaires. These were overall assessments resulting from a combination of all factors which affect the quality of the picture seen on the viewer's receiver.

Unsatisfactory BBC-2 reception resulted in many instances from the failure of viewers to adjust their receivers for best results. This difficulty appeared to be mainly concerned with receivers having continuous tuning over the u.h.f. band but some receivers with push-button pre-set tuning were also giving trouble due to mechanical instability.

Where outside aerials are used BBC-2 reception was technically assessed as being as good as, or better than, BBC-1 and ITV reception at 59% and 60% respectively of the total households investigated. In a further 24% of the households BBC-2 reception was only marginally worse than BBC-1 and ITV. The fact of BBC-2 being worse than BBC-1 and ITV does not necessarily mean it was unsatisfactory. As the survey was carried out during the winter when there is no sporadic E interference from distant co-channel stations in the v.h.f. band, the immunity of u.h.f. reception from this form of interference and the advantage over v.h.f. Band I reception, which would have shown up in summer, was of course not evident.

The survey confirmed that multipath propagation causing "ghosting" which is frequently troublesome in the v.h.f. bands, is not a serious problem with BBC-2 reception on u.h.f.

STROBOSCOPIC HOLOGRAM INTERFEROMETRY FOR TRANSDUCERS

HOLOGRAPHY has made possible the formation of interference patterns of moving objects with rough surfaces; for instance, loudspeaker diaphragms and other electro-acoustic transducers.

One method of recording an interference hologram is to expose two consecutive holograms on the same photographic plate, one before and one after the object has been displaced or distorted. Alternatively, one exposure can be taken with the object in its normal position and the plate replaced in its original position. Viewing the object through this hologram then gives an interference pattern when the object is displaced. The brightness of such fringes, incidentally, is $I = (J_n|4\pi d/\lambda|)^2$, where d is the vibration amplitude, and the fringes are spaced at $\lambda 2$ intervals, with nodes showing as the brightest part.) Such patterns can be used to investigate and measure small displacements and modes of vibration.

Potentially greater application is envisaged at the N.P.L. for the technique in which a hologram is recorded with a stationary object, and then the object, now moving, is viewed through the processed hologram. If the laser illumination is interrupted with the same frequency as that of the object a stroboscopic effect is obtained.

The illustration shows a time-averaged hologram reconstruction of an elliptical loudspeaker vibrating at 1 kc/s. The fringe pattern shows contours of equal vibration amplitude

spaced at half wavelength intervals on the loudspeaker cone. Interferometry of this type is of interest because the surfaces investigated need not be smooth and regular, as required for normal interferometry, and even irregular living structures can be investigated.



STEREO SIGNAL SIMULATOR

Silicon transistor design for setting up stereo decoders and tuners

By D. E. O'N. WADDINGTON, A.M.I.E.R.E.

N an earlier article, 'the author pointed out the fact that the performance of a stereo decoder could best be optimized using a known multiplex signal. Although the B.B.C. are transmitting regular test signals, they do not provide the entire answer as it is necessary to have a "good" receiver to make use of them. True multiplex signal generators are expensive and, for the amateur, relatively hard to come by. In view of this, the author decided that there could be a use for a circuit which would generate a simulated multiplex signal, i.e. a signal which, although not true multiplex, exhibits multiplex properties.

The first step was to decide what kinds of signal would be most useful. For setting up purposes the signal should consist of an audio frequency (e.g. 1 kHz), 19 kHz pilot tone and L - R information to give either left or right hand channel simulation. In addition to setting up, a distortion check is desirable. In order to do this it is only necessary to provide a low distortion audio frequency signal and the 19 kHz pilot tone. These signals are all that are necessary to set up the decoder but if this source is to be used for setting up f.m. tuners as well, it would be useful to include a frequency modulated r.f. oscillator. From the above signal requirements it was then possible to draw out a block diagram of the

complete signal simulator, see Fig. 1.

19 kHz PILOT OSCILLATOR

As low cost, as well as simplicity, was considered to be an essential, the 19 kHz oscillator was designed using a simple *LC* circuit. Ideally, of course, a quartz crystal should be used to control the frequency. However, by using a polystyrene capacitor and a ferrite cored inductor, it is possible to produce a tuned circuit having a low temperature coefficient, of the order of 1 Hz/deg C. Although this would not be good enough for transmission

purposes, it is perfectly adequate for setting up decoders, particularly as it is possible to synchronize the frequency with that of a stereo transmission if this is felt to be essential. The oscillator was designed around the basic Colpitts configuration but, in order to ensure that the output waveform was reasonably free from distortion, a simple a.l.c. circuit was included. This was achieved by connecting a diode D1 in series with the feedback path to the emitter of Tr1. When the circuit is first switched on, this diode is forward biased with the result that oscillation starts normally. When, however, the amplitude of oscillation is such that the voltage developed across R_6 , due to rectification by D2 and D3, approaches the voltage at the emitter of Tr1, the diode D1 starts to turn off thus limiting the feedback and hence the oscillation amplitude. It is interesting to note that this amplitude limiting action has a further desirable effect in that it helps to ensure that the frequency of oscillation is more or less independent of supply voltage. In the prototype it was found that the frequency only varied 4Hz for a 20% supply voltage change.

FREQUENCY DOUBLER

The full wave rectifier (D2 and D3) which provides the a.l.c. voltage actually has a more important role to perform, namely, that of frequency doubler. The rectified wave form is taken to the base of Tr2; the collector circuit of which consists of a transformer with a tuned primary. The secondary of this transformer feeds through a phase reversing switch to the mixer. In order to prevent the operation of the switch in the secondary circuit from upsetting the tuning of the transformer and thus the phase relationship between the pilot tone and the sub-carrier, a special winding method was devised (see Fig. 2). The secondary was wound on first in two

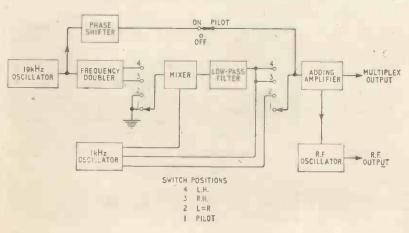
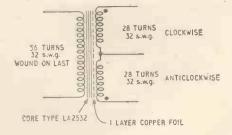



Fig. 1. Block diagram of stereo signal simulator.

Fig. 2. Winding detail for T2.



WIRELESS WORLD, OCTOBER 1967



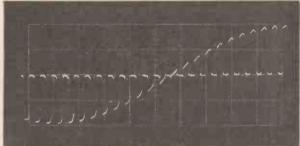


Fig. 3. Top: Waveform at Tr3 collector. Below: Expanded trace of collector waveform.

sections side by side, arranged so that the start of each winding was near the former and the finish on the outside. In order to achieve this and yet to maintain the correct phase relationship, these two halves are in fact wound in opposite directions. Between the secondary and primary is an electrostatic shield consisting of one layer of copper foil. This winding method has the effect of balancing the secondary so that the operation of the phase reversing switch no longer reflects a capacitance change into the primary and the phasing of the pilot tone and sub-carrier is maintained within reasonably close limits.

MIXER AND LOW-PASS FILTER

As a simple suppressed carrier mixer was required, the shunt gate was chosen, its performance being adequate. So that the loading presented to the secondary of T2 should appear more or less constant throughout the cycle the diode D4 in series with a 22 kΩ resistor was included. The output of this mixer is fed to a low pass filter, the function of which is to remove the harmonic components from the switching waveform. As the phase response of this filter is of prime importance it was decided to trade rejection against phase response and to use a slightly higher cut-off frequency than would have been expected. In order to compensate slightly for this a Papoulis class L filter was chosen. While this configuration retains a relatively linear phase and amplitude response in the pass band, the amplitude response falls off more rapidly outside than the conventional Butterworth design. This filtering does not remove all the distortion from the output but, for all practical purposes it is good enough. When the first model was built it was found that although the signal at the shunt gate appeared to be correct (see Fig. 3) the output from the filter had poor channel separation. Naturally enough the filter was blamed, but when the relative amplitudes of the frequency components before and after the filter were examined using a wave analyser, it was found that in point of fact the shunt gate mixer was not providing the required output. A quick examination of the arithmetic of shunt gate mixers showed that the results were as would be expected and that this effect would need to be compensated for. Fortunately no phase complications arise and all that is necessary is to add the requisite amount of unmodulated signal, in phase, to the signal at the output of the filter. This is done $via\ R_{20}$ and RV2.

ADDING AMPLIFIER

The function of this amplifier is to assemble the final output signal. It consists of a three stage amplifier with feedback from the emitter of the output stage directly to the input thus making the input a virtual earth. The interesting feature of the output stage is the level control circuit. By making the collector resistor of Tr6 a 600 Ω potentiometer with the collector connected to the wiper, it is possible to vary the output level from zero to maximum while leaving the output impedance fixed at 600Ω . Although this circuit has the disadvantage that there can be no overall negative feedback, the performance is adequate. With an output of 2 V r.m.s. the distortion introduced is less than 0.08% second harmonic and 0.01% third.

PILOT TONE

The pilot tone is taken, via a phase shifting network, from the secondary of the 19 kHz oscillator transformer. The range of variation available from this phase shifting network is more than sufficient to compensate for any phase shift in the frequency doubler and mixer circuits. As the correct phasing is most important it should only be set after all other tuning adjustments have been made. The method of setting the phase is as follows:—

1. Set the main selector switch to L or R, disconnect one end of R_{17} and connect the output to the x input of an oscilloscope.

2. Connect the y input of the oscilloscope, preferably via a high impedance probe, to point A.

3. Adjust RV1 until the waveform is as shown in Fig. 4. It may be necessary to adjust the value of R₁₁ in order to obtain the correct proportion of pilot tone. On left or right hand channel, the pk-pk value of the pilot tone should be 10% of the pk-pk value of the waveform.

A.F. SOURCE

This need not be included in the signal simulator as any a.f. source providing up to 0.5 V r.m.s. may be used. However, for the sake of completeness an audio oscillator circuit is included. The circuit is a fairly conventional Wien bridge oscillator. The number of phase shifts within the lop has been reduced to a minimum by permitting both a.c. and d.c. feedback through the thermistor. The d.c. component, however, is so small as to produce negligible additional heating of the thermistor so that the amplitude control characteristic is unimpaired. The frequency of oscillation is approximately 1 kHz.

R.F. OSCILLATOR

The circuit used is a modification of the Clapp oscillator arranged so that the output is 500, and so that the tuned circuit acts as a π section filter thus ensuring that the

output wave form is a reasonably good sinusoid. A feature of this design also is the method of confining the radio frequency currents so that there is no necessity for additional decoupling components. Frequency modulation is accomplished by means of a variable capacitance diode connected across the main tuning capacitors. In order that the modulation shall be reasonably linear, a fixed bias is applied to this diode in addition to the modulation voltage. The frequency deviation is set by means of RV3. The easiest way to set this is to use a


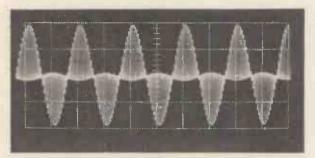


Fig. 4. Lissajus figure showing correct pilot tone phasing.



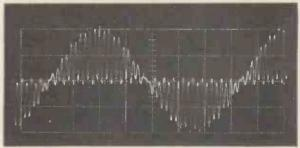


Fig. 5. Upper trace: output signal with incorrect compensation. Lower trace: output signal with correct compensation and 19 kHz pilot tone added.

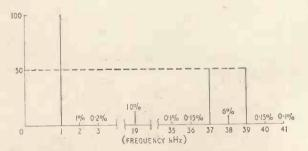


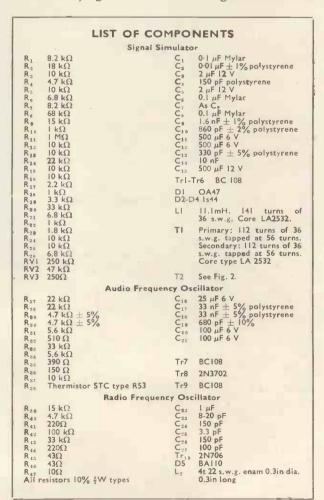
Fig. 6. Spectrum of simulator output with I kHz modulation of right-hand channel.

f.m. receiver with a known discriminator characteristic and to measure the pk-pk voltage output with only the pilot tone as modulation.

SETTING UP

There are only four adjustments which need to be made: the first is to set the frequency of the 19 kHz oscillator. This should be set as exactly as possible by adjusting the core of T1. If available, a frequency counter is the ideal instrument for the job. In the absence of a counter, however, the best method is to use a Lissajous figure on an oscilloscope. The pilot tone from a stereo broadcast makes the ideal standard if this method is to be used. The next setting is the frequency doubler. The core of T2 should be adjusted to give a maximum output to the mixer.

The channel separation depends on two settings, namely, the pilot tone phasing which has already been described, and the proportions of components in the composite signal. This is set up either on the left or right hand channel with the pilot tone switched off. The method is to apply a modulation of 1 kHz and to view the overall output on an oscilloscope (see Fig. 5). RV2 is then adjusted so that the "base line" of the signal is straight. In order to obtain optimum channel separation, it is necessary to expand the picture in the y direction to judge when the best setting has been made.



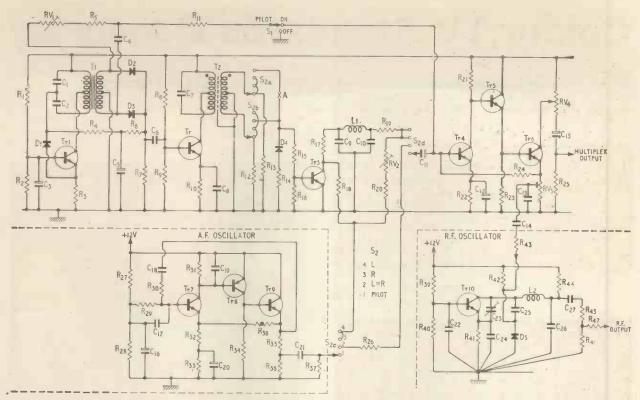


Fig. 7. Complete circuit of simulator showing a.f. and r.f. (corrier) oscillators separately

PERFORMANCE

In the experimental model the following performance figures were measured with a modulation of 1 kHz.

1. Distortion on signal L=R:0.1%.

2. The spectrum of the signal in the right hand channel is shown in Fig. 6.

3. The channel separation was 35 dB.

4. The output of the r.f. section was 10 mV and the

channel separation had not deteriorated to any measurable extent.


REFERENCES

- 1. "A Stereo Decoder," D. E. O'N. Waddington. Wireless World,
- Jan. 1967.
 "Comparison of Five Methods of Low-pass Filter Design," A. G. J. Holt. Radio and Electronic Engineer, March 1964, p. 167.

Temperature Compensation Method for Oscillators

IN some applications frequency stability of crystal oscillators by ovens is not convenient, for instance, where short heating time is required or because of power limitations. Stability in such cases can be had by arranging for a compensating network, incorporating a temperature sensitive element, to provide a control voltage which is applied to a frequency compensating capacitance diode. This method, however, can only be used if the frequency variation is small, as in the case of selected AT-cut crystals. Since this selection is wasteful and expensive a method has been developed at the Marconi Research Laboratories which can be applied to all crystals with a parabolic frequency-temperature law. If two crystals with different turnover frequencies are connected in parallel then the temperature range over which compensation can be obtained is increased. The compensated frequency is, however, higher than the turnover frequency of the parabola.

As an example of the technique an oscillator was shown which used two 8 Mc/s crystals with turnover temperatures of -44 and +84°C. With a circuit capacitance adjusted to give maximal flatness to the f-T curve stability was ± 1 in 10^6 over a range -26 to $+66^{\circ}$ C.



Colour TV Standards Converter

Electronic field rate conversion in new B.B.C. equipment for changing North American to European transmission standards

S a result of a new development in processing com-A plete television fields, it is now possible to convert North American 525-line, 60 fields/second, N.T.S.C. colour television pictures into European 625-line, 50 fields/second PAL colour pictures (or vice versa) by entirely electronic means. This major technical achievement in the transformation of television signal information is the work of the B.B.C. Designs Department—in particular a team led by Peter Rainger—and it makes London a world centre of expertise in the specialized technology of standards conversion. The equipment is installed in a laboratory near Broadcasting House, and at the time of going to press is scheduled to be put into operation on 10th September to convert to European standards live colour pictures relayed from the U.S.A. by the Early Bird satellite—the programme being the World Golf Series finals in Cleveland, Ohio. Meanwhile, Wireless World has seen a demonstration of the equipment in which live and recorded colour programme material was sent from the Canadian Broadcasting Corporation's Toronto studio centre to Broadcasting House via Early Bird. The converted colour pictures were astonishingly good, considering the enormous length of the circuit and the complexity of the equipment they had passed through. Comparison with the received 525/60 pictures also displayed during the demonstration showed that any slight defects that could be discerned were those existing in the signals before

The principal units of the conversion equipment are shown in Fig. 1. It is the first unit on the left, the "field store converter," which is the new development referred to above. This converts the 60 fields/sec incoming picture into a 50 fields/sec picture (without changing the number of lines), and its principle of operation will be described later. The resulting 525/50 signals are fed into an N.T.S.C. decoder, similar in principle to that in an American domestic colour receiver, and here the luminance and chrominance components are separated and the I and Q chrominance signals obtained by synchronous demodulation. The luminance component is passed into an electronic line store converter—a B.B.C. designed equipment of the type that has been



The complete conversion equipment in a B.B.C. laboratory near Broadcasting House, London

in operation for some years*—which changes the black-and-white picture to the 625-line standard. A second electronic line store converter changes the *I* and *Q* chrominance signals to the 625-line standard. All three components, now on 625-line standards, are fed into a PAL colour encoder, from the output of which is obtained the European 625-line 50 fields/sec PAL colour signal. Alternatively the same three components could be encoded to provide a 625-line SECAM picture for * See "Electronic Standards Conversion," Wireless World, October, 1963, p.494.

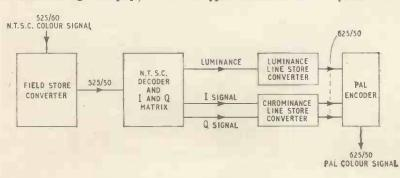


Fig. 1. Schematic of the complete conversion system The new electronic field store converter is the first unit in the chain.

distribution to those countries requiring it. If only black-and-white signals are incoming to the equipment, the luminance line store converter alone provides the 625/50 picture.

Redistributing fields in time

In the field conversion process the basic problem is, of course, that there are 60 American fields to every 50 European fields, or, in a 0.1 sec interval, six American to five European (see Fig. 2). A related problem is that the American field occupies less time than the European field. The field-store converter deals with this situation by redistributing the 525/60 fields in time so that they fit into the time "slots" for fields laid down by the European standard. Since the 525/60 fields are shorter, this means that they must be temporarily stored—hence the name "field store converter"—and read out from the store at the required 50 field/sec rate.

The process can be understood more precisely from Fig. 2, which shows any 0.1 second interval, encompassing six American and five European fields. If the two systems start scanning simultaneously, the first American field will have been completed slightly before the first European field. Consequently the information can be transferred directly without shifting in the time scale. The second American field, however, begins slightly before the second European field, should begin-16.6 ms after the start of the sequence as opposed to 20 ms. A delay of just over 3.3 ms is therefore introduced, as shown, so that the start of American field No. 2 is delayed until just after the correct instant for the start of European field No. 2. This process is continued, the delays increasing with successive fields, until American field No. 5 becomes European field No. 5.

In the explanation of Fig. 2 so far, American field No. 6 in the cycle has not been accounted for. If this were simply discarded the omission of one field in every six would result in a jerky picture, particularly on fast movement. To overcome this difficulty a delay of 16.6 ms is introduced to make American field No. 6 occur at the

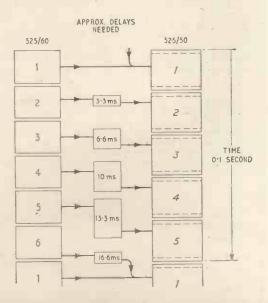


Fig. 2. The sequence of delays necessary to change the timing of the American fields to that of the European fields. (The second stage of interpolation is not shown).

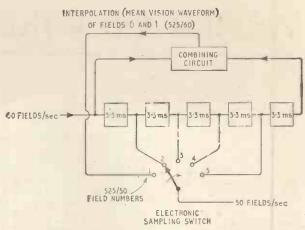


Fig. 3. Principle of the electronic system of the field store converter (not showing second stage of interpolation).

same time as American field No. 1 in the next six-field cycle, then the two fields are combined to form an "interpolated" version (the mean value of the No. 6 and No. 1 waveforms) which becomes the No. 1 field in the next Suropean cycle. This interpolation process is repeated for European field No. 2, and as a result any jerkiness that would otherwise appear is smoothed out in the final picture.

Reduction of picture size

As the number of lines per field is not altered by the introduction of the delays, and the 525 lines occupy less time than the 625 lines in a European field, there will be a space at the top and bottom of the outgoing 525/50 picture, as indicated by the dotted lines. Consequently the height of the outgoing picture is too small for the width, and as a result of this geometrical distortion any circular object would appear oval. This defect, however, is rectified later in the line store converters, which compress the picture in a horizontal direction. The net result, as could be seen at the demonstration, is that the picture geometry is corrected, but there is a black border all round the picture. This is a fundamental limitation of the system which must be accepted but will probably be eliminated in later, more complex, converters.

The basic principle of the electronic system of the field store converter is illustrated in Fig. 3. The incoming signal is passed through a chain of five delay lines of approximately 3.3 ms each, giving a total delay of 16.6 ms or one complete American field. Glass ultrasonic delay lines are used for the 3.3 ms units, and the 525/60 signal is passed through them as amplitude modulation on a 24 MHz carrier. An electronic switch samples the delayline outputs in turn in such a way that the required delays shown in Fig. 2 for the successive fields are progressively built up. The intervals in which the "wiper" of the electronic switch "moves" from one "stud" to the next are the 1/5-field gaps indicated by the dotted lines in Fig. 2. When a field has passed through the chain it has been delayed by one complete field period, so American field No. 6 emerges from the line at the right time to be combined with American field No. 1 in the The two are combined as shown and the next cycle. interpolated version is picked up by the electronic switch as European field No. 1. By recirculation of the information through the delay chain, the interpolation process is repeated to form European field No. 2.

WORLD OF WIRELESS

Mariner V Communications

MARINER V launched 14th June from Cape Kennedy, Fla., U.S.A., is expected to pass Venus on 19th October after travelling 216 million miles. This 540-lb spacecraft will be about 2,500 miles from the planet's surface on the latter date. Two-way communication with Mariner V is accomplished with a radio link between Earth tracking stations and a dual transmitter, single receiver, radio system in the spacecraft. Communications are transmitted in binary digital form, and radio command pulses to Mariner are decoded in a command sub-system—on board—and routed to their proper destination. The spacecraft is capable of accepting 29 direct commands and a quantitative command (for midcourse trajectory manoeuvre). A 100-channel telemetry subsystem can sample 90 engineering and science measurements; the data gathered, which includes voltages, pressures, currents, temperatures and other values measured by telemetry sensors and scientific instruments, is prepared for transmission by a data encoder also aboard the spacecraft. The tape recorder uses 50 feet of magnetic tape in an endless loop, and science measurements prepared by the data automation system are recorded simultaneously on two tracks at 663 bits per second. Playback of data will take approximately 36 hours at the rate of 81/3 bits per second, playback is from one track at a time at a tape speed of 0.01 in per second. The spacecraft S-band receiver will operate continuously during the mission at 2116 Mc/s. It will receive Earth commands either through the low or high-gain aerial.

Television Teaching Aid

AN audio-visual system called E.V.R. (electronic video recording and reproduction) is to be manufactured and marketed by Ciba Ltd., of Switzerland, Columbia Broadcasting System, Inc., of America, and Imperial Chemical Industries who have formed a partnership in the U.K. This system is so designed that television sets in homes and schools can be used to display recorded programmes from ciné film and

video tape at low cost.

The E.V.R. system uses an electron beam recorder which takes off information from a television camera, magnetic tape, or cinema film, and uses this information to generate an E.V.R. master in colour or black-and-white on 8.75 mm unperforated thin film. This film will be produced by Ilford Ltd. (joint subsidiary of I.C.I. and CIBA), and it will be loaded into cartridges seven-inches in diameter and about half an inch thick. The cartridge is inserted into a player attached to the aerial terminals of a television receiver and the information displayed on the screen. The film from the cartridge is automatically threaded, played, rewound, and the cartridge then ejected from the player. The film moves at a speed of five inches per second, can be stopped at will, and a still frame held. It is stated that an E.V.R. cartridge is capable of carrying up to one hour of black-and-white programme or a half hour of colour. Original colour material is recorded in monochrome and reproduced in colour on colour television sets.

For teaching purposes particularly, it is interesting to note that one cartridge player can be used to play back information to a number of television receivers simultaneously. It is also possible to use film strips or ciné film with this

machine.

Demonstrations of the system are expected next spring, and cartridges and players (prototype production types to be made by Thorn Electrical Industries) will be available in the spring of 1969.

Colour Television Test Card (F)

FEATURES of the B.B.C. 625-line colour test card include coloured edge castellations to check colour synchronization effects and picture size; a grid with corner diagonals and centre circle enabling picture geometry to be assessed; a "letter box" pattern to test low-frequency effects, and a six-step grey scale, with frequency gratings designed to produce signals of approximately square waveform corresponding to frequencies of 1.5, 2.5, 3.5, 4.0, 4.5, and 5.25 Mc/s. A colour picture is contained in the centre circle to facilitate the assessment of overall picture quality and flesh tones.

In the information sheet 4306(1) July 1967 including a coloured facsimile of the test card (5s for six copies) received from the B.B.C. Engineering Information Dept., the following points are discussed. (1), checking decoder performance, (2) reference generator faults, (3) sync separator performance, (4) resolution, (5) convergence checking, (6) the colour picture, (7) aspect ratio, (8) picture size, (9) contrast, (10) resolution and bandwidth, (11) scanning linearity, (12) line synchronization, (13) low-frequency response, (14) reflections, and (15) uniformity of focus.

Additional comments and information on the use of the

Additional comments and information on the use of the test card which may be helpful to service and installation technicians have been issued by the British Radio Equipment Manufacturers' Association, 49 Russell Sq., London, W.C.I. These comments concern colour bars, resolution, convergence,

picture size, and contrast.

PAL and SECAM programmes will be interchangeable, state AEG-Telefunken, of Frankfurt, Germany, through a specially designed coder-decoder. Dr. Walter Bruch, inventor of the PAL colour system, has developed this device which will transform signals from the French SECAM system, so that they can be received by television receivers working on the PAL system. It will also be possible to exchange programmes in the reverse direction without any degradation. Although the principle of this coder-decoder has already been demonstrated, it would be some time before the unit reaches the manufacturing stage.

The programme for the fourth Ultrasonics for Industry conference and exhibition has been compiled by our associate journal Ultrasonics in collaboration with the Acoustics Group of the Institute of Physics and the Physical Society. The conference—to be held at St. Ermin's Hotel, London, on October 31st and November 1st—will consist of 16 thirty-minute lectures, ranging from production and industrial uses of ultrasound, through hazards of airborne ultrasound, to animal soner and sub-bottom surveys by acoustic methods. Finally applications such as the ultrasonic interferometer, and medical diagnostic equipment will be discussed. Application forms are available from the organiser, 'Ultrasonics for Industry' Conference and Exhibition, Dorset House, Stamford Street, London, S.E.1.

A satellite earth station for Mount Margaret in Kenya is announced by the East Africa Common Services Authority. To be operational by early 1970, the construction and operation of this station will be the responsibility of the East African Telecommunication Company Ltd. Tenders are to be invited from manufacturers for equipment and installation.

Comprehensive performance data, reliably measured under real or simulated operating conditions are essential to using instruments efficiently, or promoting their use without inviting misapplication. S.I.R.A. (British Scientific Instrument Research Association) have provided such an evaluation service for several years, and in view of the internationally expanding interest in this field of applied science, are arranging for a one-day symposium in London on 10th November, the title will be Progress in Instrument Evaluation. Six papers will be presented in two sessions, covering topics such as specifying and proving instrument performance, and the importance of environmental testing. Further information from Head of Industrial Communications Group, SIRA, South Hill, Chislehurst, Kent.

American f.m. Success Story.—Statistics from the American Electronic Industries Association record that in the first six months of the year, the proportion of radio receivers in the U.S. market with f.m. facilities was 39.3%, the highest so far recorded. From 1961 (with 119,000) to 1966 (with 1.29 million), clock radios in the market with f.m. features increased by 984%. Mr. Wayman, spokesman for the E.I.A. Consumer Products Division, said that "we're heading for a 50 million radio sets year," compared with 20 million sets in 1957. He admitted that although technology and styling had a lot to do with this growth, it was also true to say that "a great influence in the return of radio had been the superior sound capabilities of f.m. and stereo transmission."

Colour Television Engineering.—A course of 26 lectures covering the basic engineering requirements for colour television will commence on 9th October at 18.30 at the Northern Polytechnic, Holloway Road, N.7, and on Monday evenings thereafter. Specialist lectures will be given by well-known engineers from industry and broadcasting organizations. The subject matter of these lectures will range from a resumé of black-and-white technique, through a consideration of N.T.S.C. and PAL systems, display systems, receiver design, picture originating equipment, to test equipment, aerial systems, and video-tape recording. A good fundamental knowledge of black-and-white technique is required, and minimum entry requirements are Final R.T.E.B. Certificate or Final C. & G. Telecommunications Technician's Certificate. Fee for the course is £2.

International Conference on Colour Television.—This conference will be held in Paris from April 1st to 5th next year in connection with the International Exhibition of Electronic Components and is sponsored by F.N.I.E. (Electronic Industries Association of France). The scientific and technical aspects of the development of colour television will be considered under three main headings: the reproduction of pictures in colour; television equipment and the exploitation of broadcasting networks; and colour television reception. Information concerning the submission of papers to this conference can be obtained from Colloque International sur la Télévision en Couleur, 16 rue des Presles, 75-Paris 15.

Colour Television Fair.—A two-week colour television exhibition is to be held by Mullard Ltd., at Mullard House from November 17th to December 2nd. This is primarily a show for the public, and set manufacturers will be displaying sets, many of them working in domestic settings. Both the B.B.C.—with an information stand—and the independent television companies are supporting this fair, where there will be continuous shows of colour programmes. Details of ticket distribution will be announced later.

"Non-Destructive Testing" was published for the first time in September, by Iliffe Science and Technology Publications Ltd., 32 High Street, Guildford, Surrey. This new quarterly journal will provide full coverage of the techniques, economics, and management of non-destructive testing. Annual subscription rates are: U.K. £6, overseas £10.



Malcolm Nisbet, compère of the B.B.C. World Service's latest programme World Radio Club, indicates the target area of his programme and the club card. He gives DX news as well as tips to newcomers on how to improve shortwave reception.

An exhibition of American electronic production equipment opens on November 13th at the Royal Lancaster Hotel, London. About 50 American manufacturers are expected to participate in this exhibition, which covers such items as spray etches, precision etches, screen printers, welding and encapsulating equipment, integrated circuit processing equipment, and other machinery for producing complex cricuit boards, miniature transistors, diodes and packaged circuits. Open from 10.00 to 17.00 on the first day, and from 10.00 to 18.30 on November 14th to 18th. Information and tickets may be obtained from the Director, United States Trade Centre, 57 St. James Street, London, S.W.1.

A three-year research programme which will include an investigation into the fundamental physics and properties of materials which limit the performance of magnetic recording heads, is to be undertaken at the Welsh College of Advanced Technology, Cardiff. This research is being sponsored by Data Recording Instrument Co. Ltd., manufacturers of recording heads for data processing and general industrial applications.

Hong Kong Colour TV. According to the July issue of The World of Hong Kong—the first of a series of monthly newspapers to be published by the Hong Kong Government Information Services—the Colony will be transmitting at least 40 hours of colour television programmes, weekly when a second channel starts up later this year. Of this number of hours, 32 will be filled with original programmes in Chinese.

Redbridge Amateur Radio Society is to be the title of a club being formed in the London borough of this name. Interested readers are invited to write to the Secretary, T. L. Stoakes, 62 Dudley Road, Ilford, Essex.

Standard Frequency Transmission.—We regret the misalignment, relative to the time scale, of the modulation schedules for WWV and WWVH in the diagram on p. 446 of the September issue.

An error occurred in the parts list of the article "Low Distortion RC Oscillator" by P. F. Ridler that appeared in the August 1967 issue. VR1 should have been described as a $50 \,\mathrm{k}\Omega$, 2-gang, matched, curve A, potentiometer, Type CLR/192/17.

PERSONALITIES

W. J. Morcom, B.Sc.(Eng.), F.I.E.E., for the past two years Marconi's chief engineer (telecommunications) has been appointed manager of the company's Radio Communications Division. Mr.



W. J. Morcom

Morcom joined the company as a design engineer on broadcasting transmitters in 1933 after graduating from Imperial College on a Whitworth Scholarship from a Naval Dockyard. During the second world war he was concerned with radio combat and jamming techniques and in 1947 became head of Marcon's transmitter design group. From 1956-1965 he was chief transmitter engineer.

Bernard Marsden, F.I.E.E., M.I.E.R.E., who has been with Associated Television Ltd. since 1955, latterly as group engineering controller, has joined London Weekend Television Ltd. as controller of operations. L.W.T. will, as its title indicates, be providing the weekend programmes for the London I.T.A. station to be relinquished by A.T.V. which will then be concentrated in the Midlands where they have so far operated only on weekdays. Mr.



B. Marsden

Marsden, who spent five years in commercial broadcasting before joining A.T.V., was previously in the domestic radio industry. From 1963 to 1967 he was technical controller of A.T.V.

P. Scargill, A.M.I.E.R.E., who joined Union Carbide Ltd. a year ago as sales manager for the U.K. for capacitors and semiconductors, has been appointed general manager of the company's Electronics Division. Prior to joining Union Carbide he was with Hughes International (U.K.) Ltd. The company also announces that Dr. J. S. Wagener, formerly general manager of the Electronics Division, has been appointed director, electronics, in Union Carbide Europe, Inc. in Switzerland.

English Electric Valve Company announces the appointment of John Montgomery-Smith, B.Sc., as a sales engineer dealing chiefly with photo-



J. Montgomery-Smith

multipliers and image intensifiers. Mr. Montgomery-Smith, aged 33, graduated in physics from Manchester University in 1956 and then joined the Marconi Company where he spent some time on radar receiver development. In 1961 he went to Mullard Ltd. as a sales engineer responsible for thyristors and special industrial valves and for the past four years has been commercial product manager of the Infra-Red and Special Semiconductors Department.

"In recognition of his devoted and eminent service in the advancement of engineering in motion pictures, television and in the allied arts and sciences," the Society of Motion Picture and Television Engineers has elected Dr. John G. Frayne, an honorary member. Dr. Frayne, who was born in 1894 in County Wexford, Ireland, emigrated to the United States in 1914. He received his

B.A. degree from Ripon College, Wisconsin in 1917. In 1922 Dr. Frayne received his doctorate in mathematics from the University of Minnesota. He joined the American Telephone and Telegraph Company in 1919, after service in the U.S. Signal Corps. In 1929 he joined Westrex Corporation. In collaboration with Halley Wolfe of Westrex, he wrote "The Elements of Sound Recording." Dr. Frayne, in collaboration with R. R. Scoville, developed the intermodulation technique of distortion measurements.

Arthur C. Clarke, whose original article "Extra-terrestrial relays" outlining the principles of synchronous communication satellites was published in Wireless World in 1945, was presented with a certificate of honorary fellowship of the British Interplanetary Society when he addressed members on September 7th on "Voices from the sky; past, present and future of communication satellites."

E. V. D. Glazier, Ph.D., B.Sc., F.I.E.E., head of the Physics & Electronics Department at the Royal Radar Establishment, Malvern, has been appointed director of the Establishment in succession to G. G. Macfarlane, C.B., B.Sc., Dr.Ing., F.I.E.E., who has become controller of research. Dr. Glazier, who is 55, entered the Scientific Civil Service in 1935 serving first in the G.P.O. as an executive engineer and was transferred in 1942 to the Signals Research and Development Establishment where he took charge of the research division in 1950. He was director of scientific research (electronics and guided weapons) in the Ministry of Aviation from 1957 until 1959 when he was appointed head of the Ground Radar Department at R.R.E. where in 1963 he became head of military and civil systems.



Dr. E. V. D. Glazier

Alfred R. Laws, who has been manager of Marconi's Radio Communications Division since it was formed two years ago, has joined the board of Racal Communications Ltd. as commercial director. Mr. Laws spent six years in the Post Office Engineering Department before joining the Royal Signals in 1943.



A. R. Laws

In 1960, he retired from the Services with the rank of Major, having been responsible for the design, installation and commissioning of the Commonwealth Communications Army Network (COMCAN)—a world-wide h.f. communications system.

This year's recipient of the David Sarnoff award is Dr. James Hillier, vice-president of RCA Laboratories, for his "pioneering research on the electron microscope, including both electron optics and biological microscopy, and for his accomplishments as a research director and his inspiration to scientists young and old." The David Sarnoff Award was established in 1959 between the Radio Corporation of America and what is now the Institute of Electrical and Electronics Engineers. The award consists of a gold medal, a bronze replica of the gold medal, and \$1,000.

Captain L. S. Bennett, C.B.E., B.Sc., M.I.E.E., R.N. (Rtd.), education and training officer of the I.E.E. has retired after nine years' service on the staff of the Institution, and is succeeded by K. C. Jones, A.M.I.E.E., Grad.I.E.R.E., who has been deputy education officer for the past two years. Before joining the staff of the I.E.E., Mr. Jones spent six years in the radio and electronics industry and seven years as a lecturer in electronics and communications. He is currently engaged in part-time research on semiconductor technology at the University of Surrey.

E. R. Howlett has joined Rola Celestion Ltd., the Thames Ditton, Surrey, loudspeaker manufacturers, as sales manager. Mr. Howlett, who has been more than 20 years in the industry, was recently with R.C.A. (Great Britain) Ltd.

John R. Mills, B.Sc., has become director of the Signals Research and Development Establishment of the Ministry of Technology at Christchurch, Hants, in succession to Cedric J. Stephens who has been appointed chief scientific adviser at the Home Office. Mr. Mills, who is 51 and a graduate of King's College, London, entered the Scientific Civil Service in 1939. He was a member of the team set up at the Telecommunications Research Establishment (now R.R.E.) at Malvern to develop electronic systems for civil aviation; his particular interest being D.M.E. From 1954 to 1960 he was superintendent in the airborne radar department at R.R.E. In 1961 he became head of the Radio Department at R.A.E., Farnborough, and since 1965 has been head of the electronics branch of the Electronics and Instrumentation Division, Ministry of Technology, Headquarters.

Dennis H. Noyle, B.Sc., manufacturing manager of International Rectifier Company (G.B.) since 1964 has been appointed production manager, Mr. Noyle, who is 39, spent seven years in the field of geophysical exploration before studying at the Battersea College of Advanced Technology for his degree which he obtained (majoring in electronics) in 1960. He then joined Texas Instruments Ltd. and subsequently took charge of production of all germanium transistors. In 1963 he transferred to industrial engineering and was sent to the parent company in the U.S.A. for training. The following year he joined I.R. at Oxted.



D. H. Noyle

Charles A. Marshall, B.Sc., M.I.E.E., who for the past two years has been editor of Systems & Communications (which has now ceased publication) has become editor of IEE News. After graduating at Manchester University in 1945 he spent two years with Philips and then joined the staff of the Mullard Research Laboratories. He entered technical journalism in 1954 when he became technical editor and later editor of British Communications & Electronics which in 1965 was incorporated in our associate journal Industrial Electronics

H. G. Foster, B.Sc., M.Sc., F.I.E.E., M.I.E.R.E., editor and latterly managing editor of *Electronic Engineering* for the past 18 years, has retired. A graduate of King's College, London, he was senior research engineer with the Dubilier Condenser Company for a short time before going to South Africa in 1936 to become lecturer in communication engineering at Cape Town Technical College. He returned to this country in 1939 to take up a similar position at



H. G. Foster

Birmingham University (from which he received his master's degree) where he stayed until joining Electronic Engineering. The new editor is L. G. Poole, until recently on the staff of Control.

D. M. B. Grubb has become assistant chief engineer, B.B.C. television developments in succession to G. D. Cook, who, as announced in the August issue, has been appointed assistant chief engineer, television operations. Mr. Grubb joined the B.B.C. in 1938 and, since December 1965, has been assistant superintendent engineer, television engineering operations.

OBITUARY

Lt. Col. Sir Albert George Lee, O.B.E., B.Sc., F.I.E.E., who died on August 28th, aged 88, was engineer-inchief of the British Post Office for seven years until the outbreak of the Second World War when he became director of communications (research and development) at the Air Ministry. For several years after the War Sir George, who was knighted in 1939, was a member of the Scientific Advisory Council for the Ministry of Supply and from 1946 to 1955 was a member of the Royal Commission on Awards to Inventors.

Hugo Gernsback, the well-known editor-in-chief and publisher of the American journal Radio-Electronics, recently died in New York, aged 83. He has been called the father of science-fiction, and for many years produced an annual supplement to the journal forecasting the applications of electronics in the next century.

Semi-stabilized D.C. Supply

By G. W. SHORT*

THE simple stabilizer illustrated in Fig. 1 uses positive feedback to compensate the effects of load variations. The voltage reference is zener diode D1. This is not used in the usual way to sense variations in output voltage, but merely to enable Tr1 to pass a constant

current through R2 and R3.

A portion of the resulting stabilized voltage across R_2 and R_3 is picked off at the slider of R_2 and applied to the output pair Tr2, Tr3, which form a compound emitter-follower with high input impedance and low output impedance. The regulation of this basic stabilizer is improved by increasing the reference voltage as the load current increases. The load current flows through R_4 , and the resulting p.d. across it is added to the zener voltage.

Setting up is very easy. First, R_4 is set to zero, and R_2 to maximum output voltage with no load. A load resistance corresponding to maximum output current is then connected and R_4 adjusted so that the same output voltage is again obtained. The process is then repeated.

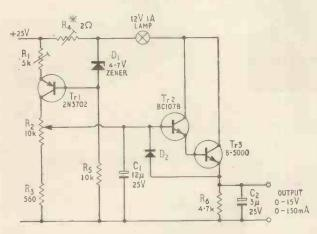
If full output voltage is not obtained at maximum current, the explanation is probably that the unstabilized output voltage has fallen so far that there is not enough voltage left to operate the transistors. The circuit should then be set up again, starting with a lower maximum voltage.

The final regulation curve may show a slight rise of output voltage at intermediate current levels. Resistance R_{ϵ} draws a few milliamps when there is no external load. This avoids an abrupt fall of voltage which may other-

wise occur at the low-current end.

The lamp gives some protection against short-circuited outputs. Diode D2 is necessary to protect the output pair against excessive reverse base-emitter voltages which can occur on switch-off. The output capacitance C₂ was found to be necessary to suppress parasitic h.f. oscilla-

*Amatronix Ltd.



* RESISTANCE WIRE

Fig. 1. Supply circuit for 0-15V, 0-150mA. The B-5000 transistor requires a heat sink of 10cm×10cm×2mm aluminium.

A.C. MAINS 5,000 H SOUTH SOUTH

Fig. 2. Mains power unit.

tions due to internal feedback in Tr2 and Tr3. Output ripple is very low provided that C_1 is adequately large. It should not be too large, or large pulses of output current may flow if the load is accidentally shorted.

The zener diode may be replaced by a battery or by a string of junction diodes operating in the forward direction. In this way a low reference voltage (say 1.5 V) may be used, to minimise the voltage wasted in operating the stabilizer. A suitable power source is shown in Fig. 2.

Books Received

Russian Books on Automation and Computers, compiled by E. Gros. This publication provides a comprehensive list of Soviet books and irregular publications (symposia, conference transactions, pamphlets) on the theory and application of automation and computers. Pp. 92. Price 160s. Scientific Information Consultants Ltd., 661, Finchley Road, London, N.W.2.

Basic Electricity for Electrical Engineers by A. W. N. Kerkhofs. This book comes from the Philips Technical Library and is available in German, Dutch and English. It provides a simple explanation of a.c. and d.c. theory starting from fundamental principles as taught in the electrical engineering courses run by the Philips Company. Pp. 212. Price 38s. N.V. Philips Gloeilampenfabrieken, Eindhoven, The Netherlands.

An Introduction to the Electron Theory of Solids by John Stringer. Some fundamental knowledge is assumed in this book. This includes the properties of gases, liquids, insulators, semiconductors and metals; chemical binding; the concepts of macroscopic symmetry and the use of Miller indices and the Bragg law. The reader should also have knowledge of vector algebra, partial differential equations and real and complex variables. The subject matter includes:—the breakdown of the classical theory; atomic spectra and the old quantum theory; the uncertainty principle of Heisenberg; the foundations of quantum mechanics; some problems in wave mechanics; a wave-mechanical treatment of the simple harmonic oscillator and the hydrogen atom; assemblies of atoms; atoms in motion; statistical mechanics. Pp. 246. Price 35s. Pergamon Press Ltd., Headington Hill Hall, Oxford.

Spread-F and its effects upon radiowave propagation and communications. Reviewed last month. The price is 210s and incidentally AGARD was formed in 1951, not 1961 as was stated.

DEVELOPMENTS IN GERMAN


DOMESTIC RADIO AND

TELEVISION AS SEEN AT

THE 25TH GERMAN RADIO

EXHIBITION, BERLIN,

25 AUGUST — 3 SEPTEMBER



GERMAN COLOUR TELEVISION STARTS

THE special attraction at the 25 Grosse Deutsche Funkaustellung was, of course, colour television. Nearly 30 years after the demonstration of colour television in Berlin, the city took part in the official opening of German colour broadcasting. Herr Willy Brandt (now Federal Minister of Foreign Affairs and Vice-Chancellor, but previously Mayor of Berlin) inaugurated the service and at switch-on at least a dozen apparently black-andwhite monitors (plus, as usual, a largescreen Eidophor projector) could be seen to change simultaneously to colour. A fitting tribute was paid to Dr. Walter Bruch, pioneer of the PAL system, who was present at the opening ceremony along with many dignitaries and 1,200 guests.

Initially the German colour service will be limited—420 hours in the first year from the two German television networks (about four hours each per week by ARD and ZDF), which is less than in the U.K.

Colour receivers

Sales of colour receivers for the second half of 1967 (sets were released in July) are expected to be 80,000 and possibly greater, in 1968 to reach 200,000, in 1969 320,000 and in 1970 450,000, making a total sale of about

1 million by 1970. (It has been reported, incidentally, that one survey in Germany showed that only 8% of householders said they would buy a set for a price over 2,000 DM.) Retail prices of German colour receivers have been subject to some variation recently. They started high at 2,500DM (£230) until mail order houses and large stores announced prices of around 2,000DM (£180) or less. Attempts at price fixing seem to have been circumvented by exporting sets and then buying them back. Most of the large firms now offer sets at around 2,300DM (£210). During the exhibition Grundig announced a 48 cm (19 in) receiver for 1,865DM (about £170). Then there is the Kuba 28 cm (11 in) portable set selling at 1,500 DM, less than £140. (The design of this set does not fit into the normal pattern however-it is a simple PAL receiver, using mainly valves.

All told there are 18 names in colour television (about the same as for black-and-white) producing nearly 50 models, though many have similar chassis of course. The principal makers are A.E.G.-Telefunken, Blaupunkt, Graetz and Schaub-Lorenz (I.T.T.), Grundig and Tonfunk, Imperial and Kuba (G-E), Körting, Loewe-Opta, Metz, Nordmende, Philips, Saba, and Siemens. Other names, involved to a lesser extent, are Braun, Emud, Kaiser and Wega.

Practically all the sets have a 63 cm (25 in) diagonal screen and are delayling PAL receivers (rather than simple PAL sets which rely on the eye to average small phase errors on adjacent lines). Exceptions to the 63 cm screen size have 56 cm (22½ in) screens (Blaupunkt CTV 2006 and Siemens FF11), a 48 cm (19 in) screen (Grundig T800), and a 28 cm (11 in) screen (Kuba CK211P—see illustration on p. 485).

Two important decisions must be taken at the outset in colour receiver design; the question of the h.t. value and the method of picture tube drive. Since the mains supply voltage in the U.S.A. is 117 V, transformers have been used there to provide the h.t. voltage (optimum value around 400 V). But in Europe the higher voltage mains supplies led to the adoption of the transformerless technique using either a halfwave power-supply circuit, with a separate horizontal output stage and e.h.t. generator (lack of availability of valves with a high enough anode dissipation for combined output stage service has led to separate e.h.t. generator and line output stages), or a doubler circuit with electronic regulation to drop the voltage to around the 400 V mark.

Commonly with the doubler-type of circuit a shunt voltage regulator valve with 25 kV across it maintains a low internal resistance of the e.h.t. supply, but

this technique is likely to be ousted by using a v.d.r. and voltage multiplier thus avoiding any trouble due to X-rays. Most makers (e.g. Siemens, Grundig, Korting, Loewe, Saba) seem to use the half-wave system, usually with a separate 30 V winding on the c.r.t. transformer to give 36 V via a bridge rectifier for the transistor circuitry. (This voltage can be added to the 270 V to give over 300 V for the colour difference, deflection and video output stages.) Telefunken, Blaupunkt and Nordmende are among those using the doubler technique.

Concerning the colour tube drive, the colour difference method, in which R-Y, G-Y and B-Y are fed to in the c.r.t. grids and the luminance Y signal fed to the cathodes, effectively giving matrixing in the tube, is used on Grundig and Philips receivers, also Loewe and Metz. (This is the method used in the U.S.A.) The disadvantage of this technique is the high amplitude signals required from the difference amplifiers (around 200 V) and from the luminance amplifier (over 100 V into 25 pF with a bandwidth of over 4 M/cs), making transistorization expensive, if not impossible. With the RGB method, however, in which the R, G, and B signals are obtained from a matrix and fed to the tube cathodes, the three colour stages need only be designed for 115 V output into 12 pF at over 4 Mc/s bandwidth, thus making transistorization easier. This method is used in Telefunken, Blaupunkt, Graetz and Schaub-Lorenz, Kuba, Nordmende and Siemens There are disadvantages receivers. though, in that beam-current limiting is more complicated and deviations of black level of 1% are noticeable. These can result in a higher number of active devices (transistors plus valves)-around 50, rather than around 40 for the difference method. It seems that the halfwave power supply (270/300 V) and the colour difference technique offer the most economical solution.

On the question of valve/transistor ratio, economics and other factors dictate the use of transistors in the tuners and sound and vision i.f. stages, and valves in the output stages. In the colour circuits, sound stages, syncseparator, etc., either can be used, and this accounts in part for the varying ratios found. Colour difference stages also vary, and can use either three valves or five transistors. Analysing receivers on this basis of valve/transistor ratio. one finds four main groups. Philips and Saba models employ 27 valves and 13 transistors, whereas the Grundig models have 19 valves and 23 transistors. Both these groups use the colour difference approach. Makers using 14 valves and 33 transistors and the RGB approach include Telefunken, Kuba-Imperial, Körting, and Nordmende, while the 14 valve-40 transistor group take in Blaupunkt, Loewe-Opta, Schaub-Lorenz and Graetz and Siemens. The situation is thus quite different from in the U.K. where 11 valves and 33 transistors are common with the colour difference method.

An interesting and unique colour receiver which attracted a great deal of attention was the Nordmende Spectra Colour S. This set is equipped with three 15 cm (6 in) monochrome monitors which can receive different programmes simultaneously (see illustration). The large colour screen can display any of the three monitor pictures or a fourth programme. This rather expensive luxury costs nearly 5,000DM (about £450).

Monochrome receivers

With the current interest in colour television it might be thought black and white receivers had taken a back seat. Market-wise this is in fact soreceiver sales were down 6% last year (1966) to the 1964 level. (Exports were high though, at 20% for 1966.) It is felt, though, following experience in other countries, that the sales of blackand-white receivers will not be affected by colour sales. The degree of market saturation is 60%, so to reach the 85-90% figure thought to be achievable will mean that the number of householders buying a set for the first time will be high over the next few years.

With the new introductions there are now a wide variety of screen sizes in the portable sets—28, 30/31, 36, 41, 44, 47/48 and 51 cm (11 to 20-in). The larger table models have, almost with-

out exception, 59 or 65 cm screens.

More attention seems to be given to sound quality than in the U.K., although many sets do not have negative feedback from the output transformer secondary. Many feature two or more loudspeakers, and in at least one case the maker has thoughtfully provided connections for an external amplifier to be used.

Circuit design changes of late have taken place mostly at the tuner end, notably with the increasing use of variable capacitance or tuning diodes along with a number of pre-set potentiometers for station selection. The latest developments concern the use of diodes for switching—the tuner described on p.400 of the August issue is an example of v.h.f.-u.h.f. switching. More recently Band I-III switching has been achieved. one method using Band I and III inductors in series, with a switching diode across one of the coils (BA143) and a tuning diode (BA142) across both coils. An alternative method, used by Telefunken in the MT500 tuner for both monochrome and colour receivers, is shown in Fig. 1, where the diodes function both as short circuits and variable capacitors, but not, of course, at the same time. Band IV-V switching and tuning arrangements are different, the same inductor being used for both bands. In the Telefunken design, the two diodes (BA149) are in series on Band V while on Band IV one is forward-biased, thus increasing the tuning capacitance. In the u.h.f. region, chokes rather than resistors isolate the diodes from their control circuits-small deviations in capacitance due to the voltage dropped across the resistors now becoming significant.

Two of the designs which came from

the S.E.L. applications lab. some time ago were for f.m. discriminators using the diode-transistor pump type of pulse-counting detector. The circuits formed part of direct-coupled i.f. amplifiers operating with low i.f. values (200 k/cs) and without transformers or inductors. One design, for a 5.5 M c/s inter-

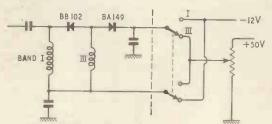
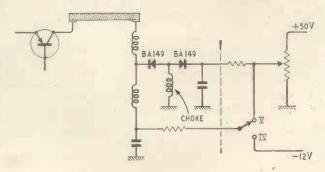



Fig. 1. Use of variable capacitance diodes for band I-III switching (upper diagram) and band IV-V switching (lower diagram) as well as tuning (Telefunken). Given adequate decoupling, controls to right of broken line can be remote from tuned circults.



WIRELESS WORLD, OCTOBER 1967



Portable v.h.f.-only receiver without tuning scale but with three pre-tuned stations. Cost about £13 (Nordmende "Tasti").




Colour receiver with three monochrome monitors which may be operated simultaneously (Nordmende).



Pre-set tuning by potentiometers and capacitance diodes on a best-selling v.h.f.-only mains receiver (Loewe-Opta "Tempo").



Combined car radio receiver (m.w. and l.w.) with tape cassette player (Philips).



Above:- Novel colour receiver with adjustable screen viewing angle (Metz).

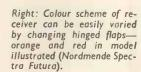



Latest tape recorder in "Electronic Notebook" series with playing time of 2 x 10 minutes (Grundig EN7):

carrier sound receiver, is incorporated as part of a television receiver design using only semiconductor active devices. The design, for a 110°, 18 kV e.h.t. set, is developmental but production may be considered in 1968. The power supply circuit for the receiver is transformerless and the supply voltage is dropped, in part, by an s.c.r. (switched at the 50 c/s rate) which forms part of a voltage-stabilized supply. The horizontal timebase uses a 1,000-V thyristor in series with a BD106, permitting operation from a supply voltage of 110 V. The various supply voltages for the receiver are taken from rectified outputs of a winding on the output transformer of this stage—including the e.h.t.

Sound receivers

Cabinet colour seems to play a larger part in the German domestic radio and





Portable colour receiver with 29 cm (11 in) tube. Set uses the simple PAL system and costs about £140 (Kuba CK211P).



Combined four-band radio and tape recorder for portable or car use—a "Tonstudio im Taschenformat". When recording from radio, bias frequency is chosen to avoid beating between local and bias oscillators.



WIRELESS WORLD, OCTOBER 1967

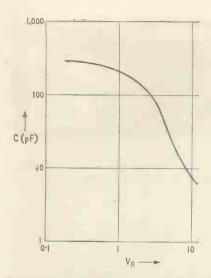


Fig. 2. Capacitance variation with reverse voltage in BAI63 tuning diode.

ty market than in Britain-Nordmende, in particular, have bright single and multicoloured receivers in their range. In the Spectra Futura models (illustrated) the hinged flaps which cover the front panel are coloured orange and red, with the pvc-covered cabinet in white and loudspeaker facia in black. The colour scheme can be altered to bright blue and dark blue simply by using different flaps. (In the stereo version, incidentally, the two loudspeaker boxes can be detached and placed apart from the receiver.) In spite of the interest in colour schemes the "technische look" still holds an important place in marketing, as exemplified by Braun equipment. The latest catchphrase is the "Metall-look," used by Grundig to describe their aluminiumfronted tuner-amplifiers.

The trend in v.h.f. receivers toward diode-tuned front ends with pre-selected stations (usually five) is strong and appears on many tuner-amplifiers in addition to the normal continuouslyvariable tuning arrangement. Usually each pre-set potentiometer is accompanied by a separate scale indicating the channel or frequency selected. This technique has now found its way into some lower-priced receivers, in particular the Loewe-Opta Tempo, a v.h.f.-only mains table radio announced last year, which has turned out to be a best-seller. For the tuning-diode supply a separate transformer winding with rectifier and a 36 V Zener stabilizing diode is usual.

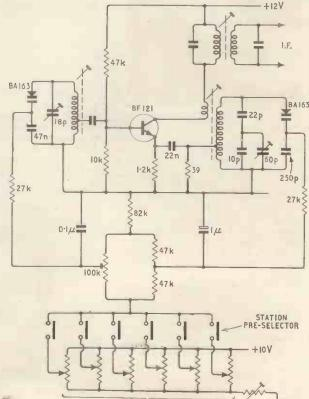
A more recent introduction in the v.h.f.-only class is the Nordmende Tasti, an unusual portable design in that no tuning scale is included. Large push-button switches occupying the whole settop select one of the three pre-tuned stations (see illustration).

Integrated circuits. Heathkit Geräte GmbH showed an f.m. receiver, the AR-15, which uses integrated circuits in the i.f. stages. (This model was introduced in the U.S.A. early this year.) Two RCA CA3012 circuits, two crystal filters, two discrete transistors and a mixer and discriminator transformer make up the 10.7 Mc/s i.f. section. (The CA3012 i.c. is also used in two Blaupunkt black and white television receivers. It is expected that Blaupunkt will market a car radio with a European i.c.—Philips or Siemens—early in 1968.)

The first European pocket radio using integrated circuits was shown by Philips. This medium-wave only set operates from a 3.6 V Deac cell for two hours on one charge—output power is given as 50 mW. The i.f. amplifier contains one i.c. and another is used in the a.f. preamplifier (TAA 263). Additional discrete active devices are a BF195 and AC127/AC132 complementary output stage

What is probably the first use of thickfilm integrated circuits in domestic apparatus—in Europe at any rate—was seen at the Telefunken stand. The ninecomponent passive circuit with discrete tantalum capacitors and transistors (2N4062 and 2N3704) attached forms the a.f. pre-amplifier section of the Banjo a.m./f.m. portable. Telefunken have in fact produced a range of miniature diodes and transistors, for connection on to thick-film passive circuits, which are electrically equivalent to a transistors, e.g. $BA174 \equiv 1N4154$; selected range of standard diodes and $BC197 \equiv BC107$; $AF257 \equiv AF106$; and $BF230 \equiv BF195$.

One of the most interesting developments in passive components in recent times is the practicability of variablecapacitance diodes with the right impurity concentration profile for capacitance values extending up to 300 pF or so, making possible the elimination of ganged variable capacitors in m.w. receivers. Devices with capacitance ratios exceeding 20:1 (for voltage ratios of about 10:1) are possible with Qs of over 200, examples being the Intermetall (I.T.T.) BA163 (Fig. 2) and the Siemens BB107 double diode. The two diodes in the BB107 are different, capacitances being 150 pF and 375 pF at 3 V, so that they can be used for a.m. r.f. and oscillator tuned circuits. Experimental a.m. tuners using such diodes have been built in various application laboratories—a Siemens model the writer saw occupied about half the volume of a matchbox! Fig. 3 shows a typical a.m. mixer/ oscillator circuit using the BA163 diodes, and which includes potentiometers for pre-selecting a number of stations.



EACH 50k

Fig. 3. Application of BA163 tuning diodes to medium wave receiver. Stations are pre-selected by potentiometers (Intermetall)

OCTOBER MEETINGS

Tickets are required for some meetings: readers are advised, therefore, to communicate with the society concerned

LONDON

4th. I.E.R.E.—"Animal sonar" by Dr. D. Pye at 6.0 at the Institution, 8-9

Bedford Square, W.C.1.
4th. S.E.R.T.—"Radiophonic workshop" by F. C. Brooker at 7.0 at London School of Hygiene and Tropical Medicine, Keppel St., W.C.1.
4th. B.K.S.T.S.—"The design of

linear audio-frequency amplifiers" by Dr. E. A. Faulkner at 7.30 at the Royal Overseas League, Park Pl., St. James's

St., S.W.1.

10th. Soc. Relay Engineers.—" Extending a narrow-band v.h.f. system to 230 Mc/s" by L. Frankham and "U.H.F. distribution at fundamental frequencies for large communial systems" by J. Claydon at 2.30 at the I.T.A., 70 Brompton Rd., S.W.3.

11th. I.E.R.E. & I.E.E.—Symposium on "Ultrasonics and medicine" at 2.30

at Middlesex Hospital Medical School, Cleveland St., W.I.
12th. R.T.S.—"Fully transistorised colour television receiver" by J. W. Bussell, S. C. Jones and R. Gray at 7.0 at the I.T.A., 70 Brompton Rd., S.W.3.

12th. Brit. Acoustical Soc.—Symposium on "Sound propagation in anisotropic solid media" at 2.40 in the Physics Dept., Imperial College, S.W.7.

13th. I.E.R.E. & I.E.E.—Symposium on "Ariel III" at 10.30 a.m. at the

Middlesex Hospital Medical School, Cleveland St., W.1. 16th. R.T.S. & I.E.E.T.E.—Lecture

by G. E. Mueller, Manned Space Flight Chief of NASA at 6.0 at the I.T.A., 70 Brompton Rd., S.W.3. 17th. I.E.E.E.—"Education for the

engineering mission" by Dr. W. G. Shepherd at 6.0 at I.E.E., Savoy Pl.,

19th. LE.R.E. — Symposium "Management methods and media in electronic training at the School of

electromic training at the School of Electronic Engineering, R.E.M.E., Arborfield" at 8-9 Bedford Sq., W.C.1.
25th. I.E.R.E. & I.E.E.—"A survey of digital data display systems" by Dr. G. Wooldridge and T. J. Stakemire at 6.0 at London School of Hygiene and Tropical Medicine, Keppel St., W.C.1.
25th. B.K.S.T.S.—"High - quality monitoring speakers" by R. E. Cooke at 7.30 at the Royal Overseas League.

at 7.30 at the Royal Overseas League, Park Pl., St. James's St., S.W.1. 27th. R.T.S.—"Television distribu-

tion and broadcasting from satellites" by G. K. C. Pardoe at 7.0 at the I.T.A., 70 Brompton Rd., S.W.3.

19th.—I.E.R.E. & I.E.E.—" Ergonomics in electronic equipment and systems design" by B. Shackell at 6.0 at the Technical College, Avon St.

BIRMINGHAM

12th. I.E.R.E.—"Sound waves in the sea" by Dr. V. G. Welsby at 7.15 at the Dept. of Electronic and Electrical Eng'g., the University.

BRISTOL.

11th.—I.E.R.E.—"Some experiments with demountable valves" by Dr. C. R. Burch at 7.0 at the Technical College, Ashley Down.

4th. R.T.S.—"Further aspects of colour television" by B. J. Rogers at

6th. S.E.R.T.—"A PAL for the service man" by G. D. Barnes at 7.30 at Llandaff Technical College, Western

11th. I.E.R.E.—" Design of low distortion transistor amplifiers for audio frequencies" by P. J. Baxandall at 6.30 at the Welsh College of Advanced Technology

20th. S.E.R.T.—"What is programming?" by D. G. Howells at 7.30 at Llandaff Tech. College, Western Ave.

3rd. I.E.R.E.—" Telemetry and communication systems in the oil industry? by A. C. W. Bedwell at 6.30 at the Technical High School, Patching Hall Lane.

CHELTENHAM

16th. I.E.R.E.—"Development railway signalling and communication railway signalling and communication systems" by W. H. Dyer at 7.0 at the North Gloucester Technical College.

COLCHESTER

24th I.E.R.E.—"The future of electronic telephone exchanges" by V. E. Mann at 7.0 at the University of Essex, Wivenhoe Park.

19th. S.E.R.T.—"Thyristors" at 7.30 at the Herbert Art Gallery and Museum, Earl St.

EDINBURGH

4th. I.E.R.E.—"An integrated circuit reliability study with special reference to plastics encapsulation" by G. R. Latham at 7.0 at the Dept. of Natural Philosophy, the University.

GLASGOW

5th, I.E.R.E.—"An integrated circuit reliability study with special reference to plastics encapsulation" by G. R. Latham at 7.0 at the Inst. of Engineers and Shipbuilders, 39 Elmbank Cresc.,

LINCOLN

5th. I.E.R.E.—"Trens in semiconductor development" by Dr. G. D. Bergman at 6.30 at the East Midlands Electricity Board Showrooms.

LIVERPOOL

18th. Inst. Eng'g Inspection.—Symposium on "A practical approach to reliability engineering" at 9.45 a.m. at the Royal Institution, The University.

18th. I.E.R.E.—"Computer control

of air traffic" by D. Halton at 7.0 at the College of Technology, Byrom St.

MANCHESTER

16th. Soc. of Instrument Tech.-"Analytical instruments and their application to automatic control" by G. L. Collier at 6.45 at the Literary and Philo-

sophical Soc., 36 George St.
19th. I.E.R.E.—"Medica! electronics" by H. S. Wolff at 7.15 at Renold Building, College of Science and Technology, Altrincham St.

NEWCASTLE-UPON-TYNE

4th. S.E.R.T.—"Colour television" by D. G. Packham at 7.15 at the Charles Trevelyan Technical College, Maple

11th. I.E.R.E.—" Domain originated functional integrated circuits" by Dr. M. B. N. Butler at 6.0 at the Inst. of Mining and Mechanical Engrs, Neville Hall, Westgate Rd.

NEWPORT, I.o.W.

20th. I.E.R.E.—"I.L.S. integrity monitoring" by W. F. Winter at 7.0 at the Technical College.

NORTHAMPTON

26th. S.E.R.T.—"Record playing units" by E. Mortimer at 7.0 at the College of Technology, St. George's

NOTTINGHAM

18th. I.E.R.E. & I.P.P.S.—"Micro-circuitry" by Dr. I. C. Walker at 6.30 at the University.

READING

10th. I.E.R.E.—"Integrated circuits" by D. H. Roberts at 7.30 at the J. J. Thomson Physical Lab., the University.

19th. Soc. of Instrument Tech .-"Computer hardware construction and operation" by W. D. Old and W. C. Hosken at 7.30 at Cornwall Technical College.

SOUTHAMPTON

18th. Soc. of Instrument Tech.—
"The design and development of industrial pressure transmitters" by E. C. Buckland and R. W. Penny at 7.30 at

the University.

19th. S.E.R.T.—" Some applications of tape recorders" by G. A. Allcock at 7.30 at the College of Technology, East

Park Terrace.

24th. I.E.R.E.—"Domain originated functional integrated circuits" by C. P. Sandbank at 6.30 at the Lanchester Theatre, the University:

WIRELESS WORLD DIGITAL COMPUTER

3-More on system design: the order decoder and control unit: how they translate instructions given to the machine into switching signals for operating the various control gates.

AST month we considered the arithmetic unit and its associated stores, and we ended with a system diagram (Fig. 25, p.422) showing the computer as so far described. The machine could in fact be used in this form if all the control gates shown in Fig. 25 were connected to switches and a means were available for generating batches of eight shift pulses and applying them to the appropriate registers. But such a system would be difficult to handle, as one would have to refer to the circuit diagram to find out which gates to open in order to carry out any particular operation. Also, it would be almost impossible to control the computer from a sequential programming device.

It is the task of the "order decoder" (see Fig. 1 schematic, August issue), on receipt of an instruction from the operator, to open the correct gates and route shift pulses to the required destinations. The shift pulses are applied to this order decoder at low level from the " control unit " (again see Fig. 1 August issue). After the destinations of the pulses have been defined the order decoder amplifies the pulses so that they are capable of

driving a shift register.

To enable an operator to convey instructions to the machine a language or machine code "understandable" by both has to be used, and the order decoder is so named because it translates this code into the gate switching signals required by the computer. The basis of the code is a binary word. A five-bit word has 32 possible combinations and in fact would be sufficient to accommodate the 28 control instructions that the computer is designed to handle. The control sequence, however, would not follow any particular pattern and it would be necessary to memorize all 28 instructions, which would make operation of the machine rather difficult.

In view of this it was decided to use an eight-bit control word, split up in such a way as to make memorizing the instructions an easier task. As mentioned in Part 1, the instructions are entered by means of a set of eight switches on the front panel, and there is in fact one switch for each bit of the instruction word. Each switch has two positions, one entering a "0" and the other entering a "1".

The operations that the computer will perform can be divided into four groups: transfer to store; transfer from store; arithmetic; and miscellaneous. The first two bits of the instruction word define which group the order falls in, i.e.

0 0 arithmetic operation

0 1 transfer to store and reset

1 0 transfer from store

1 1 miscellaneous

For transfer instructions the computer is divided into two parts, "arithmetic unit" and "store", and the

registers in these parts are given "addresses" within them

12	10110WS		
	Arithmetic	unit addresses	Store addresses
	Register	0 0 1	Store 1 0 0 1
	Accumulator	0 1 0	Store 2 0 1 0
	Countar	0.1.1	Store 2 0 1 1

During transfer instructions three switches specify the arithmetic unit address and three switches the store address, so a typical instruction would be:-

Nature	Arithmetic	Store	
of	unit	address	
order	address		
0 1	0 1 0	0 0 1	

In the light of what has been said it can be seen that this encoded instruction means "transfer the contents of the accumulator to store 1". If the code pattern were altered to 10 010 001 then the instruction would be "transfer the contents of store 1 to the accumulator" in other words, the nature of the instruction is different but the addresses are the same.

In order to clear a register and "lose" its contents all that is necessary is to specify a transfer either from or to that register, but not specify another address for the contents to come from or go to. For example, either 0 1 0 0 0 0 1 0 or 1 0 0 0 0 0 1 0 would clear the contents of store 2.

Arithmetic instructions (prefix 0 0) do not require that an address be specified, and it is necessary to remember which instruction does what. The left-hand digit in each of the two groups of three digits is used exclusively for arithmetic operations, namely for the formation of the ones complement of a number. The corresponding two switches always have the same effect on the computer regardless of the nature of the order (the prefix). This results in a saving of parts and makes manual operation of the computer easier.

As was mentioned in the binary arithmetic "reminder" section (August issue) the control instructions are converted to the octal number system for ease of handling. All control instructions with the octal equivalent are listed in the table on the next page, which uses the

following abbreviations:

A=accumulator St.2=store 2 R=register St.3=store 3 Cntr. = counter C=carry store T=transfer St.1=store 1

A transfer between, say, the register and Store 2 will be indicated as follows:—T. R—St.2.

It can be seen that the "complement accumulator"

instruction (045(8)) is a combination of three instructions, i.e. add, inhibit carry and set 2° in register.

The logical circuit of the decoder is shown in Fig. 26. The reader is permitted to shudder at what appears at first sight a very complicated conglomeration of components. However, things are not as bad as they may seem. The single pole switches S₁ through to S₈ provide the means of feeding in control instructions and the electrical signals resulting from closure of the switches are correspondingly labelled A to H. It will be noticed that instructions can be fed in from another source. Consider S₁. When this switch is open the output of NOR 15 is "up" and that of NOR 16 "down." When the switch is closed the output of NOR 15 is down and that of NOR 16 is up; therefore NOR gates 15 and 16 provide the A and A inputs to the decoder. This double inversion is carried out for the other input switches by NOR gates 17 through to 30. The signal lettering A to H corresponds to the letters heading the columns of the instructions of the table. Care must be taken not to confuse the As and Bs of the adder/subtracter inputs with them.

During the following explanations of the decoder operation it is necessary to refer to the computer logical diagram of Fig. 25 (September issue) as well as Fig. 26. First, let us see what happens when we close switch S₈. This results in the order to add, 0 0 1(8). The nature of the order is arithmetic, so the switches giving A and B will be open (0 0), NOR gates 15 and 17 will be "up" and 16 and 18 "down." The input to the decoder will therefore be AB gate AND 46 will open and provide one input for gates 47, 48, 49 and 50. As the input is AB, gates 51 and 52 will be closed and NOR gate 31 will be up. This opens the computer gates 13 and 15, completing the register and accumulator regenerative loops. Switch S₈ is closed, so the input to the decoder, in full, is \$\bar{A}\bar{B}\bar{C}\bar{D}\bar{E}\bar{F}\bar{G}H. Gate 49 will open as it already had one input up, AB from gate 46, and its other inputs are GH. The output of gate 49 "tells" the adder/subtracter to add. In going up, gate 49 provides an input for NOR 33 which goes down, and NOT 34 goes up, providing one of the inputs to gate 63. The other input for gate 63 is clock pulses from the control unit. The output of gate 63 goes up and down in sympathy with the clock pulses triggering flip-flops 1 and 2, providing shift pulses for the register and accumulator. In all, eight clock pulses are received from the control unit, and after the last one the contents of the register will have been added to the accumulator.

The conditions for subtracting are very similar except that switch S_7 is closed and S_8 open, and gate 50 opens to tell the adder/subtractor to subtract. The rest of the operation is the same as for adding, the register and accumulator receiving shift pulses.

For multiplication the switches that are closed are S_5 and S_8 . As $\bar{A}\bar{B}\bar{G}H$ is still present, the add AND gate 49 opens, with the same results as before; also gate 47 ($\bar{A}\bar{B}\bar{D}\bar{E}$) opens to inform the control unit that multiplication is to take place. Division is again very similar the input being $\bar{A}\bar{B}\bar{D}\bar{E}\bar{G}\bar{H}$. Gate 48 opens to inform the control unit that division is to take place and gate 50 opens with the same results as before, i.e. subtract, shift pulses to R and A.

Switches S₃ and S₆ inhibit the carry store and set the 2° bistable in the register to form the 1s complement. These are "straight through the decoder" instructions and as such are not gated with anything else and can be ignored while considering other aspects of the decoder.

Let us open all the switches except S₂, so that the order's prefix is AB or 0 1, signifying that a transfer to store is required. All the arithmetic gates will remain closed as these require a AB input. Gate 51 will open and the output of NOR 31 will fall, closing the computer gates 13 and 15, breaking the register and the accumulator feedback loops. Gate 51 also supplies one of the inputs for gates 53 and 54. As the output of NOR 31 is now down,

the output of NOR 32 is up, providing one input to each of the shift pulse AND gates 58, 59, 60, 61 and 62.

CONTROL ORDERS TABLE				
Binary Order		Octal Equiv	Instruction	
A B C D E F	GH			
0 0 0 0 0 0 0 0 0 0 0 0 0 0 0 0 1 0 0 0 0 1 0 0 0 0 1 0 0 0 0 0 1 0 0 0 1	0 1 1 0 0 1 1 0 0 0 0 0 0 0	0 0 1 0 0 2 0 1 1 0 2 2 0 4 0 0 4 5	add subtract multiply divide inhibit C write 1 in 2° of R complement A	
Transfer to store				
0 0 0 0 0 0 0 0 0 0 0 0 0 0	0 0 1 0 1 1 0 1 1 0 1 1		T. R→ St. I T. R→ St. 2 T. R→ St. 3 T. A→ St. I T. A→ St. I T. Cntr→ St. I T. Cntr→ St. 1 T. Cntr→ St. 2	
Transfer from St	ore			
1 0 0 0 1 0 1 0 0 0 1 0 1 0 0 0 1 0 1 0 0 1 0 0 1 0 0 1 0 0	0 1 1 0 1 1 0 1 1	2 2 2 2 3 2 2 2 2 2 2 2 3	$\begin{array}{ccccc} T. & \operatorname{St.} & \operatorname{I} \longrightarrow & \operatorname{R.} \\ T. & \operatorname{St.} & 2 \longrightarrow & \operatorname{R.} \\ T. & \operatorname{St.} & 3 \longrightarrow & \operatorname{R.} \\ T. & \operatorname{St.} & 1 \longrightarrow & \operatorname{A.} \\ T. & \operatorname{St.} & 2 \longrightarrow & \operatorname{A.} \\ T. & \operatorname{St.} & 3 \longrightarrow & \operatorname{A.} \end{array}$	
Reset				
0 0 0 1 0 0 0 1 0 0 0 0 0 0 0 0 0 0 0 0 0 0 0 0	0 0 0	1 1 0 1 2 0 1 0 1 1 0 2 1 0 3	Clear R. Clear A. Clear St. I Clear St. 2 Clear St. 3	
Miscellaneous				
1 1 0 1 1 0	0 0	3 3 0	Reset Cntr.	

The odd man out is the counter reset instruction. As this is not a shift register it is necessary to apply a negative voltage to its reset d.c. line, this being performed by the $\Pi_{(2)}$ instruction.

The next part of the instruction is the arithmetic unit address. At this stage we will consider only transfers from the register or accumulator and not the counter. Now the address of the register is 0 0 1 (CDE) and that of the accumulator is 0 1 0 (CDE), and, as shown in the table, if the transfer is to come from the register then switch S_5 (giving E) will be closed. The input to the decoder is now 0 1 0 0 1 or $\bar{A}B\bar{C}\bar{D}E$. Gate 53 will therefore open and this in turn will open the computer gate 16, which allows the register access to the store. Also it will be noted that when clock pulses arrive, gate 58 can open and close in sympathy to trigger flip-flop 1 and provide shift pulses to the register as the output of NOR 32 is up. If the transfer had been from the accumulator the order would have been 0 1 0 1 0 or AB CDE. In this case AND 54 would have opened to open computer gate 17, allowing the accumulator access to the store, and AND gate 59 would open on receipt of clock pulses to provide accumulator shift pulses.


All that remains to be done is to specify the address in the store. No further control gates have to be opened and all that is required is to ensure that the correct store receives shift pulses. Now the address of store 1 is 0 0 1 (FGH), that of store 2 is 0 1 0 (FGH) and that of store three is 0 1 1 (FGH), so it can be seen that on the receipt of clock pulses gate 60, 61 or 62 will open to provide the correct store with shift pulses. Note that gates 55, 56 and 57 cannot open as they have a common AB or $10_{(2)}$ input.

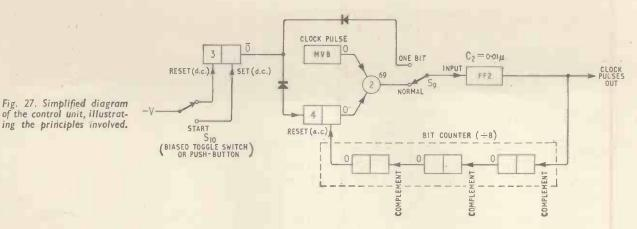
For transfer from the store, the order prefix is 1 0 or AB. Gate 52 will open, and this will close computer gates 13 and 15 via NOR 31 and open computer gate 14 to allow the store access to the arithmetic unit. Gates 53 or 54 cannot open to open gates 16 or 17 as a common AB input is required for this. Also note that as the output of NOR 31 is down that of 32 will be up, so one input to the shift pulse AND gates will be up (58 to 62). The only effect of setting the arithmetic unit address will be to open

either AND 58 or AND 59 on receipt of clock pulses, to provide either the register or the accumulator with shift pulses.

Selecting the store address FGH, FGH or FGH will open one of the gates 60, 61 and 62 on receipt of clock pulses to provide shift pulses for the required store. Also, as gate 52 is up, gates 55, 56 and 57 have a common input line up. One of these will open, depending on the address selected, to open one of computer gates 18, 19 or 20 and therefore open the output line of the selected store.

We have not yet discussed the parallel transfer from the counter. First, this is classed as a "transfer to store" instruction with the prefix ÅB. Bearing this in mind, if we now selected the address in the store into which the counter had to be copied, shift pulses would be applied to that store. Now this is a parallel transfer, and if shift pulses were applied to the selected store the information would be destroyed; so shift pulses to the selected address must be inhibited. To transfer from the counter we first select ÅB and the counter address ČDE. Gate AND 51





of the control unit, illustrating the principles involved.

will open, providing one input for AND 63. The other two inputs are D and E, so AND 63 will open, and this will cause one of the inputs to NOR 32 to go up. NOR 32 output will go down, as will one of the inputs to each of the shift pulse AND gates. These cannot now open and no shift pulses can leave the decoder. In opening, gate 63 provides a common input for gates 64, 65 and 66. The store address selected (FGH, FGH or FGH) opens one of these gates when clock pulses are applied; therefore the X, Y or Z output goes up. These, of course, communicate with the counter transfer gating. The only reason for feeding gates 64, 65 and 66 with clock pulses is to ensure that no inadvertent transfer can take place while moving the control switches until clock pulses are deliberately applied.

The only other function of the decoder is to reset the The control instruction for this is 1 1 0 1 1 or AB CDE, which opens gates 67 and 68 to drive the counter reset d.c. line up. It will be noted that the shift pulses are taken from the NOT output of the flip-flops. If this was not done the times of the positive edges would

not coincide due to component tolerances.

The decoder differs from the control unit in that it does not take into account conditions that exist within the computer. In other words it receives a certain input and gives a fixed output that does not change. The control unit, on the other hand, receives instructions from the decoder and an additional order to start. The output it gives will then depend on these inputs and conditions within the computer.

It would be a good idea before starting to describe the control unit to list all the things that are required of it:-

Add—Subtract and transfer instructions. Deliver eight clock pulses to the decoder.

Multiply. Provide batches of eight clock pulses to the decoder and one pulse for each addition to the counter. When at the end of a word the contents of the counter equal the contents of store 1, no further pulses to be generated. If at the end of a word the carry store is set, indicating that the capacity of the accumulator has been exceeded, stop generating pulses regardless of the state of the counter.

Divide. Generate batches of eight clock pulses and a pulse to the counter for each subtraction minus one until the carry store is set at the end of a word, indicating that the accumulator has gone negative.

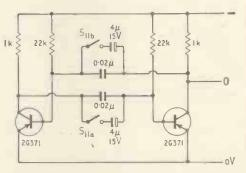


Fig. 28. Circuit of clock-pulse multivibrator. S , allows the frequency to be reduced for slow-motion demonstrations.

General. Provide a facility for operating the computer at slow speed for demonstration purposes. Also, for the same reason, provide a facility for carrying out operations bit by bit instead of a complete operation at a time. Provide an output for a sequential programming device to indicate that an operation is complete and that the computer is ready for a further instruction. Operation of the control switches must not result in spurious pulses

being delivered to the computer.

The logical diagram that forms the basis of the control unit is shown in Fig. 27. When the "start" pressswitch S₁₀ is depressed bistable 3 is set and the positive edge available at its NOT output terminal in turn sets bistable 4, driving one of the inputs to AND gate 69 "up." The other input to gate 69 is provided by the clock-pulse multivibrator, the circuit of which is shown in Fig. 28. As a result AND gate 69 opens and closes in sympathy with the multivibrator output, triggering flip-flop 2. The output of flip-flop 2 is fed to the order decoder and to a bit counter formed by three of the counter type A counter connected in this fashion will bistables. provide one output pulse for every eight input pulses, so after eight pulses have been received by the bit counter its output resets bistable 4, closing AND 69 and preventing any further output pulses. From this it can be seen that every time the "start" switch is pressed eight pulses are delivered to the order decoder. If S₉ is put into the "one bit" position, flip flop 2 is now triggered by bistable 3, so that one pulse will be fed to the decoder for each press of the "start" switch.

The clock pulse multivibrator (Fig. 28) is a conventional astable multivibrator, the speed of which can

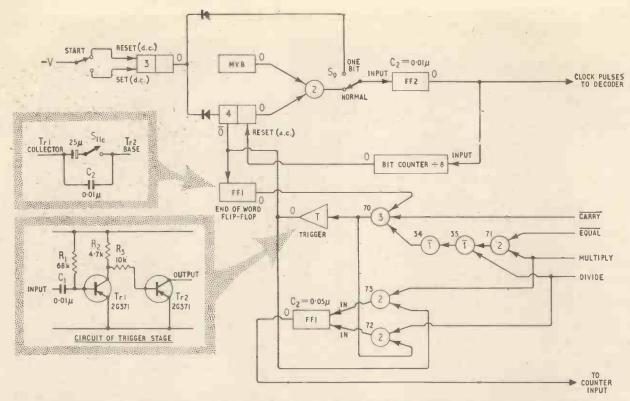


Fig. 29. The complete control unit. Note that the value of Co in e.w.t. flip-flop can be altered by S 11 for demonstration purposes.

be decreased for slow-motion demonstrations by switching in two extra capacitors.

The complete logical diagram of the control unit is shown in Fig. 29. Operation of the basic circuit is much the same as previously described. It will be noticed that after eight pulses have been produced, i.e. one word has been dealt with, the "end-of-word-time-flip-flop" (e.w.t.) is triggered by the negative-going edge available at the NOT output of bistable 4 as it is reset. The output of the e.w.t. flip-flop is fed to gate 70 and has no effect

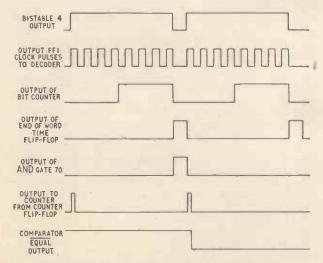
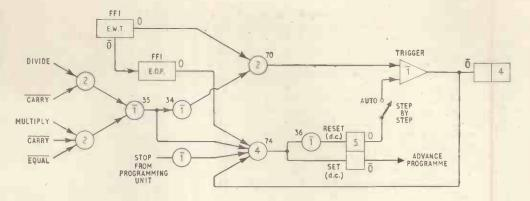


Fig. 30. Pulses present in the control unit when the computer is multiplying by two.

unless "multiply" or "divide" is selected. It will be remembered that during multiplication the multiplier is put into store 1. The computer then adds, each addition being counted until the number of additions equals the multiplier, this being detected by the comparator. When the computer is instructed to multiply, AND gate 47 in the order decoder opens to provide an "up" signal to one of the inputs of gate 71 in the control unit. As the counter is at zero at the start of the operation and as store 1 holds the multiplier, the EQUAL output of the comparator will be "up," opening gate 71, the output of Nor 35 will be "down," and that of Nor 34 "up," providing one input for gate 70. The start switch is pressed, and, as is normal, eight clock pulses are produced. At the end of the word the e.w.t. flip flop triggers to open AND gate 70 which provides an "up" input to the trigger stage (ignore the CARRY input to gate 70 at this stage).

The trigger circuit is one that has not been mentioned previously. Its output transistor collector is coupled to the collector of Tr1 in bistable 4. Under normal conditions Tr1 in the trigger stage is held in a conducting state by R₁ and its collector at 0V. As a result Tr2 is turned off, having no effect on bistable 4. When the e.w.t. flip-flop triggers AND gate 70 opens and the resulting negative-going edge tries to drive Tr1 in the trigger stage further into conduction and has no effect. When C₂ in the e.w.t. flip-flop discharges, the flip-flop returns to its normal condition and closes AND gate 70. A positive-going edge is now applied to the trigger stage, momentarily turning off Tr1. The collector potential of Tr1 rises to — V, turning on Tr2 and "pulling" the collector potential of Tr1 in bistable 4 to 0V, setting bistable 4, to produce another eight clock pulses. Every time

Fig. 31. Modification to the control unit that provides controlling pulses for an external programming device. The numbers of the AND gates on the left of the diagram are: upper 75, lower 71. The unmarked NOR gate is 37,



bistable 4 sets, with "multiply" selected AND gate 73 opens to trigger the counter flip-flop, providing a pulse to advance the counter one position. Sequences of eight pulses are generated, and for each batch of eight pulses a pulse is delivered to the counter until the contents of store 1 equal the contents of the counter. Then the EQUAL output of the comparator goes "down," to close AND 70, preventing any further pulses from being generated.

AND gate 70 is only "interested" in what the conditions are at the end of the word time period, so any carries that are generated during a word do not affect gate 70 as the e.w.t. flip flop is not set. However, if during a multiplication the capacity of the accumulator is exceeded the carry store will be set at the end of a word time, and this causes the CARRY input to gate 70 to go "down," preventing any further additions from taking place. If this did not happen and the computer continued with the computation, the most significant digits would be lost and an end-around-carry would take place, resulting in an incorrect answer.

For example, suppose the arithmetic operation to be carried out is 130×3 . In binary this is equal to 10000010×00000011 , so that 10000010 has to be added to itself 00000011 times.

From this it can be seen that if the computer did not stop when the capacity of the accumulator was exceeded the answer to 10000010×00000011 would be given as 10000111 or $130 \times 3 = 135$, which is not a very happy state of affairs. In the completed computer the state of the comparator is indicated on the front panel, as is the state of the carry store, so if the computer halts during a multiplication with the comparator indicating "not equal" and the carry store set, the result contained in the accumulator is unreliable. The operation of the control

unit during multiplication is summarized by the waveforms in Fig. 33.

During division it is necessary to count every subtraction minus one and halt the computer when the accumulator goes negative, which is detected by the carry store being set at the end of a word. For example, we will imagine that before the last subtraction the accumulator holds 00000101 and that we are dividing by 00001000. The last subtraction would yield

 $00000101 \\ 00001000 \\ \hline 111111101$

The carry store is set at the end of the word, indicating that the accumulator is negative. It may be interesting to analyse this a little further. What we have done is subtracted 8 from 5; therefore, ignoring the carry, the accumulator must hold the binary equivalent of -3, but we have already seen that 11111101 is equal to 153. It is clear that if some means were available for indicating the sign of a number, both positive and negative values could be represented. This is dealt with fully in a later section dealing with the operation of the computer.

When the computer is instructed to divide, AND gate 48 in the decoder opens to provide an "up" signal to gate 70 via NOR 35 and NOT 34. Continuous subtractions will now take place as for multiplication, the difference being that the comparator has no effect on the sequence of operations as AND 71 is closed, the condition of the carry store at the end of word time being the sole controlling factor. The counter flip-flop now receives its trigger pulses from AND 70 via AND 72, so now the counter advances one position at the end of the word time period, not at the beginning of a word as with multiplication. Because AND 70 is closed by the carry store at the end of the last subtraction, the last subtraction is not counted, fulfilling the requirement of counting all the subtractions minus one during division. During addition and subtraction the counter is unaffected as AND gates 72 and 73 cannot open. This means that when only addition and subtraction are to take place the counter can be used as a store—but more about this later. The e.w.t. flip-flop time-constant is increased during demonstration functions by a section of switch S_{11} , the switch that controls the clock generator speed, so that the end of each word can be clearly seen as indicated by the long pause.

Modification to allow use of programming facility.—It was mentioned in Part 1 that a stored-programme facility would be a feasible addition to the computer. This could take the form of the matrix programming board already mentioned or could be a uniselector or stepping drum. At each position of such, a

programme store a particular instruction would be fed to the order decoder, and a complete sequence of instructions would cause the computer to perform a required arithmetical process. If such a device is to be added the computer must be arranged to provide an output pulse to advance the programme one position at the

end of each operation.

The additional logic required for such a system is shown in Fig. 31. It provides two possible modes of operation. First, at the end of an operation a pulse is fed to the programming unit which selects the new instruction, then the computer automatically re-starts and goes through the complete programme until a "stop" instruction is received. Second, the "end-of-operation" pulse will advance the programme but will not restart the computer. This means that the "start" switch has to be pressed for each operation but the following instruction is pre-selected. This should be of value when demonstrating the unit to a group of students.

Modifications required to the control unit consist of disconnecting the "divide" control signal from NOR 35 and providing it with an AND gate of its own (75). The CARRY input is disconnected from AND 70 and reconnected to AND 75 and AND 71. The input components to the trigger stage are duplicated and fed from some additional logic. A moment's thought will show that now, when multiplication or division is taking place the output of NOR 35 will be "down" for the duration of the operation and at the completion of the operation the output of NOR 35 will be "up." So at the end of a word when NOR 35 is "up" the programme unit must receive an

advance pulse.

At the end of every word the e.w.t. flip-flop triggers as before. If the output of NOR 35 is "down" the computer is restarted in the normal way. Each time the e.w.t. flip-flop resets the end-of-operation (e.o.p.) flip-flop triggers. If NOR 35 is "up," indicating the end of an operation, and if bistable 4 is reset, as it will be at the end-of-word time, AND 74 opens. This sets bistable 5, providing a positive edge to advance the programme. When the e.o.p. flip-flop resets, bistable 5 resets, providing a positive edge for the trigger stage and restarting

Switches	LIST OF	PARTS	
8	Single-pole on/off Single-pole push-to-mal Single-pole c/o, biased Single-pole c/o 4-pole 2-way	SM259/DB A. F. Bulgin & Co. SM273/DB Ltd., Bye Pass Road SM265/DB Barking, Essex WS 24 Home Radio (Mit-	
		cham) Ltd., 187 London Rd., Mitcham Surrey	
Neon Lan 48 5	Clear neon lamps Red neon lamps	D795/clear A. F. Bulgin	
Resistors and semiconductors LST Components, 23 New Road, Brentwood, Essex			
Capacitors See text, page 367, August issue			
	d in prototype) A. Alfred Imhof Ltd., Uxbridge, Middx.	Ashley Works, Cowley Mill Road,	

the computer. This procedure will continue until a "stop" instruction from the programme unit drives the input to NOR 37 "up," preventing AND 74 opening and inhibiting any further restart and advance pulses. The switch in the restart line from bistable 5 enables the programme to be carried out automatically or step-bystep for demonstration purposes. The input to AND 74 from bistable 4 prevents the programme from being advanced in the middle of a word as would happen under certain conditions.

This concludes the description of the functioning of the computer. Readers who have been able to stay with the series thus far can now start to order parts and reach for their soldering irons with confidence.

(Next month: constructional hints.)

Corrections. (1) Fig. 2. OR gate, first element of the combined NOR/NOT version should have $\overline{1}$ and not 4 as shown. (2) Equation 3, page 416, should read $\overline{ABC} + \overline{ABC} + \overline{ABC}$

Note: The computer will be on show at the R.S.G.B. exhibition, see page 487.

BOOKS RECEIVED

Basic Algol by W. R. Broderick and P. S. Barker. The material presented in this book first appeared as a series of thirty articles in Computer Weekly. Its aim is to provide a means whereby the non-mathematical and the mathematical readers can achieve an understanding as to what Algol is and how it is used. The book starts by outlining the basic principles of computers and binary arithmetic leading up to a description of basic Algol. As each Algol expression is introduced it is included in a programme to illustrate its use and effect. The book includes a question and answer section to enable the reader to try his hand at using his new-found knowledge and ends with a revised report on Algol 60. Pp. 121. Price 15s. Iliffe Books Ltd., Dorset House, Stamford Street, London, S.E.1.

Instruments Electronics Automation (Third edition) 1967 year book and buyers' guide. This reference work is divided into five sections. The first section contains a Who's Who, Who Buys (a guide to people responsible for the procurement of supplies for Public Services in the U.K.), and British Standard and Defence Specifications. Section two contains manufacturers' addresses, etc. Section three is devoted to an alphabetical buyers' guide; information being presented under more than 4,600 product headings to which section four is an illustrated adjunct. Section five consists of a

number of equipment surveys. The book is a mine of information for all who are associated with electronics and automation. Pp. 729. Price 60s. Morgan Brothers (Publishers) Ltd., 28 Essex Street, London, W.C.2.

Computer Technology, proceedings of the conference held in Manchester during July 1967 by the I.E.E. This book presents the papers given at the above conference and covers the latest development in many branches of computer technology. It includes descriptions of sub-systems and complete experimental computers. A number of papers are devoted to storage systems, the plated wire type predominnating, although a high-speed read-only store using ferrite rods is described. This store has a capacity of 2,048 words of 50 bits and a random access cycle time of 80 nanoseconds. A paper by members of the Advance Research and Development Department of I.C.T. describes a method of inter-connecting unencapsulated integrated circuits on a multilayer thin film conductor structure mounted on a ceramic substrate. Access to the lower conductor layers is made via small windows; interlayer interconnection is carried by the deposition of bridging links. In all, 28 papers are included in this book which should prove to be a valuable acquisition to anyone involved with computers. Pp. 277 (8.25 × 11.75 inches). Price 75s. I.E.E., Savoy Place, London, W.C.2.

LITERATURE RECEIVED

Electrolube Application Guide has two of its 28 pages devoted to recommended applications within audio and electronics fields. The lubrication of contacts and moving parts are listed under the following headings: tape and disc recorders, radio and television, record players, audio amplifiers, electronic organs/key boards, transmitters, transmitter receivers and radio controlled models. Electrolube Ltd., Slough, Bucks.

WW 337 for further details

English editions of the Agfa-Gevaert Magneton Magazine are to be distributed at least once a year. The current edition is available free of charge from radio/photographic dealers or directly from Agfa-Gevaert Ltd., Great West Road, Brentford, Middlesex.

WW 338 for further details

Low inertia motors, tachogenerators and integrators are described in the seven-page catalogue (publication G65) from Ether. Ltd., General Products Division, Caxton Way, Stevenage, Herts.

WW 339 for further details

Received from SGS-Fairchild Ltd., Planar House, Walton Street, Aylesbury, Bucks, is the eight-page Industrial Planar Selector. Silicon planar devices, such as switching and amplifier transistors, phototransistors, dual transistors, number tube drivers, Zener diodes and s.c.rs, are listed, with primary and secondary selection characteristics.

WW 340 for turther details

Quick reference guides 1967/8 for (a) industrial valves and tubes, (b) industrial semiconductors, and (c) industrial components by Mullard Ltd. contain abbreviated product information for performance comparisons. The guides also contain volume numbers of the Mullard Handbook service so that subscribers can obtain detailed data on the products listed. Copies of the three guides can be obtained on application to Mullard Ltd., Industrial Markets Division, Mullard House, Torrington Place, London, W.C.1.

There are 38 pages in the Hird Brown Ltd. brochure J135 Photo-Electric Cell Operated Relays. Full information on the 1967 range of photo-electric equipment is given. Diagrams and photographs of ten photo-relays and a selection of time-delay relays. Over 40 types of photo-electric projectors and receivers are described, and an alignment meter for setting up photo-cell beam sources.

A new edition of "Ignitrons" by English Electric Valve Co. Ltd., Chelmsford, Essex, is now available. This 114-page publication contains full data on all EEV Ignitrons, an equivalents index, theoretical and practical information for designers and users, quick-reference selection chart of tabulated data, and a list of U.K. stockists and overseas agents. ww 343 for further details

Three solid-state power amplifiers are briefly described in a leaflet from Derritron Electronic Vibrators Ltd., 24, Upper Brook Street, Mayfair, London, W.1. The 25WT, 100WT, and 300WT, produce 25, 100, and 300W respectively to drive small electro-mechanical vibrators.

Radio Frequency Cables is the title of a 43-page B.I.C.C. publication (533). Section one provides physical and electrical characteristics of coaxial cables with polythene and polypropylene insulation. Section two describes Uniring and Hyring insulated and non-insulated terminations for coaxial cables, multiway connectors and installation tools. British Insulated Callender's Cables Ltd., 21, Bloomsbury Street, London, W.C.1. ww 345 for further details

Shortform catalogue (4 pages) "Instruments for Industry and Research" published by Farnell Instruments Ltd., Sandbeck Way, Wetherby, Yorks, describes bench power supply units, sub-unit supplies, sine/square wave oscillators, a solid-state millivoltmeter, and an educational digital logic system.

WW 346 for further details

Manchester Electronics Show

Fenlow Electronics

THIS year's Institution of Electronics exhibition to be held in Manchester from September 26th-29th, will be the largest of the series of 22. In all 125 manufacturers are exhibiting—over 50 of them for the first time.

The show, the official title of which is the Electronics, Instruments, Controls and Components Exhibition and Convention, will be held in the Exhibition Halls, Belle Vue Gardens and will open each day at 10.00 and close at 18.00 on the 26th and 28th and at 21.30 on the 27th and 29th. Admission is by complimentary ticket obtainable from exhibitors or the Institution, 78 Shaw Road, Rochdale, Lancs., from which a catalogue of the exhibits (price 5s 6d) is available.

The exhibitors are: -

A.E.P. International
A.P.T. Electronic Industries
Advance Controls
Alma Components
Analog Devices
Arrow Electric Switches
AEI-Thorn Semiconductors
Associated Engineering
Aveley Electric
Avo
Beckman Instruments
Belling & Lee
Benson-Lehner
Bourns (Trimpot)
Bradley, G. & E.
British Electric Resistance Co.
Cambion Electronic Products
Cannon Electronic Cf.B.)
Cedenco (C. Denis & Co.)
Celdis
C. P. Clare International N.V.

Coutant
Crouzet England
Croydon Precision Instrument Co.
Dana Laboratories U.K.
Data Acquisition
Datum Metal Products
Dawe Instruments
Diamond H. Controls
Digital Equipment Corp.
E.M.I.
Educational Systems
Electrical Apparatus Co.
Electro Automat
Electro Mechanisms
Electrothermal Engineering
Elliott Automation
Ether Engineering
Ether
Ever Ready Co.
Evershed & Vignoles
Farnell, A. C.
Farnell Instruments

Flight Refuelling
Foster Instrument Co.
Fylde Electronic Laboratories
G.E. Electronics (London)
Greenpar Engineering
Hallam, Sleigh & Cheston
Hardman & Co.
Harfield Instruments
Heathkir/Daystrom
Hedin Furnaces
Hellermann Electric
Highland Electronics
Hird-Brown
Holiday Bros.
Honeywell Controls
Howells Radio
Imhof
Insuloid Manufacturing Co.
Intersonde
K.G.M. Electronics
K.S.M. Electronics
K.S.M. Electronics
K.S.M. Electronics
K.S.M. Electronics
Kolectric
Lambda Electronics
Lectropon
Leeds & Northrup
Lock, A. M. & Co.
Lucas, Joseph (Electrical)
Lyons, Claude
M.E.L. Equipment Co.
Magnetic Devices
Martin-Ivo
Meterflow
Milton Ross Co.
Morgan Brothers (Publishers)
Mullard
Ministure Electronic Components
Morecambe Electrical Equipt. Co.
Morgan Brothers (Publishers)
Mullard

Newmarket Transistors Norma Painton & Co. Peto Scott Polaron Equipment
Precision Instruments (U.K.)
Pye, W. G. Pye-Ling RCA Great Britain RCA Great Britain
Racal Instruments
Redifon-Astrodata
Reliance Controls
Research Electronics
Roband Electronics
Royal Navy
S.E. Laboratories (Engineering)
Salford Electrical Instruments Sasco Smiths Industries Stow Electronics Superior Electric Nederland N V Symonds, R. H. Taylor Electrical Instruments Teddington Aircraft Controls Telephone Manufacturing Co. Telford Products Telonic Industries U.K. Texas Instruments
Thermionic Products Thomas & Betts Co. Inc. Tinsley, H., & Co. Transradio Veeco Instruments
Vero Electronics
Watford Electric & Mnfg. Co. Waycom Westinghouse Brake & Signal Co. Whiteley Electrical Radio Co. Zenith Electric Co.

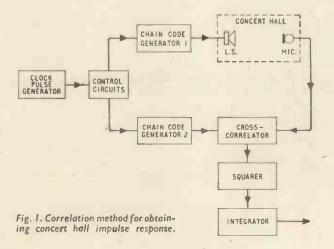
New Measurement Techniques

From the Fourth International Measurement Congress, IMEKO IV, Warsaw

S was mentioned in our Editorial Comment last month, the Fourth International Measurement Congress at Warsaw encompassed an extremely wide range of engineering techniques.* Electronic methods, however, figured very prominently, because of their ability to provide high sensitivity, accuracy and flexibility in obtaining measurement information, and it is from these that the following examples have been selected. All the papers, with excerpts in three languages and discussion reports, are due to be published in Acta Imeko 1967 which will be available from the Imeko Secretariat, P.O.B. 457, Budapest 5, Hungary.

Impulse testing of concert hall acoustics by correlation measurements was a technique suggested by B. P. Veltman of the Technical University of Delft, Netherlands. M. R. Schroeder has proposed a new method of measuring reverberation time which involves calculating the decay in the squared value of the impulse response of the hall, but it is difficult to check this performance

* "Is Measurement a Science?" September issue, p. 415. † See "Random Signal Testing for Evaluating System Dynamics" by W. D. T. Davies, Wireless World, August 1966.



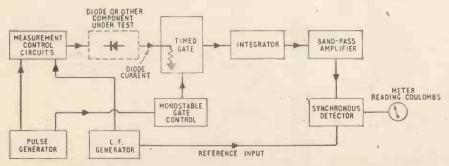


Fig. 2. Schematic of apparatus for measuring stored charges in semiconductor devices.

criterion for a sufficiently large number of halls because of the complicated procedures necessary with conventional recording techniques. Veltman's solution, in which the impulse response is obtained by cross-correlation between excitation and response, with random signal excitation, is claimed to be relatively simple. This is because his correlation equipment itself is a simple, compact digital system working on signals quantized into two-state form and because it allows the use of "on-off" pseudo-random binary sequences,† known as chain codes, for the acoustic excitation. The testing system is shown in Fig. 1. There are two chain code generators, giving sequences of long repetition period, actuated by a common source of clock pulses. Cross-correlation coefficients between the microphone signal and the loudspeaker signal, which is shifted in time to give a series of delays, are automatically calculated to give the crosscorrelation function. This is an amplitude/time curve which is in fact the impulse response, and is obtained in 100 such time-delay points. In the correlator, the different delays between the two signals are obtained by passing the two-state loudspeaker signal through a shift register, and the frequency of the shift pulses applied to this determines the time interval between successive points in the cross-correlation function. Finally, as can be seen from Fig. 1, the successive values representing the impulse response are squared and then integrated to give the required reverberation time curve.

Measuring stored charges in diodes and other semiconductor devices during their recovery periods was the subject of a paper by A. Marek of the Research Institute of Mathematical Machines, Prague, Czechoslovakia. The interest here lies in the ability to measure extremely small charges, of the order of 10-13 coulomb, in extremely short intervals of 10-9 sec to 10-11 sec, during transient conditions after diode activation. practice the major difficulty is in separating the wanted part of the diode signal (stored charge vs. time) for observation from the activation part necessary to produce it. Passive methods of gating (using the signal itself to actuate circuits) were found unsatisfactory because of non-linearity and bandwidth problems, and finally it was decided not to attempt to observe the wave-

form of the transient quantity (diode current) but merely to obtain its integral over a known time interval. This necessitated the use of an externally timed gate synchronized with the activation system.

A schematic of the measuring apparatus is shown in Fig. 2. The pulse generator determines the instants that the diode activation charge is applied and removed by the measurement control circuits, while the monostable triggered by it determines the precise start and finish of the integrating

period. Current through the diode resulting from the activation and subsequent carrier storage is passed through a resistor; and the voltage developed across this is gated during the selected integrating period and passed to the integrator (a low-pass filter circuit). The lowfrequency generator, band-pass amplifier and synchronous detector arrangement allow the system to be modulated in order to overcome the zero drift of the timed gate. They also improve the overall sensitivity and allow different activation transients to be applied to the diode under test. In the synchronous detector the integrated signal is converted down to d.c. and this is then displayed on a meter calibrated in coulombs. Dr. Marek reported successful use of the apparatus on pointcontact diodes, on bonded, alloyed, diffused, planar epitaxial gold-killed junction diodes and on Schottkybarrier silicon and gallium arsenide diodes.

Calibrating inductive voltage dividers by an apparatus giving extremely high accuracy was described by a speaker from the Laboratory of Electricity and Magnetism, Chinese Institute of Metrology, Peking. The calibration errors at 1,000 c/s were stated to be a voltage ratio error of less than 3 × 10⁻⁹ and a phase angle error of less than 3×10^{-8} radian (referred to the voltage divider input signal). The calibration technique is based on the use of a reference voltage and is shown in principle in Fig. 3. The reference voltage is obtained from the secondary of a transformer whose primary is fed from the same a.c. source that energizes the inductive voltage divider. Thus any variations in the energizing source affect the divider voltages and the reference voltage equally, and this effect is cancelled out. Voltages from the various tappings on the divider are balanced against the reference voltage by a compensating circuit to give a null indication on the detector. This compensation is actually provided by a controllable proportion of the signal voltage from the energizing source, obtained through an auxiliary i.v.d. and a transformer. The high accuracy is the result of various precautions for maintaining constant the voltage ratio of the reference transformer. This transformer is constructed in two sections, is extensively screened to reduce magnetic leakage to a minimum, and, during calibration, the transformer screen is maintained at the same potential as the secondary winding. As a result of these measures the relative stability of the reference voltage is said to be better than 1 part in 10⁻⁹ per hour.

Magnetic-scale displacement measurement system, using a periodic remanence pattern recorded on a coated glass

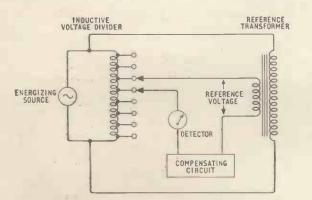


Fig. 3. Reference voltage method for calibrating an inductive voltage divider.

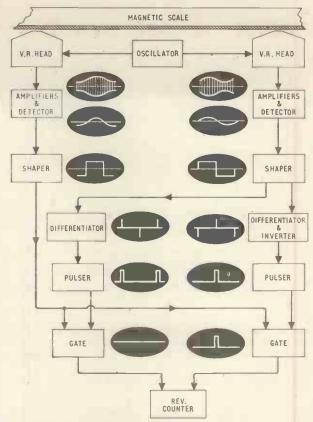


Fig. 4. Simplified schematic of scheme for displacement measurement using a magnetic scale.

rod as a scale, was the subject of a paper by M. Morimura (Japan). The periodic pattern is recorded by moving the 40-cm magnetically-coated square glass rod at a constant speed past a recording head to which an a.c. signal of constant frequency is applied. This scale is attached to the moving part of the machine in which displacement is to be measured, and a variable-reluctance (flux-sensitive) magnetic pick-up head is attached to the fixed part. At a given phase point in each cycle of the head signal a pulse is generated, and the total displacement of the scale relative to the head is measured by counting the number of pulses produced during movement.

The electronic system shown in Fig. 4 is for accommodating two directions of movement—pulses being added to a total count for one direction and subtracted from the count for the other direction. In the righthand channel pulses are emitted either when the head waveform is rising or when it is falling. The left-hand channel produces a signal which gates the pulses in such a way that one direction of motion results in pulses from one gate and movement in the other direction results in pulses from the other gate. These pulses are then counted in a reversible counter on the principle explained above. Actually the system uses two magnetic scales with their patterns displaced a quarter of a wavelength relative to each other. The purpose of this is to prevent erroneous counts and to provide interpolation to give higher resolution (four pulses now being emitted in a displacement equal to one wavelength). For this interpolation system a more complex logic arrangement than that shown is used, in which each signal channel

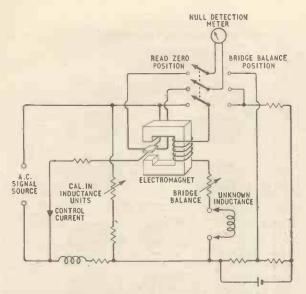


Fig. 5. Hall-effect inductance meter combined with resistance bridge.

controls a gate through which pulses produced by the other channel are transmitted. Measurement of displacement of up to 40-cm in units of 10μ (scale wavelength= 40μ m) has been achieved, and the accuracy of the unit of measurement has been estimated to be of the order of 0.1μ m.

Hall-effect inductance meter, using a Hall element to detect the phase difference between the element control current and the magnetic flux density of the applied field, was described by M. Nalecz, Z. Dunajski, W. Torbicz and H. Ziomecki of the Institute of Automatic Control, Polish Academy of Sciences, Warsaw. In Fig. 5 the energization voltage from the a.c. signal source (which can be 50 c/s mains) is applied across the Hall element, producing a control current in phase with it, and also across a reactive circuit, including the electromagnet and unknown inductance, in which there is a phase difference between the current and the energization voltage. The electromagnet applies a magnetic field to the Hall element which is placed in its air gap. When the unknown L is zero (short circuited terminals), by a suitable choice of circuit components the phase difference between the conrol current Ic and the magnetic flux density B is arranged to be 90°. When an inductance is connected to the terminals the phase shift will differ from 90° causing the Hall element to give a voltage, the d.c. component of which is

$V_H = \gamma I_c B \cos \phi$

where γ is the sensitivity of the Hall element and ϕ is the phase angle between B and I_c . Since the phase angle ϕ depends on the value of the unknown inductance and its associated resistance, the Hall element voltage is a function of the inductance and can be measured as such.

Actually, the arrangement in Fig. 5 provides for measurement of the inductor's resistance and for a null-balance measurement of inductance giving greater accuracy and independence of signal source variations. When the switch is thrown to the "bridge balance" position the inductor's resistance can be measured on the resulting d.c. Wheatstone bridge by adjustment of the calibrated "bridge balance" variable resistor. When

the switch is thrown to the "read zero" position, the left-hand variable resistor is adjusted until the null detection meter reader reads zero, and in this condition the unknown inductance and other component values are such that $\phi=90^\circ$. The authors show that the R of the left-hand variable resistor is a linear function of the measured inductance and so this variable control can be directly calibrated in inductance units.

Acknowledgements to the Chairman.—A well-known feature of life in China is that all achievements are attributed to the inspiration of Mao Tse-tung, particularly as received through his "Thoughts." At Warsaw it was interesting to see this influence in the Chinese contribution mentioned above, which began:—

"Under the leadership of the Chinese Communist Party and the brilliant illumination of Chairman Mao Tse-tung's thought, our national metrological enterprise, just like our other departments, has got a rapid development. Therefore, there is a higher demand in the measurement of a.c. voltage ratio. By promoting the revolutionary spirit of relying on ourselves and to work vigorously, we have carried out our scientific research with the dialectical materialistic point of view and methods explained in 'On Contradiction' and 'On Practice.' We have overcome a series of difficulties with the work-style of 'daring to think and daring to act.' Eventually a method of precise measurement of complex-voltage ratio of i.v.d. at -audio frequency has been developed within a short period."

and ended:-

"That the research can be accomplished within such a short period is the result of the concern of our Party and Government, and also of the constant studying and applying of Chairman Mao Tse-tung's works in a creative way by our comrades in class struggle and the struggle for production and scientific experiment."

Another Chinese paper from the same Institute, on a bridge for measuring the time constant of resistors, contained similar references to and quotations from Mao's philosophical writings.

BISTABLE RESISTORS

THE fact that vanadium oxide (VO₂) exhibits a large discontinuity in resistivity at a temperature of 68°C has been known for some time, but it is only recently that this effect has been utilised to form a bistable element—which may have application as a storage device. The discontinuity is closely associated with a phase transition which occurs at 68°C. Above this temperature VO₂ has a low "metallic" resistivity, while below it, the material is a semiconductor with a resistivity of the order of 10° times higher.

To form a bistable element a bias voltage is applied through a series resistor across a VO₂ crystal 100 μ m thick. If the energy dissipation below the transition temperature is less than that required to maintain the crystal at 68 °C and if the dissipation above the critical temperature is greater than this, then the device will show the bistable property. A positive pulse applied to the device (superimposed on the bias voltage) with sufficient duration to supply energy to raise the temperature above 68 °C (or, conversely, a negative pulse to allow temperature to fall below critical) will switch the element from one state to the other. Typical magnitudes of the quantities involved are: bias voltage 17 V, pulse height 16.5 V, duration 10^{-4} s, mean dissipation 150 mW, resistances of 1500 Ω and 100Ω for the two states, switching time 100μ s. (The switching time of such a device is limited, of course, by the rate of heat transfer.) This work was reported in *Philips Res. Reports*, 21, 5, p. 387.

WORLD OF AMATEUR RADIO

Growth of the Club Movement

GROWING interest in amateur radio is evident from the fact that during the past 12 months the number of radio clubs and societies affiliated to the R.S.G.B. has increased from 270 to 320—an all-time record. The largest sectional increase has been in the number of clubs and societies associated with seats of learning, which now total 55, compared with 42 a year earlier. Universities account for 25, colleges of further education for 11 and schools of all types for 19. Service establishments, headed by the Royal Air Force with clubs at 17 centres at home and abroad, provide another important section of interest, and more than 20 clubs are associated with commercial concerns of all kinds. Just how many individuals are members of the 320 clubs is not known, but if an average of 30 per club is accepted as reasonable the total is approaching 10,000.

British Success in VHF/UHF Contests

AGAINST strong competition from European contestants Jim Foster (G2JF), of Wye College, Kent, took first place in the 1966 I.A.R.U. Region I v.h.f./u.h.f. contest for fixed stations operating on 144 Mc/s, the results of which have just been announced by the organizing society, Reseau des Emetteurs Francais. Mr. Foster scored 50,116 points in a field of 375 competitors drawn from 19 countries, with Czechoslovakia, Germany (East and West combined) and Italy providing the highest number of entrants. Second place was taken by a Swedish station (SM7BZX) with 46,059 points, followed by the West German station DLØZW (44,360 points). British stations were also placed first in the contests for fixed stations operating on 1,296 Mc/s and for mobile or portable stations working on the same band, the winners being, respectively, W. R. Hawthorne (G3MCS), of Aylesbury, Bucks., and P. V. Dutfield (G3OBD/P), of Poole, Dorset.

The I.A.R.U. Region I v.h.f./u.h.f. contests take place annually in September and are organized on a rota basis by I.A.R.U. Region I member societies. This year's event, which took place on September 2nd/3rd, was organized by the Danish Amateur Radio Society.

Mr. Foster's success in the 1966 contest followed earlier successes in the 1962 and 1963 events. An idea of the intensity of his activities on 144 Mc/s can be judged from the fact that he has contacted more than 3,200 different stations in 24 European countries. Mr. Foster's station is located 600 ft above sea level, which means that it virtually overlooks the English Channel and has falling countryside in other directions—an ideal site for v.h.f. operation.

December R.A.E.—The winter Radio Amateurs' Examination, organized by the City and Guilds of London Institute, will be held on Tuesday, December 5th, at 18.30 at the College of Preceptors, Bloomsbury Way, London, W.C.1. Applications to sit the examination must reach the Radio Society of Great Britain, 28, Little Russell Street, London, W.C.1, not later than October 31st, accompanied by an entry fee of £2 5s in the case of non-members. The December examination is arranged primarily for the benefit of candidates who fail to pass the examination held during the previous May.

EXPO '67.—Among the thousands of exhibits at EXPO '67, the Canadian Centennial Exhibition in Montreal, is an amateur radio station VE2XPO. Situated on La Ronde, a small island in the centre of the Exhibition the station can be heard most days on 21.3 Mc/s between 14.00 and 15.00 G.M.T. and most evenings on 14.15 Mc/s at about 22.00.

National Field Day Winners.—One of the oldest established radio clubs in the British Isles—the Surrey Radio Contact Club centred on Croydon—was winner for the first time of the National Field Day Shield, most coveted of all the trophies available for competition in R.S.G.B. circles. There were 42 entries. With a score of 2,061 points it was closely followed by the South Birmingham Radio Society (2,032 points) and the Cannock Chase Amateur Radio Society (2,029 points). In the single station section, with 74 entries, Norfolk Amateur Radio Club led the field with a score of 1,208 followed by the Great Yarmouth & District Group (1,023) and Basildon & District Amateur Radio Society (997). National Field Day first took place in 1933 and, except for the war years, has been an annual event since. It is estimated that at least 2,000 people play some part in every N.F.D. This year's event was held on June 3rd/4th.

Beacon News.—Reports on beacon transmitters now operating from Gibraltar and St. Helena will be appreciated by the Scientific Studies Committee of the R.S.G.B., c/o 28 Little Russell Street, London, W.C.1. The Gibraltar station (ZB2VHF) recently provided 64 contacts in two days with 49 different stations in 14 countries on 4 metres with D. Carden (G3RIK) of Rochdale, Lancs., claiming the honour of the first UK-ZB2 contact followed two minutes later by C. Miles (G3TOT), of Knebworth, Herts. The St. Helena station (ZD7WR) is operating in the 2-metre band for the purpose of investigating trans-equatorial scatter on paths to Gibraltar and the United Kingdom, and in view of recent long distance results on this band there seems to be a reasonable chance of contacts being established with stations in the British Isles

Britain's Lady Radio Amateurs.—Three of Britain's lady radio amateurs have qualified for the exclusive DX-YL Certificate awarded to licensed lady operators who have made contact with 25 or more other YL operators in distant countries. Introduced nine years ago by the Young Ladies' Relay League, the first certificate went to Molly Henderson, ZEIJE, of Salisbury, Rhodesia. Since then 30 of the 8,000 ladies throughout the world that hold a licence, have qualified for the certificate. The United Kingdom holders, all of whom have been licensed for more than 30 years, are Nell Corry (G2YL), of Tadworth, Surrey, Barbara Dunn (G6YL), of Darleston, Cumberland, and Constance Hall (G8LY), of Lee-on-Solent, Hampshire. Although the number of lady operators continues to grow each year the 50 mark has yet to be reached in the United Kingdom.

Amateur Radio on the "Hope."—The hospital ship Hope, which is at present in Cartagena, Colombia, as part of the "People to People" programme, will be stationed there until the end of the year when she returns to the United States for refitting prior to leaving for Ceylon for her next mission of mercy. This is the sixth year the ship has carried its programme of teaching service to areas of the world requiring her help. Amateur radio, according to Dr. Harold Morgan, KØTP writing in QST, is usually the only means of maintaining contact between those on board the ship and their relations at home. Telephone contacts are expensive and not too dependable from many parts of the world visited by the ship. Crew pay is low and the medical staff (doctors and dentists) donate their services. Mr. Don MacLean, VE3BFA, of Sudbury, Ontario, Canada, is the full-time operator of the amateur radio station on board the ship which is currently operating under the call sign HK1AFG. The station equipment was donated and is maintained by Hallicrafters and a three-element beam is mounted on the starboard mast. Dr. Morgan recently spent two months on board the Hope as a radiologist during which time he frequently operated the amateur radio station.

JOHN CLARRICOATS, G6CL

Circuit Round-Up

A look at colour television receiver sections which in the main use techniques common to colour and black-and-white practice

By T. D. TOWERS, * M.B.E.

N articles in this series so far, we have concentrated on the sections of the colour television receiver with features special to colour practice. To complete the picture to some extent, this article surveys most of the remaining sections, including the vision i.f. amplifier, the sound i.f. amplifier, the luminance amplifier, the a.g.c. control section, and the timebases. In addition, we take a brief look at the technique of automatic "degaussing," as colour receiver designs now often include this.

At present colour receivers in this country are dualstandard, but, since colour is on 625 lines only, the circuits used here have been simplified to show only the 625-line portions of them, eliminating the separately switched 405-line portions. Illustrations are from a modern colour receiver design by Mullard Ltd.

VISION I.F. AMPLIFIER STRIP

Fig. 1 shows the circuit of a three-stage vision i.f. amplifier and detector for a 625-line colour television receiver, with a 5 Mc/s 6 dB-bandwidth centred on a 37 Mc/s midband frequency. Bandpass coupling is used on the input from the tuner, but interstage and detector

couplings are by single-tuned circuits, stagger tuned. Higher gain could have been achieved by bandpass interstage coupling. However, the extra gain was not necessary in the design and the use of single-tuned circuits led to better production reproducibility.

The i.f. amplifier uses BF167 and BF173 n-p-n silicon v.h.f. transistors which have exceptionally low collectorbase feedback capacitance (of the order of a few tenths of a picofarad) making it possible to use them unneutralised, as here.

Some designs use separate detectors for luminancechrominance and inter-carrier f.m. to reduce intermodulation beat between the chrominance and sound signals. The design of Fig. 1, however, uses a single detector, and avoids beats by attenuating the sound carrier about 36 dB down on the chrominance carrier in a trap circuit in the front end of the i.f. amplifier.

The amplifier has a total voltage gain of some 70 dB. A 37 Mc/s mid-band signal of about 150 µV at the base of the first transistor produces 1 mV at the base of the second and about 20 mV at the base of the third to give finally 2 V d.c. from the detector (corresponding to 1 V d.c. at the 39.5 Mc/s vision i.f. frequency). These figures imply stage gains of 14 dB, 26 dB and 30 dB approximately.

*Newmarket Transistors Ltd.

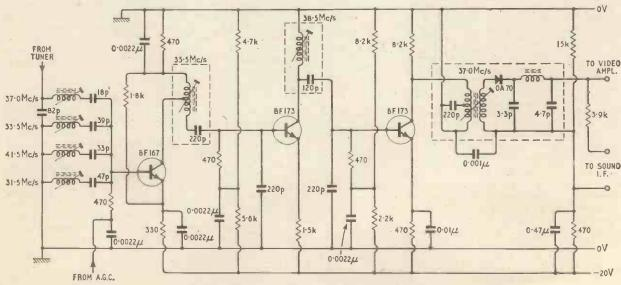


Fig. 1. Vision i.f. strip up to video detector stage.

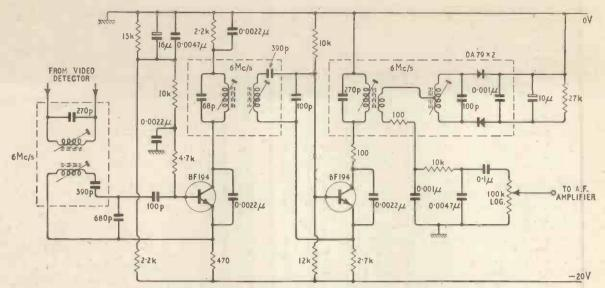


Fig. 2. 6Mc/s intercarrier sound i.f. strip.

A broadband, bottom-capacitance-coupled transformer feeds the tuner output to the input of the if. amplifier, the transformer primary being in the tuner itself (not shown). The secondary appears in Fig. 1, with capacitance-tapping into the base of the first-stage transistor to reduce the effects of the variation in the input impedance of the first transistor as its bias conditions are varied by the a.g.c. control voltage. The input stage is shunted by three separate acceptor traps: 33.5 Mc/s sound-carrier attenuation, 31.5 Mc/s adjacent-channel vision, and 41.5 Mc/s adjacent-channel sound.

The first-stage BF167 is a special transistor with a forward-gain-control characteristic. Its gain is maximum at about 4 mA collector current, and reduces by 40 dB at 13 mA. The a.g.c. control signal is derived from a separate section, to be described below, and is applied to the base of the first transistor through a 470-ohm isolating resistor decoupled by a 0.0022 \(mu\)F capacitor. The collector of the transistor is tapped down into the tuned load circuit, so that changes in its output impedance with varying a.g.c. affect the tuned circuit to a minor extent only. The collector circuit is tuned 1.5 Mc/s off the 37 Mc/s midband frequency to 35.5 Mc/s, and has a working Q of about 20. Capacitive-tapping is used here, too, for coupling into the input of the second stage.

The second stage (not a.g.c. controlled) has its collector tuned circuit stagger-tuned 1.5 Mc/s on the other side of 37 Mc/s mid-band to -38.5 Mc/s. It also has an operating Q of about 20 and is capacitive-tapped into the third stage.

In the third stage, the coupling between the transistor and the diode detector is a low-Q, broadband, single-tuned circuit, in which the inductance is tuned by the transistor output capacitance to a midband frequency of approximately 37 Mc/s. The tuned circuit is coupled to the diode detector by a secondary overwind, bifilar wound with the primary. This provides d.c. isolation for the diode and its loads. A pi-type h.f. filter is used after the detector to allow a relatively small filter input capacitance to be used so that changes in reflected tuning capacitance are kept low and phase modulation reduced.

From the detector stage, two outputs are taken off; one carrying luminance, chrominance, and sync to the luminance amplifier, and the other 6 Mc/s inter-carrier sound to the sound i.f. amplifier. You will be able to follow these into the circuit diagrams of the relative sections below.

SOUND I.F. AMPLIFIER

Fig. 2 shows a transistorised 6 Mc/s two-stage sound f.m. i.f. amplifier. It has the input from the video detector fed in through a 6 Mc/s bandpass circuit, capacitive-tapped into the base of the first transistor. A 6 Mc/s bandpass coupling is used also between the first and second stages. In the collector circuit of the second transistor, the 6 Mc/s tuned output circuit is transformer-coupled to a conventional f.m. ratio detector. The detector output is fed into the top end of a 100 kl logarithmic volume control, from which the audio signal is led off to a conventional audio amplifier (not shown) employing a PCL86 triode-pentode valve.

It will be noted that no a.g.c. is applied to the intercarrier sound i.f. strip. The amplifier operates at maximum gain, and has a limiting action on the 6 Mc/s sound signals.

LUMINANCE AMPLIFIER

Fig. 3 gives the circuit of a luminance amplifier design for colour television. The basic function of the amplifier is to amplify the video signal from the detector sufficiently to drive the red, green and blue cathodes of the picture tube. The voltage gain of the amplifier overall is approximately 35 times to allow the full tube cathode drive of 100 V black-white with a 3dB bandwidth of about 5 Mc/s to be obtained from a 3 V black-white detector output.

Besides amplifying this luminance signal, the amplifier also provides drives from separate take-off points to the chrominance amplifier, the a.g.c. control, the sync separator circuit and the saturation preset circuit in the chrominance amplifier.

The BF194 first stage transistor in Fig. 3 acts as a phase splitter. The luminance signals are derived from its collector and the chrominance and a.g.c. drives from its

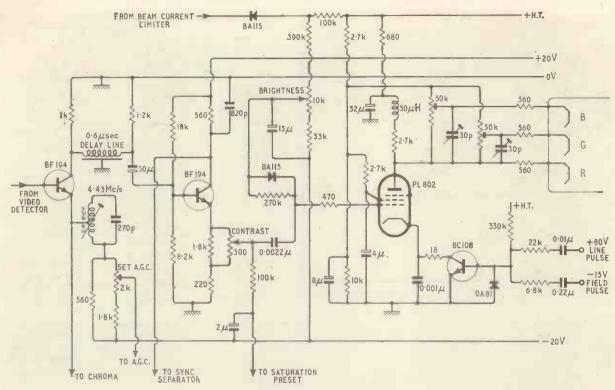


Fig. 3. Luminance (video) amplifier.

emitter. The resistances in the emitter circuit give the stage a high input impedance, designed to provide a light loading on the detector circuit. The emitter circuit includes a rejector trap tuned to the 4.43 Mc/s colour subcarrier frequency. The negative feedback caused by this emitter trap reduces the amplitude of the luminance signal output at the collector by about 3-4dB at the subcarrier frequency. This reduction of the luminance amplifier response at 4.43 Mc/s reduces the radiation of subcarrier from the amplifier and the visibility of the subcarrier pattern on the picture.

Subcarrier pattern on the picture.

Drive from the first to second stages of the luminance amplifier is via a $0.6\,\mu s$ delay line, for delay equalization of the picture tube drive signals. It will no doubt be remembered that the signals through the luminance amplifier have to be delayed with reference to the signals through the chrominance amplifier because of the narrower bandwidth of the latter. This ensures that the chrominance and luminance signals arrive together at the picture tube. Various forms of delay lines can be used but this design uses an air-cored, distributed-element unit, which is now being commonly adopted because it is cheap and gives a good performance over the required video bandwidth. Such a delay line has an average insertion loss of only about 1.5dB.

The second BF194 transistor in Fig. 3 also operates as a phase splitter, with the luminance signal taken from its emitter and the sync separator pulse drive from its collector. The 500-ohm potentiometer in the emitter circuit provides manual control of the overall gain of the ampli-

fier and thus control of contrast.

From the slider of this potentiometer a signal proportional to the contrast level is taken off by a smoothing, $100k\Omega$ - 2μ F, filter network as a d.c. saturation tracking control voltage for the chrominance amplifier. This con-

trol voltage is applied to the junction of the two current-biased diodes used in the manual gain ("saturation") control of the chrominance amplifier. (This was shown in detail in Fig. 8 of the article in this series in the July, 1967, Wireless World.) This arrangement of coupling the luminance contrast control electrically with the chrominance saturation control ensures that the colour saturation tracks automatically with variations in contrast. This means that, once the saturation level has been manually set in the chrominance amplifier, you can operate the manual contrast control on its own without having to constantly adjust the saturation control in step with it.

The luminance output from the contrast control is capacitance-coupled to the grid of the PL802 luminance output pentode valve, via a 470-ohm grid-stopper resistor. The d.c. bias on the grid of the PL802 is varied by a manual $10\,\mathrm{k}\Omega$ potentiometer "brightness" control across the h.t. rail. The BA115 diode between the control slider and the valve grid acts as a d.c. restoration diode operat-

ing on sync pulse tips.

In the cathode circuit of the PL802, in Fig. 3, you will note a BC108 transistor used for blanking insertion. This transistor is normally bottomed by the current through the 330 k() resistor from +h.t. into its base. In the bottomed condition, its collector-emitter provides an effectual short circuit, and the PL802 cathode sees only the 18-ohm cathode resistor with a $0.001\mu F$ capacitor shunting it for h.f. compensation. On line and field flyback, negative pulses are fed in to the BC108 base to cut off the transistor, and thus provide line and field blanking by inserting an effective high resistance in the PL802 cathode circuit. The OA81 diode is included to protect the emitter junction of the BC108 from high voltage reverse spikes which might lead to its breakdown.

In the anode circuit of the PL802, a 2.7 k() load resistor

with an associated 50 μ H peaking coil provides direct drive via a 560-ohm stopper resistor to the red cathode of the picture tube. Appropriately scaled down drives are provided to the green and blue cathodes by $50 \, \mathrm{k}\Omega$ preset potentiometers with smaller trimmer capacitors connected across them to compensate for the loss of drive

at the higher luminance frequencies.

The BA115 diode at the top of Fig. 3 is connected to the control grid circuit of the e.h.t. shunt stabiliser triode valve. (Shunt stabilised e.h.t. circuits were discussed in the July, 1967, article in this series.) If the picture tube beam current increases excessively, as for example by someone turning up the brightness unduly, the shunt stabiliser cuts off and its control goes negative, causing the BA115 diode to conduct. This causes the d.c. voltage at the top of the brightness control $10 \, \mathrm{k}\Omega$ potentiometer to fall. This in turn reduces the picture tube brightness and the arrangement thus limits the mean current of the picture tube to a safe value.

A.G.C. CONTROL CIRCUITS

In colour television receivers, a.g.c. is conventionally applied both to the tuner and to the first vision i.f. transistor. The a.g.c. control voltages are produced in some circuit such as Fig. 4. The input to this circuit is derived from the emitter circuit of the first luminance stage, as shown in Fig. 3 above. The input level is set by a preset potentiometer take-off in the luminance amplifier. a preset-adjustable proportion of the video signal is fed into the base of the first transistor in Fig. 4. The 5.6 k Ω , $1 k\Omega$ potentiometer network across the supply applies a reference bias voltage to the emitter of the first transistor. When the input from luminance amplifier exceeds this bias by the 0.6 V base-emitter threshhold, control begins and the transistor draws pulses of current proportional to the height of the sync, pulse peaks above the threshhold voltage. These current pulses are smoothed and fed to the second BC108 transistor via a voltage-dependent-resistor.

When the signal level is low, the first BC108 transistor is cut off and the second one bottomed, so that the junction of the 910- Ω and 180- Ω resistors in its collector circuit is at a substantial negative voltage. As signals increase and the a.g.c. comes into operation, the current

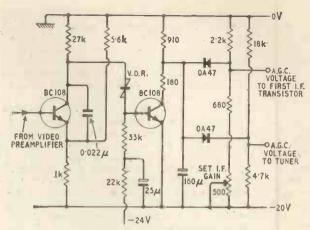


Fig. 4. A.g.c. control circuit.

in the second BC108 begins to fall and the voltage in the collector circuit rises towards zero volts. This voltage is connected as a control to the bias circuits of the first vision i.f. transistor and the tuner r.f. transistor through the OA47 "delay" diodes. As the voltage on the left of the diode rises towards zero with increasing signals, first of all the top diode conducts and forward biases the first i.f. transistor to reduce its gain as explained earlier. When the i.f. gain has been reduced as far as possible, the lower diode comes into operation and applies progressive gain reduction to the tuner transistor.

As the a.g.c. action is controlled by the sync. pulse peaks, it is independent of the vision modulation on the

received signal.

SYNC PULSE SEPARATION

In a colour receiver, the sync pulse separator circuits are very similar to those of a black-and-white one. Fig. 5 shows a typical circuit using a single-transistor pulse separator controlling a line timebase oscillator via a double-diode phase detector and providing a separate field sync pulse drive to the field timebase.

Sync pulse signals (derived from the collector circuit of the second stage of the luminance amplifier in Fig. 3.)

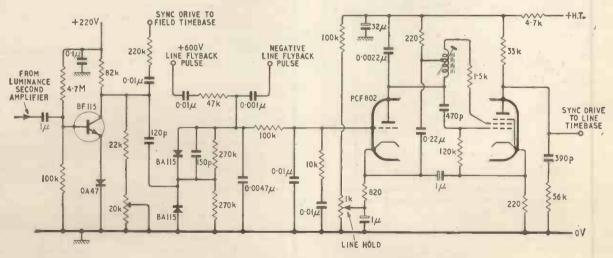


Fig. 5. Sync pulse separator (and line timebase oscillator) circuit.

are fed via a long time-constant $1 \,\mu\text{F}-100\,\text{k}\Omega$ to the base of the sync pulse separator transistor BF115 in Fig. 5. The 4-7-megohm resistor associated with this network ensures that the sync separator transistor bottoms satisfactorily during sync pulse tips, even with low-average video signals. The OA47 diode in the emitter circuit is a protection against the breakdown of the emitter junction of the BF115.

The collector output of the BF115 is fed via a 120-pF capacitor to the double-diode phase detector using a pair of B115 diodes. The sawtooth phase-reference waveform for the detector is derived from a positive, 600 V, line-flyback pulse, integrated by a $0.01~\mu\text{F}$ -47 k Ω network. A correcting, negative, line flyback pulse is also applied through a $0.001~\mu\text{F}$ capacitor to enable the phase detector to operate with an output potential of nominal zero volts at phase centre. A small 150 pF capacitor across the upper diode is included to keep the "pull-in" symmetrical about the centre frequency.

The PCF802 triode-pentode valve serves two purposes. Its pentode section operates as a screen-coupled Hartley oscillator with the line drive developed at its anode. Its triode section functions as a variable reactance valve controlling the frequency of the pentode output oscillator by means of the d.c. output from the phase detector circuit. Manual line hold control is effected by varying

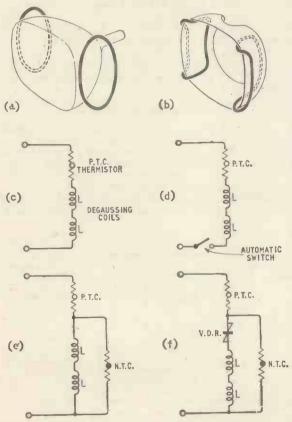


Fig. 6. Automatic degaussing arrangements: (a) location of degaussing coils relative to picture tube; (b) practical dressing of coils inside tube shield; (b) use of p.t.c. thermistor to reduce coil current to negligible proportions after initial high current surge; (d) automatic switch-off after initial degaussing; (e) shunt n.t.c. thermistor used with series p.t.c. one to reduce residual current in coil; (f) voltage-dependent-resistor in series with coil to further reduce residual current of (e).

the cathode voltage of the triode by a $1\,k\Omega$ potentiometer fed through $100\,k\Omega$ from the h.t. rail.

The output from the pentode line drive valve is fed off to the grid of the line output valve, the circuitry of which will be found displayed in Fig. 3(b) of the April, 1967, article in this series. The field sync output from the collector of the BF115 in Fig. 5 is taken off to control the field timebase, whose circuit was given in Fig. 4 of the same article.

Typical performance figures for the 15,625 c/s line timebase oscillator, controlled by the sync separator as in Fig. 5, are: oscillator control sensitivity 400 c/s per V, pull-in range 800 c/s and mains stability ±5 c/s for

±10% mains voltage variation.

AUTOMATIC DEGAUSSING ARRANGEMENTS

Automatic "degaussing" is becoming standard in colour television receivers. In this arrangement, the colour tube and related magnetic components are demagnetized automatically each time the receiver is switched on. This ensures consistent colour purity, and eliminates the problems of picture tube beam misregistration that may be caused by changes in the position of the receiver or by accidental magnetization.

A number of methods have been used from time to time for automatic demagnetization. The present trend appears to be to use two coils sited symmetrically around the picture tube and, by means of control circuits, to feed these from 50 c/s mains in such a way that on receiver switch-on a very high a.c. current is passed through the coils initially. The control circuit then reduces the coil current steadily to negligible proportions.

The ferrous components which require demagnetizing are mainly the tube shadow mask, the "trim" band round the screen and the magnetic shield round the cone. For effective degaussing, the magnetic field applied by the coils must initially be large enough to produce saturation of the ferrous material. A field of the order of 500 At is normally sufficient.

Fig. 6 (a) shows diagrammatically a pair of degaussing coils located on either side of the picture tube. In practice these are shaped to fit partly inside and partly outside the magnetic screening shield round the cone as shown in Fig. 6 (b). Because they are in contact with the shield, the coils are insulated sufficiently for operation from the mains with the shield earthed.

The coil specifications depend a great deal on the control circuit used to feed them with gradually reducing current from the 50 c/s mains. Apart from the initial 500 At field required to saturate the ferrous components, it has been established that the residual field should not exceed about 0.3 At, if no measurable effects on beam registration are to be observed.

As to the control circuit for the degaussing coils, British practice seems to be tending towards the use of a p.t.c. (positive-temperature coefficient) thermistor in series with the coils across the mains, the coils being connected series-aiding to produce the required magnetic field around the tube and ferrous components. This is shown in basic form in Fig. 6 (c). The p.t.c. thermistor starts with a very low resistance, so that the current through the coil is high on switch-on. As the thermistor heats up with the current passing through it, its resistance rises rapidly and in a very short time the total current through the thermistor and the degaussing coils reduces to a low value.

In this simple form the residual coil current (and thus magnetic field) may be unacceptably high. One way of

eliminating this is to include an automatic switch as in Fig. 6 (d). This switch closes when the receiver is switched on and automatically opens itself after a short period. It may be either a special arrangement on the mains on/off switch or it may be controlled by a bi-metal

strip.

An alternative arrangement to minimize the residual current through the degaussing coils is shown in Fig. 6 (e) which uses an additional n.t.c. (negative-temperature-coefficient) thermistor shunting the degaussing coils. The p.t.c. thermistor operates as before. The added n.t.c. thermistor, with an originally high resistance, bleeds off only a small portion of the initial high surge current through the coils, but, as it heats up, its resistance falls and progressively shunts the coils. This finally reduces the residual current in them to an acceptably low level.

A refinement of the combination of p.t.c. and n.t.c. thermistors that has been tried is shown in Fig. 6 (f) where a voltage dependent resistor, v.d.r., is placed in series with the degaussing coils. Initially, when the p.t.c. thermistor has a low resistance, and the n.t.c. a high resistance, the voltage drop across the v.d.r. is low.

As the voltage across the coils falls with the rise in resistance of the p.t.c. and the fall in resistance of the n.t.c. thermistors, the resistance of the v.d.r. rises sharply and reduces to a very low level the residual current in the degaussing coils.

The use of a voltage dependent resistor can introduce harmonics of the 50 c/s mains frequency, and, in more refined versions of the automatic degaussing circuit, you may find various arrangements to cancel excessive residual current in the coils by means of anti-phase 50 c/s transformer-driven circuits.

CONCLUSION

In this article we have covered all the sections of the colour television receiver not dealt with in previous articles, except for the tuner, which is a highly specialized part of the receiver. At present only dual-standard 625/405 line u.h.f./v.h.f. tuners are fitted to British colour receivers. The circuit complexity of such dual-standard tuners rules out their discussion in an article of this length.

COMPONENT SPECIFICATIONS

Prague Meeting of the International Electrotechnical Commission

MORE than a thousand delegates from 31 countries were present at the 32nd general meeting of the International Electrotechnical Commission recently held in Prague.

The technical committee (TC 40) concerned with capacitors and resistors continued its trend in reshaping the basic specifications. It is hoped that by the next meeting, probably in 1968, the test and terminology documents for fixed capacitors, potentiometers and fixed resistors will have successfully completed their voting stages and may even be ready for publication. The way is now clear for the preparation of detail specifications and it was agreed that proposals should be examined by the national committees prior to the next meeting. The specification structure proposed is:—

- (a) Test and terminology
- (b) Standard values and procedures
- (c) Detail specifications.

Another step forward by TC40 was the decision to circulate the proposals of its working group on acceptance and assurance testing. Acceptance testing, being carried out on a lot-by-lot basis, would be divided into two groups. Group A includes those tests after which the specimens may be returned to bulk supply, e.g., visual examination and measurement of primary characteristics. Group B includes those tests after which the specimens must be discarded, e.g., solderability, robustness of terminations, and short-term humidity tests.

Assurance testing will be carried out at less frequent intervals and TC40 have suggested three months and one year as being appropriate intervals. The tests to be performed at three-monthly intervals are: long-term damp heat, electrical endurance at rating conditions, and reliability assessment. Annual tests are of a design proving nature, e.g., resistance to mould growth, flammability, and electrical endurance at extreme ambient conditions.

The committee also continued its efforts to rationalize the sizes of capacitors and resistors. The first steps were taken some time ago to produce overall sizes acceptable to the majority of countries and attempts are now being made to produce more practical sizes so that for example, the long thin resistor can be identified separately from a short fat

one having the same rated dissipation. Agreement was also reached that the draft giving definitions, test methods and requirements for thermistors with negative temperature coefficients should be circulated for approval by individual countries. The draft covers thermistors having power ratings from 50 microwatts to 2.5 watts and capable of use in a wide range of applications such as medical electronics television receivers and industrial process control equipment.

The sub-communitee (SC 40A) concerned with variable

The sub-commutatee (SC 40A) concerned with variable capacitors is circulating for approval documents on air dielectric rotary variable capacitors and a guide on the use and testing of variable capacitors. It is also preparing a general document on terms and methods of test for variable

capacitors.

The intention of the United Kingdom to "go metric" was apparent during a discussion on the dimensions of spindles and bushes by members of sub-committee SC 48C (switches) when the delegation stated that they would no longer be putting forward proposals for inch sizes. The discussion revealed that there was little disagreement on basic dimensions (eg., 4, 6 and 10mm diameter spindles) and a Working Group has been set up to make proposals for the shapes of spindle ends with their dimensions and associated tolerances. The sub-committee also agreed that in future its specifications should cover three applications, special purpose, general and commercial, in a manner similar to that used in the United Kingdom Common Standards.

Technical committee 56 (reliability) made some progress in extending the lists of terms and definitions, presentation of reliability data and collection of data from the field. However, an impasse was reached on the inclusion of reliability requirements into specifications. Agreement could not be obtained on the alternative U.K. and U.S.A. approaches. It was therefore agreed that a working group be set up to examine the differing views and to try and reach a solution acceptable to the committee. A report was received from the working group which had been studying acceptance and assurance testing. The report is being circulated to National Committees and it will be noted that the principles evolved by the U.K. Committee of Common Standards for Electronic Parts would need little modification to fit the proposals being put forward.

LETTERS TO THE EDITOR

The Editor does not necessarily endorse the opinions expressed by his correspondents

Electronics and Vehicle Automatic Control

MAY I congratulate "Vector" on his "Thoughts from a Lay-by" in your September issue, in which he pointed out the deficiencies of the human being as a vehicle control system and suggested that electronics should be used instead.

Considerable work has, in fact, been done on automatic cars both in this country and abroad, e.g., America and Japan. As "Vector" said, the feasibility of using buried cable for vehicle guidance was demonstrated several years ago, for instance during the Road Research Laboratory's Open Days in 1961. However, as far as we know accurate high-speed vehicle guidance has only been achieved using cars fitted with very expensive electro-hydraulic steering systems. It is now necessary to develop a steering actuator which can be mass produced cheaply enough for public acceptance.

Cost is also the chief problem with anti-collision systems. Various technically feasible proposals have been made, such as use of inductive loop vehicle detectors buried every few feet along the road, or fitting all vehicles with radar sets and perhaps transponders. However, consideration of present car insurance premiums suggests

that the maximum price worth paying for an anti-collision system is about £10 per year per vehicle, and it has not yet been possible to make an effective system as cheaply as this. We hope that advances in solid-state microwave sources and microcircuits will overcome this problem in a few years time, but until then vehicle anti-collision systems seem likely to be restricted to applications where higher costs are acceptable, for example buses using reserved tracks.

The choice of a country's automated road transport system will be as important and as difficult as selecting its railway gauge or television standard, since it will be extremely expensive to change to a different system later. Thus it is essential for all possible systems to be considered and thoroughly assessed before a choice is made. We therefore welcome discussion of the subject and look with interest at new ideas.

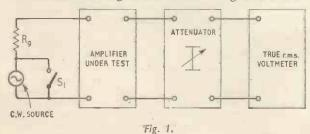
S. PENOYRE

Road User Section, Road Research Laboratory, Crowthorne, Berks.

Noise Figure Measurement

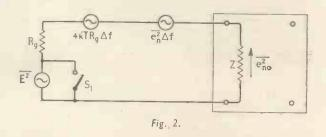
A SIMPLE method of measuring noise figure using a c.w. source was outlined by Mr. C. N. G. Matthews in the August issue. The writers wonder whether the claim that the inaccuracies are not glaring is not justified by the results he quotes. He does not mention that the noise figure is dependent upon source impedance and his method implies using an attenuator whose characteristic resistance equals the required source impedance. An accurate measurement of noise figure using a c.w. method can be made but requires a knowledge of the integrated bandwidth of the measuring system (not just the 3 dB bandwidth). This may be obtained by direct measurement or by measuring the frequency response and integrating graphically.

The noise level with S1 closed (Fig. 1) is noted, the attenuator is then set to 3 dB, S1 opened, the c.w. source increased to give the same reading on the volt-



meter and the r.m.s. source voltage is noted. The attenuator is then set to 4.8 dB and the c.w. source voltage further increased to give the original reading once more. This process may be repeated for attenuator settings of 6, 7, 7.8, 8.5 dB, etc., corresponding to an output power multiplication of two, three, four, five, six and seven times the original output noise power.

All measurements may be referred to the amplifier



input terminals merely by dividing by the system power gain. This has been done in Fig. 2.

- $\triangle f$ is the system integrated bandwidth in hertz. k is Boltzmann's constant = 1.38×10^{-23} joule/°K.
 - T is the temperature $^{\circ}$ K.
 - Z is the amplifier input impedance.
- e^2 _n is the mean-square noise voltage per unit

bandwidth, produced within the amplifier and referred to its input.

$$\overline{e^2}_{no} = (4kTR_g \triangle f + \overline{e^2}_n \triangle f) \frac{Z^2}{(R_g + Z)^2}$$
 (1)

With S1 open, let E^2 be the mean-square c.w. voltage to increase the amplifier input power n times

$$ne^{2}_{no} = (4kTR_{q}\Delta f + \overline{e^{2}}_{n}\Delta f + \overline{E^{2}}) \frac{Z^{2}}{(R_{g} + Z)^{2}}$$

Subtract (1) from (2)

 $(n-1)e^{2}_{no} = \frac{Z^{2}}{(R_{g}+Z)^{2}}$ Noise Factor $= \frac{\text{Total noise at the output}}{\text{Noise at output due to } R_{g}}$ alone (3)

(which amounts to the same as Mr. Matthews' definition)

$$F = \frac{\overline{e^2}_{no} \cdot (Z + R_g)^2}{4kTR_g \triangle f \cdot Z^2}$$

$$= \frac{\overline{E^2}}{(n-1) \ 4kTR_g \triangle f} \text{ subst. for } \overline{e^2}_{no} \text{ from (3)}$$

 $\therefore \widetilde{E^2} = (n.4kTR_g \triangle f.F) - (4kTR_g \triangle f.F)$

Hence a plot of E^2 versus n yields a straight line of slope $4kTR_g\triangle f.F.$ At room temperature 17°C, $4kT=1.61\times 10^{-19}$ joule. $4kTR_a \triangle f.F$ and an intercept on the negative \overline{E}^2 axis of

Noise figure is $10 \log_{10} F$.

The measurement of noise factor is much simplified if a simple diode noise generator is constructed using a diode such as the G.E.C. A2087. This eliminates the necessity of knowing the system bandwidth and the requirement for a true r.m.s. meter.

R. M. ALLEN & J. MAVOR

Woolwich Polytechnic, London, S.E.18.

WE would like to take up Mr. Matthews on his reply in the September issue (p. 451) to our criticisms of his original article ("Noise Figure Measurement," August). We assert that the method is fallacious, and to support this contention we present two out of several possible argu-

(1) It is true that the noise figure can be defined as the ratio of input to output signal-to-noise ratios, and Mr. Matthews' proposed technique seems to be an attempt to measure this quantity as the difference between two attentuator settings. He presents an argument to justify his conclusion that the difference in attentuator settings (in dB) is

equal, or approximately equal, to the noise figure. For reasons which we explained in detail in our earlier letter we think that this argument contains an important oversight, which nullifies the conclusion. Mr. Matthews has so far not answered these detailed criticisms.

(2) As a matter of principle, all methods of noise figure measurement require a noise (or signal) source of calibrated strength. The source is used to add noise (or signal) power to the device until the output meter indication (which initially registers the noise power generated by the device alone) is exactly doubled. The added noise is then equated with the internally generated noise. This technique, with variations, is the basis of all accepted methods. It is not true, as Mr. Matthews asserts, that "all we need is the dB change in noise input to the device under test." What we need is the value of the actual noise power added by the source. Mr. Matthews' attempt to avoid the need for a calibrated source is attractive, but cannot work in principle.

F. V. Bale & M. J. S. Quigley

Radio & Space Research Station, Slough, Bucks.

The author replies:-

I of course agree with Messrs. Allen and Mayor that a signal generator and attenuator will not give a precision noise figure measurement. It is not intended to. It does however give a reasonable indication. Its usefulness is

that it requires no specialized equipment.

Without quarrelling with either of the other suggestions I should perhaps mention that for practical purposes we define noise figure as the deterioration in signal-to-noise figure from input to output, normally making the measurement as I described it but using a gas tube or temperature limited diode noise source. Bandwidth does not come into the calculation because we are not concerned with noise in microvolts per root cycle as we would be with, say transistor noise figure measurement. A true r.m.s. meter or a square law detector is as necessary with a noise source as it is with a signal generator.

Turning now to Messrs. Bale & Quigley I would very much like to know who supplies a noise source of "calibrated strength." The gas tube and the temperature limited diode do not provide noise of known absolute value, but the excess of "hot" over "cold" noise is accurately known when the source is used under controlled conditions. The value of the noise power added, expressed in dB over cold noise, is the dB change in noise input to the device under test. Are we really at odds? C. N. G. MATTHEWS

Feltham, Middx.

Using Integrated Circuits—Cost and Performance

THE cost of a piece of equipment may be a minor point to Mr. McEvoy ("Letters," September, p. 453), but I doubt whether most readers will see it that way. Since making my original cost comparison I find that the retail price of good silicon a.f. transistors ($h_{fe}=250$, N.F.=2 dB) has fallen to 2s 6d, and that good resistors can be had for 3d each. This brings the price of my suggested circuit down to 21s 6d, which is less than half the price of the integrated circuit. Adding half a dozen emitter resistors to increase the input impedance if required does not radically change the picture.

It was not my original intention, in making a comparison between the discrete-component and integratedcircuit versions of the stereo mixer unit, to go into the finer points of circuitry. However, since sweeping claims have been made for the i.c. version it is now perhaps in order to look more closely at its circuitry and likely performance. This cannot be done quantitatively from the information in the article, since, apart from figures for gain and bandwidth, no performance data are given, nor are the parameters of the transistors in the i.c., or even the resistance values. Nevertheless, consideration of the circuitry reveals one feature which is likely to produce a poor performance, and perhaps render the circuit unsuitable for use as a stereo mixer. This is the use of a common load resistance for all the emitters of the input transistors. The results of this arrangement are:—

- 1, reduction of input impedance;
- 2, deterioration of signal-to-noise ratio;
- 3, increased distortion; and
- 4, interaction between volume controls.

The mechanism which produces these defects is quite simple. Consider one of the three emitter-followers at the input as the active input transistor and the other two as passive. The 'gain' of the active emitter-follower can be anything between 0 and 1, depending on its load. In the present case the load is not just the physical load resistance but this resistance shunted by the output impedances of the two passive emitter followers. This is what causes the trouble. If all three transistors are identical, and the bases of the passive transistors are earthed to a.c., then the gain of the active transistor, cannot exceed 0.33. This is because the active transistor, in looking into the outputs of the two passive ones, sees a load equal to half its own output impedance.

The immediate result of this low gain is that the input impedance of the active transistor is much lower than might be expected. Again assuming identical transistors, it is only 1.5 times the input impedance of the same transistor in the common-emitter connection.

An indirect effect of the low gain of the input stages is a deterioration of the overall signal-to-noise ratio. The input signal suffers an attenuation of 9.5 dB before it is applied to the gain-producing part of the amplifier. Thus the S/N ratio at the input to the gain-producing part is degraded. The "heavy negative feedback" referred to in Mr. McEvoy's letter does nothing to alter this, since it reduces signal and noise equally.

Another indirect effect is increased distortion. Under the conditions described above, the load of the active emitter-follower is, as we have seen, the impedance looking into the emitters of the other two input transistors. This load is non-linear, and the non-linearity is in the direction which produces distortion. The half-cycle of input signal which makes the active transistor take more current makes the passive transistors take less. This increases their impedance and raises the gain. On the other half cycle the reverse occurs. Thus one

half cycle is peaked and the other flattened. Now consider what happens if the bases of the passive transistors are not earthed to a.c., but returned to earth through a finite impedance. In practice, this impedance is the source impedance of the input signal, as seen from the base of the passive transistors. Call it r_s . The effect of r_s is to add to the output impedance of the passive transistors a resistance r_s/h_{fc} . Thus, as r_s is increased, the gain of the active transistor moves nearer to 1. In the i.c. mixer circuit, the largest increase in gain occurs when the active transistor is the one with the 5-k Ω volume control VR,, and when the other two inputs are either driven from high impedance sources and volume control VR, turned right up and VR, right down. As the volume control at any one input is varied, so the gain experienced by a signal applied to another input also varies. The theoretical maximum variation, with infinite source resistance, is 9.5 dB. A stereo mixer with anything approaching this degree of interaction between volume controls would be very difficult to use. The effect is worst when h_{fr} is low, and the values of base bias resistances specified in the i.c. circuit suggest that the transistors in it do have low h_{fe} .

There is also a crosstalk effect, some of the input signal at one input terminal appearing at the other two.

This could make monitoring of the unmixed inputs difficult.

None of the ill-effects mentioned above occurs in the discrete-component circuit. Of course, the relative importance of the various defects in practice will depend on what precisely is inside the i.c. and also on the nature of the signal sources. What is now required is information, in the form of actual measurements of interaction, signal-to-noise ratio, and distortion of the i.c. mixer. One would then be in a position to say whether the millennium has really arrived.

G. W. SHORT

Croydon.

Binary Arithmetic

A CONVERSION from decimal to binary is given in the August issue, page 367. There is a very easy method which can be done mentally. It is to divide the decimal by 2, or halve it, and record the remainders from right to left which will then give the binary. To convert decimal 163 to binary:—

$163 \div 2 = 81$	R.1		1
$81 \div 2 = 40$	R.1		11
$40 \div 2 = 20$	R.0		011
$20 \div 2 = 10$	R.0		0011
$10 \div 2 = 5$	R.0		00011
$5 \div 2 = 2$	R.1		100011
$2 \div 2 = 1$	R.0		0100011
$1 \div 2 = 0$	R.1	1	0100011

As the conversion is done mentally, the binary figure is written direct, without any workings shown, being built up from right to left, so—

1023=11111111111; 682=1010101010

E. L. JENKINS

Cheltenham, Glos.

Manx Radio

IN reference to the note on Manx Radio in the September issue of Wireless World (page 428), I feel that I should point out that the Isle of Man is not part of the United Kingdom.

As far as I know it is a condition of Manx Radio's licence that it should not transmit to the U.K. (this fact has figured in the recent radio controversy in the Isle of Man)

Thus it is hardly correct to state that "Manx Radio is the only local commercial radio station in the United Kingdom."


J. F. CRAINE

Ramsey, Isle of Man.

OUR COVER

The main theme of this issue—television and sound broadcasting—is typified by our cover illustration specially photographed for us in the latest of the studios at the B.B.C. Television Centre to be equipped for colour. The cameras shown are the Marconi Mk VII which employs a fourth Plumbicon tube to provide a separate luminance signal.

NEWS FROM INDUSTRY



Our photograph shows the camera control position as fitted in outside broadcast vehicles supplied by Pye TVT Ltd. The equipment is from the new system 70 range recently shown at the Design Centre.

Pye TVT Ltd. have won a contract whereby they will supply 50 television transmitters, worth over £2M, to the Independent Television Authority to implement the Authority's forthcoming duplicated 625-line u.h.f. service. The transmitters will be fully automatically controlled and will be unmanned. They will be installed in pairs connected in parallel, at 25 separate sites. Power

output varies from 6.25 kW to 25 kW depending upon the site. The first three stations will start monochrome transmissions in the late summer of 1969, going over to colour as soon as possible. The remaining 22 stations will be brought into service successively up to the end of 1971. Incidentally, the I.T.A. colour service is planned to commence in early 1970.

Yorkshire Television Ltd., one of the new programme contractors created in the Independent Television Authority's reshuffle earlier this year, have awarded Marconi a £650,000 contract for the supply of colour television cameras, telecine equipment and outside broadcasting units. Deliveries of the equipment will start in February and the bulk of the order will have been completed in the summer when this new contractor is due to go on the air from a new studio centre at Kirkstall Rd., Leeds.

The Integrated Electronics Division of Standard Telephones and Cables Ltd. have received an order worth over £250,000 for modulator and demodulator equipment to be used on the new G.P.O. DATEL service to be inaugurated next year. The equipment is designed to meet a G.P.O. specification enabling data to be transmitted at 2,400 bits/sec over private circuits with standby facilities for alternative transmission over the public network at 1,200 or 600 bits/sec. An optional supervisory return channel with a speed of 75 bits/sec is also available.

Dynamco Ltd., Chertsey, have been appointed exclusive agents in the U.K., West Germany and Eastern Europe for the Systron-Donner Corp., California. Systron-Donner's range of products includes digital counters, analogue computers, pulse generators and transducers.

Decca Ltd. have received a £350,000 contract from the Inner London Education Authority for television receivers for use in schools. The receivers are to be used with a new distribution system devised for schools in conjunction with the G.P.O. which allows flexibility in teaching. The programme can be obtained from a centrally owned studio or from the broadcasting networks.

The Component Marketing Division of Standard Telephones and Cables Ltd. have been appointed sole representatives in the U.K. for the full range of vacuum electronic components produced by ITT Jennings of San Jose, California. The range of products include passive devices, capacitors, switches and relays that achieve compactness by virtue of the vacuum in which they operate. The components are suitable for use in extreme environmental conditions.

The Scientific Instrument Control Department of Ferranti has been purchased, together with relevant patents, equipment, stock and work in progress, by Hilger and Watts. The Scientific Instrument Control Department, which has been concerned with the automation of scientific measurements and positional control, has worked closely for a number of years with Hilger and Watts on the control of X-ray diffractometers.

U.K. exports of electronic equipment for the first six months of this year were worth £51.3M compared to £43.9M for the same period last year, according to the figures given by B.E.A.M.A. The increases in the various categories are computers—£2.4M; electronic control equipment—£1.6M; nav. aids and radio communications—over £2M; and telegraph and telephone equipment—£1.3M.

The recent merger between English Electric and Elliott Automation brings into being one of the largest computer and electronic concerns in Europe, with an annual turnover of approximately £150M. The share capital of English Electric has been increased from £65M to £100M, as agreed by shareholders at the anual general meeting, to enable the merger to proceed. The takeover means that electronics will account for about 40% of the English Electric's turnover.

A contract of some £250,000 has been awarded to Marconi Ltd. by Cable and Wireless (West Indies) Ltd. to provide a 900-Mc/s tropospheric scatter link between Guyana and Trinidad, a distance of some 350 miles. Initially 32 voice channels will be accommodated with the facilities to extend this to 48 4-kc/s or 64 3-kc/s channels to C.C.I.R. standards. This new route will improve communications in the area in which Cable and Wireless has recently spent about £5M on radio and telephone cable systems. The two aerials, 60-ft diameter dishes, will be erected at Thomas Lands (Guyana) and Morne Bleu (Trinidad).

Amphenol Ltd have announced price cuts of between 25% and 50% on their 990GB range of trimmer potentiometers.

Ferranti-designed audio equipment, as shown at the Audio Fair, is now available in kit form as pre-assembled modules from Welbrook Engineering and Electronics Ltd., Brooks Street, Stockport, Cheshire.

B.E.A. are to equip their fleet of BAC one-eleven aircraft, due to come into service in August, 1968, with the Decca Navigator equipment. The order is worth in the region of £300,000.

Price reductions of up to 50% for Standard Telephones and Cables' range of flatpack d.t.l. integrated logic circuits have come into operation. For example, an MIC 946 Quad 2-input gate which was 37s (100 up quantities) is now 15s 9d, representing a price of less than 4s a gate.

B & K Laboratories Ltd have transferred their sales and service facilities from their headquarters at Tilney St., Park Lane, London, W.I, to new premises at Cross Lances Road, Hounslow, Middlesex. (01-570 7774).

PRODUCTS

equipment

systems

components

LOUDNESS ANALYSER

AN instrument giving an instantaneous indication of loudness which corresponds to subjective loudness without bandwidth and time duration restrictions has been developed by the German Hewlett-Packard company. The analyser makes a 1/3 octave noise

age multivibrators is sequentially sampled (at the 40 c/s rate) and displayed on the c.r.t. For the total loudness indicator the resulting pulse sequence is integrated, giving an indication equal of the area under the loudness spectrum curve but expressed in sones.

*Sone: unit of loudness on a scale designed to give scale numbers proportional to loudness. WW 301 for further details



ROTARY and linear motion encoders in the Optisyn range from Walmore Electronics Ltd., are intended to meet requirements in high grade industrial, military, and aerospace position and rate digitizing applications. Model 29 encoder offers a resolution of up to 6000 counts/rev; accuracy of ±1.8 arc minutes; low starting torque 1.0 oz. in and high pulse rates up to 160 kc/s. Signal levels can be 200 mV peak sinusoidal outputs or 6 V pulses. The diameter of this model is 2.8 in and it has an aluminium alloy case which permits operation in environments where vibration, shock, oil spray and dust are prevalent. A shaft seal can be fitted if required. Walmore Electronics Ltd., 11-15 Betterton Street, Drury Lane, London, W.C.2.

WW 302 for further details



analysis which is repeated at the rate of 40 c/s and presented on a c.r.t. screen. Total loudness, evaluated by the Zwicker method, is presented on a moving coil meter in sones*. The instantaneous or maximum value of a transient can be stored on the c.r.t. for several minutes to permit the spectrum to be photographed. [Conventional sound level meters measure sound pressure level and not loudness. The indicated value corresponds to subjective loudness only over a narrow bandwidth, and for large bandwidth or impulsive noise the meter readings can be up to a factor of 4 lower than the subjective loudness.] The sound spectrum for 45 c/s to 14 kc/s is split into 20 channels, each containing 3rd-order active bandpass filters allowing ear's frequency characteristic to be simulated either in a diffuse or directional sound field. D.C. signals proportional to the r.m.s. value of the filter outputs are then obtained for shape factors of up to 7 and over a 60 dB dynamic range. Nonlinear amplifiers then convert the signals to loudness values from sound pressure values and the outputs are fed to storage circuits. Each of the 20 stor-

Rescue Beacon

A SPECIAL feature of the Sarbe Compact 355 air/sea rescue beacon is the fact that its transmitted distress signals can be received by aircraft. Operating on 121.5 Mc/s, the international aviation distress frequency for civil aircraft, the survivor's call for help can be picked up 45 miles away by an aircraft flying at 10,000ft and 100 miles away by an aircraft at 30,000ft. It is intended for use by private and business flyers and

for yachtsmen. Completely waterproof, and small enough to be carried in a life-jacket pocket, the Compact automatically switches on when the aerial is extended. The beacon will sell for £45 and is battery operated continuously for either 30 hours or 48 hours, dependent upon the type of battery employed. Burndept Electronics, St. Fidelis Road, Erith, Kent.

WW 303 for further details

Step Recovery Diode

THE HPA 0320 step recovery diode is an epitaxial surface-passivated silicon device from Hewlett-Packard Ltd., 224

Bath Road, Slough, Bucks. For use as a high-order multiplier at microwave frequencies, this device when driven at

2 Gc/s with 2 W of power in a single stage X5 multiplier will yield a minimum of 150 mW at 10 Gc/s. Minimum minority carrier lifetime is 10 ns ensuring sufficient charge storage for high power output. The single stud ceramic package has low inductance with a reverse bias capacitance of only 0.7 to 1.3 pF. Reverse current in these diodes ceases abruptly, generating sharp transients, rich in harmonies, used for frequency multiplication. WW 304 for further details

Sound Level Meter

TYPE 1400G portable sound level meter from Dawe Instruments Ltd., is intended for measuring levels from 24 to 140 dB (up to 200 dB with special microphone) over the range 31.5 c/s to 8 kc/s. As well as incorporating A, B, and C weighting networks which correspond closely to the 40, 70 and 100 phon equal loudness contours, the circuitry of this instrument complies with "Recommendations for Sound Level Meters" IEC publication 123, and "Specification for



Sound Level Meters" BS 3489. The ceramic microphone is nondirectional and can be used up to 20 feet away from the instrument; it does not require a polarizing voltage, Jacks permit a.f. analysers, variable or octave-band filters and statistical analysers to be used with the meter.

WW 305 for further

TAPPED DELAY LINES

SILVER Star tapped delay lines by Johnson Matthey Metals Ltd. are for use in computer circuits and other electronic applications. They are lumped constant L-C delay line units constructed from a number of interconnected delay lines. A typical unit has an overall delay time of 100 ns having ten equal taps yielding incremental delay times of 10 ns \pm 3 ns. Overall rise time is less than 20 ns. The maximum working voltage is 125 V d.c. Characteristic impedances are $100 \, \Omega$ \pm 5% or $500 \, \Omega$ \pm 5%.

Transducer Amplifier

WW 306 for further details

AS an aid in the measurement of load, displacement, torque, pressure and vibration, Vibro-Meter SA, of Switzerland, have produced an 8 kc/s carrier frequency amplifier 8-CFA-1/A. Wire, foil, and semiconductor strain gauges, resistive and inductive transducers may be used with this amplifier. The amplification factor is 8000 and the sensitivity is 0.1% f.s.d. per day.


WW 307 for further details

Cam Timers

EACH of the cam timers in the ACT series by Crater Controls Ltd. is driven by a synchronous motor and gear box. Over 420 timings are available, from 1 r.p.m. to 1 r.p. week (168 hours) and this standard range includes shaft speeds from 1 r.p.m. to 1 r.p.h. Each cam consists of two halves, one half

keyed to the shaft and the second half rotatable relative to the first half through 180°. The complete cam unit can be adjusted on the shaft, thus permitting settings through 360°. Fixed cam profiles can be provided to specification. One to fifteen complete cam units can be supplied on varying frame lengths according to the number required. Switching is by

micro-switches, each of which is a single pole changeover unit operated (through a lever arm) by the cam profile. The standard rating is 250/440 V, 50 c/s, 15 A. Ratings up to 30 A can be supplied. Crater Controls Ltd., Lower Guildford Road, Knaphill, Surrey.



DECADE COUNTER

DECADE counter 550 is a ten-position unidirectional ring counter with n-p-n and p-n-p bistable transistor pairs driving an integral neon number tube. Produced by Weir Electronics Ltd., Durban Road, Bognor Regis, Sussex, it is intended for use where high-speed numerical readout is required. It will operate at frequencies up to 10 kc/s at an amplitude of ± 2 V to ± 5 V. The rise time of the trigger pulse is less than half a

microsecond. Using a Hivac number tube XN3, or equivalent, this decade counter can be used independently or in cascade. The power requirements for this plug-in printed circuit board are $+257 \text{ V} +10\%, -12\%, +75 \text{ V} \pm 7\%, +4.7 \text{ V} \pm 5\%, \text{ or } -4.7 \text{ V} \pm 5\%.$ At these voltages the current requirements will be 2 mA, 2 mA, 10 mA and 6 mA respectively.

WW 309 for further details

4-Digit Oscillator

FREQUENCIES between 10 c/s and 1 Mc/s can be selected with four-place digital resolution on the Hewlett-Packard oscillator 4204A. Overall frequency accuracy is 0.2% and this combined with the four-place readout means that in many instances, an electronic counter will no longer be needed. Since the oscillator also has a built-in wide-range voltmeter, the amplitude of the oscillator's output can also be de-




termined. Distortion for this solidstate instrument is said to be less than 0.3% from 30 to 100 c/s, and less than 1% down to 10 c/s and up to 1 Mc/s. Hum and noise content is less than 0.05% of output. The oscillator supplies up to 10 V into 600 ohms, and 20 V into an open circuit. The output attenuator has an 80 dB range in 10 dB steps with less than ±0.5 dB error; a vernier control provides 20 dB of con-

tinuously variable attenuation. Oscillator stability is presented at less than a $\pm 0.01\%$ change in output frequency for a $\pm 10\%$ variation in line voltage. The price is £264. Hewlett-Packard Ltd., 224 Bath Road, Slough, Bucks.

WW 310 for further details

CAMERA VIEWFINDER

THE Brimar M17-15W is a seven-inch flat-faced rectangular tube, for small monitor and viewfinder applications. This tube has a 70° deflection angle, electrostatic focus and magnetic deflection. A clear glass face is employed and the aluminized screen yields the high brightness of 850 cd/m² for a final anode voltage of 14 kV at 170 µA. The standard phosphor is white W(T4) but others can be supplied. Implosion and flashover protection are provided, and tracking is minimized by the use of moisture repellent lacquer round the e.h.t. contact on the tube cone. A metal mounting frame is associated with the bonded faceplate assembly of this tube. Thorn-AEI Radio




Valves and Tubes Ltd., 7 Soho Square, London, W.1.

WW 311 for further details

Digital Multimeter

WITH four-digit readout the digital multimeter DMM-1 measures from 1.999 to 1999 mA a.c. and d.c.; 1.999 to 1000 V a.c. and d.c., and resistance from 1.999 to 1999 kΩ. Manufactured by Microwave and Electronic Systems Ltd., Lochend Industrial Estate, Newbridge,



Midlothian, Scotland, it is provided with an accuracy on all d.c. ranges of 0.1% of reading ± 1 bit. On a.c. ranges accuracy is determined by the frequency at which the readings are made up to $10\,\mathrm{kc/s}$. On all d.c. functions polarity of input is indicated and on a.c.

ranges an a.c. sign is provided. Ni-Cd batteries are built-in with charger for true portability. Calibration is effected by use of an internal reference Zener diode and range selection is by push buttons. This instrument is of solid state construction and includes i.c.s.

WW 312 for further details

TRANSVERTERS

SPECIFICALLY designed for waveform and frequency sensitive equipment such as video-tape recorders, and sound recorders, the series "B" sinewave transverters are manufactured by Valradio Ltd., Browells Lane, Feltham, Middlesex. An RC type oscillator with temperature stable components drives heavy duty transistors; the resultant output is fed to a ferro-resonant type of transformer which produces a sinewave

output. A high degree of voltage regulation against changes of input voltage and load is also maintained by this transformer. Frequency output is $50\,\text{c/s}$ $\pm 0.25\,\text{c/s}$, or better than $0.005\,\%$ when using a "resonator" frequency synthesizer. Two outputs are provided 115 V and 230 V. The 12V unit will operate over 11 to 15 V and the 24 V unit will operate over 22 to 30 V.

WW 313 for further details

Schmitt Trigger

THE range of discrete component, germanium, digital modules (series 40) manufactured by S.T.C. now includes a Schmitt trigger type 443E. As with the other members of this family the fan-out capability is three when used with other 40 series modules. Backlash

is 0.05 V, the upper and lower trigger levels being 0.4 V and 0.35 V respectively. The device will convert a slowly changing voltage into two-state form with short rise and fall times. S.T.C. Comp. Group, Footscray, Sidcup, Kent. ww 331 for further details

Capacitance Diode

THE high-capacitance change ratio (5:1) of the PHV series Varicap permits a greater than normal tuning range. Manufactured by TRW Semiconductors Inc., Laundale, California, U.S.A., this device is offered initially in 3 pF and 20 pF values at typical operating voltages of 2 to 15 V. V_{BR} (breakdown voltage) at $100~\mu\text{A}$ is 25 V minimum. It has been designed for wideband tuning applications requiring maximum capacitance/voltage change ratios and is encased in a low inductance DO-19 package. Marketed in the U.K. by M.C.P Electronics, Ltd., Station Wharf Works, Alperton, Wembley, Middlesex.

WW 314 for further details

HIGH FREQUENCY FET

A HIGH frequency 'N' channel f.e.t. by Amelco Semiconductors has a typical power gain of 16dB at 400 Mc/s with a noise figure of 4dB. It also has a 30 V breakdown voltage and a G_m of 4.5 to 10 mA/V at 1 kc/s and 3.5 mA/V at 200 Mc/s. Agents:—Lectropon Ltd., Kinbex House, Wellington Street, Slough, Bucks.

WW 315 for further details

MOULDED TRACK POTENTIOMETER

INTENDED for high surge current application, including transistor television equipment, the type 51 moulded track potentiometer by Davall Electronics Ltd., Rothersthorpe Avenue, Northampton, is fitted with a doublepole switch. A screening plate can also be fitted between track and switch if required for mains applications. Resistance range available is 50Ω to $2 M\Omega$ (linear) and $1 k\Omega$ to $1 M\Omega$ (non-linear) with a tolerance of $\pm 20\%$. The power ratings at 70°C are 1 W and 0.5 W respectively. Insulation resistance is greater than 5000 M Ω at the maximum working voltage of 500 V d.c. Switch actions available are off-on, on-off and change-over.

WW 316 for further details



E.H.T. UNIT

A ready-to-use, compact $(6\frac{1}{4} \times 4\frac{1}{8} \times 2\frac{1}{2})$ in) unit, providing up to 17.5 kV for television and radar supplies is available from the Marconi Specialized Components Division. An input supply of 15.5 V drives a push-pull sine-wave oscillator, whose output frequency in



excess of 20 kc/s is fed to a Cockcroft-Walton type silicon diede multiplier stack. An external corona stabilizer is employed at the output to provide a constant voltage over a wide current range up to 200 μ A. Adjustment of output terminals across the multiplier

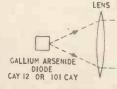
stack provides various e.h.t. voltages of either polarity. Short circuits of the output, lasting for a few seconds will not damage the circuit provided the input current is limited to 0.7 A. It is stated that this e.h.t. unit conforms to all relevant military, air and ground specifications and will operate in a dry heat of +55°C and in damp heat at +40°C at 95% relative humidity. It will withstand vibrations of 63 to 150 c/s at 10g. The Marconi Company Ltd., Chelmsford, Essex.

WW 317 for further details


Ga As DIODES

A SIMPLE, compact communications system is one of the suggested applications for the Mullard gallium arsenide diodes CAY12 and 101CAY. When

subjected to a voltage of about 1.5 V, both diodes emit coherent radiation at about 0.9 m. Since this wavelength is close to the peak of the re-



sponse curve of photo transistor BPX25, a diode and photo transistor could be employed to transmit information as shown. Radiation from the diodes is modulated by the diode current. Highfrenquency performance and high switching speeds permit these diodes to be used in a.m. or pulsed communica-



tion links. Mullard Ltd., Mullard House, Torrington Place, London, W.C.1.

WW 318 for further details

Semiconductor Tester

PRODUCTION quality control and other departments concerned with the rapid and accurate assessment of semi-conductor parameters will be interested in the Semcon semi-automatic transistor/diode tester SP11. This instrument is described as a "go/no go" tester which has plug-in modules for automatic set-up of conditions required for test. One test button is used for the complete sequence of operation. Test potential available is 300 V 100 mA and tests can be programmed for pulse durations of 50 ms and 200 µs. Eight

pulsed d.c. tests are carried out in two seconds and "pass" or "fail" are indicated by lamps. Production Techniques Ltd., Cores End Road, Bourne End. Bucks.

WW 319 for further details

Miniature Neon Indicator

AVAILABLE for 250 or 110 V operation, the miniature neon indicator by Oxley Developments Co. Ltd., Priory Park, Ulverston, North Lancs, has an overall diameter of 0.35 in. Its height above panel is 0.5in. The recommended panel thickness is 10/16 s.w.g.

WW 320 for further details

COUNT RATE METER

FOR use with a batch counter, the Kappa FK22 count rate meter provides an immediate and continuous indication of the count rate (objects per minute). Count-pulses generated by a batch counter are fed into a time integrating circuit (within the count rate meter), and the resultant output displayed on a large panel meter, which is calibrated to objects per minute or per hour. When count rate only is required, a self-contained version, the FK20, can be used. Kappa Electronics Ltd., 159 Hammersmith Road, London, W.6.

P-N-P POWER TRANSISTORS

AMONG the applications for the Motorola p-n-p silicon power transisters 2N4398-9 are employment in high output audio or servo amplifiers where current demand is high. With an I_C of 10 A and a V_{CC} of 30 V the delay and rise time for these two devices is only 400 ns. Marketed in a low silhouette, copper-base TO-3 package the 2N4398 costs £3 8s and the 2N4399 £4 1s 6d. Motorola Semiconductor Products Inc., York House, Empire Way, Wembley, Middlesex.

WW 322 for further details

Operational Amplifier

AN exceptionally low drift rate of 3 µV/°C maximum is claimed for the Burr-Brown operational amplifier 3003/ 15. It also has a 0-3 nA/°C maximum bias current drift. Both of these characteristics apply over the temperature range -25°C to +85°C. The noise content of this unit is 3 µV r.m.s. from a.c. to 10 kc/s and the low quiescent power supply drain is 5 mA maximum. The output is a conservative rating of ±10 V ±20 mA. Intended applications include stable amplification of low level signals, linear current source, and current-to-voltage conversion. General Test Instruments Ltd., Gloucester Trading Estate, Hucclecote, Glos. WW 323 for further details

Subminiature Connectors

THE SREC series of sub-miniature removable, crimped contact connectors have been introduced by Ether Ltd., Caxton Way, Stevenage, Herts. These connectors have 0.030 in diameter crimp (4 indents) type removable contacts with 0.094 in centre-to-centre spacing. The crimped contacts accommodate 7/00076 in. to 7/0048 in wire sizes, and are precision machined to assure solid pin and socket reliability. They are self aligning and polarized.

WW 324 for further details

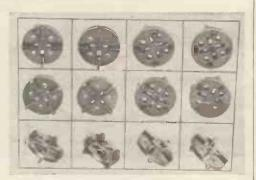
VIDEODISC RECORDER

MAGNETIC videodisc recorders by the MVR Corporation, U.S.A., are available in the U.K. through The Crow Co., P.O. Box 36, Reading, Berks. Although the limited storage capacity of a magnetic disc prevents it from supplanting the videotape recorder, it is claimed that greater flexibility of operation makes it a useful addition to existing television systems. The recording medium is a $\frac{3}{16}$ in thick, 12 in diameter aluminium disc with a magnetically sensitive surface coating. Thousands of hours of repetitive use with little or no damage to the surface or degradation of the signal are claimed for this disc. Up to 500 tracks of video or analogue in-

formation may be stored on a 12 in disc, which rotates at 1500 r.p.m. at the 25 frames per second rate, thus each revolution represents one television picture frame. The total time is 40 ms per revolution. The same size disc will also permits 20 s of real time continuous information to be recorded in a spiral manner. Flexibility of operation throughout the range of nine basic models includes non-destructive playback of single-frame images, slowmotion presentation. The range available includes single-channel, single head; two channel, two head; and a three-head system for recording fast moving objects. WW 325 for further details

Universal Transistor Pad

ONE side of the universal transistor pad T0518-001 accepts T05 transistor leads on an 0.2 in matrix for either straight-through mounting or conversion to 0.2 in T05 configuration. This pad is said to be useful where frequent changes are made from T018 to T05 on the same printed circuit boards. It is moulded in nylon A100 (melting point greater than 200°C). Jermyn Industries, Vestry Estate, Sevenoaks, Kent.



R.M.S. Voltmeter

BALLANTINE Laboratories, of Boonton, New Jersey, U.S.A., have introduced a new r.m.s. voltmeter that will operate between 10 c/s and 20 Mc/s and can be powered either from the mains or from rechargeable batteries. The voltmeter, designated Model 323, operates on the square law response of silicon diodes to measure the true r.m.s. value of distorted sine waves, square waves, random signal or pulse

waveforms with duty cycles as low as 0.04. The instrument has a crest factor 5 at f.s.d. increasing to 15 down scale. Twelve voltage ranges are incorporated being 300V to $330\mu\text{V}$, input impedance is $2\,\text{M}\Omega$ shunted by 15 pF on all but the 1 to 30 mV ranges where the shunt capacity is 25 pF. In its null detection mode the instrument has a sensitivity of $70\,\mu\text{V}$.

WW 327 for further details

New Triac Range

MOTOROLA have introduced a range of three 8-amp triacs (MAC 1-2-3). The devices feature a new chip design, with a built-in copper lug for added protection, facilitating current spreading, while allowing a high surge current rating, typically 100 A. Significant figures from the specification are—r.m.s. conduction current 8 A max, gate trigger current 30 mA, holding current 30 mA, gate trigger voltage 2 V and peak

blocking voltage (1) 50 V, (2) 200 V and (3) 400 V. The devices, which cost between 15s and 36s 6d for 100 up quantities, are available in three different packages. MAC 1 is of the lug terminal type, MAC 2 is a $\frac{7}{16}$ inch stud package and the MAC 3 is a three lead package for printed circuit mounting. Celdis Ltd., Milford Road, Reading, Bucks, are the U.K. agents.

WW 328 for further details

Versatile X-Y Recorder

EITHER X or Y axes may be geared to time function in the X-Y recorder "function/riter" (trade mark) by Texas Instruments Inc. Plug-in function modules available, are a single range signal input module and a multirange attenuator module. Either vertical or horizontal mounting is possible, and the recording surface may be angled to 45°. or 90° from horizontal when the recorder is used as a tabletop unit to allow visibility of recording when the operator is seated. Vacuum hold-down of charts is quiet, and chart sizes of $8\frac{1}{2} \times 11$ in and 11×17 in can be used. Inking is carried out through disposable plug-in ink cartridges. Solid-state servo systems are employed, and enclosed infinite-resolution slide wires are used instead of helical-wound resistance elements to ensure high precision. Texas Instruments Incorporated, 3609 Buffalo Speedway, Houston, Texas, U.S.A.

WW 329 for further details

Multiple-function Test Unit

BOTH a.c. (r.m.s.) and d.c. voltages can be measured up to 1100 V in four ranges by the Model 1002 multimeter by Honeywell Controls Ltd., Brentford, Middlesex. The a.c. frequency range extends from 20 c/s to 20 kc/s. The three basic elements constituting this unit are a Zener-regulated ±11 V reference supply, an electronic null detector, and a six-decade Kelvin-Varley voltage divider with numerical readout. The other functions of this unit are (a) voltage reference source, for precision calibration of potentiometric instrumentsvoltage levels of 6 digit resolution are available, accurate to ±0.0025% and varying from 0 to 11 V; (b) null detection, to provide highly sensitive indications of input changes as small as 100 nV or input currents of 10^{-13} A; (c) decade voltage divider-accurate voltage level divisions to ±0.001% using a 6-decade Kelvin-Varley divider network; and (d) ratiometer, for precise d.c. ratio measurements in full scale voltage ranges of 1:1, 10:1, and 100:1, with ±0.001% accuracy. The 1002 multimeter has a common mode rejection of 120 dB: an input resistance potentiometric to 11 V is $10 \text{ M}\Omega$. The reference polarity is reversible at the front panel and the Kelvin-Varley divider output is at the rear panel.

WW 330 for further details

Dynamic Microphone

WEIGHING 6 oz, the Reslo EC.1 cardioid dynamic microphone has a miniature insert having a directional sound pick-up field. Designed for speech, solo voice or solo instrument work, it is also supplied with an acoustic resistance cap (wind shield) for use outdoors. The frequency response over the range 100 c/s to 17 kc/s is -10 dB at 100 c/s, and -2 dB at 12 kc/s, referred to the level at 1 kc/s. Polar response is strongly directional, and partially suppressed at the rear where the pick-up is -10 to 20 dB over 150 c/s to 15 kc/s. Model L has an impedance value of $30-50\Omega$; Model M a dual impedance 250 or 600Ω; and Model H a dual impedance $40k\Omega$ or 30 to 50Ω . Models M & H include miniature line transformers. Connections are from a Reslo 3-contact socket at end of case: low impedance floating from earth and phased; high impedance, single ended and phased. Reslosound Ltd., Spring Gardens, London Road, Romford, Essex.

WW 335 for further details

UNIPHASE GAS LASER

DEVELOPED by Scientifica and Cook Electronics Ltd., the high-power uniphase gas laser B18 produces a high output (8 mW) at 6328 Å, although outputs in the infra-red region are obtainable by the use of suitable mirrors. It can also be supplied for operation at 11,523Å or 33,912Å. Beam diameter is approximately 2 mm at exit aperture. The tube has silica Brewster windows with single isotope filling and the mirrors are hard coated and finished to 1/20th wavelength. The B18 can be mounted on a table or optical bench. Scientifica and Cook Electronics Ltd., 148 St. Dunstan's Avenue, Acton, London, W.3.

WW 336 for further details

INFORMATION SERVICE FOR PROFESSIONAL READERS

To expedite requests for further information on products appearing in the editorial and advertisement pages of Wireless World each month, a sheet of reader service cards is included in this issue. The cards will be found between advertisement pages 16 and 19.


We invite professional readers to make use of these cards for all inquiries dealing with specific products. Many editorial items and all advertisements are coded with a number, prefixed by WW, and it is then necessary only to enter the numbers on the card.

Postage is free in the U.K. but cards must be stamped if posted overseas. This service will enable professional readers to obtain the additional information they require quickly and easily.



AT YOUR SERVICE

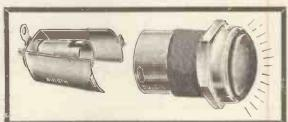
SIGNAL LAMPS FOR EVERY USE




List No. D.810/G/Col.

A heavy duty open frame Signal Lamp designed primarily for Machine Tool and Industrial Plant uses. The moulded Lamp holder accepts B.C. mains Lamps, will work at 170°C and withstands 2.5kv. Test. The transparent glass lens is available, in Red, Yellow, Green, Blue and Clear.

List No. D.790/Col. Lens unit accepting clip - in lampholders SA.Z146 (M.B.C.) illustrated.



This fitting accepts various clip-in lampholders, (M.E.S., M.B.C., S.E.S., S,B.C., S.C.C., C.E.S.) and has a pilfer proof lens that cannot be removed from front of panel, therefore ideally suited to **Vending Machine** and similar uses. Lens colours are as D.810 above in both transparent and translucent finishes.



List No. D.666/G/S.B.C./Col. Also available in /C.E.S. and /M.B.C. versions.

Very popular general purpose model suitable for a wide range of uses, as it is available fitted with three different lampholders enabling use on mains or low voltage. Metal bezels and glass lenses are standard and there is a choice of five transparent or translucent lens colours.

All fully described in our latest catalogue No. 205/C

A. F. BULGIN & CO. LTD., Bye Pass Rd., Barking, Essex. Tel: RIPpleway 5588 (12 lines) MANUFACTURERS AND SUPPLIERS OF RADIO
AND ELECTRONIC COMPONENTS TO
ADMIRALTY MINISTRY OF WORKS B.B.C.
WAR OFFICE MINISTRY OF AVIATION G.P.O.,
AIR MINISTRY MINISTRY OF SUPPLY I.T.A.
HOME OFFICE RESEARCH ESTABLISHMENTS N.F.L.
CROWN AGENTS U.K.A.E.A. D.S.I.R.R.

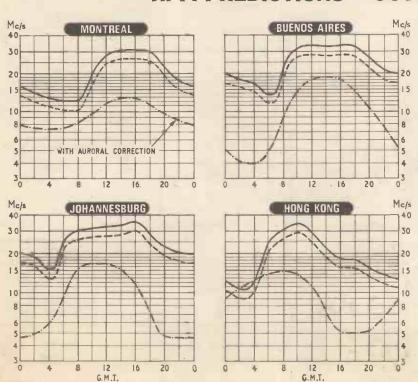
WW-115 FOR FURTHER DETAILS

OCTOBER CONFERENCES & EXHIBITIONS

Further details can be obtained from the addresses in parentheses

LONDON Oct. 12-15 Genoa International Communications Congress Oct. 2-11 (Instituto Internazionale delle Comunicazioni, Viale Brigate Business Efficiency Exhibition (Business Equipment Trade Assoc., 109 Kingsway, W.C.2) Partigione 18, Genoa) Oct. 12-22 St. Ermin's Hotel Genoa Fair of Communications Ultrasonics for Industry Conference and Exhibition (Fiera Internazionale, Genoa) (Ultrasonics Conference and Exhibition, Dorset House, Stamford St., S.E.1) Oct. 16-18 Washington EASTCON-Electronics & Aerospace Systems Technical Con-BUXTON Oct. Palace Hotel vention (Mrs. H. Manley, Westinghouse Electric Corp., 1625 K.St., N.W., Washington, D.C. 20006) Printed Circuits Symposium & Exhibition (Inst. of Metal Finishing, 178 Goswell Rd., London, E.C.1) **EDINBURGH** Oct 16-20 Audio Engineering Convention (Audio Engineering Soc., 60 E.42nd St., New York, N.Y. Oct. 17-19 Napier Tech. Col. Electronics in Action Exhibition
(P. M. Elliott, 21 Craigmount Loan, Corstorphine, Edinburgh, 10017) Oct. 17-19 Michigan Antennas & Propagation Symposium
(Dr. T. B. A. Senior, Radiation Lab., University of Michigan, Ann Arbor, Mich. 48108) **OVERSEAS** Oct. 2-5 Pittsburgh Power Semiconductors (I.E.E.E., 345 E.47th St., New York, N.Y. 10017) Oct. 18-20 Electron Devices Vancouver Ultrasonics Symposium (I.E.E.E., 345 E.47th St., New York, N.Y. 10017) W. Moss, Imperial College, South Kensington, London, Oct. 18-20 Austin S.W.7) Symposium on Switching and Automata Theory (Prof. C. L. Coates, Engineering Science Building, University of Texas, Austin, Texas 78712) Oct. 4-6 Monticello, Ill. Circuit and System Theory (I.E.E.E., 345 E.47th St., New York, N.Y. 10017) Oct. 23-25 Chicago Oct. 10-15 National Electronics Conference (I.E.E., 345 E.48th St., New York, N.Y. 10017) Ljubljana Modern Electronics Exhibition (Ljubljana Fair, Post Box 413-VIII, Ljubljana, Yugoslavia) Oct. 19-28 Sydney Oct. 10-19 Utrecht International Trade Fair Scientific & Industrial Instruments Show (Industrial & Trade Fairs Ltd., Commonwealth House, New Oxford St., London, W.C.1) (Royal Netherlands Industries Fair, Vrendenburg)

H. F. PREDICTIONS — OCTOBER





H. F. PREDICTIONS OCTOBER


Seasonal effects on the curves are most evident for the Hong Kong route; midnight to 06.00 G.M.T. appears unusable and several working frequencies will be required for the remaining hours.

Maximum usable frequencies are based on a predicted value for the Ionosphe.ic Index (IF2) of 125. Sunspot maximum is expected about July 1968 with an IF2 considerably below the last maximum of 208 in December 1958. As the MUF is a median value, operation below the optimum traffic frequency is required for communication on 90 % of the days.

LUF curves (drawn by Cable and

LUF curves (drawn by Cable and Wireless Ltd.) are for reception of point-to-point telegraph circuits in the U.K. Curves for broadcast reception will be similar but for amateur operation will be considerably higher.

When is an Avo meter not an Avometer?



When it tests nuvistors, compactrons & 13-pin valves

The new Avo VCM163 Valve Characteristic Meter is one of the most versatile valve testers ever developed. With facilities for testing valves with as many as 13 pin connections (and 2 top caps), plus recently introduced types such as nuvistors and compactrons, the VCM163 provides both rapid fault diagnosis and comprehensive static/dynamic characteristics data. Nevertheless, it is even simpler to use than previous models – no backing-off is required. A separate meter displays mutual conductance values continuously during testing, and there is pushbutton

monitoring of screen parameters. The full range of h.t. voltage –12.6V to 400V – can be applied to anode and screen, heater voltage is adjustable in 0.1V steps from 0 to 119.9 and grid voltage may be varied continuously from 0 to 100V (calibrated). Get complete information about the VCM163 from your local dealer or Avo Ltd, Avocet House, Dover, Kent. Telephone Dover 2626. Telex 96283.




CROUP

AVΩ MEANS BASIC MEASUREMENTS ALL OVER THE WORLD

Vibration-Proof Hunts T41

Every Hunts T41 tantalum capacitor has more than one string to its bow. In addition to the supreme advantages of a solid tantalum construction, the T41 is proof against vibration and acceleration. It also has a moisture-proof nylon cladding in a flat rectangular package form for high component density.



Hunts T41 solid tantalum capacitors are RIGHT ON TARGET for performance under arduous conditions.




Full details freely available on request from

A. H. Hunt (Capacitors) Limited

Bendon Valley, Garratt Lane, London S.W.18

Telephone: 01-874 6454 Telex: 25640

Factories also in Surrey and North Wales.



CRTs off the shelf

(Specials take a little longer)

EEV are probably the best source of specialised CRTs. The standard range is wide and deliveries 'off the shelf'. 'Specials' take a little (but not much!) longer. Use this service in CRTs. It's the most flexible on hand.





ENGLISH ELECTRIC VALVE COMPANY LIMITED

CHELMSFORD, ESSEX. TELEPHONE: 61777

SOUND SENSE

Broadcasting and recording studios throughout the world know that their efforts will be judged by millions of listeners and they take care that their own monitoring and listening rooms use the best equipment available. It is not surprising that the more discerning listeners use the same equipment in their own homes.



The new Listening and Demonstration Room of the BBC Transcription Service, fitted with QUAD 22 control unit, QUAD II power amplifiers and QUAD electrostatic loudspeakers.



for the closest approach to the original sound.

For full details of the QUAD range of units, send a postcard to: Ref: WW. The Acoustical Manufacturing Co. Ltd. Huntingdon. Tel: 0480 2561/2



If you can't find the Vacuum Capacitor you need in here

We'll make it.

We make glass high vacuum variable capacitors from 30 to 3000pF, glass fixed from 6 to 900pF, ceramic variable from 250 to 2300pF and ceramic fixed from 6 to 100pF, at voltage ratings from 3 to 30kV. If this isn't enough for your purposes, get in touch with us and we will make what you want, if it's technically and commercially feasible to do so.

ENGLISH ELECTRIC VALVE COMPANY LIMITED


WW-011 FOR FURTHER DETAILS





CHELMSFORD, ESSEX. TELEPHONE: 61777

controlled soldering starts with an Enthoven preform




New free booklet describes the complete range of Enthoven Solder products... preforms among them.
Ask now for your copy of 'Soldering with Enthoven'.

The right amount of solder, in the right place, every time. The right alloy to suit the surfaces to be joined. The right flux for effective wetting. The right heat-source. Enthoven know about this kind of thing, will give advice, supply preforms—cored or solid. Controlled soldering means economical soldering. Soldering with Enthoven preforms saves solder, time and wastage. Cuts costs. Produces a stronger, cleaner job. Enthoven supply washers, rings, shims and strips in a wide variety of alloys, cored and solid, and design to meet special requirements.



SOLDERS LIMITED

Sales Office and Head Office Dominion Building, South Place, London, E.C.2 Telephone: 01-628 8030







DATA	Service	Operating voltage approx.	Striking voltage (V)		Tube current range	Regulation max.	
Туре	type	(V)	0	•	(mA)	(V)	Base
OA2	CV1832	150	185	225	5-30	6.0	B7G
OA2WA‡	CV4020	150	165	225	5-30	5.0	B7G
OB2	CV1833	108	133	210	5-30	3,5	B7G
OB2WA‡	CV4028	108	133	210	5-30	3.0	B7G
OC2	CV8766	75	115	145	5-30	4.5	B7G
QS75/20	CV284†	.75	110	160	2-20	6.0	B7G
QS75/60	CV434	75	117	_	5-60	5.0	B8G
QS92/10	CV188††	92	140	_	1-10	5.0	Br.4-pin
QS95/10	CV286	95	110		2-10	5.0	B7G
QS108/45	C.V422	108	120	_	5-45	5.0	B8G
QS150/15	CV287	150	170		2-15	5.0	B7G
QS150/45	CV395	150	170	>	5-45	5.0	B8G
QS1202‡	CV4052	108	133	210	2-15	3.0	B7G/F
QS1203‡	CV4053	150	180	225	2-15	4.5	B7G/F
QS1215	CV5173	90	115	115	1-40	8.0	B7G

🛊 A rugged and reliable type 🔘 in normal lighting 🌘 In total darkness 🍴 Also CV1070 (operating voltage 100V) 📍 Also CV4083 (operating voltage 70V)

This range of cold cathode Voltage Stabilisers is available from your local EEV stockist. English Electric Valves production methods ensure the reliability and performance you are looking for and prices are competitive.

U.K. STOCKISTS FOR EEV PRODUCTS

Harper Robertson Electronics Ltd, 97 St. George's Road, Glasgow C3 Tel: Douglas 2711 Downes & Davies Ltd, G.P.O. Box 555, 72 Chapeltown Street, Manchester 1. Tel : Ardwick 5292 Smith & Cookson Ltd, 49/57 Bridgewater Street, Liverpool 1 Tel: Royal 3154-7

The Needham Engineering Co. Ltd, P.O. Box 23, Townhead Street, Sheffield 1 Tel: Sheffield 27161

Coventry Factors Ltd, Coronet House, Upper Well Street, Coventry Tel: Coventry 21051 Gothic Electrical Supplies Ltd, Gothic House, Henrietta Street, Birmingham 19 Tel: Birmingham Central 5060

Edmundson Electronics Ltd, 60/74 Market Parade, Rye Lane, Peckham SE15 Tel: New Cross 9731

Wireless Electric Ltd, Wirelest House, St. Thomas Street, Bristol 1 Tel: Bristol 294313

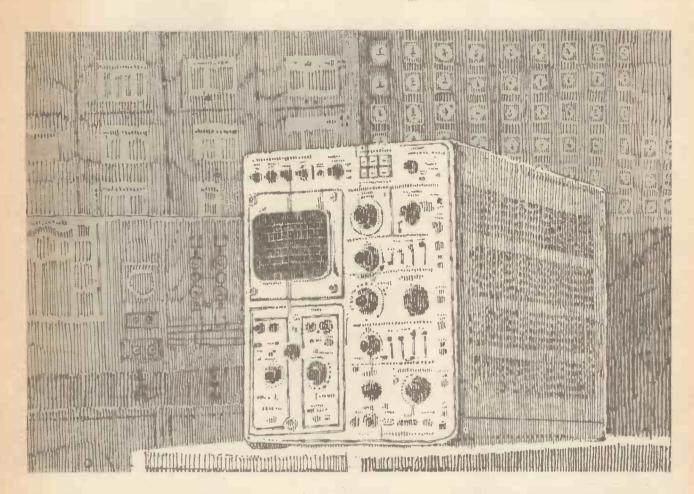


ENGLISH ELECTRIC VALVE COMPANY LIMITED CARHOLME ROAD, LINCOLN, TELEPHONE: 26352

WW-013 FOR FURTHER DETAILS

8

Erie take a pride in performance



in instrumentation

The Erie EDM Series are silvered mica plate capacitors with rectangular bodies dipped in mechanically stable insulating phenolic resin, available in three sizes from 0.470" x 0.395" x 0.220" maximum to 0.815" x 0.880" x 0.440" maximum. With an operating temperature of —55°C to +125°C, and discrete capacitance values in the range 10pf to 22,000pf, the Erie EDM Series is well equipped to meet demands of the majority of modern instrumentation and other circuit applications.


Although standard capacitance tolerances of ±5% and ±10% cater for the majority of usage, closer tolerances are available down to a minimum of ±1%. Eric is a registered trade mark of Eric Resistor Limited.

Erie's resourcefulness in the design of the EDM range is shown by the special method of stacking and clamping the mica films, resulting in a performance that is normally approached only by expensive sintering processes.

In instrumentation, as indeed in defence systems, communications, aerospace circuitry and the whole range of modern electronics...

Erie take a pride in performance.
Write for the EDM Series details to:
ERIE RESISTOR LIMITED,
Great Yarmouth, Norfolk, England.
Telephone: Great Yarmouth 4911.
Cables: Resistor Great Yarmouth.
Telex: 97421.





Some of the many TR and TB Cells available from EEV

TR CELLS

TYPE NO.	SERVICE TYPE	BAND	FREQUENCY RANGE (MHz)	PEAK POWER (kW)	MAXIMUM V.S.W.B.	MAXIMUM INSERTION LOSS (db)	MAXIMUN RECOVERY TIME TO 6db (µs)
BS390	CV9442	S	2925-3075	1250	1.33	1.0	15
BS800	_	S	2840-3100	1250	1.2	0.8	15
BS824°		S	2700-3100	250	1.25	0.4	15 to 3db
BS156	CV2306	X	9000-9600	200	1.2	0.8	4.0
BS450		X	9300-9500	50	1.2	0.7	4.0
BS452		X	9310-9510	100	1.3	0.8	4.0
BS810	-	X	9250-9550	75	1.4	0.8	4:0
		tunable					

^{*} For protection of travelling wave tube amplifiers

TB CELLS									
TYPE NO	SERVICE TYPE	BANO	RESONANT FREOLENCY (MHz)	OPERATING POWER (KW)	MAXIMUM LOADEO Q	MAXIMUM V.S.W.R.			
BS310	CV6070	Χ	9375	5-200	6.5	1.1			

SOLID STATE WAVEGUIDE SWITCHES

(a suitable 'drive unit' BS402 is available from EEV)

TYPE NO.	BAND.	FREQUENCY RANGE (MHz)	BANO WIOTH (MHz)	ATTENUATION AT CENTRE FREQUENCY (db)	MAXIMUM PEAK PULSED LINE POWER (kW)	TYPICAL OPERATING VOLTAGE (V)	MAXIMUM OPERATING CURRENT (mA)
BS392	S	2925- 3075	150	0.25-25.0	0.5	0.85	30
BS460	X	8500 to 12000°	100	1.0-25.0	0.5	0.85	30

* Set to customers' requirements within this range

TR LIMITER CELL

TYPE NO.	SERVICE TYPE	BANO	FREQUENCY RANGE (MHz)	PEAK POWER (kW)	MAXIMUM V.S.W.R,	MAXIMUM INSERTION ŁOSS (db)	MAXIMUM RECOVERY TIME TO 3db (#s)	MAXIMUM LEAKAGE HIGH POWER SPIKE [erg/pulse]
BS814	CV6192	Х	9000-9700	200	1.3	0.8	3.0.	0.02

EEV can provide you with any type of TR & TB cell you want, whether your radars are marine, airborne or high power. The standard range, which also includes microwave switches for use in S- and X-band duplexer systems, covers narrowband, broadband and tunable types. If, however, you have something special in mind EEV can probably make that too. Details of the standard range are available on request.




ENGLISH ELECTRIC VALVE COMPANY LIMITED CHELMSFORD, ESSEX. TELEPHONE: 61777

WW-015 FOR FURTHER DETAILS

-AN IRON FOR EVERY PRECISION NEED!

NEW—Complete **Precision Soldering**



This kit—in a rigid plastic "tool-box" -contains everything you need for precision soldering.

- Model CN 15 watts miniature iron, fitted 3 bit.
- Interchangeable spare bit, ⁵/₃₂"
 Interchangeable spare bit, ³/₃₂"
- Reel of resin-cored solder
- Felt cleaning pad
- Stand for soldering iron Space for stowage of lead and plug

PLUS 36-page booklet on "How-to-Solder"

-a mine of information for amateur and professional.

From Electrical and Radio Shops, or if unobtainable locally apply direct to ANTEX LTD.



Grosvenor House, Croydon, CR9 1QE Telephone 01-686 2774



15 watts. Ideal for miniature and micro miniature coldering. Interchangeable spare bits available from 32/6 .040" (1 mm) up to $\frac{3}{16}$ " For 240, 220, 110, 50 or 24 volts.



18 watts. Ideal for miniature work on production lines. Interchangeable spare bits, $\frac{3}{32}$ ", $\frac{1}{8}$ ", $\frac{3}{16}$ " and $\frac{1}{4}$ ". For 32/6240, 220 or 110 volts.



20 watts. Fitted with $\frac{1}{4}$ bit. Interchangeable spare bits $\frac{3}{32}$, $\frac{3}{8}$, $\frac{3}{16}$. For 240, 220, 110 or 24 volts.



25 watts. Fitted with $\frac{1}{8}$ bit. Interchangeable bits $\frac{3}{32}$, $\frac{3}{16}$ and $\frac{1}{4}$. Ideal for high speed production lines. For 240, 220, 110, 24 or 12 volts.



40 watts. Fitted $\frac{5}{6}$ bit. Interchangeable bits $\frac{1}{4}$, $\frac{3}{16}$, $\frac{1}{6}$, $\frac{1}{32}$. Very high temperature iron. Available for 240, 42/6 220, 110, 24 or 20 volts.


Spare bits and elements for all models and voltages immediately available from stock.

Send for the 16-page ANTEX main catalogue


THE ANTEX DE-SOLDERING TOOL



Soldered joints can now be easily, speedily and neatly unsoldered. A selfcleaning nozzle, exclusive to the ANTEX De-Soldering Irons, sucks up molten solder into stainless steel catcher. Operates by compressed air from airline or standard foot-pump. Type ESS (25W) for 240, 220, 110 or 24 volts. Type GSS (18W) for 240, 220 or 110 volts. Price £4. 4. Od. De-Soldering Tool complete with footpump, as illustrated £4.19.6d.



Meter panel of specialists



Here at Anders there's a panel of meter specialists daily creating panels of special meters. And just special meters on their own. For equipment manufacturers, research organisations, nuclear energy establishments. For anybody, in fact, whose meter requirements are a little out of the ordinary, like non-standard calibrations. Or a lot out of the ordinary, like non-standard calibrations plus special modifications, plus . . . well, you name it. Creating specials is an important part of Anders Meter Service.

Manufacture and distribution of electrical measuring instruments and electronic equipment. The largest stocks in the U.K. for off-the-shelf delivery. Prompt supply of non-standard instruments and ancillaries.

Sole U.K. distribution of FRAHM vibrating reed frequency meters and tachometers.

New comprehensive catalogue available free to manufacturers and bona-fide engineers.

ANDERS METER SERVICE

Anders Electronics London · 103 Hampstead Road · London NW1 · Telephone Euston 1639

Ministry of Aviation Approved

DESIGNED FOR TODAY


TWO NEW MICROPHONES FROM AMPLIVOX



THE NEW TELEMIKE-

hand microphone for 2-way operation

- Transmits or receives on a single transducer
- High power performance
- Excellent speech quality
- Modern styling and attractive colour scheme
- Reliable switching



THE NEW ELITE-

high fidelity moving coil microphone

- High fidelity reproduction
- Full frequency coverage
- Rugged robust construction
- Modern appearance
- Available with single pole and double pole changeover

AMPLIVOX

MAKE SOUND SENSE

Ideal for use with dictating machines; telephone answering systems; tape recorders; conferences; radio telephones and pocket sets.

AMPLIVOX LIMITED, INDUSTRIAL DIVISION

Beresford Avenue, Wembley, Middx. · Phone: WEMbley 8991 · Grams and cables: Amplivox Wembley ww—018 FOR FURTHER DETAILS

VALUABLE NEW HANDBOOK O AMBITIO ENANE

Have you had your copy of "Engineering Opportunities"?

The new edition of "ENGINEERING OPPOR-TUNITIES" is now available—without charge to all who are anxious for a worthwhile post in Engineering. Frank, informative and completely up to date, the new "ENGINEERING OPPORTUNITIES" should be in the hands of every person engaged in any branch of the Engineering industry, irrespective of age, experience or training.

On 'SATISFACTION OR REFUND OF FEE' terms

This remarkable book gives details of examinations and courses in every branch of Engineering, Building, etc., outlines the openings available and describes our Special Appointments Department.

WHICH OF THESE IS YOUR PET SUBJECT?

ELECTRONIC ENG.

Advanced Electronic Eng. — Gen. Electronic Eng. — Applied Electronics — Practical Elec-tronics — Radar Tech. — Frequency Modulation —

ELECTRICAL ENG.

Advanced Electrical Eng. -Advancea Electrical Eng. —
Gen. Electrical Eng. —
Installations — Draughtsmanship — Illuminating Eng. —
Refrigeration — Elem. Electrical Science — Electrical
Supply — Mining Electrical

CIVIL ENG.

Advanced Civil Eng. — Gen.
Civil Eng. — Municipal Eng. —
Structural Eng. — Sanitary
Eng. — Road Eng. — Hydraulics — Mining — Water
Supply — Petrol Tech.

RADIO ENG.

RADIO ENG.
Advanced Radio — Gen.
Radio — Radio & TV Servicing — TV Eng. — Telecommunications — Sound Recording — Automation —
Practical Radio — Radio
Amateurs' Exam.

MECHANICAL ENG.

MECHANICAL ENG.

Advanced Mechanical Eng.—
Gen. Mechanical Eng.—
Diesel
Eng. — Press Tool Design —
Sheet Metal Work—Welding—
Eng. Pattern Making
Inspection — Draughtsmanship
Metallurgy — Production
Eng.

AUTOMOBILE ENG.
Advanced Automobile Eng. —
Gen. Automobile Bigs. —
Automobile Maintenance. —
Repair — Automobile Diesel
Maintenance — Automobile
Electrical Equipment — Garage Management.

WE HAVE A WIDE RANGE OF COURSES IN OTHER SUBJECTS IN-CLUDING CHEMICAL ENG., AERO ENG., MANAGEMENT, INSTRU-MENT TECHNOLOGY, WORKS STUDY, MATHEMATICS, ETC.

Which qualification would increase your earning power?

A.M.I.E.R.E., A.M.I.Mech.E., A.M.S.E., A.M.I.C.E., B.Sc.,

A.M.I.P.E., A.M.I.M.I., A.R.I.B.A., A.I.O.B., A.M.I.Chem.E., A.R.I.C.S.,

M.R.S.H., A.M.I.E.D., A.M.I.Mun.E., C.ENG., CITY & GUILDS,

GEN. CERT. OF EDUCATION, ETC.

BRITISH INSTITUTE OF ENGINEERING TECHNOLOGY

446A ALDERMASTON COURT, ALDERMASTON, BERKSHIRE

THIS BOOK TELLS YOU

- * HOW to get a better paid, mare interest-
- ing job.
 HOW to qualify for rapid promotion.
 HOW to put some letters after your name and become a key man . . , quickly and

- and become a key hist.

 A HOW to benefit from our free Advisory and Appointments Depts.

 HOW you can take advantage of the chances you are now missing.

 HOW, irrespective of your age, education or experience, YOU can succeed in any branch of Engineering.

 132 PAGES OF EXPERT

 CAREER-GUIDANCE

PRACTICAL EQUIPMENT

Basic Practical and Theoretic Courses for beginners in Radio, beginners in Radio, T.V., Electronics, etc. A.M.I.E.R.E. City & Guilds Radlo Amateurs' Exam., R.T.E.B. Certificate, P.M.G.Certificate, Practical Radio, Radio & Television Servicing, Practical Electronics, Electronics Engineering, Automation.

Automation.

INCLUDING TOOLS

The specialist Elec-tronics Division of B.I.E.T. NOW offers you a NOW offers you a real laboratory train-ing at home with practical equipment. Ask for details.

You are bound to benefit from reading "ENGINEERING OPPORTUNI-TIES," Send for your copy now-FREE and without obligation.

POST NO

TO B.I.E.T. 446A ALDERMASTON COURT, ALDERMASTON, BERKSHIRE.

3d. stamp if posted in an unsealed envelope.

B. E.T. ERING BNGINTUNTIES OPPORTUNTIES

Ш

LZ

OF

0

0

a.

0 9

Z

Or

Ш

ш

Z

()

Z

Ш

Please send me a FREE copy of "ENGINEERING OPPORTUNITIES." I am interested in (state subject, exam., or career).

WRITE IF YOU PREFER NOT TO CUT THIS PAGE

IS THE LEADING INSTITUTE OF ITS KIND IN THE WORLD

WW-019 FOR FURTHER DETAILS

The Marine etc Broadcasting (Offences) Act 1967



How it may affect you

Pirate Radio Stations operating off our coasts may, of course, be said to broadcast the type of entertainment enjoyed by a large number of listeners.

On the other hand, they can, and do, cause serious interference with stations already operating on internationally agreed wavelengths, not only in this country but abroad. Protests have come from all over Europe. They may also jam ship's radio and interfere with distress signals, shipping forecasts, gale warnings and other essential messages.

Action by Parliament

To deal with this situation Parliament passed the Marine etc Broadcasting (Offences) Act, which came into force on August 15, 1967. The full provisions of the Act may be studied by applying for further information at Her Majesty's Stationery Office. The following is a condensation.

The Act

It is an offence under the Act to participate in any way in the activities of pirate radio stations or ships. Briefly:

Apparatus: (1) operating or assisting in the operation of the broadcast apparatus (2) carrying or agreeing to carry the broadcast apparatus in a ship, or (3) supplying, maintaining, installing or repairing the apparatus.

Supplying: Carrying people or goods to and from such stations or ships, provisioning (food, etc.), delivering any other item required or the engaging of crew.

Broadcasts: Taking part in any broadcast from pirate radio stations as an announcer or performer; or in any other capacity.

Advertising: Finally, it is illegal to advertise by means of broadcasting from these stations, to create or supply any material (including scripts, tapes or other recordings) for such broadcasts; or to invite anyone else to do so.

The Penalties

The maximum penalties for all these offences are the same: TWO YEARS imprisonment or a fine to be determined by the Court, or both.

The Popular Music Programme

None of this is to ignore the fact that there are audiences for all kinds of popular music. And the new service to be provided by the B.B.C. from 30th September, 1967, will, the Government believe, meet the needs of these audiences.



Over 100,000 valves a year are initially stabilised by us for International Computors and Tabulators Limited.

After seven days and nights on the process jig illustrated, potential early failures which could destroy invaluable computor time have been eliminated.

Then follows rigorous mechanical and electrical selection, ending with a vital simulated "user" test.

Only Pinnacle agreed to tackle this job . . .


Just another facet of this Company's unique valve service to the electronics industry.

Pinnacle

PINNACLE ELECTRONICS LTD

ACHILLES ST. · NEW CROSS · LONDON S.E.14 Tel: 01-692 7285

getting a good start in life...



Let cathodeon provide you with a megacycle escort


(... anything from 1-140 motorcycles)

We at Cathodeon are very happy to sit back in our swivel chairs and let your orders for crystals drop into the mailbox day after day. It's a great life and doubtless has everything to do with our reputation for a first-class product and reliable delivery. But we know that, on occasion, you would also welcome some assistance in determining the optimum crystal specification for a new or unfamiliar application. That's where you can call on us again! If you're heading into strange territory, chances are Cathodeon have already mapped out the route and we'll gladly provide a megacycle escort to keep you on the right road.

Got the drift? Better 'phone Cathodeon now!—or write to the megacycle factory, Cathodeon Crystals Ltd., Linton, Cambridgeshire. Telephone: Linton 501. Telex: 81212. Cables: 'Quartz' Cambridge.

cathodeon

QUARTZ CRYSTALS · CRYSTAL FILTERS · CRYSTAL OVENS



WW-021 FOR FURTHER DETAILS

JACKSON

THE BIG NAME IN PRECISION COMPONENTS

Precision built radio components are an important contribution to the radio and communications industry. Be sure of the best and buy Jackson Precision Built Components.

MADE IN ENGLAND

Introducing the NEW TETFER VARIABLE CAPACITOR



- Miniature $\frac{3}{8}$ in. square, .5 maximum height. Low loss P.T.F.E. dielectric.
- 1500 V test.
- Low temperature co-efficient.
- Adjustable from above or below.
- Smooth. * Easy. * Precise. * Multiturn No locking required.
- 10pF swing, 2pF minimum. Low loss siliconed ceramic base.
- Has all the answers.
- More reliable than air.



No. 6/36 DRIVE

* 36-1 Slow drive and 6-1 Fast drive under one knob with co-axial control. *Scale calibrated 0-100 and provision for individual calibration. The unit consists of aluminium back plate, drive unit, scale, spare scale, transparent cover, hair-line pointer, escutcheon and knob. Fits in front of panel which may be any thickness up to in. (or more by providing longer screws).



It's reliable if it's made by Jackson!

Write for literature

(London) LTD. JACKSON BROS.

DEPT. W.W. KINGSWAY-WADDON CROYDON, CR9 4DG

Phone: Croydon 2754-5 (01-688) 'Grams: Walfilco, Croydon

WW-022 FOR FURTHER DETAILS

Wireless World

ENQUIRY SERVICE FOR PROFESSIONAL READERS

To obtain further details of any of the coded items mentioned in the Editorial or Advertisement pages of this issue, please complete one or more of the attached cards entering the reference number(s). Your enquiries will be passed on to the manufacturers concerned and you can expect to hear from them direct, in due course. Cards posted from abroad require a stamp. These Service Cards are valid for six months from the date of publication

PLEASE USE CAPITAL LETTERS

Pour obtenir tout renseignement complémentaire sur les produits mentionné dans les articles ou dans les pages publicitaires de ce numéro, nous vous prions de remplir une ou plusieurs des cartes ci-jointes en inscrivant le ou les numéros de réérence. Vos demandes de renseignement seront transmises aux fabricants intéréssés qui, en temps voulu, vous feront parvenir une résponse. Il est nécessaire d'affranchir les cartes postées à l'étranger. Ces cartes de service sont valides pendant six mois à patir de la date du publication.

PRIÈRE D'ECRIRE EN LETTRES MAJUSCULES

Weitere Einzelhelten über Irgendwelche Artikel, die auf radaktionellen oder Anzeigenseiten erschienen erhalten Sie, indem Sie eine oder mehrere der beigefügten Karten ausfüllen und die Kennummer(n) angeben. Ihre Anfrage wird an den Herste ler weitergeleitet, und Sie werden dann direkt von ihm hören. Karten, die im Ausland aufgegeben werden, müsen frankiert werden. Diese Service-Karten sind sechs Monate vom Ausgabetag gültig.

BITTE IN BLOCKCHRIFT AUFÜLLEN

Per ulteriori particolari in merito agli articoli menzionati nel testo o nelle pagine pubblicitarie di questo numero. Vi preghiamo di completare una o pi ù delle schede allegate citando il numero o i numeri di riferimento. La Vostra richiesta sarà inoltrata ai fabbicanti interesati che Vi risponderanno direttamente. Le schede dall'estero devono essere regolarmente affrancate. Questo scontrino di servizio é valido per sei mesi dalla data di pubbli-

SI PREGA DI COMPILARE LE SCHEDE STAMPATELLO

Con objeto de obtener más detalles de cualquiera de los articulos mencionados en las páginas editoriales o de anuncios de este número sirvase rellenar una o más de las unidas tarjetas citando el número o números de reterencla. Sus consultas serán transmitidas a los fabricantes interesados de quines tendrán noticias directamente a su debido tiempo. Las tarjetas enviadas desde el extranjero requieren franqueo. Estas tarjetas de servicio son validas durante 6 meses a parir de la fecha de publicacion.

SIRVASE ESCRIBIR CON LETRAS MAYUSCULAS

ANTIFERENCE CROSSHATCH AND DOT GENERATOR

Lowers the cost of every colour television receiver installation!

75 GNS

Approved and recommended by all leading T.V. manufacturers

An extremely robust unit incorporating standard components for easy service and maintenance.

also available
The Antiference
DEGAUSSING
COIL
£6-10s

It is an undisputed fact that without means of checking colour convergence you are just not in Colour TV11 Another fact: the Antiference Crosshatch and Dot Generator is the most complete and inexpensive unit for colour convergence checking! It enables any TV field engineer to install colour TV without fuss, in the shortest possible time, and independent of a colour Test Card signal. Avoid colour TV installation problems from the start by using the Antiference Crosshatch and Dot Generator.

625 and 405 line generation V.H.F. output channels 6 to 13 U.H.F. output channels 29 to 43 Crosshatch adjustable from 5 to 25 lines vertical and horizontal. WEIGHT 9 lbs.
DIMENSIONS 12in. × 7in. × 5in.
POWER CONSUMPTION 30W (220/250v. A.C.)
Patents pending.

EVERY FIELD ENGINEER NEEDS ONE-ORDER YOURS NOW!

Available from all ANTIFERENCE Distributors-Made by Video Circuits, Barnet, Herts.



ANTIFERENCE LIMITED AYLESBURY BUCKS

MICRO SWITCHES IMMEDIATE DESPATCH

611-T Delay Relay



approx. 40/= each,

dependent on quantity.

★ 2, 5, 15 & 25 secs. Delay.

15 amp. c/o micro-switch fitted

LARGE RANGE OF A.C. & D.C. COILS.

LATEST SYNCHRONOUS MOTOR & CLUTCH



OPERATIONS Instantaneous & Timed out 3 AMP contacts. Repeat Accuracy

 $\pm \frac{1}{2}\%$. 10 secs. to 28 Hrs. May also be used as impulse start and automatic reset.

approx. £9.15.0 dependent on quantity

Sub-Mini **Process Timer**

SYNCHRONOUS MOTOR & CLUTCH



Matchbox size frontal area Automatic re-set

* PLUG-IN OCTAL RASE INSTANTANEOUS

AND TIMED OUT 2 AMP CONTACTS RANGES: 10 SECS. TO 2 HOUR.

MAINS OPERATION

approx. £5.0.0 each.



AT-10

PNEUMATIC TIMER-delay relay

- ★ Fully adjustable up to 200 seconds. Fitted with 15 amp. S.P.D.T. switch.
- * One model provides delay after energise or delay after de-energise.

approx. £6.0.0 dependent on quantity.

PROXIMITY SWITCH-YL 2 GPA REQUIRES NO POWER PACK



★FOR BATCHING, CONVEYORS, MACHINE TOOL CONTROL, PACK-AGING, SORTING, etc.
★SENSES FERROUS OBJECTS OR PRESSURE TO OPERATE HEAO INCLUDES SOLID STATE SENSING + CONSTANT VOLTAGE CIRCUIT

OPERATES DIRECT FROM MAINS SUPPLY. approx. \$11.0.0 dependent on quantity.

NEW RANGE OF SLOW BREAK-& MAKE HEAVY DUTY PUSH-BUTTON SWITCH ACTUATORS. PANEL MOUNTING, TO BE USED WITH I to 4 D/P S/T SWITCH BLOCKS. COLOURED KNOBS. ALSO PUSH-ON/PUSH-OFF TYPES. SUITABLE FOR MACHINE TOOLS, MOULDING & PACKAGING MACHINES & CONTROL PANELS. FULL LITERATURE & DETAILS ON REQUEST.



* I MILLION OPS. 5 amp. c/o Sub-miniature Micro-switch.

2/5 each per 1,000

S5G

Buttons in six colours.

VAQ

★ 10 amp. c/o

Panel mounting.

PUSH BUTTON

4/2 each per 250.



C-5G3 LOW TORQUE PRECISION ROTARY COIN-OP. SWITCH * 10 MILLION OPS AMP TAGS.

8/8 each per 1,000 wires available 6d.

VV-15-1A



★ 15/10 AMPS. c/o ★ 100,000 ops.

1/8 each per 1,000

Single Throw 1/6 each

VV-5GW-1A44

LIMIT SWITCH WE 10 FNJ

- **★ 10 AMP 2 CIRCUIT**
- ★ 5 INCH FLEXIBLE **ACTUATOR** AS ILLUSTRATED FIVE OTHER STANDARD TYPES AVAILABLE AS LOW AS 44/- EACH.



V-10-1B

- * I MILLION OPERATIONS.
- ★ 10 amp. c/o.

* COMPARE OUR SPEC. & OUR PRICES WITH OTHER SIMILAR

Screw Terms. 2/2 each per 1,000 V-10-1A Solder Tags I/II each per 1,000

- LIGHT FORCE * 4 gms. Wire
- actuator. * Designed for
 - coin-operated mechanisms.

4/1 each per 1,000

U.L. APPROVED (Appr. No. 32667)

U.S. MIL. SPEC. ALWAYS AVAILABLE FROM STOCK

OMRON PRECISION CONTROLS (Dept. W.W.9)

313 Edgware Road, London, W.2

Tel.: Paddington 2370

Heathkit World-Leader RADIO · Electronic kits INSTRUMENTS .

The construction manual provided with the kit ensures successful assembly



Sin. WIDE BAND GENERAL-PURPOSE OSCILLOSCOPE, 10-12U

• "Y" sensitivity 10 mV. r.m.s. per cm. at 1 kc/s. • Bandwidth 3 c/s-4.5 Mc/s. • Frequency compensated input attenuator XI, X10, X100. T/B, 10 c/s-500 kc/s. in 5 steps.
• Two extra switch selected pre-set sweep frequencies in T/B range. • T/B output approx. 10 v. peak to peak. • Builtin IV calibrator • Facility for "Z" axis modulation • Electronically stabilised power supply • Power req. 200-250 v. A.C., 40-60 c/s., 80 watts • Fused • Front panel, silver and charcoal grey • Cabinet, charcoal grey, size 8 § x14-X17in. deep. Net weight 23lb. 56-page construction and operation manual.

Kit £35.17.6. Assembled £45.15.0

Attenuator and demodulator probes available as optional extras-



6in. VALVE VOLTMETER, IM-13U

Kit £18.18.0 Assembled £26.18.0 4; in. Valve Voltmeter-V-7A (not illustrated). Kit £13.18.6. Assembled £19.18.6

3in, PORTABLE GENERAL-PURPOSE SERVICE OSCILLOSCOPE, OS-2

• Modern styling, lightweight and compact size, make this the ideal 'scope for service man, laboratory technician, amateur radio enthusiast or hobbyist • "Y" bandwidth 2 c/s-3 Mc/s±3 dB. • Sensitivity 100 mV/cm • Push-pull vertical and horizontal amplifiers • Wide range time-base generator 20 c/s-200 kc/s in four ranges. • Automatic lock-in synchronisation • Mu-metal c.r.t. ■ Automatic lock-in synchronisation ● Piu-metal c.r.t. shield ● Printed circuit board construction ● Power req. 200-250 v. 50-60 c/s A.C., 40 watts ● Fused ● Front panel silver and charcoal grey. Size 5in, w.x7½in, h.x12in, deep. Weight: 9¾lb.



Kit £23.18.0 Assembled £31.18.0

GENERAL-PURPOSE SERVICE RF SIGNAL GENERATOR, RF-1U

 Ideal for the alignment and trouble shooting of RF, IF and audio circuits
 Large easy-to-read dial
 Pre-aligned coil and bandswitch assembly RF output of at least millivolts • 100 kc/s-100 Mc/s. fundamentals up to 200 Mc/s harmonics • 400 cycle audio signal with 4 v, output • Dimensions 9½in. wide × 6½in. high × 5in. deep.



Kit £13.18.0 Assembled £20.8.0 FM STEREO GENERATOR, IG-112E (not illustrated) Kit £42.0.0. Assembled £54.0.0.

See these and other Heathkit models in the FREE catalogue



44in. MULTIMETER MM-IU

• Sensitive, high quality 50µA 4½in, meter • 22 voltage, current and resistance ranges • Ranges A.C. and D.C. Volts 1.5. 5, 15, 50, 150, 500 and 1500, full scale. D.C. current, 150 microamperes, 15, 150, 500 milliamperes, 15 Amps • Resistance 0.2 to 20 M/ohms in three ranges • All 19% precision multiplier resistors for high accuracy • 20,000 ohm/volt D.C. and 5,000 ohm/v. A.C. sensitivities • Polarity reversing switch—eliminates transferring test leads. Dimensions: 7¾in. high x4½in. wide x4½in. deep. Batteries 1½ v. and 9v. (not supplied).

Kit £12.18.0 Assembled £18.11.6

Complete with test leads.

THE CAR RADIO TO COMPLETE YOUR MOTORING PLEASURE CR-I



Complete your motoring pleasure with this small, compact, high output unit. Superb long and medium wave entertainment whenever you drive. For 12v, positive or 12v, negative car earth systems.

8 latest semi-conductors (6 transistors, 2 diode circuit)
 Powerful output (4 watts) will drive two speakers.
 Styled to harmonise with most car colour schemes
 Supplied in two units, pre-assembled and aligned RF unit kit.
 £1.13.6

Total price kit (excl. LS)....£12.17.0 inc. P.T. L/speakers and accessories available as extras.

NEW! PORTABLE STEREO RECORD PLAYER, SRP-I

 Compact, economical stereo and mono ● Compact, economical stereo and monorecord playing for the whole family

■ Mains operated ● All "solid state" circuitry. Modern compact styling

■ Detachable second loudspeaker gives optimum stereo effect ● Automatic playing of 16, 33, 45 and 78 rpm records

■ Suitcase portability ● Two 8in. x Sin. speakers ● Controls: Volume, Balance and Tone Dimensions: overall 27in. wide x 14% in. high x 7\frac{1}{2} in. deep.



Kit £27.15.0 Assembled price on request.

"OXFORD" LUXURY TRANSISTOR PORTABLE UXR-2

This superb transistor radio is the ideal domestic or personal portable Medium and Long Wave receiver © Solid leather case and handle © Easy-to read tuning scale © Extra large loudpseaker. Push button L, MW and tone © 10 semi-conductors (7 transistors plus 3 diodes) © Sockets for personal earphones, tape recorder, car aerial © Internal 9-volt battery (not supplied) lasts for months © Latest printed circuit techniques © Comprehensive, easy-to-follow, fully illustrated Instruction Manual. This superb transistor radio is the ideal domestic



Total price kit £14.18.0 inc. P.T.

Prices quoted are Mail Order, and include free delivery in U.K.
Retail prices slightly higher.

DEPT. WW.10, GLOUCESTER, ENGLAND

Member of the Schlumberger Group including the Heath Company

MANUFACTURERS OF THE WORLD-FAMOUS EASY-TO-BUILD ELECTRONIC KITS

See all these models, and many more... in the latest HEATHKIT Catalogue

LOW-COST TRANSISTOR STEREO AMPLIFIER, TS-23



Incorporates all the essential features for good and other sources of the essential reatures for good quality sound reproduction from record, radio and other sources of 16 transistor, 4 diode circuit of Good frequency response of 3 watts r.m.s. (15 ohms) each channel of position selector switch easily handles your record, radio or tape inputs—stereo or mono of Separate controls provide here been tables to the server services.

vide bass boost, treble cut, amplifier balance and volume • Printed circuit board construction • Compact, slimline styling • Measures 3\foin. hlgh x 13in. wlde x 8in. deep • Beautiful walnut veneered cabinet (optional extra) • Attractive Perspex front panel.

KIT £17.15.0 (less cabinet)

Walnut veneered cabinet £2/5/- extra.

THE AVON COMPACT MINI SPEAKER SYSTEM



The ideal compact system for bookshelf or other The ideal compact system for bookshelf or other small spaces of \$\frac{1}{2}\tilde{1

● Fast, easy assembly ● Gives best possible performance relative to smallest possible size ● Frequency response 50 c/s-19,000 c/s. ● Size: 7½in. wide x 13½in. high x 8½in. deep. Comprising: Walnut veneered cabinet kit £8/18/-. Loudspeakers and cross-over network kit £4/18/- incl. P.T.

TOTAL PRICE KIT £13.16.0 incl. P.T.

NEW! TRANSISTOR AM-FM STEREO TUNER, AFM-



■ 18 Transistor, 7 diode circuit ● AM-LW/MW, FM
Stereo and FM Mono tuning ● Automatic stereo
indicator light ● Stereo phase control for maximum
separation, minimum distortion ● Automatic frequency control for positive "lock-in" tuning ● Automatic gain control for even, steady volume ● Preassembled and aligned "front end" FM unit ●
Exparate AM and FM printed circuit boards ● Selfpowered ● Low-silhouette styling—matches AA-22U amplifier ● Handsome
fully finished walnut veneered cabinet, available as optional extra. Comprising:
AFM-2T RF Tuning Heart kit £7/17/6 incl. P.T., AFM-2A IF Amplifier and power
supply kit £24/9/6.

TOTAL PRICE KIT £32.7.0 incl. P.T. Optional extra: Walnut veneered cabinet £2/5/- extra

TRANSISTOR FM STEREO TUNER, TFM-IS

(Mono version TFM-IM available)

(Mono version IPM-IPI available)

14 transistor, 5 diode circuit for cool instant operation • Mono TFM-IPI and Stereo TFM-IS models available • Automatic frequency control • Stereo phase control to maximise stereo separation, minimise distortion • 4-stage IF section ensures high sensitivity and selectivity • Filtered outputs for direct "beatfree" stereo recording • Automatic stereo indicator light • Prealigned, preassembled "front-end" tuner and one circuit board for fast, simple assembly. Cabinet £2/5/- extra. Comprising: TFM-TI RF Tuning Heart Kit, £5/16/- incl. P.T., TFMA-IM (Mono) IF Amplifier, Fower supply £15/3/-. Kit or TFMA-IS (Stereo) IF Amplifier, Power supply £19/2/- Kit



TOTAL PRICE KIT (Stereo) £20.19.0 incl. P.T. TOTAL PRICE KIT (Mono) £24.18.0 incl. P.T.

Optional extra Walnut veneered cabinet £2/5/- extra.

All models must perform to published specification when assembled in accordance with the instruction manual. ALL MODELS COVERED BY MONEY BACK GUARANTEE.

BERKELEY SLIM-LINE SPEAKER SYSTEM

 Specially designed to obtain optimum performance from the slim elegant cabinet . Beautiful walnut veneered, fully finished cabinet

Makes attractive addition to any room Stood on end only uses 17in. x 72in. of floor space . Two specially designed loudspeakers give adequate power handling for most applications • 12in, low resonance unit and 4in. Mid/High frequency unit, covers 30-17,000 c/s. • Build it in an evening Professional attractive styling
 Use one for mono and a pair for stereo . Outstanding performance at a low price . Shelf or floor standing • Use vertical or horizontal • Designed to harmonize with modern or traditional decor.

KIT £19.10.0 Assembled £24.0.0

LOW-COST SPEAKER SYSTEM SSU-I (not illustrated)

 Build it yourself in an evening
 All wooden parts accurately pre-cut, drilled and sanded • Wide frequency response • Two specially designed loudspeakers • Hi-Fi on a budget • Glue, sandpaper, etc. are included in kit • Use one for mono, two for stereo . Finish it to match your own furnishing . 16 page instruction manual • 7in. or 15in. legs optional extra 14/6 • Use vertical or horizontal.

KIT £11.17.6 (less legs)

LOW-COST SHORTWAVE RECEIVER, GR-64E

• 4 bands—3 short wave bands cover I Mc/s
to 30 Mc/s, plus 550 kc/s to 1,620 kc/s AM
broadcast band • Built-in 5in. permanent
magnet speaker for a big, bold sound • Illuminated 7in. slide-rule dial with extra logging
scale • Easy to read lighted bandspread tuning
dial for precise station selection • Relative
signal strength indicator aids pin-point station
tuning • 4-valve superhet circuit plus two
sillcon dlode rectifiers • Variable BFO control for code and SSB transmissions
• Built-in external antenna connections • Built-in AM rod antenna • Fast,
simple circuit board construction assures stability • Handsome "low-boy" styling
—charcoal grey cabinet, black front panel, and green and white band markings



—charcoal grey cabinet, black front panel, and green and white band markings

• Headphone jack for private listening. Power requirements: 115, 230 v. 50-60 c/s

A.C. 30 watts. Dimensions: 13\frac{1}{2}in. wide x 6in. high x 9in. deep.

KIT £19.19.0 Assembled £24.19.0

GENERAL COVERAGE RECEIVER, GG-IU (not illustrated)

● Powerful IO transistor, 5 diode circuit ● Tunes 580 to 1,550 kc/s and 1.69 to 30 Mc/s in five bands ● Bandspread on all bands ● Fixed-aligned ceramic IF transfilters for best selectivity ● Pre-assembled and aligned "front-end" for fast, easy assembly ● Built-in 6in, x 4in. speaker ● Tuning meter for pin-point tuning ● Completely self-contained for portability.

KIT £37,17.6 Assembled £45,17.6



NEW! FREE CATALOGUE

Now with more Kits more colour. Fully describes these models along with over 150 models for Stereo/Hi-Fi, test and laboratory instruments, amateur radio gear, intercom, radio educational kits. Includes helpful information on Hi-Fi in your home and planning your Hi-Fi system. Mail coupon or write Daystrom Ltd., Dept. WW10 Gloucester

WHEN IN LONDON VISIT THE HEATHKIT CENTRE 233 TOTTENHAM COURT ROAD, W.I

Open Mon.-Fri. 9 a.m.-5.30 p.m. Sat. 9 a.m.-1 p.m.

HEATHKIT

To: DAYSTROM LTD., Dept. WW-10, Gloucester. Tel.: 20217.

Enclosed is £.....post paid U.K. only.

Please send model(s).....


Please send me FREE Heathkit Catalogue.

NAME

Prices and specifications subject to change without notice.

22

WW-027 FOR FURTHER DETAILS



the great relay muddle is over!

Anybody who ever needed a relay is only too familiar with The Great Relay Muddle. Finding the right relay has usually been strictly needle-in-haystack. There are so many different parameters involved in even the simplest type, you hardly knew where to start looking or when to stop.

Now The Great Relay Muddle is over. Finished. Simply because the boys at Keyswitch tried putting themselves in your shoes, and got corns. So they stopped developing the best relays in the business, just long enough to develop the remarkable new Keyswitch Magic RelayFinder.

The Keyswitch Magic RelayFinder solves the needlein-haystack problem by letting you put the needle in the haystack yourself—provided it's the Keyswitch Magic Haystack (an edge-punched data-card set). Each of these unique new cards carries the basic printed matter you'd find on the product data-sheet for a different Keyswitch relay model, plus information-retrieval coding that gives you quick access to over a million different relay configurations. A few jabs of the needle into the holes corresponding to whichever parameters concern you most, and up come just the specs, price, delivery and other data you need.

FREE

A Keyswitch Magic RelayFinder is yours free on request—including data-cards, needle, handy wallet and the automatic service that up-dates your data-cards as new and advanced Keyswitch relays are introduced. So ask for yours today, and put The Great Relay Muddle out of your life forever.

Keyswitch Magic RelayFinder

data-cards are copyright, and cannot be reproduced in whole or in part without the specific written permission of Keyswitch Relays Limited. KEYSWITCH

RELAYS

Keyswitch Relays Ltd • 120 Cricklewood Lane • London NW2 Telephone: 01-452 3344 • Telex: 262754

MAGNETIC RECORDING

TYPE "A"



Standard I/2 track, Record/Playback and Erase Many special versions can be made to customers' requirements such as narrow track—raised track—or cut-away for cine use, Ideal head for dictating machines, etc, Size \$in, dia. by \$in. long. The round body makes for easy azimuth adjustment and takes up a minimum of space. Head has internal screen and fly leads for easy wiring

TYPE "R"



Size is Ts in. square at the front with body \$in. dia. by \$in. long. Curved front \$\frac{1}{2}\$ in. adius. This head is available in a wide range of Record/Playback impedances. Also available as Erase. This novel design possesses many advantages over comparable types — higher output — lower losses—extremely good H.F. response—very low noise pick up—has internal mumetal screen. Round body aids mounting arrangements—easy azimuth alignment.

TYPE "DR"



Exactly as Type R except body is $\frac{1}{16}$ in, square along its length providing simple mounting arrangements. The Erase versions of R and DR types are double field heads. These are not just double gaps but two Erase heads in one, giving better than 60dB erasure of a saturation (+6dB on full record level), 1 k/c recording at $3\frac{3}{4}$ i.p.s.

TYPE "X"



1/1 — 1/2 — 2/2 and 2/4 Heads for in, tape. Record/Playback and Erase Heads for high quality tape recorders. Size only in, cube and available in a whole range of impedances. Excellent HF performance, efficient screening and very low crosstalk are features of the R/P head. Mounting brackets are available for twin or triple head assemblies.

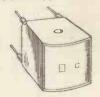
TYPE "T"




Built into a deep drawn mumetal case ensures complete shielding. Type T is the protruding pole type with special narrow track (as narrow as .002in.) and can be made as a Record/Playback or Erase Head, or combined Record / Playback / Erase Head, or even Record/Playback and self-oscillatory Erase Head. The Erase track can be made wider than the R/P track on the Combo Head, a fully screened lead is incorporated as part of the head.

SINGLE TRACK COMBO TYPE "X"

Designed as a combined Record/ Playback/Erase Head for the commercial market, such as telephone answering machines. Built into ‡in. cube deep drawn mumetal case it incorporates the R/P features of R-Type head. The Erase track is made wider than the R/P track to ensure complete erasure and to overcome machine to machine alignment tolerances.



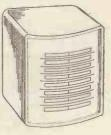
TYPE "Z"



nos

MULTITRACK

Available to special order in Two-Four-Eight or Sixteen tracks, or to specification. These tracks are located by precision machined slots and track dimensions and positions remain consistent. The track' to fixing base dimensions are held to tight limits and any tolerances are non-cumulative as each track is indexed from the base. Special purpose optical equipment ensures a high order of accuracy in the alignment of the head halves. Erase heads, identically sized to the R/P head are available to special order.



TYPE "W" ERASE

Designed especially for the Cassette Type Recorder using .15in. wide tape. Built-in tape guides are a feature of this head. The Standard type now in production is ‡-track but a compatible Stereo version will soon be available. The high Q factor of Type W Erase gives maximum economy in battery applications.



TYPE "W" R/P.

The Record/Playback Head for Cassette Recorder incorporated in a deep drawn mumetal case ensuring complete screening. As an integral part of the head the mounting plate is of tempered Beryllium copper to provide a simple azimuth adjustment. The winding is centre tapped to give the option of presenting a lower impedance to bias and signal sources during recording.



BY

MARRIOTT MAGNETICS LTD.

Waterside Works, Ponsharden, Penryn, Cornwall.

Phone Penryn 3591/3363. London Office: Phone Wembley 7493

SPECIALISTS IN ALL TYPES OF HEADS FROM THE ECONOMY MASS-PRODUCED ARTICLE TO THE VERY HIGH QUALITY PROFESSIONAL HEAD FOR SOUND RECORDERS AND COMPUTERS. OUR TECHNICAL KNOWLEDGE MAKES IT POSSIBLE TO DEVISE, PLAN AND PRODUCE THE MOST VERSATILE RANGE OF HEADS IN BRITAIN—FOR EITHER TAILORMADE OR MASS-PRODUCED DEVICES IN ALL DIVISIONS OF RECORDING.

RE-CREATES THE FINER SHADES OF ORIGINAL SOUND

To re-create faithfully the finer shades of original sound, stored as complex mechanical patterns in the micro-grooves of modern records, calls for a cartridge in the precision instrument class. Goldring engineers have spent two years developing such a cartridge . . . the Goldring "800" Free Field Cartridge. At a comparatively modest cost this cartridge rivals the finest in the world, whilst at the same time guaranteeing the complete reliability for which the name "Goldring" has stood for sixty years in record reproduction.

GOLDRING "800" FREE FIELD STEREO CARTRIDGE £12.7.6

SPECIFICATION

Frequency Response Sensitivity Separation

Load Compliance Stylus Effective Tip Mass Tracking Weight Head Weight Vertical Tracking Angle Mu Metal Shield for hum protection.

Magnetic-(Free Field) 20 Hz—20 kHz 1 mv. per cm/sec. 25dB at 1kHz and nowhere less than 15dB 100k—47k/ohms 20 x 10—6 cm/dyne 0.0005" diamond replaceable 1-3 grms. 8 grms.



GOLDRING MANUFACTURING CO. (GREAT BRITAIN) LIMITED 486-488 High Road, Leytonstone, London, E.11

RING800 FREE FIELD STEREO CARTRIDGE



WW-030 FOR FURTHER DETAILS

TOELECTRONICS from PROOPS

These new devices offer features which can be exploited in an extremely wide field of applications. These outstanding modulation and switching capabilities, coupled with completely solid state circuit design and small physical size make them ideally suited to such purposes as short distance speech and data links, remote relay controls, safety devices, burglar alarms, batch counters, level detectors, etc.

TYPE MGA 100 General Purpose Gallium Arsenide Light Source

A filamentless, Gallium Arsenide infra-red emitter, only 5.54 mm. dia. and 8.1 mm. long. Features a robust cylindical package coaxial with the beam, facilitating optical alignment and heat-sinking.



MAX RATINGS

Forward current IF max*, D.C	400mA
Forward peak current IF max* (pk)	6A
Power dissipation*	600mW
Derating factor for Tamb greater than 25°C* 7	1.5mW/°C
Reverse voltage VR3 max	1-0V
*When mounted on an aluminium heat sink lin. x +	in X +in-

Supplied complete with suitable lenses, full Technical Data and Application Sheets, including Line of Sight Speech Link.

Type 30F2 Micro-miniature Infra-Red Detector

Extremely small photo diodes of silicon NPN passivated planar construction and suitable for Punched Card Readers, Counters, Film Sound Track, etc.

DEMONSTRATIONS.

of these devices functioning as a speech link are now being given at our only address

52, TOTTENHAM COURT ROAD, LONDON, W.I.

TYPE MSP3 Solid State Photo Receiving Device An ultra-sensitive infra-red and visible light detector, this device is a complete silicon photo-electric receiver with a peak spectral response at 9500Å. Size only 6.4 mm. dia. and 25.4 mm. long, yet absolutely complete, the device will generate sufficient power to drive an external relay. Chiefly intended for use in optical links based on Gallium Arsenide Light Sources, they are equally suitable for systems based on visible light. Features a robust cylindical package coaxial with the incident light facilitating optical alignment and heat-sinking.

MAX RATINGS

Total dissipation	100mW
(in free air, Tamb = 25°C)	2mWI°C
Output Current Intensity	
Voltage	25V
Operating Temperature from -30° to	+125°C

Supplied complete with suitable lenses, full Technical Data and Application Sheets, including Line of Sight Speech Link,

each post free

Supplied complete with suitable lenses, full Technical Data and Application Sheets, including Line of Sight Speech Link.

post free

THESE NEW SOLID

RCA TRIACS Type 40432

Intended primarily for phase control of A.C. loads in light dimming, universal and induction motor control, heater control, etc., these gate controlled fullwave A.C. silicon switches, with integral trigger, switch from a blocking state to a conducting state for either polarity of applied voltage with positive or negative gate triggering. Suitable for applications

requiring a repetitive peak off-state voltage of up to 400V and an rms on-state capability of 6A at a case temperature of +75°C. Controls 1440W at 240V

- Integral triggering-no additional triggering components required.

- Direct soldered internal construction—assures exceptional resistance to fatigue.

Supplied complete with full Data 15 each post free





INTEGRATED CIRCUIT RCA—CA 3020 AF POWER AMPLIFIER & PRE-AMPLIFIER (or servo-amplifier)


The RCA-CA 3020 is an integrated-circuit, Multistage, Multi-purpose AF Power Amplifier on a single monolithic silicon chip, providing a stabilized directcoupled amplifier, performing pre-amp., phase inverter, driver and power output functions without transformers, and with one power supply, suitable for sound, communications and control systems.

Frequency response: flat 40Hz to above 2MHz.
35mV input for 150mW output with 6V d.c. supply. Harmonic distortion
1%. Max. output with 9V d.c. supply, 550mW.

Supplied complete with full Data and 42/- each post free

ALL ILLUSTRATIONS ARE ACTUAL SIZE

52 Tottenham Court Road, London, W.1. Telephone: LANgham 0141 (01-580 0141)



CREI CAN BE YOUR EDUCATIONAL

to an exacting, exciting and rewarding career. Why? Because CREI offer the most up-to-date home study programmes closely related to the problems of Industry and including the latest technological developments and advanced ideas.

No standard text books are used—these are often 2 years out-of-date when printed.

CREI Lesson material contains certain information not published elsewhere—is kept up-to-date continuously. (Over £50,000 is spent annually in revising text material.)

Step-by-step progress is assured by the concise, simply written and easily understood lessons.

Each programme of study is based on the practical applications to and specific needs of the Electronics Industry.

CREI PROGRAMMES ARE AVAILABLE

Electronic Engineering Technology Industrial Electronics for Automation Computer Systems Technology Nuclear Engineering

Mathematics for Electronic Engineers Television Engineering Radar & Servo Engineering

City & Guilds of London Institute: Subject 49 and Advanced Studies Subject No. 300. Over 40 years of experience—20,000 students now taking CREI courses throughout the World.

CREI THE EDUCATIONAL LADDER TO SUCCESS

C.R.E.I. (London) Walpole House, 173-176 Sloane Street, London, S.W.1.

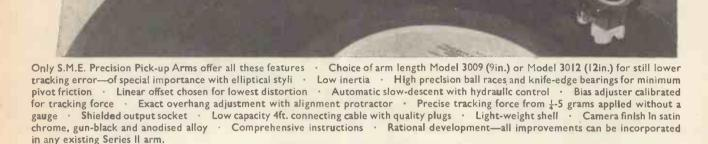
WW-032 FOR FURTHER DETAILS

POST THIS COUPON TODAY

PLEASE SEND ME (FOR MY INFORMATION AND ENTIRELY WITHOUT OBLIGATION) FULL DETAILS OF THE EDUCATIONAL PROGRAMMES OFFERED BY YOUR INSTITUTE
NAME
ADDRESS
PI PAYANUMAN PUNPANPANPANPANPANPANPANPANPANPANPANPANPAN
ELECTRONICS EXPERIENCE
C.R.E.I. (LONDON) (DEPT. WW101 WALPOLE HOUSE, 173/178 SLDANE STREET, S.W.1.



The best pick-up arm in the world



SME LIMITED

For sales and service ring Steyning 2228

• STEYNING • SUSSEX • ENGLAND

WW—033 FOR FURTHER DETAILS



THERE IS A SHURE ANSWER TO EVERY SOUND PROBLEM

COMMUNICATIONS

Controlled magnetic hand microphone providing a clear, crisp, natural voice response of high intelligibility. Rugged and dependable, ideally suited for outdoor - indoor public address and communications. Frequency response 200 to 4,000 cps. High impedance and high output.





Dynamic microphone for studio and location work. Cardioid directivity. Effectively rejects background noise and provides natural dialogue or vocal music pickup. Also suitable for scoring.

Perfectly balanced and dependable under all operating conditions.





AMATEUR RADIO

Designed for radio communications, providing optimum performance from single sideband transmitters as well as AM and FM units. Response cuts off sharply below 300 cps and above 3,000 cps, ensuring maximum speech intelligibility and audio punch to cut through noise and interference.





PROFESSIONAL ENTERTAINER

Dynamic microphone with an effective filter to protect against wind and "pop". Features fine reproduction of music and voice. Ideal for use with high quality sound systems and tape recorders. Eliminates squeal caused by feedback and overcomes poor acoustic conditions, indoors or outdoors,





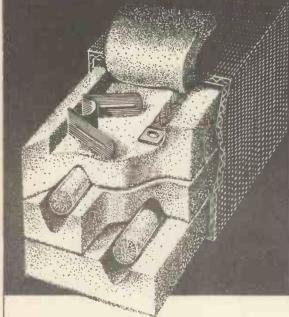
SHURE

Setting the world's standard in sound.

Shure Electronics Limited, 84 Blackfriars Road, London SE1. Tel: WATerloo 6361

WW—035 FOR FURTHER DETAILS

TRANSIT PACK



Prevention is better than claim. Even your most fragile apparatus will arrive intact when packed in Foamair. A flexible urethane, Foamairgives complete protection against vibration and shock.

The illustration shows a highly successful transit pack designed for exporting brittle furnace elements to Russia. Commissioned by Morganite Electroheat Limited, the bespoke pack was repeatedly tested at the prototype stage: complete consignments survived fourfoot drop tests on to concrete.

As it can be cut or profiled to any shape, let us tailor Foamair to your product. If you cannot risk sending it, we'll arrange to have it collected. Then we'll safely consign it back to you packed in Foamair.




21 West Ferry Road, Millwall, London, E.14. Telephone: EASt 5665 (4 lines) Member of the Kayfoam group of companies

WW-036 FOR FURTHER DETAILS

MINI-POWER RELAYS EX STOCK

DELIVERED IMMEDIATELY



Screw-Fix type, 2, 3 & 4 pole. Quick-change plug-in type 2 & 3 pole, 12 & 24 VDC, 100 & 240 VAC. Ex Stock: others on quick delivery.

Little space required: Screw-Fix 1.7 sq. in., Quick-Change 2.0 sq. in. King size switching: Screw-Fix 2 KVA, Quick-Change 1.5 KVA. 10 million operations (proof tested on 27 million).

3000 TYPE RELAYS EX STOCK

Ex Stock specially manufactured to meet general purpose requirements, or to your specifications in 14-28 days.



Plug-in 3000 Type (Illustrated)
Plug-in version of 3000 and K3000 series:—Coils
and contacts to G.P.O./R.C.S. and variations:
Standard contact insulation is 250V working:
400/750V also provided: Bases available exstock for immediate production: Relays changed
in seconds avoiding stoppages. Approx. dimensions: 4½in. x 3in. x 1½in.

600 and K600 series

Miniaturised 3000 Type with similar but restricted specification: Requires only £in. chassis space (twelve in same length as nine 3000 Type): l or 2 coils: 1 to 6 contact units (14 springs max.)

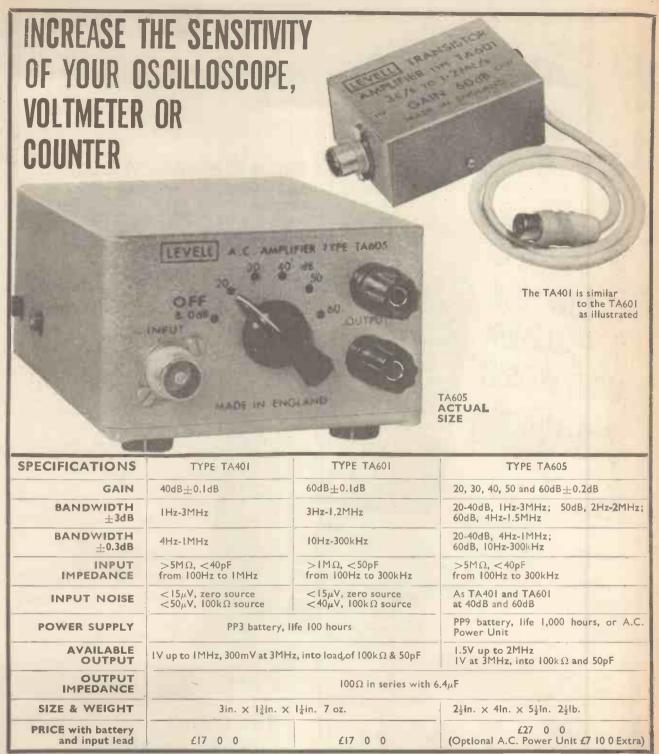


APPROVED BY E.I.D., A.R.B., C.E.G.B., ADMIRALTY, ETC.

A.D.S. RELAYS LTD.

97, ST. JOHN STREET, LONDON, E.C.1. Telephone: 01-253 3393

WW-037 FOR FURTHER DETAILS





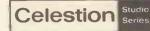
Fully detailed leaflets are available on our complete range of portable instruments.

LEVELL ELECTRONICS LTD.

PARK ROAD, HIGH BARNET, HERTS.

Telephone: 01-449 5028.

WW-038 FOR FURTHER DETAILS



loudspeakers for the perfectionist


-for high fidelity

Write for Catalogue No: RCS 2002

Rola Celestion Ltd.

Ferry Works, Thames Ditton, Surrey, England. Telephone: 01-398 3402 Telex: 266135

WW-039 FOR FURTHER DETAILS



Hi-Q LOW LOSS PRECISION LIGHT-WEIGHT

Freq M/cs5·0

Suppliers to: H.M. Govt., Industry, Laboratories

and Universities throughout the world.

WW-040 FOR FURTHER DETAILS

A series of precision, air spaced inductors, available in diameters from 3" to 3" and a wide range of inductances.

are the only complete range of air-spaced precision inductors available today on short delivery. Specials to specification can be supplied and prototype samples are available to designers.

Brochure giving data of types/inductance—capacity-frequency on request.



CODAR RADIO COMPANY

Bank House · Southwick Square Southwick · Sussex 'phone · Southwick 3149



loudspeakers for the perfectionist

—for radio and television

Write for Catalogue No: RCS 160

Rola Celestion Ltd.

Ferry Works, Thames Ditton, Surrey, England. Telephone: 01-398 3402 Telex: 266135


WW-041 FOR FURTHER DETAILS



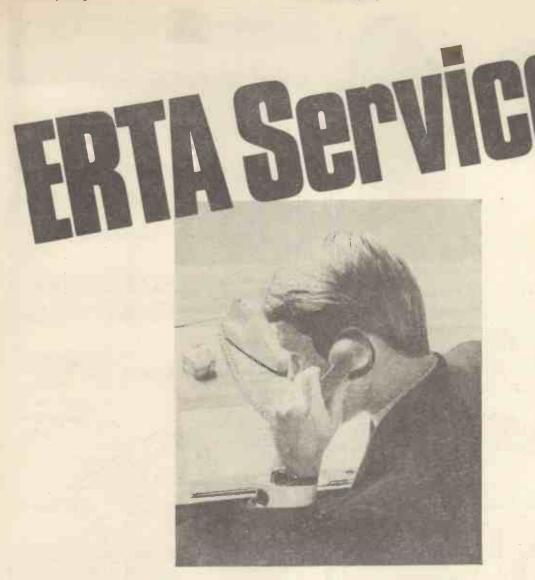












ERTAS, or to give its full title — the Ever Ready Technical Advisory Service, is a specialised branch of the Ever Ready Organisation. Its aim is to help the portable appliance manufacturer to get the best possible performance from battery-operated products.

ERTAS is supported by highly specialised Research Scientists at Ever Ready's Central

Research Laboratories. Ever Ready welcomes you to take advantage of this department's far reaching technical services which ensure that the correct battery is selected for your particular requirement.

Up-to-date technical information on our latest products is available on request.




Write to Mr. S.H.Dear. Technical Sales Manager
Write to Mr. S.H.Dear. Technical Sales Manager

(GB) L.H. IITED

(GB) L.H. IIT

GD972



Celestion POWER

loudspeakers for the perfectionist

—for guitars and organs

Write for Catalogue No: RCS162

Rola Celestion Ltd.

Ferry Works, Thames Ditton, Surrey, England.

Telephone: 01-398 3402

Telex: 266135

WW—043 FOR FURTHER DETAILS

EDDYSTONE COMMUNICATION RECEIVERS

For the professional or Amateur user who likes the Best.



840C £66

HIRE PURCHASE TERMS

Model	Cash Price	Deposit	12			24 mthly. of	
EC10	£53	£18	£3	28	£55 12 0	£1 13 6	£58 4 0
840C	£66	£22	£3	18 7	£69 3 0	£2 1 11	£72 6 0
EB35	£60 6 3	£20 6 3	£3	118	£63 63	£1 18 4	£66 63
940	£133	£45	£7	178	£139 12 0	£4 4 4	£146 40
EA12	£185	£62	£11	40	£194 40	£5 17 11	£203 10 0

CARRIAGE PAID



SEND 6d STAMP FOR LITERATURE TO

The Eddystone
Specialists

SERVICES LTD.

LIVERPOOL, 4

ESTAB. 1935

WW-044 FOR FURTHER DETAILS



JOHN SMITH LTD.

209 SPON LANE WEST BROMWICH STAFFS TELEPHONE: WES 2516 (3 lines) WOODS LANE GRADLEY HEATH WORGS. TELEPHONE: CR 69283 (3 lines) WW—045 FOR FURTHER DETAILS



9

R40

Celestion PA loudspeakers for the perfectionist

-for public address

Write for Catalogue No: RCS142

Rola Celestion Ltd.

Ferry Works, Thames Ditton, Surrey, England.

Telephone: 01-398 3402

Telex: 266135



Take a tone

gamerator 1.
incorporating
L.C. esculator
and emitter
follower, and
available at
3.1. Franceios

120 Hz ament

two band-pass filters...
available for 31

centre frequencies with an insertion loss less than 5db

a tone detector...

with built-in amplifier, rectifier and it switching and an electronic switch... (optional) incorporating two separate witches independently controlled by current or

voltage sources—

COMPLETE SYSTEM and you've got a one-way channel of a low-cost, emote control or signalling system!

Could it be simpler?

Four miniature transistorised units which enable you to build up your own remote control or telegraph system.

Up to 31 channels in the 540 to 4,000 Hz range.

Suitable for wire or radio link.


Plug into standard type-3,000 relay bases or our universal chassis.

Low pass filter (2.7 or 2.3 kHz) just added to the range.

Hybrid and line transformers available. Off-the-shelf delivery for common types. Want to know more? Just write to:

The Plessey Company Limited AT & E (Bridgnorth) Division Bridgnorth, Shropshire, England

Telephone: Bridgnorth 2521 Telex: 33373



PLESSEY

Electronics


WW-047 FOR FURTHER DETAILS



PE(RT)6A

B

audiosuite BY GOODMANS



Take a 'top-flight' amplifier, choose your loud-speaker from a quality-proven High Fidelity range, add a Tuner designed and built by experts and a Record Player guaranteed by Goodmans and there you have it—the most compact, adaptable, handsome and the most technically advanced audio system in the world. This is the AUDIO SUITE—by GOODMANS.

Ignore if you will, the handsome appearance, the compactness, the versatility of the Audio Suite. Judge it on the specification and performance alone.

Send for full technical details included in the

Goodmans High Fidelity Manual. When you've read all about it—go and see it in the flesh and listen to a demonstration. Judge for yourself the simple sophistication of the controls and facilities, see how easy they are to use.


The Audio Suite is made up of:—Maxamp 30 Stereo Amplifier, Stereomax AM/FM Stereo FM Radio Tuner, MT1000 precision Record Player complete with arm and cartridge. Add to these a pair (for stereo) of the M-range loud-speakers—to *your* choice (these are—MAXIM, MEZZO and MAGNUM)—and you are 'away' with the finest set of audio equipment made.

Choose from the outstanding Goodmans range of High Fidelity products—and be sure of the best money can buy. See your Goodmans dealer or send the coupon for your copy of Goodmans High Fidelity Manual.

AUDIO SUITE PRICES
MAXAMP 30 £49.10.0
STEREOMAX £60+£11.18.3, P.T. inc. Surcharge
MT1000 £49.2.0+£8.13.3. P.T. inc. Surcharge
MEZZO II £28.7.0
or MAXIM £15+£2.15.7. P.T. inc. Surcharge
or MAGNUM-K £36.15.0
Audio Suite units are finished in Teak or Walnut to order.

FREE Please send me a free copy of Goodmans High Fidelity Manual and the name and address of my nearest Goodmans dealer.
Name
Address
ww/10

GOODMANS LOUDSPEAKERS LTD · AXIOM WORKS · WEMBLEY · MIDDX. Tel: 01-902 1200



20,000 Qunder DG

Taylormeter 127A Puts High Sensitivity and 26 Ranges in Your Pocket

The Taylormeter 127A is the first pocket-sized British multimeter to bring you 20,000 ohms per volt on d.c. ranges (1000 Ω/V a.c.), plus resistance measurements up to 20 $M\Omega$ on internal batteries. Look at what else you get in this single compact ($5\frac{3}{4} \times 3\frac{3}{4} \times 1\frac{3}{4}$) instrument, housed in a rugged shockproof bakelite moulding that makes it ideally suitable for bench and field work:

 \Box Easy-to-read 2-colour scale, full $3\frac{1}{4}$ in: long \Box 4 d.c. current ranges from 50μA to 100mA full-scale (to 10A with plug-in shunts) (100μA a.c. adaptor also available) \Box 8 d.c. voltage ranges from 150mV to 1kV full-scale (to 25kV

with plug-in probe) \square 5 a.c. voltage ranges from 10V to 1kV full-scale \square 3 resistance ranges from $2k\Omega$ to $20M\Omega$ full-scale \square 5 output ranges via external capacitor \square Decibel scale from -10 to +62 dB (0 dB = 1mW into 600Ω)

Although the 127A weighs only 1 lb, it gives you 3% fsd accuracies for d.c. measurements, and 4% for a.c. Get complete technical and price information on this versatile

multimeter—it's even capable of withstanding momentary overloads of up to 10,000% — from your local supplier today, or direct from Taylor Electrical Instruments Ltd., Montrose Ave., Slough, Bucks., telephone SLough 21381, or telex 84429.



IF THIS NT WE STILL

VALVES FOR: Radio and Television Manufacturers.

Radio and Television Service Departments.

Radio Relay Companies

Audio Equipment.

Electronic Equipment.

Instrumentation.

Computers.

Marine Radar.

Communication Equipment.

Research and Development.

Government Department.

Aircraft Military and Civil.

Ministry of Aviation Approved Inspection. Air Registration Board Approved Inspection.

For quality, reliability and world-wide availability, rely on Hall Electric's speed, intelligence and reputation.

Hall Electric Ltd., Haltron House, Anglers Lane, London, N.W.5.

Telephone: 01-485 8531 (10 lines). Telex: 2-2573. Cables: Hallectric, London, N.W.5.

WW-050 FOR FURTHER DETAILS



Three turntables from the world's greatest range of record playing units designed to enable you to get closer than ever before to your ideal in sound reproduction.



Garrard 401

With its magnetically shielded 4-pole induction motor, gear-cut stroboscopic marking illuminated by an integral high-intensity neon lamp, precise variable speed control, heavy non-magnetic diecast turntable, antistatic mat, and functional styling, the 401 is the ultimate in transcription turntables. It meets the most exacting requirements of radio, television and recording studios throughout the world and of Hi-Fi enthusiasts everywhere. Each unit is supplied with its own test report.



Garrard LAB 80 Mk II

The LAB 80 Mk II is a transcription turntable with facilities for changing records when desired. Among the advanced features are low-resonance wood pick-up arm, pick-up bias compensator and cueing facilities on manual. Further refinements are finger-tip tab controls, integral calibrated fine stylus force adjustment, a record-repeat adaptor and automatic play of single records.

Optional extras—attractive teak-finish base (WB2) and rigid clear plastic cover (SPC2).



Garrard SP 25

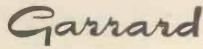
A single record-playing unit designed to give exceptional performance at moderate cost. The SP 25 incorporates a pick-up arm bias compensator and integral calibrated stylus-force adjustment. A special feature is a cueing device which allows the pick-up to be raised or lowered at any point on the record. When a record has been played, the pick-up arm automatically lifts and returns to its rest and the motor switches off.

Optional extras—attractive teak-finish base (WB1) and rigid clear plastic cover (SPC1).



Your Hi-Fi dealer will be pleased to show you these superb Garrard units. Ask for leaflets on the complete Garrard range.


Garrard Engineering Limited, Newcastle Street, Swindon, Wiltshire, Telephone: Swindon 5381



looks after your records


WW-051 FOR FURTHER DETAILS





These two units give a new dimension to small space stereo.

Wharfedale have solved the problem of small enclosures with a new pressure unit and new 8" bass units. The small pressure unit uses the very latest in materials and approach to achieve a smoother, cleaner treble response. The excellent design of the new 8" bass units gives each system a greater apparent volume and a wider range.



The New 'Super Linton'

THE NEW 'DENTON'.

This compact stereo system measures only 14"x93x 83". It is one of the smallest true hi-fi enclosures you can offer. The 'Denton' is small enough for a bookshelf and, because of the two new units, it has a performance big enough to satisfy the most critical enthusiast. The wide frequency range will amaze you. Consider — 65 Hz to 17,000 Hz from a model this size. Impedance 8 ohms. In matched stereo pairs at £31.10.0d. per pair.

THE NEW 'SUPER LINTON'.

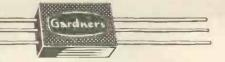
A completely new system incorporating the new pressure unit and a more powerful 8" bass. It gives an excellent performance over a frequency range of 40 Hz to 17,000 Hz. Impedance is 8 ohms. It is even better than the earlier 'Linton' and comes in a cabinet 19"x10"x10". £19.19.0d. each. Send this coupon for full details and specification.

NAME	THE NEW 'DENTON'
ADDRESS	THE NEW 'SUPER LINTON'
RER/10	I STOCK WHARFEDALE PRODUCTS





The Lilliput Series



ULTRA MINIATURE, INVERTER, WIDE BAND, CARRIER MATCHING, DRIVER AND PULSE TRANSFORMERS, A.F. AND SMOOTHING INDUCTORS

Gardners Lilliput series of Ultra Miniature transformers has been specifically developed for compatibility with other wired-in modules used on printed circuit boards. Exceptional performance has been achieved by a unique form of construction incorporating extremely thin (down to 3:2 microns) high permeability core materials and a very short length of coil turn. Transformers in this new series are particularly suitable for pulse and switching circuits with rise times of 10 nanoseconds or less



GT12A. Describes the Lilliput series of Ultra Miniature transformers and gives useful information and data on their application in transistor converter/Inverter, wide band communication and high speed pulse circuits.

The Alpha Series

FILTERS, DELAY LINES, TRANSFORMERS, MODULATORS, HIGH STABILITY INDUCTORS. TUNED CIRCUITS. OSCILLATORS



A range of custom built components from simple or hybrid transformers and modulators to highly complex multi-section filters or complete active networks of exceptional stability hermetically sealed to DEF. 5214 Humidity Class H1.




GT 16. Gives a general description of the Alpha series assemblies and describes their suitability for wound components where a high degree of stability is required.

Low Voltage Isolating and Auto Transformers



A comprehensive range of conventional double wound and auto transformers for applications in industry and in the home. Nearly 200 types are available in six different styles and with outputs from 6 volts to 240 volts and from 5VA rating to 2 kilowatts. All types are normally held in stock in reasonable quantities for immediate delivery.



GT 17. Everyone in the electronics industry uses low voltage, isolating and auto transformers at some time or other and this booklet describes the complete Gardner range of this type of transformer in a convenient and presentable form.

Complete coupon and post indicating publication(s) required X




Gardners Transformers Ltd., Christchurch, Hampshire Telephone: Christchurch 1734 Telex 41276

Lilliput	Series	Alpha Series	
Low Vo	Itage Isolating	g, Auto Transformers	
Namo			

Designation

Company Address



Registered Office: PENNINE HOUSE, 78, SHAW ROAD, ROCHDALE, LANCS.

The INSTITUTION

Est. 1930

General Secretary MR. W. BIRTWISTLE, M.Inst.E. Tel. Rochdale 48759

The Institution of Electronics invites you to attend its TWENTY-SECOND ANNUAL ELECTRONICS, INSTRUMENTS, CONTROLS and COMPONENTS EXHIBITION and CONVENTION to be held in the EXHIBITION HALLS, BELLE VUE, MANCHESTER from SEPTEMBER 26th to 29th inclusive 1967

(SESSIONS: 10 a.m. to 6 p.m. on Sept. 26 and 28; 10 a.m. to 9.30 p.m. on Sept. 27 and 29)

It will be the LARGEST PROVINCIAL ELECTRONICS EXHIBITION held in Britain and will include displays of Electronic Devices, Instruments, Controls and Components, of over 400 British and Overseas manufactures, that will be of interest to members of all branches of Science and Industry.

The Convention will incorporate an extensive Programme of Lectures and Film Shows on subjects allied to Electronics, Instruments and Components.

For complimentary admission tickets forward s.a.e. to the Exhibitors or to the Institution of Electronics, 78, Shaw Road, Rochdale, Lancs. Previews of the Exhibition and Convention (post free 8d.) will be available after September 1st. Catalogues (post free 5s. 6d.) will be available after September 11th.



for equipment racks and trolleys

Designed to accept standard 19 inch panels the LEKTROKIT RACK SYSTEM consists of simple and inexpensive parts which allow for almost unlimited expansion — both laterally and vertically. Illustrated are two assemblies obtainable either in kit form or in separate


Send for full information on the Rack System and the companion Chassis

System.



A.P.T. ELECTRONIC INDUSTRIES LIMITED

Chertsey Road, Byfleet, Surrey Tel: Byfleet 41131 Grams: Aptran, Byfleet







MODEL 645

MODEL 644

MODEL 403



MILLIAMPERES





MODEL 643

MODEL 6425

MODEL 647

MODEL 402







MODEL 640

CLEARLY

... Ernest Turner. We have pleasure in announcing the addition of two new models to our clear-front range. They are Models 6425 and 644. The complete range is illustrated, approximately half-size, above. It was designed to meet the demand for a transparent-cased meter, based on our moulded rectangular series. It has the advantage of a shadow-less dial which is admirably suited to multiple and other special scaling. For full details apply for catalogue 86/25.

ERNEST TURNER ELECTRICAL INSTRUMENTS LTD.

CHILTERN WORKS, HIGH WYCOMBE

BUCKS

Tel: 30931-4

ww-055 FOR FURTHER DETAILS



The use of high frequency power supplies for airborne equipment has created a demand for suitable power sources for ground testing. This has generally been met by small rotary inverters, or motor alternators. However, the frequency instability, bad waveform and poor regulation of these machines make them inconvenient to use, particularly for driving gyros, magnetic amplifiers and other critical devices. Indeed, for the more accurate gyros, the use of such power sources is scarcely practicable. Electronic generation of A.C. power in Hatfield A.C. Power Units

not only allows the waveform, regulation, voltage and frequency stability to be made as good as may be required but also permits complete independence of frequency and voltage controls. Another great advantage of electronic generation is that the output can be rendered completely independent of mains variation and/or mains borne interference

The standard Hatfield types described in this advertisement can in most cases be varied to suit individual requirements, if required, in such features as frequency and output voltage.

There are many applications for this equipment in the fields of control and instrumentation, aircraft and power distribution simulators and nuclear physics. Our Technical Representative will be pleased to call and discuss your application. Ask for detailed literature.

Model	Туре	Output Voltage Range	Freq. Range	V/A (Total)	Overall Size
593	single ϕ	0 35 0- 70 0-140	25c/s-5kc/s	100	19" × 9" × 17" (43cm × 23cm × 43cm)
593A	SINGLE Ø	0- 35 0- 70 0-140	10c/s 3kc/s	100	'19" × 9" × 17" (48cm × 23cm × 43cm)
594	SINGLE ϕ	0- 35 0- 70 0-1 40	340c/s-460c/s	100	19" × 9" × 17" (48cm × 23cm × 43cm)
595	THREE ϕ	0-120° 0 240°	340c/s-460c/a	300	19"×16"×23" (48cm×41cm×58cm)
596	THREE ϕ	0-120* 0 240*	25e/s-5ke/s	300	19"×16"×23" (48cm×41cm×58cm)
596 A	THREE φ	0-120* 0 -240*	10c/s-3ke/s	300	19"×16"×23" (48cm×41cm×58cm)

^{*} Line to Line Voltage.

HATFIELD INSTRUMENTS LTD. Dept. WW

BURRINGTON WAY, PLYMOUTH, DEVON.

Telephone: Plymouth (0752):72773/4

Telegrams: Sigjen, Plymouth

Transformers



Low Voltage High Current Transformers



Extension 3

When you phone

Todmorden 2601

For prompt

information quotations

And Fast

deliveries

Transformers

0.25 KVA to 300 KVA I phase and 3 phase.

Low Voltage High Current Transformers

with output currents of hundreds, thousands and tens of thousands of Amps.

DC Power Supplies

For Magnets, Accelerators, Plating, Anodising, Spectroscopy, Plasma Arcs, Toronto Arcs, Electron Beams, Electrolysis Welding, Quartz Lamps, Mercury Vapour Lamps.

Voltmobiles


64 step on load switching Auto-Transformers, I phase and 3 phase models with output currents from 20 Amps to 400 Amps. Output Volts from zero to 100% or 125% of Input Volts.

VOLTMOBILES are low-cost controllers for furnaces, rectifier sets and other loads.

Harmsworth, Townley & Co. 2, Harehill, TODMORDEN, Lancs.

Phone: Todmorden 2601. Technical enquiries & Sales: Ext. 3.

Progress & Despatch: Ext. 7.



DC Power Supplies



Voltmobiles





Eddystone EA12

Amateur communication receiver



An amateur bands double-conversion superheterodyne receiver, for a.m, c.w, and s.s.b reception. For all amateur channels between 1.8 MHz and 30 MHz in nine 600 kHz bands with 28 MHz to 30 MHz in four bands.

Primary features. Crystal controlled 1st oscillator, 2nd oscillator with continuously variable selectivity to 50 Hz, muting switched or by external relay, twin noise limiters, for a.m/c.w, and s.s.b, short-term drift better than 20 Hz and less than 100 Hz in any one hour, 'S' meter calibrated in nine levels of 6 dB and dB levels beyond 'S9,' two a.g.c time constants, deep slot filter, independent r.f, i.f, and audio gain controls with outputs for f.s.k and panoramic adaptor. £185.

OTHER RECEIVERS IN THE FAMOUS EDDYSTONE RANGE



EC10 communications receiver

The fully transistorized EC10 communications receiver, supreme in its class, covers both medium wave broadcasting and all shortwave service to 30 MHz. Incorporating the famous Eddystone tuning drive, with logging scale and auxiliary vernier, shortwave reception is particularly simple. Battery operated or from optional a.c mains unit. £53.



840C A.C or D.C communications receiver

An 8-valve receiver with gap free coverage from 600 to 10 metres providing excellent reception of broadcast programmes and all major s.w channels including marine and international distress frequencies. The famous Eddystone extended band spread and logging scale is an essential feature. Suitable for a wide range of a.c and d.c voltages. Fully tropicalized. £66.



940 13-valve high sensitivity receiver

A superb high performance receiver incorporating two r.f and two i.f stages, push-pull output and silicon diode noise limiter circult. Gap free coverage from 480 kHz and suitable for reception of c.w, a.m, and s.s.b modes. Exceptional sensitivity and stability. Built to professional standards for the serious listener, £133.

Comprehensive information from your Eddystone distributor or from: Eddystone Radio Limited, Eddystone Works, Alvechurch Road, Birmingham 31. Telephone Priory 2231. Telex 33708

A MARCONI COMPANY

LTD/ED231



Brush Clevite can give you the best tips on Bandpass Filters

They make them in U.K. and they are down in price. There are major reasons why Clevite's growing family of ceramic filters are replacing LC, quartz and mechanical filters in a broad range of military and commercial equipment. Check these plus points for a start. Small. Lightweight. Rugged. Large range of band widths. Non-microphonic. Permanently tuned. Immune to magnetic fields. High stop band rejection and clean response. Highly stable with both temperature and time. There is a Clevite filter for almost every application Take our tip. Write for up-to-date Bulletin Sheets TODAY.




Keep in touch with

BRUSH CLEVITE

BRUSH CLEVITE COMPANY LIMITED THORNHILL SOUTHAMPTON TELEPHONE SOUTHAMPTON 48055 TELEX 47687 TELEGRAMS BRUDEV SOTON CLEVITE CORPORATION PIEZOELECTRIC DIVISION 232, FORBES ROAD, BEDFORD, OHIO. 44014

WW-059 FOR FURTHER DETAILS



the only screw of it's type in captivity

L1639/B incorporates a unique pressure pad which is free to rotate and is capable of clamping the finest wires without damage. Moulded in flexible P.V.C. the block can be mounted in any position. Terminal screws are captive and vibration proof.

For full specifications ring ENField 5393 or write for data sheet 12

BELLING-LEE


COMPONENTS

connecting research to industry

BELLING & LEE LIMITED, GREAT CAMBRIDGE ROAD, ENFIELD, MIDDLESEX

Telephone: 01-366 5393 Telex: 263265 WW-060 FOR FURTHER DETAILS

Reslo radio microphone operating on 174.8 Mc/s



A complete radio microphone system consisting of a microphone (usually of the lavalier neck suspension type allowing unrestricted movement), a low power pocket transmitter for carrying on the person, and a sensitive high performance receiver, providing the audio signal for the associated amplifier and loudspeaker sound system, the purpose being to provide a high quality but wire-free link between the microphone user and the sound reinforcement installation.

APPLICATIONS. Stage and cabaret performances of all kinds by solo artistes, including ice skating and outdoor moving acts, public meetings, radio and T/V programmes, film making, band groups and vocalists, lecturers and instructors who must be mobile for experimental demonstrations, guides, building site communication, public utilities maintenance team communication, etc., etc.

FEATURES. Transmitter and receiver fully transistorised. Operation from self-contained dry batteries · Frequency modulated micro-wave propagation · Crystal controlled oscillators in both transmitter and receiver for stable, no tuning operation · Wide band high quality reproduction of speech and music . Receiver incorporates a "squelch" circuit to prevent noise from the sound system should the transmitter be turned off. Battery switching by micro-phone plug. Type approved by the Post Office

For Sales or Service write or 'phone

eslosound Limited

Reslo Works, Spring Gardens, London Road, Romford, Essex.


Telephone: Romford 61926 (3lines)

Telegrams & Cables: Reslosound, Romford. Telex: 25356



Member of the Derritron Group





AC/DC Digital Voltmeter DVM1

The DVM1 gives you

- AC as well as DC.measurement
- Accuracy 0.1% DC, 0.2% AC
- Solid state circuitry throughout
- Range 1mV—2000V
- Millivolt resolution both AC and DC
- High input impedance—greater than 500 Megohms on 2V d.c. range
- Fast resolution time—less than 50 mS.
- Overload protection
- Printer output optional Model DVM1P drives Kienzle D11E printer direct

Nett price in U.K. £210

You will wish to know more about this digital voltmeter from Advance.

Write now for full specification and/or a demonstration.

ADVANCE

ELECTRONICS

LIMITED

Roebuck Road, Hainault, Ilford, Essex. Telephone 01-500 1000 Telex 263785





How far do you go to ensure quality and reliability?

Stop right here!



Morganite Cermet Trimming Potentiometers

These potentiometers have the superior quality and reliability that components for space age electronic equipment must have.

Every component part of a cermet trimmer is subjected to rigorous quality control ensuring built-in reliability.

The high operating temperature of the ceramic and precious metal cermet resistance tracks gives an increased power rating, facilitating miniaturisation and improved high frequency performance. Cermet tracks are not subject to catastrophic failure.

The cermet range includes two linear motion and three rotary type trimmers, with ratings of 0.5W to 1.0W at 70°C and 85°C. The military versions meet the environmental requirements of MIL-R-22097B.

Every cermet is manufactured under controlled atmospheric conditions and extensively tested at each production stage, guaranteeing the highest level of reliability.

Put your trust in cermet.

Send us the coupon and let us tell you more.

Please send me full details of Morganite Cermet Trimming Potentiometers

NAME.

POSITION

COMPANY

ADDRESS


ww



Morgan MORGANITE RESISTORS LIMITED

Bede Trading Estate, Jarrow, Co. Durham. Tel: Jarrow (ONE-2) 897771. Telex: 53353





THE VARIAC* variable transformer is the most useful and versatile device ever developed for the control of a.c. voltage, or of current, power, heat, light, speed. It provides smooth continuous adjustment of output voltage from zero to line voltage and above, either hand-operated or motor-driven.

Only Variac has Duratrak* – a patented track surface giving longer life, increased overload and surge capacity and maximum economy in maintenance.

There are over 600 Variac models and assemblies to suit virtually every possible requirement, ranging from small units for laboratory or instrument use to large ganged assemblies for high power 3-phase operation. The range includes low-voltage, high-frequency, dual-output and narrow-range types, open, covered, portable, metalclad and oil-immersed constructions, plus many special models. This is the largest range of variable transformers available today.

The technical superiority and dependability of Variac are the result of over 30 years of development and refinement since the introduction of the first Variac models – the *original* variable transformers.

*'Variac' and 'Duratrak' are registered trade marks

Variac

the original and best variable transformers

Variacs are made in England by The Zenith Electric Co. Ltd. London, and exclusively distributed in the U.K. Eire and British Colonies by Claude Lyons Ltd.

Write for comprehensive catalogue to Publicity Department, Hoddesdon

CLAUDE LYONS LTD

Valley Works, Hoddesdon, Herts Hoddesdon 67i6l Telex 22724
76 Old Hall Street, Liverpool 3 MARitime 1761 Telex 62181

WW-064 FOR FURTHER DETAILS



Jack Peters uses a Weller at work



and at home!

Jack Peters knows the quality and reliability of the Weller soldering equipment he uses during the day—so he naturally chooses Weller for all the soldering jobs around the house. The same technical know-how and perfection go into both.

The world's widest range of quality soldering tools offers:

TEMPERATURE CONTROLLED IRONS with iron plated tips which control temperature without limiting

performance. For mains or low voltage.

RAPID SOLDERING GUNS. Instant heat models. Just reach for the solder . . . 4 seconds and the job's done.

LOW INITIAL COST. The range of Marksman Irons—25, 40, 80, 120 & 175 watt,—all have pretinned nickel plated tips.

There's a Weller soldering tool for every job and every pocket. Send for full details of our range.

Weller Electric Limited


REDKILN WAY · HORSHAM · SUSSEX. Telephone: 0403 61747





WIRELESS WORLD

SUB-MINIATURE AND MINIATURE TRANSFORMERS, WINDINGS AND ASSEMBLIES TO YOUR SPECIFICATION — ALSO REED COILS









I. P. TFR.

COUPLING TFR.

O.P. TFR.

MAINS TER

(ILLUSTRATIONS-ACTUAL SIZE)

THE BELCLERE COMPANY LIMITED

COWLEY ROAD, OXFORD, ENGLAND.

Tel. Oxford 77266

WW-066 FOR FURTHER DETAILS

LABGEAR - FOREMOST IN S.S.B. FOR DEPENDABILITY IN EMERGENCIES H.F. S.S.B. MANPACK TYPE LSP 30

Fully Transistorised Single Side-Band Equipment

- ★ 8 Effective Channels (4-USB, 4-LSB)
- * Instant Side-band Selection
- * High/Low Power Switching for Battery Economy
- ★ 12 Volt d.c. Operation (Allows emergency operation from vehicle battery)




LABGEAR LIMITED CROMWELL ROAD
CAMBRIDGE ENGLAND

Telephone 47301 (4 1)
Tlegrams Labgear Cambridge
Telex: 81105 Lab

Labgear







ppm temperature coefficient but with oxide reliability-the new electrosil C5 resistor

New glass-tin-oxide cane produces C5, logical development of the popular Electrosil TR5 resistor. C5 is triple-rated and has a natural 100 parts per million temperature coefficient over the range —55°C to +175°C. It meets all requirements of DEF 5115.1, Pattern RFG5-E and also Pattern RFG7-0.125, except T.C. The thick, tough oxide film gives lasting reliability and stability. C5 is the tough resistor with the precision performance. Available in both E96 and E24 series . . . ex stock. Get full data today from



Electrosil Electrosil Limited, P.O. Box 37, Pallion, Sunderland, Co. Durham. Tel: Sunderland 71481. Telex 53273.

GALL UP

THE MOSTADAPTABLE TELESCOPIC MAST IN SERVICE

SCAM Telescopic Masts are the most versatile in the World. They come as complete kits ready for immediate erection in the field. They are freestanding with easily fitted guys for the worst winds. Alternatively they are easily fitted by simple brackets to any vehicle. There are 3 models, 30, 40 or 50 feet extended. Each has the same design features and the same well-tried system of extension—just air from the handpump in the kit.

If you are in military communications you should know more about SCAM. Write to us now.

SCAM 40 Mast in action. NATO Stock Ref. 5820-99-105-3397.



A. N. CLARK (ENGINEERS) LIMITED


BINSTEAD - ISLE OF WIGHT

Telephone: RYDE 3691 Telegrams: TELEMAST RYDE

AN ASSOCIATE COMPANY OF COUBRO & SCRUTTON

WW—069 FOR FURTHER DETAILS

SPECIAL OFFER 1,024 Bug Free Bits at 3/a Bit



MEASURING 11" \times 104" \times ½"

This Trend Ferrite Core Store comprises a 1024 bit core Matrix fitted with address Decoders, read/write drive circuit and a sense amplifier incorporating integrated clrcuitry, all mounted on a single printed circuit card.

The low cost per bit, high performance and reliability makes these stores most suitable for use in industrial counting, control systems, business machines and computer peripheral equipment.

This is one of a range of Core Stores offering a variety of word/bit combinations.

We also undertake the complete design and manufacture of special purpose digital systems.

If you want a reliable low cost core store contact:-



WW--070 FOR FURTHER DETAILS


Thorn Special Products Ltd—among the leading manufacturers and suppliers of high quality components for the professional, electrical, electronic and aircraft industries—offer the widest range of products plus a complete service in instrument panel lighting. Technical literature is freely available.



Thorn Special Products Ltd

GREAT CAMBRIDGE ROAD, ENFIELD, MIDDX. ENFIELD 5353 a member of the Thorn Electrical Industries Ltd group of companies


High Quality Components for the Professional User




WIRELESS WORLD

Bullers CERAMICS

for the **ELECTRONIC INDUSTRY**(and Electrical Appliance Manufacture)



Frequelex-for high-frequency insulation.



Refractories for high-temperature insulation



Bullers porcelain for general insulation purposes.

Meticulous care in manufacture, high quality material, with particular attention applied to dimensional precision and accuracy, explain the efficiency and ease of assembly when using Bullers die pressed products. Write today for detailed particulars.

BULLERS LIMITED

Milton, Stoke-on-Trent, Staffs.

Phone: Stoke-on-Trent 5432! (5 lines)
Telegrams & Cables: Bullers, Stoke-on-Trent
London Office: 6 Laurence Pountney Hill, E.C.4
Phone: MANsion House 9971

WW-072 FOR FURTHER DETAILS

adamin

MODEL 15

MICRO SOLDERING INSTRUMENT



■ EXTREME VERSATILITY

Range of 8 Interchangeable bits, from $\frac{3}{64}$ in. (.047in.) to $\frac{3}{16}$ in., including new non-wearing PERMATIPS.

ULTRA-SMALL SIZE

Length $7\frac{1}{8}$ in. Weight $\frac{1}{2}$ oz. Max. handle dia. $\frac{7}{16}$ in.

EXTRA-HIGH PERFORMANCE

Heating time 90 secs. Max. bit temp. 390°C. Loading 15 watts—equals normal 30/40-watt iron.

ALL VOLTAGES

The ADAMIN range includes five other models (5, 8, 12, 18 and 24 watts), Thermal Strippers (PVC and PTFE) and a De-Soldering Tool. Please ask for colour catalogue A/5.

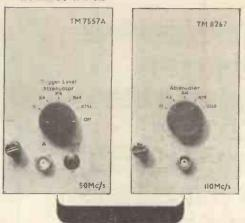
LIGHT SOLDERING DEVELOPMENTS LTD

28 Sydenham Road, Groydon, GR9 2LL Tel: 01-688 8589 & 4559

000 0009 & 4009


WW-073 FOR FURTHER DETAILS


you don't have to buy a new counter every time the frequency goes up






just plug in the appropriate heterodyne converter!







Now measuring up to 2.5 GHz The introduction of two new plug-in units for 600 MHz and 2.5 GHz extends still further the enormous versatility of the Marconi TF2401A Counter. By inserting the appropriate module, you can not only select the direct reading frequency range, but also the function.

The basic unit incorporates the display system consisting of an 8-digit Nixie readout with memory. Readout gives automatic decimal point indication and units of measurement (Hz, kHz or MHz and sec, msec or µsec).

The plug-in modules include two alternative frequency range units giving maximum counting speeds of 50 MHz and 110 MHz respectively, function units for full counter/timer facilities or simple frequency/period measurement, and plug-in heterodyne converters covering 10 to 600 MHz in 10 MHz steps, 0.3 to 2.5 GHz in 50 MHz steps, or 0.3 to 3.4 GHz in 100 MHz steps.

mi


An English Electric Company

Full technical information from:

MARCONI INSTRUMENTS LIMITED

Longacres · St. Albans · Herts · Telephone: St. Albans 59292 · Telex: 23350

What have the happiest Hi-Fi enthusiasts in common with the Fire, Police and Defence services...with theatrical producers and concert impressarios?



Ferrographs are unique in their combination of reliability, rugged construction and *fidelity of recording*...not for the first exciting months of ownership, but for year after year of faultless performance. Even so, we do not claim perfection, although we do believe that we have come nearest of all to the ideal. And the vast majority of Ferrograph users agree,

Complete and post the coupon—you'll enjoy moving up into the Ferrograph class.

	n to: GRAPH COMP load, London, S.E		D
Please send me	the FREE illustrat	ed Ferrograph l	eaflet.
Please send the which I enclose	comprehensive 6	4-page Ferrographen I purchase	aph Manual for my Ferrograph.
Mono	Stereo	(Tick	items required).
Name	4	30.333434343444444444444444444444444444	
Ad dr ess	**************************************		
000100000000000000000000000000000000000	40 **********************************		00 000

Jerrograph

THE INCOMPARABLE TAPE RECORDER
WW—075 FOR FURTHER DETAILS

The new V51 helical range of MEC miniature wirewound potentiometers offers high resolution in very small size. 3, 5 & 10-turn units are available. Resistance values range from 220Ω 3-turn, resolution 0.262%, to 220K 10-turn, resolution 0.017%. 3-turn units have continuous power rating 0.25W, 5-turn 0.5W and 10-turn 1W at 70°C.

Sealed construction, proof against humidity, vibration, shock, altitude and acceleration to meet Def 5011 severities. Prices from 28/- depending on quantity.

Miniature Electronic Components Ltd., St. Johns Woking Surrey Telephone Woking 63621



The smallest helical potentiometer available in UK.

m-e-c

Trimmer Potentiometers Wire-wound Resistors Miniature Switches Elapsed Time Meters

WW-076 FOR FURTHER DETAILS

* Technically For Exacting Performance



Model JR-500SE CRYSTAL CONTROL TYPE DOUBLE CONVERSION COMMUNICATION RECEIVER

- * Superior stability performance is obtained by the use of a crystal controlled first local oscillator and also, a VFO type 2nd oscillator.
- * Frequency Range: 3.5 MHz-29.7 MHz (7 Bands)
- * Hi-Sensitivity: 1.5μV for 10 dB S/N Ratio (at 14 MHz)
- * Hi-Selectivity: ±2 KHz at -6 dB ±6 KHz at -60 dB
- * Dimensions: Width 13", Height 7", Depth 10".




manufactured by TRIO Corporation, Tokyo, Japan.

Sole Agent for the U.K.

B.H. MORRIS & CO., (RADIO) LTD.

84/88, Nelson Street, London E.I. Phone: 01-790 4824



Model 9R-59DE BUILT IN MECHANICAL FILTER 8 TUBES COMMUNICATION RECEIVER

- * Continuous coverage from 550 KHz to 30 MHz and direct reading dial on amateur bands.
- * A mechanical filter enabling superb selectivity with ordinary (F transformers
- * Frequency Range: 550 KHz to 30 MHz (4 Bands)

 * Sensitivity: 2µV for 10 dB S/N Ratio (at 10 MHz)
- * Selectivity: ±5 KHz at -60dB (±1.3 KHz at -6dB) When use the Mechanical Filter
- * Dimensions: Width 15", Height 7", Depth 10".

TO: B.H. Morris & Co., (Radio) Ltd. 84/88, Nelson Street , London E.I. Send me information on TRIO COMMUNICATION RECEIVERS & name of nearest TRIO retailer.

NAME:

ADDRESS:

Full range of SANSUI® Hi-Fi equipment now available in the UK superb styling throughout the range

Sansul, one of the world's leading audio-equipment manufacturers has arranged for Britain's top HI-Fi dealers to stock their range of high-quality stereo tuner/amplifiers, amplifiers, tuners, headphones and loudspeakers Sansui produce only audio equipment, because their philosophy is 'specialists must specialise'

Distribution to UK dealers is through the sole agency of Technical Ceramics Limited (Sonotone). Every unit in the range is thoroughly checked against its specification by Technical Ceramics Limited labs before it is despatched to a stockist, ensuring that only perfect equipment is purchased by Hi-Fi enthusiasts.



MODEL 3000 Solid-State AM/FM Multiplex Stereo Tuner Amplifier

Special component selection, sophisticated engineering and precision fabrication combine to put this all-transistorised unit in a class by itself. Ample power reserves to reproduce the complete orchestra faithfully,


84 transistors. RMS power: 45/45 W ±1 dB. Music power: 110 W+1dB (IHFM). Harmonic distortion: 0.8% at 1000 Hz RMS rated output. Frequency response: 20-20,000 Hz ± 1.5 dB at normal

listening level. Usable FM sensitivity: $1.8 \mu V \pm 3 dB (IHFM)$ Automatic FM switching-Mono-Stereo and Stereo/Mono. 162 gns.



MODEL 1000A AM/FM Multiplex Stereo Tuner Amplifier

A high-quality tubed unit that uses the latest Nuvistor devices and power tubes. RMS power: 40/40 W. Music power: 100 W (IHFM). Harmonic distortion : 1.0% at 1000 Hz RMS rated power output. Overall frequency response : 20 - 20,000 Hz \pm 1dB. FM sensitivity: 1.8 µV (IHFM). 130 gns.



MODEL TR-707A -Solid-State AM/FM Multiplex Stereo Tuner Amplifier

The same superb styling and specification as higher-priced Sansul units, but with a lower power output.

RMS power: 23/23 W.

Music power: 50 W total (IHFM).
Harmonic distortion: 1.0% at 1000 Hz RMS rated power output.
Frequency response: 20 — 20,000 Hz ± 1.0 dB at

normal listening level. FM sensitivity: 2.5 μ V \pm 3 dB (IHFM).

130 gns.



MODEL 500A -AM/FM Multiplex Stereo Tuner Amplifier

A tubed unit with a similar performance to the TR-707A. RMS power: 23/23 W.


Music power: 50 W (IHFM).

Harmonic distortion : 1.0% at 1000 Hz RMS rated power output. Frequency response : 20-20,000 Hz \pm 1.5 dB at

normal listening level.

FM sensitivity: 2.0 $\mu V \pm 3$ dB (IHFM).

115 gns.



MODEL AU-111 -Stereo Control Amplifier


A high-quality tubed unit with only 0.3% distortion even at 40 W on each channel. Same aesthetic styling as on more expensive models.

RMS power: 45/45 W. Music power: 96 W (IHFM).

Harmonic distortion: 0.8% at 1000 Hz RMS rated power output.

Frequency response: Aux 20 - 50,000 Hz ± 1 dB at normal listening level.

105 gns.



MODEL TU-70 -AM/FM Multiplex Tuner

A compact self-contained unit with built-in power supply. Complete functional front-panel switching for AM, FM, Multiplex, noise filter, muting, FM AFC, power.

FM Tuner

Frequency range: 88 to 108 MHz. Sensitivity: 1.1 µV (IHFM). S/N ratio: 30 dB at 100% modulation at 75 ohms. Frequency response: 30-15,000

Hz ± 2dB.

AM Tuner

Frequency range: 535 kHz to 1605 kHz. Sensitivity: 6.0 µV (IHFM). S/N ratio: 20 dB at 30% modulation. 72 gns.



MODEL AU-70 -Stereo Control Amplifier


A deluxe 50 W valve unit, with distortion limited to 0.15% at 20 W 1,000 Hz. Hum is completely eliminated by Sansul's transistor head amplifier.

RMS power: 12/12 W. Music power: 50 W (IHFM).

Harmonic distortion: 0.15% at 20 W 1000 Hz. Frequency response: 10 - 80,000 Hz \pm 1dB at

normal listening level.

69 gns.



MODEL 250 — AM/FM Multiplex Stereo Tuner Amplifier

A high-performance unit, with many studio-equipment features. Wide-band output transformers to ensure 'live' sound performance. And at a modest price.

RMS power: 10/10 W.

Music power: 22 W (IHFM).

Harmonic distortion: 1.5% RMS rated power output.
Frequency response: 30–20,000 Hz ± 2 dB at normal listening level.

FM sensitivity: 4.0 µV (IHFM). AM sensitivity: 30 µV (IHFM).

MODEL 220 - AM/FM Stereo Tuner Amplifier

A similar model to the 250, but without multiplex.

82 ans. 72 gns.

Stereo Headphone $SS-1 - £4 \cdot 19 \cdot 6d$.

Quality performance plus good wearing comfort. Lead and stereo jack included.



Technical Ceramics Limited (SONOTONE) Cheney Manor, Swindon. Wiltshire, Telephone: Swindon 6251 SP-200 and SP-100 — Hi-fi Speaker Systems SP-200-3-way, 5-speaker system, 40 W £54.3 Od. SP-100-3-way, 3-speaker system, 25 W £39·13·11d.

To match the perfection of its amplifiers, Sansui now introduces highly efficient 3-way speaker systems. Styled in American walnut with hand-carved grills that will enhance the beauty of your listening room.

Prices quoted are recommended retail prices including purchase tax.

For complete details and fully illustrated colour leaflets, please send the coupon to Technical Ceramics Limited, indicating the equipment in which you are interested.

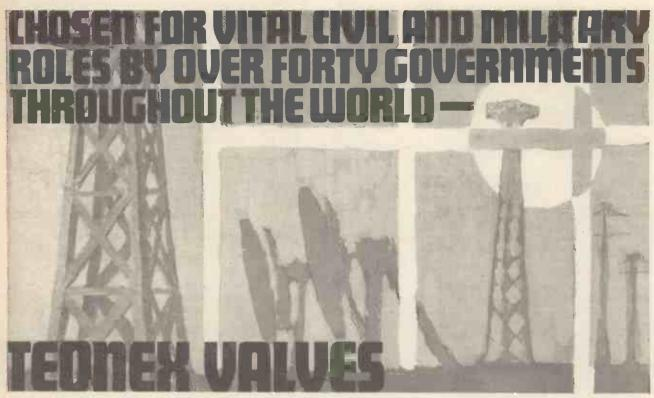
Please send	me fully	/ illustrated	leaflets,	and	advise	me	of	the
nearest Sar	sui Hi-Fi	dealer.						


Name_


Address.


Model


PTCL 166

















The same safeguards in manufacture and control that have won government contracts for TEONEX in over forty different countries apply equally to ensure top quality for private users too. When you require valves to comply with E.V.S. or M.I.L. standards — choose TEONEX. The TEONEX range (for use outside the U.K. only) incorporates the entire series of British-produced valves or their Continental equivalents, including a wide range of colour T.V. valves. Price list and technical specifications may be obtained from:-

Export Enquiries Only Please!

TEONEX LIMITED

TEONEX

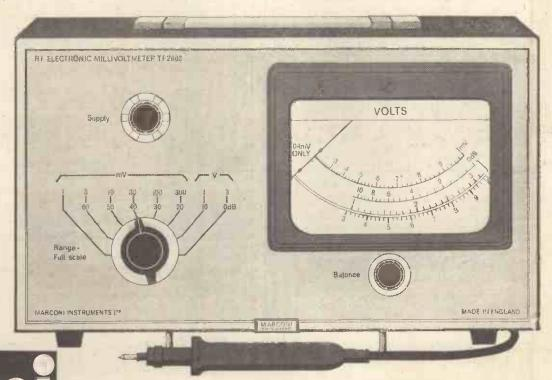
2a, Westbourne Grove Mews, London, W.11 England.

Marconi R.F. electronic millivoltmeter

sensitivity: 300 µV: frequency range: 50kHz to 1500MHz: all solid state: environmental spec:

The Marconi RF Electronic Millivoltmeter TF2603 will give you precise voltage measurement right down to 300 µV at frequencies of 50 kHz to 1500 MHz. With its 100:1 multiplier (supplied as standard) the range can be extended to 300V. At £290 that represents a lot of voltage measurement for a very realistic price. The TF2603 offers high input impedance, freedom from drift, solid-state reliability with freedom from microphony, and operational

simplicity. The unit is supplied complete with the 100:1 multiplier, grounding sleeve, and earthing clip; and a range of optional accessories includes terminated and unterminated coaxial adaptors, a coaxial T connection, and a 50Ω coaxial lead. Provision is made for operation at ambient temperatures from 0° to 50°C, and its full environmental specification includes resistance to shock and tropical exposure. Write for full information.



Marconi TF2603: £290 including 100:1 multiplier — In current production

An English Electric Company MARCONI INSTRUMENTS LIMITED Longacres, St. Albans, Herts · Tel : St. Albans 59292 · Telex 23350

you can't afford to be without these catalogues



so send for them TODAY!

PLUGS, SOCKETS AND CONNECTORS CATALOGUE. 70 pages containing details of over 100,000 different types of British and American plugs, sockets and connectors by A.E.I., Amphenol, 'AN' Series, Belling-Lee, Bendix, Bicc-Burndy, Burndept, Bulgin, Cannon, Elcom, Electro Methods, Ether-Winchester, Greenpar, Harvey Hubbel, Magnetic Devices, McMurdo, 'MS' Series, Niphan, Painton, Patón, P.E.T., Plessey, Pyle, Smart & Brown, Smiths, Superflexit, Thorn, Transradio, Ultra, U.S. Military & Nato Cross Reference Guide.

Presented in alphabetical order with a rapid reference guide for quick and simple location of particular types.

Considered by the technical press to be a work of reference and backed by a unique 48 hour delivery service.

CATALOGUE OF INDUSTRIAL ELECTRONIC COMPONENTS

76 pages of Transistors. Valves, Diodes, Rectifiers, Crystals, Klystrons, Magnetrons, A.C. and D.C. Motors, Generators, Relays, Pressure Gauges, Cathode Ray Tubes, Resisters, Transformers, Tantalum Capac.tors, Transducers, Accelerometers, Tachogenerators, Pen Recorders, Servo Components, Servo and Synchro Motors, Actuators, Test Equipment, Waveguide Equipment, Decade Counters, etc., etc.

WE REGRET THAT WE ARE UNABLE TO SEND CATALOGUES TO PRIVATE ADDRESSES.

53 Tottenham Court Road, London, W. I


Telephone: 01-580-4532

Telex: 27931

WW-082 FOR FURTHER DETAILS

Microphones

for every purpose



The DP4

Designed for general use —P.A., tape recording etc.



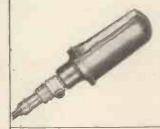
The DP6

Small in size, large in performance. As a lavalier type and for panel mounting on control units etc.



The GC/1 Cardioid

For stage and church work, P.A. use, lecture halls etc., where acoustic feedback is a serious problem.



The GR/1 and GR/2 Ribbon

Ideal for studio and similar uses, when a high standard of fidelity is essential. Easily replaceable ribbon assembly.

Other models and a full range of stands, reflectors, windshields and accessories available

All microphones are manufactured in a special section of our works, under strictly controlled conditions with stringent test and inspection at every stage.

Each and every microphone is individually tested both aurally and on Bruel & Kjoer visual and graphic recording test equipment for conformity to a prescribed performance.



rampian SOUND EQUIPMENT

Integrity that you hear

Send for leaflet giving full details

GRAMPIAN REPRODUCERS LTD., Hanworth Trading Estate, Feltham, Middlesex. 01-894-9141

WW-083 FOR FURTHER DETAILS



PYE 'CAMBRIDGE' mobile radio


for dependable, reliability-tested, peak-performance, always

- ☐ All-transistor receiver 100 mA battery drain
- ☐ G.P.O. approved; meets U.S., Canadian and European specifications ☐ Sealed I.F. block fitters
- ☐ A.M. or F.M. versions ☐ Dust and splash proof
- ☐ Option of 12½ kc/s, 20/25/30 kc/s or 40/50/60 kc/s
- channel spacing

 1 to 8 channels available

Pye Telecommunications Limited, Cambridge, England. Telephone Cambridge 61222. Telex 81166





These inexpensive edge connectors feature polypropylene mouldings and brass or phosphor bronze contacts with a standard tinned finish. Silver plate, gold flash, or gold plate finishes are available to special order. .100" contact pitches provide a maximum of 40 positions whilst the .150" contact pitch range provides for a maximum of 26 positions. Contact tail variations (shown above) include solder slot tails projecting either vertically downwards or at 90° to the moulding, or tails for direct mounting to a "mother" printed circuit board. Mounting brackets provide "closed" or "open-ended" connectors or include contacts for direct earthing from the mating P.C. Board.

Electrical Ratings

Working voltage: 500 Volts D.C. or A.C. Peak (.150" pitch) 350 Volts D.C. or A.C. Peak (.100" pitch)

Current capacity: 5 amps max. per contact

CARR FASTENER GO LTD

the firm with the best connections

Stapleford, Nottingham Telephone: Sandiacre 2661 Sales offices: Wembley, Sale

UNITED - CARR GROUP

WW-085 FOR FURTHER DETAILS



One toroidal core looks much like another

-but for guaranteed performance

- * Choice of properties to suit most specifications
- * Precise repeatable characteristics
- * Minimum losses
- * Sizes to fit most spaces
- * Wide choice of encapsulations
- * Guaranteed permeability

Please send for further information to:

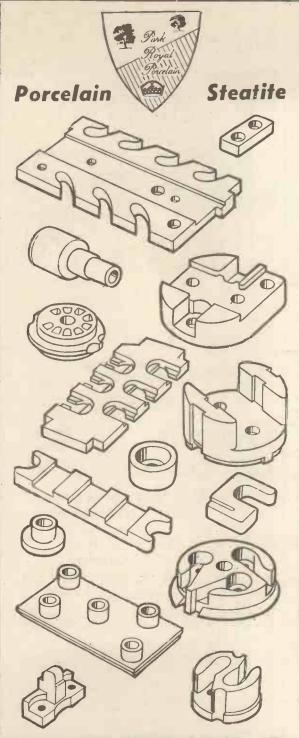


TELCON METALS LTD

Manor Royal, Crawley, Sussex.

Member of the RIGG Group of Companies

WW-086 FOR FURTHER DETAILS



PARK ROYAL PORCELAIN CO., LTD.

Incorporating V. G. Porcelain Co., Ltd.

GORST ROAD PARK ROYAL LONDON, N.W.10 Telephones: ELGAR 1411/7 Telex: London 25589 **©RADIONIC**

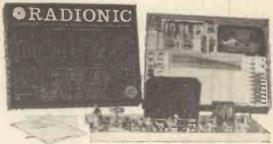
RADIO & ELECTRONIC CONSTRUCTION SYSTEM

For professional or private use: * INSTRUCTION

* EXPERIMENT

* DEVELOPMENT

An absorbing and exciting medium



A No. 4 SET and 6-TRANSISTOR SUPERHET

Clear, simple versatile, this rugged system can build almost any electronic circuit. It is used by hundreds of educational establishments throughout the U.K.— Universities, Technical Colleges, Schools, the Armed Forces and Industry.

Selected by the Council of Industrial Design for all British Design Centres. Featured in Sound and Television broadcasts.

The system is beautifully engineered from top quality British components. No soldering. No mains. No prior knowledge needed. Simply arrange components on perforated transparent panel, position brass connecting strip underneath, fix with 6BA

nuts and circuit works with full efficiency. You can then dismantle and build another circuit. Your results are guaranteed by our Technical Department and News Letter Service. All parts available separately for conversion or expansion of sets.


No. 1 Set £6 0 2d.
No. 2 Set £7 | 5d' 2
No. 3 Set £11 2 7d' 2

No. 4 Set £15 3 8d.

14 Circuits (Earphone) 20 Circuits (Earphone)

22 Circuits (7 x 4in. Loudspeaker output)
26 Circuits (include 6 Transistor and

reflex superhets)
Prices (Post Free)



Theoretical Circuit.

Practical Layout

Our 'E' Series of basic electronic circuits is available separately. (See Electronic Organ above)

SEND FOR DETAILS OF E/508-OUR DIGITAL COMPUTER

UNIQUE! Our "No soldering" printed circuit board for superhet portable. Simply insert components and tighten nuts.

Full details from:

RADIONIC PRODUCTS LIMITED
STEPHENSON WAY, THREE BRIDGES
CRAWLEY, SUSSEX

Tel. CRAWLEY 27028

Trade Enquiries invited

sound mixers with details to your specifications, for local broadcasting, audiovisual aids, recording, television and film productions




ELCON (NORTHAMPTON) A MEMBER OF THE PAINTON GROUP

ELCOM (NORTHAMPTON) LTD. Weedon Rd Industrial Estate Northampton.

Tel: 51873. Cables: Elcc





Congratulations!

You've just spotted a rare Savage audio transformer



All Savage transformer designs are "one-off." Sometimes of course, we do manufacture limited quantities for a customer—half a dozen, a dozen, sometimes even, a couple of hundred. But we never mass produce . . . and there's no such thing as a Savage range. You can be 100% sure that any transformer you order has been custom engineered to your individual demands and specifications to give outstanding performance and

Try us! Our limits vary from input transformers of 1 m/W to output transformers of 60 kW up to 10 kV.

Ultra linear version of a transformer originally designed Office Inear version of a transformer originally designed for use with the Williamson Amplifier. Plate to plate impedance: 7,000 ohms centre tapped and tapped at 43% for ultra linear connection. Secondary impedances: 0.45 ohms, 1.8 ohms, 4 ohms, 7 ohms, 11 ohms, 16 ohms, 22 ohms and 30 ohms. Primary inductance: 80 hys. Leakage reactance: Primary to secondary 7 m/hys, half primary to secondary 4 m/hys. Power handling capacity: 25 watts at 20 c/s.

SAVAGE TRANSFORMERS LIMITED

Nursteed Road, Devizes, Wiltshire. Telephone: Devizes 2132 Telex: 44285 Incorporating

DODD TRANSFORMERS LIMITED

Bradley Road, Trowbridge, Wiltshire.
Telephone: Trowbridge 5401 Telex: 44285 Members of the John James Group of Companies

ST.134

TECHNICAL TRAINING

in radio television and electronics

Whether you are a newcomer to radio and electronics, or are engaged in the industry and wish to prepare for a recognized examination, ICS can further your technical knowledge and provide the specialized training so essential to success. ICS have helped thousands of ambitious men to move up into higher paid jobs-they can help you too! Why not fill in the coupon, below and find out how?

Many diploma and examination courses available, including expert coaching for:

- Institution of Electronics & Radio Engineers
- C. & G. Telecommunications Techns. Certs.
- C. & G. Supplementary Studies
- R.T.E.B. Radio/T.V. Servicing Certificate
- Radio Amateurs Examination
- P.M.G. Certs. in Radiotelegraphy
- General Certificate of Education, etc.

Examination Students coached until successful

NEW SELF-BUILD RADIO COURSES

Learn as you build. You can learn both the theory and practice of valve and transistor circuits, and servicing work while building your own 5-valve receiver, transistor portable, signal generator and multi-test meter-all under expert tuition. Transistor Portable available as separate course.

POST THIS COUPON TODAY

for full details of ICS courses in Radio, T.V. and Electronics.

INTERNATIONAL CORRESPONDENCE SCHOOLS
Dept. 227, Intertext House, Parkgate Road, London, S.W.II
Please send me the ICS prospectus—free and without obligation
(state Subject or Exam.)
NAME
ADDRESS
INTERNATIONAL CORRESPONDENCE SCHOOLS

WW-091 FOR FURTHER DETAILS

WW-090 FOR FURTHER DETAILS



HIGH FIDELITY SPEAKERS

Whiteley Stentorian Speakers incorporate 40 years of development in acoustic technology. Their frequency response is exceptionally wide, and their overall performance is outstanding.



Stentorian MODEL H.F.1016 MAJOR

10" Die-Cast Unit, incorporating 16,000 gauss magnet system and has a 15 ohms impedance speech coil. Handling capacity 10 watts. Frequency response 30-16,000 c.p.s. Bass resonance 39 c.p.s.

PRICE: £11.8.3.

Plus P.T. Surcharge of 3/4d.



Stentorian MODEL HE 1012

10" Die-Cast Unit, incorporating 12,000 gauss magnet. Handling capacity 10 watts. Frequency response 30 c.p.s. to 14,000 c.p.s. Bass resonance 35 c.p.s. Fitted with cambric cone and universal impedance speech coil providing Instantaneous matching at 3, 7·5 and 15 ohms. PRICE: £5.11.6.

Pas PT. Surcharge of 1/7d.



Atentorian MODEL H.F.816

8" P.M. Unit, 16,000 gauss magnet. Handling capacity 6 watts. Frequency response 50 c.p.s. to 15,000 c.p.s. Bass resonance 63 c.p.s. Fitted with cambric cone, die-cast chassis and universal Impedance speech coil providing instantaneous matching at 3, 75 and 15 ohms.

PRICE: £7.12.6,

Plus P.T. Surcharge of 2/2d.

Ask your dealer for full details of the Stentorian range or write to

WHITELEY ELECTRICAL RADIO CO. LTD

MANSFIELD · NOTTS · ENGLAND London Office: 109 KINGSWAY, W.C.2 Tel: Mansfield 24762 Tel: HOLborn 3074

WW-092 FOR FURTHER DETAILS

FLEGTROLUBE* MEANS GOSTS SAVED



Electrolube—the highly efficient completely safe electrical and mechanical lubricant is now available in both aerosol (2A-X) and grease tube (2G-X) form to improve contact performance and inhibit tarnish and sparking in all types of electronic and electrical equipment, thus minimising service and maintenance costs. Electrolube definitely improves the mechanical operation of plugs and sockets, rotary and sliding switches and all types of electromechanical device—giving an extra reliability factor to equipment and components wherever it is used.

ELECTROLUBE

Available—through wholesalers and agents all over the world—in the economical aerosol (2A-X) and grease tube (2G-X) compatible with all plastics, rubbers and paints. Also available in 1, $\frac{1}{2}$, and $\frac{1}{4}$ kilo containers.

For full technical details write to:-

U.K. Enquiries: Electrolube Limited, Oxford Avenue, Slough, Bucks. Telephone: Slough 25574 Telex: Electrolube Chamcom Slough 84314

Overseas Enquiries: Electrolube Limited, 16 Berkeley Street,
London W.1.
Telephone: MAYfair 7654

* Registered Trade Mark


WW-093 FOR FURTHER DETAILS

Quedix Sound SYSTEMS & ELECTRONICS

SILICON TRANSISTOR AMPLIFIERS

MODEL

A 80 - 70 WATTS. A 25 - 30 WATTS.



Five channel inputs—two mic, aux., gram., tape, and tape record master gain control, low distortion, standard rack or cabinet mounting, modular construction.

MODEL A.80. A.C. Mains. Dimensions 22in. wide \times $7\frac{1}{4}$ in. high \times $11\frac{1}{4}$ in. deep. Weight 40 lbs.

MODEL A.25. A.C. Mains.

Dimensions 22in, wide \times 5in, high \times $8\frac{1}{2}$ in, deep. Weight 27 lbs.

WRITE FOR CATALOGUE AND PRICE LIST

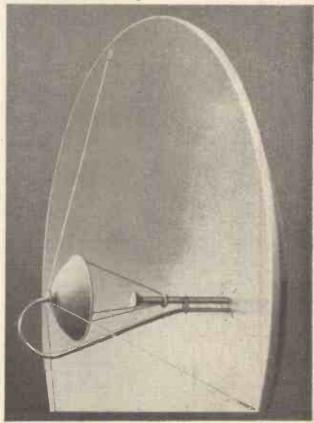
Qudix SOUND SYSTEMS STANSTED, ESSEX.

TELEPHONE:— STANSTEAD 3132/3437

WW--094 FOR FURTHER DETAILS

Communications systems engineers

You may not need this four-port, dual-frequency, dual-polarised microwave aerial but you will certainly need some of the other aerials, feeder cables, waveguides and R.F. switches described in the Andrew catalogue.





Tel: Lochgelly 313. Telex: 72491

WW---095 FOR FURTHER DETAILS



NEW RANGE OF SOLID STATE A.C. MAINS AMPLIFIERS Employing only high grade components and transistors

LT66 12 WATT STEREO AMPLIFIER

If required an attractive wood cabinet with Satin Teak veneer finish can be £3-10-0

A High Fidelity unit providing excellent results at modest output levels.

Frequency Response 30-20,000 cps-2dB Sensitivity 5 mv (max) Harmonic Distortion 0.5% at 1,000 cps.

Output for 3-8-15 ohm Loudspeakers. Input Sockets for 'Mike,' Gram and Radio Tuner/Tape Recorder.

Recommended 8 GNS Retail price Size 9½ × 2¾ × 5½in. Controls (5) Volume, Bass, Treble, Mains Bass, Treble, Mains Switch, Input Selector Switch.

LTA15 15 WATT AMPLIFIER

High Fidelity Output switched inputs for Gram, 'Mike,' Tape, and Radio.

Frequency Response 10-40,000 cps-3dB Bass Control

+18dB to -16dB at 40 cps Treble Control

+17dB to -14dB at 14 Kcs Hum and Noise -8odB

Output for 3-8-15 ohm Loud. speakers. Harmonic Distortion 0.2% at rated output.

Recommended

Retail price

Please send a stamped addressed envelope for full descriptive details of above PICK-UP, ALSO FOR RAC units, also TUNER/AMPLIFIERS STEREO and MONO. AVAILABLE FROM YOUR LOCAL HI-FI DEALER LINEAR PRODUCTS LTD., ELECTRON WORKS, ARMLEY, LEEDS

of the LT55 providing up to 6 watts High Fidelity output on each channel.


Switched Input Facilities Socket (1) Tape or crystal PU (2) Radio Tuner (3) Ceramic PU Microphone

A twin channel version

Controls (6) Volume, Bass, Treble, Balance, Mains Switch,

Input Selector Switch. Stereo/Mono Switch Facia Plate Rigid Perspex with black/silver background and matching black edged knobs with spun silver centres.

Retail price



A successor to our popular Conchord 30 watt unit.

Input Sensitivity 2 mv (max) Output 30 watts.

Output Terminals or Loudspeaker or combination of Speakers with total impedance between 3 ohms

and 30 ohms. Three individually controlled Jack Inputs for

mixing purposes

AN IDEAL UNIT FOR VOCAL AND INSTRUMENTAL GROUPS SUITABLE FOR ANY KIND OF 'MIKE' AND INSTRUMENT PICK-UP, ALSO FOR RADIO, TAPE OR GRAM.

(20 00 00 00

Size $12 \times 3\frac{1}{2} \times 6$ in.

Recommended **20 GNS** Retail price

Size $12 \times 3\frac{1}{2} \times 6$ in. Housed in fully enclosed stove enamelled steel case.

Controls Vol (1) Vol (2) Vol (3) with mains switch, Treble 'lift' and 'cut'. Bass 'lift' and 'cut.'

WW-096 FOR FURTHER DETAILS

Size $9\frac{1}{2} \times 3\frac{3}{4} \times 5\frac{1}{4}$ in.

-M. R. SUPPLIES, Ltd.

Known for many years as the most reliable source of the following specialised material—always right up to date. Careful packing—immediate delivery. Prices nett.

EXTRACTOR FANS. Ring mounted all metal construction. T/E induction motor, silent operation, 8in, Biade, 10in, max dia, 400 C.F.M. 55/15j- (des. 5f-). Same model 10in, Blade, 12in, max dia, 500 C.F.M. 26/6j- (des. 6j-).

SMALL GEARED MOTORS. In addition to our well-known range (List GM.564), we offer small open type 8.F. Units, 200/250 v. A.C., 1, 6, 12, 24, 80 r.p.m., approx. bin. long with 1in. shaft projection each side and enclosed gearbox. Suitable for display work and many industrial uses. Only 69/6 (des. 3/-).

SYNCHRONOUS TIME SWITCHES (Our very popular speciality). 200/250 v. 50 c, for accurate pre-set switching operations. Sangamo 8.254 providing up to 3 on-off operations per 24 hours at any chosen time, with day-omitting device (use optional). Capacity 20 amps. Compactly housed 4in. dia., 31in. deep. 25/18/8 (des 4/6). Also same excellent make new Domestic Model, no wiring and easy setting and installation. Portable with lead and 13-amp. plug, same duty as above (less Day-omitting). 24/9/8 (des.-4/6). Full instructions sent with each.

MINIATURE VARIABLE TRANSFORMERS (Philips). Remarkable higher duty mode for immediate delivery from stock. Enclosed type only 3 in. dis. Input 200/240 v. Output continuous 0/250 v. 0.7 amp., the perfect unit for controlling small motors, etc., £4/8/6 (des. 3/6).

MINIATURE COOLING FANS, 200/350 v, A.C. With open type induction motor (no interference). Overall 4in. \times 3 μ n. \times 2 μ n. Fitted 6-biased metal impeller. Ideal for projector lamp cooling, light duty extractors, etc., 4tl only 28/6 (des. 4/6).

projector lamp cooling, light duty extractors, etc., still only 28/6 (des. 4/6).

MINIATURE RUBNING TIME METERS (Sangamo). We have great demands for this remarkable unit and can now supply immediately from stock. 200/250 v. 50 c. synchronous. Counting up to 9,999 hours, with 1/10th indicator. Only 14in. square, with cyclometer dial, depth 2in. Many industrial and domestic applications to indicate the running time of any electrical apparatus—casy to install, 60/- (post psid).

AIR BLOWERS. Highly efficient units fitted inducation totally enclosed motor 230/260 v. 50 c. 1 ph. Model 8D.26, 60 CFM (free air) to 11.5 GFM at .15 WG (size approx.) 5 x 6 x 7 in. Outlets 23/10/- (des. 5/-). Model 8D27, 120 CFM (free air) to 40 GFM at 1.2 WG, 8 x 7 x 9 in., outlet 24 in. squ., 211/15/6 (des. 5/-). Model 8D26, 260 CFM (free air) to 127 GFM at 1.5 WG, 11 x 8 x 9 in., outlet 3 in. sq., 213/17/6 (des. U.K. 7/6).

SYNCHRONOUS ELECTRIC CLOCK MOVEMENTS (as mentioned and recommended in many national journals). 200/256 v. 50 c. Self-starting. Fitted spindles for hours, minutes and central sweep seconds hands. Central one-hole fixing. Dia. 24m. Depth behind dial only lin. With back dust cover, 25/6 (des. 1/6). Set of three brass hands in good plan style. For 5/71n. dial 2/6. For 8/10 dial 3/6 set.

SYNCHRONOUS TIMER MOTORS (Sangamo). 200/250 v. 50 c/s. Self-starting 2in, dia. x 1½in, deep. Choice of following speeds: 1 r.p.m., 12 r.h.p., 1 r.p.h., 1 rev. 12 hours, 1 rev. per day. Any one 39/6 (des. 1/6). Also high-torque model (G.E.C.), 2½in. x 2in. x 1½in. 6 r.p.m., 57/6 (des. 1/6).

IMMEDIATE DELIVERY of Stuart Centrifugal Pumps, including stainless steel (most models), Philips Variable Transformers (all models).

M. R. SUPPLIES, Ltd., 68 New Oxford Street, London, W.C.1

(Telephone: 01-636 2958)

Accurate and direct measurement of speed without coupling to moving parts

Resonant Reed TACHOM

for hand use or permanent mounting.


Ranges and combinations of ranges from 900 to 100,000 r.p.m.

Descriptive literature on FRAHM Tachometers-and Frequency Meters is freely available from the Sole U.K. distributors:

ANDERS ELECTRONICS LTD. 103 HAMPSTEAD ROAD LONDON NW1 **TELEPHONE EUSTON 1639** MINISTRY OF AVIATION APPROVEO

WW-097 FOR FURTHER DETAILS

RADIO MICROPHONE SYSTEMS audio limited



The Radio Microphone Systems designed and manufactured by Audio Limited are being chosen more and more by television organisations, film studios and theatres in Britain and abroad as well as for commercial and scientific applications. Audio Radio Microphone Systems conform rigidly to G.P.O. regulations and are exceptionally compact. They recently proved themselves under some of the severest operating conditions ever encountered in an. outside TV broadcast. A brief resume of systems at present available is given below. Others in course of development include higher power transmitters for outdoor work.

R.M.S.5—General-purpose system using AU.18 transmitter and receiver as illustrated top right.

R.M.S.7—Professional, extra-compact system with AU.18 incorporating audio compressor and pocket-size receiver as shown to right.

R.M.S.9—With AU.18 transmitter as for R.M.S.7 and full professional receiver which includes push button controls and headphone monitoring. Carrier cases for the receiver are available in leather or wood.



Talk back equipment suitable for TV studios; Receivers to G.P.O. specifications. No. W.6303 and W.6345.




TOP LEFT—AU.18 Transmitter. 4\in. x2\in. x\frac{2}{2}\in. x\frac{2}\in. x\frac{2}{2}\in. x\frac{2}{2}\in. x\

TOP RIGHT—R.M.S.5 Receiver. Metal case, black hammer finish. $10in. \times 6in. \times 2\frac{1}{2}in.$, plus handle.

RIGHT—R.M.S.7 Receiver in satin chrome finished case. 7¼ in. × 3¾ in. × ¼ in., plus plug and flexible "whip" aerial.

BELOW—R.M.S.9 Receiver. 12in. × 7in. × 3in. With flexible "whip" aerial. Carrying case in leather for receiver alone or in wood for receiver and accessories available.

All equipment incorporates space for






At the International Broadcasting Convention, London, Sept. 20-22

AUDIO LIMITED, 46 PENTONVILLE ROAD, LONDON, N.1


Telephone: 01-278 (Brunswick) 1020

OCTOBER, 1967


DO YOU KNOW . .




0.2" × 0.2" MATRIX



0.15"×0.15" MATRIX



0.1" x 0.1" MATRIX




0.05" × 0.05" MATRIX




0.2"×0.1' MATRIX



0.156" x 0.1" MATRIX



0.1" × 0.1" MATRIX PLAIN



0.1" × 0.1" DOUBLE SIDED

THAT THERE ARE OVER

200



AVAILABLE FROM STOCK?

Dual-in-line integrated circuits can be mounted on standard 0.1in. pitch cards, particularly THE NEW DOUBLE SIDE 0.1in. MATRIX BOARDS. These provide an inexpensive method of producing prototype, or short or medium quantity production runs. No special sockets for bread-boarding are required. The 0.1in. square matrix also directly accepts TO5 can packages if used in conjunction with a "spreader."

Send for free details to:-

VERO ELECTRONICS LTD.,

INDUSTRIAL ESTATE, CHANDLER'S FORD, EASTLEIGH, HANTS. SOS 3ZR

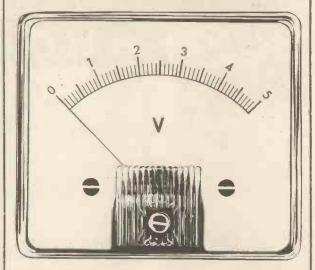
Telephone: Chandler's Ford 2921

Telex: 47551

BRANCHES AND AGENTS THROUGHOUT THE

WW-099 FOR FURTHER DETAILS

METER PROBLEMS?



A very wide range of modern design instruments is available for 10/14 days delivery.

Full Information from:

HARRIS ELECTRONICS (London) LTD.
138 GRAYS INN ROAD, W.C 1. Phone: 01/837/7937

WW-100 FOR FURTHER DETAILS

When you are ready for better equipment move up to LUSTRAPHONE quality

LUSTRAPHONE

microphones: audio equipment
accessories: components: fitments
send for illustrated information

LUSTRAPHONE LTD

St. George's Works, Regents Park Road, London, N.W.1 Telephone: 01-722 8844

WW-101 FOR FURTHER DETAILS



AVONCEL EQUIPMENT TROLLEYS

Medium Duty from £17. Heavy Duty from £35. Wide range of Standard Models. Quick Delivery. Special Models made to order.

"AVONCEL"

AVON COMMUNICATIONS & ELECTRONICS LTD
318 BOURNEMOUTH (HURN) AIRPORT
CHRISTCHURCH, HANTS. Tel. NORTHBOURNE 3774 (P.B.X.)

WW-102 FOR FURTHER DETAILS

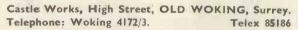
CASTELCO SWITCHES

Manufacturers of top quality miniature precision switches rated at 1 amp. and 2 amp. 250 v. A.C./D.C. and low voltage. To British and Overseas specifications.



We invite your enquiries.
Comprehensive Catalogue
available on request.

CASTELCO (G.B.) LTD.,



WW-103 FOR FURTHER DETAILS

TRANSFORMERS COILS CHOKES TRADE F

LARGE OR SMALL QUANTITIES
TRADE ENQUIRIES WELCOMED

SPECIALISTS IN

FINE WIRE WINDINGS

MINIATURE TRANSFORMERS
RELAY AND INSTRUMENT COILS, ETC.
VACUUM IMPREGNATION, TO APPROVED STANDARDS

ELECTRO-WINDS LTD.

CONTRACTORS TO G.P.O., A.W.R.E., L.E.B., B.B.C., ETC.

123 PARCHMORE ROAD, THORNTON HEATH, SURREY
01.653.2261 CR4.8LZ EST. 1933

WW-104 FOR FURTHER DETAILS

Your choice of Live Sockets - Instantly!

A Lexor DIS-BOARD gives you up to 6 sockets from one power outlet. Portable or permanent fixing, compact units, with safety neon. Over 1,000 socket combinations available from stock.
All types of fittings and finishes.

brochure from LEXOR DIS-BOARDS LIMITED, Allesley Old Road, Coventry. Telephone 72614 or 72207



WW-105 FOR FURTHER DETAILS

YOU WANT PARTS URGENTLY

-almost immediately!

So what do you do?

You reach for the 'phone and dial ONO 239 8072, if it is anything made by the United-Carr Group. You will be surprised how soon you'll get what you want.

Your immediate needs are our business

We exist to supply the small user quickly with standard parts made by these Companies and carry large stocks of their fasteners and clips and a wide range of Radio, Electronic and Electrical components. We're geared to speedy handling and dispatch.

But you will need our latest catalogue

For quick and accurate ordering you should keep our comprehensive catalogue by you. This useful reference book gives full details of the wide range of parts we stock—nearly everything of the kind that you are likely to require.

Even though not ordering anything immediately, you should write now for this useful publication and so be ready to handle rush jobs whenever they arise.

United-Carr Supplies Ltd., Frederick Road, Stapleford, Nottingham. Sandiacre 8072 STD ONO 239 8072







STOCKISTS

UNITED-CARR SUPPLIES

UNITED-CARR GROUP

WW-106 FOR FURTHER DETAILS

SERVISCOPE TYPE D52

52 portable, double-beam

This tough little doublebeam portable 'scope has Y sensitivity of 100mV/cm., DC-6Mc/s:10mV/cm., DC-1 Mc/s, 60 nanosec rise time, 18 calibrated sweep speeds plus variable, full range of triggering modes including TV sync., and a 5" flat-faced PDA tube for utmost clarity of readout, It weighs 24 lbs... costs £99. (United Kingdom only).

Serviscope* type D52 is one of thirteen low-cost oscilloscopes described in the current Telequipment short form catalogue. If the price is too high, or the performance limited for your purposes, have a look at the rest of the range; it extends from a basic oscilloscope at £23 10s to the comprehensive 3-'scope. 8-amplifier, 43/53 system.

ELEQUIPMEN



Telequipment Ltd · Southgate · London N14 · 'Phone: 01-882 1166 Serviscope TELEQUIPMENT FOCUS ower ore TRIG. X SHIFT T.V. H.F mil ¥.1 LOWER TRACE Y2 UPPER TRACE YI VOLTS/CM Y SHIFT VOLTS/CM 20 -

* Serviscope is a registered trade mark

Editor-in-chief:

W. T. COCKING, F.I.E.E.

Editor:

H. W. BARNARD

Technical Editor:

T. E. IVALL

Editorial:

B. S. CRANK

F. MILLS

G. B. SHORTER, B.Sc.

Drawing Office:

H. J. COOKE

Production:

D. R. BRAY

Advertisements:

G. BENTON ROWELL (Manager)

J. R. EYTON-JONES

Iliffe Technical Publications Ltd., Managing Director: Kenneth Tett Editorial Director: George H. Mansell

Dorset House, Stamford Street, London, S.E.1

Subscribers are requested to notify a change of address four weeks in advance and to return wrapper bearing previous address

© Iliffe Technical Publications Ltd., 1967. Permission in writing from the Editor must first be obtained before letterpress or illustrations are reproduced from this journal. Brief extracts or comments are allowed provided acknowledgement to the journal is given.

VOLUME 73 No. 10 PRICE: 3s.

FIFTY-SEVENTH YEAR OF PUBLICATION

Wireless World

ELECTRONICS, TELEVISION, RADIO, AUDIO

OCTOBER 1967

463	What	is the	Electronics	Industry 2

- 464 Domestic Receiver Techniques
- 472 Stereo Signal Simulator
- 476 Colour TV Standards Converter
- 482 Semi-stabilized D.C. Supply
- 483 German Colour Television Starts
- 488 Wireless World Digital Computer-3
- 496 New Measurement Techniques
- 500 Colour TV Circuit Round-up

by T. D. Towers

by G. W. Short

by D. E. O'N. Waddington

SHORT !TEMS

- 470 R.S.G.B. Show
- 471 BBC-2 Reception
- 471 Stroboscopic Hologram Interferometry for Transducers
- 475 Temperature Compensation Method for Oscillators
- 495 Manchester Electronics Show
- 498 Bistable Resistors
- 505 Component Specifications

REGULAR FEATURES

- 463 Editorial Comment
- 478 World of Wireless
- 480 Personalities
- 482 Books Received
- 487 October Meetings
- 494 Books Received
- 495 Literature Received


- 499 World of Amateur Radio
- 506 Letters to the Editor
- 509 News from Industry
- 510 New Products
- 516 Conferences and Exhibitions
- 516 H.F. Predictions

PUBLISHED MONTHLY (3rd Monday of preceding month). Telephone: 01-928 3333 (70 lines). Telegrams/Telex: Wiworld Hiffepres 25137 London. Cables: "Ethaworld, London, S.E.1." Annual Subscriptions: Home: £2 6s 0d. Overseas; £2 15s 0d. Canada and U.S.A.; \$8.00. Second-Class mail privileges authorised at New York N.Y. BRANCH OFFICES: BIRMINGHAM: 401, Lynton House, Walsall Road, 22b. Telephone: Birchfields 4838. BRISTOL: 11 Marsh Street, 1. Telephone: Bristol 21491/2. COVENTRY: 8-10, Corporation Street. Telephone: Coventry 25210. GLASGOW: 123, Hope Street, C.2. Telephone: Central 1265-6. MANCHESTER: 260, Deansgate, 3. Telephone: Blackfriars 4412. NEW YORK OFFICE U.S.A.: 300 East 42nd Street, New York 10017. Telephone: 867-3900

O.K!

-so you're not a

patient...



.... only when you have been seriously ill yourself do you realise the importance of immediate communication. It may only bring simple re-assurance—it can mean the difference between life and death.

G.E.C. have a communications system for every need, not the least of which is G.E.C. Nurse Call, a simple bed-side system easily operated by children or the chronic sick.

Particularly if you are connected with hospital administration, you should know more about Nurse Call. Ask G.E.C. about it today. G.E.C. systems are adaptable to industrial or commercial use where instant communications are essential. Could you use such a system?

G.E.C. Communications—increasing efficiency, helping the community.

Radio Telephones, Mobile
Air-to-Ground, Long Distance &
Hospital Communications.
Closed Circuit Television.
Remote Control & Supervisory Systems.

Communications Division

G.E.C.

Electronics

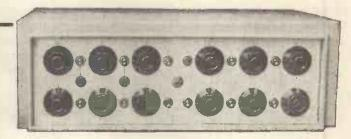
Information Centre, G.E.C. (Electronics) Limited, Communications Division, Spon Street, Coventry Telephone: Coventry 24155. A subsidiary of the General Electric Company Limited, of England

-Vortexion

quality equipment

12-WAY ELECTRONIC MIXER

The 12-way electronic mixer has facilities for mixing 12 balanced line microphones. Each of the 12 lines has its own potted mumetal shielded microphone transformer and input valve, each control is hermetically sealed. Muting switches are normally fitted on each channel and the unit is fed from its own mumetal shielded mains transformer and metal rectifier.



FOUR-WAY ELECTRONIC MIXER

This unit provides for 4 independent channels electronically mixed without "spurious break through," microphony hum and background noise have been reduced to a minimum by careful selection of components. The standard 15-50 ohm shielded transformers on each input are arranged for balanced line, and have screened primaries to prevent H.F. transfer when used on long lines.

The standard 5 valve unit consumes only 18.5 watts, H.T. is provided by a selenium rectifier fed by low loss, low field, transformer in screening box. The ventilated case gives negligible temperature rise with this low consumption assuring continuance of low noise figures.

20,000 ohms is the standard output impedance, but the noise pick-up on the output lines is equivalent to approximately 2,000 ohms due to the large amount of negative feedback used.

For any output impedance between 20,000 ohms and infinity half a volt output is available. Special models can be supplied for 600 ohms at equivalent voltage by an additional transformer or 1 milliwatt 600 ohms by additional transformer and valve.

The white engraved front panel permits of temporary pencil notes being made, and these may be easily erased when required. The standard input is balanced line by means of 3 point jack sockets at the front, or to order at the rear.

THREE-WAY MIXER and peak programme meter, for recording and large sound installations etc.

This is similar in dimension to the 4-Way Mixer but has an output meter indicating transient peaks by means of a valve voltmeter with a 1 second time constant in its grid circuit.

The meter is calibrated in dBs, zero dB being 1 milliwatt-600 ohm (.775V) and markings are provided for + 10dB and -26 dB. A switch is provided for checking the calibration. A valve is used for stabilising the gain of this unit. The output is 1 milliwatt on 600 ohms for zero level up to +12 dB maximum. An internal switch connects the output for balance, or float. This output is given for an input of 40 microvolts on 15 ohms.

An additional input marked "Ext. Mxr." will accept the output of the 4-Way Mixer converting the unit into a 7-Way controlled unit. This input will also accept the output of a crystal pick-up but no control of volume is available. The standard input is balanced line by means of 3 point jack sockets at rear but alternative 2 point connectors may be obtained to order at the front or rear as desired.

The 8 valves and selenium rectifier draw a total of 25 watts.

10/15 watt Amplifier with built-in mixers. 30/50 watt Amplifier with built-in mixers.

2 × 5-way stereo mixers with outputs for echo chambers, etc.

Full details and prices on request.

VORTEXION LIMITED, 257-263 The Broadway, Wimbledon, S.W.19

Telephone: LIBerty 01-542-2814. 01-542-6242/3/4.

Telegrams: "Vortexion London S.W.19."

OCTOBER, 1967

Racal has automatic 500 MHz Frequency Measurement all tied up



Top the 806 with the 803 and you have packaged performance. Measure to 500 MHz automatically, with the resolution and accuracy of the counter and the Racal Patent automatic heterodyne system built into the 803 convertor.

806R is Racal's Star H.F. band Digital Frequency Meter. Costs

803R is our new *fully* Automatic Frequency Convertor. Costs you £350. Nowhere can you buy Price/Performance like this. Just £795 the pair.

806/803 COMBINATION GIVES YOU:

- 20 Hz to 500 MHz to within 10 Hz in 1.5 seconds
- 100 mV, sensitivity.
- latched 6 digit display
- accurate to within 1 part in 107, 3 minutes from switch-on
- stable to 2 parts in 10⁸ per day
- automatic operation of the convertor
- 1248 B.C.D. output to printer as an option
- remote operation as an option

Phone or write for information and a demonstration date RACAL INSTRUMENTS LTD., CROWTHORNE, BERKSHIRE, ENGLAND, Telephone: Crowthorne 5652 · Telex: 84166.



Marconi complete naval communications


A complete range of communications equipment using s.s.b, i.s.b and all other modes of h.f and m.f transmissions, designed specifically for naval communications systems.

- Simple, precise and highly accurate continuous decade selection of frequencies in 100 Hz steps.
- Rigid stability controlled by a single high accuracy frequency standard.
- Extreme simplicity of operation combined

with versatility of service and high quality performance.

- Synthesizers and wideband amplifiers employed in these systems, which make maximum use of semiconductors.
- NATO codified.
- Complete system planning and installation.

This new range of Marconi equipment has already been used in the modernization of the communications of 10 Navies.



Marconi naval radio and radar systems

AN 'ENGLISH ELECTRIC' COMPANY



Mallory supplied them!



What can we do for you?

The new M.E.L. miniaturised communications receiver measures only 6" x 3\frac{1}{4}" x 1\frac{1}{2}" yet it has a double superheterodyne circuit covering the range 40 kHz to 30 MHz, automatically operated pre-selection filters, and a digital frequency display tuning system with the incredibly long equivalent scale length of more than 300 inches. The power needs of this electronic miracle are met by two standard Mallory Duracell mercury TR-134 batteries which can, if necessary, operate it continuously for 24 hours. And the whole unit, batteries included weighs a mere two pounds. Mallory batteries have impressed equipment designers all over the world by their amazing power/weight ratio, their leak and

corrosion resistance, their ability to hold their power for years and yet deliver full capacity at a moment's notice. That's why they are used in space probes, medical research, aircraft and marine rescue beacons and in everyday uses such as cine cameras, flash units, portable radios, tape recorders and other battery powered equipment.

What can we do for you?

If you have portable power problems our sales and applications engineers are at your service. Contact our OEM & Government Sales Department at this address: Mallory Batteries Limited, Gatwick Road, Crawley, Sussex, Crawley 26041.

It's good business to do business with



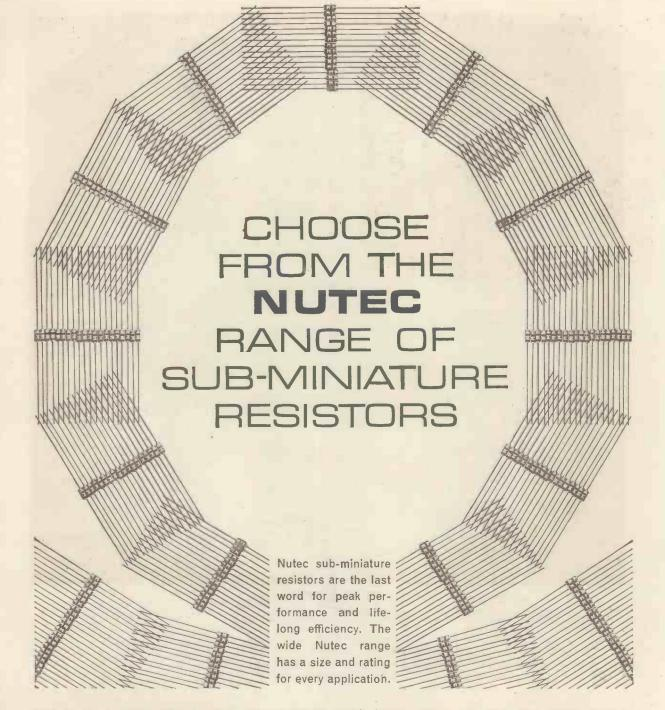


LUGTON & CO. LID., 207/210 Tettenham Court Koad, London, W.I. Telephone Museum 3261.

SASCO, P.O. Box No, 20, Gatwick Road, Crawley. Sussex. Telephone: Crawley 28700. Chipping Sodbury 2641. Cumbernauld 25601. Hitchin 2242

PORTUGAL: Agencia Anglo Portugesa, Avenida Fontes Pereira de Meno 15-40 LISBON I. SINGAPORE: Nanyang Radio Co., 213 Victoria St., SINGAPORE7.

SOUTH AFRICA: Joseph Teer & Son (pty) Ltd., 40 Clommel Chambers, Cr. Eloff & Market Streets, JOHANNEI BURG. (Box 1630).



It's hard to resist the variety of Nutec resistors... ranging from 1/4 watt right down to 30 mW for carbon film, and 2 watt down to 1/10 watt for metal film, with extra low temperature coefficient types available too! Want to know more about resistors from Nutec? Get in the picture by posting this coupon now!

Please send me the facts now – plus a free sample!

NAME

POSITION

ADDRESS.

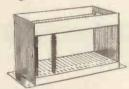
WW/10.



ACCESSORIES

A full range of accessories are available for PIDAM. Shown available for PIDAM. Shown are the meter, scaled 0-9, at 32/6. Test prods insulated and flexible with fine steel clips at the tip, red or black at 11/6. the tip, red or black at 11/6. High speed resetting counter including bezel and socket, with speed of over 40 operations per sec, 150/-. Plug-in Octal relay 24v. with two changeover at 17/6. Not shown: 8 range test meter, 39/6. Oscilloscope made for us by Advance, £25.





"A" board shown plugged into "M" 20-way connector with "S" board with supports. Note: Power supply rails at right angles to signal rails "A" boards, at each. 20-way 8/6 each. 20-way
"M" connector 9/"S" SUPPORT pair. Less for quan-tities. DIVIDE BOARD



TRANSFORMERS Two West Hyde transformers are available for tran-sistorised equipavailable for train-sistorised equip-ment one at 2 amps, giving 6, 10, 15, 18 and 30v. i.e., 3, 4, 5, 6, 8, 9, 10, 12, 15, 18, 24 10, 12, 15, 18, 24 and 30 with 12-0-12 and 15-0-15. The second at 1 amp. 6, 10, 18v. taps. Price 32/- and 22/-.



The Contil divide board can be used for decoding from 9 bistables giving a count up to 512. Includes resetting and decoding diodes

and switches. To

PIDAM (Plug-in Digital and Analogue Modules) perform all the usual logic functions, but, unlike other units, can be plugged in, using their B9A bases and can be quickly connected to the required configuration. To help learning, the module covers are easily removable for circuit examination and sets of components are available.

The 16 modules have an enormous range of use, from a single MONO for a tachometer, to over 300 units in a computer interface; nevertheless, their greatest asset is extreme simplicity. Design time is cut and elaborate breadboards superseded and any reader of "Wireless World" could, with PIDAM, build up a low cost system for his own needs. for his own needs.




PIDAM BROCHURE

Send for this complete explanatory booklet showing detailed examples of use and circuit diagrams of all modules. Examples and circuits given include voice-operated switch alarms, flashers, tachometer, timers, batch counters, etc. meter, timers batch counters, etc 3/6 post free.

per module range from 9/6 to 28/- and all necessary accessories are supplied. A complete starting kit is only £19/19/-. (normally £22/16/-).



B1 (Bistable) module shows B9A base for ease of connection, Pins 7, 8, 9 are always power con-



PIDEC

(Plug-in Digital Educational Cir-cuit.) This Pidec unit allows seven modules to be interconnected for demonstration or mock-up without soldering. Including internal power supplies, 370/-.

PRINTED CHASSIS


boards and connectors on ½" centres.

Prices from 45/6
down to -37/- for quantities.

CONTIL CASES

Contil cases are mass-produced to give the lowest prices Printed circuit chassis type "P" which fits into 1277 or 16127 case, or type "Q" which can be mounted on an aluminium chassis. Both types take up to 20 is 7" x5" x5". Individually packed, inc. feet and screws. yet. In 21-gauge steel. Finished hammer blue, with 18gauge front panel supplied with easy-to-strip protective covering for easy marking out. For ease of ordering Contil cases are described by their dimensions, i.e. 755

lange of		ONE	FIVE
hromium -	755	45/6	44/
lated and Del-	867 or 975	47/6	46/
in handles avail-	1277	53/-	51/-
ble with match-	16127	98/6	96/6
ng chassis,	191010	133/-	130/-
pare panels, etc.	Kit £11/19/-, (normally	£14/12/).	



"BRIGHTLIFE" NEONS

25,000 hr. average life with high intensity and resistor in housing; either $\frac{1}{6}$ " or $\frac{1}{2}$ " dia. Standard units 160-250v. with 6" lead

variants. 10 at 2/6 each with 10 different caps. In quantity down to 1/6 each. Neon only, down to 6d each.



NEON

The smallest Type "Q2" o t yet. Type "Q2" overall dia. 16", body length for. With resistor for mains, 3/6 each. Minimum quantity down to 2/4 each.






REED SWITCH

The West Hyde Reed Switch work to 2,000 times a second for more than fifty thousand million operations. Ideal for: over and under speed monitors, counting, timing, switching, rev counting, etc. Her-metically sealed and moulded. Prices from 14/- each to 7/- each per thousand.





Digital computer modules are available including bi-stables, flip flops, comparastables, flip flops, compara-tors (coincidence gate), neon driver, 5NOR, 2NOR × 2. 5NAND, and RESET. Also available are neons for drive by transistors, display boards, divide boards, together with escutcheons that only reescutcheons that quire round holes

1	CONTIL LOW COST	PRINTED	CIR	CUIT
}	BOARDS	ONE	TEN	FIFTY
1	Standard transistor board	8/6	7/6	7/-
	Half board B9A	7/-	5/6	4/6
	B7G or B9A boards inc. their			
ks at up	four respective bases	9/6	8/6	8/-
han fifty	Connectors, 20 way		8/6	8/-

Connectors, 20 way ... 7/- 6/6 di-10-way ... 5/- 4/6 di-"P" chassis to fit [277 Contil 39/6 37/6 37/-Printed circuit kit: including case, normally £14/8/6 for only £11/19/6.

All products ex-stock for normal quantities. Re-turn of post service. No S.A.E. Minimum order £1. Fully detailed leaflets available. All prices include postage and packing.

PLEASE NOTE

■WEST HYDE

WEST HYDE DEVELOPMENTS LTD.

30 HIGH, STREET, NORTHWOOD, MIDDLESEX

Tel: Northwood 24941

Radio Lasky's

SP: Same

DEMONSTRATION STUDIOS

Lasky's High Fidelity Sound Centres

With the opening of our latest branch to be devoted exclusively to High Flieldity equipment, 118 Edgware Road, London, W.S., we have created a companion and complementary Hi-Fi Centre to the now famous 43 Totenham Gourt Road, W.I. Together these Centres offer you the unique facility of seeing and hearing all the latest equipment by all the World's leading, manufacturers together with a wide range of equipment cabinets and speaker enclosures. Our experienced staff are on hand to help you plan a complete system and to select the equipment most suitable to your requirements. In addition we are often able to often a considerable cash saving when you choose a complete system.

If you cannot call at any of our branches please send details of your requirements to our head office and we shall be pleased to quote without obligation. We operate the "Purchase Tax Free" scheme for overseas visitors. Full H.P. terms available.

PACKAGE DEALS

A Lasky's "Package Deal" allows you to purchase the complete Audio System of your choice at a worthwhile cash saving. We shall be pleased to quote our "Package Deal". Prices for any selection of equipment of your own choice. Send us details of your requirements. H.P. and Easy Credit Terms can be arranged on "Package Deals."

TAPE RECORDERS

MAGNAVOX 363 TAPE DECKS

The very latest 3 speed model—14, 33, 74 l.p.s., available with either 1 track or 1 track head. Foatures include: pause control; digital counter; forward and rewlind; new 4 poles like of top plate 134 x 11 x 6 lin, deep belew unit plate. For 200/280 v. A.C. mains, 50 c.p.s. operation. New unused and uilly guaranteed.

LASKY'S PRICE i track £10.10.0 Carriage and LASKY'S PRICE i track £13.9.6 Packing 7/6 extra

SPECIAL FOR OVERSEAS CUSTOMERS—the new Magnavox-Collaro 363 Deck for 110/125 v. 5) or 60 c.p.s. mains now available, prices as above. Post to any part of the world, 35/s.

NEW MARTIN TAPE RECORD REPLAY AMPS.

OUTSTANDING VALUE-THE 'TELETON' 701

7-TRANSISTOR TWO-SPEED CAPSTAN DRIVE MAINS/BATTERY RECORDER

An outstandingly high quality machine that is imparalleled for value. Performance is equal on both mains and battery, excellent music and speech characteri ties make this the ideal home or office required.

Look at these outstanding features:

Look at these outstanding features:

• 7 transistor and 3 dode circuit—800m W oritput, • Two speed, 1; and 3; i.p.s., capstandrive system (wow and flutter better than 0.3% at 3; i.p.s.). • Built-in 10;948 v. A.C. convertor for mains operation or uses 4×1.6 v. A.C. convertor for mains operation or uses 4×1.6 v. to test the convertor for mains operation or uses 4×1.6 v. to test the convertor for mains operation or uses 4×1.6 v. to test the convertor for mains operation of uses 4×1.6 v. to test the convertor for mains operation or uses 4×1.6 v. to test the convertor for mains operation of uses 4×1.6 v. to test the convertor for mains operation of the convertor for the conv

LASKY'S PRICE 24 GNS. Post free,

NEW INTERNATIONAL TAPE

	FAMOUS AMERICAN MADE	RKAND	TAPE AT RECORD LOW PRICES	;
3in.	Message tape, 150ft	2/6	5 in. Long play, 1,200ft. Acetate	12/6
3in.	Message tape, 225ft	3/9	57in. Standard play, 850ft. P.V.C	11/6
	Message tape, 300ft	7/6	5iln. Triple play, 2,400ft. Mylar	45/-
	. Triple play, 600ft. Mylar	10/-	5gin. Long play, 1,200ft. Mylar	15/-
	Triple play, 900ft. Mylar	17/6	7in, Standard play, 1,200ft. Acetate	12/6
5in.	Double play, 1,200ft. Mylar	15/-	7ln. Standard play, 1,200ft. Mylar	12/6
5ln.	Long play 900ft. Acetate	10/-	7ln. Long play, 1,800ft. Mylar	19/6
5in.	Standard play, 600ft. P.V.C	8/6	7in. Double play, 2,400ft. Mylar	25/-
5in.	Triple play, 1,800ft. Mylar	35/-	7in. Long play, 1,800ft. Acetate	15/-
51h	. Double play, 1,800ft. Mylar	22/6	7in. Triple play, 3,600ft, Mylar	50/-
	1/- Post extra pe	r reel. 4 re	els and over Post Free.	

Musicassettes—over 200 titles in stock, Philips, Mercury, Fontana, C.B.S., Pye, Reprise, W.B. Send S.A.E. for full list.

AMPLIFIERS

SOLID STATE MULTIPLEX STEREO AM/FM

TUNER AMPLIFIER CHASSIS

Model T10E-made for U.K. use by Model T10E-marie for U.K. use by famous North American manufacturer and originally installed in De Luxe Hi-Fi console costing several hundred pounds. The chassis to outstanding appearance and quality and offers many unique features plus an extremely comprehensive spec.



prehensive spec.
Features © Separate transistorised AM and FM tuners © 3 AM wavebands—LW, MW and Continental T.R. band © full FM cover with 5 push-button preselected stations (sep. tuning controls for AM and FM ranges) © built-in multiple specific with the specifi

LASKY'S PRICE 59 GNS. Post & Packing 20/-.

SANSUI MODEL MP-2 STEREO MULTIPLEX DECODER

ARISH MUULL MF-Z STERCO MULTIFIER DEGUERS A superbly high quality auxiliary decoder for use with an FM stereo Tuner/Amplifier without multiplex or with a stereo amplifier and sep. FM tuner without multiplex. The unit is housed in a free standing hammer enamed metal cabinet with brushed aluminium control panel and knobs—size 4½ × 4½ × 12½ in. Controls for power on/or filter (interference reducer) and dimension (separation) control. Power on neon and stereo heacon which lights when stereo signal is received. Brief Spec.; 3 valves with Germanium and Bilicon Diodes; Frequency response; 30 e/s to 15 Kc/s — 24B.; Channel separation; over 33 dB at Kc/s; distortion less than 1% at 02-3 v. input signal. Operates on 200/250 v. A.C. Complete with connecting leads and full instructions.



SPEAKERS

FOSTER FCS 104 BOOKSHELF SPEAKER SYSTEM

A new hish quality bookshelf speaker system by the well known Foster Co, of Japan. This system incorporates the latest developments in speaker miniaturisation and has a performance equal to many larger and more expensive units. The sealed infinite battle type housing is finished in high quality test, veneer. The system comprises a lin, dual range speaker, tweeter and crossover network—for 8 W, 160 lmp, operation. Screw tag connections at rear. (Abinet size 91 x 61 x 61 in.

LASKY'S PRICE £9.19.6. 2 for £17.17.0.

RECORD PLAYERS



AUTOCHANGERS B.S.R. **NEW LOW PRICES**

Fully guaranteed complete with cartridge and stylus

NEW-B.S.R. UA70 (Illustrated left) 4 speed mains autochanger superb modern styling at amazingly low price.

LASKY'S PRICE £9/19/6 (ex cartridge)

GARRARD AUTOCHANGERS

AT6 Mk. II 3000LM with stereo cartridge A70 Lab. A Mono/Stereo Lab. A on plinth	£10 £8 £19 £14 £15	19 19 9 19	6 6 6 6	A1000		16	0 0 11
TRANSCRIPTION MOTORS				SINGLE PLAYERS			
GARRARD Lab. 80. Mk. II	£30	9	0		rith	plek-	up
CONNOISSEUR				EMI with Stereo cartridge	23	19	6
				COLLARO Junior 4-speed	£3	9	6
Model B			Ö	GARRARD SRP12	£4	7	6
			9	GARRARD SRP10 mains model	-		6
LENCO C88	£15	15	Ó				6
			8				6
			0		€10	19	6
THORENS TD135 II	£40	5	8		010	10	^
			8				0
			ilable.			TS	0
	ATG Mis. II 3000 LM with stereo cartridge A70 Lab. A Mono/Stereo Lab. A on plinth A50 TEANSCRIPTION MOTORS GARRARD 401 GARRARD 401 GONNOISSEUR Craftsman IF Craftsman IF Model B LENCO GL68 LENCO GL68 LENCO GL68 LENCO GL70 LENCO G99 THORENS TD135 II THORENS TD124 II THORENS TD124 II THORENS TD124 II	ATG Ms. II . £10 3000 LM with stereo cartridge £8 A70 £18 Lab. A MonoyStereo £14 Lab. A on plinth £15 A50 £17 TRANSCRIPTION MOTORS GARKARD 401 £30 GARKARD 401 £30 GONNOISSUR £30 CONNOISSUR £21 Craftsman IF £22 Model B £25 LENCO GL58 £17 LENCO GL70 £29 THORENS TD155 II £40 THORENS TD154 II £40 THORENS TD154 II £40	Lab. A Mono/Sterec 214 19 Lab. A on plinth 215 19 A50 £7 7 TRANSCRIPTION MOTORS GARRARD 401 £30 9 GARRARD Lab. 80, Mk. II £30 7 CONNOISSEUR £31 7 Craftsman IF £17 2 Craftsman III £22 19 Model B £25 4 LENCO GL58 £17 1 LENCO GL58 £17 1 LENCO GL58 £15 15 LENCO GL70 £29 18 LENCO GL70 £29 18 THORENS TD155 II £26 5 THORENS TD155 II £40 5 THORENS TD155 II £40 5 THORENS TD154 II £40 5 THORENS TD154 II £40 5 THORENS TD154 II £40 5 THORENS TD155 £20 13	ATG Ms. II 210 19 6 3000 LM with a tereo cartridge 28 19 6 A70 210 9 0 Lab. A Mono/stereo 2114 19 6 Lab. A on plinth 215 19 6 A50 27 7 0 TRANSCRIPTION MOTORS GARRARD 401 230 9 0 GARRARD 401 230 7 2 CONNOISSEUR 217 2 11 Craftsman II 222 19 6 Model B 225 4 0 LENCO GL58 217 1 9 LENCO GL58 219 10 7 LENCO GL58 219 10 7 LENCO GL58 219 10 7 TENCO GETO 229 18 8 LENCO GG-7 229 18 8 LENCO GG-7 229 18 8 LENCO GG-7 220 18 8 LENCO GG-	ATG Ms. II	ATG Ms. II	ATG Ms. II \$2.00 6 \$42000 £6 \$16 \$3000 Lm with stereo cartridge £8 19 6 \$6 \$6 \$6 \$6 \$6 \$70 \$1.00 \$

LASKY'S RADIO FOR FINEST VALUE and COURTEOUS SERVICE

Lasky's Radio

PRICE 27/6

CONSTRUCTORS BARGAINS



THE SKYROVER DE LUXE

7 transistor plus 2 diode superhet, 6 waveband portable receiver covering the full Medium. Waveband and Short Waveband 31:4543 and also 4 separate switched bandspread ranges, 13M, 16M, 19M,, and 25M, with Band Spread Tuning for accurate Station Selection. The coil pack and tuning heart is factory assembled, wired and tested. Superhets, 470 Kefs. Mullard Transistors. Uses 4 U2 batteries. 5in. Ceramic Magnet P.M. Speaker, 500 MW Output. Telescopic Aerial and Ferrite Rod. Aerial. Tone Circuit. In wood cabinet, size 11½ × 6½ × 3ln., covered with washlable material, plastic trim and handle. Car aerial socket fitted.

Can now £8.19.6 Post be built for £8.19.6 %- extra.

H.P. Terms: 80/- deposit and 11 monthly payments of 12/9 Total H.P.P. £10/0/3.

Data 2/6. Refunded if you purchase parcel. Four U2 batts, 3/4 extra. All components avail. sep. A simple additional circuit provides coverage of the 1100/1950M. Long Waveband. All necessary components with construction data. Only 10/- extra. Post Free. This conversion is uitable for receivers already constructed.

LASKY'S MINIATURE TRANSISTOR AMPLIFIER **MODULES**

Incorporating the very latest circuitry to provide high sensitivity and good quality in conjunction with extremely small size and compactness. High quality Newmarket transistors used throughout. All designed to operate on 9 v. miniature battery. Add 1/- P. & P. on each.

TYPE LEPC 1. 3 transistor. Input sens. 50mV., output 150mW. output imp. 40Ω size 2×1× in.

TYPE LRPC 4.5 transistor. Input sens. 150mV., output 330mW., output imp. 15 Ω ., size $2\frac{1}{2} \times 1\frac{1}{2} \times \frac{1}{2}$. TYPE LEPC 5. 6 transistor. Input sens. 8mV., output 3W., output imp. 3Ω, size

LRPC 9. High to Low input matching preamplifier. Input imp. 1 megohm, output imp. 2 k/ohnis. Size 1½×1½×½in. PRICE 10/6

LRPC 10. Magnetic tape replay preamp, designed so that a 450 mH head can be matched into any of the audio amp, modules listed above. Size 24×14×2m. PRICE 10/6
Note the LRPC 3 and 10 are sized for use with the LRPC 1. 4 or 5 and are available at the reduced price of 7/6 if bought with the LRPC.

FULLY ENCAPSULATED MODULES

FULLY ENCAPSULATED MODULES

Special function modules—all one size $1 \parallel \times 1 \times 1 \parallel$ in. Complete with detailed function and installation instructions. Send S.A.E. for specification sheets.

TYPE GR-1. Gramophone amp.—provides sufficient power to fill average room. 3Ω output imp. LASKY'S PRICE 30/room. 3Ω output imp.

TYPE CO-1. Morse code practice oscillator—for use with morse key and

LASKY'S PRICE 20/-

3G speaker LASKY'S PRICE 20/-TYPE MT-1. Metronome module—provides audible and visual beat from 30 to 240 beats per minute (for use with 3G speaker)..............LASKY'S PRICE 22/6

SINCLAIR SUPER MINIATURES We stock the complete range, Write for details of package deals.

£5 19 6 PZ-3 POWER PACK for Z-12.... £3 19 6 The Micromatic miniature radio STEREO 25 pre-amp. control unit, fully built £2 19 6 Fully built and tested £9 19 6

BARGAIN—UHF TV TUNERS

Well known British maker's surplus stocks. Now available for the first time to the Home Constructor. Add 2/6 Post and Packing.

74LVE UHF MODEL. In metal case, size 4×6×1½In. Fully tunable—complete with PC86 and PC88 valves. LASKY'S PRICE with valves, 29/6. Without valves 7/6.

TRANSISTOR FM TUNER CHASSIS

Fully tunable—range 88 to 108 Mc/s. Completely wired on printed circuit. 10.3 Mc/s. IF. 6 transistors and 3 diodes. Slow motion tuning drive. Size 6; x 4 x 2 tim. Operates from any 9 v. D.C. source. Full data and circuit.

LASKY'S PRICE \$7.19.6 Post 5/- extra.



SPECIAL INTEREST ITEMS!

TWO BAND TRANSISTOR CAR RADIO BARGAIN! **MODEL CR-62**

A new high-quality imported all-translator superhet car radio that really breaks the quality/ price barrier. Unique features of this set are the four M/W band station pre-selection buttons which you yourself set to your own four favourite stations—this is in-addition to full M/W band cover over 169-300 ke/s (IF frequency 455 ke/s). Externally adjustable serial trimmers ensure maximum output. Six translstor (Including one drift type) and one diode circuit provides powerful 2 W, output. The set is adjustable for use on either pos, or neg, ground 12 y, systems (external line tose fitted). Standard mounting size 62 x 51 x 21n.—front phasel juliarger all round—thished in anotised aluminium with black push buttons, Complete with mounting brackets, full installation instructions and 2 baffe beards (for round or elliptical speaker). Fully guaranteed.

LASKY'S PRICE £9.19.6 Post 5/-.

6 × 4in. elliptical 8 Ω dynamic speaker 17/6 extra -- Post FREE.

SPECIAL OFFER-LOCKING CAR AERIAL

Model \$3003 five section 40in, extension heavy chrome telescopic wing mounting type with unique looking device to protect the antenna when closed Complete with mounting bracket, lead and plug and two "keys."

LASKY'S SPECIAL PRICE 39/6 Post Free with the Royal CR-62. Sep. Post 2/6.

LASKY'S PANEL METERS

Precision made in clear plastic HIOKI of Japan. Each meter boxed and fully guaranteed with all fixing nuts and washers. Sizes are of front panel. Spec. quotes for quantities. Add 1/6 post on each.

	52 3×2 in. (47/6
		32/6 500µA		37/6
	3		S Meter .	39/6
300 V. D.	C	32/6		
TYPE M	K-38A 18in.	square		

TYPE MK-38A 1gin. square	
1 mA DC 22/6	1
5 uiA DC 22/6	1
300 V DC 22/6	5
100μΑ	3
500μΑ	5
1 mA 8 Meter 29/6	1
TYPE KR-65 31 × 31n.	T
1 mA DC 36/-	1
5 mA DC	5
300 V DC	
500rr A 40/8	6

TYPE MK	-45A	2in.	square		10
1 mA DC					25/-
5 mA DC					25/-
300 V DC					25/-
\$00µA					25/-
1 mASM					
TYPE MK	-65 A	. 3is	. squar	e	
1 mA DC					
1 mA DC 5 mA DC 300 V DC					35/- 35/-
1 mA DC 5 mA DC					35/- 35/-

MICROPHONE BARGAIN

STC MODEL 414

500μA 1 mA 8 Meter .

A high quality omni-directional moving coll microphone—suitable for use with sound reinforcement and P.A. systems, tape recorders, transistor amplifers, etc. Attractive grey moulded case for free atanding or hand held use—size 2½×2½×2½in. Complete with 6ft. screened cable. New and unused in maker's carrons—fully guaranteed.

Type A. Low-imp. 200Ω. Type B. High imp. 50KΩ.



μA

TELEVISION IF AMPLIFIERS

Famous 'Maker's Surplus. 38 Me/s. Contains a large number of components: IF transformers, resistors, capacitors, etc., and the following valves: 2-y-PCER9, 1-x-BB91, EF80, EF183 and EF184. Overall size 11½ × 3½ × 4in. deep. Ideal for servicemen and experimenters. This IP amplifier when used with the Valve model UFH Toner provides suitable conversion for B.B.C.2. No circuit available.

LASKY'S PRICE 29/6 Post & Packing 2/6.

COMMUNICATION RECEIVERS

NEW FANTAVOX HE 50

Covers (ull medium waveband and 1.6-4.5 Mc/s. 4.5-12.0 Mc/s. and 11.0-30.0 Mc/s. in separate switched band apread ranges. Two aerials are fitted an internal loop and external telescopic, Controls licitude: B.F.O. Sensitivity. C.W. A.N.L receiver/stand-by. 8 meter. Easy to read fluminated dial with logging scale. For 200/2250 v. A.C. 4 valve plus rectifier. Fitted with internal speaker and socket for phones or external speaker. Cabinet size 13 | x 8 | x 5 | in. Complete with full instruction manual.



LASKY'S PRICE 16 Gns. H.P. Terms available. Post 10/.

207 EDGWARE ROAD, LONDON, W.2 Tel.: 01-723 3271 33 TOTTENHAM CT. RD., LONDON, W.1 Tel.: 01-636 2605

Open all day Saturday, early closing 1 p.m. Thursday 152/3 FLEET STREET, LONDON, E.C.4 Tel.: FLEet St. 2833 High Fidelity Audio Centres

42 TOTTENHAM CT. RD., LONDON, W.1 Tel.: 01-580 2573

118 EDGWARE ROAD, LONDON, W.2 Tel.: 01-723 9789 Open all day Saturday, early closing 1 p.m. Thursday

ALL MAIL ORDERS AND CORRESPONDENCE TO: 3-15 CAVELL ST., TOWER HAMLETS, LONDON, E.1 Tel.: 01-790 4821

WW-118 FOR FURTHER DETAILS



TAPE

We offer you hilly tensilised polyester/mylar and P.V.C. tapes of identical quality hi-fl, wide range recordings characteristics as top grade tape. Quality control manufacture. They are trilly worth a few more coppers than acetate, sub-standard, jointed or cheap imports. TRY ONE AND PROVE IT YOURSELF.

Long
3in. 225ft. 2/9
4in. 450ft. 5/6,
5in. 900ft. 10/6
5in. 1,200ft. 13/7in. 1,800ft. 18/6 Standard 3in. 150ft. 2/3 4in. 300ft. 4/8 5in. 600ft. 7/6 5.in. 900ft. 10/6 7in. 1,200ft. 12/6

Triple
4in. 900ft. 13/5in. 1,800ft. 25/5,in. 2,400ft.34/7in. 3,600ft.44/-Double Double
3in. 300ft. 4/4in. 600ft. 8/5in. 1,200ft. 15/5in. 1,800ft.19/7in. 2,400ft. 27/Pastage 1/- reei.

Quadruple 3in, 600ft. 8/6

Post Free less 5% on three reels.

Quality and Trade enquiries invited

NOTE. Large tape stocks at all branches invited

UNREPEATABLE * SNIPS *

GARRARD AT6 MK II GARRARD SRP12 (110/230v.) 9 Gns. 59/-COLLARO 9 VOLT 4 8PD. HEAVY T/T. LIGHT ABM (list 27) (pap 5/-) ABO 'E LESS CARTRIDGES Mono. Cart. aid 12/-8tereo Ceramic Cart. aid 19/-

AUTOCHANGE PORTABLE CABI-NETS. As used on 18 gns. record player. Due to fortunate purchase we offer complete with motor 49/-PLEASE NOTE. A wide range of cabinets to callers at all branches.

100 HI-STABS 1% to 5% 100 Ω to 5 mΩ. 9/6

CO-AX low loss, 8d, yd. 25 yds. 13/8, 50 yds. 25/-: BBC2 H/D fringe 1/6 yds. 25 yds. 30/-.

100 RESISTORS 6/6 MICROPHONE CABLE. Highest quality, black, grey, white, 1/- YD. Highest 100 CONDENSERS 9/6 Miniature Ceramic, Silver, Mica, etc. 3pF to 5μF. LIST VALUE OVER £4.

All Mail Orders to Brighton please

LONDON—10 Tottenham Court Rd. Tel: MUS 20
PORTSMOUTH—350-352 Fratton Rd. Tel: 22034
SOUTHAMPTON—72 East St. Tel: 25851
WORTHING—132 Montague St. Tel: 25851
BRIGHTON—Devonian Court, Park Crescent Place

Tel: MUS 2639 Tel: 22034 Tel: 25851 Tel: 25851 Mail Order (24-hour Robophone) Brighton 680722

SILICON H.T. RECTIFIERS Guaranteed per-

Guaranteed performance. Top makes. Tested 250 v. working. 120 mA (3 for 6/8) 7/6

Please note
Postage
extra on all
items

LATEST GARRARD

(POSTAGE 5/-)

SRP12	£4.7.6
SP25 (De Luxe Die Cast)	£9.19.0
AT.5	£5.10.0
Modei 50	£7.10.0
Model 1,000	£6.5.0
Model 2,000	£6.10.0
Model 3,000	£8.10.0
	£11.19.0
	£18.10.0
	£24.19.0
401	£27.10.0
ER60 Stereo Ceramic Cartridge	24/-

PLINTHS

Tcak de luxe finish cut out for SP25, Model 50, 1,000, 2,000, 3,000 Model 50, 1,000, 2,000, 59/AT60 Ditto, super Perspex clear cover complete £5.15.0
Lab 50, 401, A70, Superb new hinged lil, teak and Perspex plinth (List £12.10.0) £9.19.0 59/-

BARGAIN PARCELS

BARGAIN PARCELS
Including variable condensers, I.f. colls, loud-speaker plugs/sockets, knobs, pots, condensers, resistors, nuts, botts, cablmet fittings, switches, transformer choke, rectifier, transistors at a small fraction oi list value. Due to heavy deniand we are now packing them in several sizes—TRY ONE.

3 bis. (post 3/-) 9/7 bis. (post 5/-) 17/6
14 bis. (post 8/-) 29/-

HEAVY DUTY 14/20 watt AMPLIFIER KITS

Famous make consisting integrated controls, highlow gain preamp stages feeding EL34 Push Pull Output, C core transformers, complete with instructions down to the last bolt. Current model at fraction of list price.

8½Gns.

Transistorised



HUGE DEMAND ENABLES PRICE REDUCTION

CALLERS A very wide range of electronic components wait you at all branches. Your enquiries velcomed,

Scores Special Bargains

Order now!

SEND S.A.E.OR CALL AT ANY BRANCH FOR YOURS

WW-119 FOR FURTHER DETAILS

even the finest cables

can be stripped speedily and without damage with PLANSEL Automatic Stripping Pliers - a time and money-saving tool if ever there was one, and a "must" for every electrician. Four alternative jaws deal with all sizes of cable from 0.4 to 4.0 m.m., and the synchronized grip-cut action avoids damage even



Send for leaflet No. TO5/10

creators limited Sheerwater, Woking, Surrey, England Telephone: Woking 5981 (15 lines)

a member of the creators group of companies

WW-120 FOR FURTHER DETAILS



capable of producing temperatures of down to -42 centigrade. It can also be used to prevent heat damage during soldering processes, for the rapid freezing of small articles for biological and technical purposes and the prompt location of hairline cracks and other faults in temperature dependent components.

Other Kontakt products:-Kontakt 60 and Kontakt 61 for relay contact Cleaning.

Plastic Spray 70, transparent protective lacquer.

Insulating Spray 72. Kontakt WL. Spray Wash. Antistatic Spray 100. Antistatic agent for plastics.

Politur 80. Polish and cleaner. Fluid 101. Dehydrating Fluid.

Details from UK distributors.

KONTANTARHEMIE

RASTATE BADEN

SPECIAL **PRODUCTS** DISTRIBUTORS LTD.

81 Piccadilly, London, W.1. T WW—121 FOR FURTHER DETAILS Tel: 01-629 9556



WINGROVE & ROGERS LTD DOMVILLE ROAD LIVERPOOL

Telephone: Stoneycroft 2265

LONDON OFFICE: 75 Uxbridge Road · Ealing W.S. Tel: 01-567 7046 WW-122 FOR FURTHER DETAILS

ERS · PERFORAT



Codes: Int. No. 2 Mercury/Pegasus, Elliot 803, Binery and special purpose Codes.

2-5-6-7-8 TRACK AND MULTIWIRE EQUIPMENT



ACCESSORIES

AUTOMATION AND COMPUTER PERIPHERAL

TELEGRAPH

Picture Telegraph, Desk-Fax, Morse Equipment; Pen Recorders; Switchboards; Converters and Stabilised Rectifiers; Tape Holders, Pullers and Fast winders; Governed, Synchronous and Phonic Motors; Teleprinter Tables and Cabinets; Silence Covers; Distortion and Relay Testers; Send/Receive Low and High Pass Filters; Teleprinter, Morse, Teledeltos Paper, Tape and Ribbons; Polarised and specialised relays and Bases; Terminals V.F. and F.M. Equipment; Telephone, Carriers and Repeaters; Diversity Transmitters; Diversity Frequency Shift, Keying Equipment; Line. Mains Transformers and Suppressors; Racks and Consoles; Plugs, Sockets; Key, Push, Miniature and other Switches Cords, Wires, Cables and Switchboard Accessories; Teleprinter Tools; Stroboscopes and Electronic Forks; Cold Cathode Matrics; Test Equipment; Oscilloscopes; Miscellaneous Accessories and Spares.

W. BATEY & COMPANY

Gaiety Works, Akeman Street, Tring, Herts. Tel.: Tring 3476 (3 lines) Cables: RAHNO TRING STD: OHH 282 TELEX 82362



R.S.T. VALVE MAIL ORDER CO. 146 WELLFIELD ROAD, STREATHAM, S.W.16

			1 0 1		0111110
AZ31 9/-	EY51 7/-	QS150/30	6AQ5 5/8	85A2 7/3	0024 15/-
CIC 12/-					
		5/-	6A86 6/-	90AG 45/-	OC25 11/-
CBL31 15/-	EY83 8/6	QS150/36	6AS7 15/-	90AV 45/-	OC26 7/6
OCH35 21/-	EY84 7/6	20/-	6AT6 4/-	90C1 12/-	OC28 16/-
DAF91 4/-			ODAG TO		
DAF91 4/-		Q8150/45	6B4G 16/-	90CG 25/-	OC29 15/-
DAF96 6/3	EZ41 8/-	20/-	6BA6 4/6	90CV 25/-	OC35 11/6
DCC90 7/-	EZ80 5/-	09150/80	6BE6 4/6		0000 48/0
	E2000 01-	Q8150/80		150B2 9/6	OC44 4/6
DF91 3/-	EZ81 5/-	20/6	6BH6 7/-	150B3 8/6	OC45 4/-
DF96 6/3	GT1C 17/6	Q81209 7/3	6BJ6 7/-	801 6/-	
	0220 201			901 01-	OC71 4/6
DH3/91 80/-	GZ30 10/-	QV03-12	6BK4 27/6	803 35/-	OC72 6/-
DK91 5/-	GZ32 9/6	10/-	6BN6 7/6	805 50/-	OC74 6/-
				700 001-	0014 01-
DK92 8/-	GZ34 10/-	QV04-7 12/6	6BQ7A 7/-	807 7/-	OC75 6/-
DK96 7/-	QZ37 12/6	QV05-25 7/-	6BR7 8/6	813 75/-	OC76 6/-
DL66 15/-	H63 8/-	QV06-20		000 4 1070	
				866A 13/6	OC77 8/-
DL92 4/9	HL41DD	25/-	6BW6 7/-	872A 57/6 5651 7/6	OC78 6/-
DL94 5/9	13/6	R10 15/-	6BW7 9/6	5651 7/6	
	A010	KIU LU		SUNT TOUR	
	KT61 12/6	R17 8/-	6C4 2/9	5654 8/-	OC81D 4/-
DLS10 12/6	KT66 16/-	R18 7/6	6CB6 5/-	5672 7/-	OC81M 5/6
DLS16 30/-			COLING GO!	F007 101	OCCUPATION OF
	KT67 · 45/-	R19 7/-	6CD6G 20/-	5687 10/-	QC81DM
DL819 30/-	KT81 (7C5)	RG5/500	6CH6 5/9	5691 25/-	6/-
DM70 5/-	10/-	80/-			
			6CL6 8/6		
DY86 6/-	KT81(GEC)	8130 25/-	6CW4 12/-	5763 10/-	OC82D 6/-
DY87 6/-	35/-	8130P 25/-	6D4 15/-	5842 65/-	
	15,000 061				
	KT88 25/-	BP41 3/6	6DK6 9/-	5963 10/-	OC169 5/-
E180F 17/6	KTW61 10/-	8P61 3/6	6F23 13/6	6057 10/-	OC170 7/-
E182CC 22/6	KTW62 10/-				OCCETO ()
ELOZOU CATO		STV280/40	6J5G 2/6	6058 10/-	OC171 8/-
EABC80 6/6	ML4 17/6	25/-	6J6 3/-	6059 18/-	OC200 7/6
EB91 3/-					00200 010
EDSI OF		STV280/80	6J7G 4/9	6060 6/-	8X642 3/6
EBC33 7/-	PC86 8/6	1,60/-	6K7G 1/9	6061 12/-	XA101 3/6
EBF80 6/6	PC88 8/6	SU2150 12/6	8K8G 8/-	6062 14/-	W 4 1 1 1 0 / C
110 000 010					XA111 3/6
EBF89 6/6	PC97 7/6	SU2150A	6L6G 7/-	6063 7/-	XA112 4/6
EBL31 27/6	PC900 9/6	12/8	6Q7G 6/-	6064 7/-	
				000%	X A125 5/-
ECLL800	PCC84 5/6	U19 35/-	68G7. 5/-	8965 9/-	XA141 7/-
30/-	PCC89 10/-	U24 24/-	68J731 7/-	J067 10/-	XA142 8/-
		TT-10 1976		DOG! DE!	A A A A A A A A A A A A A A A A A A A
	PCF80 6/3	U25 13/6	68L7GT 4/8	6080 25/-	XA143 8/-
ECC40 9/6	PCF86 -8/-	U26 13/6	68N7GT 4/8	6146 25/-	
ECC81 3/9	PCL82 7/-	U191 12/6	68N7GT 4/8 6V6G 4/6	9003 9/-	TITRES
	PCLO2 11		DAGO ALO	3009 \$1-	TUBES
ECC82 4/9	PCL83 8/6	U404 10/9	6X4 . 3/6		ICP31 80/-
ECC83 5/9	PCL84 7/-	U801 17/-	6X5G 4/6	Silicon	2AP1 80/-
	DOLDE DIG	WY A TOCION 510			ZAII 001-
	PCL85 8/6	UABC80 5/6	7B7 7/-	Rectifiers	3BP1 50/-
BOCSS 7/-	PCL86 8/6	UAF42 8/9	7C5 10/-	BY100 5/6	3DP1 40/-
ECF80 6/8	PENB4 20/-	UCH42 8/6	706 6/-	Diodes	3EG1 50/-
	I DATE OF	DUITTE DIO	110 01-		SEGI 301-
ECF82 7/-	PEN45DD	UCH81 6/3	7.47 6/-	Transistors	3FP7 19/-
ECH35 11/-	12/-	TROLES 7/-	787 17/9	18131 4/3	3GP1 40/-
ECH42 9/-	DELEGOO	TODOS ON			
	PFL200	UCL83 8/	7Y4 7/6	2152 4/3	5BP1 80/-
ECH81 5/3	14/-	UL41 80	11E3 42/-	2G210 12/6	5CP1 35/-
ECH83 7/-	PL36 9/-	UL84 6,5			- 12D7 951
	1 Lino 51-	UL84 6,4	12AC6 10/-		5FP7 35/-
ECL80 6/6	PL81 7/6	UY41 6/5	12AD6 11/-	20382 6/-	88L 80/-
ECL82 6/3	PL84 6/6	UY85 5/-	12AE6 9/6	201401 5/-	88D 80/-
	D1 000 1010	0 200 0			
ECL83 9/6	PL500 13/8	VP4B 25/-	12AH8 30/-	2G402 6/-	ACR22 80/-
ECL86 8/9	PX4 14/-	VR105/30	12AT6 4/6	2G414 6/-	C27A 160/-
RF9 20/-	PX25 12/6		12AT7 3/9		
2272000 1 001		5/-		2G415 6/-	
EF37A 7/-	PY32 8/6	VR150/30	12AU7 4/9	2G416 6/6	CV966 35/~
EF39 6/-	PY33 8/6	5/-	12AX7 5/9	20417 8/-	CV1587 50/-
				201411 01-	O 4 1001 001
	PY81 6/-	W81 6/-	12BA6 5/6	2N247 9/6	CV1588 35/-
EF86 6/3	PY82 5/6	Z66 15/-	12BE6 5/3	2N555 12/6	D0#7/32
EF89 5/-	PY83 6/-				
231304 01				AC107 9/-	90/-
EF91 3/6	PY800 7/-	Z759 23/-	12K7GT 6/-	AC127 7/6	DH3/91
EF92 2/6	PY801 7/-	Z803U 15/-	12K80T 8/-	AC128 6/6	80/-
EF98 9/-	PZ30 10/-			101111 410	
	PZ30 10/-	OA2 5/9	12Q7GT 4/6	ACY19 4/9	E4504/B/16
EF183 6/-	QQ V02/6	OB2 6/-	20P4 19/-	ACY20 4/9	76/-
EF184 6/-					ECR30 35/-
	45/_		1557A B/9	ACTURE A /O	EURAU OU!-
	45/-	OZ4 4/6	2524 6/3	ACY21 4/9	
E #804 21/-	45/- QQV03/10	OZ4 4/6	2524 6/3		ECR35 50/-
E #804 21/-	QQV03/10	OZ4 4/6 1B3GT 8/-	25Z4 6/3 25Z5GT 7/-	AD140 13/6	ECR35 50/-
EFP60 10/-	QQV03/10 30/-	OZ4 4/6 1B3GT 8/- 2D21 5/-	25Z4 6/3 25Z5GT 7/- 25Z6GT 8/6	AD140 13/6 AF114 7/~	ECR35 50/- MW6-2 60/-
EFP60 10/- EH90 7/6	QQV03/10 30/- QQV03/20	OZ4 4/6 1B3GT 8/- 2D21 5/- 2E26 20/-	25Z4 6/3 25Z5GT 7/- 25Z6GT 8/6 39CH5 13/6	AD140 13/6 AF114 7/- AF115 7/-	ECR35 50/- MW6-2 60/- O9D 80/-
EFP60 10/- EFP60 7/6 EL33 12/6	QQV03/10 30/- QQV03/20	OZ4 4/6 1B3GT 8/- 2D21 5/- 2E26 20/-	25Z4 6/3 25Z5GT 7/- 25Z6GT 8/6 39CH5 13/6	AD140 13/6 AF114 7/- AF115 7/-	ECR35 50/- MW6-2 60/- O9D 80/-
EFP60 10/- EFP60 7/6 EL33 12/6	QQV03/10 30/- QQV03/20 105/-	OZ4 4/6 1B3GT 8/- 2D21 5/- 2E26 20/- 3A5 7/-	25Z4 6/3 25Z5GT 7/- 25Z6GT 8/6 30Cl5 13/6 30Cl7 14/-	AD140 13/6 AF114 7/- AF115 7/- AF116 7/-	BCR35 50/- MV6-2 60/- O9D 80/- O9G 80/-
E#804 21/- EPP60 10/- EH90 7/6 EL33 12/6 EL34 9/6	QQV03/10 30/- QQV03/20 105/- QQV04/15	OZ4 4/6 1B3GT 8/- 2D21 5/- 2E26 20/- 3A5 7/- 3B28 40/-	25Z4 6/3 25Z5GT 7/- 25Z6GT 8/6 30Cl5 13/6 30Cl7 14/- 30F5 14/-	AD140 13/6 AF114 7/- AF115 7/- AF116 7/- GET571 5/-	ECR35 50/- M\V6-2 60/- O9D 80/- O9G 80/- O9L 80/-
E1804 21/- EPP60 10/- EH90 7/6 EL33 12/6 EL34 9/6 EL41 8/6	QQV03/10 30/- QQV03/20 105/- QQV04/15 105/-	OZ4 4/6 1B3GT 8/- 2D21 5/- 2E26 20/- 3A5 7/- 3B28 40/-	25Z4 6/3 25Z5GT 7/- 25Z6GT 8/6 30C15 13/6 30C17 14/-	AD140 13/6 AF114 7/- AF115 7/- AF116 7/- GET571 5/- GET875 6/-	ECR35 50/- M\V6-2 60/- O9D 80/- O9G 80/- O9L 80/-
E1804 21/- EPP60 10/- EH90 7/6 EL33 12/6 EL34 9/6 EL41 8/6	QQV03/10 30/- QQV03/20 105/- QQV04/15 105/-	OZ4 4/6 1B3GT 8/- 2D21 5/- 2E26 20/- 3A5 7/- 3B28 40/- 3C45 47/-	25Z4 6/3 25Z5GT 7/- 25Z6GT 8/6 30C15 13/6 30C17 14/- 30F5 14/- 30FL1 16/-	AD140 13/6 AF114 7/- AF115 7/- AF116 7/- GET571 5/- GET875 6/-	BCR35 50/- MW6-2 60/- O9D 80/- O9G 80/- O9L 80/- VCR97 35/-
E1804 21/- EPP60 10/- EH90 7/6 EL33 12/6 EL34 9/6 EL41 8/6 EL42 8/6	QQV03/10 30/- QQV03/20 105/- QQV04/15 105/- QQV06/40	OZ4 4/6 1B3GT 8/- 2D21 5/- 2E26 20/- 3A5 7/- 3B28 40/- 3C45 47/- 4X150A	25Z4 6/3 25Z5GT 7/- 25Z6GT 8/6 36C15 13/6 30C17 14/- 30F5 14/- 30FL1 16/- 30L15 15/3	AD140 13/6 AF114 7/- AF115 7/- AF116 7/- GET571 5/- GET875 6/-	BCR35 50/- MV6-2 60/- O9D 80/- O9G 80/- O9G 80/- VCR97 35/- VCR138
E#804 21/- EPP60 10/- EH90 7/6 EL33 12/6 EL34 9/6 EL41 8/6 EL42 8/6 EL81 7/9	QQV03/10 30/- QQV03/20 105/- QQV04/15 105/- QQV06/40 90/-	0Z4 4/6 1B3GT 8/- 2D21 5/- 2E26 20/- 3A5 7/- 3B28 40/- 3C45 47/- 4X150A 95/-	25Z4 6/3 25Z5GT 7/- 25Z6GT 8/6 36CL5 13/6 36CL5 14/- 36FL1 16/- 30LL5 15/3 36LL7 14/3	AD140 13/6 AF114 7/- AF115 7/- AF116 7/- GET571 5/- OET875 6/- NKT211 5/- NKT214 4/-	FCR35 50/- MV6-2 60/- O9D 80/- O9G 80/- O9L 80/- VCR97 35/- VCR138
E#804 21/- EPP60 10/- EH90 7/6 EL33 12/6 EL34 9/6 EL41 8/6 EL42 8/6 EL81 7/9	QQV03/10 30/- QQV03/20 105/- QQV04/15 105/- QQV06/40 90/-	0Z4 4/6 1B3GT 8/- 2D21 5/- 2E26 20/- 3A5 7/- 3B28 40/- 3C45 47/- 4X150A 95/-	25Z4 6/3 25Z5GT 7/- 25Z6GT 8/6 36CL5 13/6 36CL5 14/- 36FL1 16/- 30LL5 15/3 36LL7 14/3	AD140 13/6 AF114 7/- AF115 7/- AF116 7/- GET571 5/- OET875 6/- NKT211 5/- NKT214 4/-	FCR35 50/- MV6-2 60/- O9D 80/- O9G 80/- O9L 80/- VCR97 35/- VCR138
E#804 21/- EPP60 10/- EH90 7/6 EL33 12/6 EL34 9/6 EL41 8/6 EL42 8/6 EL42 8/6 EL81 7/9 EL84 4/3	QQV03/10 30/- QQV03/20 105/- QQV04/15 105/- QQV06/40 90/- QQV5/10	OZ4 4/6 1B3GT 8/- 2D21 5/- 2E26 20/- 3A5 7/- 3B28 40/- 3C45 47/- 4X150A 95/- 5R4GY 8/9	25Z4 6/3 25Z5GT 7/- 25Z6GT 8/6 36C15 13/6 36C17 14/- 30F5 14/- 30FL1 16/- 30L15 15/3 36L17 14/3 30P19 13/-	AD140 13/6 'AF114 7/- AF115 7/- AF115 7/- GET571 5/- GET875 6/- NKT211 5/- NKT214 4/- NKT216 7/6	BCR35 50/- MV6-2 60/- O9D 80/- O9G 80/- O9L 80/- VCR97 35/- VCR138 50/-
E#804 21/- EFP60 10/- EH90 7/6 EL33 12/6 EL34 9/6 EL41 8/6 EL42 8/6 EL41 7/9 EL84 4/3 EL84 7/6	QQV03/10 30/- QQV03/20 105/- QQV04/15 105/- QQV06/40 90/- QQV5/10 70/-	0Z4 4/6 1B3GT 8/- 2D21 5/- 2E26 20/- 3A5 7/- 3B28 40/- 3C45 47/- 4X150A 95/- 5R4GY 8/9 5U4G 4/-	25Z4 6/3 25Z5GT 7/- 25Z6GT 8/6 30C15 13/6 30C17 14/- 30FL1 16/- 30L15 15/3 30L17 14/3 30PL1 13/- 30PL1 15/-	AD140 13/6 AF114 7/- AF115 7/- AF116 7/- AF117 8/-	PCR35 50/- MV6-2 60/- O9D 80/- O9G 80/- O9L 80/- VCR138 50/- VCR138
E#804 21/- EFP60 10/- EH90 7/6 EL33 12/6 EL34 9/6 EL41 8/6 EL42 8/6 EL81 7/9 EL84 4/3 EL85 7/6 EL85 7/6	QQV03/10 30/- QQV03/20 105/- QQV04/15 105/- QQV06/40 90/- QQV5/10 70/-	0Z4 4/6 1B3GT 8/- 2D21 5/- 2E26 20/- 3A5 7/- 3B28 40/- 3C45 47/- 4X150A 95/- 5R4GY 8/9 5U4G 4/-	25Z4 6/3 25Z5GT 7/- 25Z6GT 8/6 30C15 13/6 30C17 14/- 30FL1 16/- 30L15 15/3 30L17 14/3 30PL1 13/- 30PL1 15/-	AD140 13/6 AF114 7/- AF115 7/- AF116 7/- AF117 8/-	PCR35 50/- MV6-2 60/- O9D 80/- O9G 80/- O9L 80/- VCR138 50/- VCR138
E#804 21/- EMP60 10/- EMP90 7/6 EL33 12/6 EL34 9/6 EL41 8/6 EL42 8/6 EL81 7/9 EL84 4/3 EL85 7/6 EL85 7/6	QQV03/10 30/- QQV03/20 105/- QQV04/15 105/- QQV06/40 90/- QQV5/10 70/- Q870/20 5/6	OZ4 4/6 1B3GT 8/- 2D21 5/- 2E26 20/- 3A5 7/- 3B28 40/- 3C45 47/- 4X150A 95/- 5R4GY 8/9 5V4G 4/- 5V4G 8/-	25Z4 6/3 25Z5GT 7/- 25Z6GT 8/6 30C15 13/6 30C17 14/- 30F5 14/- 30FL1 16/- 30L15 15/3 30P19 13/- 30PL1 15/- 30PL1 15/-	AD140 13/6 AF114 7/- AF115 7/- AF116 7/- AF117 8/-	FCR35 50/- MV6-2 60/- O9D 80/- O9D 80/- O9L 80/- VCR97 35/- VCR138 50/- VCR138A - VCR139A
EF804 21/- EFP60 10/- EH90 7/6 EL33 12/6 EL34 9/6 EL42 8/6 EL42 8/6 EL84 4/3 EL85 7/6 EL85 7/6 EL360 22/-	QQV03/10 QQV03/20 105/- QQV04/15 105/- QQV06/40 90/- QQV5/10 70/- Q870/20 5/6 Q875/20 5/6	0Z4 4/6 1B3GT 8/- 2D21 5/- 2E28 20/- 3A5 7/- 3B28 40/- 3U45 47/- 4X150A 95/- 5R4GY 8/9 5V4G 8/- 5V3GT 5/-	25Z4 6/3 25Z5GT 7/- 25Z6GT 8/6 30C15 13/6 30C17 14/- 30F5 14/- 30FL1 16/- 30L15 15/3 30L17 14/3 30PL9 13/- 30PL1 15/- 30PL1 15/- 30PL13 15/- 30PL14 15/-	AD140 13/8 AF114 7/- AF115 7/- AF116 7/- GET571 5/- NKT211 5/- NKT214 5/- NKT216 7/6 NKT217 8/- NKT218 6/- NKT228 6/-	FOCR35 50/- MW6-2 60/- O9D 80/- O9G 80/- O9L 80/- VCR138 50/- VCR138A 50/- VCR139A 35/-
EFR904 21/- EFP60 10/- EFP60 7/8 EL33 12/6 EL33 12/6 EL44 8/6 EL41 8/6 EL51 7/9 EL84 4/3 EL86 7/6 EL360 22/- EL860 6/-	QQV03/10 30/- QQV03/20 105/- QQV04/15 105/- QQV06/40 90/- QQV5/10 70/- Q870/20 5/6	OZ4 4/6 1B3GT 8/- 2D21 5/- 2E26 20/- 3A5 7/- 3B28 40/- 3C45 47/- 4X150A 95/- 5R4GY 8/9 5V4G 4/- 5V4G 8/-	25Z4 6/3 25Z5GT 7/- 25Z6GT 8/6 30C15 13/6 30C17 14/- 30F5 14/- 30FL1 16/- 30L15 15/3 30P19 13/- 30PL1 15/- 30PL1 15/-	AD140 13/6 AF114 7/- AF115 7/- AF116 7/- GET571 5/- NKT211 5/- NKT214 4/- NKT218 6/- NKT218 6/- NKT218 6/- NKT228 6/- NKT228 6/- NKT2404	FOCR35 50/- MW6-2 60/- O9D 80/- O9G 80/- O9L 80/- VCR138 50/- VCR138A 50/- VCR139A 35/-
EFRO4 21/- EFP60 10/- EFP60 7/6 EL33 12/6 EL41 8/6 EL41 8/6 EL51 7/9 EL84 4/3 EL86 7/6 EL360 22/-	QQV03/10 QQV03/20 105/- QQV04/16 105/- QQV06/40 90/- QQV5/10 70/- Q870/20 5/8 Q875/50	OZ4 4/6 1B3GT 3/- 2D21 5/- 2E28 20/- 3A5 7/- 3B28 40/- 3C45 47/- 4X150A 95/- 5R4GY 8/9 5V4G 8/- 5V4G 8/- 5V4G 8/- 5V4G 8/- 5V4G 6/9	25Z4 6/3 25Z5GT 7/- 25Z6GT 8/6 30CH5 13/6 30CH5 14/- 30F5 14/- 30FL1 16/- 30LH5 16/3 30LH7 14/3 30PL1 15/- 30PL1 3/- 30PL1 15/- 30PL14 15/- 30L6T 5/9	AD140 13/6 AF114 7/- AF115 7/- AF116 7/- GET571 5/- NKT211 5/- NKT214 4/- NKT218 6/- NKT218 6/- NKT218 6/- NKT228 6/- NKT228 6/- NKT2404	FOUR35 50/- MW6-2 60/- O9D 80/- O9E 80/- O9L 80/- VCR138 50/- VCR138 50/- VCR138A 35/- VCR136 VCR516
EFR04 21/ EFP60 10/- EH90 7/6 EL33 12/6 EL41 8/6 EL41 8/6 EL51 7/9 EL85 7/6 EL85 7/6 EL85 22/- EL820 6/- EL821 6/-	QQV03/10 QQV03/20 105/- QQV04/15 105/- QQV08/40 90/- QQV5/10 70/- Q870/20 5/6 Q875/20 5/6 Q875/60	0Z4 4/6 1B3GT 8/- 2D21 5/- 2E28 20/- 3A5 7/- 3B28 40/- 3C45 47/- 4X150A 5R4GY 8/9 5U4G 4/- 5V4G 8/- 5V4G 8/- 5V4G 6/9 6/30L2 13/-	25Z4 6/3 25Z5GT 7/- 25Z6GT 8/6 30C15 13/6 30C15 14/- 30FL1 16/- 30L15 15/3 30L17 14/3 30PL1 15/- 30PL1 15/- 30PL13 15/- 30PL14 15/- 35L6GT 5/9 35W4 4/6	AD140 13/6 AF114 7/- AF115 7/- AF116 7/- GET571 5/- GET875 6/- NKT211 5/- NKT216 7/6 NKT217 8/- NKT218 6/- NKT218 6/- NKT28 6/- NKT404	FOUR35 50/- MW6-2 60/- O9D 80/- O9G 80/- O9L 80/- VCR138 50/- VCR138 50/- VCR139 A VCR139 A VCR516 80/-
EFR904 21/- EFP60 10/- EH99 7/6 EL33 12/6 EL34 8/6 EL41 8/6 EL51 7/9 EL84 4/3 EL86 7/6 EL360 22/- EL820 6/- EL821 6/-	QV03/10 QV03/20 105/- QV04/16 105/- QV06/40 90/- QV5/10 70/- Q875/20 5/8 Q875/20 20/- Q883/3 7/3	OZ4 4/6 1B3GT 3/- 2D21 5/- 2E28 20/- 3A5 7/- 3B28 40/- 3C45 47/- 4X150A 5R4GY 8/9 5U4G 4/- 5V4G 8/- 5V4G 8/- 5V4G 6/9 6/30L2 13/-	25Z4 6/3 25Z5GT 7/- 25Z6GT 8/6 30C15 13/6 30C15 14/- 30FL1 16/- 30L15 15/3 30L17 14/3 30PL1 15/- 30PL1 15/- 30PL13 15/- 30PL14 15/- 35L6GT 5/9 35W4 4/6	AD140 13/6 AF114 7/- AF115 7/- AF116 7/- GET571 5/- NKT211 5/- NKT214 4/- NKT218 6/- NKT218 6/- NKT218 6/- NKT228 6/- NKT228 6/- NKT2404	FOUR35 50/- MV6-2 60/- O9D 80/- O9E 80/- O9E 80/- VCR138 80/- VCR138A 50/- VCR139A 35/- VCR516 80/- VCR517A
EFR904 21/- EFP60 10/- EH99 7/6 EL33 12/6 EL34 8/6 EL41 8/6 EL51 7/9 EL84 4/3 EL86 7/6 EL360 22/- EL820 6/- EL821 6/-	QV03/10 QV03/20 105/- QV04/16 105/- QV06/40 90/- QV5/10 70/- Q875/20 5/8 Q875/20 20/- Q883/3 7/3	OZ4 4/6 1B3GT 8/- 2D21 5/- 2E26 20/- 3A5 7/- 3B28 40/- 3C45 47/- 4X150A 95/- 5V4G 8/- 5V4G 8/- 5V4G 8/- 5V4G 8/- 6/3GL2 13/- 6/3GL2 13/- 6/AK5 4/6	25Z4 6/3 25Z5GT 7/- 25Z6GT 8/6 30C15 13/6 30C15 14/- 30FL1 16/- 30L15 15/3 30L17 14/3 30L17 14/3 30PL1 15/- 30PL13 15/- 30PL14 15/- 35L6GT 5/9 35Z4GT 5/6	AD140 13/6 AF114 7/- AF115 7/- AF116 7/- QET571 5/- QET875 6/- NKT214 4/- NKT214 4/- NKT218 6/- NKT218 6/- NKT404 12/6 NKT405 6/-	FOUR35 50/- MV6-2 60/- O9D 80/- O9E 80/- O9E 80/- VCR97 35/- VCR138 50/- VCR139A 35/- VCR516 80/- VCR517A
EPRO4 21/ EPP60 10/- EH90 7/8 EL33 12/6 EL41 8/6 EL41 8/6 EL51 7/9 EL84 4/3 EL86 7/6 EL360 22/- EL820 6/- EL821 6/- EL821 16/- EL822 16/- EL822 20/-	QQV03/10 30/- QQV03/20 105/- QQV04/16 105/- QQV08/40 90/- QR70/20 5/8 Q875/20 5/8 Q875/5/60 20/- Q889/3 7/3	OZA 4/6 1B3GT 8/- 2D21 5/- 2E26 20/- 3A5 7/- 3B28 40/- 3C45 47/- 4X150A 95/- 5X4G 8/- 5Y4G 8/- 5Y4G 8/- 6/30L2 13/- 6AK6 4/6	25Z4 6/3 25Z3GT 8/8 30CL5 13/8 30CL5 13/8 30CL5 14/- 30FL1 16/- 30LL5 15/3 30LL15 15/3 30LL1 15/- 30PL1 15/- 30PL14 15/- 30PL14 15/- 35Z4GT 5/8 55CS 5/9	AD140 13/6 AF114 7/- AF115 7/- AF116 7/- GET571 5/- GET875 6/- NKT211 5/- NKT214 4/- NKT218 6/- NKT218 6/- NKT218 6/- NKT404 12/6 NKT675 6/- NKT675 6/-	FOUR-35 50/- MW6-2 60/- O9D 80/- O9G 80/- O9E 80/- VCR138 50/- VCR138 50/- VCR139 A SO/- VCR516 80/- VCR017A 46/-
E PRO4 21/ E PPE0 10/- E PPE0 10/- E H90 7/6 E L33 12/6 E L34 9/6 E L42 8/6 E L42 8/6 E L81 7/9 E L86 27/6 E L820 6/- E L821 6/- E L821 6/- E L822 16/- E L80 20/- E L80 20/-	QQV08/10 30/- QQV03/20 105/- QQV04/15 105/- QQV08/40 90/- QQV5/10 2876/20 5/8 Q875/20 5/8 Q875/40 20/- Q888/3 7/3 Q819/210 4/- Q895/10 5/6	OZA 4/6 1B3GT 8/- 2D21 5/- 2E26 20/- 3A5 7/- 3B28 40/- 4X150A 57- 5X4G 8/- 5V4G 8/- 5V4G 8/- 5V4G 8/- 5V4G 8/- 6/30L2 13/- 6AK5 4/6 6AK5 6/6	25Z4 6/3 25Z5GT 7/- 25Z6GT 8/8 30C15 13/6 30F11 16/- 30F11 16/- 30L15 15/3 30F11 15/- 30L17 14/3 30F11 15/- 30P114 15/- 30P114 15/- 30P114 15/- 35L6GT 5/9 35Z4GT 5/6 50C5 5/9	AD140 13/6 AF114 7/- AF115 7/- AF116 7/- AF116 7/- AF116 7/- NKT211 5/- NKT211 5/- NKT211 5/- NKT218 6/- NKT218 6/- NKT218 6/- NKT20 6/- NKT404 12/6 NKT675 6/- NKT677 5/- NKT713 7/6	FMR35 50/- MW6-2 60/- O9D 80/- O9G 80/- O9E 80/- VCR138 50/- VCR138 A 50/- VCR138 A 35/- VCR138 A 90/- VCR17A 46/- VCR17B
E PRO4 21/ E PPE0 10/- E PPE0 10/- E H90 7/6 E L33 12/6 E L34 9/6 E L42 8/6 E L42 8/6 E L81 7/9 E L86 27/6 E L820 6/- E L821 6/- E L821 6/- E L822 16/- E L80 20/- E L80 20/-	QQV08/10 30/- QQV03/20 105/- QQV04/15 105/- QQV08/40 90/- QQV5/10 2876/20 5/8 Q875/20 5/8 Q875/40 20/- Q888/3 7/3 Q819/210 4/- Q895/10 5/6	OZA 4/6 1B3GT 8/- 2D21 5/- 2E28 20/- 3A5 7/- 3B28 40/- 4X159A 47/- 4X159A 5/- 5V4G 8/- 5V4G 8/- 5V4G 8/- 5V4G 6/9 6/30L2 13/- 6AK5 4/6 6AK5 4/6	25Z4 6/3 25Z5GT 7/- 25Z6GT 8/8 30C15 13/6 30F11 16/- 30F11 16/- 30L15 15/3 30F11 15/- 30L17 14/3 30F11 15/- 30P114 15/- 30P114 15/- 30P114 15/- 35L6GT 5/9 35Z4GT 5/6 50C5 5/9	AD140 13/6 AF114 7/- AF115 7/- AF116 7/- AF116 7/- AF116 7/- NKT211 5/- NKT211 5/- NKT211 5/- NKT218 6/- NKT218 6/- NKT218 6/- NKT20 6/- NKT404 12/6 NKT675 6/- NKT677 5/- NKT713 7/6	FMR35 50/- MW6-2 60/- O9D 80/- O9G 80/- O9E 80/- VCR138 50/- VCR138 A 50/- VCR138 A 35/- VCR138 A 90/- VCR17A 46/- VCR17B
EYB04 2Å/- EYPB0 10/- EYB09 10/- EH90 7/8 EL33 18/8 EL41 8/6 EL41 8/6 EL81 7/9 EL84 4/3 EL85 7/6 EL860 22/- EL821 6/- EL822 16/- EL821 6/- EL823 6/- EL824 12/6 EL834 12/6 EM80 7/-	QQV08/10 30/- QQV08/20 105/- QVV44/15 105/- QV\86/40 90/- 70/- Q876/20 5/8 Q875/20 5/8 Q875/20 5/8 Q875/10 0/- Q888/3 7/3 20/- Q819/10 4/- Q8108/16 5/8	OZA 4/6 1B3GT 4/6 2D21 5/- 2D21 5/- 3A5 27/- 3B28 40/- 3B28 40/- 3B28 40/- 4 X150 A 574G 8/- 574G 8/-	25Z4 6/3 25Z5GT 7/- 25Z5GT 8/6 8GC15 13/6 8GC15 13/6 3GC17 14/- 3GF11 16/- 3GL15 15/- 3GL15 15/- 3GP11 15/- 3GP11 15/- 3GP13 15/- 3GP13 15/- 3GP14 15/- 35L44 5/- 35L44 5/- 35L4	AD140 13/6 AB114 7/- AF115 7/- AF116 7/- AF116 7/- AF116 7/- NKT211 5/- NKT214 4/- NKT217 8/- NKT218 8/- NKT218 8/- NKT2404 12/6 NKT675 6/- NKT675 6/- NKT675 6/- NKT675 6/- NKT675 6/- OC16 20/-	ROR35 50/- NVF0-2 60/- 09D 80/- 09D 80/- 09G 80/- 09G 80/- VOR97 35/- VCR138 50/- VCR138 A 50/- VCR516 80/- VCR517A 46/-
EYP80 4 21/- EYP80 10/- EH990 7/6 EL33 12/6 EL43 186 EL41 8/6 EL41 8/6 EL51 7/9 EL54 4/3 EL55 7/6 EL560 22/- EL521 6/- EL522 16/- EL522 16/- EL580 02/- EL522 16/- EL580 02/- EL	QQV08/10 30/- QQV08/20 105/- QQV04/16 105/- QQV06/40 80/- QV5/16 20/- Q876/20 5/6 5/6 5/6 5/6 5/6 5/6 5/6 5/6 5/6 5/6	OZA 4/6 1B3GT 4/6 2D21 5/- 2D21 5/- 2D21 5/- 3A5 7/- 3A5 7/- 3A5 7/- 3A5 8/- 3B28 0/- 3A5 8/- 5B4GY 8/9 5U4G 4/- 5Y4G 8/- 5Y4G 8/- 6/30L2 13/- 6/30L2 13/- 6/36L3 13/- 6AK6 6/6 6AK5 4/6 6AK6 6/6 6AK5 1/6 6AK6 3/6	25734 6/3 257360T 8/6 36Q15 13/6 30Q15 13/6 30Q15 13/6 30Q15 13/6 30Q15 14/- 30Q15 15/3 30L15 15/3 30L17 14/3 30P19 13/5 30P19 13/5 30P11 15/- 30P11 15/- 30P11 15/- 30P11 15/- 30P11 4 15/- 30P11 4 15/- 50CD60 5/9 50CD60 31/- 80 5/-	AD140 18/6 AB114 7/- AF115 7/- AF116 7/- GET571 5/- GET876 6/- NKT211 5/- NKT214 4/- NKT218 6/- NKT218 6/- NKT217 8/- NKT216 6/- NKT404 NKT675 6/- NKT675 6/- NKT677 5/- OC16 20/- OC19 17/6	ROR35 50/- NV6-2 60/- 09D 80/- 09D 80/- 09G 80/- 09L 30/- VCR138 50/- VCR138 A 50/- VCR33 35/- VCR516 VCR517 A 46/- VCR517 B 46/- VCR517 B 46/- VCR517 B
BYB04 2Å/- BYP80 10/- BYB0 10/- BYB0 10/- BYB0 10/- BYB0 1/- BYB0 1/- BYB04 18/- BYB04 1	QQV08/10 30/- QQV08/20 105/- QVV44/15 105/- QV\86/40 90/- 70/- Q876/20 5/8 Q875/20 5/8 Q875/20 5/8 Q875/10 0/- Q888/3 7/3 20/- Q819/10 4/- Q8108/16 5/8	OZA 4/6 1B3GT 4/6 2D21 5/- 2D21 5/- 3A5 27/- 3B28 40/- 3B28 40/- 3B28 40/- 4 X150 A 574G 8/- 574G 8/-	25Z4 6/3 25Z5GT 7/- 25Z5GT 8/6 8GC15 13/6 8GC15 13/6 3GC17 14/- 3GF11 16/- 3GL15 15/- 3GL15 15/- 3GP11 15/- 3GP11 15/- 3GP13 15/- 3GP13 15/- 3GP14 15/- 35L44 5/- 35L44 5/- 35L4	AD140 13/6 AB114 7/- AF115 7/- AF116 7/- AF116 7/- AF116 7/- NKT211 5/- NKT214 4/- NKT217 8/- NKT218 8/- NKT218 8/- NKT2404 12/6 NKT675 6/- NKT675 6/- NKT675 6/- NKT675 6/- NKT675 6/- OC16 20/-	FXCR35 50/- MV6-2 60/- O9D 80/- O9G 80/- O9E 80/- VCR138 35/- VCR138 50/- VCR138 50/- VCR138 50/- VCR516 80/- VCR6174 46/-

All valves brand new and boxed
Special 24 Hour Express Mail Order Service Postage 6d. per Valve

Mon.—Sat. 9 a.m.—5.45 p.m. Closed Sat. 1.30—2.30 p.m. Open Daily to Callers Tel. 01-769 0199/1649 SEND S.A.E. FOR LIST of 2,000 TYPES

SOLDERING

Swedish STIRON frons and long life bits are Europe's most economical tools for production or occasional soldering.

USED BY ALL LEADING U.K. MANUFACTURERS

Comprehensive range of standard bits, but if you can't find a suitable style we will try to make one to suit your particular needs.

FOUR soldering iron models. 28 watts to 130 watts, 110, 220 or 240 volts.

Safety approved to international CEE | | regulations.

Delta-Q (Electronics),

19 The Rows, Stone Cross, Harlow, Essex.

Tel.: Harlow 22084

WEYRAD

COILS AND I.F. TRANSFORMERS IN LARGE-SCALE PRODUCTION FOR RECEIVER MANUFACTURERS

P.9 SERIES 10 mm. × 10 mm. × 14 mm. Ferrite cores 6 mm. 472 kc/s operation.

Single-tuned I.F.s and Oscillator Coils.

P.55 SERIES 12 mm. × 12 mm. × 20 mm. Ferrite cores 4 mm. 472 kc/s operation.

Single-tuned I.F.s and Oscillator Coils.

T.41 SERIES 25 mm. × 12 mm. × 20 mm. Ferrite cores 4 mm. 472 kc/s operation. Double-tuned 1st and 2nd I.F.s and Single-tuned 3rd I.F. complete with

diode and by-pass capacitor.

These ranges are available to manufacturers in versions suitable for most of the popular types of Transistors. The Oscillator coils can be modified to enable specific tuning capacitors to be used provided that bulk quantities are required.

OUR WINDING CAPACITY NOW EXCEEDS 50,000 ITEMS PER WEEK

On the most up-to-date and efficient machines backed by a skilled assembly labour force for all types of coils and assemblies.

WEYRAD (ELECTRONICS) LIMITED, SCHOOL ST., WEYMOUTH, DORSET

WW-125 FOR FURTHER DETAILS

TECHNICAL TRAINING by IN RADIO, TELEVISION AND

92

ELECTRONIC ENGINEERING

First-class opportunities in Radio and Electronics await the I C S trained man. Let I C S train YOU for a well-paid post in this expanding field.

ICS courses offer the keen, ambitious man the opportunity to acquire, quickly and easily, the specialized training so essential to success.
Diploma courses in Radio/TV Engineering and Servicing, Electronics,
Computers, etc. Expert coaching for:

- * INSTITUTION OF ELECTRONIC AND RADIO ENGINEERS.
- C. & G. TELECOMMUNICATION TECHNICIANS CERTS. * C. & G. SUPPLEMENTARY STUDIES.
- R.T.E.B. RADIO AND TV SERVICING CERTIFICATE.
- RADIO AMATEURS EXAMINATION.
- * P.M.G. CERTIFICATES IN RADIOTELEGRAPHY.

Examination Students Coached until Successful.

NEW SELF-BUILD RADIO COURSES

Build your own 5-valve receiver, transistor portable, signal generator and multi-test meter—all under expert tuition.

POST THIS COUPON TODAY and find out how ICS can help YOU in your career. Full details of ICS courses in Radio, Television and Electronics will be sent to you by return mail.

MEMBER OF THE ASSOCIATION
OF BRITISH CORRESPONDENCE COLLEGES.

INTERNATIONAL CORRESPONDENCE **SCHOOLS**

WHOLE WORLD OF KNOWLEDGE AWAITS YOU!

International Correspondence Schools
Dept. 222), Intertext House, Parkgate Road,
London, S.W.II.
NAME
ADDRESS
Block Capitals Please
10.47

WW-126 FOR FURTHER DETAILS





The "MIRACLE" Range of Soldering Irons fitted with the Bi-Metal, Steel held Solid Silver Bit.

> 8 Models-Any Voltage. Over 150 type bits. 6 v. to 240 v. 10 W. to 500 W.

◄- 70/-

LONG LIFE BITS. EASY BIT / ELEMENT INTERCHANGE. NO MAINTENANCE IN USE. PERMANENT BIT SHAPE AND SIZE.

One Customer writes: "... This iron has been in continuous use for about EIGHT MONTHS and it would appear that it now needs a new bit."

We claim long life Our customers PROVE it.

LONDTRA LTD. Kelway Works, Kelway Place, London, W.14. Tel: (01) 385 7606.

WW-128 FOR FURTHER DETAILS



(TRANSISTORISD D.C. CONVERTERS/INVERTERS)



INTRODUCING THE VALRADIO "B" SERIES SINEWAVE output 200W (120W also available). FREQUENCY: 50 c/s±½ c/s (60 c/s to order). OUTPUT V.: 115-230 v.±10%. INPUT V.: 12 v.—10%+25% (24-50 v. also available).

★ FREQUENCY REGULATION OF ± .005% WITH ADDITIONAL "RESONATOR".

★ INFINITE LIFE.

★ WILL OPERATE ALMOST ANY ELECTRONIC OF

* INTINITE LIFE.

* WILL OPERATE ALMOST ANY ELECTRONIC OR

* ELECTRICAL EQUIPMENT.

* SUITABLE FOR SUPER-SENSITIVE RADIO & AUDIO

EQUIPMENT.

OTHER MODELS from £10 to £179/12/-, 12 v. to 110 v. D.C. up to 1kW

VALRADIO LTD., Dept. C!0
BROWELLS LANE - FELTHAM - MIDDLESEX - ENGLAND
T lephone: FELTHAM 4837-4242 01-890 4837/4242

VALRADIO and STEREOSONOSCOPES are the registered trade marks of VALRADIO LTD.

RADFORE

AUDIO LABORATORY INSTRUMENTS

LOW DISTORTION OSCILLATOR (Series 2)

An instrument of high stability providing very pure sine waves, and square waves, in the range of 5 Hz to 500 kHz. Hybrid design using valves and semiconductors.

Specification

Frequency coverage:

5 Hz-500 kHz (5 ranges) 600 Ohms.

Output Impedance: Output Voltage: Output Attenuation: Sine Wave Distortion:

10 Volts r.m.s. max. 0-110 dB continuously variable.

0.005% from 200 Hz to 20 kHz increasing to 0.015% at 10 Hz and 100 kHz.

Square Wave Rise Time: Monitor Output Meter:

Less than 0.1 microseconds. Scaled 0-3, 0-10, and dBm. 100 V.-250 V. 50/60 Hz.

Mains Input: Size: Weight: Price:

 $17\frac{1}{4} \times 11 \times 8$ in. 25 lbs. £125.

Rack mounting version available.

DISTORTION MEASURING SET (Series 2)

A sensitive instrument for the measurement of total harmonic distortion, designed for speedy and accurate use. Capable of measuring distortion products as low as 0.002%. Direct reading from calibrated meter scale.

Specification

Frequency Range: Distortion Range: Sensitivity: Meter

20 Hz-20 kHz (6 ranges) 0.01%-100% f.s.d. (9 ranges) 100 mV:-100 V. (3 ranges) Square law r.m.s. reading. 100 kOhms.

Input Resistance: High Pass Filter:

3 dB down at 350 Hz. 30 dB down at 35 Hz.

Frequency Response:

±1 dB from second harmonic of rejection frequency to 250 kHz

Power Requirements: Size: Weight:

Included battery. $17\frac{1}{4} \times 11 \times 8$ in. 15 lbs.

Price: Rack mounting version available.

VOLTMETER (new item)

A transistor operated voltmeter satisfying the requirements for audio frequency measurement.

Specification

Sensitivity: Calibration Accuracy: I mV.-300 V. f.s.d. (12 ranges)

Frequency Response: Input Impedance:

2% f.s.d. ±1 dB, 10 Hz-500 kHz. I MOhm. I mV.-300 mV. 10 MOhm. I V.-300 V. 0-3, 0-10, and dBm. Included battery.

Power Requirements: Size Weight: Price:

Meter Scaled:

11 2 × 6 2 × 6 in. 7 lbs. £35.

RADFORD ELECTRONICS LTD


Ashton Vale Road Bristol 3

"Q-MAX" Sheet metal punches FOR QUICK AND CLEAN HOLES

- Simple operation
- Quick, clean holes (up to 16 gauge mild steel)
- Saves time and energy
- Burr-free holes—no jagged edges
- Special heat treatment maintains keen cutting edge
- Anti-corrosive finish prevents rusting
- Used all over the world

Used by all government services—Atomic, Military, Naval, Air, G.P.O. and Ministry of Works; Radio Motor and Industrial Manufacturers, Plumbing and Sheet Metal Trades, Garages, etc.

Obtainable from Radio, Electrical and Tool Dealers
WHOLESALE & EXPORT ENQUIRIES ONLY TO



"Q-MAX" (electronics) LTD. Napier House, High Holborn, London, W.C.1.


WW-131 FOR FURTHER DETAILS



Those transistors cost money! Protect them!!

36A SPACESAVER DRAWER UNIT 42" high, $24\frac{1}{2}$ " wide, 12" deep. 36 drawers each 3" high, $5\frac{1}{4}$ " wide, $10\frac{7}{8}$ " deep, with


identification cards.
(CARRIAGE FREE) £12.0.0 BRAND NEW



12A POPULAR DRAWER

UNIT 9" high, 35" wide, 12" deep. 12 drawers each 3" high, $5\frac{1}{4}$ " wide, $10\frac{7}{8}$ " deep, with identification cards. Ideal for shelf or table-top.

£4.15.0 BRAND NEW



ORDER NOW

Send for FREE catalogue of our complete range of storage equipment.

N.C.BROWN LTD

INDUSTRIAL SALES DIVISION pacesetters in storage equipment

Eagle Steelworks, Heywood, Lancs. Tel: 69018 London: 25/27 Newton St. WC2. Tel: 01-405-7931

Please send 36A Spacesaver Drawer Unit

Tick where applicable and send cash with orders under £5

NAME

ADDRESS

E29

WW-133 FOR FURTHER DETAILS

VARIABLE—HIGH CURRENT SMOOTHED POWER SUPPLIES WITH ACCUMULATOR PERFORMANCE FROM A.C. MAINS



TYPES 250VRU/30/20 250VRU/60/10 250VRU/120/5 250VRU/240/2.5

PRICE : £131.5.0

FEATURES. Type 250YRU 30/20. 0-30 v. Continuously Variable up to 20A RIPPLE CONTENT. Negligible. IMPEDANCE and REGULATION equivalent to accumulator performance. SILICON RECTIFIERS. Inadvertent "SHORT" protection.

OVERLOAD CAPACITY. 200% for short periods. Supplied to M.O.Tech for servicing 28 v. aircraft instrumentation within B.C.A.R.'s. Ref.10K CA3035. Suitable for "19" RACKMOUNTING.

FIXED OUTPUTS. ALSO AVAILABLE. Smoothed 12 or 24 v. up to 24A. APPLICATIONS OPERATING AND SERVICING. Transistorised equipment e.g. 12-24 v. Mobile Radio Telephone. D.C. motors, etc., direct from AC—WITHOUT THE USE OF ACCUMULATORS. AVOID THE EXTRA EXPENSE OF SUPER REGULATION YOU MAY NEVER NEED.

PRICES: £14.16.0 to £88.4.0.

Please write to Department C3b for current literature.



BROWELLS LANE, FELTHAM, MIDDLESEX, ENGLAND.

LIMITED

Tel.: FELTHAM 4837-4242. 01-890-4837/4242

VALRADIO and STEREOSONOSCOPE are the registered trade marks of VALRADIO LIMITED.

WW-134 FOR FURTHER DETAILS

The Rustrak recorder is accurate under all conditions of temperature and humidity.

It uses no ink, heated stylus or voltage sensitive paper...

logs information automatically and at any one of 99 chart speed combinations...

records events of as little as 20 milli-seconds duration...



and it speaks fluent Russian in addition.

Rustrak is housed in a really rugged die-cast case – and supplies information as a smooth, high-resolution trace on voltage sensitive paper. At very slow chart speeds, if required. Analogue (galvanometer) recorders operating from 1/16" to 450" per hour and event recorders of \(\frac{1}{4}" \) to 1800" per hour are available, as are recorders with milliwatt-consuming D.C. motors or self-contained batteries. A.C. synchronous motors power Rustrak Charts – any standard voltage or frequency – and the charts can be re-roll or tear off, just as you wish.

Incidentally—and to be quite truthful, we're not absolutely certain about the Russian. But two Professors from Petrograd understood everything a Rustrak told them—and were highly delighted with the results.

Write for full details today.

WEST

West Instrument Division of Gulton Industries (Britain) Ltd., The Hyde, Brighton 7, Sussex, England. Brighton 66271

WW-135 FOR FURTHER DETAILS

Speed up Kepair Work

Nearly 600 MODELS ALL THESE LEADING MAKES—

ALL THESE LEADING MAKES—
Alba, Baird, Bush, Carousel, Cossor, Dansette, Decca, Defiant, Dynatron, Dynaport, Ekco, Elizabethan, Ever Ready, Ferguson, Ferranti, Fidelity, G.E.C., Grundig, H.M.V., Hitachi, Invicta, Kolster-Brandes, McMichael, Marconiphone, Masteradio, Motorola, Murphy, National, Newmatic, Pam, Perdio, Peto-Scott, Philips, Portadyne, Pye, R.G.D., Radiomobile, Regentone, Roberts' Radio, S.T.C., Sanyo, Sharp, Smithe' Radiomobile, Sobell, etc.



These time-saving repair volumes are For the first time-advance packed with vital data

Nearly 1,000 pages of Circuits, Data and Repair instructions-including the latest facts on Colour TV ... that's what you get in this big 2-volume RADIO & TV SERVIC-ING. All the information you need for the 1965/1967 popular Televisions, Radios, Radiograms, Car Radios, Record Reproducers, Tape Recorders is here-to guarantee quicker turnround of repair jobs ... to increase your earnings. Thousands itions have been sold—solid proof of its trial workshop "equipment". Seize this it's yours to examine and USE free for a te coupon below, and POST TODAY.

Compiled by W. A. Montgomery, B.Sc, Head of Advanced Development Group Consumer Products Division S.T.C.

This big 32-page illustrated section is one of the many features which makes Radio and Television Servicing well worth examining without obligation to buy.

	of sets of previous ed value to you as essen opportunity NOW—week. Simply comple
RADIO AND TELEVISION SERVICING	USE IT ON FREE TRIAL!

Buckingham Press Ltd., 4 Fitzroy Square, London, W.I.

Please send Radio & Tele-Please send Radio & Television Servicing without obligation to buy. If you accept this application I will post 10/- deposit 8 days after receipt of books, then 10/-monthly for 16 months paying 170/- in all—or return the books Cash price in 8 days 160/-Cash price in 8 days 160/-.

If under 21 your father must fill up coupon Full Name.

RV2/3143

Address

Occupation

(Block Letters)

Reated unfurtished Parents' Home **Furnished Accom** Tomperary Address

(Mr., Mrs., Miss)

Tick of where applicable The address on left is -My Property

WW-136 FOR FURTHER DETAILS

U.K.

LONDON microphones

Quality sound—at low cost

The London Microphone range offers you quality microphones, good characteristics-and good looks, too, at remarkably little cost. Made in Britain.

LM 100 Dynamic Omni-directional microphone, available in a range of impedances to suit many different input requirements including transistorised tape recorders. U.K. retail price range £2/19/6-£3/14/6. conditions.

LM 200 Dynamic cardioid microphone. Balanced output. Eliminates unwanted background noise. Gives good recordings even under difficult

Home and overseas trade enquiries welcome. Write or ring for details:

LONDON MICROPHONE CO. LTD 182/4 Campden Hill Road London, W.8. Tel. Park 0711. Telex 23894 WW-137 FOR FURTHER DETAILS

prices £4/14/6 £5/9/6

PARKER'S SHEET METAL FOLDING MACHINES NEW BENCH MODEL Capacity 36in, wide x

18-gauge mild steel. Forms channe!s and angles down to 45 deg., which can be flattened to give safe edge. Depth of fold according to height of bench. Will form flanges. Weight approx. 2 cwt.

B. PARKER FOLDING MACHINE WORKS UPPER GEORGE STREET, HECKMONDWIKE, YORKSHIRE Tel: 3997

WW-138 FOR FURTHER DETAILS



Signal Recovery Technology

NEW AIM 5-2 LOCK-IN AMPLIFIERS NFFD NO REFERENCE SIGNAL:

A second generation coherent detector made possible by the AIM voltage programmable filter/oscillator puts Britain way ahead in lock-in amplifier design.

AIM ELECTRONICS LTD, 71-73 FITZROY ST., CAMBRIDGE 62560 WW-139 FOR FURTHER DETAILS

HOWELLS RADIO LTD. MINISTRY OF AVIATION INSPECTION APPROVED

TRANSFORMERS

STANDARD RANGE OR DESIGNED TO YOUR SPECIFICATION 0-50KVA, "C" CORE, PULSE, 3 PHASE, 6 PHASE,

TOROIDS, ETC.

Transformers for 20W Transistor Amplifier (W.W., Nov. 1966).

Driver Carr. 25/6 Mains Carr. 4/6

L.P. Filter, Chassis Mounting 11/6. Carr. 1/-. L.P. Filter, Printed Circuit Mounting 14/6. Carr. 1/-.

*MAINS TRANSFORMERS

350-0-350 v. 60 mA., 6.3 v. 2 A. £1/15/-. Carr. 4/6. 500 v. 300 mA. 6.3 v. 4 A., 6.3 v. 1 A. £3/12/6. Carr. 5/6 500-0-500 v. 0.25 A., 6.3 v. 4 Act., 6.3 v. 3 Act., 5 v. 3 A. £4/10/6. Carr. 6/6.

525-0-525 v. 0.5 A., 6.3 v., 6 Act., 6.3 v., 6 Act., 5 v. 6 A. £5/5/-. Carr. 6/6.

*LOW VOLTAGE

30-0-30 v. 4 A. £2/5/6. Carr. 5/6. 15 v. 2 A. £1/12/6. Carr. 3/-. £2/1/-. Carr. 4/6. 15 v. 6 A. £2/15/-. Carr. 5/6.

15 v. 10 Å. £2/ STEP DOWN TRANSFORMER

Primary 0-415-440 v. Sec. 250 v. 1.5 A. £5/5/-. Carr. 6/6, *PRIMARIES 10-0-200-220-240 v.

CHASSIS, CABINETS & PRECISION METALWORK

ELECTRONICS—DEVELOPMENT & ASSEMBLY

CASH WITH ORDERS PLEASE Carlton Street, Manchester 14, Lancashire TEL. (STD 061) 226-3411

WW-140 FOR FURTHER DETAILS

to suit you



ii

■ DESIGN

PERFORMANCE

iil

iil

DELIVERY

SINE AND SQUARE WAVE -UP TO 80 K.V.A.-

INDUSTRIAL INSTRUMENTS

IMITED STANLEY RD., BROMLEY, KENT

Tel. 01-460 9212. Telegrams: Transipack, Bromley

WW-141 FOR FURTHER DETAILS



The most useful combination of all characteristics possible in one single transistor design capable of being produced in very large quantities:

ME 4103 GIVES YOU

 $50\,\mathrm{V_{CBO}}-40\,\mathrm{V_{CEO}}$ h_{FF} 200

Current range 1 µA to 30 mA Noise figure 2.2 db

> V_{ce} (sat) 70 mV f_T 100 Mhz Cob 2.0 pF

> > (100 up price

Micro Electronics manufacture a very wide range of npn and pnp transistors for most applications, including fast switching, i.f. and r.f. amplifiers, nixie drivers and medium power outputs etc.

Send for full data on Micro Electronics devices to



Micro Electronics Limited, York House, Empire Way, Wembley, Middlesex. Tel: 01-903 2721 Cables: Microtron, Wembley.

WW-142 FOR FURTHER DETAILS







MULTIMINOR MK. IV

REPAIR SERVICE 7-14 DAYS

We specialise in repair, calibration and conversion of all types of instruments, industrial and precision grade to BSS.89.

Release notes and certificates of accuracy on request.

Suppliers of Elliott, Cambridge and Pye instruments

LEDON INSTRUMENTS LTD

76-78 DEPTFORD HIGH STREET, LONDON, S.E.8

Tel.: TIDeway 2689

E.1.D. & G.P.O. AFPROVED CONTRACTOR TO H.M. GOVT
WW—143 FOR FURTHER DETAILS

A.C. SOLENOID TYPE SBM/T

NOW FITTED WITH STAINLESS STEEL GUIDES— SIX TIMES THE LIFE



Continuous 33 lb. at 1".

Instantaneous to 16 lbs.

Larger and smaller sizes available.

Also—transformers to 8kVA 3 phase

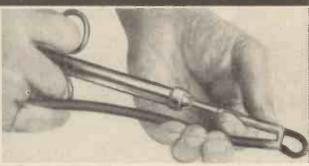
R. A. WEBBER LTD

KNAPPS LANE, CLAYHILL, BRISTOL 5

PHONE 65-7228/9

WW-145 FOR FURTHER DETAILS

WELWYN TOOLS





For Inner Core Ejection and Heated Wirestripping Miniature Soldering and Electronic Instrument Work

USE W.T.C. Wire Ejectors, LUCO Electrically Heated Wire Strippers (see illustration), Finest Soldering Needles, Box Joint Miniature Cutters and Pliers including Tip Cutting Pliers, Printed Circuit Airtools for Bendcutting and Clench cutting, Torque Wrenches and Piercing Punches.

If you require quality tools ask for Catalogue WW/67.

Welwyn Tool Co. Ltd. 75

STONEHILLS HOUSE · WELWYN GARDEN CITY · WELWYN GARDEN 25403 WW-144 FOR FURTHER DETAILS

VITALITY



Miniature and Sub-Miniature
Indicator Bulbs in sizes from 4.5mm

Cafalogue from

VITALITY BULBS LTD MINIATURE LAMP SPECIALISTS

BEETON'S WAY, BURY ST. EDMUNDS, SUFFOLK. TEL: 2071 STD 0284/2071

WW-146 FOR FURTHER DETAILS

000

A. F. GENERATOR 30 £19.10.0 TRANSISTORISED

NOMBREX

NEW STYLE IMPROVED INSTRUMENTS
OTHER MODELS AVAILABLE—

- POWER SUPPLY 22 £14.0.0
- C.R. BRIDGE 32 £10.10.0
 INDUCT. BRIDGE 33 £20.0.0

SEE PREVIOUS ISSUES FOR DETAILS

ALL IN FULL PRODUCTION

POST & PKG. 6/6 EACH EXTRA



R.F. GENERATOR 31 £12.10.0 TRANSISTORISED

6d. STAMP FOR ALL LEAFLETS

NOMBREX LIMITED - EXMOUTH - DEVON

TRADE AND EXPORT ENQUIRIES

WW-147 FOR FURTHER DETAILS

basic industria ectronics

Students' Edition

Alfred Haas

The original French has been translated and adapted for English readers and is a sound, readable introduction to the technology of the subject. The introductory chapters cover the many and varied industrial applications followed by a description of the various devices by which mechanical movements and physical changes can be converted into electrical signals. Subsequent chapters discuss automatic inspection, automatic machine control, electronic heating, welding and machining, electronic safety devices and power conversion control. This practical book is intended for engineers without previous knowledge of the subject and as an introduction for students of electronics.

208 pp. 203 illustrations. Paperback 7s 6d net 10d postage.

available from leading booksellers

ILIFFE BOOKS LTD.

Dorset House, Stamford Street, London, S.E.1

WW-148 FOR FURTHER DETAILS



WW-149 FOR FURTHER DETAILS



DOUBLE DENSITY D

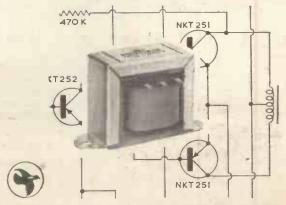
uses the existing D Subminiature shell and accessories with crimp snap-in, twisted pin contacts on .075" centres for double contact density (19, 31, 52, 78 and 100 contacts)

Cannon Electric (Great Britain) Ltd., Lister Road. Basingstoke, Hants. Tel: Basingstoke 3171



WW-150 FOR FURTHER DETAILS

believe in keeping up appearances



What we have in mind is the regularity with which Partridge Transformers are specified for almost every leading, published audio circuit. Proof of the high quality, superb performance and ultimate reliability which are the features of all Partridge Transformers.

Write and ask for details of the Partridge range of audio types now

PARTRIDGE TRANSFORMERS LTD.

Roebuck Road, Chessington, Surrey. Tel.: LOWer Hook 4353/4/5

WW-151 FOR FURTHER DETAILS

BARGAIN **OPPORTUNITIES**



VOLUME CONTROLS. LOG and LINEAR. We carry very large stocks in the widesh possible range of values, single and gangest. 5K-2MQ. 3lpin. dism. Guar. 1 year. LOG or LIN ratios less 8w., 3/6: D.P. 8w. 5/-. Twin Stereo less 8w. 7/6. D.P. 8w. 9/6 (109 K to 2 Mg. only). STEREO BALANCE CONTROLS. Log/Anti-Log 6 RQ. 4. 1. 2 Mgs. 9/- each.

Anti-Log 5K Q. 4. 1. 2 Meg. 9/- each. TYGAN FRET spkr. fabric, 12 x 12in. 2/-; 12 x 18in. 3/-; 12 x 24in. 4/r, etc. BONDACOUST Speaker Cabinet Acoustic Wadding, approx. In. thick, 18in wde, any length cut, 2.3 ft. 6/- yd. EXPANDED ANODIZED METAL

WE ARE APPOINTED STOCK-ISTS FOR ALL SINCLAIR AND PEAK SOUND PRODUCTS

EXCLUSIVE T.R.S. TAPE OFFER FREE LIBRARY WALLET WITH EVERY REEL



7" reel 1800' 22/6 with wallet.

With each reel of this tape by an internationally famous manufacturer we give you a beautifully made wallet strongly made in simmade water strongly made in similated leather with space for a reel of tape each side. This is professional quality full frequency tape with metallised leader/stop foils. These library wallets solve

once and for all the problems of storing tapes efficiently and tidily.

with wallet 5½" reel, 1200'

12/6 or 7" reel, 1200'

TAPE REELS
7"-2/3; 5½"-2/-;
9. & p. 1/6 per reel

5"-2/-; 3"-1/3

RESISTORS-Modern ratings, full range 10 ohms to 10 megohms, 10% 1-1 w. 4d, ea. 5% Hi-Stab., 1-1 w. 6d. ea. (below 100 ohms 2/- ca.).

WIREWOUND RESISTORS. 25 ohms to 10 K. 5 w. 1/3; 10 w. 1/6; 15 w. 2/-. CONDENSERS Silver Mica. All values

ALWAYS IN STOCK AT KEENEST PRICES. Transistors, Coils, Switches, Vaives, Speakers, Materials. See latest T.R.S. lists. Please send S.A.E. with your enquiries

GARRARD UNITS & PLINTHS

LM.3000. Autochanger with 9TA stereo cartridge.
AT60 Mk. ILAUTOCHANGER
DE LUXE. With 12in. cast tuentable, less cartridge.
SP.25 DE LUXE. Single playing unit. Less cartridge.
Oarr. and packing on any of above 716. GARRARD PLINTE. Suitable for use with any of the units here. With soft plastic dust cover (Car. and pack.5/-). £3.15.0 CLEARVIEW rigid perspex cover (p/p 3/6) GARRARD CARTRIDGES. All types available. Post free from Mono at 15/- to Stereo 57/6

25/-We stock Sapphire and Diamond Styli for most pick-ups at attractive prices.

TAPE AMPLIFIER

WITH 4 VALVES, FRONT PANEL, WIRED & TESTED

OUTSTANDING T.E.S. VALUE—Absolutely complete, mains powered amplifier for B.S.R. T.D.2 Deck. Supplied wired and tested. Facilities include mike/radiol/P.U. Inputs, playback switching, superimose, magic eye, tone and volume controls, 3Ω outlet and monitoring. With front panel and knobs. 3Ω outlet and monito 28/5/-. (P. & P. 5/-).

Contemporary styled 2-tone cabinet to take above. Size 14 x 13½ x 7½m. 39/6 (P. & P. 7/6) Detachable lid.

T.R.S. MULLARD STEREO 10-10

Vaive amplifier by T.R.S. to exact Muliard spec. Complete with pre-amp and of transformers tapped for 3 and 16 Ω . Base, treble, volume, balance controls. Outlet for B.T. and L.T. for tuner. Switching for mono/stereo and speaker phasing. Shrouded pre-amp. Complete with plugs, sockets, escutcheon, knobs, etc.

£19.10.0 At present supplied wired and tested. Kit version available very shortly at £17/10/-. (C/P 12/6).

T.R.S. MULLARD 8-3 3 valve, 3 watt amp., complete kit £7/10/- (Carr. 7/6).

T.R.S. MULLARD 5-10

Basic amplifier kit complete 9½ gns. With passive control network and panel £11/19/6. (Carr. 7/6) PRE-AMP KIT £6/12/6 (Carr. 5/6).

VALVE AM/FM RG CHASSIS

A superbly powerful high performance instrument for the keenest enthusiasts. Provides tuning on long, medium and F.M. wavebands. 3 wave-band L/M/FM Permeability tuning on F.M. Large clear dia A.V.C., good neg. feedback. Magic eye. 3 w. output. A.C. 200/250 v. Circuit diagrams available.

Aligned, tested and ready for use (Carr. and ins. 7/6). S.A.E. brings full £13.19.6

COMPONENT **SPECIALISTS**

Established 1946

70 BRIGSTOCK ROAD, THORNTON HEATH, SURREY

Tel.: 01-684 2188. Hours 9 a.m.—6 p.m. 1 p.m. Wednesdays A few doors from Thornton Heath Stn. (S.R. Victoria section).

OUR LATEST LIST

is brimful of bargains and hard-to-find components. Send 6d stamp for free copy.

DELAYS! **EXCUSES!** NO

€9

n 0

Λ Λ

0 0

0

0



Input 230 v. A.C. put variable 0-260 v. A.C. at 1.5 amp. Fitted in beautifully finished steel case. Complete with voltmeter, pilot lamp, fuse, switch, carrying handle.

£8/10/-. P. & C. 10/-. Also 2.5 amp. as above: £9/17/6. P. & C. 10/-.

OPEN TYPES

Designed for Panel Mounting Input 230 v. A.C. 50/60 Output variable. 0-260 v.

£3 3 0 amp. .. Î amp. ... £4 10 0 2½ amp. ... £5 12 6 AMP. LAMP.

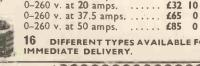




50 AMPS







0-260 v. at 50 amps.£85 16 DIFFERENT TYPES AVAILABLE FOR IMMEDIATE DELIVERY.

INPUT 230 v. A.C. 50/60

0-260 v. at I amp.

0-260 v. at 2.5 amps. £5 17 0-260 v. at 5 amps.

0-260 v. at 8 amps, £13 10 0-260 v. at 10 amps. £17

0-260 v. at 12 amps. £19 10

0-260 v. at 15 amps. £22

CONSTANT VOLTAGE TRANS-FORMERS ===

Input 185-250 v. A.C. Output constant at 230 v. A.C. Capa-city 250watt. Attractive metal case. Fitted red signal lamp. Rubber feet. Weight 17lbs. Price £11/10/-. P. & P. 10/-.

5 Amp. AC/DC VARIABLE VOLTAGE BRAND NEW. Carriage Paid. Buy direct from the importer, keenest prices in the country. All Types (and Spares) from ½ to 50 amp. available from stock. OUTPUT UNIT

Input 230 v. A.C. Output 0-260 v. A.C. Output 0-240 v. D.C. Fitted large scale am-meter and voltmeter. Neon indicator, fully fused. Strong attractive metal case 15in. x & 83in. x 6in. Weight 24

age variation over range.

7 Amp. A.C./D.C. Mk. II Variable Output Power Unit Input 230 v. A.C. Output continuously VARIABLE from 0 to 260 v. A.C. OR 0 to 230 v. D.C. at 7 a. Robustly constructed in metal case, complete with safety fuse, neon indicator, voltmeter and ammeter. Size 17in. x 12in. x 7in. Weight 36 lb. and ammeter. Size 17in. x Price £39/10/-. Carriage 40/-.

8% in. x 6in. Weight 24 lb. Infinitely variable, smooth stepless volt-C. & P. £2. Price £30

Double Wound Variable Transformers

~~~~~~~

Fully isolated, low tension Secondary winding. Input 230 v. A.C. OUTPUT CONTINUOUSLY VARIABLE 0-36 v. A.C.

0-36 v. at 5 amp. £8.10.0-p. & p. 8/6 0-36 v. at 20 amp. £19.10.0-15/- c. & p. These fully shrouded Transformers designed to our specifications, are ideally suited for Educational, Industrial and suited for Educ Laboratory use.

36 volt 30 amp. A.C. or D.C. Variable L.T. Supply Unit

INPUT 220/240 v. A.C. OUTPUT CONTINUOUSLY VARIABLE 0-36 v

Fully isolated. Fitted in robust metal case with Voltmeter, Ammeter, Panel Indicator and chrome handles. Input and Output fully fused, Ideally suited for Lab. or Industrial use. £55 plus 40/c. c. & p. Similar in appearance to above illustration.

SERVICE TRADING COMPANY



## SERVICE TRADING

below are inland only. For Overseas please ask for quotation. We do not issue a catalogue or list.

Kit and parts including ORP.12 Cadmium Sulphide Photocell. Relay Transistor and Circuit. Now supplied with new Siemens High Speed Relay for 6 or 12 volt operations. Price 25', plus 2/6 P. & P.
ORP.12 and Circuit 10'- post paid.

A.C. MAINS MODEL incorporates mains transformer rectifier and special relay with 3×5 amp, mains c/o contacts. Price inc. circuit 47/6, plus 2/6 P. & P.

PHOTO ELECTRONIC COUNTER Can be set for counts of up to 500 per minute. 210-250 v. A.C. powered. Kit of Components, including photo cell, high speed non-resettable counter, transformer, relay, etc., together with clear circuit diagram. £3/2/6, plus 3/6 P. & P. With re-settable counter, £4/2/6, P. & P. 3/6.

#### LIGHT SOURCE AND PHOTO CELL MOUNTING EIE B

Precision engineered light source with adjustable lens assembly and ventilated lamp housing to make MBC bulb. Separate photo cell mounting assembly for ORP.12 or similar cell with optic window. Both units are single hole fixing. Price per pair £2/19/-, plus 3/6 P. & P. Separate photo cell

## ULTRA VIOLET BULBS

Easy to use source of U.V. for dozens of practical and experimental uses. and experimental uses.
12 volt 36 watt A.C./D.C. 5BC, 6/6. P. & P. 1/12 volt 60 watt A.C./D.C. SBC, 8/6. P. & P. 1/12 volt 60 watt A.C./D.C. SBC, 8/6. P. & P. 1/12 volt 36 watt, 21/200-240 v. A.C. 12 volt 60 watt, 27/Set of 4 Colours FLUORESCENT PAINT.
Red, yellow, green and cerise. In 1 oz. jars. Ideal for use with the above Ultra Violet Bulbs, 11/plus 2/6 P. & P.

PHOTO MULTIPLIER

Type CU337, this supersedes type 931 A, complete with special P.T.F.E. base and divider network 57/6 incl. P. & P.

P.O. RELAYS Type 3000
100 ohms 3 c/o, 2 make, 2 break. 200 ohms, 6 c/o. 500 ohm, 1 Heavy duty c/o. 500 ohm, 4 Heavy duty make. 16,000 ohm, 2 make, 2 break. 20,000 ohm, 2 Heavy duty make. 2,000 ohm 2 c/o. All at 12/6 each. Plus 1/6 P. & P.

SOLENOID. Overall length 3½in., stroke ½in. to ½in. Maximum push 8 oz. 12-24 v. D.C. operation. D.C. resistance 35 ohm. Price 8/6. P. & P. 1/6.



INSULATED TERMINALS Available in black, red, white, yellow, blue and green. New 15/- per doz. P. & P. 2/-.

COMPACT HEAVY DUTY 6 volt D.C. RELAY 6-9 volt D.C. operation 30 ohm coil 2×10 amp. c/o contacts, will handle up to 250 volt A.C. Size l\(\frac{1}{2}\)in. X \(\frac{1}{2}\)in. Price \(\frac{7}{6}\), plus \(\frac{1}{6}\) P. & P. 3 for 20/- post paid.

LATEST HIGH SPEED MAGNETIC

4 figure, 10 impulses per second. Type 100A, \$00 ohm coil, 18-24 v. D.C. operation. Type 100B, 2,300 ohm coil, 36-48 v. D.C. operation. Any type, 15/- each, plus 1/6 P. & P.

RESETTABLE HIGH SPEED COUNTER 4 figure, 1,000 ohm coil, 36-48 v. D.C. operation. £3/10/-. P. & P. 1/6. 3 figure, 700 ohm coil, 24v. D.C. £2/2/-. P. & P. 1/6.

SEMI-AUTOMATIC "BUG" SUPER SPEED

TALLY TO A CONTROL TO A CONTROL

### 100 WATT POWER RHEOSTATS

(NEW) Ceramic construction, winding embedded in Vitreous Enamel, heavy duty brush assembly designed for continuous duty.

AVAILABLE FROM STOCK IN THE FOLLOWING II VALUES: 1 ohm 10a., 5 ohm 4.7a., 10 ohm 3a.; 25 ohm 2a.; 50 ohm 1.4a; 100 ohm 1a.; 250 ohm 7. a.; 500 ohm 45 a.; 1,000 ohm 280 ma; 1,500 ohm 230 ma.; 2,500 ohm 2. a. Diameter 3½in. Shaft length ½in. dia, ½in. 27/6. P. & P. 1/6.

## **50 WATT POWER RHEOSTATS**

l ohm, 7a.; 5 ohm 3a.; 10 ohm 2.25a.; 25 ohm 1.4a; 50 ohm 1a.; 100 ohm..7a; 250 ohm .45a.; 500 ohm .3a.; 1,000 ohm .22a.; 2,500 ohm .14a. All at 21/- each. P. & P. 1/6.

## 25 WATT POWER RHEOSTATS

10 ohm 1.5a.; 25 ohm 1a.; 50 ohm .75a.; 100 ohm .5a.; 250 ohm .3a.; 500 ohm .2a.; 1,000 ohm .15a.; 1,500 ohm .12a.; 2,500 ohm .1a.; all at 14/6. each. P. & P. 1/6.

SWING ARM RHEOSTAT

Especially designed for educational use. 0-10 ohm in precision I ohm steps. Max. current 5 amp. Size: Height 19in. Width III-lin. Depth 64in. Price £419/6. P. & P. 7/6.

NICKEL CADMIUM BATTERY

Sintered Cadmium Type 1.2 v. 7AH. Size: height 3½in., width 2½ × 1½in. Weight: approx. 13 ozs. Ex-R.A.F. Tested, 12/6. P. & P. 2/6.

SANWA Multi Range Meters



We have now decided to stock just one Multi Range Meter SANWA

Acknowledged throughout the world as the ultimate in test meters. Four types from stock. Price from £3/2/-, full range of spares and repair service available. Descriptive leaflet on request.

SPECIAL OFFER OF FIRST GRADE GUARANTEED TRANSISTORS. OC83—3 for 12/6 OC81—4 for 10/-. OC81D—4 for 10/-. OC45—3 for 10/-. Post paid. 3 for 10/-.



34R SILICON SOLAR CELL 4 x .5 volt unit series con-

nected output up to 2 v-at 20 mA. in sunlight. 30 times the efficiency of Earth Satellites, 37/6. P. & P. 1/-.

"SOLAR CELL AND PHOTO-CELL EXPERIMENTERS' GUIDE"
Teaches the principles of light sensitive devices and their application. 26/- post paid.

230 VOLT A.C. GEARED MOTORS
Type DISG 5 r.p.m. 1.71b. inch, £2/9/6, P. & P. 3/Type BI6G 80 r.p.m., 261b. inch, £2/2/- P. & P. 3/Type DI6G I3 r.p.m. 1.451b. inch, £2/17/6.
P. & P. 3/-

UNIVERSAL DEMONSTRATION
TRANSFORMERS A complete com-



posite apparatus, comprising a robustly built Transformer and elec-tro-magnet with tro-magnet removable coils and pole pieces. Coil tapped for v., 220 v., 230 v., 110 v., 1 12 36, v., 220 v., 115 v. 110 v

A.C. These coils are also used for D.C. experiments. Complete with all accessories as shown. £17 plus 15/- carr. Leaflet on request. 230 v. A.C. RELAY. 2 c/o 2 amp. contacts. 9/6 ex new equp. P. & P. 1/6.

SLIDER RESISTANCE 200 ohm 1.25 amp., 37/6. P. & P. 3/6.

Condenser 5,000 m/d 50 v. 12 × 44in. 12/6. New.

THYRISTOR 400 p.i.v., 3 amp., 9/6 post paid THYRISTOR 400 p.i.v., 8 amp., 28/6 post paid

LATEST TYPE

SELENIUM BRIDGE RECTIFIERS 30 volt 3 amp., 11/-, plus 2/6 P. & P. 30 volt 5 amp., 16/-, plus 2/6 P. & P.

COAX CABLE

Approximately 100 yard reels, 30/- a reel, plus 7/6 carriage.



MOVING COIL HEADPHONES MOVING COIL HEADPHONES Finest quality soft chamois earmuffs. Superb reproduction. Complete with jack plug, 25/6 P. & P. 2/6. MOVING COIL HEADPHONE AND MIKE. Soft rubber ear-pieces with M/C Mike fitted 5-way plug as on No. 19 set. New in makers packing 16/6 plus 3/6 C. & P.

A.C. AMMETERS 0-1, 0-5, 0-10, 0-15, 0-20 amp. F.R. 2\frac{1}{2}\frac{1}{2}\frac{1}{2}\frac{1}{2}\frac{1}{2}\frac{1}{2}\frac{1}{2}\frac{1}{2}\frac{1}{2}\frac{1}{2}\frac{1}{2}\frac{1}{2}\frac{1}{2}\frac{1}{2}\frac{1}{2}\frac{1}{2}\frac{1}{2}\frac{1}{2}\frac{1}{2}\frac{1}{2}\frac{1}{2}\frac{1}{2}\frac{1}{2}\frac{1}{2}\frac{1}{2}\frac{1}{2}\frac{1}{2}\frac{1}{2}\frac{1}{2}\frac{1}{2}\frac{1}{2}\frac{1}{2}\frac{1}{2}\frac{1}{2}\frac{1}{2}\frac{1}{2}\frac{1}{2}\frac{1}{2}\frac{1}{2}\frac{1}{2}\frac{1}{2}\frac{1}{2}\frac{1}{2}\frac{1}{2}\frac{1}{2}\frac{1}{2}\frac{1}{2}\frac{1}{2}\frac{1}{2}\frac{1}{2}\frac{1}{2}\frac{1}{2}\frac{1}{2}\frac{1}{2}\frac{1}{2}\frac{1}{2}\frac{1}{2}\frac{1}{2}\frac{1}{2}\frac{1}{2}\frac{1}{2}\frac{1}{2}\frac{1}{2}\frac{1}{2}\frac{1}{2}\frac{1}{2}\frac{1}{2}\frac{1}{2}\frac{1}{2}\frac{1}{2}\frac{1}{2}\frac{1}{2}\frac{1}{2}\frac{1}{2}\frac{1}{2}\frac{1}{2}\frac{1}{2}\frac{1}{2}\frac{1}{2}\frac{1}{2}\frac{1}{2}\frac{1}{2}\frac{1}{2}\frac{1}{2}\frac{1}{2}\frac{1}{2}\frac{1}{2}\frac{1}{2}\frac{1}{2}\frac{1}{2}\frac{1}{2}\frac{1}{2}\frac{1}{2}\frac{1}{2}\frac{1}{2}\frac{1}{2}\frac{1}{2}\frac{1}{2}\frac{1}{2}\frac{1}{2}\frac{1}{2}\frac{1}{2}\frac{1}{2}\frac{1}{2}\frac{1}{2}\frac{1}{2}\frac{1}{2}\frac{1}{2}\frac{1}{2}\frac{1}{2}\frac{1}{2}\frac{1}{2}\frac{1}{2}\frac{1}{2}\frac{1}{2}\frac{1}{2}\frac{1}{2}\frac{1}{2}\frac{1}{2}\frac{1}{2}\frac{1}{2}\frac{1}{2}\frac{1}{2}\frac{1}{2}\frac{1}{2}\frac{1}{2}\frac{1}{2}\frac{1}{2}\frac{1}{2}\frac{1}{2}\frac{1}{2}\frac{1}{2}\frac{1}{2}\frac{1}{2}\frac{1}{2}\frac{1}{2}\frac{1}{2}\frac{1}{2}\frac{1}{2}\frac{1}{2}\frac{1}{2}\frac{1}{2}\frac{1}{2}\frac{1}{2}\frac{1}{2}\frac{1}{2}\frac{1}{2}\frac{1}{2}\frac{1}{2}\frac{1}{2}\frac{1}{2}\frac{1}{2}\frac{1}{2}\frac{1}{2}\frac{1}{2}\frac{1}{2}\frac{1}{2}\frac{1}{2}\frac{1}{2}\frac{1}{2}\frac{1}{2}\frac{1}{2}\frac{1}{2}\frac{1}{2}\frac{1}{2}\frac{1}{2}\frac{1}{2}\frac{1}{2}\frac{1}{2}\frac{1}{2}\frac{1}{2}\frac{1}{2}\frac{1}{2}\frac{1}{2}\frac{1}{2}\frac{1}{2}\frac{1}{2}\frac{1}{2}\frac{1}{2}\frac{1}{2}\frac{1}{2}\fr

16/6 plus 3/6 C. & P.



Latest type SIEMENS MINI-ATURE RELAY in Transparent Case. 4 c/o 700 ohm 14/6. Base 4/- 2 c/o 700 ohm coil, size 1×2×11/1. 15/- inc. base. VARLEY TYPE VP4 (similar to illus.), 5,800 ohm, 4 c/o. New 12/6, less base. Similar to above. Mfd. by GRUNER, 4 c/o. 2,400 ohm coil. New, 10/-, less base.

## UNISELECTOR SWITCHES NEW

BRAND NEW 4 Bank 25 Way Uniselector, 3 Bank + Homing, 25 ohm coil, 12-24 v. D.C. operation, £4/17/6 plus 2/6 operation, P. & P.



8 BANK 25 WAY 12-24 v. D.C. operation, £6/6/-, plus 4/- P. & P.

USED

STANDARD SIZE UNISELECTOR SWITCHES 75 ohm coil, 24 v.

D.C., 6 bank 25 position, 5 non-bridging, 1 bridging wiper 6 bank arranged to give 3 banks, 50 positions. These switches have been carefully removed from equipment. All at 35/- each. P. & P. 2/6.

#### MINIATURE UNISELECTOR SWITCH



3 banks of 11 positions plus homing bank. 40 ohm coil. 24-36 v. D.C. operation. Care-fully removed from equipment and tested. 22/6, plus 2/6 P. &P

SUPER POWER ALLOY

MAGNET
These fantastic ex WD magnets weighing only 4 lbs. will lift well over 100lbs. Fitted with swivelled handle and keeper. Size 4in. x34in. X14in. Packed in original makers case of two. Price 30/- per pair, plus 7/6 P. & P.



Plus 7/6 P. & P. & P. L.T: TRANSFORMERS

All primaries 220-240 volts.

Type No. Sec. Taps Pric 130, 32, 34, 36 v. at 5 amps. (3/5) 2 30, 40, 50 v. at 5 amps. (4/5) 3 10,17, 18 v. at 10 amps. (4/5) 16, 12 v. at 20 amps. (4/1) 5 17, 18, 20 v. at 20 amps. (5/1) 6 6, 12, 20 v. at 20 amps. (5/1) 7 24 v. at 10 amps. (4/5) £3/5/-£5/5/-£3/10/-6/6 4/6 6/6 6/6 7/6 5/6 £4/17/6 £5/12/6 £5/5/-£3/15/-

ALL MAIL ORDERS. ALSO CALLERS AT:

57 BRIDGMAN ROAD, LONDON, W.4. Phone: 995 1560 Closed Saturdays.

SERVICE TRADING CO.

SHOWROOMS NOW OPEN Many Bargains for the caller.

AMPLE PARKING

PERSONAL CALLERS ONLY

9 LITTLE NEWPORT STREET, LONDON, W.C.2. Tel.: GER 0576

## TRANSISTOR STEREO 8 + 8



A really first-class Hi-Fi Stereo Amplifier Kit. Uses 14 transistors giving 8 watts push pull output per channel (16W. mono). Integrated pre-amp. with Base, Treble and Volume controls. Suitable for use with Ceramic, or Crystal carridges. Output stage for any speakers from 3 to 15 ohns. Compact design, all parts supplied including drilled metal work, Cir-Kit board, attractive front panel, knobs, wire, solder, nuts, bolts—no constructor to build an amplifier to be proud of. Birief Specification: Freq. response + 3dlB. 20-20,000 c/3. Base boost approx. to +12dB. Treble cut approx. to -16dB. Negative feedback 18dB. over main amp. Power requirements at 25V. at 6 amp.

PRICES:

Circuit diagram, construction details and parts list (free with kit) 1/8 (S.A.E.)

#### HSL " FOUR " AMPLIFIER KIT

HSL "FOUR" AMPLIFIER KIT

3. VALVE, 4 WATT USING ECCS3. ELS4, EZSO VALVES for
A.C. mains 200/240 v. # Heavy duty double-wound mains
transformer with electrostatic screen. \* Separate bass, treble
and volume controls, giving fully variable boost and cut with
minimum insertion loss. \* Heavy negative feedback loop over
2 stages ensure high output at excellent quality with very low
distortion factor. \* Suitable for use with guidar, microphone
or record player. \* Provision for remote mounting of controls
or direct on chassis. \* All this builds on to a classes size only
7½ in, wide & din. deep. Overall height 4½ in. \* All components
and valves are brand new. \* Very clear and concise instructions
enable even the inexperienced annater to construct with 100%
success. \* Supplied complete with valves, output transformer (3 ohms only), screened lead, wire, nuts, bolds, solder,
etc. (No extras to buy.) FRICE 79/6. P. & P. 6/-Comprehensive circuit diagram, practical layout and parts list 2/6 (free with kit).

#### 10/14 WATT HI-FI AMPLIFIER KIT

A stylishly finished mon A stylishly finished mon-aural ampliffer with an output of 14 watts from 2 EL84s in pash-pull Super reproduction of both music and speech, with negligible hum. Beparate inputs for nike and gram allow records and announcements. to and announcements to follow each other. Fully shrouded section wound output transformer to match 3-15 \Omega speaker and 2 independent vol-nme controls, and separat



and 2 independent volume controls are provided giving good lift and cut. Valve line-up; 2 EL84s, ECC83, EP86, and ES80 rectifier. Simple instruction booklet 1/6 (Free with parts). All parts sold separately. ONLY 27/9/8. P. & P. 8/6. Also available ready built and tested complete with standard input sockets, 29/5/-. P. & P. 8/6.

#### 3-VALVE AUDIO AMPLIFIER MODEL HA34



3-VALVE AUDIO AMPLIFIER MODEL HA34

Designed for Hi-Fl reproduction of records. A.C. mains operation. Ready built on plated heavy gauge metal chassis, size 74 in. w. v. 4 in. d. V. 4 in. h. Incorporates ECC83, EL84, EZ80 valves. Heavy duty, double wound nains transformer and output transformer matched for 3 ohm speaker, separate bass, treble, and volume controls. Negative feedback site. Output 4 i wits. Front panel can be detached and leads extended for remote mounting of controls. The HA34 has been specially designed for us and our quantity order enables us to offer them complete with knobs, valves, etc., wired and tested for only £4/5/-. P. & P. 6/-.

BRAND NEW 3 OHM LOUDSPEAKERS
5in., 12/6; 6,lin., 15/-; 8lin., 22/6; 10in., 27/6; 7 × 4in., 16/10 × 6in., 27/6. E. M.I. 8 × 5in. with high flux magnet, 21/E. M.I. 13 × 8in. with high flux ceramic magnet, 42/- (15 ohn
45/-). P. & P. 5in. 2/- 64 and 8in. 26/, 10 and 21in. 36 per spik.

TV U.H.F. TUNER AND SOUND AND VISION I.F. PANEL By world famous maker. Suitable for use in conversion of TV sets to BBC2 (625 line reception). OFFERED (less valves) AT THE BARGAIN FRICE OF ONLY 27/8. Post paid. (We regret that no correspondence can be entered into on this item).

HIGH GAIM 4-TRANSISTOR PRINTED CIRCUIT

AMPLIFIER KIT Type TA1

Peak output in excess of 1½ watta. @ All standard British components. @ Built on printed circuit panel, size 6×3n.

Generous size driver and output transformers. @ Output transformer tapped for 3 ohm and 15 ohm speakers. @ Transstormer tapped for 3 ohm and 15 ohm speakers. © Transstormer tapped for 3 ohm and 15 ohm speakers. © Transstormer tapped for 5 ohm and 15 ohm speakers. © Transstormer tapped for 5 ohm and 15 ohm speakers. © Transstormer tapped for 5 ohm and 15 ohm speakers. © Octoberation. © Everything supplied, wire, battery clips, solder, etc. @ Comprehensive easy to follow instructions and circuit diagram 26 (Free with Kit). All parts sold separately. SPECIAL PRICE 45/-. P. & P. 3/-. Also ready built and tested 52/6. P. & P. 3/-.

SPECIAL PURCHASE! B.S.B. GU7

9 volt Battery Operated Record Player Units. 4 speeds, Automatic stop. Plays any size record. Complete with mono t/o head and with mono t/o head and sapphire styll. ONLY 69/6. P. & P. 5/6. (With stereo cartridge 12/8 extra.) Ideal for use with the above amplifier.



4-SPEED PLAYER UNIT BARGAINS

4-SPEED PLAYER UNIT BARGAINS
Mains Models. All brand new in maker's original packing.

SINGLE PLAYERS. Carr. 5/8 on each.
B.S.R. GU/12 £3/8/6. Garrard SP25 de luxe . £10 19 6
B.S.R. GU/7 with unit mounted pick-up arm . £4 18 8
AUTO. CHANGERS. Carr. 6/8 on each.
B.S.R. UA25 Super slim £6 2 6. GARRARD 2000 £7 10 0
GARRARD 3000 £8 15 0. GARRARD 1000 with Hi-Fi cartridge £6 19 6. Latest GARRARD AT60 Mk. II £12 0 0.
All the above units are complete with t/o mono heal with sapphire styli or can be supplied with stereo head at 12/6 extra.

QUALITY RECORD PLAYER AMPLIFIER MK. II
A top-quality record player amplifier employing heavy duty
double wound mains transformer, ECCS3, ELS4, EZS9 valves.
Separate bass, treble and volume controls. Complete with output
transformer matched for 3 ohm speaker. Size 7in. w. x 3in. d. x
6in. h. Ready built and tested. PRICE 89/8. P. & P. 6/ALSO AVAILABLE mounted on board with output transformer
and speaker ready to fit into cabinet on right. PRICE 89/8.
P. & P. 7/8.

DE LUXE QUALITY PORTABLE R/P GABINET
Uncut motor board size 14; × 12in., clearance 2in. below,
5jin. above. Will stake amplifier above and any B.S.R. of
GARRARD Autochanger or single Player Unit (except AT60
or 8P25.) Size 18 × 15 × 8in. PRICE £3/9/6. Carr. 9/6.

HARVERSON SURPLUS CO. LTD. 107 HIGH ST., MERTON, LONDON, S.W.19 Tel: 01-540 3985 S.A.E. all enquiries. Open all day Saturday (Wednesday | p.m.)

PLEASE NOTE : P. & P. CHARGES QUOTED AP-PLY TO U.K. ONLY. P.& P ON OVERSEAS ORDERS CHARGED EXTRA.

## ilkinsons FOR RELAYS



P.O. TYPE 3000

BUILT TO YOUR REQUIREMENTS-QUICK DELIVERY COMPETITIVE PRICES—VARIOUS CONTACTS DUST COVERS—QUOTATION BY RETURN

LARGE STOCKS HELD OF MINIATURE SEALED RELAYS INCLUDING HIGH SPEED - ERICSSON - SIEMENS - S.T.C E.M.I. — BEST MAKES 25,000 IN STOCK-150 TYPES-DETAILED LIST ON REQUEST

MINIATURE SILVER ZINC ACCUMULATOR. 1.5 volt, 1.5 ampere. Size 2in × 1.13in. × 0.63in. Weight 1½ oz. Ideal for model work, 12/6 ea. 120/- doz., post 9d. STROBOSCOPE FORK. 125 cycles. P.O. No. 5. 30/- ea. post 5/-

No. 5, 30/- ea., post 2/-GEARED MOTORS. For window displays 3 RPM or 1 RPM, 24 v. A.C., 4 watts, reversible, 35/-. Post 2/6. TRANSFORMER to operate the above from 230/240 v.



VENHER

SPEAKERS ELAC 5in, ROUND 9700 Gauss. 312. 7/6. Post 2/6.

TELEPHONE BULBS No 2. Tubular. 6. 12 or 24 v., 1/6. Lenses 6d. ea.

AUTO TRANSFORMERS by S.T.C. Totally enclosed C-core type. 110/250 volts. 8 tappings. 50 cycles. 1.000 watts. Size 61 x 52 x 5½ in., £4. Post 10/6. C-core type. 110/250 volts. 8 tappings. 5,000 watts. Size 6½ × 5¾ × 5½ in., £4. Post 10/6.



12/- per dozen, 85/- per 100

VEEDER-ROOT MAGNETIC COUNTERS WITH ZERO
RESET 800 COUNTS PER MINUTE, COUNTING TO
999,999. 230 volts A.C. or 110 v. D.C., 65/-. Post 3/-.
JACK PLUGS. 2 Point, with
screw-on cover, 2 6, post 9d.
P.O. 201 with cord, 3/-, post 1/6;
P.O. 316, 3 Point, 4/6, post 9d.

Low Capacitance 8 C Muirhead 17/6. Stop/2 C Lock 17/6. All CARBON. Quantities ex-Stock. Low prices. 2 C Lock/6 C Lock 17/6. 1/6. 1/6. 2 C Lock/6 C Lock 17/6. 1/6.

STABILIZED POWER UNITS RACAL Inst. type PU 156C, A.C. input 200/250 v D.C. Output posi-tive HT 200/300 v stabilized. Load current 250 ma negative HT 150 v. stabilized 15 ma. NEW **245** 



3 bridging 5 non-bridging 50 volts. NEW £8/10/- each.

MINIATURE BUZZERS (as illus.), 12 volt

with tone adjuster, 7.6. Fig. 1, 25 and FOST OFFICE STANDARD 6ft. high with U-channel sides drilled for 19in. panels, beavy angle base, \$77/10/- cge. 20/10ft. 6in. high, £12 cge. 25/\$0LDER. Multicore 5-core 182ft. 60/40.
18 s.w.g. 1lb. reel, 12/6. Post 2/6.

WILKINSON (CROYDON)

LONGLEY HOUSE LONGLEY RD. CROYDON SURREY

RECEPTION SETS R220/R220

These comprise two crystal controlled AM receivers and can be operated independent of each other on one spot frequency in the band 60-100 Mc/s., with built in monitor speaker. They are housed in one metal cabinet, size 21½ × 12½ × 18½in. and ready for immediate mains operation (200-250 v. 50 c/s.). Supplied BRAND NEW in original crate, complete with spares and manual. £20. Carr. 50/-.

FILTER VARIABLE BAND PASS No. I PILIER VARIABLE BAND PASS No. I Dual channel unit, each channel has variable slot frequency of 500-900 c/s, 1,200-1,600 c/s., and band pass facility. 600 ohms input and output, monitor input and high impedance output jacks. Standard rack mounting 3\fraction in deep panel. Mains operation 200/250 v. 50 c/s. BRAND NEW. £5/19/6. Carr. 10/-.

MN26Y RADIO COMPASS RECEIVER 150-695 Kc/s. 3.4-7 Mc/s. 28 volt D.C. Input. Very good-condition, £4/19/6. Carr. 10/6.

HRO TUNING METER. 0-1 ma. New and boxed 25/-. Post 2/-.

RADIATION METERS

Portable dose rate meter containing modern type rectangular 50 micro-amp meter CVX 494, electrometer valves, etc. BRAND NEW. In canvas carrying case £3/19/6. Postage paid.

V.H.F. SIGNAL GENERATOR
MARCONI TF-801A/1. Covers 10 to 310
Mc/s. (4 bands). DIRECTLY calibrated. Int.
Mod. at 400, 1,000 and 5,000 c/s. Attenuated
or force output. Guaranteed overhauled,
accurate and in perfect working order.
£35. Carr. £1.

BEAT FREQUENCY OSCILLATORS MARCONI TF-195M. Covers 10 cps. to 40 kc/s. in two sweeps. 0 to 20 kc/s. and 20 to 40 kc/s. Output 2 watts into 600 or 2,500 ohms. Panel meter indicates output voltage. A.C. mains operation 100 to 250 volts. First class condition.Fully tested. £20. Carr. 30/-.

AMERICAN HEADSET TYPE HS-30-U 600 impedance. BRAND NEW and boxed, 15/-, postage 2/6.

MARCONI "Q" METER. Type 329G. As new condition and in perfect working order. £65. Carr. 50/-.

FREQUENCY METERS As new condition complete with crystal and valves. In perfect working order but WITHOUT calibration charts. £9/19/6.

MICROAMMETERS

R.C.A. 0-500 microamps. 2½in. circular flush panel mounting. Dials are engraved 0-15, 0-600 volts. As used in the American version of the No. 19 set. BRAND NEW and boxed 15/-. P. & P. 1/6.

| AR-88 SPARES |         |        |            |      |      |  |  |  |
|--------------|---------|--------|------------|------|------|--|--|--|
| Knobs,       | Mediu   | m size | , Set of   | 8    | 10/- |  |  |  |
| Knobs.       | Large   | size   |            |      | 5/6  |  |  |  |
| Conde        | nser (3 | x 4 m  | fd.). Post | 4/6  | 12/6 |  |  |  |
| Mains        | Trans.  | (L.F.) | (postage   | 9/-) | 42/6 |  |  |  |
|              |         | , ,    | 11         | . ,  |      |  |  |  |

MINIATURE RELAYS 240 v. A.C. coils. Contact assembly 2 "makes" and I C.O. 5 amps. Size 2 x 1½ x Iin. Unused and removed from brand new equipment 8/6 post paid.

## LABORATORY pH METER

MARCONI type TF.1093/I. Range 0-14 pH. direct reading. Full temperature compensation. Scale expansion providing discrimination of 0.01 pH. A.C. mains operation. BRAND NEW complete with electrode stand and manual. Full details on request. £35.

CINTEL NUCLEONIC SCALERS Nos. 36402 and 36411. Unused with hand-book. List Price £300/£320. Our Price £65.

ATM RTTY AUDIO TERMINAL UNIT TYPE AP100386F/SY. I.I. Less Carpenter Relay and hash filter chckss. Used condition £4.19.6. Carr. 10/-.

CRT Type 89D as used in the Cossor 1035 Oscilloscope. Brand New 59/6. P. & P. 4/6-

## ADVANCE TEST EQUIPMENT

| H1B Audio Signal Generator                 | £30    | 0   |
|--------------------------------------------|--------|-----|
| J1B Audio Signal Generator                 | £30    | 0   |
| J2B Audio Signal Generator                 | £35    | 0   |
| TT1S Transistor Tester                     | £37    | 10  |
| VM76 AC/DC Valve Voltmeter                 | £72    | 0   |
| VM77C AC Millivoltmeter                    | £40    | 0   |
| VM78 AC Millivoltmeter (transistorised)    |        |     |
| VM79 UHF Millivoltmeter (transistorised)   | £125   | 0   |
| These are current production, manufactured | in U.  | K.  |
| by Advance Electronics Ltd. (not disco     | ntinu  | bs  |
| models). Showing a saving of approximately | / 331  | 0/0 |
| on nett trade price. BRAND NEW, all in     | origin | nal |
| sealed carton. Carr. 10/- extra per item.  | Spec   | ial |
| offer of 10% discount for schools and to   | echni  | cal |
| colleges, etc.                             |        |     |
|                                            |        |     |

## OSCILLOSCOPE TYPE 13A

Double beam. Time base 2 c/s. to 750 kc/s. Band width up to 5 Mc/s. Calibration markers at 100 kc/s. and 1 Mc/s. Cathode follower probe for H.F. testing. Operates from A.C. mains 100 to 250 volts. A completely reliable quality instrument. Supplied fully checked with all leads, graticule, visor, circuit etc. £22/10/-. Carr. 30/-.

### **AVO CT38 ELECTRONIC MULTIMETER**

95 range Valve Voltmeter incorporating 14 D.C. and 14 A.C. current ranges from 10μA f.s.d. to 25A f.s.d. Voltage ranges from 250 mV f.s.d. to 10,000V f.s.d. for both D.C., A.C. and low radio frequencies. Radio frequencies up to the order of 250 Mc/s. are covered with diode head used externally. The input resistance on D.C. volts is 10MΩ or 100MΩ dependent on the range in use. Four resistance ranges cover from 0.2Ω to 1000MΩ, whilst 30 wattage ranges give readings from 50μW f.s.d. to 5W f.s.d. Supplied in perfect condition with all accessories. £22/10/-. Carr. 15/-.

#### HRO MODEL 5T £30

The octal valve version. In mint condition. Complete with all nine general coverage coil sets covering 50 kc/s. to 30 Mc/s. instruction booklet and circuit, but less external power supply. Carriage 30/-. Complete manual available at 30/- extra.

PRICES NOW REDUCED CINTEL EQUIPMENT.

ELECTROLYTIC CAPACITANCE AND INCREMENTAL INDUCTANCE BRIDGE No. 36601

A modern instrument, all solid state, which accurately measures the capacity of electrolytic condensers from 0.1µE to 1,000µE under operating conditions. Leakage current and polarizing voltage are separately metered. Inductances from 100 mH to 100 H can also be measured with current up to 100 mA. A.C. mains operation. Unused with handbook. List Price £220. Our Price £70.

WIDE RANGE CAPACITANCE BRIDGE. No. 1864. A matching instrument to the above. All solid state. Mains operation. Measures from 0.002pF to 100μF. Unused with handbook. List Price £250. Our Price £75.

PULSE GENERATOR. MARCONI TYPE TF.675 F. Repetition frequency So C/s. to 50 kc/s. Pulse duration 0.15 to 100µ sec. Variable amplitude positive or negative pulses of up to at least 30 volts peak across a load of 1kΩ or 50 volts across 100kΩ. Internal 0.1 and 0.5µ sec. delay lines. BRAND NEW complete with Manual. List Price £125. Our price £45. WIDE-BAND MILLIVOLTMETER MARCONI TYPE TF.1371

100µν to 300 mv in five ranges. 30 c/s. to 30 mc/s. Further details on request. BRAND NEW, £45.

VACUUM TUBE VOLTMETER MARCONI TYPE TF.1300

A.C. measurement 0.05 to 100 v., 20 c/s. to 300 Mc/s. D.C. measurement 0.1 to 300 v. Each over 5 ranges. Will also measure ohms, 50Ω to 5mΩ in 2 ranges. Further details on request. BRAND NEW, £45.

DELAY GENERATOR MARCONI TYPE TF.1415.
Provides sweep-delaying facilities when used in conjunction with the TF. 1330 (series) or similar oscilloscope. Alternatively, it may be used independently as a general purpose delay generator. Detailed technical specification supplied upon request. BRAND NEW. £35.

SENSITIVE VALVE VOLTMETER MARCONI TYPE TF.1100
100µv to 300 v. A.C. in 12 ranges. 10 c/s. to 10 Mc/s. Can also be used as a wide-band amplifier. Further details on request, BRAND NEW. List Price £125. Our Price £50.

#### CHARLES BRITAIN (Radio) LTD. II UPPER SAINT MARTIN'S LANE LONDON, W.C.2. TEMple Bar 0545

Near Leicester Sq. Station. Shop hours 9-6 p.m. (9-1 Thursdays).

(Opposite Thorn House) Open all day Saturday.



PORTABLE OSCILLOSCOPE CT.52. A compact general purpose instrument with many unusual features. Size 9in, high, 8in, wide, 6½in, deep. Time base 10 c/s. to 40 kc/s. Y plate sensitivity 40 v. per cm. Tube 2½in. Frequency compensated amplifier up to 38 dB gain. Bandwidth up to 1 Mc/s. Single sweep facilities. Operates from Ac. Single sweep facilities. Operates from Ac. mains 100-250 volts, 50 c/s. Complete with all test leads, metal transit case, instruction book and circuit diagram. BRAND NEW. Tested and guaranteed. £22/10/-. Carr. 10/-PORTABLE OSCILLOSCOPE CT.52.

SIGNAL GENERATOR CT-218 (FM/AM). MARCONI TF 937.
Covers 85 Kc/s. to 30 Mc/s. in 8 switched ranges. Effective length of film scale is 50ft.
Output level variable in 1 dB steps from 1µV to 100 mV (75Ω). Also IV Outputs down to 0.1 µV from an outlet at 7.5Ω. Int. mod. at 400 c/s., 1 Kc/s., 1.6 Kc/s. and 3 Kc/s. FM at frequencies above 394 Kc/s. Variable mod. depth and deviation. Crystal calibrator 200.

frequencies above 394 Kc/s. Variable mod. depth and deviation. Crystal calibrator 200 Kc/s and 2 Mc/s. Monitor speaker for beat detection. Fully metered, blower cooled, Panclimatic. A.C. mains 100 to 150 and 200 to 250 volts, 45 to 100 c/s. 17 × 20½ × 17½in. Weight 117 lbs. Fully tested and quaranteed. Fraction of original cost. £65. Carr. 50/-.

T.C.C. METALPACK CONDENSERS. 0.1 mfd. 500 v. D.C. wkg. at 70°C. Brand new. polythene wrapped, 7/6 dox., or £2 per 100. T.C.C. METALMITE 350 v. D.C. wkg. 0.1 mfd. (CP37N); 0.05 mfd. (CP35N); 0.91 mfd. (CP32N) all at 5/6 dox. or 32/6 per 100. SPRAGUE METAL CASED CONDENSERS 0.01 mfd. 1,000 v. D.C. wkg., 5/6 dox., or 32/5 per 100.

T.C.C. VISCONAL CONDENSERS. 8 mfd. 800 v. D.C. wkg, at 71°C. CP 152 v. Size 3 x 1½ x Sin. high, BRAND NEW (boxed), 8/6 each. DUBILIER. 4 mfd. 600 v. wkg. CP 130T or similar. 1½ x 1½ x 4½in. high. BRAND NEW boxed), 4/6 each. All post paid.

STANDARD TRANSFORMERS


STANDARD TRANSFORMERS
Vacuum impregnated, interleaved, E.S.
screen, universal mounting. Size 4×3½ ×
2½in. ALL BRAND NEW. 24/- each.
Post 4/6.
Type I. 250-0-250 v. 80 mA. 6.3 v. 3.5 a.,
6.3 v. 1 a., tapped at 2 a.
Type 2. As above but 350-0-350 v.

Type 3. 30 v. 2 a., tapped at 12, 15, 20 and 24 v. to give 3-4-5-6-8-9-10 v., etc. Type 5, 0-6-9-15 v. 4 a. Ideal for chargers.



LOW CAPACITANCE BRIDGE LOW CAPACITANCE BRIDGE MARCONI TF. 1342. Ranze 0.002 pf. to 1,111 pF. Accuracy 0.2%. Three terminal transformer ratio arm bridge allows "in situ" measurements. Internal oscillator frequency 1,000 c/s. 12 x 17 x 8\frac{1}{2}\text{ in. Weight} 15\frac{1}{2}\text{ lbs.-A.C. mains 200 to 250 and 100 to 150 v. 40-100 c/s. With leads and handbook. ABSOLUTELY BRAND NEW. List Price £120. Our Price £45.

#### SAMSONS' ELECTRONICS LTD. 9-10 CHAPEL STREET, LONDON, N.W.I. 723-7851 262-5125




VARIABLE D.C. SUPPLY UNITS TYPE S.E.4

0-48 volt 10 amps, continuous from 240 volts A.C. Silicon full wave bridge rectification, isolated transformer with Variac controlled primary. 3 inch scale voltmeter and ammeter. Neon indicator, Housed in strong metal case. Size 17 x 7 x 6\frac{3}{4} in. £29/10/-. Carr. 15/-.

#### L.T. SUPPLY UNITS TYPE S.E.5

A.C. input 220-240 volts. D.C A.C. input 220-24dvolts. D.C. output 12 or 24 volts 10 amps continuous rating. Selenium full wave bridge rectification. 3 inch scale ammeter, neon indicator, housed in strong metal case. Size 17 x 7 x 6 § in. £14/10/-. Carr. 15/-.

L.T. SUPPLY UNITS TYPE S.E.6. As above, but 50 volts 6 amps. £14/10/-. Carr. 15/-.



STEP-DOWN TRANSFORMER FOR 110 V. EQUIPMENT Specially designed auto transformers fitted with American 2 pin sockets or terminal blocks. All types fully shrouded and fitted with 6ft. 3 core lead.

|                                                                                                                                                                                                                                                                                                                                                                                                                                                                                                                                                                                                                                                                                                                                                                                                                                                                                                                                                                                                                                                                                                                                                                                                                                                                                                                                                                                                                                                                                                                                                                                                                                                                                                                                                                                                                                                                                                                                                                                                                                                                                                                                | Туре | Watts | Approx.<br>Weight | Price  |   | Carriage |
|--------------------------------------------------------------------------------------------------------------------------------------------------------------------------------------------------------------------------------------------------------------------------------------------------------------------------------------------------------------------------------------------------------------------------------------------------------------------------------------------------------------------------------------------------------------------------------------------------------------------------------------------------------------------------------------------------------------------------------------------------------------------------------------------------------------------------------------------------------------------------------------------------------------------------------------------------------------------------------------------------------------------------------------------------------------------------------------------------------------------------------------------------------------------------------------------------------------------------------------------------------------------------------------------------------------------------------------------------------------------------------------------------------------------------------------------------------------------------------------------------------------------------------------------------------------------------------------------------------------------------------------------------------------------------------------------------------------------------------------------------------------------------------------------------------------------------------------------------------------------------------------------------------------------------------------------------------------------------------------------------------------------------------------------------------------------------------------------------------------------------------|------|-------|-------------------|--------|---|----------|
| The state of the s | 1.1  | 80    | 2½1b.             | €1 12  | 6 | 4/6      |
| No. of Street, or other Persons and Person | 2    | 150   | 41b:              | £2 2   | 6 | 5/-      |
| 100                                                                                                                                                                                                                                                                                                                                                                                                                                                                                                                                                                                                                                                                                                                                                                                                                                                                                                                                                                                                                                                                                                                                                                                                                                                                                                                                                                                                                                                                                                                                                                                                                                                                                                                                                                                                                                                                                                                                                                                                                                                                                                                            | . 3  | 300   | 6½1b.             | £2 15  | 0 | 6/-      |
|                                                                                                                                                                                                                                                                                                                                                                                                                                                                                                                                                                                                                                                                                                                                                                                                                                                                                                                                                                                                                                                                                                                                                                                                                                                                                                                                                                                                                                                                                                                                                                                                                                                                                                                                                                                                                                                                                                                                                                                                                                                                                                                                | 4    | 500   | 8½ lb.            | £3 17  | 6 | 6/6      |
|                                                                                                                                                                                                                                                                                                                                                                                                                                                                                                                                                                                                                                                                                                                                                                                                                                                                                                                                                                                                                                                                                                                                                                                                                                                                                                                                                                                                                                                                                                                                                                                                                                                                                                                                                                                                                                                                                                                                                                                                                                                                                                                                | 5    | 1000  | 151b.             | £5 10  | 0 | 7/6      |
| 199                                                                                                                                                                                                                                                                                                                                                                                                                                                                                                                                                                                                                                                                                                                                                                                                                                                                                                                                                                                                                                                                                                                                                                                                                                                                                                                                                                                                                                                                                                                                                                                                                                                                                                                                                                                                                                                                                                                                                                                                                                                                                                                            | 6    | 1750  | 251Ь.             | £10 19 | 6 | 10/6     |
|                                                                                                                                                                                                                                                                                                                                                                                                                                                                                                                                                                                                                                                                                                                                                                                                                                                                                                                                                                                                                                                                                                                                                                                                                                                                                                                                                                                                                                                                                                                                                                                                                                                                                                                                                                                                                                                                                                                                                                                                                                                                                                                                | 7    | 2250  | 301Ь.             | £13 10 | 0 | 12/6     |

L.T. TRANSFORMERS TURN TO PAGE 108

WW-152 FOR FURTHER DETAILS

## SUPERB FULL

DUE TO EXCESS PRODUCTION Normally 18 gns. NOW 12 GNS.

- \* 5 Watts undistorted output.
- 10in. elliptical "Elac" speakers Separate variable controls for tone and volume. \*
- Cabinet immaculately finished in leathercloth.

MAINS

★ Full maker's guarantee.



IMMEDIATE DELIVERY

Cash with order MUSIC DEN, DEPT. W.W., ALDER ROAD, PARKSTONE, POOLE.

WW-153 FOR FURTHER DETAILS

The safest, quick and handy connector for electrical appliances

Only 5 x 3 x 14in. the MAINS KEYNECTOR is made combustible urea-formaldehyde. Designed in modern style and attractive two-tone colour. The unit eliminates the need of termi-nating the mains input lead of any nating the mains input lead of any electrical instrument or appliance with a plug. Also enables more than one appliance to be connected in parallel and used simultaneously. Colours: Duo-Green, Duo-Gree, & Duo-Fawn. Rating: 13 amp.



British and Foreign Patents applied for

inc. p. & p. CYBERNAUT CONTROLS LTD. (Ref. W.W.7), 28-30 Rivington St., London, E.C.2, WW-154 FOR FURTHER DETAILS

## COLOMOR Transistor Static power

packs employing semi-conductors and transistors.

For use in AIRCRAFT, MARINE AND MOBILE YOUR ENQUIRIES INVITED. EQUIPMENT.

A highly efficient portable mains supply, without moving parts, is obtained by converting 6, 12 or 24 v. battery power into any required D.C. voltage, or A.C. voltage at 50 cycles or other frequency. Output powers from a few watts to a kilowatt.

COLOMOR Transistor POWER PACKS are designed and manufactured to meet customers' individual requirements.

> 17/6. P. & P. 3/-.
> TELEPHONE HANDSETS. Standard G.P.O. type; new 12/-. P. & P. INSET MICROPHONE for tele-

INSET MICKOPHONE IOI telephone handset 2/6. P. & P. 2/-.
LIGHTWEIGHT, LOW RESISTANCE, HEADPHONES. Type
H.S. 33. Largely used by pilots.
Brand new 27/6. P. & P. 3/-.
MINIATURE METERS. General

Brand new 27/6. P. & P. 3/-.
MINIATURE METERS. General Electric 1½in. round flush, clip mounted:
1 mA. D.C. 22/6 P. & P.
25 mA. D.C. 20/- 3/75 mA. D.C. 18/150 mA. D.C. 15/"S" METER FOR H.R.O. RECEIVERS. Brand new £2/10/-.
Carriage paid U.K. CRYSTALS for H.R.O. in original National Union Housing, 25/-. P. & P. 2/-.
PHASE MONITOR ME-63/U Manufactured recently by Control

PHASE MONITOR ME-63/U Manufactured recently by Control Electronics Inc. Measures directly and displays on a panel meter the phase angle between two applied audio frequency signals within the range from 20-20,000 cps to an accuracy of ±1.0° Input signals can be sinusoidal or non-sinusoidal between 2 and 30 v. peak. In excellent condition together with handbook and necessary connector. £45. Carriage 30/-.

FOR EXPORT ONLY 53 TRANSMITTER made up to "as new" standard. All spares available.

tionis and spare parts.
FIELD TELEPHONE SETS TYPE
"J" YA 7815. Portable COLLINS TCS. Complete installa-

manufactured to meet customers' individual requirements.

MARCONI VIDEO OSCILLATOR TF 885A. Sine wave output 5c /s to 5 Mc/s in 2 bands, Square-wave output 50 c/s to 150 c/s in 12 bands, Freq. accur. ± 2% ± 2 c/s. Power supply 100/125/200/250 v. A.C. £75. Carriage 40/-.

DEVIATION TEST SET TF934.
2.5 to 100 me/s. on Fundamentals. Can be extended to 500 mc/s. on harmonics. A.C. mains operation, cf55, carriage 30/-.

FIELD TELEPHONES TYPE "F" housed in portable wooden cases. Excellent for communication in-and out-doors for up to 10 miles. For pair including batteries and 1/6th mile field cable on drum. £5/10/-.

Carriage 10/-.

As above but in portable metal cases. Per pair including batteries and 1/6th mile field cable on drum. £5/10/-.

Carriage 10/-.

As above but in portable metal cases. Per pair including batteries and 1/6th mile field cable on drum. £5/10/-.

CEIVERS. Ask for your needs from our huge selection. Patenting batteries and 1/6th mile field cable on drum. E5/10/-.

CEIVERS. Ask for your needs from our huge selection. Patenting batteries and 1/6th mile field cable on drum. E5/10/-.

TELEDHONE HANDSETS Standard TELEPHONE HANDSETS Standard TELEPHON

As above but in portable metal cases. Per pair including batteries and 1/6th mile field cable on drum. £3/15/-. Carriage 10/-. FIELD 10 LINE MAGNETO TELEPHONE SWITCHBOARD (YA6/33) withstradium 11 climaters.

(YA6733) withstanding all climatic conditions.

Price on application.

HARNESS "A," & "B" control
units, junction boxes, headphones,
microphones, etc. microphones, etc.

SUB-MINIATURE "PENNY
SIZE" METERS. lin. round, flush, ring nut mounted 500μA FSD, calibrated 0-1 mA. 20/-. P. & P. 3/-.

#### END OF RANGE ITEMS

Offered at special low prices as only a few left, all are in fully tested guaranteed condition.

guaranteed condition.

AVO ELECTRONIC MULTIMETER TYPE CT 38. A.C. mains
operated, 105-125 v. and 195-255 v.,
45-66 c/s. 97 measurement ranges
covering D.C. and A.C. current,
voltage, resistance and power output.
Accuracy on D.C. ranges ±2%
F.S.D. Accuracy on A.C. ranges ±3%
full F.S.D. at 50 c/s. Ranges: D.C.
volts 250 mV.-10,000 v. (10 m/ohms110 m/ohms input resistance). D.C.
current 10µA-25 A. Ohms: 0-1,000
m/ohms. A.C. volts 100 mV.-250 v.
(with RF measuring head to 250 Mc/s).
A.C. current —10µA-25 A. Power
output —50µW.-5 W. Automatic
movement protection against overload. Meter reverse, balanced

movement protection against overload. Meter reverse, balanced measurement facilities. Complete with accessories. Laboratory tested condition. £25. Carriage 15/-.
MICOVAC VOLTMETER BY ELECTRONIC INSTRUMENTS Ltd. A.C. mains or battery operated. A.C. and D.C. voltages from 2.5 to 480 v. A.C. voltages from 2.5 to 480 v. A.C. voltages from 0.10 m/ohms. Meter reverse, balanced measurement facilities. £12/10/-. P. & P. 10/-. VALVE VOLTMETER TS 428/11. £10/10/-. MICOVAC VOLTMETER BY ELECTRONIC INSTRUMENTS

td. A.C. mains or battery operated.

A.C. and D.C. voltages from 2.5 to

480 v. A.C. voltages from 2.5 to

7. CA. TRANSMITTER TYPE ET

4336. 2-20 Mc/s, complete with

436. 2-20 Mc/s, complete with

4376. 2-2

All overseas enquiries & orders please address to:

COLOMOR (ELECTRONICS) LTD. 170 Goldhawk Rd., London, W.12. Tel. (01) 743 0899

Carriage 30/-

## P. C. RADIO LTD.

170 GOLDHAWK RD., W.12


SHEpherd's Bush 4946

| ABTP1 6/6                                                                                                                                                                                                                                                                                                                                                                                                                                                                                                                                                                                                                                                                                                                                                                                                                                                                                                                                                                                                                                                                                                                                                                                                                                                                                                                                                                                                                                                                                                                                                                                                                                                                                                                                                                                                                                                                                                                                                                                                                                                                                                                  | AC/HL 6/- E92CC 5/- ACP4 6/- E180CC 7/- AC8PEN 5/- E184C 20/- AL80 : 5/- E1148 20/- AR81 : 5/- E1266 50/- ARP12 2/6 E1872 12/6                                                                                                                                                                                                                                                                                                                                                                                                                                                                                                                                                                                                                                                                                                                                                                                                                                                                                                                                                                                                                                                                                                                                                                                                                                                                                                                                                                                                                                                                                                                                                                                                                                                                                                                                                                                                                                                                                                                                                                                                | 5/- M8100 9/- QQV06-40 6/6 M8142 12/- QQV06-40 6/6 M8161 8/- QQV06-40 15/- M8190 5/- 100/- 15/- M84 5/- 3/9 M844 8/- QP230 5/- 10/- M81D610/- 5/- M1.6 6/- Q81202 8/- 17/6 N78 .15/- QV04/7 8/- 17/6 N78 .15/- QQV04-16 8/- N617 7/- 8/- QA2 .5/9 QQZ04-16 57/8 | $ \begin{array}{c ccccccccccccccccccccccccccccccccccc$                                                                                                                                                                                                                                                                                                                                                                                                                                                                                                                                                                                                                                                                                                                                                                                                                                                                                                                                                                                                                                                                                                                                                                                                                                                                                                                                                                                                                                                                                                                                                                                                                                                                                                                                                                                                                                                                                                                                                                                                                                                                         | 6/- 6F32 . 4/-<br>10/- 6F33 20/-<br>3/- 6G60 . 2/6<br>5/- 6H6GT 1/9                                                                                                                                                                                                                                                                                                                                                                                                                                                                                                                                                                                                                                                                                                                                                                                                                                                                                                                                                                                                                                                                                                                                                                                                                                                                                                                                                      | 7V7 . 5/- 7V4 . 8/- 7V4 . 4/6 8D2 . 2/6 9D2 . 3/- 9D6 . 2/- 10F19 . 9/- 11E2 15/- 12A6 . 2/6 12A17 5/- 12AT6 5/- 12AT7 4/-                                                                                                                                                                                                                                                                                                                                                                                                                                                             | THE VALVI<br>GUARA<br>35T . 17.6<br>35W4 5/-<br>35Z3 . 10/-<br>35Z4GT 8/-                                                                                                                                                                                                                                                                                                                                                                                                                                                                                                                                                                                                                                                                                                                                                                                                                                                                                                                                                                                                                                                                                                                                                                                                                                                                                                                                                                                                                                                                                                                                                                                                                                                                                                                                                                                                                                                                                                                                                                                                                                                     | 2051 5/-<br>4048C 35/-<br>4813C 20/-<br>5676 10/-                                                                                                                                                                                                                                                                                                                                                                                                                                                                                                                                                                                                                                                                                                                                                                                                                                                                                                                                                                                                                                                                                                                                                                                                                                                                                                                                                                                                                                                                                                                                                                                                                                                                                                                                                                                                                                                                                                                                                                                                                                                                              |
|----------------------------------------------------------------------------------------------------------------------------------------------------------------------------------------------------------------------------------------------------------------------------------------------------------------------------------------------------------------------------------------------------------------------------------------------------------------------------------------------------------------------------------------------------------------------------------------------------------------------------------------------------------------------------------------------------------------------------------------------------------------------------------------------------------------------------------------------------------------------------------------------------------------------------------------------------------------------------------------------------------------------------------------------------------------------------------------------------------------------------------------------------------------------------------------------------------------------------------------------------------------------------------------------------------------------------------------------------------------------------------------------------------------------------------------------------------------------------------------------------------------------------------------------------------------------------------------------------------------------------------------------------------------------------------------------------------------------------------------------------------------------------------------------------------------------------------------------------------------------------------------------------------------------------------------------------------------------------------------------------------------------------------------------------------------------------------------------------------------------------|-------------------------------------------------------------------------------------------------------------------------------------------------------------------------------------------------------------------------------------------------------------------------------------------------------------------------------------------------------------------------------------------------------------------------------------------------------------------------------------------------------------------------------------------------------------------------------------------------------------------------------------------------------------------------------------------------------------------------------------------------------------------------------------------------------------------------------------------------------------------------------------------------------------------------------------------------------------------------------------------------------------------------------------------------------------------------------------------------------------------------------------------------------------------------------------------------------------------------------------------------------------------------------------------------------------------------------------------------------------------------------------------------------------------------------------------------------------------------------------------------------------------------------------------------------------------------------------------------------------------------------------------------------------------------------------------------------------------------------------------------------------------------------------------------------------------------------------------------------------------------------------------------------------------------------------------------------------------------------------------------------------------------------------------------------------------------------------------------------------------------------|-----------------------------------------------------------------------------------------------------------------------------------------------------------------------------------------------------------------------------------------------------------------|--------------------------------------------------------------------------------------------------------------------------------------------------------------------------------------------------------------------------------------------------------------------------------------------------------------------------------------------------------------------------------------------------------------------------------------------------------------------------------------------------------------------------------------------------------------------------------------------------------------------------------------------------------------------------------------------------------------------------------------------------------------------------------------------------------------------------------------------------------------------------------------------------------------------------------------------------------------------------------------------------------------------------------------------------------------------------------------------------------------------------------------------------------------------------------------------------------------------------------------------------------------------------------------------------------------------------------------------------------------------------------------------------------------------------------------------------------------------------------------------------------------------------------------------------------------------------------------------------------------------------------------------------------------------------------------------------------------------------------------------------------------------------------------------------------------------------------------------------------------------------------------------------------------------------------------------------------------------------------------------------------------------------------------------------------------------------------------------------------------------------------|--------------------------------------------------------------------------------------------------------------------------------------------------------------------------------------------------------------------------------------------------------------------------------------------------------------------------------------------------------------------------------------------------------------------------------------------------------------------------------------------------------------------------------------------------------------------------------------------------------------------------------------------------------------------------------------------------------------------------------------------------------------------------------------------------------------------------------------------------------------------------------------------------------------------------------------------------------------------------------------------------------------------------------------------------------------------------------------------------------------------------------------------------------------------------------------------------------------------------------------------------------------------------------------------------------------------------------------------------------------------------------------------------------------------------|----------------------------------------------------------------------------------------------------------------------------------------------------------------------------------------------------------------------------------------------------------------------------------------------------------------------------------------------------------------------------------------------------------------------------------------------------------------------------------------------------------------------------------------------------------------------------------------|-------------------------------------------------------------------------------------------------------------------------------------------------------------------------------------------------------------------------------------------------------------------------------------------------------------------------------------------------------------------------------------------------------------------------------------------------------------------------------------------------------------------------------------------------------------------------------------------------------------------------------------------------------------------------------------------------------------------------------------------------------------------------------------------------------------------------------------------------------------------------------------------------------------------------------------------------------------------------------------------------------------------------------------------------------------------------------------------------------------------------------------------------------------------------------------------------------------------------------------------------------------------------------------------------------------------------------------------------------------------------------------------------------------------------------------------------------------------------------------------------------------------------------------------------------------------------------------------------------------------------------------------------------------------------------------------------------------------------------------------------------------------------------------------------------------------------------------------------------------------------------------------------------------------------------------------------------------------------------------------------------------------------------------------------------------------------------------------------------------------------------|--------------------------------------------------------------------------------------------------------------------------------------------------------------------------------------------------------------------------------------------------------------------------------------------------------------------------------------------------------------------------------------------------------------------------------------------------------------------------------------------------------------------------------------------------------------------------------------------------------------------------------------------------------------------------------------------------------------------------------------------------------------------------------------------------------------------------------------------------------------------------------------------------------------------------------------------------------------------------------------------------------------------------------------------------------------------------------------------------------------------------------------------------------------------------------------------------------------------------------------------------------------------------------------------------------------------------------------------------------------------------------------------------------------------------------------------------------------------------------------------------------------------------------------------------------------------------------------------------------------------------------------------------------------------------------------------------------------------------------------------------------------------------------------------------------------------------------------------------------------------------------------------------------------------------------------------------------------------------------------------------------------------------------------------------------------------------------------------------------------------------------|
| BYZ14 7/6                                                                                                                                                                                                                                                                                                                                                                                                                                                                                                                                                                                                                                                                                                                                                                                                                                                                                                                                                                                                                                                                                                                                                                                                                                                                                                                                                                                                                                                                                                                                                                                                                                                                                                                                                                                                                                                                                                                                                                                                                                                                                                                  | ABTP1 6/- E2134 8/- ATP4 2/3 EA50 . 1/- ATP7 5/6 EA BG80 5/9 AU7 . 55/- EAC01 3/6 AZ31 . 9/- EA42 8/- BD78 40/- EB34 1/6 B6H . 14/- EB91 3/- B13 10/- EBC31 8/6 B84 . 8/- EBC41 8/6 B85 . 20/- EBC41 8/6 BT35 15/- EBF80 6/6 BT35 15/- EBF89 6/9 BT45 150/- EBF89 6/9                                                                                                                                                                                                                                                                                                                                                                                                                                                                                                                                                                                                                                                                                                                                                                                                                                                                                                                                                                                                                                                                                                                                                                                                                                                                                                                                                                                                                                                                                                                                                                                                                                                                                                                                                                                                                                                         | $\begin{array}{cccccccccccccccccccccccccccccccccccc$                                                                                                                                                                                                            | OB3 . 7/- OC3 . 6/- OD3 . 6/- OD3 . 6/- OD4 . 5/- OD4 . 5/- OC4 . 5/- OD5 . 6/- OD5 . 12/6 OD5 | 6.15                                                                                                                                                                                                                                                                                                                                                                                                                                                                                                                                                                                                                                                                                                                                                                                                                                                                                                                                                                                                                                                                                                                                                                                                                                                                                                                                                                                                                     | 12AT7WA<br>12AU7 5/6<br>12AV6 5/6<br>12AY7 6/-<br>12AY7 10/-<br>12BA6 5/6<br>12BE6 7/-<br>12BH7 7/-<br>12CS . 3/-<br>12E1 19/-<br>12H6 . 2/-<br>12H5 2/6                                                                                                                                                                                                                                                                                                                                                                                                                               | 35Z5GT 6 - 37 4 - 38 4 - 42 5 - 50CD6G27/8 50L6GT 8 - 53A 7/6 57 6 - 58 6 - 75 5/6 76 5 - 77 6/8                                                                                                                                                                                                                                                                                                                                                                                                                                                                                                                                                                                                                                                                                                                                                                                                                                                                                                                                                                                                                                                                                                                                                                                                                                                                                                                                                                                                                                                                                                                                                                                                                                                                                                                                                                                                                                                                                                                                                                                                                              | 5678 . 10/- 6704 . 9/- 6726 . 7/- 6060 . 5/6 6064 . 7/- 6065 . 8/- 6080 . 22/- 6146 . 25/- 7193 . 1/9 7475 . 2/- 6013A . 25/- 8020 . 15/- 9001 . 3/-                                                                                                                                                                                                                                                                                                                                                                                                                                                                                                                                                                                                                                                                                                                                                                                                                                                                                                                                                                                                                                                                                                                                                                                                                                                                                                                                                                                                                                                                                                                                                                                                                                                                                                                                                                                                                                                                                                                                                                           |
| DK92 8/- BF35 8/- KT44 5/9 PY81 5/6 U32 4/6 Z990T 12/- SR4QY 9/- 6(21 80/- 6(301 212) 19/- 884 10/- K DL63 8/- BF71 7/6 KT63 4/- PY82 5/6 U32 4/6 Z990T 12/- SR4QY 9/- 6(21 80/- 6(301 212) 19/- 884 10/- K DL63 8/- BF72 5/- KT66 16/- PY82 6/- U191 11/8 1A3 3/- 5T4 7/- 6CH6 4/6 6Z4 5/- 30F114 14/- 955 2.8 11/- DL92 4/- EF73 5/- KT67 25/- PY80 9/- U4BC80 8/- BF80 5/- KT67 8/6 PZ1-35 14/- DL94 5/9 EF80 5/- KT68 8/6 PZ1-35 14/- DL94 8/9 EF80 5/- KT68 8/6 PZ1-35 14/- DL94 8/9 EF80 5/- KT68 8/6 RZ41 6/- 924 8/- BZ1-35 14/- DL94 8/9 EF80 5/- KT68 8/6 RZ41 6/- PZ1-35 14/- DL94 8/- BF80 5/- KT241 6/- QP21 8/- QP21 8/- Ray Tubes and Special Values. D.K. P. & P. up 7/17 7/- 30P114 15/- 1619 5/- PS80 23/- EF89 5/- KT243 5/- QP25 5/- BS80 23/- BS80 23/- EF89 5/- KT243 5/- QP25 5/- BS80 23/- BS80 23/- EF89 5/- KT243 5/- QP25 5/- BS80 23/- BS80 23/- BS80 23/- EF89 5/- KT243 5/- QP25 5/- BS80 23/- BS80 23/- BS80 3/- 7/- 30P114 15/- 1619 5/- 7/- BS80 23/- EF89 5/- KT243 8/- BS80 23/- QP25 5/- BS80 23/- BS80 23/- BS80 3/- 7/- 30P114 15/- 1619 5/- 7/- BS80 23/- BS80 3/- N/- SS80 23/- BS80 3/- N/- SS80 3/- N/- SS8 | BT31 35/- BBL31 20/- C3L . 2/- BC63 126/- C3L . 2/- BC63 126/- CV11 . 3/- BC70 4/- CV77 6/- EC90 6/- CV102 1/- EC91 . 3/- CV103 4/- ECC32 4/- CV315 ECC33 16/- CV315 ECC33 16/- CV315 ECC33 16/- CV315 ECC33 16/- CV316 ECC31 4/- Dair) 120/- ECC32 4/- Dair) 120/- ECC32 4/- CV315 ECC33 16/- CV315 ECC33 16/- CV316 7/- ECC33 16/- CV317 ECC33 16/- CV317 ECC33 16/- CV318 6/- ECC33 16/- D11 . 1/6 EC138 12/6 D41 . 3/3 ECH42 9/- D11 . 1/6 EC138 12/6 D41 . 3/3 ECH42 9/- D11 . 1/6 EC138 12/6 D41 . 3/3 ECH42 9/- D11 . 1/6 EC138 12/6 D41 . 3/3 ECH42 9/- D11 . 2/6 EC138 3/- D11 . EC138 3/- D11 . EC138 3/- D1 . EC138 3/- D11 . EC138 3/- D12 . EC138 3/- D13 . EC138 3/- D14 . EC138 3/- D15 . EC138 3/- D15 . EC138 3/- D15 . EC138 3/- D15 . EC138 3/- D16 . EC538 3/- D17 . EC138 3/- D18 . EC138 3/- D18 . EC138 3/- D19 | 7                                                                                                                                                                                                                                                               | PCC180 9/8 PCP80 6/8 R10 5/6 UP41 5/6 184 5/- 6AK* PC182 6/6 R10-240A UU5 7/- 174 3/- PC184 6/- R61-240A UU5 7/- 174 3/- PC186 0/- R61-240A U15 7/- 174 3/- PC186 0/- R61-240A U17 8/- 2026 7/- 6AM5 PC186 0/- R61-240A U17 8/- 2026 7/- 8AM6 PC187 0/- R61-240A U17 8/- 20 | 61- 6 KSM 8/8     5/9 6 KSM 8/8     5/9 6 KSM 6/250 24/-   5/9 6 KSM 6/-   5/9 6 KSM 6/-   7/- 6 KSM 6/-   7/- 6 KSM 6/-   7/- 6 KSM 5/-   6/- 6 KSM 5/-   6/- 6 KSM 7/-   7/- 6/- 6 KSM 7/-   7/- 6/- 7/-   7/- 7/-   7/- 7/-   7/- 7/-   7/- 7/-   7/- 7/-   7/- 7/-   7/- 7/-   7/- 7/-   7/- 7/-   7/- 7/-   7/- 7/-   7/- 7/-   7/- 7/-   7/- 7/-   7/- 7/-   7/- 7/-   7/- 7/-   7/- 7/-   7/- 7/-   7/- 7/-   7/- 7/-   7/- 7/-   7/- 7/-   7/- 7/-   7/- 7/-   7/- 7/-   7/- 7/-   7/- 7/-   7/- 7/-   7/- 7/-   7/- 7/-   7/- 7/-   7/- 7/-   7/- 7/-   7/- 7/-   7/- 7/-   7/- 7/-   7/- 7/-   7/- 7/-   7/- 7/-   7/- 7/-   7/- 7/-   7/- 7/- | 12J7GT 6/8 12K7GT 7/- 12K8M 10/- 12R6T 5/- 12R6T 5/- 12R6T 4/6 12R117 3/- 12R6T 4/6 12R117 3/- 12R8T 5/- 12R8T 5/- 12R8T 5/- 12R8T 5/- 12R8T 5/- 14R7 18/- 15D2 6/- 19R2 15/- 19R4 5/- 19R4 5/- 19R4 18/- 18/- 18/- 18/- 18/- 18/- 18/- 18/- | 78 5/- 80 5/- 80 5/- 80 5/- 81 9/- 85.82 8/- 210 V PT 7-pilt 1/6 210 V PT 7-pilt 2/6 210 V PT 7-pilt 2/6 220 TH 4/- 2220 TH 4/- 2220 TH 4/- 2220 TH 4/- 2230 TH 4/- 2230 TH 5/- 307 A 5/- | 9901 3/- 9002 4/8 9003 6/- 9003 6/- 9003 8/- 9004 2/6 9008 2/6 9008 2/6 9008 2/6 9008 2/6 9008 2/6 9008 2/6 9008 2/6 9008 2/6 9008 2/6 9008 2/6 9008 2/6 9008 2/6 9008 2/6 9008 2/6 9008 2/6 9008 2/6 9008 2/6 9008 2/6 9008 2/6 9008 2/6 9008 2/6 9008 2/6 9008 2/6 9008 2/6 9008 2/6 9008 2/6 9008 2/6 9008 2/6 9008 2/6 9008 2/6 9008 2/6 9008 2/6 9008 2/6 9008 2/6 9008 2/6 9008 2/6 9008 2/6 9008 2/6 9008 2/6 9008 2/6 9008 2/6 9008 2/6 9008 2/6 9008 2/6 9008 2/6 9008 2/6 9008 2/6 9008 2/6 9008 2/6 9008 2/6 9008 2/6 9008 2/6 9008 2/6 9008 2/6 9008 2/6 9008 2/6 9008 2/6 9008 2/6 9008 2/6 9008 2/6 9008 2/6 9008 2/6 9008 2/6 9008 2/6 9008 2/6 9008 2/6 9008 2/6 9008 2/6 9008 2/6 9008 2/6 9008 2/6 9008 2/6 9008 2/6 9008 2/6 9008 2/6 9008 2/6 9008 2/6 9008 2/6 9008 2/6 9008 2/6 9008 2/6 9008 2/6 9008 2/6 9008 2/6 9008 2/6 9008 2/6 9008 2/6 9008 2/6 9008 2/6 9008 2/6 9008 2/6 9008 2/6 9008 2/6 9008 2/6 9008 2/6 9008 2/6 9008 2/6 9008 2/6 9008 2/6 9008 2/6 9008 2/6 9008 2/6 9008 2/6 9008 2/6 9008 2/6 9008 2/6 9008 2/6 9008 2/6 9008 2/6 9008 2/6 9008 2/6 9008 2/6 9008 2/6 9008 2/6 9008 2/6 9008 2/6 9008 2/6 9008 2/6 9008 2/6 9008 2/6 9008 2/6 9008 2/6 9008 2/6 9008 2/6 9008 2/6 9008 2/6 9008 2/6 9008 2/6 9008 2/6 9008 2/6 9008 2/6 9008 2/6 9008 2/6 9008 2/6 9008 2/6 9008 2/6 9008 2/6 9008 2/6 9008 2/6 9008 2/6 9008 2/6 9008 2/6 9008 2/6 9008 2/6 9008 2/6 9008 2/6 9008 2/6 9008 2/6 9008 2/6 9008 2/6 9008 2/6 9008 2/6 9008 2/6 9008 2/6 9008 2/6 9008 2/6 9008 2/6 9008 2/6 9008 2/6 9008 2/6 9008 2/6 9008 2/6 9008 2/6 9008 2/6 9008 2/6 9008 2/6 9008 2/6 9008 2/6 9008 2/6 9008 2/6 9008 2/6 9008 2/6 9008 2/6 9008 2/6 9008 2/6 9008 2/6 9008 2/6 9008 2/6 9008 2/6 9008 2/6 9008 2/6 9008 2/6 9008 2/6 9008 2/6 9008 2/6 9008 2/6 9008 2/6 9008 2/6 9008 2/6 9008 2/6 9008 2/6 9008 2/6 9008 2/6 9008 2/6 9008 2/6 9008 2/6 9008 2/6 9008 2/6 9008 2/6 9008 2/6 9008 2/6 9008 2/6 9008 2/6 9008 2/6 9008 2/6 9008 2/6 9008 2/6 9008 2/6 9008 2/6 9008 2/6 9008 2/6 9008 2/6 9008 2/6 9008 2/6 9008 2/6 9008 2/6 9008 2/6 9008 2/6 9008 2/6 9008 2/6 9008 2/6 900 |

RADIO FREQ. THERMO-COUPLE METER All overseas enquiries & orders please address to: COLOMOR (ELECTRONICS) LTD. 170 Goldhawk Rd., London, W.12 Tel. (01) 743 0899

> P. C. RADIO LTD. 170. GOLDHAWK RD., W.12 SHEpherd's Bush 4946

ALL TEST & COMMUNICATION EQUIP-MENT has been thoroughly prepared in our Laboratories by fully qualified Electronic Engineers.



BOONTON STANDARD SIGNAL GENERATOR MODEL 80. Frequency 2-400 Mc/s in 6 ranges. A.M., 400 and 1,000 c/s. and external modulation. Provision for pulse modulation. Piston type attenuator 0.1Vu-100mV. Separate meter for modulation level and carrier level. Precision flywheel tuning. 117 v. A.C. input with Instruction manual, £95. Carriage 30/-.

MARCONI SIGNAL GENERATOR TYPE TF 144G. 85 kc/s.-25 Mc/s. Excellent laboratory tested condition, with all necessary accessories with instruction manual, £45. P. & P. 15/-.

H.R.O. SENIOR RACK MODEL TYPE M. 50 kc/s. 30 Mc/s. with "S" meter and crystal filter in excellent fully checked and tested condition together with set of 9 general coverage coils and mains P.S.U. 110-220 v £28. Carriage and packing 30/-. complete V.F.O. UNIT from TX53. Freq range in 4 switched bands from 1.2-17.5 Mc/s. Two V.T. 501s as oscillator and buffer. 807 as driver, two 5130s as voltage stabilizers. Output sufficient to drive two 813s in parallel. Slow motion drive directly calibrated in Mc/s. Provision for crystal control, metering of buffer and driver stage. Power requirements 400 v. and 6.3 v. D.C. Can also be used as low power transmitter. In excellent condition with valves and circuit diagram. £5/19/6. P. & P. 15/-.

P. & P. 15/-.
C.R.100 RECEIVER. 60 kc/s. 420 kc/s., 500 kc/s., 30 Mc/s. in 6 bands, 2 HF stages, 3 IF stages, AVC on both phone and CW. Excellent condition, correctly tuned and guaranteed, £31. Carriage 30/-. 29/41FT. AERIALS each consisting of ten 3ft., £in. dia. tubular screw-in sections. If if. (6-section) whip aerial with adaptor to fit the 7in. rod. insulated base, stay plate and stay assemblies, pcgs, reamer, hammer, etc. Absolutely brand new and complete ready to erect, in canvas bag, £3/9/6. P. & P. 10/6. SIGNAL GENERATOR TYPE TS 418. SignAl Flower than 1 the state of the

Pulse width variable less than lusec, to more than Jousec. Polarity—internal or external, sources, positive or negative pulses, AM & CW. Output attenuator 0.2µV to 200mV continuously variable. In fully tested condition; £150. Carriage paid.

R.C.A. U.H.F. SIGNAL GENERATOR 710A
Output frequency 370 to 560 M/cs. Output voltages luv to 90mv. Directly calibrated in megacycles (.5% accuracy). 400 cycles internal modulation, external modulation up to 1 M/s. may be applied by means of the input cable supplied with the instrument. Power supply 105/125 v. 1e excellent condition and guaranteed £42/10/-. Carriage 30/-.

MINIATURE MULTIMETER TYPE ITI—2. D.C. voltage 0-2.4 58 V. (20,000 ohms per volt). A.C. voltage 0-1000 v. (10,000 ohms per volt). D.C. current 0-250mA. Resistance 0-6 megohms. Capacitance 10ft. to .1mfd. Decibels—20 to —22db. Oimensions 4½" x 3½" x 1". Price £3/16/6. P. & P. 3/6.

Open 9-5.30 p.m. except Thursday 9-1 p.m.

CALLERS WELCOME PERSONAL

#### BUILD YOURSELF A QUALITY TRANSISTOR RADIO!



TRANSONA FIVE MED, LONG & TRAWLER BAND. 5 transistors and 2 diodes, ferrite rod acrial, tuning condenser, volume control. 3in speaker, 6½ × 4½ × 1½ in. ONLY 42/6. P. & P. & 76. Plans and Parts list 1/6 (free with kit).

MELODY SIX. MED & LOAG WAVES. 6 transistors and 2 diodes. Push-pull output, tuning condenser, ferrite rod aerial. 3in. speaker, etc., 61×31×13in. ONLY 59/6. P. & P. 3/6. Plans and parts list 2/- (free with kit).



POCKET FIVE, MED. & LONG WAVES & TRAWLER BAND. 5 transistors and 2 diodes, ferrite rod aerial, tuning condenser, 3in. speaker, etc. 54×14×34in. ONLY 42/6. P. & P. 3/6. Plans and parts list 1/6 (free with kit).

SUPER SEVEN. MED, LONG & TRAWLER BAND 7 transistors and 2 diodes. 3in. speaker, 2 R.F. stages, push-pull output, etc. 7½ × 5½ × 1½ in. ORLY 79/6. P. & P. 3/6. Plans and parts list 2/-(free with kit).

ROAMER SEVEN Mk. 4. 7 wave-bands—MW1, MW2, LW, SW1, SW2, SW3 and Trawer Band-7 transistors and 2 diodes. Fer-rite rod aerial and telescopic aerial. Socket for car aerial. 7 x 4 in. speaier. A irspaced ganged tuning condenser, etc. Size 9 x 7 x 4 in. ORLY 25/19/6, P. & F. 5/6. Plans & parts list 3/- (free with kit).



ROAMER SIX. 6 wavebands—MVI, MW2, 8W1, 8W2, LW and Trawler Band. 6 transistors and 2 diodes. Ferrite rod and telescopic aerials. 3ln. speaker. Top grade components. 8lzs 7½ x5½ x1½ in. ONLY 79/6. P. 4. P. 3/6. Plans and parts list 2/- (free with kit).

Phone: 52367



Solve your communication problems with this new 4-Station Transistor Intercom system (1 master and 3 subs), in de luxe plastic cabinets for desk or wall mounting. Call/talk/listen from for desk or wall mounting. Call/talk/listen from Master to Subs and Subs to Master. Operates on one 9 v. battery. On/off switch. Volume control. ideally suitable to modernise Office, Factory, Workshop, Warehouse, Hospital, Shop, etc., for instant inter-departmental contacts. Complete with a connecting wires, each 66ft, and other accessories. Nothing else to buy. P. & P. 6.6 in U.K.



Same as 4-Station Intercom for two-way instant conversation. Ideal as Baby Alarm and Door Phone. Complete with 66 ft. connecting wire. Battery 2/6. P. & P. 3/6.

#### 7-STATION INTERCOM

1 MASTER & 6 SUB-STATIONS) in strong metal cabinets. Fully transistorised. 33 in. Speakers. Call on Masteridentified by tone and Pilot lamp. Ideally suitable for Office, Hotel, Hospital and Factory. Complete with 50 yards cable and batteries. Price 18 gns. P. & P. 12/6 in U.K.



Why not increase efficiency of Office, Shop and Warehouse with this incredible De-Luxe Portable Transistor TELEPHONE AMPLIFIER which enables you to take down long telephone messages or converse without holding the handset. A 'useful office aid. A must for every telephone user, On/off switch. Volume Control. Operates on one 9 v. battery which lasts for months. Ready to operate. P. & P. 2/6 in U.K. Add 2/6 for Battery. Full price refunded if returned in 7 days.

WEST LONDON DIRECT SUPPLIES (W.W.), 169 Kensington High Street, London, W.8

## ADVANCE TEST EQUIPMENT

VM76 Valve Voltmeter

R.F. Measurements in excess of 100 mHz and d.c. measurements up to 1,000V with accuracy of ±2%. D.c. range—300 mV-1 kV f.s.d. A.c. range—300 mV-300 V r.m.s. Resistance in 8 ranges, 0.02-500 Megohms.

Manufacturer's price £90: Our price £72

VM77C: A.C. Millivoltmeter

1 mV-300 V full scale in 12 ranges. Freq. range 15 c/s-4.5 Mc/s. Input impedance 10 Megohms 20 p.f. Calibrated in r.m.s. volts for sine wave input and dB. 100-250 V a.c. input.

Manufacturer's price £55: Our price £40

VM78: A.C. Millivoltmeter

Transistorised. 1 mV-300 V in 12 ranges. Freq. 1 c/s-1 Mc/s. Input impedance 2 Megohms 60 p.f. Calibrated in r.m.s. for sine wave and input dB.

Manufacturer's price £70: Our price £55

TTIS: Transistor Tester (CT472)

> Suitable for measuring medium and low powered transistors. Current gain (B) can be measured in range 10 to 500 for p.n.p. and n.p.n. types, either in circuit using the clip on probes provided. Small compact instrument.

Manufacturer's price £57: Our price £37/10/-

VM79: **UHF** Millivoltmeter

Transistorised. A.c. range 10 mV-3 V f.s.d., 10 ranges. D.c. current range 0.01  $\mu$ A-0.3 mA f.s.d., 10 ranges. Resistance 1 Ohm-10 Megohms in 7

decade ranges. Complete with probe.

Manufacturer's price £180: Our price £125

J1B Audio Signal Generator

15 c/s-50 kc/s in 3 ranges. Output 600 Ohms, 0.1 mW-1 W (0.25-24 V), variable. Atennuation 20 dB-600 Ohms (Atennuator is incorporated), output 10 mW (2.5 V). 100-250 V a.c. Manufacturer's price £46: Our price £30

Audio Signal Generator **12B** 

Same specification as for the J1B except that this model has an additional 2 in. meter calibrated 0-40 V a.c.

Manufacturer's price £50: Our price £35

**Audio Signal Generator** HIB:

15 c/s-50 kc/s in 3 ranges. Sine wave 200 μV-20 V r.m.s. Square wave 1.4 mV-140 V peak to peak (approx.). 100-250 V a.c. Manufacturer's price £42: Our price £30

LF Generator SG66:

5 c/s-125 kc/s. Sine and square wave in 5 ranges. Output is indicated with 2 in. square meter. Decade atennuator range of 50 dB. 100-250 V a.c. Manufacturer's price £95: Our price £65

Special offer of 10% discount for schools and Technical Colleges, etc. These are current production, manufactured in U.K. by Advance Electronics Ltd. (not discontinued models). BRAND NEW, all in original scaled carton. Carr. 10/- extra per item.

S.A.E. for all enquiries. If wishing to call at Stores, please telephone for appointment.

3-B TRULOCK ROAD, TOTTENHAM, N.17

Phone: Tottenham 9213

**DE-ICER** Controller Mk. 3. Contains 10 relays D.P. changeover heavy duty contacts, 1 relay 4P, C/O (235 ohms coil). Stud switch 30-way relay operated, one five-way ditto, D.C. timing motor with Chronometric governor 20-30 volts 12 R.P.M.; geared to two 30-way stud switches and two Ledex solenoids, 1 delay relay, etc., scaled in steel case, size  $4 \times 5 \times 7$  in. £3 each, post 7/6.

GEARED MOTORS (Reversible).

GEARED MOTORS (Reversible).
24 v. Open gears with governor approx. 10 r.p.m., 25/-, post 2/6.
A.C. Motor 115 v. 50 c/s. 1/300 H.P., 3000 r.p.m. Capacitor 1mfd., 25/-, post 3/-. Dalmotor SC5, 28 v. D.C. at 45 amps; 12,000 r.p.m. output 750 W. (approx. 1 h.p.), brand new, £2/10/- each, post 7/6.
28 v. D.C., 200 r.p.m. (ideally suited for opening garage doors), current consumption approximately 6 amps. Price £3/10/-, post 26/6. 8 mfd., 1,200 volts, 12/6, post 3/-. 8 mfd. 600 volts, 8/6, post 2/6. 0.25 mfd., 2 kv., 4/-, post 1/6

12/6, post 3/-. 8 mfd. 600 volts, 8/6, post 2/6. 0.25 mfd., 2 kv., 4/-, post 1/6.

AUTOMATIC PILOT UNIT Mk. 2. This complex unit of diodes and valves, relays, magnetic clutches, motors and plug-in amplifiers, with many other items, price £7/10/-. £1 carriage.

U.S.A. DESK MICROPHONE CRV/5108/A. Complete with 7 yards of screened cable and universal jack (adjustable), 10/- each, post 3/-.

T\$125A, with leads, etc., price, £25, carriage 10/-.

APNI ALTIMETER TRANS. REC., suitable for conversion 420 mc/s. complete with all valves 28 v. D.C. Dynamotor and 3 relays, 11 valves, price £3 each, carr. 10/-.

TRANS./RECEIVER UNIT Mk. 3. Freq. 2 to 8 mc/s., RT or CW., MCW., requires external power supply. Complete station, £9, carriage 25/-.

TRANS./RECEIVER UNIT Mk. 3. Freq. 2 to 8 mc/s., RT or CW., MCW., requires external power supply. Complete station, £9, carriage 25/-.

TRANS./RECEIVER UNIT Mk. 3. Freq. 2 to 8 mc/s., RT or CW., MCW., requires external power supply. Complete station, £9, carriage 25/-.

ROTARY TRANSFORMERS. 24 v. input, 175 v. at 40 mA output 25/-, plus 2/- post. 12 v. input. 225 v. at 100 mA. output, 25/-, plus 3/-post (All the above are D.C. only).

CANADIAN C52 TRANS./REC., freq. 1.75 to 16 mc/s. on three bands. R.T., M.C.W. and C.W. Crystal calibrator, etc., power input 12 volt D.C., new condition complete set. £50, carr. £2/10/-. Used condition in working order, £25, carr., £2/10/-. C52 receiver only (less outer case). £8/10/-, carr. 15/-. Transmitter only £7/10/-, carr. 15/-. Power unit C52 rec., new £3/5/-. Used power units in working order, £2/5/-, carr. 10/-.

AVO MULTIRANGE No. 1 ELECTRONIC TEST SET: £25 each, carr. £1.



HRO RECFIVER. Model 5T. This is a famous American High Frequency is a famous American High Frequency superhet, suitable for CW-, and MCW-, reception crystal filter, with phasing control. AVC, and signal strength meter. Freq. range 50 kc/s. to 30 mc/s., with set of nine coils. Receiver only in working order, £18/10/-, carr. 15/- each. Set of nine coils, £12/10/-, available only with set. Power unit for HRO, 100/240 v. A.C., £2/15/-, carr. 10.-.

SPECIAL OFFER: Complete HRO SET (Receiver, Coils & Power Unit) for £30, plus 30/- carr.

HRO-M-SFTS available with UX type valves; secondhand cond., with 5 coil and power unit, £20 each, carr. 30/-.

CONVERTERS. Type 8a, 24 v. D.C., 115 v. A.C. at 1.8 amps 400 cycles, 3-phase, £6/10/- each, post 8/-

ADAPTOR WAVEGUIDES TO COAXIAL UG 183/U (M Band). Price 30/- each, post 3/-.

Frica 30/- each, post 3/-.

TRANS./REC.510/A. This is a lightweight transmitter/receiver principally used for long range communications. Frequency tunable 2-10 Mc/s. and has facilities for "VOICE" or "CW" working. The operator can set up 4 crystal controlled channels within this band and select the required frequency by means of a switch on the panel of the transmitter. Power requirements 1½ v. and 90-7½ v. The power output is approx. 0.2 watts for "VOICE" (unmodulated) and 0.5 watts for "CW". Suitable for mobile units or can be used as a base station with improved aerial system. In excellent condition. £15 each, carr. 10/-

MARCONI DEVIATION TEST SET, TF934: freq. 2.5-100 Mc/s. Can be extended to 500 Mc/s. Deviation range 0-5, 0-25 and 0-75 Kc/s. £35 each, carr. £1.

MARCONI IMPEDANCE BRIDGE, TF-373: inductance  $5\mu$ h-100H in 5 ranges, capacity 5pF-100 $\mu$ F in 5 ranges, resistance .05 meg.-1 meg., power supply 250 v. A.C. £37/10/- each, carr. 15/-.

CT.49 ABSORPTION AUDIO FREQUENCY METER: freq. range 450 c/s-22 Kc/s., directly calibrated. Power supply 1.5 v.-22 v. D.C. £12/10/- each, carr. 15/-.

TACAN. Trans./Receiver, same as ARN21, British made, STC, TR9171 complete with five 2C39As with associated valve-holders. As new, price £25. Used condition, £15, carriage £1.

RELAY UNITS. 2 high speed relays H96E, 1700 + 1700 ohms, 1 change-over relay 14,000 ohms, 1 CV 455, 100 ohms and 1 meg. pot., etc. Mounted in box, 4in. × 6in. × 3in., 30/- each, 4/- post.

RECEIVERS. Type AR88D: freq. 540 Kc/s-32 Mc/s. £45 each, carr. £2. AR88 SPEAKERS. New in cartons, metal case with black crackle finish. 59/6 ea., post 7/6.

AR88 SPARES. Antenna Coils L5 and 6 and L7 and 8. Oscillator coil L.55. Price 10/- each, post 2/6. By-pass Capacitor K.98034-1, 3 × 0.05 mfd. and M.98034-4, 3 × 0.01 mfd., 3 for 10/-, post 2/6. Trimmers, 95534-502, 2-20 p.f. Box of 3, 10/-, post 2/6. Block Condenser, 3 × 4 mfd., 600 v., £2 each, 4/- post. Filter Choke, L45 and 50, K901433-501, 25/- each, 4/- post.

MARCONI VARIABLE ATTENUATOR: TF338B, 0-150dB, impedance 600 ohms, as new, £10 each, used cond., £5 each, carr. 15/-.
AIRCRAFT RECEIVER ARR2. 235-258 Mc/s. tunable, 24 v. D.C. input, £3 ea. 7/6 carr.

S.A.E. for all enquiries. List available 6d. If wishing to call at Stores, please telephone for appointment.

SIGNAL GENERATORS:
MARCONI TF-144G: freq. 85 Kc/s.-25 Mc/s, internal and external modulation, power supplies 200/250 v. A.C. (Secondhand cond.), price £25 ea.; or available in transit case complete with spares, in first class condition £30 ea., carr. on both 30/- ea.
TS155c/UP (as new): price £75 each, carr. £1.
CT53. Freq. range 8.9-300 Mc/s. with calibration chart. Output 1µV-100 mV. internal square wave and sinewave modulation at 100 c/s., external modulation 50 c/s.-10 Kc/s, 230 v. A.C. Complete with chart, etc., price £27/10/- ea., carr. £1.
MARCONI TF801A/1 Freq. 10-300 Mc/s, 4 bands, output 200mV, Attenuator 0-110dB. Input 75 ohms. £65 each, carr. £1.
MARCONI TF517-F/1: Covering 10-18 Mc/s, 33-58 Mc/s., 150-300 Mc/s. £10 each, carr. £1.
MARCONI CT218: price £65 each, carr. 30/-.
CT.480 and 478: 1.3-4.2 Mc/s, F.M. or A.M., price £75 each, carr. 30/-.

TELEPHONE EQUIPMENT:
GPO STANDARD DESK TELEPHONES, new £2 each, or £3/15/-

a pair, post 7/6 per telephone.

GPO 'CANDLESTICK' TYPE TELEPHONE. Upright model with receiver, ideal novelty for converting to lampshade. Available any colour, £5/10/- ea., post 7/6.

TELEPHONE WIRE: 220 yds., 15/- a roll, post 4/-.

GPO TERMINAL BLOCKS, FUSE AND PROTECTOR, 7/6 each post 2/6.

TELEPHONES (PORTABLE) TYPE "F". Suitable for all cutdoor TELEPHONES (PORTABLE) I TPE T . Suitable for all cutdoor activities up to a range of 5 miles, in excellent condition. Price, complete with batteries, \$5/10'- per pair, carriage 10/-.

TELEPHONES TYPE L. Portable in excellent condition. £3 a pair (without batteries), post 10/6.

TELEPHONE EXTENSION CORD. Brown, 3-way; comes in lengths of 6ft. and 14ft. 7/6 and 15/- respectively. Post 2/6.

BATTERY CHARGERS: 100-250 v. A.C. Input 12 v. 15 amp. Output (2-Rate Charger complete with Sun-vick thermal switch for fast or trickle charge), price £12/10/- each, carr. 30/-.

COMMAND RECEIVERS: Model 3-6 Mc/s. and 6-9 Mc/s., as new, price £5/10/- each, post 5/-.

BC-433-G COMPASS RECEIVER: Freq. 200-1,750 kc's. in 3 bands, suitable for aircraft, boats, etc. Complete with 15 valves, power supply input 24 v. D.C. at 2 amps. Receiver only £5 each, Carr. 15/-.

TCS MODULATION TRANSFORMERS, 20 watts, pr. 6,000 C.T., sec. 6,000 ohms. Price 25/-, post 5/-.

NIFE BATTERIES: 6 v. 75 amps., new, in cases; £15 each, £1 carr.; 6 v. 160 amps., new in cases, £25 each, £1/10/- carr.; 4 v. 160 amps., new, in cases, £20 each, £1/10/- carr.

L.R.7 Cells, only, 1.5 v. 75 amps., new, £3 each, 12/- carr, The above batteries are low resistance designed to give heavy surge for starting and can be stored for long periods without any effect to their performance.

WAVE GUIDES FLEXIBLE CG-182/APM40. Length 18 inches. Price £2 each, post 4/-.

MACHMETERS: Range 0: 1 and 0: 1.2, 6A/3384 & 5325 respectively, price 30/- each, postage 5/-

FUEL INDICATOR Type 113R: 24 v. complete with 2 magnetic counters 0-9999, with locking and reset controls mounted in a 3in. diameter case. Price 30/- each, postage 5/-.

AVOMETER MODEL 7 Secondhand condition, £12/10/- each, post 10/-. DRY BATTERIES, NO. 1. HT 90 v. and  $7\frac{1}{2}$  v., size  $2\frac{1}{2}$  in.  $\times$  3 in., 5/- each, or 5 for £1, post 4/- and 7/6 respectively.

BATTERY NO. 4 (suitable for bells, etc.). 4½V, size 4½in. × 6in. × 2½in. 5/- each. Post 3/-.

UNISELECTORS (ex equipment): 10 Bank, 50 Way, alternate wipe, \$2/5/- ca. 6 Bank, 25 Way, alternate wipe, \$2/2/6 ca. 8 Bank, 25 Way, \$2 ca. 4 Bank, 25 Way, \$3/- ca. All the above are 75 ohm coil. Postage 4/- per uniselector.

DALMOTORS (All ex equipment):
Actuator Type SR-43: 28 v. D.C. 2,000 r.p.m., output 26 watts, 5 inch screw thrust, reversible, torque approx. 25 lbs., rating intermittent, price \$3 each, postage 5/2.

Model PM84: 28 v. D.C. @ 2 amps., 4,500 r.p.m., output 40 watts continuous duty complete with magnetic brake. Price £2 each, postage

Model SR-2: 28 v. D.C. 7,000 r.p.m., duty intermittent, output 75 watts, price 25/- each, postage 4/-.

MOTORISED ACTUATOR: 115 v. A.C. 400 c/s. single phase, reversible, thrust approx. 3 inches complete with limit switches, etc. Price £2/10/- each, postage 5/- (ex equipment).

D.C. MOTOR: 27 v. D.C. with gear box, 4 r.p.m. Price 25/-, postage 3/- (ex equipment).

GEARED MOTOR: 28 v. D.C. approx. 200 r.p.m. complete with precision potentiometer 40k ±3%, 2.5 watts linear plus or -0.25% Price 30/-, postage 4/- (ex equipment).

W. MILLS

3-B TRULOCK ROAD, TOTTENHAM, N.17

Phone: Tottenham 9213



LONDON'S LARGEST SUPPLIERS OF ELECTRONIC EQUIPMENT 9 & 10 CHAPEL STREET LONDON, N.W.1

AMB 5125 Tel. PAD 7851



HOURS 9.30-6 OPEN ALL DAY

SEND 6d. STAMP FOR LIST

## **MULTI-TAPPED TRANSFORMERS**

MOST TYPES, FULLY SHROUDED AND TERMINAL BLOCK CONNEC-TIONS. ALL PRIMARIES 220-240 VOLTS

|      | 400 . 11       |         |           |       |
|------|----------------|---------|-----------|-------|
| i .  | *Denotes U     | nshroud | led Type: | . 2   |
| TYPE | SEC. TAPS      | AMPS.   | PRICE     | CARR. |
| IA   | . 25-33-40-50. | 15      | £7 19     | 5 9/- |
| IB   | . 25-33-40-50  | 10      | £5 19 (   | 5 7/6 |
| IC   | 25-33-40-50    | 6       | £4 19     | 5 7/6 |
| ID   | . 25-33-40-50. | 3       |           | 6 6/- |
| 2A   |                |         |           | 5 7/6 |
| 2B   | . 4-16-24-32.  |         |           | 5 7/6 |
| 2C   |                |         |           | 6/-   |
| 2D   |                |         |           | 5/-   |
| 3A*  | . 25-30-35     | 40      | £12 15 (  | 15/-  |
| 3B*  |                |         |           | 9/6   |
| 3C   |                |         |           | 7/6   |
| 3D   |                |         | €3 5 (    | 6/-   |
| 3E   |                |         | £2 7 (    |       |
| 4A*  |                |         | €9 15 (   | 10/-  |
| 4B   | . 12-20-24     | 20      | €5 19 €   | 8/6   |
| 4C   |                |         |           | 7/6   |
| 4D   | 12-20-24       | 5       | £2 15 (   | 6/-   |
| 5A   | 3-12-18        | 30      | £7 5 (    | 7/6   |
| 5B   |                |         |           | 7/6   |
| 5C   |                |         | £3 5 0    |       |
| 5D   | . 3-12-18      | 5       | €2 5 0    |       |
| 6A   | 48-56-60       |         | €2 17 (   |       |
| 6B   | 48-56-60       | I       | £1 19 (   | 4/6   |
| 7A*  | 6-12           | 50      | £7 15 0   |       |
| 7B   | 6-12           | 20      |           | 7/6   |
| 7C   | 6-12           | 10      | £2 19     |       |
| 7D   | 6-12           | 5       | €2 2 €    | 5 5/- |
| 8A   | . [2-24        | 1       | 19        | 4/-   |
| 9A   | . 15-30        | 1 1 2   | 19        | 4/6   |
| 10A  | . 1-15         |         | 19 (      | 4/6   |
| 11A  | . 6-3          | 15      | £1 17 6   | 5/6   |

Note: By using the Intermediate Taps many other voltages can be obtained. Example: Range One: 7-8-10-15-17-25-33-40-50 v.

Range Two: 4-8-12-16-20-24-32 v. Range Five: 3-6-9-12-15-18 v.

## SPECIAL OFFER OF WODEN TRANSFORMERS

TRANSFORMERS BRAND NEW
No. I PRI tapped 200-250 v. E.S. Sec. Tapped 8-15-25-28-30-33-35 v. 15 amps. Tropically finished table top connects. £5/17/6. Carr. 10/-No. 2 PRI 240 v. E.S. Sec. No. 1. 50 v. 4 A. Sec. No. 2. 18-0-18 v. 1A. 55/-. P.P. 7/6.
No. 3. PRI tapped 200-250 v. E.S. Sec. 1. 315-0-315 v. 110 mA. Sec. 2. 175-0-175 25 mA. Sec. 3 v. 1A. Sec. 6.3 v. 1A. "C"CT4A. Sec. 6.3 v. 1A. "C"Core table top connections. 50/-. P.P. 7/6.

- SURPLUS L.T. TRANSFORMERS
  ALL BY FAMOUS MAKERS

  A. Prix 200-240 v. Sec. (1) Tapped 38 v., 40 v. 10A, Sec. (2), 6.2, 6.8, 7.3, 7.9, 8.5, 9, 9.5 10, 10.6 v. 18 amps. £7/10/-. Carr. 10/-.

  B. Prix 240 v. Sec. Tapped 53.6, 55.2 v. 6 amps. "C" core, 72/6. Carr. 7/6

  C. Prix 200-240 v. E.S. Sec. tapped 32, 34, 38, 40, 44, 46 v. 7 amps. 75/-. Carr. 7/6.

  D. Prix 200-240 v. Sec. (8) v. 6 amps 19/6. P.P. 4/6.


  E. Prix 200-240 v. Sec. (1) 25 v. 3 A. Sec. (2) 10 v., 0.1 A. Sec. (3) 115 v. 9.6A., 29/6. P.P. 4/6.

  F. Prix 240 v. Sec. (1) 45 v. 25 M/A. Sec. (2) 1 v., ½ amp. 15/-. P.P. 3/6.

  G. Prix 200-250 v. Sec. 6.2 v. 12.5 amps. tropically rated, 25/-. Carr. 7/6.

SMOOTHING CHOKES
PARMEKO Jupiter series Swinging Choke. 34H,
60mA D.C. 70H 34mA D.C. 2.5kv. D.C. Totally
enclosed 25/-. P.P. 4/6.
PARMEKO Neptune series 0.7H 450mA 17/6.
P.P. 2/6. 1H 300mA 17/6. P.P. 2/6.
10H 150mA. 12/6. P.P. 2/6. 5H 150mA 10/6.
P.P. 2/6. 10H 75mA, 10/6. P.P. 2/6. 5H 60mA
8/6. P.P. 2/6.
PARTRIDGE 0.S H, 4 Amps 2.5Ω. £4/10/-,
Carr. 10/-.

## DAWE AUDIO SWEEP OSCILLATOR AND CONTROLLER TYPE 443B



20 c/s to 20 Kc/s in a Single Sweep Logarithmic Scale Calibration. Accuracy ±1% ±1 c/s. Power supply 110 v. and 200-250 v. Dimensions: 19x12x13ins. Supplied Brand New with Instruction Manual. Less than half Maker's Price. £125, Ex Warehouse. Send 6d. Stamp for Data

DAWE AUTOMATIC LF. SWEEP OSCILLATOR

Type 444C. 5 c/s to 5,000 c/s in a Single Range. 6-inch dia, dial with Logarithmic Calibration over 216° of Arc. Fre. Accuracy ±5% Output continuously variable up to 10 v. R.M.S. into a minimum Loyd Resistance of 10KΩ. Monitored on a Panel Voltmeter Power Supply. 110 v. and 200-240 v. 50 c/s. Dimensions: 19 x 18 x 9ins. Supplied Brand new with Instruction Manual. Less than half Maker's Price. £100. Send 6d. Stamp for Data Sheet.

## WONDERFUL OFFER!! SCOTCH MAGNETIC TAPE. Type 3M 459. Jin. 3,600 feet. Suitable for video. Brand new in maker's sealed cartons. List Price £18/10/-. Our Price £3/19/6. P.P. 5/-.

## SMITH'S 4 MINUTE TIMERS Switch contacts 15 amps 250 volts A.C., complete with chrome bezel and control knob. Minoperation time 30 seconds, max. 4 minutes, brand new, 17/6. P.P. 2/6.

## TEDDINGTON

TEDDINGTON
AIR PRESSURE SWITCHES
Type 13A 1AB.
Single Pole, CO 250 volt 15 amp. switch contacts.
Approx. 4lb. pressure. 34ins. dia. with mounting Bracket. 15/-. P.P. 2/6.

#### BRAND NEW ATLAS PROJECTOR LAMPS TRULFOCUS

|   | 230 v. 750 w., med. pref. B.S |      |
|---|-------------------------------|------|
|   |                               | 35/- |
|   | 115 v. 1,000 w. G17Q          | 30/- |
| Į | P.P. all types, 2/            | /    |

## OMRON MIDGET POWER RELAY Type Mk. 2 24 volts. 2 heavy C.O. contacts. Size I½ x I½ x Iin. 8/6. P.P. I/6. Type MH40IP 4 C.O. contacts, 530 ohms, with base. Size I½ x I½ x 2in. 10/6. P.P. 1/6.

|                      | FIL  | LED   |      | CAI    | PACI | TOR  | S    |
|----------------------|------|-------|------|--------|------|------|------|
| Mid. D.C. Price Post |      |       |      | Mfd. A |      |      | Post |
|                      | wkg. | rrice | FOSE |        | wkg. |      |      |
| 10                   | 1500 | 19/6  | 3/6  | 45     | 250  | 35/- | 5/-  |
| 8                    | 1000 | 12/6  | 3/6  | 25     | 300  | 25/- |      |
| 8                    | 600  | 8/6   | 2/6  | 10     | 650  | 17/6 | 3/6  |
| 7                    | 600  | 6/6   | 2/6  | 5.25   | 650  | 12/6 | 3/-  |
| 1.                   | 600  | 3/-   | 1/6  | 5      | 400  | 10/6 | 3/-  |

WESTINGHOUSE L.T. SUPPLY UNITS A.C. input tapped 250-250v. D.C. output. Tapped 24-26 volts. Very conservatively rated at 8 amps. Also a separate Tapped A.C. Output of 6-10.6 volts, 18 amps. Completely enclosed in metal wall mounting case. Size: 15½ x9x6½in. Brand new 69/10/2. Carr. 15/2. wall mounting case. Sinew, £9/10/-. Carr. 15/-

## STABILISED L.T. SUPPLY UNITS A.C. Input 220-240 v. D.C. Output Two independent sections giving 24 volts 5 amps. Open unit built in Chassis. Size: 26 x7ins. Brand new. Fraction of Maker's Price. £25. Ex Warehouse.

ZENITH 8 AMP. 0-260v. VARIACS Factory reconditioned. Packing and carr. 20/-. Guaranteed £12/10/-.

## PARMEKO H.T. TRANSFORMERS Pri. 220-250v. Sec. 470-0-470v. 104 mA. 327-0-327v. 56mA. 309-0-309v. 35mA. 19-0-19v. 370mA. 6.4v. 2A. 6.4v. 1A. BRAND NEW, 50/-, Carr. 7/6.

SPECIAL OFFER G.E.C. 8 MFD. BLOCK CAPACITORS
600v. D.C. wkg. at 71°C. Brand new in maker's cartons, six for 29/6. Carr. 7/6. S.T.C. 5 mfd. 400v. A.C. wkg. 7/6 each. P.P. 2/6.

# SPECIAL OFFER OF BRAND NEW HUNTS ELECTROLYTIC CAPACITORS Can type 130+60+10 mfd. 350v. wkg. + 10 mfd. 50v. wkg. 2-1, per dozen. P.P. 3/6. 100+50+50 mfd. 350v. wkg. 22/6 per dozen. P.P. 3/-. 50+30+10 mfd. 350v. wkg. 19/6 per dozen. P.P. 2/6.

## REDCLIFFE HT TRANSFORMERS Pri. tapped 200-250 v. Sec. 3 separate windings of 130 v. 450 m/a. Tropicalised table top connections 45/-. Carr. 6/-.

LOW RESISTANCE SMOOTHING CHOKES Shrouded type 0.05 H.  $0.75\Omega$  2 amps. 39/6. P.P. 4/-. 0.03 H. 0.4 $\Omega$ , 4 amps., 49/6. P.P. 4/6. 0.02 H. 0.25 $\Omega$ , 8 amps. 55/-. P.P. 6/-.

## VARLEY A.C. 220-240v. SOLENOIDS VARLEY A.C. 120-240. Solidle length | \( \frac{1}{2} \) in Ul. continuous. Spindle length | \( \frac{1}{2} \) in Ease size \( \frac{1}{2} \) \( \times \) 2/in. H. \( 2\) in, \( \frac{1}{2} \). P. P. 6d. STC miniature \( \frac{2}{2} \) 4. D. C. solenoids. \( \frac{1}{2} \) solidle length | lin. \( \frac{1}{2} \) in \( \frac{2}{2} \) \( \frac{1}{2} \) \( \frac{1}{2} \) in. \( \frac{1}{2} \) cont. \( \text{rating}, \( \frac{8}{6} \). P. P. \( \frac{2}{2} \).

## A.C. SYNCHRONOUS GEARED

200-250 v., very powerful. 40 R-P.M. Size 2½ X lin. Easily adapted to oscillate up to half a revolution. 12/6. P.P. 2/6.

#### SMOOTHING CHOKES

PARMERO Jupiter series Swinging Choke. 34H, 60mA D.C. 70H 35mA D.C. 2.5kv. D.C. Totally enclosed 25/-. P.P. 4/6.

PARMEKO Neptune series 0.7H 450mA 17/6. P.P. 2/6. IH 300mA. 17/6. P.P. 2/6. IOH 150mA, 12/6. P.P. 2/6. 5H 150mA 10/6. P.P. 2/6. 10H 75mA, 10/6. P.P. 2/6. 5H 60mA 8/6. P.P. 2/6.

GARDNERS totally enclosed. IH 1a, 39/6-


### ISOLATION TRANSFORMERS

Fully shrouded. Terminal block connections. Pri-tapped 220-240 v. Sec. tapped 220-240 v. I amp. 75/-. Carr. 5/-. 2 amps. £6/15/-, Carr. 6/6. 3 amps, £7/19/6. Carr. 7/6. 4 amps. £8/10/-, Carr. 7/6.

## VIKING TRANSISTOR

#### 40-50 WATT AMPLIFIER

OPERATING INSTRUCTIONS, GENERAL. An extremely reliable lightweight amplifier capable of giving 40-50 watts of undistorted sound, made possible by the use of the latest



40-50 watts of undistorted sound, made possible by the use of the latest semi-conductors (transistors) and techniques which ensure space-age reliability under the most rugged conditions. It is designed as a general purpose amplifier particularly suitable for use with musical instruments that require exceptionally high treble response (not recommended for Bass Guitar). Tremolo facilities are available on Channel I only. INPUTS—CONTROLS—CHANNEL I (Tremolo). This contains two high gain input jack sockets controlled by Volume Control I which is mounted directly above the two sockets marked Tremolo. BASS I. Gives a controlled boost to the lower frequencies on Channel I only. TREBLE I. Gives a controlled boost to the high frequencies on Channel I only. TREMOLO. This operates on Channel I only and the variations of intensity and speed of the Tremolo beat is adjusted by the controls DEPTH and SPEED. A socket is provided in the rear of the amplifier so that the Tremolo may be switched on and off by the use of a footswitch plugged into the socket. If you wish the Tremolo to be used without the footswitch, this is possible as the footswitch is only used to short out the effect. INPUTS AND CONTROLS—CHANNEL 2 (Normal). This contains two high gain input jack sockets controlled by Volume Control 2 which is mounted directly above the sockets marked Normal. TREBLE. Gives a controlled boost to the treble frequencies on Channel 2 only. MAINS VOLTAGE. Fully adjustable. 200-250 volts A.C., 50 cycles. POWER OUTPUT 40-50 watts sine wave British rating. Very little distortion. OUTPUT IMPEDANCE 3 ohms. Price 21 gns., plus 61 postage and packing.

VALVE VERSION OF THE ABOVE AMPLIFIER 40-50 watt, A.C. Mains 200/250 volts for 3 and 15 ohm speakers. Price 27 gns. plus £1 postage and packing (No tremolo facilities on this amplifier).

#### STAR SR 150 COMMUNICATION RECEIVER

Frequency range: 535 kc/s-30 Mc/s. 4 wavebands. 5 valve superhet. Incorporates BFO, bandspread tuning, "5" meter, external telescopic aerial and ferrite aerial. Built-in 4in. speaker. Easy-to-read dial. For 240 v. A.C. operation. Complete, brand new, with full instruction manual. 15 gns. P. & P. 10/-.



## **NEW Transistorised SIGNAL GENERATOR**



Size  $5\frac{1}{8} \times 3\frac{1}{8} \times 1\frac{1}{9}$  in. For I.F. and R.F. alignment and A.F. output. 700 c/s. frequency coverage 460 kc/s. to 2 Mc/s. in switched frequencies. Ideal for alignment to our Elegant Seven and Musette. Built and 39/6 tested. P. & P. 3/6.

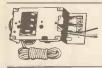
## POWER SUPPLY KIT

C" core type Incorporating "C" core type mains transformer, full wave metal rectification and smoothing condenser. Smooth output 250 v. 250 mA and 6.3 v. 4 amp., for P. & P. 9/6. Heaters.

A.C. Mains 200/250 v.

25/-



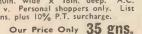


### TRANSISTORISED 1 WATT AMPLIFIER

comprising Mullard 2AC, 128, 20C, 75 and 2 .AA129 separate bass and treble volume controls. Complete with Power Supply A.C. mains, 240 v. Size  $7\frac{1}{2} \times 3\frac{3}{4} \times 2$ in. Price 50/-, plus 2/6 P. & P.

## The KB DISCOMATIC

Provides 7½ hours of continuous music automatically. It plays up to 40 7in. 45 r.p.m. discs (80 sides) simply It plays up to 40 7in. 45 r.p.m. discs (80 sides) simply by pressing as many pre-selected buttons from one to eighty as required. At any time you can change the entire 40 discs by taking out one rack, inserting another. Complete with interior light, extension speaker sockets and transistorised amplifier. Dimensions: 10 in. high × 20in. wide × 18in. deep. A.C. mains 240 v. Personal shoppers only. List price 73 gns. plus 10% P.T. surcharge.





## RADIO AND T.V. COMPONENTS (ACTON) LTD

21A HIGH STREET, ACTON, LONDON, W.3.

SHOP HOURS 9 a.m. to 6 p.m. EARLY CLOSING WEDNESDAY. Goods not despatched outside U.K. All enquiries stamped add. envelope. Terms C.W.O.

## 'ELEGANT SEVEN' MK IIA

Power supply kit to purchasers of "Elegant SPECIAL OFFER Seven" parts, incorporating mains transformer, rectifier and smoothing condenser. A.C. mail 200/250 volts. Output 9 v. 100 mA. 9/6 extra. A.C. mains

- ★ De luxe grey wooden cabinet size 12½ x8½ x
- Horizontal easy to read tuning scale printed grey with black letters, size 11½×2in.

  High "Q" ferrite rod aerial.

- ★ High Q territe root aerial.
   ★ I.F. neutralization on each separate stage.
   ★ D.C. coupled push pull output stage with separate A.C. negative feedback.
   ★ Room filling output 350 mW.

- Ready etched and drilled printed circuit board back printed for foolproof construction.
- Fully comprehensive instructions and point-topoint wiring diagrams.


Car aerial socket.

- Fully tunable over medium and long wave. 168-535 metres and 1,250-2,000 metres.

  All components, ferrite rod and tuning assembly mount on printed board.

  5 in. P.M. Speaker.

Parts list and circuit diagrams 2/6, free with



ONLY £4.4.0 7/6 P. & P.

Buy yourself an easy to build 7 transistor radio and save at 110. Now you can build this superb 7 transistor superhet radio for under £4/10/-. No one else can offer such a fantastic radio with so many de luye star features. de luxe star features.

## ANTI-THIEF CAR BURGLAR ALARM

The Melguard Safermatic consists of an electrical device housed in small metal box 4 x 2 x 1 \{\frac{1}{2}} in., which has been designed and developed to provide protection required by the average motorist at an economic cost. Using this system, an alarm and the immobilised condition is set automatically as soon as you park the car. Should you leave the key in the ignition, no one but you can drive the car away. Upon entering the vehicle the method of starting the car is by switching on the ignition, depressing two hidden switches and simultaneously operating the starter. Location of the switches is known only to you. Should the alarm be set off it can be stopped by following the normal starting procedure. For 12 v. operation. List price 79/6.

OUR PRICE 29/6 plus 2/6 P. & P. Full easy-to-follow instructions supplied.

\_\_\_\_\_\_



| A   |       | FIRS | ST QU    | JALI | TYF   | AC   | TAPE                 |      | POST  | & PKG  |
|-----|-------|------|----------|------|-------|------|----------------------|------|-------|--------|
| - 1 | 5∄in. | Std. | 850ft.   | 9/-  | 5in.  | L.P. | 850ft.<br>600ft.     | 10/6 | ON    | EACH   |
| 200 | 7in.  | 5td. | 1,200ft. | 11/6 | 3in.  | T.P. | 600ft.               | 10/6 | 1     |        |
| 3   | 3in.  | L.P. | 240ft.   | 4/-  | 5in.  | T.P. | 1,800ft.             | 25 6 | 1,    | 0.     |
|     | 53in. | L.P. | 1,200ft. | 11/6 | 5≩in. | T.P. | 2,40Cft.             | 32/6 | 4 OR  | MORE   |
| 12  | 5≩in. | D.P. | 1,800ft. | 18/6 | 7in.  | T.P. | 2,400ft.<br>3,600ft. | 42/6 | POST  | FREE   |
|     | 7in.  | L.P. | 1,800ft. | 18/6 | 4in.  | T.P. | 900ft.               | 15/- | . 031 | · ···· |

### 600 mW SOLID STATE

## 4-TRANSISTOR AMPLIFIER

plementary Symmetrical Output Stage. The elimination of transformers ensures maxi-

mum efficiency and frequency Automatic heat compensation. Combined A.C./D.C. feedback. Class B 

#### GEC DOORBELL



Complete with mains transfor-mer, 240 v. A.C., and bell push. Price 12/6 plus 5/6 P. & P.

#### BSR TAPE DECKS 200/250 v. A.C. mains

Type TD2, Tape speed 32 twin track, Type TD2, Tape speed 32 twin track, 45/19/6.
Type TD10, 2-track, 3 speed, plus rev. counter, £7/19/6.
Type TD10, 4-track, 3 speed, plus rev. counter, £9/5/-. P. & P. on each 7/6.



### EXTRACTOR FAN



A.C. mains 230/ 250 v., complete with pull switch. Size 6×6×4in Price 27/6, plus 5/- P. & P.

### 3 TO 4 WATT AMPLIFIER

3-4 watt Amplifier, built and tested. Chassis size  $7 \times 3\frac{1}{7} \times 1$  in. Separate bass, treble and volume control. Double wound mains transformer, metal rectifier and output transformer for 3 ohms speaker. Valves ECCB1 and 646, £2/5/- plus 5/6 P. & P. The above in Kit Form, £1/14/6 plus 5/6 P. & P.



323 EDGWARE ROAD, LONDON, W.2.
PERSONAL SHOPPERS ONLY.
All orders by post must be sent to our Acton address. Early closing Thurs.

## IMMEDIATE DESPATCH FULL SPARES AND SERVICE AVAILABLE



## 20 Amp. LT. SUPPLY UNIT

As supplied to 'Min. of Defence and Crown Agents for overseas Govts. LATEST DESIGN HEAVY DUTY 12/24 VOLT D.C.

Output: Adjustable up to 20 AMPS. CONTINUOUS at 12/24 volts. FULLY FUSED, Neon indicator, 0-20 amp meter. Size 16 x 12 x 20in. high, in heavy gauge steel cabinet. Grey Hammer finish—Weight:50lbs. Input: 220/230/240 v. A.C. 50 cycles.

ONLY £32.10.0 Plus 40/- C. & P.

## 30 Amp. LT. SUPPLY UNIT

UP TO 18v. D.C. WITH SMOOTH STEPLESS VARIATION Designed for CONTINUOUS use at max. loading

★ Fitted voltmeter and ammeter ★ Instantaneous overload cut-out. Input: Mains A.C., robust construction, 2 tone finish, steel case.

£55.0.0

C. & P. 40/-. G.B. (inland). Entirely suitable for plating plants, Laboratory supplies etc.

#### 5 AMP. A.C. & D.C. VARIABLE SUPPLY UNIT

Specification: Output: 0-260 v. A.C. 0-240 v. D.C.

Smooth stepless voltage variation from 0-Max.
Current consistent throughout the controlled range.

\* Ammeter and voltmeter, fitted and neon indicator.

Fully fused input and output.

Strong steel case, with carrying handle and rubber feet. 11 x 7 x 14in. high. Made in England.

£30 . 0 . 0 C. & P. 40/-. Gt. Britain (inland).

CURRENT PRODUCTION - BUY DIRECT FROM MANUFACTURER

## VARIABLE VOLTAGE TRANSFORMERS



Modern styling for modern equipment

'SLIDE-TRANS' & 'SLIDUP' MODELS

Fully rated current consistent at all points along the winding

AVAILABLE ONLY FROM I.M.O.

- \* SMOOTH CONTINUOUS ADJUSTMENT
- \* ALL MODELS SHROUDED FOR SAFETY
- \* IDEAL FOR EDUCATIONAL AUTHORITIES
- \* BENCH OR PANEL MOUNTING
- ★ UP TO 260v. AVAILABLE FROM ALL MODELS All models 230v. A.C. 50/60 c.p.s.

£4.10.0 I Amp. £5 . 17 . 6 2.5 Amp. £9. 0.0 5 Amp. £13.10.0 8 Amp. £18. 5.0 10 Amp.

£19.10.0 12 Amp. 20 Amp. £32 . 10 . 0

C. & P. EXTRA



## TRANSISTORISED MEGOHMMETER \* PUSH BUTTON

TO READ 500 v. - 1,000 Megohms. Superb portable instrument, Supplied c/w batteries, probes and carrying

ONLY £25.0.0 C. & P. 7/6.



## LATEST SOLID STATE VARIABLE VOLTAGE CONTROLS

- \* COMPLETLY SEALED. \* COMPACT AND COMPLETE.
- \* PANEL MOUNTING.

No Moving parts.

Input 190-270 v. A.C. Output: 240 v. A.C. Accuracy: ±1 per cent. Capacity: 250 watts.

Fitted signal lamp and

C. & P. 20/-

Maintain

switch.

230 VAC Input. 25-230 volts output 5 amp. model £8.0.0 10 amp, model £13.5.0

CONSTANT VOLTAGE TRANSFORMERS

consistently accurate test gear readings.

**AUTOMATIC MAINS STABILISER** 



## PORTABLE TRANSISTOR TESTER

PORTABLE VARIABLE A.C. POWER

SUPPLY UNIT

£8.17.6 C. & P. 12/6

Designed for engineers

whose requirements call for a visual indication of volts applied.

INPUT: 230 v. A.C. 50/60 c.p.s. Fitted with fuse, volt-meter, safety indicator on-off switch and lead. Size 8 x 5 x 5in. high.

PRICE

OUTPUT: 0-260 v. 1½ amps.

SUITABLE FOR PRODUCTION & LABORATORY USE

SPECIFICATION. Alpha 0.7 to 0.997 Beta 5-300. ICO 0-50uA. 5 mA. Capable of measuring GERMANIUM AND SILICON DIODES. DESIGNED WITH SISTANCE SCALE 200 ohms to I Megohm as an ADDED FEATURE. Housed in heavy duty plastic case, c/w internal

battery and leads.



Only £7.15.0

Plus 7/6 C.& P.

## 36ft AERIAL MASTS

## NEW!

LATEST PATTERN TUBULAR MAST

Check these vital points: ★ Made from 6ft.xl¾in. dia. Sheradized steel sections, for dura-

bility and strength. \* Extra strong locating base.

Top cap with fitted pulley and halyard

★ 2 sets (8) rotproof guys

\* Rustproofed steel picketing stakes. ONLY

5.0.0

EX. WORKS

Carriage 20/-Returnable wood case 30/-

 $I \cdot M \cdot O$ (ELECTRONICS) LTD.

£12,10.0

(Dept. W.W.7), 313 Edgware Road, London, W.2. PADdington 2233/4



#### GEARED MOTOR

Half rev. per minute. Made by famous Smith Electric, by famous 8mith Electric, mains operated and quite powerful, \$18z 3 \times 2 \times 1 \times ered with other goods.



## MINIATURE WAFER SWITCHES

4 pole, 2 way—3 pole, 3 way—4 pole, 3 way—2 pole, 4 way—3 pole, 4 way 2 pole, 6 way—1 pole, 12 way. All at 3/6 each, 36/- dozen. Your assortment.

## BECKERSTAT An instant Thermostat. Simply push it into your wall socket and plug your





#### ALL PRICES GREATLY REDUCED

| Type   |       | Type   |       | Tupe  |       |
|--------|-------|--------|-------|-------|-------|
| No.    | Price | No.    | Price | No.   | Price |
| 2N1727 | 15/-  | OA5    | 5/-   | OC75  | 3/    |
| 2N1728 | 10/-  | OA10   | 6/-   | OC76  | 3/-   |
| 2N1742 | 25/-  | OA47   | 3/-   | 0077  | 7/-   |
| 2NI747 | 25/-  | OA70   | 2/-   | OC78  | 3/-   |
| 2N1748 | 10/-  | OA79   | 2/6   | OC78D | 3/-   |
| AC107  | 9/-   | OA81   | 2/6   | OC81  | 3/-   |
| AC127  | 4/-   | OA85   | 2/6   | OC81D | 3/-   |
| ACY17  | 8/6   | OA90   | 2/6   | OC82  | 3/-   |
| ACY18  | 5/8   | OA9I   | 2/6   | OC82D | 3/-   |
| ACY19  | 6/6   | OA200  | 3/3   | OC83  | 4/-   |
| ACY20  | 5/6   | OA202  | 4/3   | OC84  | 4/6   |
| ACY21  | 6/-   | OC20   | 12/6  | OC139 | 8/6   |
| ACY22  | 4/6   | OC22   | 10/-  | OC140 | 12/6  |
| AF114  | 4/-   | OC23   | 8/-   | OC170 | 5/-   |
| AF115  | 4/-   | OC24   | 15/-  | OC171 | 4/-   |
| AFI16  | 4/-   | OC25   | 8/    | OC200 | 9/-   |
| AF117  | 4/-   | OC26   | 7/6   | OC201 | 12/6  |
| AF118  | 4/-   | . OC28 | 8/-   | OC202 | 13/6  |
| AF139  | 12/6  | OC29   | 17/6  | OC203 | 12/6  |
| AF186  | 17/6  | OC35   | 10/-  | OCP71 | 15/-  |
| AFZ12  | 15/-  | 0C36   | 15/-  | ORP12 | 8/6   |
| A8Z21  | 15/-  | OC38   | 12/6  |       |       |
| BC107  | 14/6  | OC42   | 6/6   | ORP60 | 10/-  |
| BY100  | 4/6   | OC44   | 3/-   | 8B078 | 6/6   |
| BYZ13  | 7/6   | OC45   | 3/-   | SB305 | 8/6   |
| MAT100 | 7/9   | OC46   | 3/-   | 8B251 | 10/-  |
| MAT101 | 8/6   | OC70   | 3/-   | BT140 | 3/-   |
| MAT120 | 7/9   | 0071   | 3/-   |       |       |
| MAT121 | 6/8   | OC72   | 3/-   | 8T141 | 4/8   |

#### SCR's (THYRISTORS)

| Pin    | 50 V | 100V | 300 V | / 400V |
|--------|------|------|-------|--------|
| 1 amp  | 6/6  | 7/6  | 8/6   | 9/6    |
| 3 amp  | 7/6  | 8/6  | 9/6   | 10/6   |
| 25 amp | 30/- | 35/- | 47/6  | 60/-   |

### SILICON RECTIFIERS

| TOAL | Ser with Reserve | miceu.   |           |         |            |
|------|------------------|----------|-----------|---------|------------|
| 7501 | nA 100v. 1       | /3       | 1 Amp.    | 100v.   | 3/-        |
|      | 200v. 1          |          |           | 200v.   | 41-        |
|      | 400v. 3          | /6       |           | 400v.   | 6/-        |
| 3A   | 100v. 3          |          |           |         |            |
|      | 200v. 5          |          | 10 Amp.   | 100 v.  | 9/6        |
|      |                  | /6       |           | 200v.   | 12/6       |
|      | 600v. 9          |          |           | 400v.   | 14/6       |
|      | miniature gl     | ass enca | sed-only  | approx. | ₹in. long, |
| wire | ended.           |          |           |         |            |
|      | 400mA 50v.       | 1/6      | 100v. 2/0 | 3       |            |
|      |                  | 200v     | 4/6.      |         |            |

### FLUORESCENT CONTROL KITS

FLUORESCENT CONTROL KITS
Each kit comprises seven items—Choke 2 tube
ends, starter, starter holder and 2 tube clips, with
wiring instructions. Sultable for normal iturescent
tubes or the new "Grotux" tubes (for fish tanks and
indoor plants). Chokes are super-silent, mostly
resin filled. Kit A.—15-20 w. 19/6. Kit B.—3040 w. 17/8. Kit C.—80 w. 19/16. Kit B.—120 w.
22/c. Kit E.—56 w. 19/16. Kit MFI is for din.
9m. and 12in. miniature tubes—19/8. Postage on
Kits A and B 4/6 for one or two kits then 4/6 for each
two kits ordered. Kits C, D, & E 4/6 on first kitthen 3/6 for each kit ordered. Kit MFI 3/6 on
first kit then 3/6 on each two kits ordered.

#### GANGED POTS

Standard type and size with good length of spindler-made by Morganite. List price is 10/seach but if you act quickly you can have them at 12/- doz. (or 1/6 each if less than doz.). Pollowing values in stock all "lin." -5K+5K-10K + 10K-100K + 100K-500K + 500K all new and nunsed. Post 2/9 on 1st doz. then 1/per doz. 6 doz. or more post free.

## HURSEAL AUTOMATIC TIME SWITCH 12 hour. 15A to control heating, lighting, radio, immersion heaters, etc. Regular price \$4/4/-. Limited quantity 39/6. P. & P. 3/-.

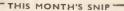
#### INFRA-RED HEATERS

HIMME Make up one of these intest type heaters. Ideal for hathroom, etc. They are simple to make from our easy-to-follow instructions—uses sil They are simple to make most only and the coresay-to-follow instructions—uses silica enclosed elements designed for the coreget intra-red wave length (3 microma). Price for 750 watts element, all parts inetal cashing as illustrated, 19/6, plus 3/6 post and ins. Pull. swijch 3/- extra.



#### DRILL CONTROLLER

Electronically changes speed from approximately 10 revs. to max. Full power at all speeds by fingertly control. Kit includes all parts, case, everything and full-instructions, 19/6, plus 2/6 post and insurance.



#### FOUR-STATION INTERCOM.

Will save time and improve efficiency. Ideal in home—office—shop—surgery, etc. Complete outfit countries Master unit and three substations, each of which can call the master and have full two-way working. No wiring problems as substitted with 60% twin flex and they plug into sockets. Also included is packet of staples—and battery. Nothing else to buy—plus 4/6 post and insurance.



#### GARRARD AUTO RECORD | Model 2000 PLAYER

This is one of the latest products of the world's most experienced maker of fine record reproduces. Its superior features include — automatic playing of up to 3 mixed size records—stopping and starting without rejecting and starting without rejecting and starting without rejecting low stylus pressure—large diameter tarntable for max, stability adjustments include pick-up height—pick-up dropping position and stylus pressure. Size is 131 x 112m, clearance 41n, above, 22m, below—fitted with latest hi-compliance cartridge for sterce—and mono. L.F., and 78. Supplied complete with mounting template and service sheet. Offered this month at the Special Snip price of £6/19/6, plus 7/6 carriage and insurance.

## G.E.C. 13 amp. SWITCHED SOCKETS

An excellent opportunity to re-equip your house or workshap, or if you are a contractor, to restock for future that main jobs. We offer 12 GEC switch sockets, likakelite flush mounting or Bakelite surface mounting—your choise. Latest ring main type listed at 6/6 each. You can have a box of 12 for 30/- only—thus showing you a saving of £2/8/r. Postage and insurance 4/6 extra.

#### CASSETTE LOADED DICTATING MACHINE

Battery operated and with all accessories \$31 outfit for only \$6/19/8 brilliantly designed for speed and efficiency—cassette takes normal spools drops in and out for easy loading—all normal functions—accessories include setchoscopic earpiece—crystal migrophone has on/off switch telephone pick-up—tape reference pad—DONTMISS THIS UNREPEATABLE OFFER—SEND TODAY. \$6/19/6 plus 7/6 post and insurance. Pootswitch 18/6 extra. Spare Cassettes at 7/8 each, three for £1.



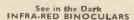
#### 3-PUSH SWITCH

for test meter, hi-fi amp., etc. 1st button operates mains on/off switch, the other two operate change-over switches. Knobs engraved On/Off. Bass. Treble, but engraving easily removed leaving clean surface, for remurking. 2/9 each. 24/- doz.



### BATTERY OPERATED TAPE DECK

With Capstan control. This unit is extremely well made and measures approx.  $6 \times 6 \times 2\ln$ , deep. Has three plans key type controls for Record, Playback and Rewind. Motor, is a special heavy duty type intended for operation off 4/5 volts. Supplied complete with spools ready to install. Record, Replay head is the sensitive M4 type intended for use with translator amplifier. Price 24/15/-Post and insurance 4/6.






These infra-red binoculars when fed from a high voltage source will enable objects to be seen in the dark, providing the objects are in the rays of an infra-red beam. State eye tube contains a complete optical lens system as well as the infra-red cell. These optical systems can be used as lense for T.V. cameras—light cells, etc. (details supplied). The binoculars form part of the Army night driving (Tabby) 'equipment. They are unused and believed to be in good working order but isold without a guarantee. Price £3/17/8. plus 10/- carr. and ins. Handbook 2/6.



2 kW FAN HEATER 3 heat positions to sult changes in weather: 1 kW. 14 kW and 21 kW; also blows cold for summer, has thermostatic safety cut-out. Proper price £5/17/6. Yours for only £3/15/-, plus 7/6 post and

#### G.U.7 RECORD PLAYER

BSR Record Player for normal mains operation. This is the fatnoss BSR Model (1.17, Four speeds with nationatic stap. Plays any size of record and is pumplete with crystal cartridge and supplies stylus. Special snd price this month: G7/6, plus postage & insurance 6/6.



PPs Eliminator. Play your pocket radio from the maha! Save &s. Complete component kit comprises 4 rectifiersmains dropper resistances, smoothing condenser and instructions. Only 6/6. plus 1/- nost.

WATERPROOF HEATING ELEMENT 26 yards length. 70 W. Self-reg temperature control. 10/- post free.

9-VOLT PRECISION MOTOR.

Intended for driving battery operated tape recorders and record players. Laminated. 6 Pole armstrue with Brach Gear and rapid start switch. Normally 25/-. Our Price 7/6. plus post and insurance 1/6.



THERMOSTATS

THERMOSTATS

Type "A" 15 aup. for controlling room heaters, greenhouse, airing cupboards. Has spindle for pointer knob. Quickly adjustable from 30.80°F. 9/66, plus 1/post. Suitable box for wall mounting 5/s, P. & P. 1/s. Type "B" 10 amp. This is a 17th. kng rod type made by the famous Sunvic Co. Spindle adjustable from 60.50°F. Internal screw afters the setting so this could be adjustable over 30° to 1000°F. Suitable for controlling furnace, oven kiln, immersion heater or to make flame-start or fire alarm. 8/6, plus 2/6 post and fusurance.

or to make mane-start or fire slarm. 8/6, plus 2/6 post and funutance.

Type "D" We call this the loce-stat as it cuts in and out at around freezing point. 2/3 amps. Has many uses, one of which would be to keep the loft pipes from freezing, if a length of our blanket wire (16 yds. 10/-) js wound round the pipes. 7/6. P. & P. 1/1.

P. 1/1.

Type "E" This is standard refrigerator thermostat.
Spindle adjustments cover normal refrigerator temperatures, 7/6, pins 1/2 post.
Type "E" Glass chossed for controlling the tempor liquid—particularly those in glass tanks, vats or sinks—thermostat is held (half sobnegged) by rubber sucker or wire cilp—ideal for fish tanks—developers and chemical baths of all types. Adjustable over range 50° to 150° P. Price 18/-, pins 2/- post and has.

MAINS TRANSISTOR POWER PACK Designed to operate transistor sets and amplifters. Adjustable outspit 6 v., 9 v., 12 volts for up to 500m. Adjustable outspit 6 v., 9 v., 12 volts for up to 500m. Adjustable outspit 6 v., 9 v., 12 volts for up to 500m. Adjustable volts of the following batteries: PPI, PP3, PP4, PP6, PP7, PP7, and oblers. Kit comprises: mains transformer rectifier, smoothing and load resistor. 5,000 and 590 mfd, condensers. Zener diode and instructions. Real snip at only 14/6, plus 3/6 postage.

Where postage is not definitely stated as an extra then orders over £3 are post free. Below £3 add 2/9. Berui-conductors add 1/- post. Over £1 post

## ELECTRONICS (CROYDON) LIMITED

(Dept. W.W.), 102/3 TAMWORTH RD., CROYDON, SURREY (Opp. W. Croydon Stn.) also at 266 LONDON ROAD, CROYDON, SURREY.



## ADMIRALTY B.40 RECEIVERS

Juin released by the Ministry. High quality 10 valve receiver manufactured by Murphy. Coverage in 5 bands 650 Kc/s. 50 Mc/s. 1/F. 500 Kc/s. Incorporates 2 R.F. and 3 I.F. stages, bandpass filter, noise limiter, crystal controlled B.F.O. calibrator, I.F. output, etc. Built-in speaker, output-for phones. Operation 150/230 volt A.C. Size 19 jin. x13 jin. x 16in. Wt. 114 lbs. Offered in good working condition, £22/10/-Carr. 30/-. With circuit diagrams. Also available B41 L.F. version of above. 15 Kc/s-700 Kc/s. £17/10/-, carr. 30/-.

## COLLINS TCS TRANSMITTERS

Frequency range 1.5-12 Mc/s. in 3 bands. Employ 7 valves. 2 or 1625 P.A. 1625 Buffer, 1625 Mod., 3×12 A6 Osc. R.T. or C.W. V.F.O. or provision for Xtals, incorporate plate and aerial-current meters. Require ext. P.S.U. Offered in excellent condition. 28/19/6. carr. 15/-.



TRANSISTORISED TWO-WAY TELEPHONE INTERCOM

Operative over amazingly long Operative over alliazingly long distances Separate call and press to talk buttons, 2-wire connection 1000s of applications.

Beautifully finished in chony. Supplied complete with batteries and wall brackets. 25/19/8 pair. P. & P. 3/6.



#### LAFAYETTE HI-FI STEREO HEAD PHONES



Air cushloned headband A Soft rubber ear pads Frequency response, 25 to 16,000 cycles. High sensitivity. Impedance 8 ohms per phone. Supplied complete with all cables, wires, overhead junction box and 3-connection plug. 79/6. P. & P. 2/6.

## RHEOSTATS

ceramic construction. Windings embedded in vitreous enamel. brush wiper. Continuous rating. Wide range available ex-stock. ving. In dis. shafts. Bulk countities available. Heavy duty brush wiper. Continuous rating. Wide range available ex-stock. Bingle hole fixing, 4in. dia. shaits. Bulk quantities available. 25 WATT. 10/25/06/1002/50/509/1000/1500/2500 or 5000 ohms, 14/6. P. & P. 1/6. 50 WATT. 15/25/50/100/250/500/1000/1500/2500 or 5000 ohms, 21/c. P. & P. 100 WATT. 1/5/10/25/50/100/250/500/1000 or 2500 ohms, 27/6. P. & P. 1/6.

& P. 1/6.

#### MARCONI TEST EQUIPMENT

TF.144G. STANDARD SIGNAL GENERATOR, 85 Kc/s. 1F.144U. STANDARD BIONAL GENERATOR, 85 Kc/s.
25 Me/s. 209/250 v. Ac., 225. Car. 30/- T939G. Q.
METER. Brand new with all accessories 275. Car. 30/TF.195M. BEAT FREQUENCY OBCILLATOR 0-40
Kc/s. 204/250 v. Ac. 220. Carr. 30/-. All above offered in
excellent condition fully tested and checked and offered at
a fraction of original cost.



#### TE-20RF SIGNAL GENERATOR



Accurate wide range signal generator cover-ing 120 ke/s.-260 Mc/s. on 6 bands. Directly calibrated. Variable on 6 bands. Directly calibrated. Variable R.F. attenuator. Operation 200/240 v. A.C. Brand new with instructions £12/10/-.

P. & P. 7/6. S.A.E. for details.

#### LAFAYETTE TE-46 RESISTANCE CAPACIT

ANALYSER 2,000 niegolimimpedance turns ratio, insula-tion, 200/250 v. A.C. Brand New.



£15. Carr. 7/6

#### TE22 SINE SQUARE WAVE AUDIO GENERATORS





T.M.C. 1000 SERIES KEY SWITCHES

Brand New with knobs as

way, 2 c/o 7/6; 1 way, 2 c/o. 2b. 7/6; 1 way, c/o. 8/-; 2 way, 3m., 3m. 8/6; 2 way, 2 c/o., c/o. 8/6; 2 way, 2 c/o., 4 c/o. 10/-. oot extra. Quantities available.

#### COSSOR 1035 MK. DOUBLE BEAM OSCILLOSCOPES

A limited supply of these A limited supply of these latest improved oscilloscopes now available in excellent condition. Use miniature valves and are much lighter than older models. Fully guaranteed. £45. Carr. 30/-. Also available Mk. I £35. Carr. 30/-.



## TYPE I3A DOUBLE BEAM OSCILLOSCOPES BARGAIN



A high quality instru-ment offered at a fraction of original cost. Timebase 2 c/s-750 kc/s. Separate V1 and V2 amplifers up to 5.6 Mc/s. Built-in-alibrators at 100 kc/s. und 1 Mc. Operation for 116/250 v. A.C. twailable in excellent con-tition, fully tested and shecked, £22/10/-. Carr. 30/-. 30/-

#### NOMBREX Transistorised Equipment ALL Post Paid With Battery



Model 22. P.S.U. 0 15v. D.C. £14 Model 30. Audio generator, 10 c/s,-100 kc/s., £19/10. Model 31. R.F. Gen-corator, 150 kc/s. erator, 150 kc/s.
350 Mc/s, £12/10/Transistorised Audio Generator 10 100,000 c/s. Sine of

100,000 c/s. Sine or square wave £16/15
Translstorised resistance capacity bridge 10
100 Meg. Ω1 pf.-100µF. 29.
Transistorised Induction bridge 1µH-100H.
£18. Mains operated Transistor ower supply unit, output 1-15 v. up to 100 mA. £6/10/-.

## TWO-WAY RADIOS

## SUPERB QUALITY, BRAND NEW & GUARANTEED

3 TRANSISTOB £6/15/- PAIR. 4 TRANSISTOR £7/19/6 FAIR. 5 TRANSISTOR £9/4- PAIR. 6 TRANSISTOR £9/19/6 PAIR. 6 TRANSISTOR £9/19/6 PAIR. 6 TRANSISTOR DE-LUXE LAFAYETTE £17/10/- PAIR.

10 TRANSISTOR £22/10/- PAIR. 13 TRANSISTOR 500 MW 2-channel 30 gas. PAIR.

13 TRANSISTOR 1 WATT 2-channel £35 PAIR.

POST EXTRA



## LAFAYETTE HI-FI SOLID STATE STEREO AMPLIFIERS

Latest 1967 models now available. Outstanding performance from modern semi-conductors. Provision for all types of laputs and outputs and comprehensive tone controls. Attractive metal cased free standing

Model LA-224T, 30 watt £25 Car. 7/6 Model LA-60T, 60 watt £87/10/-Carr. 7/6. Details on request.



#### **AVO CT.38 ELECTRONIC MULTIMETERS**



High quality 97 range instrument which measures & C. and D.C. Voltages, Current, Resistance and D.C. volta 100 mV. to 250 V.; A.C. and D.C. current 10µA-1 amp.; watts, 50µW to 5 W.; Resistance 0-200 M.O. Incorporates automatic protection against overload. Operation 9110/220/220 V. A.C. Supplied in perfect condition complete with circuit, lead and B.F. probe, 255 Carr. 15f-circuit, each and B.F. probe, 255 Carr. 15f-circuit, lead and B.F. probe, 255 Carr. 15fcircuit, lead and R.F. probe, £25. Ca CT,155. For use with CT,38 Multimeter. Gives 7 standard voltages 250 mV,1 v./ 2.5 v./10/25/100 v. A.C. and 280 milliots D.C. from internal standard cell. Operation

\* TRANSISTORISED FM TUNER \*

6 TRANSISTOR
HIGH QUALITY
TUNER SIZE
ONLY 6in. x 4in. x
2jim. 3 1.P. stages.
Only 6in. x 4m. x
2jim. 3 1.P. stages.
output to feed most
amplifiers. Operate
on 9 volt battery. Coverage 88-108 McJa. Ready
bullt ready for use. Fantastic value for money.

GARRARD

£6.10.0 P. & P. 2/6.

0/110/200/250 v. A.C. Brand new £7/10/-.

## ARF-100COMBINED AF-RE



AF, SINE WAVE 20-200,000 cps. Square wave 20-30,000 cps. O/P HIGH IMP. 21 v. P/P 600 q 3.8 v. P/P. 4.F. 100 kc/s-300 Mc/s. Variable R.F. attenua-tion. Int./Ext. Moduls-

tion. Incorporates dual purpose meter to monitor-AF output and % mod. on R.F. 220/240 v. A.C. £27/10/-. Carr. 7/6.

#### AMERICAN RECORDING TAPES

| AMERICAN RECORDING TAFES         |
|----------------------------------|
| First grade quality American     |
| tapes. Brand new and guaran-     |
| teed. Discounts for quantities.  |
| 3in. 225ft. L.P. Acetate 4/-     |
| 31in. 600ft. T.P. Mylar 10/-     |
| 5in. 600ft. Std. plastic 8/6     |
| 6in. 900ft. L.P. acetate 10/-    |
| 5in. 1,200ft. D.P. Mylar 15/-    |
| 5in. 1,800ft. T.P. Mylar 35/-    |
| 5 in. 1,200ft. L.P. acetate 12/6 |
| 5fin. 1,800ft. D.P. Mylar 22/6   |
| 5, in. 2,400ft. T.P. Mylar 45/-  |
| 7in. 1,200ft. Std. acetate 12/6  |
| 7in. 1,800ft. L.P. acetate 15/-  |
| 7in. 1,800ft. L.P. Mylar 20/-    |
| 7in. 2,400ft. D.P. Mylar 25/-    |
| 7ln. 3,600ft, T.P. Mylar 58/6    |
| Postage 2/ Over £3 post paid.    |

RECORD DECKS SRP12 player mono or stereo £4 1000 changer mono or stereo £5 **15** 6 £6 **19** 6 2000 changer mono or stereo 3000 changer mono or stereo £7 19 6 SP25 player mono or stereo SP25 with cast turntable ... £10 19 6 AT60 changer mono or stereo £10 10 AT60 Mk. II mono or stereo . A70 changer less cartridge .... LAB80 Mk. II changer less cart. £19 19 401 transcription deck All plus 5/- P.P.

## *Variable Voltage* TRANSFORMERS

Brand new, guaranteed and carriage paid. High quality construction. Input 230 v. 50-60 cycles. Output fully variable from 0-260 volts. Bulk quantities available. 1 amp. -2410; 2.5 amp. -2517(3; 5 amp. -29; 8 amp. -2517(10) am

### SILICON RECTIFIERS

| 200 v. P.I.V. 200 mA           | 2/6    |
|--------------------------------|--------|
| 200 v. P.I.V. 6 amp            | 5/8    |
| 400 v. P.I.V. 3 amp            | 7/6    |
| 400 v. P.I.V. 6 amp            | 5/6    |
| 400 v. P.I.V: 8 amp            | 7/6    |
| 1,006 v. P.I.V. 650 mA         | 6/6    |
| 1,000 v. P.I.V. 5 amp          | 7/6    |
| 800 v. P.I.V. 500 mA           | 5/6    |
| 400 v. P.I.V. 500 mA           | 3/6    |
| 800 v. P.I.V. 5 amp            | 7/6    |
| 70 v. P.I.V. 1 amp             | 2/6    |
| 150 v. P.I.V. 165 mA           | 1/-    |
| 700 v. P.I.V. 100 amp.         | 10/6   |
| 150 v. P.I.V. 25 amp           | 10/0   |
| Too v. I.I.v. 20 amp           | TR/O   |
| Discount for quantities. Post  | extra. |
| THYRISTORSSILICONCONTROLRECTII | FIERS  |
| 400 P.I.V. 3 amp               | 7/6    |

## S.T.C. 1 WATT ZENER DIODES

BRAND NEW, LIST 17/6 each. Available 2.4/2.7/3/3.9/4.3/13/16/18/20 80/33volts. 5/- each type. P. & P. extra



## F.M. WIRELESS MICROPHONE

94-104 Mc/s. Transistorised. Operates from 9 v. battery. Complete with additional secret tie-clip microphone. List £12/10/-. ONLY £6/15/-. P. & P. 2/6.

& Co. (Radio) Ltd. 3-34, Lisle St., W.C.2.
ALSO SEE OPPOSITE PAGE

## MULTIMETERS for EVERY purpose!



TE-900 20,000 \( \text{PVOLT} \)

GIANT MULTIMETER F. din. full view meter 2 colour scale. \( 0/2.5/10/ \)

250/1.000/5.000 v. \( A.50 \)

6 125 12.5 120 / 50 \)

250/1.000/5.000 v. \( D.C. \)

200K/20 MEG. OHM \( E.12/19/6. \)

212/19/6. P. & P. 5/-



M O D E L AS - 100D. 100KΩ / VOLT 5in. mirror scale. Built-in meter protection. 0/3/ mirror scale. Bullt-in meter protection. 0/3/ 12 /60/120/300/600/1,200 v. D.C. 0/6/30/120/300/600 v. A.C. 0/10µA/6/60/ 300MA/12 Amp. 0/2K/ 200K/2M/200MQ. -20 to +17 dB. £12/10/-P. & P. 3/6.





MODEL AF-105. 50K ()/ Volt. Mirror scale, built-in meter protection. 0/.3/3/12/60/120/30/600/1,200 v. 0/6/30/120/300/600/1,200 v. A.C. 0/300.4/6/60/300M A/12 Amp. 0/10K / 1M / 10M / 100 M () — 20 to +17 dB. 28/10/-. P. & P. 3/6.

MODEL USOD. WITH METER PROTECTION. 20,000 o.p.v. o./1.1.5/15/02/50/1,000 v. D.C. 0/2.5/10/50/250/1,000 v. D.C. 0/2.5/10/50/250/1,000 v. A.C. 0/05/8/15/0/250 mA. 0/5K/ 50K/50/8K/5 meg. Ω. .0001—23 mfd. -20, -22 dB. 25/15/0 P. & P. 3/-.



M O D E L TE-10A. 20 KΩ/ Volt, 5/25/50/250/500/2,500 v. D.C. 10/50/100/500/1,000 v. 0/50µA/2.5 mA./250 mA. D.C.

0/30µA/2.5 mA./200 mA. 2.0.0/6K/6 meg. ohm. -20 to +22 dB. 10-0, 100 mfd. 0.100-0.1 mfd. 69/6. P. & P. 2/6.



MODEL PT-34, 1,000 O.P.V. 0/10/50/250/ 500/1,000 v. A.C. and D.C. 0/1/10/650 mA. D.C. 0/100/650 mA. D.C. 0/100 K ft. 39/6. 12 2 2

R.C.A. AR88 SPEAKERS 8", 3 ohm speakers in metal case. Black crackle finish to match our 88 Receivers. Available Brand New and Boxed with leads. 59/6.



NEW MODEL 500, 30,000 O.P.W. with overload protection. mirror scale 0,5 / 2.5 / 10 / 25 / 100/ 250/500/,000 v. D.C. 0/25 / 100 / 250 / 500 / 10 / 25 / 100 / 250 / 500 / 10,000 v. D.C. 0/504,1505 500 mA. 12 amp. D.C. 0/60/K6. Meg. fd. Meg. fl. 28/17/6. Post paid.





MODEL TE.80, 20,000 O.P.V. 0/10/500/100/500 / 1.000 v. A.C. 0/5/25/50/250 / 500 / 1,000 v. D.C. 0-50µA. 5/50/5000A. 0/6R/66K/400 E/6 meg.£4/17/6, P.P. 3/-

PROFESSIONAL 20,000 o.p.v. TYPE MULTITESTER



£5/10/-.

TE-51. NEW 20,000 Ω/VOLT hm MULTIMETER 0/8/660/120, 1,200 v. A.C. 0/8/303/60/300/600/3,000 v. B.C. 0/60/μΑ/12/300 mA. ID.C. 0/60/μβ/6 MEG. 0HM. 85/-. P. & P. 2/6,



MODEL 250J. 2.000 0.P. V. 0/10/50/500/ 2.500 v: D.C. 0/10/50/ 500/(2.000 v. A.C. 0/28 ma. -20 to +36 dB. 49/6. P. α P. 2/6.

8 8 mg

MODEL ZOM TRANSISTOR CHECKER The has the fullest capacity for checking on A, B and Ico. Equally adaptable for checking diodes, etc. Spec.: A: 0.7-0.9967. B: 5-290.

B: 5-200. Loc: 0/50 microamps. 0.5 mA. Resistance for diode 200Ω+1 MEG. Supplied complete with instructions, battery and leads. 25/19/6. P. & P. 2/6.



## CATALOGU

- \* ELECTRONIC COMPONENTS
- \* TEST EQUIPMENT
- \* COMMUNICATION **EQUIPMENT**
- \* HI-FI EQUIPMENT

We are proud to introduce our first comprehensive catalogue of Electronic Components and Equipment. Over 150 pages, fully illustrated, listing thousands of items, many at bargain prices. Free discount coupons with every catalogue. Everyone in electronics should have a copy, Send for your Copy now

CLEAR PLASTIC PANEL METERS



100μA 200μA

50-0-50 uA

First grade quality, Moving Coll panel meters, available ex-stock. S.A.E. for illustrated leaflet. Discounts for quantity. Available as follows: Type MR, 38P, 1 21/32in. 

2mA 5mA 10mA, 20mA 50mA 100mA POST EXTRA.

200mA 300mA 500mA 750mA 1A D.C. 2A D.C. 3V D.C. 10V D.C. 20V D.C. 100 V D.C. 150 V D.C. 300 V D.C. 500 V D.C. 750 V D.C. 15 V A.C. 150 V A.C. 150 V A.C. 500 V A.C. 500 V A.C. 500 V A.C. '8' Meter 1mA 29/6 22/6

Larger sizes avallable-send for lists

32/6 29/6 27/6 25/-29/6

## NEW RANGE OF "SEW" EGDEWISE METERS

MODEL PE 70 Dimensions 3 7/1 × 1/1 x 27

| a dech actum No | er i i se roi c                      | ITS TONIONS.                                                           |                              |
|-----------------|--------------------------------------|------------------------------------------------------------------------|------------------------------|
| 0-0-50 microamp | 52/6<br>49/6<br>49/6<br>45/-<br>45/- | 500 microampi<br>1 militanip<br>300 volt A C<br>VU meter<br>Post extra | 42/6<br>39/6<br>39/6<br>55/- |
|                 |                                      |                                                                        |                              |

## LAFAYETTE MODEL HA-500 SSB/AM/CW 80 THROUGH 6 METRE RECEIVER



New outstanding Ham. Bands only receiver overing the 80/60/20/15/10/8 metre bands. The solid bands of the so

#### LAFAYETTE KT340 COMMUNICATIONS RECEIVER-SEMI-KIT

CUMPIUNICATIONS RECEIVER—SEMI-KIT Build this wonderful receiver and save pounds. Supplied semi-completed, mains components ready mounted, BF section already wired and aligned. Full and precise instructions supplied. Specification 8 valves+rectifier, 4 bands covering 550 Kc/s. 30 Mc/s. Incorporates 1 RF and 2 IF stages, "Q" multiplier. BFO, ANL, "8" meter, bandspread, aerial triumer, etc. Operates 115/230 v. A.C. PRICE 25 GNS. Carr. 10/-.





### HAM-I. 4 BAND RECEIVER

4 wavebands covering 535 kc/s-30 Mc/s., 5 valve superhet circuit. Incorporates 8 meter, RFO BANDSPREAD TUNING, BUILT-IN 4in./ SPEAKER, FURRITE AERIAL & EXTERNAL TELESCOPIC AERIAL. Operation 200 140 v. A.C. Supplied brand new with handbook. £15/15/0. Carr. 10/-.

NEW LAFAYETTE MODEL HA700
COMMUNICATION RECEIVER

8 valves, 5 bands incorporating 2 MECHANICAL
FILTERS for exceptional selectivity and sensitivity. Frequency coverage on 5 bands 150-400 Kc/s., 150-40 Mc/s. Circuit incorporates
R.F. stage, aerial trimmer, noise limiter, B.F.O
product detector, electrical bandspread, 8 meter, slide rule dial. Output for phones, low to 2K G
or speaker 4 or 8 olims. Operation 220/240 voit
A.C. Bize 7 lim. x 15in. x 10in. Supplied brant
new and guaranteed with handbook. 36 GNS.

Carr. 10/-. S.A.E. for leastet.



Phone: GERRARD 8204/9155 Cables: SMITHEX LESQUARE

3-34 LISLE STREET, LONDON, W.C.2 OPEN a.m. to

6 p.m. every day Monday to Saturday. Trade supplied.

WW-156 FOR FURTHER DETAILS

SN7360

SN7430

SN7302

F.E.T'S.

2N3822

PRF-PAK

NEW FROM THE U.S.A.

"TEXAS" Integrated Circuits Quadruple 2 Input Nand/Nor Gate

8 Input positive Nand Gate

Dual J-K Flip-Flop

Field Effect Transistors

'N' Channel 4-lead

SEMICONDUCTORS

19/6

21/6

35/-

15/-

PRICE

DISTRIBUTED EXCLUSIVELY BY BI-PRE-PAK LTD. DEPT. B. 222-224 WEST ROAD, WESTCLIFF-ON-SEA, ESSEX PHONE: SOUTHEND (0S02) 46344

## LOOK - TRANSISTORS ONLY I/- EACH SILICON \* PLANAR \* N.P.N \* P.N.P.

98131 28104

2N2904 28501 2N2411 2N726 2N1711 2N1893 2N706A 2N3011 28512 28102 2N1507 2N2906 28733

S—UNMARKED. MANUFACTURERS OVER RUNS FOR THE NEW PRE-PAK RANGE. ALL TESTED AND GUARANTEED TRANSISTORS-

## NEW RACTORY TESTED PRE-PAKS ALL PERFECT RUT UNMARKED

| 40                                        | PNP-NPN<br>Silicon            | TRANSISTORS                               | 10/-              | 25                                      | NPN 400 Mcs.<br>Silicon          | TRANSIST | ORS   | 10/- |
|-------------------------------------------|-------------------------------|-------------------------------------------|-------------------|-----------------------------------------|----------------------------------|----------|-------|------|
| 40                                        | Silicon<br>Sub-Min.           | DIODES                                    | 10/-              | 10                                      | Silicon 750 mA<br>Top Hat        | RECTIFI  | ERS   | 10/- |
| 40                                        | NPN<br>Silicon                | TRANSISTORS                               | 10/-              | 40                                      | NPN Silicon<br>TO 5 CAN          | TRANSIST | ORS   | 10/- |
| 75                                        | Germanium<br>Min.             | DIODES                                    | 10/-              | 5                                       | 3 amp. Silicon<br>50-800 PIV.    | STUD R   | ECS.  | 10/- |
| TRANS<br>AC107<br>AC126<br>AC127<br>AC128 | SISTORS PRICE 6/- 2/6 2/6 3/- | BSY25<br>BSY26<br>BSY27<br>BSY28<br>BSY29 | 5/-<br>5/-<br>5/- | 0C171<br>0C200<br>0C201<br>0C44<br>0C45 | 4/-<br>5/-<br>8/-<br>1/11<br>1/9 | OC20     | TRANS | 10/- |

| TRANSISTORS PRICE | BS 120 10/- | UCI/I 4/-  | PUWER TRANSISTURS |
|-------------------|-------------|------------|-------------------|
| AC107 6/-         | BSY26 5/-   | OC200 5/-  | OC20 10/-         |
| AC126 2/6         | BSY27 5/-   | OC201 8/-  | OC23 10/-         |
| AC127 2/6         | BSY28 5/-   | OC44 1/11  | OC25 8/-          |
| AC128 3/-         | BSY29 5/-   | OC45 1/9   | OC26 5/-          |
| ACY17 5/-         |             | 2N711 10/- | OC28 7/6          |
| AF114 4/-         |             | 2N1302 4/- | OC35 5/-          |
| AF115 3/-         | OC71 2/6    |            | OC36 7/6          |
| AF116 3/-         | OC72 2/6    | 2N1303 4/- | DIODES            |
| AF117 4/-         | OC73 5/-    | 2N1304 5/- | AA¥42 2/-         |
| AF118 3/6         | OC81 2/6    | 2N1305 5/- | OA10 2/-          |
| AF119 3/6         | OC81D 2/6   | 2N1306 8/- | OA70 1/9          |
| AF178 10/-        | OC83 4/-    | 2N1307 6/- | OA79 1/9          |
| ASY66 2/-         | OC139 2/6   |            | OA81 1/9          |
| BCZ11 7/6         | OC140 5/-   | 2N1309 7/6 | OA182 2/-         |
| BFY50 15/-        | OC170 2/6   | 28303 2/6  | IN914 1/6         |
|                   |             |            |                   |

FREE! \* \* Packs of your own choice to the value of 10/- with all orders over £4.

LARGE RANGE LOW PRICE SILICON CONTROLLED RECTIFIERS. SEND FOR FULL RANGE AND CIRCUIT DIAGRAMS. FREE OF CHARGE.

GREAT NEWS \* guarantee with all our semi-conductors

FIRST EVER LOGIC KITS. Learn for yourself how computers work, even make one for yourself. Full instructions for noughts and crosses machine, binary counters, timers, etc. Li 5 gas, L2 10 gas. No need to purchase both kits, you can start with L2 which incorporates L1. DETAILS FREE

6—Silicon rectifiers BY100 type
10—Relays mixed types and voltages
20—Mixed marked and tested trans.
2—Power Comp. Pair. AD161/2
50—Unmarked untested, trans., new
4—80ks reells, inc. Book of Instructions
4—0A5 gold bonded, diodes Mullard
7—Matched set. OC44, 4/5/81D/81, 4-diode
15—Red spot AF, trans. or white spot RF
2—Power trans. Oc26/35 type
1—Light sensitive cell. ORF12 type
10—60V trans. germ. PNP latest type
1—Tunnel diode, AEVI1, 1050 Me/s
2—8i. recs. 10 amp., 0-100 PIV
5 Switching trans. TK 220 STO
1—Uni Junction. 2NJ406 or 2NJ846
2—RF power trans. OC22 and BUV11
4—Sil. recs. 800 FIV f amp. top hat
2—Fower trans. TK 400 A/NKT404 VCB64 IC
6 acap.
1—ARF50 type light sensitive cell

MAKE A REV. COUNTER FOR YOUR CAR. THE 'TACHO-This encapsulated block will turn any 0-1mA meter into a perfectly linear and accurate 20/- each rev counter for any car. State 4 or 6-cylinder. NO CONNECTION WITH ANY OTHER FIRM. MINIMUM ORDER 10/-, CASH WITH ORDER PLEASE. post and packing per order. OVERSEAS ADD EXTRA

## \* LOW COST ★ HIGH QUALITY ★ ALL SILICON PLANAR

## TRANSISTORISED AUDIO KITS

Silicon transistors fabricated by Planar techniques are characterised by low leakage, low noise and high stability of para-

The low noise performance obtained by operating the transistors at extremely low collector currents is of particular interest to high fidelity enthusiasts.

The use of Planar devices in audio equipment has a number of other advantages and these are:

- \*Very low distortion figures can be obtained since the current gain does not vary appreciably with collector current.
- The low leakage currents of Planar transistors make it possible to design simple biasing circuits of high stability; changes in operating point due to leakage current are so small that they can usually be neglected.
- \*Transistors manufactured by epitaxial techniques have very low saturation voltages and high collector breakdown voltages, consequently, distortion can be kept low and the early stages of the equipment can tolerate large overload

PRE-AMPLIFIERS

P.A.20

- +8 transistor with Zener diode decoupling.
- +Rumble filter.
- ★6 inputs.
- ★Equalisation ±1 dB. of B.S.
- ★<0.1% total harmonic distortion.
  - <0.3% for 10: I input overload.
- Signal to noise 60dB.
- ★Bass + 12dB to 15dB at 30 c/s.
- ★Treble + 12dB to 12dB at 15 kc/s.

KIT £10/12/-. BUILT £14/5/6. P.P. 3/-.

#### **ISW R.M.S. AMPLIFIER**

- ★7 transistors with 2 diodes.
- \*Stabilised bias for drivers to eliminate crossover dis-
- \*Sensitivity 20 m/v R.M.S. for rated output.
- ★Total harmonic distortion <0.25% (IKc)
- \*Freq. response with IdB (20 c/s-20K/s)

KIT £8/15/-. BUILT £10/10/-. P.P. 3/-. 7W AMP.: To same circuit and spec. KIT £7/16/6. BUILT £9/11/6. P.P. 3/-.

#### P.A.30

- ★3 transistor: 2 diodes
- ★5 inputs.
- ★<0.1% harmonic distortion.
- ★Signal to noise 60dB.
- ★Bass + 15dB to 15dB at 30c/s.
- ★Treble ± 15dB at 15 k/c. KIT £8/2/-
- BUILT £10/2/0
  - P.P. 3/-.

## 30W R.M.S. AMP.

- ♣9 transistors. 4 diodes.
- ★100 Kc/s multivibrator circuit to eliminate cross-over distortion.
- **★**Sensitivity 20 m/v.
- ★Total Harm:dis: <0.4% (1K/c)
- ★Freq, resp.: w (20 c/s-20 kc/s) within IdB KIT £14/5/-

BUILT £16/5/-P.P. 3/-.

All kits are supplied with first class components including fibreglass P.C.B. Ferranti devices are used and the circuits are to their specifications. Further details and information for power supplies and tape kits are available on application.

ENG. & ELECTRONICS LTD.

BROOKS STREET, STOCKPORT.

Tel. STO 4268



## K. J. ENTERPRISES



BRITAIN'S PREMIER MAIL-ORDER RECORDING TAPE SPECIALISTS

IMMEDIATE 24 HOUR SERVICE ON ADVERTISED LINES

FULL CASH REFUND GUARANTEED

SEND TODAY AND SAVE!

## 25% OFF AGFA & KODAK

| Approx.                  |           | Ap                   | pprox.      |                     | Approx.     |                | Approx    | x.    |
|--------------------------|-----------|----------------------|-------------|---------------------|-------------|----------------|-----------|-------|
|                          | Our       |                      | ist Our     |                     | List Our    |                | List      | Our   |
| Price                    | Price Dou | ble Play P           | Price Price | Triple Play         | Price Price | Standard Play  | Price     | Price |
| Long Play                | 3"        | 300' AGFA only 13    | 3/- 9/9     | 3" 450'             | 21/6 16/3   | 5" 600' ]      | 18/-      | 13/6  |
| 3" 210' AGFA only 8/-    | 6/- 31"   | 400' KODAK only 17   | 7/- 12/9    | 34" 600' KODAK only | 27/6 20/9   | 53" 900' KODAK | only 24/6 | 18/6  |
| 31" 300' KODAK only 11/- | 8/3 4"    | 600' AGFA only 24    | 4/- 18/-    | 4" 900'             | 38/6 29/-   | 7" (200')      | 30/-      | 22/6  |
| 4" 450' AGFA only 14/-   | 10/6 44"  | 900' AGFA only 35    | 5/6 26/8    | 41" 1200' AGFA only | 47/6 35/9   |                |           | - '   |
| 41" 600' AGFA only 22/6  | 17/- S"   | 1,200′ 42            | 2/- 31/6    |                     |             | Quadruple Play |           |       |
| 5" 900' 28/-             | 21/- 57"  | 1,650' KODAK only 52 | 2/6 39/6    | 5" 1800             | 65/6 49/3   | 3" 600' ]      | 33/6      | 25/3  |
| 5}" 1,200' 35/-          |           |                      | 6/6 42/6    | 5}" 2400'           | 90/- 67/6   | 31" 800' KODAK |           | 31/6  |
| 7" 1,800' 50/-           |           |                      | 7/6 58/3    | 7" 3600'            | 115/- 86/3  | 4" 1200'       | 58/6      | 44/-  |

## 20% OFF BASF - EMI - GRUNDIG - PHILIPS - SCOTCH

|       |        | PH    | ILIPS | -     | BASI      | -        | EMI      |        |
|-------|--------|-------|-------|-------|-----------|----------|----------|--------|
|       |        |       | LIST  | OUR   |           |          | LIST     | OUR    |
| Stand | dard P | lay   | PRICE | PRICE | Doub      | le Play  | PRICE    | PRICE  |
| 4"    | 300'   | PHILS | 10/6  | 8/6   | 3"        | 300'     | 14/-     | 11/3   |
| 5"    | 600'   |       | 21/-  | 16/10 | 4"        | 600'     | 25/-     | 20/-   |
| 51"   | 900'   |       | 28/-  | 22/6  | 41″<br>5″ | 900' (BA | SF) 30/- | . 24/- |
| 7"    | 1200   |       | 35/-  | 28/-  | 5"        | 1200'    | 42/-     | 33/8   |
| Long  | Play   |       |       |       | *53"      | 18001    | 55/6     | 44/6   |
| 3"    | 210/   |       | 0.1   | 7/2   | *7"       | 3400/    | 7714     | 421    |

|                 |            | L15 I      | OUK   |           |              | F121     | OUK    |
|-----------------|------------|------------|-------|-----------|--------------|----------|--------|
| Stan            | dard Play  | PRICE      | PRICE | Doub      | le Play      | PRICE    | PRICE  |
| 4"              | 300' PH    | ILS 10/6   | 8/6   | 3"        | 300'         | 14/-     | 11/3   |
| 5"              | 600'       | 21/-       | 16/10 | 4"        | 600'         | 25/-     | 20/-   |
| 5"<br>5½"<br>7" | 900'       | 28/-       | 22/6  | 41"       | 900' (BASE   |          | . 24/- |
| 7"              | 1200"      | 35/-       | 28/-  | 41"<br>5" | 1200'        | 42/-     | 33/8   |
| Long            | Play       | ,          | ,     | *52"      | 1800'        | 55/6     | 44/6   |
| 3″              | 210'       | 9/-        | 7/3   | *7"       | 2400"        | 77/6     | 62/-   |
| 4"              | 450'       | 14/6       | 11/8  | Tripl     | e Play       |          |        |
| 44"             | 600' BA    | SF 21/-    | 16/10 | 3"        | 450'         | 22/-     | 17/8   |
| *5"             | 900'       | 28/-       | 22/6  | 4"        | 900'         | 39/-     | 31/3   |
| *5}"            | 1200'      | 35/-       | 28/-  | *41"      | 1200' (BASE  | ) 49/-   | 39/3   |
| *53"            | 1800′      | 50/-       | 40/   | *41"      | 1800'        | 66/-     | 52/10  |
| 81"             | 2400' \ (E | 3ASF) 72/6 | 58/-  | 5¾"<br>7" | 2400' \ (BAS | SF) 90/- | 72/-   |
| 10"             |            | only) 95/- | 76/-  | 7"        | 3600' (on    |          | 92/-   |
| C.60            | Cassette   | 17/6       | 14/-  |           | , ,          | ,        | -      |
|                 | Cassette   | 25/-       | 20/-  |           |              |          |        |
|                 |            |            |       |           |              |          |        |

GRUNDIG TAPE AVAILABLE ONLY WHERE MARKED WITH ASTERISK

POSTAGE & PACKING 2/-

| Standard Pla          |        | OUR     | Double-Play                | LIST  | OUR   |
|-----------------------|--------|---------|----------------------------|-------|-------|
|                       | PRICE  | PRICE   |                            | PRICE | PRICE |
| 5" 600'               | 20/6   | 16/4    | 3" 400"                    | 16/6  | 13/2  |
| 5 ¾" 850'<br>7" 1200' | 27/6   | 22/-    | 4" 600'                    | 24/6  | 19/6  |
| 7"  200'              | 35/-   | 28/-    | 5"  200'                   | 41/9  | 33/6  |
|                       |        | ,       | 53" 1800'                  | 55/-  | 44/-  |
| Long-Play             |        |         | 7" 2400'                   | 76/6  | 61/-  |
| 3" 300'               | 9/6    | 7/6     |                            | , -   |       |
| 4" 450'               | 14/6   | 11/8    | Triple Play                |       |       |
| 5" 900'               | 27/6   | 22/-    | 3" 600'                    | 24/9  | 19/6  |
| 53" 1200'             | 34/6   | 27/6    | 4" 900'                    | 38/6  | 30/6  |
| 7"  800'              | 49/-   | 39/-    | . ,,,,                     | 30/0  | 50/5  |
| 81 2400               | 72/6   | 58/-    | D (1 /D)                   |       |       |
| 2 100                 | * 210  | 30/     | Dynarange (L/P)<br>5" 900' | 22/2  | 25110 |
| 0. 1 1/0              |        |         |                            | 32/3  | 25/10 |
| Standard (Ac          |        | 1011    | S3" 1200'                  | 40/6  | 32/6  |
| S}" 850'              | 24/6   | 19/6    | 7" 1800'                   | 57/6  | 46/-  |
| 7" 1200'              | 30/-   | 24/-    | 81" 2400'                  | 83/6  | 66/10 |
| ORDERS                | OVER C | POST    | FREE                       |       |       |
| OKDEK3                | OAEKE  | L C 3 I | FREE                       |       |       |

A SPECIAL OFFER OF THIS FAMOUS PREMIUM GRADE TAPE Brand new, boxed, with full leader, stop foil and polythene sealed. Multiples of three 4" size can be supplied in the BASF 3 compartment plastic library cassettes at no

| CALL A COSE |                    |            |              |       |       |
|-------------|--------------------|------------|--------------|-------|-------|
| Type        | Description        | List Price | One          | Three | Six   |
| LG\$ 26     | 600' D/P 4" reel   | 25/-       | 17/-         | 49/-  | 93/-  |
| LGS 26      | 1200' D/P 5" reel  | 42/-       | 29/6         | 86/-  | 166/- |
| LGS 26      | 1800' D/P 5}" reel | 55/-       | 38/6         | 112/6 | 219/- |
| LGS 26      | 2400' D/P 7" reel  | 77/6       | 49/6         | 145/6 | 285/- |
|             | Post and Packing   | V- ORDERS  | OVER 63 POST | FREE  |       |

## TRIPLE PLAY TAPE - HALF PRICE!

A large purchase from TWO world renowned manufacturers enables us to make this unique half-price offer. Brand new, fully guaranteed, premium grade Polyester Base Tape with FULL LEADER and stop foil. In original maker's boxes and polythene wrapped at these EXCEPTIONALLY LOW PRICES.

|                            | List Price | One          | Three    | Six   |
|----------------------------|------------|--------------|----------|-------|
| 1800' on S" reel Gevasonor | 66/-       | 34/-         | 101/-    | 198/- |
| ALSO AVAILABLE             | AT SUBS    | TANTIAL REI  | DUCTIONS |       |
| 450' on 3" reel Gevasonor  | 22/-       | 14/_         | 40/6     | 78/-  |
| 600' on 3" reel Gevasonor  | 27/6       | 17/6         | 51/-     | 99/-  |
| 900' on 4" reel Gevasonor  | 39/-       | 24/6         | 72/-     | 140/- |
| 2400' on 53" reel Zonal    | 90/-       | 55/6         | 165/-    | 324/- |
| Post and Packing 2/-       | ORDERS O   | OVER £3 POST | FREE.    |       |

ILFORD TAPE NEAR HALF PRICE
A BULK PURCHASE OF PREMIUM GRADE, TOP QUALITY POLYESTER MAGNETIC TAPE FROM ONE OF THE WORLD'S FOREMOST EXPERTS IN FILM
COATING TECHNOLOGY. WITH FULL LEADER, STOP FOIL, POLYTHENE
WRAPPING, AND IN ORIGINAL MANUFACTURERS' BOXES. AVAILABLE IN
LONG-PLAY BASE ONLY AT THESE BARGAIN PRICES.

|                  |                    | One     | Three     | Six   |  |
|------------------|--------------------|---------|-----------|-------|--|
| 900' on 5" reel  | List Price 28/-    | 16/6    | . 48/-    | 90/-  |  |
| 1800' on 7" reel | List Price 50/-    | 32/6    | 95/-      | 180/- |  |
| Please add       | 2/- P. & P. ORDERS | OVER /3 | POST EREE |       |  |

Brand new, Premium Grade, Polyester Base Tape from this famous manufacturer, Boxed, with full leader, stop foil, and polythene sealed at this exceptionally attractive price.

| Type         | Description          | List Price       | One           | Three | Six   |
|--------------|----------------------|------------------|---------------|-------|-------|
| Type<br>PE21 | 1200' S/P 7" reel    | 35/-             | 19/6          | 55/6  | 105/- |
|              | Also availab         | le at substantia | I reductions. |       |       |
| PE31         | 1200' L/P 5¾" reel   | 35/-             | 24/6          | 71/-  | 137/- |
|              | Post and Packing 2/- | ORDERS O         | VER £3 POST   | FREE. |       |
|              |                      | Militaria Inchia |               |       |       |

Don't forget our other ACCESSORY BARGAINS!

| Tape Head Demagnetiser, essential for any enthusia    | 1 :32 | Ready for immediate use. |
|-------------------------------------------------------|-------|--------------------------|
| Fully guaranteed. Worth 50/                           |       | Only 27/6 P. & P. 2/-    |
| Tape Splicer, fully auto., no razor blades. Worth 32/ |       | Only 16/5 P. & P. 2/-    |
| International Polyester Tape 2400' 7" reel (boxed)    |       | Only 25/- P. & P. 2/-    |
| Gevasonor 10" 3600' L/P Polyester (boxed)             |       | Only 64/- Post Free      |
| Gevasonor 8‡" 2400' L/P Polyester (boxed)             |       | Only 48/6 P. & P. 2/-    |
| Gevasonor 3" 300' L/P Polyester (boxed)               |       | 6 for 37/6 P. & P. 2/-   |
| 20% off all Grundig and Philips                       | equ   | ipment .                 |

SEND FOR LISTS OF OTHER-TAPE AND HI-FI BARGAINS

K. J. ENTERPRISES, (Dept. W), 17 THE BRIDGE, WEALDSTONE, MIDDLESEX (OPPOSITE HARROW & WEALDSTONE STATION) 01-427 0395 (CLOSED P.M. SAT.) REFUND GUARANTEE



Our New illustrated catalogue sent entirely free on request. Britain's most specialized comprehensive range of recording lape and accessories. 20,000 reels always in stock with reductions ranging up to 50%.

#### SAME DAY SERVICE VALVES **NEW! TESTED! GUARANTEED!**

| SETS 1R5, 1R4, 384, 3V4, DAF91, DF91, DK91, DL92, DL94. Set of 4 for 18/9. DAF96, DP96, DK96, DL96, 4 for 24/ |             |                        |             |                      |                         |
|---------------------------------------------------------------------------------------------------------------|-------------|------------------------|-------------|----------------------|-------------------------|
| 1A741 7/0                                                                                                     | 7Y4 6/6     | DH81 12/6              | EF185 8/6   | PUL85 5/8            | UCH42 8/9               |
| 1H5GT 7/3                                                                                                     | 10F1 9/9    | DK32 7/9               | EF184 5/9   | PCL86 8/6            | UCH81 6/-               |
| 1N5GT 7/9                                                                                                     | 10P13 10/6  | DK91 5/6               | EH90 6/6    | PENA4 6/3            | UCL82 7/-               |
| 1R5 5/6                                                                                                       | 12AT7 6/9   | DK92 8/-               | EL33 0/6    | PEN36C15/-           | UCL83 8/9               |
| 184 4/9                                                                                                       | 12AU6 4/9   | DK96 6/6               | EL41 8/8    | PFL200 13/6          | UF41. 8/-               |
| 185 3/9                                                                                                       | 12AU7 4/9   | DL33 6/9               | EL84 4/9    | PL36 9/-             | UF80 7/-                |
| 1T4 2/9                                                                                                       | 12AX7 4/9   | DL35 5/-               | EL90 5/-    | PL81 6/9             | UF89 5/9                |
| 3A5 7/-                                                                                                       | 12K8GT 7/6  | DL92 4/9               | EL95 5/-    | PL82 6/6             | UL41 8/9                |
| 3Q4 5/6                                                                                                       | 20F2 11/6   | DL94 5/6               | EM80 5/9    | PL83 6/8             | UL44 20/-               |
| 334 4/9                                                                                                       | 20L1 14.6   | DL96 6/-               | EM81 6/9    | PL84 6/3             | UL84 6/-                |
| 3V4 5/6                                                                                                       | 20P1 9,-    | DY86 5/9               | EM84 6/3    | PL500 13/6           | UY21 8/9                |
| 5U4G 4/6                                                                                                      | 20P3 14/9   | DY87 5/9               | EM87 6/6    | PX25 7/9             | UY41 5/6                |
| 5V4G 7/9                                                                                                      | 20P4 17/-   | EABC80 6/-             | EY51 6/3    | PY32 8/6             | UY85 4/9                |
| 5 Y3GT 5/-                                                                                                    | 25U4GT11/6  | EAF42 8,6              | EY86 8/-    | P¥33 8/6             | VP4B 10/6               |
| 5Z4G 7/6                                                                                                      | 30C15 11/6  | EB91 2/3               | EZ40 6/9    | PY80 5/8             | VP1321 21/-             |
| 6/30L2 11/9                                                                                                   | 30C17 12/8  | EBC33 7/-              | EZ41 6/9    | PY81 5/3             | W77 3/3                 |
| 6AL5 2/8                                                                                                      | 30C18 11/9  | ERC41 8/-              | EZ80 4/6    | PY82 5/-             | Z77 3/6                 |
| 6AM6 3/6                                                                                                      | -30F5 12/-  | EBF80 6/-              | EZ81 4/6    | PY83 5/9             | Transistors             |
| 6AQ5 4/9                                                                                                      | 30FL1 13/9  | EBF89 5/9              | GZ32 9/-    | PY88 7/8             | AC107 10/-              |
| 6AT6 4/-                                                                                                      | 30FL14 12/6 | ECC81 3/9              | KT61 6/6    | PY800 6/-            | AC127 8/-               |
| 6BA6 4/6                                                                                                      | 30L15 12 -  | ECC82 4/9              | KT81 12/    | PY801 6/-            | AD140 15/8              |
| 6BE6 4/3                                                                                                      | 30L17 13/-  | ECC83 . 7/-            | N 18 0/6    | R19 7/-<br>R20 12/9  | AF102 18/-<br>AF115 6/- |
| 6BG6G 15/-                                                                                                    | 30P4 12/-   | ECC84 6/3              | N78 14/9    | R20 12/9<br>U25 11/6 | AF115 6/-<br>AF116 6/6  |
| 6BJ6 6/9                                                                                                      | 30P12 11 -  | ECC85 5/6              | N108 13/6   | U26 11/6             | AF117 5/-               |
| 6BW6 7/3                                                                                                      | 30P19 12/-  | ECF80 7/-<br>ECF82 6/9 | PC86 & -    | U47 13,6             | AF118 8/6               |
| 6C86 6/6<br>6F1 7/9                                                                                           | 30PL1 14/6  | ECF82 6/9<br>ECF86 9/- | PC97 5/9    | U49 13 6             | AF124 7/6               |
| 6F1 7/9<br>6F13 3/6                                                                                           | 30PL14 14/6 | ECH35 6/-              | PC900 7/9   | U52 9/6              | AF125 7/6               |
| 6F14 9/-                                                                                                      | 35L6GT 7/6  | ECH42 9/-              | PCC84 5/8   | U78 - 3/6            | AF126 7/=               |
| 6F23 12/6                                                                                                     | 35W4 4/6    | ECH81 5/3              | PCC89 9/9   | U191 11/6            | AF127 7/-               |
| 6K7G 1/0                                                                                                      | 35Z4GT 4/6  | ECH84 6/6              | PCC189 8/6  | U301 13/-            | OC22 9/9                |
| 6K8G 4/3                                                                                                      | 6063 12/6   | ECL80 6/-              | PCF80 6/6   | U801 18/-            | OC25 9/6                |
| 6K8GT 7/6                                                                                                     | A731 9/-    | ECL82 6/3              | PCF82 6/-   | UABC80 5/9           | OC26 6/9                |
| 6L18 6/-                                                                                                      | B36 4/9     | ECL86 7/9              | PCF86 9/-   | UAF42 7/9            | OC44 8/9                |
| 6V6G 3/6                                                                                                      | B729 12/6   | EF39 3/9               | PCF800 10/6 | UB41 6/6             | OC45 3/8                |
| 6V6GT 6/6                                                                                                     | DAC32 7/8   | EF41 9/6               | PCF801 8/9  | UBC41 6/9            | OC71 3/6                |
| 6X4 3/6                                                                                                       | DAF91 3/9   | EF80 4/9               | PCF802 9/6  | UBF80 6/-            | OC72 4/9                |
| 6X5GT 5/9                                                                                                     | DAF96 6/-   | EF85 5/-               | PCF805 9/9  | UBF89 5/9            | OC75 5/9                |
| 7B6 10/9                                                                                                      | DCC90 7/-   | EF86 6/3               | PCF806 11/6 | UBL21 9/-            | OC81 3/6                |
| 7B7 7/-                                                                                                       | DF33 7/9    | EF89 5/-               | PCF808 11/3 | UC92 5/-             | OC81D 3/6               |
| 705 12/-                                                                                                      | DF91 2/9    | EF91 3/6               | PCL82 6/9   | UCC84 7/9            | OC82 5/9                |
| 7C6 6/9                                                                                                       | DF96 6/-    | EF92 3/8               | PCL83 8/6   | UCC85 6/6            | OC82D 5/-               |
| 7H7 5/6                                                                                                       | DH77 4/-    | EF97 7/6               | PCL84 7/-   | UCF80 8/3            | OC170 5/-               |

## READERS RADIO

85 Torquay Gardens, Redbridge, Ilford, Essex. 01-550

Postage on 1 valve 9d. extra. On 2 valves or more, postage 6d, per valve extra.

Any Parcel Insured against Damage in Transit 6d. extra.



## Radio Valves P.6

A Phillips Paperback

The Radio Servicing Series comprises six books based on "From the Electron to the Superhet," by J. Otte, F. Slaverda and C. J. Willigan. 126 pp. 90 illustration. 10s 6d net, 11s 3d by post,

#### **Short-Wave Listening**

J. Vastenhoud.

This easily understood book is intended as a guide for the benefit of the increasingly large numbers of regular listeners to short-wave ransmitting stations and also for radio amateurs who are interested in short-wave listening, and fully covers the many problems and possibilities of the subject, ranging from interference to DX clubs. 112 pp. 33 illustration and 4 plates. 12s 6d net, 13s 5d by post.

#### Foundations of Wireless

M. G. Scroggie, B.Sc., F.I.E.E.

Seventh Edition.

This standard work covers the whole basic theory and, starting from the most elementary principles and assuming no previous knowledge on the reader's part, deals with receivers, transmitters, amplification valves, transistors, aerials, power supplies and transmission lines. The treatment of frequency changers has been brought into line with modern practice, while common-grid and cascode v.h.f. amplifiers, e.h.t. generators and transistor d.c. voltage raisers are also covered. 388 p.p. 278 diagrams. 21s net, 22s 5d by post.

obtainable from all booksellers

ILIFFE BOOKS LTD DORSET HOUSE STAMFORD STREET S.E.I

## PLOGICA

THE "WIRELESS WORLD" DIGITAL COMPUTER USES HUNDREDS OF SEMICONDUCTOR DEVICES. THE DESIGNER KEPT THE COST OF THIS PROJECT AT AN ECONOMICAL LEVEL BY THE USE OF THE FOLLOWING SEMICONDUCTORS & COMPONENTS.

Germanium switching transistors 2G371/D1476 @ 9d. each 60 volt Silicon switching transistors 2S301C @ 2/- ,, Silicon switching diodes IS130 @ 4\dd. ,, @ 2/- .. @ 4½d. .. @ 2d. ., Miniature & watt carbon film resistors

t's LOGICAL to write, call, or telephone for further details. The prices quoted are for quantities over 100 pieces.

SPECIFIED FOR USE IN WIRELESS WORLD DIGITAL COMPUTER

#### BRANDED SEMICONDUCTORS-ex-STOCK DELIVERY 011 0011

| ACI28    | 4/-   | BFY51- | 9/6  | OC44   | 3/-   | ZNZ160   | 14/9 |
|----------|-------|--------|------|--------|-------|----------|------|
| ACI07    | 14/6  | BFY52  | 12/- | OC45   | 3/-   | 2N2926   | 3/9  |
| AAYII    | 2/-   | BSY27  | 9/   | OC71   | 3/6   | 2N3826   | 8/-  |
| AFZ12    | 12/-  | BSY95A | 5/-  | OC72   | . 4/6 | ST140    | 3/-  |
| AFI02    | 24/-  | BUYII  | 15/~ | OC73   | 3/-   | ST141    | 5/-  |
| AFII4    | - 6/- | BY100  | 5/-  | OC75   | 5/-   |          |      |
| AFI15    | 6/-   | OA5    | 3/-  | OC81   | 3/-   |          |      |
| AF! 16 ' | 6/-   | OAIO   | 3/-  | OC82   | 4/6   | Many     |      |
| AFI17    | 5/    | OA70   | 1/6  | OC83   | 4/-   | other    |      |
| AFI18    | 9/    | QA79   | 1/6  | OC170  | 4/-   |          |      |
| AFI39    | 15/-  | OA81   | 1/6  | OC205  | 10/-  | types    |      |
| AFI86    | 17/6  | OA95   | 1/6  | 2N385A | 15/-  | stocked  |      |
| BC108    | 5/    | OA200  | 4/   | 2N696  | 9/6   | quantity |      |
| BC109    | 6/-   | OA202  | 4/   | 2N706  | 4/    |          |      |
| BCY34    | 7/-   | OC28   | 15/  | 2N1132 | 19/6  | prices   |      |
| BFY50    | 12/-  | OC35   | 12/- | 2N2147 | 17/-  | quoted.  |      |
|          |       |        |      |        |       |          |      |

Our retail catalogue lists hundreds of stock semiconductor devices and electronic components—Send S.A.E. to us now. Post and packing 9d. per order.

## L.S.T. COMPONENTS 23 NEW RD. BRENTWOOD ESSEX (Telephone: Brentwood — 7904)



We supply B.A. Screws, etc. in brass, steel, stainless, phosphor bronze and nylon to laboratories throughout the Common-

We can also offer early delivery for many sizes of screws, etc. with Metric Threads.

Please send for List W9/65 (WW)

## WALKER-SPENCER COMPONENTS LTD.

5, High Street, Kings Heath, Birmingham, 14.

Telephone: (021 for STD) HIGHBURY 3155 (Sales)

## 1N 914

DIFFUSED SILICON COMPUTER DIODE

VR=75V, 75mA core, 225mA peak, 500mA surge, 4pF at VR=O trr=4ns max. (10mA IF, 6V VR recover to ImA)

trr=8ns max. (10mA IF, 10mA IR recover to ImA)

Forward Recovery Voltage=2.5V (50mA peak square wave).

VERY LOW PRICES: 1-99

μS P.W.

1/10 10ns rise time 1/3 100 up

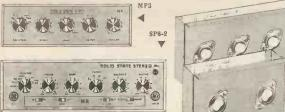
5-100 Kc/s repetition rate)

Large quantities quickly available at even lower pricesask us for quotation.

Electronits Ltd., 275/281 King Street, London, W.6. Tel:RIV 2960

NEW SOLID STATE HIGH FIDELITY EQUIPMENT BRITISH MADE from DINSDALE—each unit or system will compare favourably with other POWER AMPLIFIERS - PRE-AMPLIFIERS - POWER SUPPLIES

professional equipment selling at much higher prices. Brief details are below:—



| 600                                                                                                                                                                                                                                                                                                                                                                                                                                                                                                                                                                                                                                                                                                                                                                                                                                                                                                                                                                                                                                                                                                                                                                                                                                                                                                                                                                                                                                                                                                                                                                                                                                                                                                                                                                                                                                                                                                                                                                                                                                                                                                                            | 6         |
|--------------------------------------------------------------------------------------------------------------------------------------------------------------------------------------------------------------------------------------------------------------------------------------------------------------------------------------------------------------------------------------------------------------------------------------------------------------------------------------------------------------------------------------------------------------------------------------------------------------------------------------------------------------------------------------------------------------------------------------------------------------------------------------------------------------------------------------------------------------------------------------------------------------------------------------------------------------------------------------------------------------------------------------------------------------------------------------------------------------------------------------------------------------------------------------------------------------------------------------------------------------------------------------------------------------------------------------------------------------------------------------------------------------------------------------------------------------------------------------------------------------------------------------------------------------------------------------------------------------------------------------------------------------------------------------------------------------------------------------------------------------------------------------------------------------------------------------------------------------------------------------------------------------------------------------------------------------------------------------------------------------------------------------------------------------------------------------------------------------------------------|-----------|
| 9 9                                                                                                                                                                                                                                                                                                                                                                                                                                                                                                                                                                                                                                                                                                                                                                                                                                                                                                                                                                                                                                                                                                                                                                                                                                                                                                                                                                                                                                                                                                                                                                                                                                                                                                                                                                                                                                                                                                                                                                                                                                                                                                                            | MPA25     |
| And the second s | MPA 12+12 |

| COMPRISING                                          | SYSTEM   |
|-----------------------------------------------------|----------|
| 5 watt mono for 3 to 5 ohm<br>speakers              | £10.3.0  |
| 12 watt mono for 3 to 5 ohm speakers.               | £13.17.6 |
| 12 watt mono for 12 to 16 ohm speakers.             | £14.12.6 |
| 24 watt mono two channel for 12 to 16 ohm speakers. | £20.15.0 |
| 20 watt mono/stereo for 12 to 16 ohm speakers.      | £24.0.0  |
| 24 watt mono/stereo for 3 to<br>5 ohm speakers.     | £26.15.0 |
| 40 watt mono/stereo for 7½ to 16 ohm speakers.      | £29.10.0 |



VHF FM TUNER 87/105 Mc/s Transistor Superhet. Geared tuning. Terrific quality and sensitivity. For valve or transistor amplifiers. 4 x 3 x 21 in. Complete with dial plate. 5 Mullard Transistors, Plus 4. Diodes, (Cabinet Assembly 20/- extra).

TOTAL COST £6.19.6 P.P. 2/6

FM STEREO DECODER

COMPETE FULLY ILLUSTRATED

BROCHURE FREE ON REQUEST.



7 Mullard Transistors, Printed Circuit Design with Stereo Indicator. For use with any valve or transistor FM. Uses pot cores to Mullard design and ger, and silicon transistors. As used by B.B.C. and G.P.O. Complete Kit Price £5.19.6 P.P. 2/-

BUILD A QUALITY RECORDER



3-speed version using "363" decks. TWO-TRACK. Deck £10/10/-. Martin Amplifier, £14/19/6. Cabinet and speaker, 7 gns. Complete kits with FREE 7in. 1,200ft. tape, spare spool. Today's Value

# FOUR-TRACK. Deck £13/10/s. 27 gns. P.P. 15/-# FOUR-TRACK. Deck £13/10/s. Cabinet and speaker 7 gns. Complete kits with FREE 7in. 1,200ft. tape, spare spool. Today's

value £50.

30 gns. P.P. 15/-

MW/LW QUALITY TRANSISTOR RADIO TUNER



Fully tunable superhet with excellent sensitivity and selectivity. Output up to ½ volt peak. Complete with front panel, etc. 9 volt operated. For use with any amplifier or tape recorder.

TOTAL COST

£3.19.6 P.P. 2/6

#### TOURMASTER TRANSISTOR CAR RADIO British Made



SYSTEM

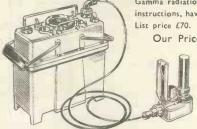
A

14

T-Transition MW/LW Car Radio. 12 volt operated, 3 watt output. Push-button wavechange. RF stage. Supplied built, boxed, ready to use with Speaker and Baffle. Car fixing kit and manufacturers' current guarantee. Special Bargain offer. Buy Now!
LIST PRICE 15 GNS.
P.P. 4/6

Push-button version £7.19.6 £11/19/6. P.P. 4/6.

#### PORTABLE GEIGER COUNTERS FOR MEASUREMENT OF RADIO-ACTIVITY



Gamma radiation. Supplied complete with instructions, haversack, cables and probe.

Our Price £4.19.6 p.p. 10/-

\* Ever Ready Batteries for above (2 x 150 volt required). 15/- pair.

BRAND NEW

HEART'S RABIO LTD

QUARTZ CRYSTALS HC6U sub-min. . . . . . 20/-22/6

NUMICATORS Mullard Z520M with base .... Hivac YN3 wire leads. 931A photo mult. with base... Z801u Tube ..... 15/-

SALFORD 193A XTAL CHECKER

110/250v A.C. In new condition. £12.10.0 plus carriage 10/-

TRANSISTORS AND SEMICONDUCTOR DEVICES We have the LARGEST RANGE OF OVER 650 TYPES

- \* Ist GRADE STOCKS
- \* COMPETITIVE PRICES
- \* FULLY GUARANTEED

SEND FOR FREE LIST No. 36 Also 24-PAGE ILLUSTRATED BROCHURE LISTING 2,000
DEVICES with data and circuits including VALVES AND
QUARTZ CRYSTALS. 1/- Post Paid.

(SILICON CONTROLLED RECTIFIERS) SCR's 1 amp. Series (wire ends): 50 100 200 350 p.i.v. p.i.v. p.i.v. p.i.v. 5/- 5/- 5/- 9/6
3 amp. Series (stud m 50 100 200 p.i.v. p.i.v. p.i.v. p.i.v. p.i.v. p.i.v. p.i.v. 200 p. p.i.v. 11/6 p.i.v. 12/6 10/ounting): 350 400\* p.l.v. 11/8 p.i.v. p.i.v. 12/6 ounting 300 p.i.v. 400 p.i.v.° 15/- 17/6 200 p.i.v. 13/6

BUILD THESE PW/PE DESIGNS EXPLORER (less chassis) ...... 79/6 Or with drilled chassis . 99/6 MULTI-BAND SUPERHET ..... £9/9/-42/6 PHOTO FLASH SLAVE UNIT .... SOLID STATE IGNITION £6/19/6 TRANSFILTER, PORTABLE . £6/6/-SWITCHED F.M. TUNER ..... (Post and Packing 2/6 extra any type)

MAYFAIR PORTABLE

Designed by

L. W. Roche



ELECTRONIC

- ORGAN COMPONENTS



1967 EDITION. 225 PAGES. 6,000 ITEMS. 1,000 ILLUSTRATIONS.

- ★ 20 pages of transistors and emi-conducto devices, Valves and Crystals.
- ★ 150 pages of components and equipment.
- ★ 50 pages of microphones, decks and Hi-Fi

The most COMPREHENSIVE-CONCISE-CLEAR COMPONENTS CATA-LOGUE in GT. BRITAIN. Complete with 10/- worth DISCOUNT VOUCH-ERS. FREE WITH EVERY Send today 8/6 PAID



**303 EDGWARE ROAD** LONDON, W.2

WE CAN SUPPLY FROM STOCK MOST OF THE PARTS SPECIFIED ON CIRCUITS IN THIS MAGAZINE. SEND LIST FOR QUOTATION. PHONE 01-723 1008/9 OPEN MOM.-SAT. 9 s.m.-6 p.m. THURS. 9 a.m.-1 p.m.-

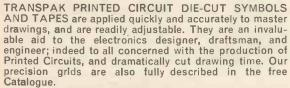
Name\_

# **AVAILABLE**

## TRANSPAK CATALOGUE

**OF PRESSURE SENSITIVE** PRINTED CIRCUIT

DIE CUT SYMBOLS AND TAPES



## SEND FOR YOUR FREE COPY

| Please send new, illustrated, | TRANSPAK | PRINTED |
|-------------------------------|----------|---------|
| CIRCUIT Catalogue.            |          |         |

Address



CHART-PAK LIMITED STATION ROAD, DIDCOT, BERKS

## transistor television receivers

T. D. Towers, M.B.E., M.A., B.Sc., M.I.E.E., A.M.I.E.R.E.

This book covers virtually every aspect of transistors in television receivers, with examples drawn from the United Kingdom, U.S.A., France, Germany, Russia and Japan. Although transistor sets may never entirely displace valve operated, mains-driven, large screen sets, for personalportable sets the transistor has no rival.

194 pp. 188 illustrations. 55s net 56s 3d by post.

For the designer, and the interested serviceman, this is a book packed with information.

RADIO AND ELECTRICAL RETAILING

'He (the author) has done the job so thoroughly that his book—the first in the field—is likely to remain first in the field for quite a while.' MUSIC TRADES REVIEW

"... gives the reader a clear perspective of the subject and provides an important chapter on servicing methods."

ELECTRICAL AND RADIO TRADING

available from leading booksellers

## ILIFFE BOOKS LTD

Dorset House, Stamford St., London, S.E.I.

## BENTLEY ACOUSTIC ORPORATION

38 CHALCOT ROAD, CHALK FARM, LONDON, N.W.1 THE VALVE SPECIALISTS Telephone PRIMROSE 9090 47 NORFOLK ROAD, LITTLEHAMPTON, SUSSEX. Littlehampton 2043

Please forward all mail orders to Littlehampton ALL GOODS LISTED BELOW IN STOCK

| OA2 5/-                                                                                                              | 10C1 9/-                                                                                                        | E30CC 38/-                                                                                                               | EY81 7/-<br>EY88 9/-                                                                                               | TP2620 7/6<br>TY86F11/10                                                                                                                      | BCY10 5/-<br>BCY12 5/-                                                                                   |
|----------------------------------------------------------------------------------------------------------------------|-----------------------------------------------------------------------------------------------------------------|--------------------------------------------------------------------------------------------------------------------------|--------------------------------------------------------------------------------------------------------------------|-----------------------------------------------------------------------------------------------------------------------------------------------|----------------------------------------------------------------------------------------------------------|
| OB2 6/-                                                                                                              | 10C2 12/-                                                                                                       | E83F 24/                                                                                                                 | EV88 9/-                                                                                                           | TP2620 7/6<br>TY86F11/10                                                                                                                      | BCV12 5/-                                                                                                |
| OZ4GT 4/3                                                                                                            | 10D2 11/8                                                                                                       | E88CC 12/-                                                                                                               | EVSA 9/8                                                                                                           | U12/14 7/6                                                                                                                                    | BCY33 5/                                                                                                 |
| 1A5 5/-                                                                                                              | 10F1 9/9                                                                                                        | E180CC, 8/-                                                                                                              | EY84 9/6<br>EY86 5/9                                                                                               | U16 15/-                                                                                                                                      | BCY33 5/<br>BCY34 5/                                                                                     |
| 1 4 7 6 7 7 7 7                                                                                                      |                                                                                                                 | B180F 17/6                                                                                                               | EY87 5/9                                                                                                           | U16 15/-<br>U18/20 6/6                                                                                                                        | BCY38 5/-                                                                                                |
| 1A7GT 7/6                                                                                                            |                                                                                                                 |                                                                                                                          |                                                                                                                    | 015/20 0/0                                                                                                                                    | DCESO SI-                                                                                                |
| - IC5 4/9                                                                                                            | 10F9 9/-                                                                                                        | EA50 1/6                                                                                                                 | EY88, 7/6                                                                                                          | U19 40/-                                                                                                                                      | BCY39 5/-                                                                                                |
| 1H5GT 7/-                                                                                                            | 10F18 9/-                                                                                                       | EA76 18/-                                                                                                                | EY91 3/-                                                                                                           | U22 6/9                                                                                                                                       | BFY50 5/-                                                                                                |
| 1L4 2/6                                                                                                              | 10P13 12/-                                                                                                      | EABCR0 5/9                                                                                                               | EZ40 8/~                                                                                                           | U25 11/-                                                                                                                                      | BFY51 5/-                                                                                                |
| 1N5GT 7/9                                                                                                            | 10P14 13/-                                                                                                      | EAC91 3/3<br>EAF42 7/6                                                                                                   | EZ41 6/6                                                                                                           | U28 8/6                                                                                                                                       | BFY52 5/-                                                                                                |
| 184 4/9                                                                                                              | 12A6 . 5/-                                                                                                      | EAF42 7/6                                                                                                                | EZ80 3/9                                                                                                           | U31 6/3                                                                                                                                       | BFZ12 7/6                                                                                                |
| 1T4 2/6                                                                                                              | 12AC8 8/-                                                                                                       | EB41 4/9                                                                                                                 |                                                                                                                    | U33 18/6                                                                                                                                      | BF163 4/-                                                                                                |
|                                                                                                                      |                                                                                                                 | EB91 2/3                                                                                                                 | FC4 12/6                                                                                                           |                                                                                                                                               | BY100 3/6                                                                                                |
|                                                                                                                      | 12AD6 9/-<br>12AE6 7/6                                                                                          | EBC33 6/-                                                                                                                | FC4 12/6<br>GZ33 12/6                                                                                              | U35 .16/6<br>U37 34/11                                                                                                                        | BY234 4/-                                                                                                |
| 1U5 5/3<br>2D21 5/6                                                                                                  | 12AT6 4/6                                                                                                       | 1211/202 0/                                                                                                              | 0200 1270                                                                                                          | VIAC 1510                                                                                                                                     | BY238 4/-                                                                                                |
|                                                                                                                      | 12AT6 4/6                                                                                                       | EBC41 7/3                                                                                                                | GZ34, 10/-                                                                                                         | U45 15/6                                                                                                                                      |                                                                                                          |
| 3A4 3/6                                                                                                              | 12AU6 4/9                                                                                                       | EBC81 6/3                                                                                                                | GZ37 14/6                                                                                                          | U76 416                                                                                                                                       | BYZ13 7/6                                                                                                |
| 3A5 8/-                                                                                                              | 12AV6 5/9                                                                                                       | EBF80 _5/9                                                                                                               | JEABC80 9/3                                                                                                        | U191 10/-                                                                                                                                     | CG12E 4/-                                                                                                |
| 3B7 5/-                                                                                                              | 12BA6 5/-                                                                                                       | EBF83 7/-                                                                                                                | HL41DD.                                                                                                            | U281 8/9                                                                                                                                      | GET103 4/6                                                                                               |
| 3D6 3/9                                                                                                              | 12BE6 5/3                                                                                                       | EBF89 5/9                                                                                                                | 19/6                                                                                                               | U282 12/3                                                                                                                                     | GET113 5/-                                                                                               |
| 3Q4 5/3                                                                                                              | 12BH7 6/-<br>12E1 17/6                                                                                          | EBL21 10/3                                                                                                               | HL42DD 8/-                                                                                                         | U301 - 12/6                                                                                                                                   | GET116 12/-<br>GET118 7/6                                                                                |
| 3Q5GT 6/6                                                                                                            | 12E1 17/6                                                                                                       | Terriso A12                                                                                                              | J1N309 26/6                                                                                                        | 11329 84-                                                                                                                                     | GET118 7/6                                                                                               |
| 384 4/9                                                                                                              | 12J7GT 6/6<br>12K5 8/-                                                                                          | EC54 6/-                                                                                                                 | J1N309 26/6<br>HVR2 8/9                                                                                            | U329 9/-<br>U403 6/6                                                                                                                          | GET119 7/6                                                                                               |
| 384 4/9<br>5R4GY 8/9                                                                                                 | 12K5 8/-                                                                                                        | EU86 11/6                                                                                                                | HVR2 8/9<br>HVR2A 8/9                                                                                              | U404 6/-                                                                                                                                      | GET57312/6                                                                                               |
| 2114G 109                                                                                                            | 12K7GT 3/6                                                                                                      |                                                                                                                          | HVNSA OJE                                                                                                          |                                                                                                                                               |                                                                                                          |
| 5U4G 4/9                                                                                                             | 12K7GT 3/6                                                                                                      | EC88 10/6                                                                                                                | KT33C 19/6                                                                                                         | U801 18/-                                                                                                                                     | GET58712/6                                                                                               |
| 5V4G 8/-                                                                                                             | 12K8GT 7/9                                                                                                      | EC91 4/-                                                                                                                 | KT36 29/1                                                                                                          | U4020 6/-                                                                                                                                     | GET887 7/6                                                                                               |
| 5Y3GT 5/-                                                                                                            | 12Q7GT 3/6                                                                                                      | HC92 6/6                                                                                                                 | KT41 19/6                                                                                                          | UABC80 5/3<br>UAF42 7/9                                                                                                                       | GET889 7/6                                                                                               |
| 5Z3 7/6                                                                                                              | 128A7GT6/9                                                                                                      | ECC32 4/6                                                                                                                | KT61 12/-                                                                                                          | UAF42 7/9                                                                                                                                     | CET090 7/6                                                                                               |
| 5Z4G 7/6                                                                                                             | 128K7 3/-                                                                                                       | ECC33 29/1                                                                                                               | KT63 4/-                                                                                                           | UB41 10/6                                                                                                                                     | -GET896 7/6                                                                                              |
| 6 A S G 7/8                                                                                                          | 12807GT8/-                                                                                                      | ECC34 29/6                                                                                                               | KT66 18/8                                                                                                          | 11BC41 6/6                                                                                                                                    | GET896 7/6<br>GET897 7/6<br>GET898 7/6                                                                   |
| 6AG5 2/6                                                                                                             | 19AUD 5/-                                                                                                       | ECC35 4/9                                                                                                                | KT88 27/6                                                                                                          | UBC81 6/6                                                                                                                                     | GET898 7/6                                                                                               |
| 6AG7 5/9                                                                                                             | 19AQ5 5/-<br>20D1 10/-                                                                                          | ECC40 9 6                                                                                                                | KTW61 4/2                                                                                                          |                                                                                                                                               | MAT100 7/9                                                                                               |
| 6AG7 5/9<br>6AK5 4/9                                                                                                 | 20D4 20/5                                                                                                       | ECC81 3/6                                                                                                                | KTW61 4/3<br>KTW62 12/6                                                                                            | UBF89 5/8<br>UBF89 5/9                                                                                                                        | MAT101 8/6                                                                                               |
| 6AM4 16/6                                                                                                            | 20F2 11/6                                                                                                       | ECC82 4/6                                                                                                                | KTW63 4/-                                                                                                          | UBL21 9/-                                                                                                                                     | MAT120 7/9                                                                                               |
| 6AQ5 4/9                                                                                                             | 20F2 11/6<br>20L1 13/-                                                                                          | ECC82 4/6<br>ECC83 4/6                                                                                                   | MILL DOLO                                                                                                          | UC92 5/6                                                                                                                                      | MAT121 8/6                                                                                               |
| 6AQ5 4/9                                                                                                             | 20 L1 13/-                                                                                                      | 10 COS 410                                                                                                               | MHLD612/6                                                                                                          |                                                                                                                                               | OA5 540                                                                                                  |
| 6AT6 3/9                                                                                                             | 20P1 17/6                                                                                                       | ECC84 5/6                                                                                                                | MU14 4/-                                                                                                           | UCC84 B/-                                                                                                                                     | OA5 5/8                                                                                                  |
| 6AU6 5/6                                                                                                             | 20P3 15/-                                                                                                       | ECC85 5/-                                                                                                                | N78 38/4                                                                                                           | UCC85 6/6                                                                                                                                     | OA10 6/6                                                                                                 |
| 6AV6 5/-                                                                                                             | 20P4 16/-                                                                                                       | ECU88 7/-                                                                                                                | N339 . 25/-                                                                                                        | UCF80 8/3                                                                                                                                     | OA70 3/-                                                                                                 |
| 6B8G 2/6                                                                                                             | 20P5 16/-                                                                                                       | ECC189 9/-                                                                                                               | PABC80 7/6                                                                                                         | UCH21 9/-                                                                                                                                     | OA73 3/-                                                                                                 |
| 615.16 4/6                                                                                                           | 25 A B G 7/8                                                                                                    | ECC807 19/9                                                                                                              | PC86 5/6                                                                                                           | UCH42 8/6                                                                                                                                     | UA79 3/-                                                                                                 |
| 6 B E6 4/3                                                                                                           | 25L6 4/9                                                                                                        | ECF80 7/-                                                                                                                | PC88 8/6                                                                                                           | UCH81 6/-                                                                                                                                     | OA81 2/-                                                                                                 |
| .6BH6 6/6                                                                                                            | 25L6 4/9<br>25Y5G 8/6                                                                                           | ECF82 6/9                                                                                                                | PC88 8/6<br>PC95 6/9                                                                                               | UCL82 · 7/-                                                                                                                                   | OA85 3/-                                                                                                 |
| 6BJ6 2/-                                                                                                             | 25Z4G 6/3                                                                                                       | ECF86 8/6                                                                                                                | PC97 5,9                                                                                                           | UCL83 8/9                                                                                                                                     | OA86 4/-                                                                                                 |
| 6BJ6 7/-<br>6BQ7A 7/-                                                                                                | 25Z6 8/6                                                                                                        | ECF804 24/9                                                                                                              | PC900 8/-                                                                                                          | UF41 7/9                                                                                                                                      | OA90 3/-                                                                                                 |
| 6BR7 9/-                                                                                                             | 30C15 10/8                                                                                                      | ECH21 9/6                                                                                                                | PCC84 5/6                                                                                                          | UF42 4/9                                                                                                                                      | OA91 3/-                                                                                                 |
| 6BR8 8/-                                                                                                             | 30C17 11/6                                                                                                      | ECH35 6/-                                                                                                                | PCC85 6/9                                                                                                          | UF80 8/9                                                                                                                                      | OA95 2/-                                                                                                 |
| 6B87 16/6                                                                                                            | 30C18 9/6                                                                                                       | ECH42 8/9                                                                                                                | PCC88 10/8.                                                                                                        | UF85 7/3                                                                                                                                      | OA182 3/-                                                                                                |
|                                                                                                                      | 30F5 99                                                                                                         | ECH81 5/-                                                                                                                | PCC89 9/9                                                                                                          | UF86 9/-                                                                                                                                      | OA200 3/-                                                                                                |
| 6BW6 7/-<br>6BW7 5/-                                                                                                 | 30FL1 13/-                                                                                                      | ECH83 7/-                                                                                                                | PCC189 8/3                                                                                                         | UF89 5/8                                                                                                                                      | OA202 2/-                                                                                                |
| 6BZ6 6/-                                                                                                             | 30FL12 13/-                                                                                                     | ECH84 6/6                                                                                                                | PCF80 6/8                                                                                                          | UL41 8/9                                                                                                                                      | OA210 9/8                                                                                                |
| 6C9 10/9                                                                                                             | 30FL13 6/-                                                                                                      | EUL80 6/-                                                                                                                | PCF82 6/-                                                                                                          | UL41 8/9<br>UL46 9/6                                                                                                                          | OA211 13/6                                                                                               |
| 6CD6G 19/6                                                                                                           | 30 PL14 11/-                                                                                                    | ECL82 6/3                                                                                                                | PCF84 8/-                                                                                                          | UL84 5/8                                                                                                                                      | OAZ20012/-                                                                                               |
| OCTION 19/6                                                                                                          | 301 114 11/-                                                                                                    | ECLO2 0/0                                                                                                                | PCF54 0/-                                                                                                          |                                                                                                                                               | O A # 2000 12/-                                                                                          |
| 6CE 6 6/-                                                                                                            | 30L15 12/-                                                                                                      | ECL83 9/-                                                                                                                | PCF96 8/-                                                                                                          | UM80 5/-                                                                                                                                      | OAZ202 9/-                                                                                               |
| 6CW4 12/-                                                                                                            | 30L17 12/-                                                                                                      | ECL84 12/-                                                                                                               | PCF800 10/6                                                                                                        | URIC 6/6                                                                                                                                      | OAZ203 9/6                                                                                               |
| 6D3 7/6                                                                                                              | 30P4 11/6                                                                                                       | ECL85 11/-                                                                                                               | PCF801 8/6                                                                                                         | UU8 16/6                                                                                                                                      | OAZ204 9/-                                                                                               |
| 6E5 9/6                                                                                                              | 30P4MR                                                                                                          | ECL86 7/9                                                                                                                | PCF802 9/8                                                                                                         | UYIN 10/3                                                                                                                                     | OAZ210 7/-<br>OC19 25/-                                                                                  |
| 6F1 9/6                                                                                                              | 13/-                                                                                                            | ECLL800                                                                                                                  | PCF805 9/6                                                                                                         | UY21 9/-1<br>UY41 5/8                                                                                                                         | OC19 25/-                                                                                                |
| # 6F6G 4/-                                                                                                           | 30P12 9/-                                                                                                       | . 23/9                                                                                                                   | PCF806 11/6                                                                                                        | UY41 . 5/8                                                                                                                                    | 0022 5/-                                                                                                 |
|                                                                                                                      | 30P19 10/-                                                                                                      | EF22 6/6                                                                                                                 | PCF808 11/-<br>PCL81 9/-                                                                                           | UY85 4/9                                                                                                                                      | OC23 7/-                                                                                                 |
| 6F18 7/6                                                                                                             | 30PL1 12/9                                                                                                      | EF36 3/-                                                                                                                 | PCL81 9/-                                                                                                          | VP4 14/6                                                                                                                                      | OC25 7/-                                                                                                 |
| 6F23 8/-                                                                                                             | 30PL13 13/3                                                                                                     | EF37A 7/-                                                                                                                | PCL82 6/3                                                                                                          | VR105 5/-                                                                                                                                     | OC26 5/-                                                                                                 |
| 6F24 10/-                                                                                                            | 30PL14 13/3                                                                                                     | EF39 5/-                                                                                                                 | PCL83 8/6                                                                                                          | VR150 5/-                                                                                                                                     | OC28 5/-                                                                                                 |
| 6F25 10/-                                                                                                            | 30PL15 13/6                                                                                                     | EF40 8/9                                                                                                                 | PCL84 7/-                                                                                                          | W78 2/8                                                                                                                                       | OC29 16/6                                                                                                |
| 6J5G 3/9                                                                                                             | 35L6GT 6/3<br>35W4 4/6                                                                                          | EF41 9/-                                                                                                                 | PCT-85 8/8                                                                                                         | W81M 8/-                                                                                                                                      | OC30 8/-                                                                                                 |
| 616 3/-                                                                                                              | 35 W4 4/6                                                                                                       | EF42 3/6                                                                                                                 | PCL86 8/-                                                                                                          | W107 10/6                                                                                                                                     | OC35 10/-                                                                                                |
| 6J7G 4/9                                                                                                             | 3523 10/-                                                                                                       | EF'50 2/6                                                                                                                | PEN45 7/-                                                                                                          | W729. 10/-                                                                                                                                    | OC36 10/-                                                                                                |
| 6K7G 1/3                                                                                                             | 35Z4GT 4/6                                                                                                      | EF84 6/-                                                                                                                 | REN45DD                                                                                                            | X61 6/-                                                                                                                                       | OC41 5/-                                                                                                 |
| 6K8G 3/-                                                                                                             | 35Z5GT 5/8                                                                                                      | EF73 5/-                                                                                                                 | 19/6                                                                                                               | X61met 12/-                                                                                                                                   | OC42 6/9                                                                                                 |
| 6K8GT 7/6                                                                                                            | 50B5 6/3                                                                                                        | EF80 4/6                                                                                                                 | PENERS OR                                                                                                          | X65 5/8                                                                                                                                       | OC43 12/8                                                                                                |
| 6K8GT 7/6<br>6K25 24/-                                                                                               | 50C5 5/9                                                                                                        | EF73 5/-<br>EF80 4/8<br>EF83 9/9                                                                                         | PEN453DD                                                                                                           | X65 5/6<br>X66 7/6                                                                                                                            | OC44 3/-                                                                                                 |
| 6L1 10/-                                                                                                             | 50L6GT 6/-                                                                                                      | EF85 4/6                                                                                                                 | 19/6                                                                                                               | X76M 7/9                                                                                                                                      | OC44PM 8/3                                                                                               |
|                                                                                                                      | 70 001001 0/-                                                                                                   |                                                                                                                          |                                                                                                                    |                                                                                                                                               | OC45 2/6                                                                                                 |
| 6L6 7/6                                                                                                              | 72 6/6                                                                                                          | EF86 6/3                                                                                                                 | PENDD                                                                                                              | ¥63 5/-                                                                                                                                       | 0045 2/6                                                                                                 |
| 6L7GTM 5/8                                                                                                           | 85A2 8/6                                                                                                        | EF89 4/9                                                                                                                 | 4020 17/8                                                                                                          | TRAN-                                                                                                                                         | OC45M 8/-<br>OC46 3/-                                                                                    |
| 6L18 7/8                                                                                                             | 150B2 14/6                                                                                                      | EF91 33<br>EF92 2/6                                                                                                      | PFL200 13/6                                                                                                        | SISTORS                                                                                                                                       | OC46 3/-                                                                                                 |
| 6L19 19/-                                                                                                            | 807 11/9                                                                                                        |                                                                                                                          | PL33 9/-                                                                                                           | & DIODES                                                                                                                                      | OC65 22/6                                                                                                |
| 6LD20 6/6                                                                                                            | 5763 10/-                                                                                                       | EF97 8/-                                                                                                                 | PL36 9/-<br>PL38 19/9                                                                                              | AA129 8/-<br>AC107 3/6                                                                                                                        | OC66 25/-                                                                                                |
| 6N7GT 7/-                                                                                                            | ACSPENDD                                                                                                        | EF98 9/-                                                                                                                 | PL38 19/9                                                                                                          | AC107 3/6                                                                                                                                     | OC70 3/-                                                                                                 |
| 6P1 12/-                                                                                                             | 19/6                                                                                                            | EF183 6/3                                                                                                                | PL81 6/9                                                                                                           | AC113 7/-                                                                                                                                     | OC71 2/6                                                                                                 |
| 6P28 25/-                                                                                                            | AC/VP211/-                                                                                                      | EF184 5/9<br>EF804 20/5                                                                                                  | PL82 5/9                                                                                                           | AC126 2/6                                                                                                                                     | OC72 2/6                                                                                                 |
| 6Q7G 5/-                                                                                                             | AC/TH110/~                                                                                                      | EF804 20/5                                                                                                               | PL83 6/-                                                                                                           | AC127 2/-                                                                                                                                     | OC73 16/-                                                                                                |
| 6Q7GT 8/9                                                                                                            | AC/TH110/<br>AZI 8/-<br>AZ31 7/9                                                                                | EH90 7 6<br>EK32 5/9                                                                                                     | PL84 6/3<br>PL500 13/6                                                                                             | AC128 2/-                                                                                                                                     | OC74 8/-                                                                                                 |
| 6R7G 5/6                                                                                                             | AZ31 7/9                                                                                                        | EK32 '5/9                                                                                                                | PL500 13/6                                                                                                         | AC154 8/-                                                                                                                                     | OC75 2/-                                                                                                 |
| 6SG7 7/9                                                                                                             | AZ41 6/6                                                                                                        | EL32 3/-                                                                                                                 | PM84 9/3                                                                                                           | AC156 4/-                                                                                                                                     | OC76 3/-                                                                                                 |
| 68J7GT 5/-                                                                                                           | CY31 6/6                                                                                                        | EL33 12/-                                                                                                                | PX4 14 -                                                                                                           | AD140 10/6                                                                                                                                    | OC77 4/-                                                                                                 |
| 68K7GT 4/6                                                                                                           | DAF91 3/3                                                                                                       | EL34 9/6                                                                                                                 | PY31 6/6                                                                                                           | AD149 10/6                                                                                                                                    | OC78 3/-                                                                                                 |
| 68L7GT 4/9                                                                                                           | DAP96 6/-                                                                                                       | EL36 '8/9                                                                                                                | PY32 8/6                                                                                                           | AF102 18/-                                                                                                                                    | OC81 2/3                                                                                                 |
| 68N7GT 4/6                                                                                                           | DD4 10/6                                                                                                        | EL41 8/-                                                                                                                 | PV33 8/6                                                                                                           | AF114 4/-                                                                                                                                     | OC81D 2/3                                                                                                |
| 6U4GT 9/8                                                                                                            | DF66 15/-                                                                                                       | EL42 7/6                                                                                                                 | PV80 5/-                                                                                                           | AF116 25-                                                                                                                                     | OC81M 5/-                                                                                                |
| 6U5G 5/-                                                                                                             | DF96 6/-                                                                                                        | ET 63 0/_                                                                                                                | PV81 5/-                                                                                                           | AF116 8/-                                                                                                                                     | OC82 2/3#                                                                                                |
| 41700 010                                                                                                            |                                                                                                                 | EL83 6/9                                                                                                                 | PV80 5/-                                                                                                           | AF117 4/-                                                                                                                                     | OC83 3/-                                                                                                 |
|                                                                                                                      |                                                                                                                 |                                                                                                                          | PY82 5/-<br>PY83 5/6                                                                                               | AF118 3/-                                                                                                                                     | OC84 4/-                                                                                                 |
| 6V6G 3/6                                                                                                             | DF97 10/-                                                                                                       | E184 510                                                                                                                 | * 1.00 0/0                                                                                                         |                                                                                                                                               | 0004 4/-                                                                                                 |
| 6V6GT 6/6                                                                                                            | DF97 10/-<br>DH76 3/6                                                                                           | EL83 6/9<br>EL84 4/6<br>EL8- 7/8                                                                                         | PV99 7/9                                                                                                           | A F110 9/                                                                                                                                     | OC193 AIR 1                                                                                              |
| 6V6GT 6/6<br>6X4 3/6                                                                                                 | DF97 10/-<br>DH76 3/6<br>DK40 10/6                                                                              | EL85 7/6                                                                                                                 | PY88 7/3                                                                                                           | AF119 3/-                                                                                                                                     | OC123 4/8                                                                                                |
| 6V6GT 6/6<br>6X4 3/6<br>6X5GT 5/8                                                                                    | DF97 10/-<br>DH76 3/6<br>DK40 10/6<br>DK91 4/9                                                                  | EL85 7/6<br>EL86 8/-                                                                                                     | PY88 7/3<br>PY800 6/-                                                                                              | AF119 3/-<br>AF124 7/6                                                                                                                        | OC139 12/-                                                                                               |
| 6V6GT 6/6<br>6X4 3/6<br>6X5GT 5/8<br>6Y6G 3/6                                                                        | DF97 10/-<br>DH76 3/6<br>DK40 10/8<br>DK91 4/9<br>DK92 7/8                                                      | EL86 8/-<br>EL91 2/6                                                                                                     | PY88 7/3<br>PY800 6/-<br>PY801 6/-                                                                                 | AF119 3/-<br>AF124 7/6<br>AF125 8/6                                                                                                           | OC139 12/-<br>OC140 19/-                                                                                 |
| 6V6GT 6/8<br>6X4 3/6<br>6X5GT 5/8<br>6Y6G 3/6<br>6/30L2 9/6                                                          | DF97 10/-<br>DH76 3/6<br>DK40 10/6<br>DK91 4/9<br>DK92 7/8<br>DK96 6/6                                          | EL85 7/6<br>EL86 8/-<br>EL91 2/6<br>EL95 5/-                                                                             | PY88 7/3<br>PY800 6/-<br>PY801 6/-<br>QQV03/10                                                                     | AF119 3/-<br>AF124 7/6<br>AF125 3/6<br>AF126 7/-                                                                                              | OC139 12/-<br>OC140 19/-<br>OC169 4/-                                                                    |
| 6V6GT 6/6<br>6X4 3/6<br>6X5GT 5/8<br>6Y6G 3/6<br>6/30L2 9/6<br>7B6 10/9                                              | DF97 10/-<br>DH76 3/6<br>DK40 10/6<br>DK91 4/9<br>DK92 7/6<br>DK96 6/6<br>DL94 5/6                              | EL86 8/-<br>EL91 2/6<br>EL95 5/-<br>ELL80 13/-                                                                           | PY88 7/3<br>PY800 6/-<br>PY801 6/-<br>QQV03/10<br>30/-                                                             | AF119 3/-<br>AF124 7/6<br>AF125 8/6<br>AF126 7/-<br>AF127 3/8                                                                                 | OC139 12/-<br>OC140 19/-<br>OC169 4/-<br>OC170 2/6                                                       |
| 6V6GT 6/6<br>6X4 3/6<br>6X5GT 5/8<br>6Y6G 3/6<br>6/30L2 9/6<br>7B6 10/9<br>7B7 7/-                                   | DF97 10/- DH76 3/6 DK40 10/6 DK91 4/9 DK92 7/6 DK96 6/6 DL94 5/8 DL96 6/-                                       | EL85 7/6<br>EL86 8/-<br>EL91 2/6<br>EL95 5/-<br>ELL80 13/-<br>EM71 14/-                                                  | PY88 7/3<br>PY800 6/-<br>PY801 6/-<br>QQV03/10<br>30/-<br>QV04/7 7/-                                               | AF119 3/-<br>AF124 7/6<br>AF125 8/6<br>AF126 7/-<br>AF127 3/8<br>AF129 97/8                                                                   | OC139 12/-<br>OC140 19/-<br>OC169 4/-<br>OC170 2/6<br>OC171 4/-                                          |
| 6V6GT 6/6<br>6X4 3/8<br>6X5GT 5/8<br>6Y6G 3/6<br>6/30L2 9/6<br>7B6 10/9<br>7B7 7/-<br>7C6 6/-                        | DF97 10/- DH76 3/6 DK40 10/6 DK91 4/9 DK92 7/8 DK96 6/8 DL94 5/8 DL96 6/- DL210 10/6                            | EL85 7/8<br>EL86 8/-<br>EL91 2/6<br>EL95 5/-<br>ELL80 13/-<br>EM71 14/-<br>EM80 5/9                                      | PY88 7/3<br>PY800 6/-<br>PY801 6/-<br>QV03/10<br>30/-<br>QV04/7 7/-<br>R10 15/-                                    | AF119 3/-<br>AF124 7/6<br>AF125 3/6<br>AF126 7/-<br>AF127 3/8<br>AF139 27/8<br>AF139 27/8                                                     | OC139 12/-<br>OC140 19/-<br>OC169 4/-<br>OC170 2/6<br>OC171 4/-<br>OC172 4/-                             |
| 6V6GT 6/6<br>6X4 3/8<br>6X5GT 5/8<br>6Y6G 3/6<br>6/30L2 9/6<br>7B6 10/9<br>7B7 7/-<br>7C6 6/-                        | DF97 10/- DH76 3/6 DK40 10/6 DK91 4/9 DK92 7/8 DK96 6/8 DL94 5/8 DL96 6/- DL210 10/6                            | EL85 7/6<br>EL86 8/-<br>EL91 2/6<br>EL95 5/-<br>ELL80 13/-<br>EM71 14/-<br>EM80 5/9<br>EM81 6/9                          | PY88 7/3<br>PY800 6/-<br>PY801 6/-<br>QQV03/10<br>30/-<br>QV04/7 7/-<br>R10 18/-<br>R16 34/11                      | AF119 3/-<br>AF124 7/6<br>AF125 3/6<br>AF126 7/-<br>AF127 3/8<br>AF139 27/8<br>AF139 27/8                                                     | OC139 12/-<br>OC140 19/-<br>OC169 4/-<br>OC170 2/6<br>OC171 4/-<br>OC172 4/-<br>OC200 6/6                |
| 6V6GT 6/6 6X4 3/6 6X5GT 5/8 6Y6G 3/6 6/30L2 9/6 7B6 10/9 7B7 7/- 7C6 6/- 7H7 12/6                                    | DF97 10/- DH76 3/6 DK40 10/6 DK91 4/9 DK92 7/6 DK96 6/6 DL94 5/8 DL96 6/- DL810 10/6 DM70 6/- DM71 9/9          | EL85 7/6<br>EL86 8/-<br>EL91 2/6<br>EL95 5/-<br>ELL80 13/-<br>EM71 14/-<br>EM80 5/9<br>EM81 6/9                          | PY88 7/3<br>PY800 6/-<br>PY801 6/-<br>QV03/10<br>30/-<br>QV04/7 7/-<br>R10 18/-<br>R16 34/16                       | AF119 3/-<br>AF124 7/6<br>AF126 7/-<br>AF126 7/-<br>AF127 3/8<br>AF139 27/8<br>AF180 9/8<br>AF136 20/-<br>AFZ12 5/-                           | OC139 12/- OC140 19/- OC169 4/- OC170 2/6 OC171 4/- OC172 4/- OC200 6/6 OC201 23/-                       |
| 6V6GT 6/6 6X4 3/6 6X5GT 5/8 6Y6G 3/6 6/30L2 9/6 7B6 10/9 7B7 7/- 7C6 6/- 7H7 5/- 7R7 12/6 7Y4 6/6                    | DF97 10/- DH76 3/6 DK40 10/6 DK91 4/9 DK92 7/6 DK96 6/6 DL94 5/6 DL96 6/- DL810 10/6 DM70 6/- DM71 9/9 DY86 5/9 | EL85 7/6<br>EL86 8/-<br>EL91 2/6<br>EL95 5/-<br>ELL80 13/-<br>EM71 14/-<br>EM80 5/9<br>EM81 6/9<br>EM84 6/-<br>EM85 11/- | PY88 7/3<br>PY800 6/-<br>PY801 6/-<br>QV03/10<br>30/-<br>QV04/7 7/-<br>R10 18/-<br>R16 34/16                       | AF119 3/-<br>AF124 7/6<br>AF126 7/-<br>AF127 3/8<br>AF139 27/8<br>AF180 9/6<br>AF186 20/-<br>AFX12 5/-<br>BA115 2/8                           | OC139 12/- OC140 19/- OC169 4/- OC170 2/6 OC171 4/- OC172 4/- OC200 6/6 OC201 23/- OC202 23/-            |
| 6V6GT 6/6 6X4 3/6 6X5GT 5/8 6X5GT 5/8 6Y6G 3/6 6/30L2 9/6 7B6 10/9 7B7 7/- 7C6 6/- 7H7 5/- 7R7 12/6 7Y4 6/6 9BW6 9/6 | DF97 10/- DH76 3/6 DK40 10/8 DK91 4/9 DK92 7/8 DK96 6/8 DL94 5/8 DL96 6/- DL810 10/6 DM70 6/- DM71 9/9 DY86 5/9 | EL85 7/6 EL86 8/6 EL91 2/6 EL95 5/6 EL180 13/6 EM71 14/6 EM80 5/9 EM81 6/9 EM84 6/6 EM85 11/6 EM85 16/6                  | PY88 7/3<br>PY800 6/-<br>PY801 6/-<br>QV03/10<br>30/-<br>QV04/7 7/-<br>R10 15/-<br>R16 34/11<br>R18 9/6<br>R19 7/6 | AF119 3/-<br>AF124 7/6<br>AF125 3/6<br>AF126 7/-<br>AF127 3/6<br>AF139 27/6<br>AF180 9/6<br>AF186 20/-<br>AFZ12 5/-<br>BA115 2/8<br>BA129 2/6 | OC139 12/- OC140 19/- OC169 4/- OC170 2/6 OC171 4/- OC172 4/- OC200 6/6 OC201 23/- OC202 23/- OCP71 27/6 |
| 6V6GT 6/6 6X4 3/6 6X5GT 5/8 6Y6G 3/6 6/30L2 9/6 7B6 10/9 7B7 7/- 7C6 6/- 7H7 5/- 7R7 12/6 7Y4 6/6                    | DF97 10/- DH76 3/6 DK40 10/6 DK91 4/9 DK92 7/6 DK96 6/6 DL94 5/6 DL96 6/- DL810 10/6 DM70 6/- DM71 9/9 DY86 5/9 | EL85 7/6<br>EL86 8/-<br>EL91 2/6<br>EL95 5/-<br>ELL80 13/-<br>EM71 14/-<br>EM80 5/9<br>EM81 6/9<br>EM84 6/-<br>EM85 11/- | PY88 7/3<br>PY800 6/-<br>PY801 6/-<br>QV03/10<br>30/-<br>QV04/7 7/-<br>R10 18/-<br>R16 34/16                       | AF119 3/-<br>AF124 7/6<br>AF126 7/-<br>AF127 3/8<br>AF139 27/8<br>AF180 9/6<br>AF186 20/-<br>AFX12 5/-<br>BA115 2/8                           | OC139 12/- OC140 19/- OC169 4/- OC170 2/6 OC171 4/- OC172 4/- OC200 6/6 OC201 23/- OC202 23/-            |
| 6V6GT 6/6 6X4 3/6 6X5GT 5/8 6Y5GG 3/6 6/30L2 9/6 7B6 10/9 7B7 7/- 7C6 6/- 7H7 12/6 7Y4 6/6 9BW6 9/8 9D7 7/6          | DF97 10/- DH76 3/6 DK40 10/8 DK91 4/9 DK92 7/8 DK96 6/8 DL94 5/8 DL96 6/- DL810 10/6 DM70 6/- DM71 9/9 DY86 5/9 | EL85 7/6 EL86 8/- EL91 2/6 EL95 5/- EL189 13/- EM71 14/- EM80 5/9 EM84 6/- EM85 11/- EM87 6/6 EY51 5/6                   | PY88 7/3<br>PY800 6/-<br>PY801 6/-<br>QV03/10<br>30/-<br>QV04/7 7/-<br>R10 15/-<br>R16 34/11<br>R18 9/6<br>R19 7/6 | AF119 3/-<br>AF124 7/6<br>AF125 3/6<br>AF126 7/-<br>AF127 3/6<br>AF139 27/6<br>AF180 9/6<br>AF186 20/-<br>AFZ12 5/-<br>BA115 2/8<br>BA129 2/6 | OC139 12/- OC140 19/- OC169 4/- OC170 2/6 OC171 4/- OC172 4/- OC200 6/6 OC201 23/- OC202 23/- OCP71 27/6 |

Type AF10 (BC135, BC136, BC137, 2-BC138, 2-BA130) 17/6d. Post 1/Type LP15 (AC113, AC154, AC157, AA120), 15/6d. Post 6d

All goods are new, first quality brands only, and subject to maker's full guarantee. We do not handle manufacturers' seconds nor rejects, which are often described as "acw and tested" but have a limited and unreliable life.

Terms of business: Cash with order only. Post/packing 6d. per item. Orders over 25 post/packing free. All orders cleared on day of receipt. Any parcel insured against damage in transist for only 8d. extra. Callers welcome Mon.-Fir. 9-5 p.m. Batts, 9 a.m., 1 p.m. Complete catalogue of valves, transistors and components with conditions of sale, price 6d.

## DIGITAL VOLTMETERS!



For the first time ever, we proudly present a three digit A.C./D.C. voltmeter for less than £1001

Manufactured by the world famous Hawker Siddeley Group at its Gloucester Works, the Digimeter Type B.I.E. 2123 is a fully transistorised multi-range instrument possessing the following distinctive features:-

### Electrical Characteristics:

D.C. Ranges: 10mV to 400 V. in four ranges (1000 V for positive voltages).

Accuracy: the greater of ±0.1% of ±1 digit. A.C. Ranges: 100 mV to 250 V. r.m.s. in three ranges Accuracy: the greater of ±0.5% or ±1 digit

over the frequency range 30 c/s to 10 Kc/s. Range Change is manual.

Input Impedance: D.C.-15 Mohm on two lower

ranges, I Mohm on two higher ranges.
A.C.-A.C. coupled, approximately equivalent to a shunt impedance of 8 Kohm in series with

the parallel impedances 180 Kohm and 550pF.
Input Characteristics: Single ended, floating. The potential, between terminal connected to OV and earth should not exceed 400 V D.C. or 250 V A.C

Input Filter: 55dB attenuation at 50 c.p.s. Conversion Time: 300m Sec.

Sampling Rate: I reading per 2 secs or manually controlled.

Power Supply: 100/120 V. 200/250 V 50 c.p.s.

Mechanical Characteristics: Dimensions: 10\frac{1}{2}in. high \times 7in. wide \times 13in. deep. Weight: 15 lbs.

Display Details: Three digit with decimal point indication. Character Height lin.

At the price we can offer these instruments, no labora-

tory can afford to be without one! They are ideally suited to production and inspection applications.

Brand new in manufacturer's packing. With £92.10.0

Carriage extra at cost

IMMEDIATE DELIVERY!

| Marconi Universal Impedance Bridge, TF373D | £35  |
|--------------------------------------------|------|
| Marconi TME2 Frequency Standard            | £125 |
| Marconi TFI 102 Amplitude Modulator        | £25  |
| Marconi TF1041 Vacuum Tube Voltmeter       | €30  |
| Marconi TEI 100 Sensitive Valve Voltmeter  | £35  |
| Marconi TF893 Output Power Meter           | £20  |
| Marconi TF912A Transmitter Output Meter    | £15  |
| Marconi CT44AF Absorption Wattmeter        |      |
| TF956 I microwatt to 6 watt                | £30  |
| Marconi TF428c Valve Voltmeter             | £15  |
| Marconi TF329G Circuit Magnification Meter | £50  |
| Marconi TF936 Impedance Bridge             | £60  |
| Marconi TF762 UHF Signal Generator 200/    |      |
| 400 Mc/s                                   | £30  |

|  | Marconi TF801 VHF Signal Generator 8/<br>330 Mc/s                                                                 | £25         |
|--|-------------------------------------------------------------------------------------------------------------------|-------------|
|  | General Radio VHF Signal Generator 804C 330 Mc/s                                                                  | £22         |
|  | B P.L. Electrolytic Capacitance Bridge,<br>Range 0.2 to 2,200 Mfds                                                | £35         |
|  | PYE Galvanometer Modulator and Amplifier Indicator, Cat. No. 11351 & 1134                                         | £45         |
|  |                                                                                                                   |             |
|  |                                                                                                                   |             |
|  | Solarton Oscilloscope 711s 3 D.C. to 9 Mc/s. Double Beam, original cost £400                                      | £85         |
|  | Solartron AT203 Calibrating Unit D.C-300 Mc/s.                                                                    | <b>£5</b> 0 |
|  | Solartron CD518 Radar Oscilloscope                                                                                | £25         |
|  | Solartron OPS 100 Pulse Generator                                                                                 | £30         |
|  | Solartron AWS51A Laboratory Amplifier                                                                             | €45         |
|  | Solartron TFA Carrier Convertor type JX641<br>Electronic Instruments Vibron Electrometer<br>Type 33B 0.2-1,000 MV | £60         |
|  | Cossor Preamplifier Model 1440                                                                                    | £17         |
|  | Dawe Wide Range Oscillator, 0.1 c/s. to 1,000 c/s with panoramic display. Other types available. Dawe's price     | £35         |
|  | Relay Test Set, complete checkout facilities for Carpenter Relays                                                 | £32         |
|  | Frequency Meter Type BC-221, c/w correct charts                                                                   | £25         |
|  | Frequency Meter Type TS-74 20 to 280 Mc/s.                                                                        | £50         |
|  | Frequency Meter B.P.L., direct reading 1 c/s to 100 Kc/s                                                          | £25         |
|  | Frequency Meter TS186/UP 100 to 10,000 Mc/s                                                                       | £95         |
|  | Elliott Stabilised Power Supply Units 200 V-400 V. 500mA 6.3 and 5 V                                              | £25         |
|  | A.P.T. Ltd. Stabilised P.S.U. Ov-500 250 mA<br>6.3 V Model 505                                                    | £30         |
|  | Furzhill Sensitive Valve Voltmeter Model 200a                                                                     | £35         |
|  | Solartron Stabilised P.S.U. 250-300 V-6.3 V-100 mA                                                                | £15         |
|  | Dawe Audio Sweep Oscillator Model 443B 20 c/s-20 Kc/s.                                                            | £95         |
|  | Cintell Square Wave and Pulse Generator<br>Model 1873                                                             | £30         |
|  | Wayne Kerr L.C.R. Component Bridge<br>Model B521                                                                  | £55         |
|  | R.F. Wattmeters TSI18A/ap (late type) measures up to 50 watts                                                     | £45         |
|  | Foster Potentiometer Type DX                                                                                      | £115        |
|  | Micovac Valve Voltmeter Type 22B                                                                                  | £15         |
|  | Gloster Equipment Ltd. Sensitive Galvanometer Amplifier (transistorised)                                          | £30         |

HIVOLT PORTABLE E.H.T. GENERATOR Variable output from 0 to 10kv. D.C., Megohms range 200 to 10<sup>3</sup>. A small modern completely portable instrument. Fully transistorised C/W batteries. Weight complete 21 lbs. New con-

#### P. F. RALFE

423, GREEN LANES HARRINGAY, MOUNTVIEW 6939 LONDON, N.4.

#### AN/APR4 VHF COMMUNICATIONS AND SEARCH RECEIVERS



For the first time offered in new, boxed condition, Frequency range 38-1,000 Mc/s. Accuracy 19/6 Five I.F. stages. Output impedance 600 or 4,000 ohms. Power supply 115 v A.C. (internal). Price complete with three tuning units. NEW £90.

INDUSTRIAL POWER AMPLIFIERS Output 175 watts can be supplied with variable frequency oscillator 10 c/s to 14 Kc/s. C/w with all usual facilities for, 19/n. rack mounting supply volts 240 V A.C. Price £75 + carriage.

COSSOR DB OSCILLOSCOPES MODEL 1035 MK. 2
In excellent working condition also Model 1049
D.C. oscilloscope. Prices are £25 and £30 for the 1049, plus 30/- packing and carriage.

SOLATRON MONITOR OSCILLOSCOPE TYPE 101 C/W
With separate P.S.U. and all leads, plugs, etc., brand new, packed in two transit cases, priced at only £10, plus 30/- p.p.

## COLVERN HELIPOTS

TYPE CLR26/1001/9
All brand new stock. Values 1,000 ohms, 500 ohms, 50K. Price 30/-, p.p. 1/6.

PAINTON WINKLER SWITCHES TYPE CN/2P/7/6B

2 pole 30-way per wafer 6 bank, a master piece in switches, brand new in maker's cartons. Price 80/-.

## 100 WAY MINIATURE SAMPLING

SWITCHES
The unit consists of a geared motor driving through a segmented commutator, the outputs are terminated to flying leads, voltage required for motor is 6 V D.C. Brand new. Price 85/-,

SODECO IMPULSE COUNTERS
Type TCeZ4PE with pre-selection counting back to Zero as soon as the pre-set number of impulses have been received, voltage 24 V D.C. 185 mA Imp/s 10, 4 digit. Brand new stock. Price 45 ea.

VEEDER ROOT IMPULSE COUNTERS Six digit type with manual reset for 230 V A.C. operation, £4/10/-, p.p. 2/-. Also same type as above for 110 V D.C. operation, £3/10/-, p.p. 2/-.

AIRCRAFT RECEIVER TYPE 1392

Range 100-156 Mc/s. C/W new, original P.S.U. plugs, etc. for operation on 200/250 V. A.C., these receivers were intended for crystal control operation, full details to enable you to make simple conversion supplied with each installation. Price £10, plus carriage 25/-.

TUNING UNITS ANAPR4

Complete RF tuning head for the APR4 receiver two types available frequency range 38-95 Mc/s. Price £15. Also Type 3. Frequency range 300-1,000 Mc/s. Price £25. Both types are supplied with Auto Sweep Mechanism and circuit diagrams.

## AUDIOTRINE HIGH FIDELITY LOUDSPEAKERS



|                                |                   | ts. Treated cone surround giving |
|--------------------------------|-------------------|----------------------------------|
|                                |                   | viding extended frequency range. |
| Impedance 3 or 15 ohms. Respon |                   | in 15 watt £3 9 9                |
| HF800D 8 in 8 watt             | £2 19 9 HF120D 12 | in 15 watt £3 19 9               |
| HF811D 8 in 10 watt            | £4 19 9 HF126 12  | in 15 watt £4 9 9                |
| HF110D 10 in 8 watt            |                   | in 15 watt £5 5 0                |
| HF101D 10 in 15 watt           | £5 19 9 HF127D 12 | in 30 watt £9 9 0                |

NEW RANGE OF LINEAR HI-FI AMPLIFIERS IN STOCK

RECORD PLAYING UNITS All types available Credit Terms.

Ready for plugging in to Amplifier on Tape Recorder.

RP2 Consisting of Garrard 8P25 fitted Goldring C890 high compliance ceramic 8teroc/Mono carridge with dimid stylus above, plinth and cover.

19 Gns.

RP3 Arthur Carridge Carridge Carridge Carridge Carridge Carridge Carridge Carridge Carridge Carridge.

Normally cover £33. Carr. 10f. ONLY 26 Gns.

RP3M with Pleketing Magnetic Carr 34 Carr.

RP3M ridge.

HIGH FIDELITY LOUDSPEAKER UNITS Cabinets of latest styling Satin Teak or Walnut, acoustically lined (and ported where appropriate). Credit Terms available on all units.

on all units.

The FULTON 8ize 11×14×7ins. Fitted Volume The FULTON 8ize 11×14×7ins. Fitted Volume for Tape Recorder etc.: Incorporates Audiotrine HF810 8in speaker with cast chassis and treated cone surround. Response 45-13,000 cus. Rating 8 watts. Imp. 3-8-15 Carr. 7/6 \$5.15.0 £5.15.0



The DORSET Size 20 × 11 × 8in.

Response 45-18,000 c.p.s. Rating 10 watts. Fitted Andiotrine HF811D Speaker 15 ohms. Carr. 9/6 \$8.19.9

The BRONTE

The GLOUCESTER

Size 25 × 16 × 10in.

12in. High flux
12,000 line speaker.

Cross-over unit
and Tweeter.

Rating 10 watts.

Smooth response Smooth response 40-20,000 c.p.s. Im-pedance 15 ohms 12½ Gns. Carr



Size 22 × 15 × 9in.
Fitted Wharfedale
Super 8 RSDD or
8 15D Speaker. with
Roll surround
dual cone. Rating
6/10 watts. Impe.
dance 3 or 15 ohus. 13 Gns.

## RSC TA6 6 WATT HIGH FIDELITY SOLID STATE AMPLIFIER

SOLID STATE CONSTRUCTION

200-250v. AC mains operated



Frequency Response 30-20,000 c.p.a. 3% at 1,000 c.p.s. Separate Bass and Treble "lift "and "cut" controls. 3 input sockets for Mike. Fully enclosed enamelled case, 91 × 22 × 54 ms. Attractive brushed silver facia plate 101 × 3/line, and matching knobs. Complete kit of parts with full whing diagrams and instructions, or factory built with 12 months

#### AUDIOTRINE PLINTHS



for Record P'aying units. Teak finish cut for Garrard 1000. 2000, 3000, AT6 Mk. 2 AT60, SP25 or Goldring GL68. Available with clear Perspex cover as illustrated.

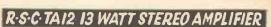
HI-FI LOUDSPEAKER ENCLOSURES All types of pleasing modern design acoustically lined and ported and beautifully finished in light Teak or Walnut veneer. Credit terms



ALL LEADING MAKES HI-FI EQUIPMENT & FURNITURE IN STOCK

AUDIOTRINE HI-FI

TAPE RECORDER CAN BE ASSEMBLED IN AN HOUR. REALISM AT INCREDIBLY LOW COST: REALISM AT INCREDIBLY LOW COST: CAN BE ASSEMBLED IN AN HOUR. ONLY 4 PAIRS OF SOLDERED JOINTS PLUS MAINS. S.A.E. for leaflet. Incorporating the latest Magnavox Tapedeck, High Quality Tape Amplifier with switched equalisation for each of 3 speeds. High Flux P.M. Speaker, empty Tape Spool, a Reel of Best Quality Tape and handsome Portable Cabinet of latest styling finished dark grey leathercloth, Size 14½ × 17 × 8½in. and circuit. Purchased separately would total approx. 234. Performance equal to units in the £50-£60 class. Deposit 4 gns. and 9 monthly payments 59/6 (Total 29½ gns.) 4 Track Model 3 gns. extra.



FULLY TRANSISTORISED. SOLID STATE CONSTRUCTION. HIGH FIDELITY OUTPUT OF 6.5 WATTS PER CHANNEL. Designed for optimum performance

OUTPUT OF 6.5 WATTS PER CHANNEL. Designed for optimum performance with any crystal or ceramic Gram P U. cartridge. Radio Tuner, Tape Recorder. "Mike": 6. \$ 3 separate switched input sockets on each channel. \$ Separate switched with the sockets on each channel. \$ Separate switched Switch for mono use. \$ Speaker Output 3-15 ohms. \$ For 200-250v. A.C. mains. \$ Frequency Response 30-20,000 c.p.s. 24B. \$ Harmonic Distortion 0.3% at 1,000 c.p.s. Hum and Noise -70dB. \$ Sensitivities (1) 300mV (2) 100mV (3) 100mV (4) 2mV. \$ Handsome brushed silver Facia and Knobs. Complete kit of parts with full wiring diagrams and instructions. Teak finished cabinet as illustrated £3/13/6 extra.







Inc. Garrard 8P25 Player Unit. Fitted Goldring C890 high compliance ceramic carridge with diamond stylus. TA 12 Stereo Atnp. Plints and Cover and pair of Dorset Speaker Units. Total £56. Ready to. use 42 Gns. Carr. 25/-. use 42 Gns.

### AUDIOTRINE HIGH FIDELITY SPEAKER SYSTEMS




Consisting of matched 12ln, 12,000 line, 15 ohm high quality speaker, cross-over unit and Tweeter. Smooth response and extended frequency range ensure surprisingly realistic reproduction. Standard 10 waits rating. Or Senior 20 watt inc. 5 Gns. Fane 122/10 speaker 7 Gns. Carr. 8/9.

LOUDSPEAKER CORNER CONSOLE CABINETS Attractive design With polished walnut lilaish. Model 59/11 Model 8 for 12" speaker and 5 GRS. M for 10" speaker. 81ze 28x 19x121n. 59/11 tweeter. 81ze 314x224x14in 5 GRS.



## R.S.C. TFM1 TRANSISTORISED VHF/FM RADIO TUNER

cost of parts detailed wiring as and instrucrith tions. Carr. 10/-. 121 Gns. Carr. 10/-, 2 Or factory built 15½ GNS, Or in Teak imished cabinet as illustrated 19½ GNS, Terms: Deposit £5 and 9 mthly, payint-, 39/-, Total £22/11/-.



★ Hich-sensitivity. ★ 200-250v. A.C. Mains operation. ★ Sharp A.M. Rejection. ★ Drift-free reception. ★ Output ample for any amplifier (approx. 500 m.v.). ★ Simple alignment instructions. ★ Output available for feeding tuning meter. ★ Output for feeding Storeo Multiplexer. ★ Tuner head using Silicon Planar Transistors. ★ Designed for standard 80 ohm co-axial input. Made to

visually match our Super 15 and and 30 amplifiers and of the same high standard of performance and reliability. The pre-wired tuning head facilitates speed and simplicity of construction, Printed circultry. Only first grade translstors and components used. Our latest product giving you the best at half the cost of comparable units. Stereo version available.

[Carr. 10]. 25½ Gns.

## R.S.C. SUPER IS HIFT AMPLIFIER R.S.C. SUPER 30 STEREO AMPLIFIER

SOLID STATE CONSTRUCTION

FULLY TRANSISTORISED 200/250v. A.C. Mains.

OUTPUT 10 WATTS R.M.S. cont. Into 15 ohms.

LATEST 15 WATTS R.M.S. cont. Into 15 ohms.

LATEST WULLARD TRANSISTORS. AD149, AD149, OC127Z, OC81Z, OC44.

OC44. OC44. OC45.

OC45. OC45. OC45.

OC45. OC55. OC55.

Gram and Tape Heads. FULL TAPE MONITORING FACILITIES.

Complete Kit of parts with full constructional details and point 11 1 Gns.

Supplied factory built 15} GNS. Carr. 12/6. Terms: Deposit 49/- and 9 monthly payments 35/(Total 218/4/-). Or fitted in beautiful walnut or Teak veneered cablied as illustrated 4 Gns, extra,
ALL COMPONENTS ETC. ARE OF A HIGH STANDARD AND SUPPLIED BY LEADING
BRITISH MANUFACTURERS.

SPECIFICATIONS COMPARABLE WITH UNITS AT ALMOST TWICE THE COST



A DUAL CHANNEL VERSION OF THE SUPER 15. Em Twin Printed Circuits, Close felerance Ganged Pots. Matche

A DUAL CHANNEL VERSION OF THE SUPER 15. Employing Twin Printed Circuits, Close tolerance (targed Pots. Matched Control, ALMOST HANDS ALMOST ALMOST HANDS ALMOST HANDS HA

BRADFORD 10 North Parade (Half-day Wed.) Tel. 25349 BRISTOL 14 Lower Castle St. (Half-day Wed.) Tcl., 22904

BIRMINGHAM<sup>30/31</sup> Gt. Western Arcade opp. Snow Hill Station CENtral 1279. No half-day. DERBY 26 Osmaston Rd., The Spot (Half-day Wed.) Tel. 41361

DARLINGTON 13 Post House Wynd (Half-day Wed.)

EDINBURGH 133 Leith Street (Half-day Wed.) Tel. Waverley 5766
GLASGOW 326 Argyle St. (No half-day). Tel. CITy 4158. 403 Sauchiehall St. (Opp. Locarno) Tel. 332-1572
HULL 91 Paragon Street (Half-day Thursday) Tel. 20505



MAIL ORDERS TO: 102 Henconner Lane, Bramley, Leeds 13. No C.O.D. under £1. Terms C.W.O. or C.O.D. Postage 4/6 extra under £2.5/9 extra under £5. Trade supplied. S.A.E. with enquiries please. HI-FI CATALOGUE 4 6 Open all day Sats. except High Holborn branch.

32 High Street (Half-day Thurs.) Tel. 56420 LEICESTER 5-7 County (Mecca) Arcade Briggate (No half-day) Tel. 28252 LEEDS

73 Dale St. (No half-day) Tel. CENtral 3573 LIVERPOOL

238 Edgware Road, W2 (Half-day Thurs.) Tel. PAD 1629 LONDON 96 High Holborn, WC1 Tel. HOL 9874 (Half-day Sat.) 60A-60B Oldham St. (No half-day). Tel. CENtrai MANCHESTER 2778

106 Newport Rd (Half-day Wed.) Tel. 47096 MIDDLESBROUGH

41 Blackett St. Opp. Fenwicks Store NEWCASTLE UPON (Half-day Wed) Tel. 21469
13 Exchange Street Castle Market Bldgs. SHEFFIELD (Half-day Thursday) Tel. 20716



## R.S.C. STEREO/TEN HIGH **OUALITY AMPLIFIER**

5 watta high quality output on each channel.
Sensitivity 50 millivolts. Solitable all crystal or ceramic stereo heads. Ganged Bass and Treble Controls. Provision for use as monop.) 10 watt. Valve line up ECCS, ECCS, ELS4, EZS1. For or supplied factory assembled with 12 months' guarantee for 11 gns. Terms; Dep. 38/- and 9 monthly payments 25/5 (Total £8.15.0 £13/4/9). Carr. 11/6.

## R.S.C. STEREO/20 HIGH FIDELITY AMPLIFIER

PROVIDING 10/14 WATT ULTRA LINEAR PUSH-PUSL OUTPUT ON EACH CHANNEL. SUITABLE FOR "MIKE" ORAM., RADIO OR TAPE. 7 Valves ECCS3 (2), ECLSS (4), EZS1. Frequency Response: ±2dB 30-20,000 c.p.s. Hum Level: 65dB down. Sensitivity: 5 millivolts max. Harmonic Distortion: (each channel): 0.2%. \*Fourposition tone compensation and Input Selector
Switch. \*Stereo/Mono switch.



14 Gns.

will amplify direct from Tape Heads. Neon panel indicator. Handsom Perspex Frontplate. Repeated Bass "Lilt" and "Gut" and treble "Lilt" and "Gut" and treble "Lilt" and "Gut" and treble "Lilt" and of the "Lilt" and gut to go and the ble "Lilt" and gut to go and the ble "Lilt" and the standard of the second to go and Lilt of the second to go and the second to go and Lilt of the second to go and the instruction 19 Gns. Carr

instructions.

Or factory assembled, with our usual 12 months guarantee,
Or Deposit £3 and 9 monthly payments 42/3 (Total £22/8/6).

Send S.A.E. for leafiel.

## R.S.C. A10 30 WATT HLTRA LINEAR HI-FI AMPLIFIER



high output, with Pre-amp./Tone Control Stages.
Performance figures equal to most expensive ampliflers available. Hum level—70dB. Frequency response ±3dB 30-20,000 c/s. Specially designed sectionally without ultra linear output transformer with 807 output valves. All first grade components. Valves EPMS, EPSS, EOC33, 307, 807, GZ34. Separate Bass and Treble Controls. Sensitivity 12 millivots so that any kind of Microphone or Pick-up is suitable. Designed for Microphone or Pick-up is suitable. Designed for Microphone or Pick-up is suitable. Designed for All Stages and H.T. for Radio Tune. Two linputs with associated volume controls so that two separate inputs such as Gram and "Mike" can be mixed. 200-250 v. 50 c/s. A.C. complete kit of parts fully punched chassis, point-to-point wiring disgrams and instructions. 12 gns. 128 gns. 128 gns. 128 gns. 128 gns. 128 in 18 cquired perforated oover with carrying handles can be supplied for 21/-. Send sa.e. for leafiet.

Terms: Deposit 48/a and 9 monthly payments of 33/7 (Total \$17/10/3)

## R.S.C. A11 HIGH FIDELITY 12-14 WATT AMPLIFIER



PUSE-PULL ULTRA LINEAR OUTPUT "BUILT-IN" TONE CONTROL PRE-AMP. Two input sockets with associated controls allow mixing of "mike" and gram, etc., etc. High sensitivity. Valves ECC83, ECC83, EL24, EL24, EZ81. High quality sectionally wound output transformer and reliable small condensers of current manufacture. INDIVIDUAL CONTROLS FOR BASS AND TREBLE. Frequency response ±3dB 30-20,000c/s. Six negative feedback loops. Hum level -60dB. Six negative feedback loops. Hum level -60dB. Comparable with, the very best designs. For Musical Instruments such as String Bass. Electronic Gultars, etc. Reserve Power 300v. 30mA. and 6.3v. 1.5a. for Radio Tuner or Tape Pre-Amp. Size approx. 12 v 3 v 7 in. For A.C. mains 200-250v. 50 c.p.s. Output for 3 and 16 ohm speakers. Full instructions and point-to-point diagrams (or factory-built \$21115/-). Metal cover with 2 handles available \$8.15.0 for 21-TERMS ON ASSEMBLED UNITS: Deposit 36/6 and 9 monthly nayments of \$25/9 (Total 213/8/3) send \$3.a.\$. for leatet.

R.S.C. TRANSISTORISED VERSION

Complete kit with valves

INTEREST CHARGES

REFUNDED

on H.P. and Credit Sale

Accounts settled in 3 months.

3/- ln £1

JASON VHF/FM TUNER Complete kit with valves, £6.19.11

R.S.C. 4 watt GRAM AMPLIFIER KIT

Complete set of parts to build a good quality compact unit sultable for use with any record playing unit. Mains isolated chassis. Separate Bass and Treble controls. Output for 2-3 ohms speaker. For 200-250 v. A.C.

SELENIUM RECTIFIERS F.W. (Bridges) All 6/12y. D.C. output. Max. A.C. input 18v. la 3/11. 2a 6/11 3a 9/9. 4a 12/9. 6a 15/9.

HEAVY DUTY SELENIUM RECTIFIERS

19/9

POWER PACK KIT Consisting of mains transformer. Metal Rectifier Electrolytics, smoothing choke, chassis and circuit. 200/250v. A.C. mains. Output 250v. 60mA 6.3v. 2a. Supplied with case in lieu of chassis 26/11. or 22/11

### R.S.C. BATTERY/MAINS CONVERSION UNITS



Type BM1. An all-dry battery eliminator. Size 5½ x 4½ x 2in. approx. Completely replaces batteries supply 1.5v. and 90v. where 'A.C. mains 200/250v. 50c/s is available. Complete kit with diagram 47/9 or ready for use 59/11.

## GLASGOW - LOWDON

New branches open.

See opposite page

LINEAR TAPE PRE-AMPLIFIER. Type LP/1 Switched Equalisation. Positions for Recording LINEAR TAPE PRE-AMPLIFIER. Type LP/1
Switched Equalisation. Positions for Recording
at 1 ilm. 3 ilm. 7 ilm. per sec., and Playback. EM84
Recording Level Indicator. Designed primarily
as the link between a Magnavox Tape Deck and
Hi-Fi lamplifier suitable most
Tape Decks. Terma available.

Tape Decks. Terma available.



R.S.C. COLUMN SPEAKERS Covered in two-tone Rexine/Vynair ideal for vocalists and Public Address, 15 ohm matching.

Covered in two-tone RexIne/Vypair ideal for vocalists and Public Address. 15 ohm matching. Type C58. 15-20 WATTS. Fitted five 8ln. high flux speakers. Overall size approx. 42 x 10 x 5ln. or Deposit 44/1- and 9 monthly payments 34/8. 15 Gns. (Total 218/1/6) (Total 228/3/-) (Total 228/3/-) (Total 228/3/-).

12in. HIGH OUALITY L'SPEAKERS

In teak veneered cabinets, 10 Watt Model, Gauss 12,000 lines, 3 or 15 ohns. Carr. 7/6. 5 Gns.

20 Watt Model. 15 ohm. Size 18x 18x10in. Gauss 12,000 lines Rexine covered £1 extra. Ferms available on both.

8 Gns. Carr. 10/6

10 Watt Model, Resine covered 10 gns.

FANE HEAVY DUTY HI-FI SPEAKERS 122/10A Dual Cone, 12in. 20 watt. 15 ohms. Free range 40 to 18,000 c.p.s. Carr. 5/9. £5.11.9

LOUDSPEAKERS Limited number at fraction pedance. Brand new, guaranteed. Terms available. 12in. 20 WATT DUAL CONE Heavy Duty £5.11.9 Carr.

12in, HEAVY DUTY 30 watts £7,19.9 Carr. 10/-. Normally £13 approx

15in. EXTRA HEAVY DUTY 40 watts 12 gns. Carr. 15/-

40 Watts. Massive units. Gauss 17,000 lines Usually approx. £19.

FRANSISTOR SALE Mullard 0C71, 0C72, 0C81, 2,11. 0C44, 0C45, 3/11, 0C75, 7/9. AF117 6/9. Post 6d. for 3.

### R.S.C. MAINS TRANSFORMERS

FULLY GUARANTEED. Interleaved and Impregnated. Primaries 200-250v. 50c/s. Screened. MIDGET CLAMPED TYPE 2 x 2 x 2 in. 200-0-250v., 60mA, 6.3v. 2a 14/11 FULLY SHROUDED UPRIGHT MOUNTING 250-0-250v. 60mA, 6.3v. 2a, 0-5-8 2v. #OLLU SHROUDED UPRIGHT MOUNTING 500-0-250v. 60mA, 6.3v. 2a, 0.5-6.3v. 2a 250-0-250v. 100mA, 6.3v. 4a, 0.5-6.3v. 3a 300-300v. 100mA, 6.3v. 4a, 0.5-6.3v. 3a 300-500v. 120mA, 6.3v. 4a, c.t., 6.3v. 1a For Mulard 151 Amplifier ... 350-0-350v. 150mA, 6.3v. 4a, 0.5-6.3v. 3a 350-0-350v. 150mA, 6.3v. 4a, 0.5-6.3v. 3a 422-0-425v. 200mA, 6.3v. 4a, c.t., 5v. 3a 422-0-425v. 200mA, 6.3v. 4a, 6.3v. 4a, 5v. 3a 426-0-426v. 200mA, 6.3v. 4a, 6.5v. 4a, 5v. 3a

425-0-425v. 200mA, 6.3v. 4a, c.t., 5v. 3a 67/9
425-0-425v. 200mA, 6.3v. 4a, c.t., 5v. 3a 75/9
425-0-426v. 200mA, 6.3v. 4a, c.t., 5v. 3a 76/9
450-0-450v. 200mA, 6.3v. 4a, c.t., 5v. 3a 19/9
250-0-250v. 70mA, 6.3v. 2a, 0-5-6.3v. 2a 19/9
250-0-250v. 100mA, 6.3v. 2a, 0-5-6.3v. 2a 2/9
250-0-250v. 100mA, 6.3v. 2a, 0-5-6.3v. 2a 2/9
250-0-250v. 100mA, 6.3v. 4a, 0-5-6.3v. 3a 32/9
350-0-350v. 100mA, 6.3v. 4a, 0-5-6.3v. 3a 32/9
300-0-300v. 100mA, 6.3v. 4a, 0-5-6.3v. 3a 32/9
300-350v. 150mA, 6.3v. 4a, 0-5-6.3v. 3a 32/9
350-0-350v. 100mA, 6.3v. 4a, 0-5-6.3v. 3a 39/11
FILMMENT OR TRANSISTOR FOWER PACK Types 6.3v. 15a 6/9, 6.3v. 2a 7/9, 6.3v. 3a 9/9, 6.3v. 6a 19/9, 12v. 3a or 24v. 15a 19/9, 0-3-18v. 11a, 15/9, 0-12-25-42v. 2a 27/9, CHARGEE TRANSFORMERS 0-9-18v. 11a, 13/11
21a, 16/11, 3a 18/11, 5a, 21/11, 5a, 25/11, 5a, 25/11, 5a 21/11, 5a 2

Push-Pull 10 watts \$120 to 10 a 15 push-Pull 10 watts \$15 push-Pull ELS4 to 3 or 15 push-Pull ELS4 to 3 or 15 push-Pull 15 push-Pull 15 push-Pull 16 push-Pull 16 push-Pull 16 push-Pull 16 watts sectionally wound 6L5, K766, etc., for 3 or 15 push-Pull 20 watt high quality sectionally wound, EL34, 6L6, K766, etc., to 3 or 15 push-Pull 20 watt push quality sectionally wound, EL34, 6L6, K766, etc., to 3 or 15 push-Pull 20 21/9 19/9 35/9 29/9

SMOOTHING CHOKES 150mA, 7-10H. 250 Ω 12/9 100mA, 10H, 200 Ω 9/11. 80mA, 10H, 350 Ω 7/9. 60mA, 10H, 500 Ω 4/11.

55/9

## New 4th Ed. GENERAL ELECTRIC S.C.R. MANUAL

This new 500 page edition has been published to coincide with the 10th anniversary development of the first Silicon Rectifier by General Flectric It contains much new information including new chapters on triac, regulating motor controls as well as specification on hundreds of new higher performance thyristors.

Postage 1/6

THE SEMICONDUCTOR DATA BOOK by Motorola. 35/-. Postage 5/-.

SEMICONDUCTOR DATA SUPPLEMENT No. 1. 8/-. Postage 1/-.

SEMICONDUCTOR CIRCUITS. Worked Examples by J. R. Abrahams and G. J. Pridham. 21/-. Postage 1/-.

THE PRACTICAL AERIAL HANDBOOK by G. J. King. 35-. Postage I/-.

SEMICONDUCTOR CIRCUITS. Theory Design and Experiment by J. R. Abrahams and G. J. Pridham. 30/-. Postage 1/-.

NEW WAYTO SERVICE COLOR TV, by C. Babcoke. 25/-. Postage 1/-.

## THE MODERN BOOK CO.

BRITAIN'S LARGEST STOCKIST of British and American Technical Books

19-21 PRAED STREET LONDON, W.2

'Phone: PADdington 4185 Closed Sat. I p.m.

You are interested in Radio and T.V.?-Why not

## PUT SOME LETTERS AFTER YOUR NAME


You can rapidly qualify in your spare time by means of an absorbingly interesting Chambers Postal Course. We offer expert and highly personal training backed by a " SATISFACTION-OR-MONEY-BACK" Agreement. Over 75 years' experience . . . thousands of successes.

### FREE 100-PAGE GUIDE



Choose from hundreds of Courses-Practical Radio (apparatus supplied), Radio & T.V. Servicing, Applied Electronics, P.M.G. Cert., City & Guilds, R.T.E.B., A.M.I.E.R.E., Radio Amateurs Exam., etc. Send today for the informative 100-Page Chambers Guide To Success-FREE. (Please state Career, exam. or subject of interest).

## Chambers College R.S.C (Dept. 855F) 148 Holborn, London, E.C.1.



## **NEW FROM ILIFFE**

ILIFFE BOOKS have acquired the exclusive U.K. European and Commonwealth sales rights of these important books



## Integrated Circuit Engineering

Basic Technology

By the Staff of Integrated Circuit Engineering Corporation
Phoenix, Arizona

This book provides a basic understanding of both the microcircuit fabrication process and the microcircuit design. The design of microcircuits requires an understanding of the fabrication process if all of the engineering objectives of performance, reliability and cost are going to be met.

Several fabrication processes are available to the design engineer. Each of these processes with its associated advantages and disadvantages is discussed. The text also includes a discussion of the factors affecting the approximate cost of each processing step.

391 pp. fully illustrated £9 10s net 4s 6d postage



## Microelectronic Technology

Selected Articles from Semi-conductor Products and Solid State Technology

Edited by Samuel L. Marshall

This book contains a collection of articles on the design and processing of microelectronic products. The articles are written by experts in each of the areas discussed, and the book makes available depth and detail which is only possible to realize in a multi-author work. The articles cover as completely as possible topics ranging from crystal growing to packaging.

232 pp. fully illustrated £5 10s net 1s 6d postage

available from leading booksellers

ILIFFE BOOKS LTD Dorset House, Stamford Street, London, S.E.1

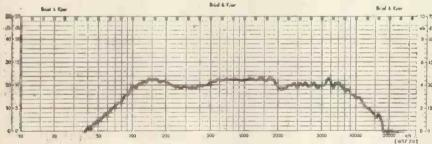
## SINCLAIR



## no-compromise high-fidelity loudspeaker

- ACOUSTICALLY CONTOURED SOUND CHAMBER
- POWER HANDLING CAPACITY IN EXCESS OF 14 WATTS
- 15 OHMS IMPEDANCE
- AN ALL-BRITISH PRODUCT

log, scale.



## CONSTRUCTION

The sound, or pressure chamber and mounting baffle are of special high-density ultra-low resonance materials made possible by modern bonding and processing techniques. The sound chamber is of seamless construction. The driver unit is mounted to ensure freedom from spurious color-

## LOADING

The Sinclair Q.14 has an Input impedance of 15 ohms and will comfortably accept loading in excess of 28 wagts music power, far greater than that required for average listening requirements. Using the Q.14 in module formation (a unique Sinclair facility) enables a very powerful system to be built up efficiently and economically for highest quality P.A. use.

## FREQUENCY RESPONSE

As the independently made test curve shows, remarkable response is maintained between 60 and 15,000 c/s.

This is a specially designed unit having exceptionally high compliance due to the method of cone suspension employed. It has a massive ceramic

magnet of 11,000 gauss and aluminium speech coil, with the cone treated to ensure brilliant transient response.

## CONTOURED PRESSURE CHAMBER

The shape and proportions of the sealed and seamless sound or pressure chamber have been determined mathematically to ensure maximum conversion of energy to sound with forward sounding presence and freedom from directional effect, making Q.14 ideal for stereo. Connections at rear are marked for correct phasing.

## SIZE AND STYLING

The Sinclair Q.14 measures 9\(\frac{1}{2}\)in. square on its front face by 4\(\frac{1}{2}\)in deep from front to back. A separate base for free standing position is provided as well as a template for wall or flush A neat solid aluminium bar inset is

SEND FOR YOURS TODAY

Post free

Your money will be refunded in full plus postage if not

This curve was taken by an independent testing laboratory and shows why the Sinclair Q.14 achieves such excellent reproduction. Such excellent reproduction. Smooth response is maintained to assure the finest possible results from any equipment to which the speaker Is coupled. Curve taken against vertical 0.25 dB range and plotted on a log scale.

Listen to a Q.14. Hear it in your own home. Then marvel at its performance. The Q.14 is the result of long and thorough investigation into speaker design and behaviour in order to produce one which would outperform anything within pounds of its price and provide genuine high fidelity standards. How far we have succeeded can be seen from the independently taken test report. It compares excellently with loudspeakers over four times the price. The Sinclair Q.14 is uncomm only versatile, too. It can serve as a freestanding unit for bookshelf, etc., as a corner radiator, or flush mounted in a multi-unit assembly for P.A. or other heavy-duty requirements. In stereo, you could not ask for better and its design is such that the Q.14 is in keeping with every kind of domestic decor.



Over to next pages, please

WW-160 FOR FURTHER DETAILS

## SINCLAIR MICROMATIC



The world's smallest radio

ACTUAL SIZE

- 14" × 13" × 1
- SLOW-MOTION TUNING OVER MEDIUM WAVEBAND
- FANTASTIC SELECTIVITY AND POWER
- A.G.C AND BANDSPREAD
- 6-STAGE CIRCUITRY

Complete kit in unique "see-for-yourself" fitted pack, including special earpiece, solder and instructions.

Ready built and ready for immediate use, 79 6.

## PLAYS ANYWH

Until you use a Micromatic for yourself, you will never know how fantastically efficient the world's smallest radio is . . . We have received thousands of letters testifying to the staggering performance of this fascinating six-stage transistor set, be it for quality, range, selectivity, sensitivity, long battery life

or just playing in difficult places. We have letters galore to prove the excellency of this Sinclair design. That is why it is so fully guaranteed. You can build the Micromatic-or buy it complete, ready for immediate use. The thing is to have one and prove for yourself how good this British product is.

## USERS FROM ALL OVER THE COUNTRY WRITE

North, South, enthusiasts for the world's smallest radio tell us of the wonderful results they get.

- I was pleasantly surprised to find I was able to have it working in a few hours. W.J., Inverness.
- 2. I would like to express my delight in the splendid sensitivity and quality. D.G.S.,
- 3. I find it excellent in every way. W.A.S.,
- 4. We are very pleased with it. J.D.W.,
- Satisfactory results . . . good compared to any other transistor of any size. L.W.S., Stockton-on-Tees.
- 6. I have found reception is quite satis-factory. S.C., Dublin.
- I am very pleased with its performance. B.M.H., Cumberland.
- 8. I am very satisfied with the kit. J.H., St. Helens.
- 9. A fabulous little performer in every respect. D.C.M., Mold, Flint.
- A thoroughly reliable receiver. Per-formance is wonderful. H.S.M., Ripon,
- 11. Very pleased with the results. D.T., Kenilworth.

- Lost for words . . . one of the most amazing inventions I have ever known.
- 13. Very pleased . . . J.M.H., Burnham-on-Sea.
- Amazed at such reception in these parts. K.T.R., Gloucester.
- 15. The finish and quality is very good. N.P.C., Bishop's Stortford.
- 16. Completed, and working extremely well C.W., Harrow.
- 17. Very pleased indeed with the Micromatic. D.M., Slough. 18. Took only 5 hours to build and worked
- immediately. P.D., Reigate.
- 19. The light programme came in better than a set costing £15. D.A.C., Bristol.
- 21. Worked a treat. F.W., Banbury.
- 22. Thank you for such a brilliantly designed little set. E.B.D., Epping.
- 23. Fantastic reception from the Continent. T.G.S., Grimsby.
- 25. Stations come in marvellously for such a difficult area. P.G.H., Brighton.
- 26. A marvellous set to build and listen with. E.K.J., Swansea.
- 27. Better than anything I could ever have imagined. W.T., Sheffield.

## SINCLAIR MICRO

DUAL PURPOSE F. M. TUNER/RECEIVER

Easy to build



- Ready to use as soon as built.
  Exceptionally good
- quality.
  A Sinclair guaranteed
- product.

Less than 3in. X 12in. and X 2in. and outstanding in everyway this 7 transistor F.M. Superhet uses pulse counting discriminator for superb audio quality. Low I,F. makes bulky components alignment unnecessary Tunes 88-108 Mc/s. The telescopic aerial suffices for good reception in all but poorest areas. Signal to noise ratio -30dB at 30 microvolts. Takes standard 9v. battery. One outlet for feeding to amplifier or recorder, the other allows set to be used as a pocket portable. Brushed and polished aluminium front, soun aluminium dial. This is a fascinating set to build which gives pride and satisfaction to the builder and gives excellent reception by any standards.

Complete list inc. aerial and



SINCLAIR RADIONICS LTD. 22 NEWMARKET ROAD. Phone: OCA3-52996 CAMBRIDGE.

WW-161 FOR FURTHER DETAILS

## THIS 12 WATT HI-FI AMP & PRE-AMP MEASURES ONLY 3" x 14" x 14"



Because of its prformance and very small size, the Z.12 has completely revolutionised the whole approach to transistor amplifiers. It proves beyond all question that high-fidelity can be combined with very low price. No other amplifier in its field so successfully meets such a wide range of requirements. The Z.12 operates from any power supply between 6 and 20 v. D.C. Its output is suitable for any impedance between 1.5 and 15 ohms, making it suitable for any loudspeaker including of course,

the Sinclair Q.14. This amplifier has facilities for matching to any types of conventional inputs, details of which are given in the Z.12 manual

Most popular applications for the Z.12 are in mono and stereo high fidelity systems (two are needed for stereo), guitars, electric organs, car radios and P.A. and intercom systems, etc. Its characteristics make the Z.12 useful in many kinds of experimental work

## **OUTPUT (24w. PEAK)** 15 WATTS MUSIC POWER

(30w. PEAK)

WATTS

R. M. S.

- 15-50,000 c/s + 1dB
- IDEAL FOR BATTERY OPERATION

BUILT, TESTED AND GUARANTEED

SINCLAIR PZ 3 Mains Power Pack 79/6

CONTINUOUS SINE WAVE

## SINCLAIR GUARANTEE

Should you not be completely satisfied with your purchase when you receive it from us, your money will be refunded in full and at once without question.

FULL SERVICE FACILITIES AVAILABLE you prefer not to cut page, please quote WW1067 when ordering.



## SINCLAIR STEREO 25

For use with two Z.12s or any hi-fi stereo system. Frequency response 25 c/s to 30 kc/s ±1 dB. Switched inputs for P.U., Radio, Microphone, etc. Equalisation correct to within ±1 dB on RIAA curve from 50 to 20,000 c/s. 6½in.  $\times$   $2\frac{1}{2}$ in.  $\times$   $2\frac{1}{2}$ in. plus knobs.

BUILT, TESTED AND GUARANTEED

£9.19.6

| SINCLAIR | PRICE AND |
|----------|-----------|
| PRODUCT  | REMINDER  |

Q.14 Loudspeaker £6/19/6 Micromatic Kit 59/6 Micromatic ready built 79/6 Micro FM Kit £5/19/6 Z.12 Amplifier 89/6 Stereo 25 Pre-amp. £9/19/6 PZ.3 Mains power unit 79/6

| To: SINCLAIR RADIONICS LTD., 2              | 2 NEWMARKET ROAD, CAMBRIDGE            |
|---------------------------------------------|----------------------------------------|
| Please send items detailed below:           | NAME                                   |
|                                             | ADDRESS                                |
|                                             |                                        |
| For which I enclose cash/cheque/money order | .,,,,,,,,,,,,,,,,,,,,,,,,,,,,,,,,,,,,, |

## HI-FI, AUDIO AND TAPE RECORDER

BARNET

AUDIO SERVICES (HI-FI) LTD

ONE OF THE VERY FEW HI-FI SPECIALISTS IN THE

Agents for all leading makes OUR DYNASTATIC DEMONSTRATIONS ARE WORLD FAMOUS

AUDIO SERVICES (HI-FI) LTD 82 EAST BARNET ROAD, NEW BARNET, HERTS

TEL: BARNET 6605

## BOLTON

Harker & Howarth (Music) Ltd., 7 The Arcade, Bradshawgate, Bolton.

Telephone: 26623/4

Main HI-FI Stockists

BRIGHTON

## ANES (RADIO)

LARGEST STOCKIST OF ALL HI-11. GARDNER ST., BRIGHTON TEL. 681773

BRISTOI.

## BRISTOL & WEST RECORDING SERVICE LTD.

6, PARK ROW, BRISTOL, I.
ALL LEADING MAKES OF HI-FI
& AUDIO EQUIPMENT
TAPE RECORDING AND SERVICING
SPECIALISTS IN TAPE TO DISC SERVICE
PHONE: BRISTOL 20763

BURY

## J.SMITH & SO

HI-FI EQUIPMENT — STEREOGRAMS
TAPE RECORDERS — 2 SHOWROOMS
B. & O. Dynatron, Hacker, Quad, Leak, Radford,
Armstrong, Ferrograph, Revox, Truvox, Uher,
Decca, Garrard, Thorens, Goodmans, KEF, etc.
Comparator Dems — Closed all Tuesday
Specialists in 'SOUND' 10 r36 years
184 THE ROCK, BURY. Tel: 1242

## CHESHIRE

FOR ALL YOUR HIGH FIDELITY EQUIPMENT

HI-FI HOUSE 123 CHESTERGATE MACCLESFIELD

TELEPHONE: MACCLESFIELD 2900

COVENTRY

ELECTRONIC SERVICES

HI-FI SPECIALISTS

33 CITY ARCADE COVENTRY

TEL: 24632

EDINBURGH

## EDINBURGH'S HI-FI SPECIALIST

Amplifiers, F.M. Tuners, P/Uns. Speakers, etc. Demonstrations and Advice gladly given. Agent for The famous Heathkits Brit. I.R.E.

1 Haddington Place, EDINBURGH Phone WAV 7901 W. G Graham, Assoc.

Hi-Fi Corner

ESSEX

## SOUND SUPPLIES

(Loughton) CO. LTD.

Specialists in HI-FI Equipment FISHER, B & O. ROGERS, LEAK, TRUVOX. ARMSTRONG, etc.

12 Smart's Lane, Loughton, Essex TEL. 01-508 2715

HAMPSHIRE

for everything HI-FI

Agents for all leading makes of TAPE RECORDERS

PETERSFIELD CAMERA CENTRE Ltd. LAVANT STREET

TEL. PETERSFIELD 2651

PART EXCHANGES H.P. TERMS

SUPPLIERS TO THE TRADE

AGK MICROPHONES -UHER TAPE RECORDERS PETERSFIELD CAMERA CENTRE Ltd.

37 LAVANT STREET

TEL. PETERSFIELD 26511213

ILFORD

## UNIQUE RADIO LTD.

HI-FI & PUBLIC ADDRESS 6. THE FACADE, HIGH RD., GOODMAYES, ESSEX SEVEN KINGS 8277

LEAMINGTON SPA

IF YOU LIVE IN THE MIDLANDS YOU CAN SEE AND HEAR ALL MAKES OF TAPE RECORDERS AN EXTENSIVE RANGE OF COMPONENTS IN

AN EXTENSIVE RAINGE OF COMMENTS
STOCK
IF YOU ARE A DO-IT-YOURSELF MAN WE ARE
THE PEOPLE TO HELP YOU
ALL AT
REGENCY ELECTRONICS LTD
SI THE PARADE, LEAMINGTON SPA
(TEL: 22590)
"IF IT'S SOUND — IT'S REGENCY"

LEICESTER

LEICESTER

ALL YOUR HI-FI REQUIREMENTS

QUAD - LEAK - ROGERS - FISHER - ARMSTRONG
Speakers by: TANNOY - KEF - B/O GOODMAN
JORDAN-WATTS
Tape: FERROGRAPH - B. & O. - GRUNDIG
PHILIPS - BRENELL
Record Department: ALL LABELS—PARASTAT
SERVICE
LEICESTER CO-OPERATIVE SOCIETY LIMITED.
High St., Leicester

LONDON AREA

## Lasky's Radio

Stockists for all the leading makes of

Hi-Fi Audio Equipment
33 TOTTENHAM CT. RD., W.I
207 EDGWARE ROAD, W.2 01-636 2605 01-FLE 2833

152/3 FLEET STREET, E.C.4
Hi-Fi Centres
42 TOTTENHAM CT. RD., W.1
118 EDGWARE ROAD, W.2

01-580 2573

LONDON SOUTH

FOR THE FINEST HI-FI EQUIPMENT, A WIDE SELECTION OF RECORD PLAYERS & RADIO-GRAMS, AND UNIQUE 'TOP OF THE POPS' DISC DISPENSER COME TO:

Second Floor. KNIGHTSBRIDGE SWI

LONDON W.1

WE SERVETHE WORLD

with all that's Best in hi-fi

MODERN

ELECTRICS LTD. 120, SHAFTESBURY AVENUE, LONDON, W.1
pposite Columbia Cinema Telephone: GER 9692
nd close to Piccadilly Circus. and TEM 7587 Opposite Columbia Cinema and close to Piccadilly Circus.

LONDON WEST

LONDON AREA

Established 1910

Comprehensive stock of equipment by all leading makers.

287-9 EDGWARE ROAD. LONDON, W.2. Tel.: 01-723 5891

MANCHESTER

## RARE RECORDS LTD.

STOCKISTS LEAK, ARMSTRONG, B & O GARRARD, SONY, HACKER, ETC. 36 JOHN DALTON STREET. MANCHESTER. 2 Tel.: 061-832 7344/5

NOTTINGHAM

For all High-Class Hi-Fi equipment in the Nottingham area.

Nottingham Tape Recorders Limited

11, Burton Street (next to Trustee Savings Bank, corner of Trinity Square, 2 minutes Victoria Station) Nottingham 45222

OXFORDSHIRE

HENLEY-ON-THAMES AND READING DISTRICT

O. MOORHEN

HIGH FIDELITY SPECIALIST
190 READING ROAD, HENLEY, Tel.: 4163

BANG & OLUFSEN, FISHER, TANBERG, REVOX
APPOINTED AGENT

ARMSTRONG, FERROGRAPH, LEAK, QUAD, ROGERS, K.E.F., WHARFEDALE, ETC., ETC.

## DEALERS AROUND THE BRITISH ISLES

LANCASHIRE

R.S.C ALL OUR BRANCHES CARRY A FULL RANGE OF THE LATEST HI-FI EQUIPMENT

Open all day Sats.
BIRMINGHAM:

BIRMINGHAM:
30/81 Gt. Western Arc.
BRADFORD: 10 North Parade
BRISTOL: 14 Lower Castle Street
DARLINGTON: 13 Post House Wynd.
DERSY: 25 Osmaston Road, The Spot
EDINBURGH: 133 Leith Street
GLASGOW: 326 Argyle Street
403 Sauchiehall Street

HULL: 91 Paragon Street LEEDS: 5/7 County (Mecca) Arcade LEICESTER: 32 High Street LIVERPOOL: 73 Dale Street LONDON: 238 Edgware Road, W.2 96 High Holborn, W.C.L. LONDON: 205 Edgware Roos, W. 196 High Holborn, W.C. 1.
MANCHESTER: 80s, 60b Oldham Road
MIDDLESBROUGH: 106 Newport Road
NEWCASTLE: 41 Blackett Street
SHEFFIELD: 13 Exchange Street E LATEST HI-FI EQUIPMENT ARMSTRONG, LINEAR, LEAK, QUAD, JASON, ROGERS, TRUVOX, TANDBERG, FERROGRAPH, GARRARD, GOLDRING, FANE, CONNOISSEUR, WB., GOOMAN, WHARFEDALE, GRAMPLIAN, RESLO, BRENELL, etc. Cash or Credit Terms.

Mail Orders to R.S.C. Ltd., 102 Henconner Lane, Bramley, Leeds, 13.

TUNBRIDGE WELLS

TUNBRIDGE WELLS, KENT

ARMSTRONG · ROGERS · LEAK · QUAD · FISHER AMPEX · REVOX · TANDBERG ETC.

GOULDEN & CURRY LTD.

59-61 HIGH ST.

TEL. 30151/2

ROMFORD

We Give the Finest HI-Fi Service In the Area

Romford Sound & Vision Service Ltd. 78a BRENTWOOD RD.,

ROMFORD.

TEL.: ROMFORD 41644

OR COME & SEE

STOCKPORT

**AUDIO CENTRE** 

We stock the full range of Hi-Fi Tape Recorders and special Transistor Radios.

Fairbotham and Co., Ltd.,

58/62 Lr. Hillgate, Stockport.

Tel: 4872

SPECIALISTS IN HI-FI FURNITURE

SOUTHAMPTON



**NEWCASTLE-UPON-TYNE** 

J. G. Windows Ltd.

1/7 Central Arcade

Newcastle upon Tyne I

Telephone: 21356

ALL LEADING MAKES OF HI-FI & AUDIO EQUIPMENT 

WORCESTER

HI-FIDELITY SPECIALISTS JOHNSONS SOUND SERVICE

43 Friar St., Worcester

Worcester 35740

YORK

CUSSINS & LIGHT LTD.

KINGS SQUARE, YORK

TEL. 55666

For first class service

Electronic Engineer's Reference Book

Edited by the late L. E. C. Hughes, B.Sc., Ph.D., F.I.E.E. and F. W. Holland, M.I.E.E., M.I.M.I.T.

Third edition.

This work has been thoroughly revised and a large amount of new material has been included throughout. Much of the material remaining from the previous edition has been completely rewritten, and additional contributions, included on systems of modulation, transistor data, vacuum techniques and office computing machines. 1,500 p.p. approx. Illustrated. 126s net. 129s 6d by post.

Generation of High Magnetic Fields

D. H. Parkinson, M.A., D.Phil., F.Inst.P., and B. E. Mulhall, M.A., Ph.D.

A comprehensive study of the subject covering the whole range of the techniques which may be employed and also the whole range of possible fields up to the extreme limits.

160 pp. 81 illustration. 70s net, 71s 1d by post.

Transistor Bias Tables

Vol. II: Silicon. E. Wolfendale, B.Sc.(Eng.), F.I.E.E.

This collection of accurately computed tables has been compiled to assist anyone wishing to design or build a transistor amplifier. The tables are on similar lines to the author's previous transistor bias tables for germanium transistors but a more sophisticated computer programme has been written which enables a greater degree of optimisation to be built into the compilation of the tables. This should enable the tables to be used directly to provide the values of the three resistors required for the conventional bias circuit for a silicon transistor 84 pp. approx. 25s net, 1s, postage

obtainable from all booksellers

ILIFFE BOOKS LTD DORSET HOUSE STAMFORD STREET S.E.I

WW-163 FOR FURTHER DETAILS



**MEASUREMENT RANGES:** 

DC V: 0.1 0.5 5 50 250 1000 v (20kΩ/V) AC V: 2.5 10 50 250 1000 v (8kΩ/V) DC A: 50μA 0.5 5 50 250mA OHM: RX1 RX10 RX100 RX1K

(min. IΩ & max. 5mgΩ)
DB: -20~ +10db +5~ +22~ +62db
\*μf (C): 100pf ~0.2μf
\*MEGOHM: 1~5500mgΩ

BATTERY
\*15v 2  $1.5v \times 2$ \*Use external power ACCURACY

DC FANGES: ± 2%
AC RANGES: ± 3%

SIZE

3½in. × 5in. × 1½in.

USED THROUGHOUT THE WORLD, SANWA'S EX-PERIENCE OF 30 YEARS ENSURES ACCURACY RELIABILITY VERSATILITY. UNSURPASSED TESTER
PERFORMANCE COMES
WITH EVERY SANWA.

6 Months' Guarantee

Excellent Repair Service.

Inc. Test Prods

performance circuit tester 35-microampere sensitivity. The pro-tection circuit incoporated safeguards

the movement. Acrylic front admits full light on the mirrored scale dial for easy and accurate reading. Model P-1B.....

LEAFLETS OF THESE SANWA METERS

SOLE IMPORTERS IN U.K; HOUSEHOLD

47-49 HIGH STREET, KINGSTON-UPON-THAMES, SURREY TELEPHONE : 01-546 4585

WW-164 FOR FURTHER DETAILS



## **AERO SERVICES LTD**

## PEN RECORDERS



Elliot portable recording milliam-

reters.

\* D.C. recorder: 1 mA. FSD.

Movement resistance 1200Q.

\* A.C. current or voltage recorder:

Movement resistance to 50 c/s.

1800Q. Sensitivity 1 mA. A.C.



## MULTIMETERS TYPE MFIS.

A.C. and D.C. voltage ranges: 0-10-50-250-500-1000V. D.C. current ranges: 500µA-10-100mA. Resistance ranges: 100MQ-1MQ The meter is also calibrated for Inductance (10-100M), expacity (0.6µF) and output level measurements. Sensitivity 2000QV. Accuracy ±2.5% for D.C. and ±4% for A.C. measurements.

Price 23/3/-.

Dimensions:  $5\frac{1}{8} \times 3\frac{3}{4} \times 1\frac{4}{8} \ln$ .

## THYRISTORS

| Type 3/40, 400 p.i.v 3 angs., stud mounted; Oate                       |      |
|------------------------------------------------------------------------|------|
| voltage 8.0 v. at 20 mA                                                | 7/6  |
| Blue Spot, 200 p.i.v., 5 amps., stud mounted; Gate                     |      |
| voltage 3.25 v. at 120 mA.  Green Spot, 400 p.i.v., otherwise as above |      |
| treet opor, 400 parts, other was as above                              | T110 |

## TEXAS SILICON FULL-WAVE BRIDGE RECTIFIERS

1B20K10 100 p.i.v. 2 amps., dimensions  $1.4 \times 1.4 \times .6$ in. 25/-1B40K10 100 p.i.v. 4 anps., dimensions  $1.4 \times 1.4 \times .6$ in. 30/-1B100M10, 100 p.i.v. 10 amps., dimensions  $24 \times 24 \times 1$ in. 85/-Postage 1/6 per rectifier.

## AVALANCHE SILICON RECTIFIERS

| Type RAS50 |  |  |  |  |  |  |  |  |     |  |  |    |  |    |   |
|------------|--|--|--|--|--|--|--|--|-----|--|--|----|--|----|---|
| mounted    |  |  |  |  |  |  |  |  | - 1 |  |  |    |  | 10 | 6 |
|            |  |  |  |  |  |  |  |  |     |  |  | ~a |  |    |   |

## 25-WATTS 210-240V. SOLDERING IRONS

Recently imported extremely attractive and sturdily built soldering from, with angle bit. Chromium plated steel body and polished wooden handle. No Bakelite or breakable plastics

| used in const | ruction. |    | -       |
|---------------|----------|----|---------|
| Price         |          |    | <br>    |
| Spare bits .  |          |    | <br>1/3 |
| Spare heating | element  |    | <br>    |
| Handling and  | postage  | 2/ |         |

## HEADPHONES

## MICROWAVE DIODES

1000 Mc/s.; 1N25, 15/-, 3000 Mc/s.; 1N28, 15/-, 1N218, 6/-; 1N28, 20/-, 3000 Mc/s.; 1N21, 4/-; 1N218, 6/-; 1N28, 20/-, 5/-; CV201, 12/-, 375 Mc/s.; 1N238, 6/-; 1N23CR, 20/-; CN10B, 70/-, 10,000 Mc/s.; CN348, 4CV253, 20/-, 12,000 Mc/s.; CN318, 17/6; CN418, 37/6; CN94B, 30/-; CN10BR, 70/-; CV111, 8/-; CV112, 8/-; CV2228, 70/-; CV2258, 85/-; CV2258, 20/-; ENV2, 27/6; N146, 37/6; SN8, 37/6; N146, 37/6; N146, 37/6.

## ZENER DIODES

ZENER DIODES

2.4V. 5% 1.0W., 22A34CF, 5/6.
2.7V. 5% 1.0W., 72A37CF, 5/6.
3.0V. 5% 1.0W., 72A37CF, 5/6;
3.0V. 5% 1.0W., 72A30CF, 5/6;
3.9V. 5% 1.0W., 72A30CF, 5/6.
3.9V. 5% 1.0W., 72A30CF, 5/6.
3.9V. 5% 1.0W., 72A39CF, 5/6.
4.25V. 10% 2.25W., 74A25B, 6/6; 5.25W., VR425A. 8/-,
4.25V. 10% 2.25W., VR425B, 6/6; 5.25W., VR425A. 8/-,
4.30V. 15%, 280mW., OAZ206, 6/6.
4.70V. 280mW. 5%, 0AZ206, 10/-; 15%, OAZ209, 6/6.
4.70V. 2.5W. 10%, VR475B, 6/6; 5.1V 260mW., 5%, OAZ201,
9/6.
5.6V. 280mW., OAZ242 4/6; 260mW., OAZ202, 7/-;
7.0W., OAZ222, 9/6; 5.25W., VR575BA, 8/-,
6.3V. 260mW. 5%, OAZ204, 7/-; 7.0W., OAZ224, 10/-,
6.3V. 5%, 260mW., OAZ204, 7/-; 7.0W., OAZ214, 6/-,
6.3V. 5%, 360mW., OAZ205, 7/-, 15%, OAZ211, 6/-,
6.3V. 5%, 360mW., OAZ205, 7/-, 15%, OAZ211, 6/-,
6.3V. 5%, 360mW., OAZ205, 7/-, 15%, OAZ212, 6/6.
11.0V. 5.25W., 10%, VR11A. 8/-,
12.0V. 15%, 230mW., OAZ237, 6/6; 18.0V 5%, 10W., 72A160CF,
5/6.

5/6. 18.0V, 10% 400mW.. BZY20, 7/6; 20.0V, 5% 1.0W., ZNB20,

18.0V, 10% 400mw. B27 29, 776; 20.0V, 5% 1.0W, 2NB20, 9/6.
27.0V, 5% 1.5W., Z3B270CF, 6.6.
30.0V, 5% 1.0W., Z2A390CF, 5/6; 1.5W., Z3B30CF, 6/6.
33.0V, 5% 1.5W., Z3B330CF, 6/6; 60.0V, 5% 250mW.,
BZV11, 6/6.
80.0V, 5% 250mW., BZV13, 6/6.

## GERMANIUM DETECTOR DIODES

| 1N34A  | 4/- | CK708*     | 41- | OA47**    | 2/6               |
|--------|-----|------------|-----|-----------|-------------------|
| 1N38A  | 4/- | GEX23      | 1/6 | OA70      | 2/-               |
| 1N47   | 6/- | GEX44      | 1/6 | OA79      | 2/3               |
| 1N69   | 4 6 | GEX54      | 2/- | OA81      | 2/-               |
| 1N72   | 4/- | GEX941 **  | 41- | OA85      | 2/6               |
| 1N81   | 4/- | GEX951**   | 4/3 | OA86      | 3/6               |
| AAZ12° | 8/6 | HG5008**   | 2/- | OA90      | 2/-<br>2/-<br>2/- |
| CG4E   | 21- | H(15093 ** | 2/- | OA91      | 2/-               |
| CG10E  | 1/6 | OA5        | 3/- | OA95      | 2/-               |
| CG12E  | 2/- | OA6**      | 4/- | B9179     | 2/-               |
| CUGIH  | 3/- | OA7**      | 4/- | *Punction | type,             |
| CG62H  | 1/6 | OA10"      | 6/- | **Gold ho | nded.             |

## SILICON DETECTOR DIODES

| 1N483 | 2/6 | 8X631 | 4/- | 8X644 | 9/6  |
|-------|-----|-------|-----|-------|------|
| OA200 | 2/6 | 8X641 | 3/- | 8X645 | 15/- |
| OA202 | 3/6 | 8X642 | 3/6 | 8X781 | 4/-  |
|       |     |       |     |       |      |

## SILICON JUNCTION MAINS POWER RECTIFIERS

|                           | 71- |
|---------------------------|-----|
| 18111 225 p.i.v., 400rgA  | 5/8 |
| 18118 400 p.i.v., 400mA   | 4/6 |
| 18115 600 p.i.v., 400mA   | 6/- |
|                           | 4/6 |
|                           | 9/- |
|                           | 5/- |
|                           | 7/6 |
|                           | 7/6 |
|                           | 3/- |
|                           | 8/6 |
|                           | 7/6 |
|                           | 6/6 |
|                           | 8/6 |
|                           |     |
|                           | 9/6 |
|                           | 4/- |
|                           | 71- |
|                           | 7/6 |
|                           | 8/6 |
|                           | 9/- |
| R8380AF 1120 p.i.v., 3A 1 |     |
| R8390AF 1260 p.i.v 3A     |     |
| 8J102A 100 p.f.v., 2.4A   | 7/6 |
|                           |     |
|                           |     |

## KLYSTRONS

| Type    | Price   | CV129         | £4 0 0   |
|---------|---------|---------------|----------|
| 2 K26   | £17 0 0 | CV224         | £4 0 0   |
| 2K28    | £10 0 0 | CV228         | £12 0 0  |
| 2K41    | £20 0 0 | CV237         | £4 0 0   |
| 2K45    | £7 0 0  | CV238         | £5 0 0   |
| 417A    | £2 0 0  | CV299         | £15 0 0  |
| 707B    | £2 0 0  | CV485         | £12 10 0 |
| 726A    | £4 0 0  | CV2242        | £40 0 0  |
| BL800   | £20 0 0 | CV2422        | £20 0 0  |
| BL803   | £25 0 0 | CV5364        | £12 0 0  |
| 4352417 | CE O O  | 17 1 000 0 E2 | POE O    |

## CATHODE RAY TUBES

| Standard Single Beam G.P. Oscilloscope Tubes.                                                                             |
|---------------------------------------------------------------------------------------------------------------------------|
| 2AP1, 2in. acreen. 500-800V. E.H.T., 125V. focus, 6.3V. heaters, USM11 base 40/-                                          |
| 3BP1. 3in. screen, 1,000-1,500V. E.H.T., 430V. focus, 6.3V. heaters, B14A base                                            |
| 3GP1. 3ht. screen, 1,000-1,500V. E.H.T., 350V. focus, 6.3V. heaters, USM11 base                                           |
| 3WP4, 3m. screen, Flat Face, White trace, medium persistence, 1,000·1,500V. E.H.T., 350V. focus, 6.3V. heaters, B12A base |
| 4GP4, 4in. screen, Flat Face, White trace, medium persistence, P.D.A., 2,000V. E.H.T., 350V. focus,                       |
| 6.3V. heaters, B14A base                                                                                                  |
| 5BP1, 5in. screen, 1,500-2,000V. E.H.T., 450V. focus, 6.3V. heaters, USM11 base                                           |
| 5UP7, 5ln. screen. long persistence, 2,000V. E.H.T., 500V. focus, 6.3V. heaters, B12A base 100/-                          |
| DG7-5, 2†in. screen, 800V. E.H.T., 200V. focus, 6.3V. heater, symmetrical deflection, B9G base                            |
| DG7-6, as above, but for asymmetrical deflection 80/-                                                                     |
| DG7-32, 3m. screen, 500 V. E.H.T., 60 V. focus, 6.3 V. heaters, B12 A base                                                |
| DOUBLE BEAM TUBES                                                                                                         |

Double Gun: 48P7, 4in., 1,000-1,800V. E.H.T., 300-600V. focus, 6.3V. heaters, Yellow long persistence trace, B12F base. 200/-

N.B.—All Tubes have unless otherwise specified, medium persistence Green trace screen coating.



Prices are for direct export, for valves type marked and bulk packed, in lots of 100 per type minimum. 042 51 | 807 | 5/8 | FZ80 | 1/10

| 0,45    |   | 91-  | 001   |   | 9/0     | 1 | EBOU  |   | TITO | а |
|---------|---|------|-------|---|---------|---|-------|---|------|---|
| OC3     |   | 4/-  | 829B  |   | 45/-    |   | EZ81  |   | 2/3  | ı |
| OD3     |   | 3/9  | 837   |   | 12/-    |   | KT66  |   | 12/6 | ı |
| 2AP1    | 1 | 27/6 | 884   |   | 6/-     |   | PC86  |   | 4/9  |   |
| 2C5 L   |   | 5/-  | 5551A | 2 | 20/-    | - | PC88  |   | 4/6  |   |
| 2D21    |   | 3/6  | 5545  | 1 | .25/-   |   | PCF80 |   | 2/7  |   |
| 3BP1    |   | 40/- | 5672  |   | 4/-     |   | PCF86 |   | 4/-  |   |
| 3E29    |   | 45/- | DY86  |   | 2/7     |   | PCF80 | 1 | 4/-  | H |
| 5V4G    |   | 4/6  | E88CC |   | 10/-    |   | PCF80 | 2 | 4/-  |   |
| 5Y3GT   |   | 3/-  | E180F |   | 12/-    | 1 | PCL82 |   | 3/-  | ı |
| 5Z4G    |   | 3/6  | EBF80 |   | 2/10    |   | PCL85 |   | 3/6  | J |
| 6AF4A   |   | 3 7  | ECC85 |   | 2/5     |   | PCL86 |   | 3/6  |   |
| 6AK5    |   | 3/-  | ECF80 |   | 2/9     |   | PL36  |   | 4/6  |   |
| 6A87G   |   | 10/- | ECF82 |   | 2/10    |   | PL81  |   | 3/9  | ı |
| 6AU6    |   | 1/7  | ECF86 |   | 4/-     |   | PL84  |   | 2/9  | ı |
| 6 B 4 G |   | 11/- | ECL80 |   | 3/2     |   | PY81  |   | 2/5  |   |
| 6BA6    |   | 1/6  | ECL82 |   | 2/7     |   | UBF8  | 0 | 3/8  |   |
| 6BG6G   |   | 5/-  | ECL85 |   | 3/6     |   | UBF8  | 9 | 3 3  |   |
| 6CY5    |   | 3/6  | EF86  |   | 2/8     | 1 | UCH8  | 1 | 3/-  |   |
| 6N7GT   |   | 3/9  | EF183 |   | 2/8     | 1 | UCL8: | 2 | 3/6  |   |
| 6V6GT   |   | 2/9  | EF184 |   | 2/10    |   | UL84  |   | 2.9  |   |
| 6X5GT   |   | 2/6  | EY86  |   | 2/8     | l | UY85  |   | 2/2  |   |
| m.      |   |      |       |   | W 2 - 4 |   |       |   |      |   |

235 0 0 Please write for full Export Price List.



Head Office:

44a WESTBOURNE GROVE, LONDON, W.2.

Tel: PARK 5641/2/3 Cables: ZAERO LONDON

A R.B. Approved for inspection and release of electronic valves, tubes, klystrons, etc.

LONDON W.2. Tel: LANgham 8403





Please send oil enquiries, correspondence and Mail orders to Head Office

| 1    |           |        |       |       |         |        |          | TRAN   | SISTO     | RS     |          |      |         |      |        |       | 1                   |             |        |                                                                                                                                                                                                                                                                                                                                                                                                                                                                                                                                                                                                                                                                                                                                                                                                                                                                                                                                                                                                                                                                                                                                                                                                                                                                                                                                                                                                                                                                                                                                                                                                                                                                                                                                                                                                                                                                                                                                                                                                                                                                                                                                |
|------|-----------|--------|-------|-------|---------|--------|----------|--------|-----------|--------|----------|------|---------|------|--------|-------|---------------------|-------------|--------|--------------------------------------------------------------------------------------------------------------------------------------------------------------------------------------------------------------------------------------------------------------------------------------------------------------------------------------------------------------------------------------------------------------------------------------------------------------------------------------------------------------------------------------------------------------------------------------------------------------------------------------------------------------------------------------------------------------------------------------------------------------------------------------------------------------------------------------------------------------------------------------------------------------------------------------------------------------------------------------------------------------------------------------------------------------------------------------------------------------------------------------------------------------------------------------------------------------------------------------------------------------------------------------------------------------------------------------------------------------------------------------------------------------------------------------------------------------------------------------------------------------------------------------------------------------------------------------------------------------------------------------------------------------------------------------------------------------------------------------------------------------------------------------------------------------------------------------------------------------------------------------------------------------------------------------------------------------------------------------------------------------------------------------------------------------------------------------------------------------------------------|
| 1 €0 | 11: 2     | 20/- 1 | OC79  | 5/- 1 | OC141   | 12/6   | AC176    | 7/6    | AF118     | 10/-   | BC107    | -7/6 | GET116  | 10/- | 2N697  | 7/6   | 1                   | SOF         | ME INC | USTRIAL                                                                                                                                                                                                                                                                                                                                                                                                                                                                                                                                                                                                                                                                                                                                                                                                                                                                                                                                                                                                                                                                                                                                                                                                                                                                                                                                                                                                                                                                                                                                                                                                                                                                                                                                                                                                                                                                                                                                                                                                                                                                                                                        |
| 0.   |           |        | OC73  | 7/6   | OC170   | 5/-    | ACY17    | 8/6    | AF124     | 7/6    | BCY30    | 7/-  | GET872  | 6/-  | 2N706  | 3/4   | 1                   |             | VALVE  | S FOR                                                                                                                                                                                                                                                                                                                                                                                                                                                                                                                                                                                                                                                                                                                                                                                                                                                                                                                                                                                                                                                                                                                                                                                                                                                                                                                                                                                                                                                                                                                                                                                                                                                                                                                                                                                                                                                                                                                                                                                                                                                                                                                          |
| 00   | 24 ]      | 15/-   | OC75  | 6/-   | OC171   | 6/-    | ACY18    | 5/6    | AF125     | 6/6    | BCY33    | 7/6  | GET876  | 6/-  | 2N753  | 6/6   | 1                   |             |        |                                                                                                                                                                                                                                                                                                                                                                                                                                                                                                                                                                                                                                                                                                                                                                                                                                                                                                                                                                                                                                                                                                                                                                                                                                                                                                                                                                                                                                                                                                                                                                                                                                                                                                                                                                                                                                                                                                                                                                                                                                                                                                                                |
|      |           | 7/6    | OC76  | 5/-   | OC200   | 7/6    | ACY19    | 6/6    | AF126     | 6/-    | BCZ11    | 10/- | GET880  | 9/-  | 2N1132 | 37/-  |                     | EX-S        | TOCK   | DELIVERY                                                                                                                                                                                                                                                                                                                                                                                                                                                                                                                                                                                                                                                                                                                                                                                                                                                                                                                                                                                                                                                                                                                                                                                                                                                                                                                                                                                                                                                                                                                                                                                                                                                                                                                                                                                                                                                                                                                                                                                                                                                                                                                       |
| 00   |           |        | OC77  | 8/-   | OC201   | 10/-   | ACY20    | 5/-    | AF127     | 6/-    | BFY50    | 8/6  | JTX4A   | 6/8  | 2N1304 | 6/-   | 1                   | 4B32        | 80/- 1 | ACT9 460/-                                                                                                                                                                                                                                                                                                                                                                                                                                                                                                                                                                                                                                                                                                                                                                                                                                                                                                                                                                                                                                                                                                                                                                                                                                                                                                                                                                                                                                                                                                                                                                                                                                                                                                                                                                                                                                                                                                                                                                                                                                                                                                                     |
| 00   |           |        | OC78  | 5/-   | OC202   | 13/-   | ACY21    | 6/-    | AF178     | 12/6   | BFY52    | 6/6  | MAT101  | 8/6  | 2N1756 | 15/-  | 1                   | 4X 150 A    |        | GU50 35/-                                                                                                                                                                                                                                                                                                                                                                                                                                                                                                                                                                                                                                                                                                                                                                                                                                                                                                                                                                                                                                                                                                                                                                                                                                                                                                                                                                                                                                                                                                                                                                                                                                                                                                                                                                                                                                                                                                                                                                                                                                                                                                                      |
| 00   |           |        | OC78D | 5/-   | OC203   | 10/6   | ACY22    | 3/6    | AF186     | 17/6   | B8Y26    | 5/-  | MAT120  | 7/9  | 2N2068 | 20/-  | l .                 | 13E1        | 190/-  | QQV03-10                                                                                                                                                                                                                                                                                                                                                                                                                                                                                                                                                                                                                                                                                                                                                                                                                                                                                                                                                                                                                                                                                                                                                                                                                                                                                                                                                                                                                                                                                                                                                                                                                                                                                                                                                                                                                                                                                                                                                                                                                                                                                                                       |
| 00   |           |        | OC81  | 5/-   | OC204   | 12/6   | A D140   | 16/-   | AFY19     | 22/6   | BSY28    | 5/-  | MAT121  | 8/6  | 28002  | 20/-  |                     | 807         | 9/-    | 30 -                                                                                                                                                                                                                                                                                                                                                                                                                                                                                                                                                                                                                                                                                                                                                                                                                                                                                                                                                                                                                                                                                                                                                                                                                                                                                                                                                                                                                                                                                                                                                                                                                                                                                                                                                                                                                                                                                                                                                                                                                                                                                                                           |
|      |           |        | OC81D | 3/-   | OC205   | 15/-   | AD149    | 16/-   | AFZ11     | 17/-   | BSY65    | 5/-  | V30/308 | 20/- | 28003  | 20/-  | 1                   | 812A        | 57/6   | QY3-125 160/-                                                                                                                                                                                                                                                                                                                                                                                                                                                                                                                                                                                                                                                                                                                                                                                                                                                                                                                                                                                                                                                                                                                                                                                                                                                                                                                                                                                                                                                                                                                                                                                                                                                                                                                                                                                                                                                                                                                                                                                                                                                                                                                  |
|      | 42        |        | OC83  | 5/-   | OC206   | 22/8   | AF102    | 18/-   | AFZ12     | 10/-   | GET103   | 5/   | 2G309   | 5/-  | 28004  | 15/-  | 1                   | 829B        | 60/-   | QY3-250A                                                                                                                                                                                                                                                                                                                                                                                                                                                                                                                                                                                                                                                                                                                                                                                                                                                                                                                                                                                                                                                                                                                                                                                                                                                                                                                                                                                                                                                                                                                                                                                                                                                                                                                                                                                                                                                                                                                                                                                                                                                                                                                       |
|      | 43        |        | OC84  | 5/-   | AC107   | 10/-   | AF114    | 6/6    | ASY26     | 6/6    | GET104   | 8/-  | 26371 A | 4/6  | 28005  | 50/-  | 1                   | 5551A       | 300/-  | 230/-                                                                                                                                                                                                                                                                                                                                                                                                                                                                                                                                                                                                                                                                                                                                                                                                                                                                                                                                                                                                                                                                                                                                                                                                                                                                                                                                                                                                                                                                                                                                                                                                                                                                                                                                                                                                                                                                                                                                                                                                                                                                                                                          |
| 00   |           |        | OC122 | 12/6  | AC126   | 6/6    | AF115    | 6/-    | ASY28     | 6/8    | GET106   | 10/- | 2G381   | 5/-  | 28006  | 20/-  |                     | 6146        | 27/6   | Q¥4-400 300/-                                                                                                                                                                                                                                                                                                                                                                                                                                                                                                                                                                                                                                                                                                                                                                                                                                                                                                                                                                                                                                                                                                                                                                                                                                                                                                                                                                                                                                                                                                                                                                                                                                                                                                                                                                                                                                                                                                                                                                                                                                                                                                                  |
| 00   |           |        | OC139 | 7/6   | AC127   | 7/6    | AF116    | 6/6    | ASZ20     | 7/6    | GET113   | 4/-  | 2N410   | 3/6  | 28012  | 140/- | 1                   | 6197        | 20/-   | U19 40/-                                                                                                                                                                                                                                                                                                                                                                                                                                                                                                                                                                                                                                                                                                                                                                                                                                                                                                                                                                                                                                                                                                                                                                                                                                                                                                                                                                                                                                                                                                                                                                                                                                                                                                                                                                                                                                                                                                                                                                                                                                                                                                                       |
| 00   |           |        | OC140 | 9/6   | AC128   | 6/6    | AF117    | 5/-    | A8Z21     | 12/6   | GET115   | 8/6  | 2N412   | 3/6  | 28018  | 60/-  | 1                   | 7360        | 30/-   | XR1-6400A                                                                                                                                                                                                                                                                                                                                                                                                                                                                                                                                                                                                                                                                                                                                                                                                                                                                                                                                                                                                                                                                                                                                                                                                                                                                                                                                                                                                                                                                                                                                                                                                                                                                                                                                                                                                                                                                                                                                                                                                                                                                                                                      |
| 0.   |           | 4/-    |       | AC174 | i       | 1      |          | C120.  | 2011122   |        | . 1      |      | 1007    |      | 28103  | 25/-  |                     | 8005        | 110/-  | 150/-                                                                                                                                                                                                                                                                                                                                                                                                                                                                                                                                                                                                                                                                                                                                                                                                                                                                                                                                                                                                                                                                                                                                                                                                                                                                                                                                                                                                                                                                                                                                                                                                                                                                                                                                                                                                                                                                                                                                                                                                                                                                                                                          |
| 0.0  | / L       | 3/6    |       | MC170 | is comp | rement | ary to A | (C128; | ZIN 1 132 | is com | plementa | ryto | 1697    |      | 28104  | 15/-  |                     |             |        | 200.                                                                                                                                                                                                                                                                                                                                                                                                                                                                                                                                                                                                                                                                                                                                                                                                                                                                                                                                                                                                                                                                                                                                                                                                                                                                                                                                                                                                                                                                                                                                                                                                                                                                                                                                                                                                                                                                                                                                                                                                                                                                                                                           |
| 4 .  | descript. | 100    |       |       |         |        |          |        |           |        |          |      |         |      |        | -     | THE PERSON NAMED IN | The same of |        | and the second s |

VIEN ORDERING BY POST PLEASE ADD 2/6 IN £ FOR HANDLING AND POSTAGE. NO C.O.D. ORDER'S ACCEPTED. IN ORDER TO AVOID DELAYS PLEASE SEND ALL MAIL ORDERS AND CORRESPONDENCE TO OUR HEAD OFFICE AT 44A WESTBOURNE GROVE, W.2, AND NOT TO THE RETAIL SHOP

## **FULLY** GUARANTEED



## FIRST QUALITY **VALVES**

|                                                                                                                                                                                                                                                                                                                                                                                                                                                                                                                                                                                                                                                                                                                                                                                                                                                                                                                                                                                                                                                                                                                                                                                                                                                                                                                                                                                                                                                                                                                                                                                                                                                                                                                                                                                                                                                                                                                                                                                                                                                                                                                               |                                                                                                                                                                                                                                                                                                                                                                                                                                                                                                                                                                                                                                                                                                                                                                                                                                                                                                                                                                                                                                                                                                                                                                                                                                                                                                                                                                                                                                                                                                                                                                                                                                                                                                                                                                                                                                                                                                                                                                                                                                                                                                                                | BRAND                                                                                                                                                                                                                                                                                                                                    |                                                                                                                                                                                                                                                                                                                                                                                                                                                                                                                                                                                                                                                                                                                                                                                                                                                                                                                                                                                                                                                                                                                                                                                                                                                                                                                                                                                                                                                                                                                                                                                                                                                                                                                                                                                                                                                                                                                                                                                                                                                                                                                                |                                                                                                                                                                                                                                                                                                                                                                                                                                                                                                                                                                                                                                                                                                                                                                                                                                                                                                                                                                                                                                                                                                                                                                                                                                                                                                                                                                                                                                                                                                                                                                                                                                                                                                                                                                                                                                                                                                                                                                                                                                                                                                                              |
|-------------------------------------------------------------------------------------------------------------------------------------------------------------------------------------------------------------------------------------------------------------------------------------------------------------------------------------------------------------------------------------------------------------------------------------------------------------------------------------------------------------------------------------------------------------------------------------------------------------------------------------------------------------------------------------------------------------------------------------------------------------------------------------------------------------------------------------------------------------------------------------------------------------------------------------------------------------------------------------------------------------------------------------------------------------------------------------------------------------------------------------------------------------------------------------------------------------------------------------------------------------------------------------------------------------------------------------------------------------------------------------------------------------------------------------------------------------------------------------------------------------------------------------------------------------------------------------------------------------------------------------------------------------------------------------------------------------------------------------------------------------------------------------------------------------------------------------------------------------------------------------------------------------------------------------------------------------------------------------------------------------------------------------------------------------------------------------------------------------------------------|--------------------------------------------------------------------------------------------------------------------------------------------------------------------------------------------------------------------------------------------------------------------------------------------------------------------------------------------------------------------------------------------------------------------------------------------------------------------------------------------------------------------------------------------------------------------------------------------------------------------------------------------------------------------------------------------------------------------------------------------------------------------------------------------------------------------------------------------------------------------------------------------------------------------------------------------------------------------------------------------------------------------------------------------------------------------------------------------------------------------------------------------------------------------------------------------------------------------------------------------------------------------------------------------------------------------------------------------------------------------------------------------------------------------------------------------------------------------------------------------------------------------------------------------------------------------------------------------------------------------------------------------------------------------------------------------------------------------------------------------------------------------------------------------------------------------------------------------------------------------------------------------------------------------------------------------------------------------------------------------------------------------------------------------------------------------------------------------------------------------------------|------------------------------------------------------------------------------------------------------------------------------------------------------------------------------------------------------------------------------------------------------------------------------------------------------------------------------------------|--------------------------------------------------------------------------------------------------------------------------------------------------------------------------------------------------------------------------------------------------------------------------------------------------------------------------------------------------------------------------------------------------------------------------------------------------------------------------------------------------------------------------------------------------------------------------------------------------------------------------------------------------------------------------------------------------------------------------------------------------------------------------------------------------------------------------------------------------------------------------------------------------------------------------------------------------------------------------------------------------------------------------------------------------------------------------------------------------------------------------------------------------------------------------------------------------------------------------------------------------------------------------------------------------------------------------------------------------------------------------------------------------------------------------------------------------------------------------------------------------------------------------------------------------------------------------------------------------------------------------------------------------------------------------------------------------------------------------------------------------------------------------------------------------------------------------------------------------------------------------------------------------------------------------------------------------------------------------------------------------------------------------------------------------------------------------------------------------------------------------------|------------------------------------------------------------------------------------------------------------------------------------------------------------------------------------------------------------------------------------------------------------------------------------------------------------------------------------------------------------------------------------------------------------------------------------------------------------------------------------------------------------------------------------------------------------------------------------------------------------------------------------------------------------------------------------------------------------------------------------------------------------------------------------------------------------------------------------------------------------------------------------------------------------------------------------------------------------------------------------------------------------------------------------------------------------------------------------------------------------------------------------------------------------------------------------------------------------------------------------------------------------------------------------------------------------------------------------------------------------------------------------------------------------------------------------------------------------------------------------------------------------------------------------------------------------------------------------------------------------------------------------------------------------------------------------------------------------------------------------------------------------------------------------------------------------------------------------------------------------------------------------------------------------------------------------------------------------------------------------------------------------------------------------------------------------------------------------------------------------------------------|
| 0B2                                                                                                                                                                                                                                                                                                                                                                                                                                                                                                                                                                                                                                                                                                                                                                                                                                                                                                                                                                                                                                                                                                                                                                                                                                                                                                                                                                                                                                                                                                                                                                                                                                                                                                                                                                                                                                                                                                                                                                                                                                                                                                                           | 7/6 90CV 25/- 8550 30/- 5/- 95A1 5/6 6888 17/6 190/- 15082 17/6 8987 150/- 15/- 15083 8/- 8922 12/6 5/- 150C2 4/- 8939 40/- 15/- 220PA 7/- 7360 30/- 70/- 220PH 5/- 7350 30/- 15/- 220PA 7/- 7360 30/- 17/- 822B 35/- 77885 22/6 9/- 304TH 2/- 12/- 310A 25/- 8032 25/- 13/- 240/- 8051 110/- 12/- 310A 25/- 8032 25/- 13/- 12/- 310A 25/- 8138 52/6 13/- 810A 25/- 8138 52/6 13/- 814 80/- 8003 1/4 10/- 715A 30/- 9002 5/6 13/- 801A 7/6 10/- 801A 25/- 8138 52/6 13/- 814 83/- 80/- A2293 1/4 14/- 813 80/- A2293 1/4 14/- 813 80/- A2293 1/4 14/- 813 80/- AC/PH 12/- 14/- 814 80/- AC/PH 12/- 14/- 815 80/- AC/PH 12/- 14/- 814 80/- AC/PH 12/- 14/- 815 80/- AC/PH 12/- 14/- 814 80/- AC/PH 12/- 14/- 815 12/- 14/- 816 80/- AC/PH 12/- 14/- 817 80/- AC/PH 12/- 14/- 818 80/- AC/PH 12/- 14/- 818 80/- AC/PH 12/- 14/- 818 80/- AC/PH 12/- 14/- 814 80/- AC/PH 12/- 14/- 815 12/- 14/- 816 80/- AC/PH 12/- | DF98                                                                                                                                                                                                                                                                                                                                     | 9.9. PL81 7. U301 11. Z800U 7. PL82 7. U303 7. Z801U 7. PL83 7. U403 7. Z801U 7. PL83 6.6 U404 5. Z900T 9. PL302 14. UABC9073 CV83 7. Z901U 9. PL302 14. UABC9073 CV83 7. Z901U 9. PL302 14. UABC9073 CV83 7. Z901U 9. PL302 13. UBC91 7. CV220 0. PM84 8. UBC91 13. UBC91 7. CV230 0. PM84 8. UBC91 8. CV226 15. UC92 6. CV345 6. CV345 0. PV82 5.6 UC92 6. CV345 0. PV82 5.6 UC92 6. CV345 0. PV82 5.6 UC93 9. CV404 0. PV82 5.6 UC93 9. CV404 0. PV82 5.6 UC93 9. CV404 0. PV82 5. UC92 6. CV345 0. PV85 6. CV4000 0. PV85 6. CV4000 0. PV85 6. CV4000 0. PV85 7. CV4011 0. PV85 7. CV4 | 30 -    36 -    95 -    95 -    95 -    15 -    15 -    15 -    15 -    15 -    15 -    15 -    15 -    15 -    15 -    15 -    15 -    15 -    15 -    15 -    15 -    15 -    15 -    15 -    15 -    15 -    15 -    15 -    15 -    15 -    15 -    15 -    15 -    15 -    15 -    15 -    15 -    15 -    15 -    15 -    15 -    15 -    15 -    15 -    15 -    15 -    15 -    15 -    15 -    15 -    15 -    15 -    15 -    15 -    15 -    15 -    15 -    15 -    15 -    15 -    15 -    15 -    15 -    15 -    15 -    15 -    15 -    15 -    15 -    15 -    15 -    15 -    15 -    15 -    15 -    15 -    15 -    15 -    15 -    15 -    15 -    15 -    15 -    15 -    15 -    15 -    15 -    15 -    15 -    15 -    15 -    15 -    15 -    15 -    15 -    15 -    15 -    15 -    15 -    15 -    15 -    15 -    15 -    15 -    15 -    15 -    15 -    15 -    15 -    15 -    15 -    15 -    15 -    15 -    15 -    15 -    15 -    15 -    15 -    15 -    15 -    15 -    15 -    15 -    15 -    15 -    15 -    15 -    15 -    15 -    15 -    15 -    15 -    15 -    15 -    15 -    15 -    15 -    15 -    15 -    15 -    15 -    15 -    15 -    15 -    15 -    15 -    15 -    15 -    15 -    15 -    15 -    15 -    15 -    15 -    15 -    15 -    15 -    15 -    15 -    15 -    15 -    15 -    15 -    15 -    15 -    15 -    15 -    15 -    15 -    15 -    15 -    15 -    15 -    15 -    15 -    15 -    15 -    15 -    15 -    15 -    15 -    15 -    15 -    15 -    15 -    15 -    15 -    15 -    15 -    15 -    15 -    15 -    15 -    15 -    15 -    15 -    15 -    15 -    15 -    15 -    15 -    15 -    15 -    15 -    15 -    15 -    15 -    15 -    15 -    15 -    15 -    15 -    15 -    15 -    15 -    15 -    15 -    15 -    15 -    15 -    15 -    15 -    15 -    15 -    15 -    15 -    15 -    15 -    15 -    15 -    15 -    15 -    15 -    15 -    15 -    15 -    15 -    15 -    15 -    15 -    15 -    15 -    15 -    15 -    15 -    15 -    15 -    15 -    15 -    15 -    15 -    15 -    15 -    15 -    15 - |
| 3Q4 7/- 68Z6 6/- 6PZ5 17/- 1286 4 - 50C3 3Q45 6/6 68Z7 10/- 6P28 12/- 12J56T 3/- 50CD6 3V4 6/- 6C4 4/- 6Q50 10/- 12K5 10/- 48Z8 80/- 6C50T 6/6 6Q7 7/- 12K8 8/- 50L60 4/- 6E7G 6/- 12Q70T 5/5 52KU 5/- 6E7G 6/- 12Q70T 5/6 52KU 5/- 6E7G 8/- 12SCT 4/- 5CG 5/- 6E7G 8/- 12SCT 4/- 5CG 6/- 5E7G 7/- 12SF5 9/- 6ZBT 5/- 5E4GY 9/- 20/- 6E8T 8/- 12SCT 4/- 5CG 6E7G 8/- 6E7G 8/- 12SCT 7/- 75CT 5/- 5CG 6E7G 8/- 6E7G 8/- 12SCT 7/- 75CT 5/- 5CG 6E7G 8/- 6E7G |                                                                                                                                                                                                                                                                                                                                                                                                                                                                                                                                                                                                                                                                                                                                                                                                                                                                                                                                                                                                                                                                                                                                                                                                                                                                                                                                                                                                                                                                                                                                                                                                                                                                                                                                                                                                                                                                                                                                                                                                                                                                                                                                | EBF89 6/6 EL81 9/- GZ37 12/6<br>EBL1 14/- EL82 8/- HABC96 8- PEN25<br>EBL31 22/6 EL83 6/6 HBC90 4/8 PEN45 6<br>EC86 11/6 EL83 6/6 HBC90 4/8 PEN45 6<br>EC82 10/- EL85 7/6 HF93 6/-<br>EC92 6/6 EL86 8/- HF94 5/6 PEN466<br>ECC33 10/- EL90 5/6 HL23 6/- PEN220A<br>ECC34 8/- EL95 5/- HL23DD6/-<br>ECC35 17/- EL860 22/- HL41 4/- PEN888 | 36   TP2820 7/6   XC16   7/- CV4038                                                                                                                                                                                                                                                                                                                                                                                                                                                                                                                                                                                                                                                                                                                                                                                                                                                                                                                                                                                                                                                                                                                                                                                                                                                                                                                                                                                                                                                                                                                                                                                                                                                                                                                                                                                                                                                                                                                                                                                                                                                                                            | 3 7/-<br>4 6/-<br>5 7/-<br>6 7/6<br>7 7/6<br>8 5/6<br>9 14/-<br>0 8/-<br>225/-<br>312/-                                                                                                                                                                                                                                                                                                                                                                                                                                                                                                                                                                                                                                                                                                                                                                                                                                                                                                                                                                                                                                                                                                                                                                                                                                                                                                                                                                                                                                                                                                                                                                                                                                                                                                                                                                                                                                                                                                                                                                                                                                      |
| 5U8         8/-         6CL6         9/-         6SLTGT 6/-         128JT         4/-         83A1           5V4G         7/6         6CM7         10/-         6SNTGT 5/8         128LT         6/-         85A2         7/-         128LTGT         85A2         7/-         85A3         85A2         7/-         85A3         85A2         7/-         85A3         85A2         7/-         85A3         90AG         90AC         90C1         90                                                                                                                                                                                                                                                                                                                                                                                                                                                                                                                                                                                                                                                                                                                                                                                                                                                                                           | 7/6 5964 10/- DET23<br>7/6 6080 27/6 110/-<br>46/- 6146 30/- DET24 50/-<br>46/- 6197 20/- DF66 7/-                                                                                                                                                                                                                                                                                                                                                                                                                                                                                                                                                                                                                                                                                                                                                                                                                                                                                                                                                                                                                                                                                                                                                                                                                                                                                                                                                                                                                                                                                                                                                                                                                                                                                                                                                                                                                                                                                                                                                                                                                             | ECC83 5/6 ELB82 17/- KT8 35/- PENDD <sup>4</sup> 4 El-<br>ECC84 5/6 ELB80 13/- KT24 8/-<br>ECC85 5/- EM34 13/- KT32 6/6 PF86 1<br>ECC86 7/- EM71 12/6 KT36 17/6 PF812 0<br>ECC88 8/- EM80 7/- KT41 7/6 PF120                                                                                                                             | )/- U24 12/6 Z5028 42/- CV4045<br>D20 U25 14/- Z503M 45/- CV4046<br>D/- U26 14/- Z520M 25/- CV4048<br>D/- U76 4/- Z700U 7/6 CV4048                                                                                                                                                                                                                                                                                                                                                                                                                                                                                                                                                                                                                                                                                                                                                                                                                                                                                                                                                                                                                                                                                                                                                                                                                                                                                                                                                                                                                                                                                                                                                                                                                                                                                                                                                                                                                                                                                                                                                                                             | 5 10/-<br>690/-<br>760/-<br>8                                                                                                                                                                                                                                                                                                                                                                                                                                                                                                                                                                                                                                                                                                                                                                                                                                                                                                                                                                                                                                                                                                                                                                                                                                                                                                                                                                                                                                                                                                                                                                                                                                                                                                                                                                                                                                                                                                                                                                                                                                                                                                |

WE REQUIRE URGENTLY: KLYSTRONS 2K25 and 723A/B; VALVES 4C35, 813, 5C22, 845, 810, 30/- EACH PAID SUBJECT TO TEST.

MINIATURE KEY SWITCHES. (P.O. Lever Type 1000),

MINIATURE KEY SWITCHES. (P.O. Lever Type 1000), centre off. 2 c/o each way. 7/6 ea.

RE-SETTABLE HIGH SPEED COUNTER (3 × I × ½in.)
3 digit. 12/24/48 v. (state which), 32/6 ea. P.P. 2/6.
HIGH SPEED MAGNETIC COUNTERS (4×I×Iin.) 4
digit. 12/24/48 v. (state which), 6/6 ea. P.P. 1/SOLATRON REGULATED POWER SUPPLY (SRS 152)
0-500 v. 200 m.a. 6.3v. 5a. £17/10/-, P.P. 50/-.
R.F. AMMETERS 3in. Rnd. 0/6 amp. 10/- ea. P.P. 2/6.
COPPER LAMINATE PRINTED CIRCUIT BOARD (8½ × 5½ × T½in.), 2/6 sheet, 5 for 10/-.

## BULK COMPONENT OFFERS

100 Capacitors (latest types) 50pF to .5μF.

250 Resistors \(\frac{1}{2}\) and \(\frac{1}{2}\) watt.
250 Resistors \(\frac{1}{2}\) and \(\frac{1}{2}\) watt.
250 Hi-Stab Resistors, \(\frac{1}{2}\), \(\frac{1}{2}\) and \(\frac{1}{2}\) watt.
25 Vireous \(\frac{1}{2}\)/\(\frac{1}{2}\) Precision Resistors, \(\frac{1}{2}\)/\(\frac{1}{2}\) (several standards

included).

12 Precision Capacitors 1 and 2% (several standards included).

12 Electrolytics (miniature and standard sizes).
ANY ITEM 10/-. ANY 5 ITEMS £2

YENNER LIGHTWEIGHT ACCUMULATORS (1 oz. 1½ × 13×½in.) 2 v. 1.5 a.h., 12/6 ea. (with electrolyte and charging inst.). CARPENTER POLARISED RELAY 18,000 turns at 4000Ω

LAPPENTER PULANISED RELAY 18,000 turns at 4000Ω 15/- (with base). ALL Types of G.E.C./SIEMENS/ S.T.C. Sealed relays stocked. MAINS RELAY (240 v. A.C.). 12 H.D. make contacts, 20/- ea., pp. 2/6. REED RELAYS (2 Herkons) S.T.C. 2426-582-15, 2 make.

10-15 volt coil, 15/- ea.
"3000" TYPE RELAYS (Ex. New Equip.) 10 for 25/-

(our choice), p.p. 5/-.
SYNCHRONOUS CHOPPERS (A.E.I.) CK4. Reed tuned

100 c/s., 25/- ea.

AMPLIFIED TELEPHONE HANDSET. Type 706 with built-in transistor amplifier and volume control, 35/- ea., p.p. 2/6.

ZENER DIODES 3 to 50 volt. 5%. 1.5 watt, 3/6; 10

TELEPHONE CONNECTING WIRE (internal) Twin twisted.
Copper Conductor 250 yd. Coils 25/-, p.p. 5/THYRISTOR LAMP DIMMER/SPEED CONTROL KITS.
200 watt kit, 27/6, P.P. 2/6; 500 watt kit, 37/6,
P.P. 2/6.

200 wate kit, 21/6, P.P. 2/6; 500 wate kit, 37/6, P.P. 2/6.

SILICON CONTROLLED RECTIFIERS (Thyristors) BTY87 (100r) 100 p.i.v. 12 amp., 15/- ea.; TBY91 (150r) 150 p.i.v. 16 amp., 20/-; CRS25/10 100 p.i.v. 25 amp., 30/-; CRS25/40 400 p.i.v. 25 amp., 60/-; CRS1/20 200 p.i.v. 1 amp., 5/6; CRS1/40 400 p.i.v. 1 amp., 7/6; CRS3/40 400 p.i.v. 3 amp., 10/- ea.

SILICON DIODES. RS2206/2/- ea., £1 doz.; RS240 3/- ea., 30/- doz.; RS280 4/- ea., 40/- doz.; IS103/BY100 4/- ea., 40/- doz.; RS310 af (avalanche) 6/- ea., 60/- doz.; IS413 5/- ea., 50/- doz.; RS610, 10/- ea., 85640 20/- ea.; RS812 40/- ea.; RS845 60/- ea. PRODUCTION BATCH COUNTER (BURNDEFT) BE403. Condition: New £15 ea., P.P. 20/- OSCILLOSCOPES. Cossor 1035, £1/710/-; 1049, £20; Solartron D300, £20, P.P. any unit £2/10/-; 1049, £20; Solartron D300, £20, P.P. any unit £2/10/-; 1049, £20; Solartron D300, £20, P.P. any unit £2/10/-; 1049, £20; Solartron D300, £20, P.P. any unit £2/10/-; 1049, £20; Solartron D300, £20, P.P. any unit £2/10/-; 1049, £20; Solartron D300, £20, P.P. any unit £2/10/-; 1049, £20; Solartron D300, £20, P.P. any unit £2/10/-; 1049, £20; Solartron D300, £20, P.P. any unit £2/10/-; 1049, £20; Solartron D300, £20, P.P. any unit £2/10/-; 1049, £20; Solartron D300, £20, P.P. any unit £2/10/-; 1049, £20; Solartron D300, £20, P.P. any unit £2/10/-; 1049, £20; Solartron D300, £20, P.P. any unit £2/10/-; 1049, £20; Solartron D300, £20, P.P. any unit £2/10/-; 1049, £20; Solartron D300, £20, P.P. any unit £2/10/-; 1049, £20; Solartron D300, £20, P.P. any unit £2/10/-; 1049, £20; Solartron D300, £20, P.P. any unit £2/10/-; 1049, £20; Solartron D300, £20, P.P. any unit £2/10/-; 1049, £20; Solartron D300, £20, P.P. any unit £2/10/-; 1049, £20; Solartron D300, £20, P.P. any unit £2/10/-; 1049, £20; Solartron D300, £20, P.P. any unit £2/10/-; 1049, £20; Solartron D300, £20, P.P. any unit £2/10/-; 1049, £20; Solartron D300, £20, P.P. any unit £2/10/-; 1049, £20; Solartron D300, £20, P.P. any unit £2/10/-; 1049, £20; Solartron D300, £20, P.P. any unit £2/10/-

TELEPHONE DESK SETS (type 706), Brand new, 95/-..

P.P. 51-. SILICON BRIDGE UNITS. GEX541 80 p.i.v. 10a., 37/6; EIIBD-RC 100 p.i.v. 10a., 37/6; GA31-A (Germ.). 200 p.i.v., 2a., 20/-. SORENSON VOLTAGE REGULATORS. Type LT-1000-2S. £25 ea.

P.C. CONNECTORS (13 way in-line), 4/6 pair.

VIDICON TUBES Type P826 £5 ea. (personal callers only).

WESTON METERS. 3in. Rnd. 200 microamp., 30/- ea.;

350-0-350 m/v., 25/- ea.

SPEAKER BARGAINS. E.M.I. 13×Bin. with double

Tweeters 15 ohm. 65/-, P.P. 5/-. As above less

tweeters 3 or 15 ohm. 45/- ea., P.P. 5/-.

FANE 12in. 20 watt (Dual Cone), 95/-, P.P. 5/-.

PHASE SENSITIVE VOLTMETERS (Solartron UP250/253).

665

€65

TRANSFORMERS L.T. SOv. at 5 amp. 19-0-19v. 1/2 amp.

25/-, P.P. 5/-.
TRANSFORMERS H.T. 625-0-625v. at 110 m.a., 6.3v. at 2a., 6.3v. at 3a. c.t. Parmeko Neptune series, 35/-. P.P. 5/-.

TRANSFORMERS, H.T. (oil filled), 565-0-565v. 400 m.a. & 375-0-375v. 250 m.a. 37/6 ea., p.p. 7/6.
ELECTRIC SLOTMETERS (1/-) 25 amp. L.R. 240v. A.C.,

85/- ea., P.P. 5/-.

QUARTERLY ELECTRIC CHECK METERS 40 amp. 240v. A.C., 20/- ea., P.P. 5/-.

TRANSISTOR POWER SUPPLY. 2×12v. at 250 m.a. 240v. 50 c/s. input, 25/- ea., P.P. 5/- (made by E.M.I.).

STEP-DOWN TRANSFORMERS. PRI. 200/250v. Sec. I. 115v. at 1.25 amps.; Sec. 2. 25v. at 5 amp., 25/- ea., P.P. 5/-.

## PATTRICK KINNIE δ<sub>t</sub>

81 PARK LANE, HORNCHURCH, ESSEX Tel.: ROMFORD 44473

## DAMAGED METER?

Have it repaired by Glaser

Reduce overheads by having your damaged Electrical Measuring Instruments repaired by L. Glaser & Co. Ltd. We specialise in the repair of all types and makes of Voltmeters, Ammeters, Micro-ammeters, Multirange Test Meters, Electrical Thermometers, California, California,

REPAIRS

Recording Instruments, Leak Detectors, Temp. Controllers, all types Bridges & Insulation Testers, etc.

As contractors to various Government Departments we are the leading Electrical Instrument Repairers in the Industry. For prompt estimate and speedy delivery send defective instruments by registered post, or write to Dept. W.W.:—

L. GLASER & CO. LTD.

1-3 Berry Street, London, E.C.1 Tel.: Clerkenwell 5481-2

WW-167 FOR FURTHER DETAILS



LP. & STEREO

PROFIS SATURE.

AND HAMPSGAMES

RECORDS

Carried Market

Send stamps value 9d. for 16 page booklet and supplementary data sheet Nos. I and 4 giving the fullest and latest information.

CECIL E. WATTS LIMITED Darby House

Sunbury-on-Thames, Middx.

WW-168 FOR FURTHER DETAILS

## CURSONS TRANSISTORS

## ALL GUARANTEED

I/- each, BAY31, BAY50, DK10, OA70, OA81. 2/- each. XA101, XA102, OC71, OC72, OC81, OC81D, OC44, OC45, GET16, FST3/1, ACY22. 3/- each. OC139, OC140, 2N706, 2N708, 2N2894 BY100, RAS310AF, 2N914, BSY26, BSY27 BSY95A, AFZ12. BFY18, BFY19, BFY26. 7/6 each. RAS508AF, CRS3/40, BLY10, BLY11, BUY10, BUY11, ADY22, ADY23, ADY24, OC26.

## ZENER DIODES

3.9 v. to 26 v., 4 w. 3/0 each; 1.5 w. 4/;; 7 w. 5/- ea.

CURSONS, 78 BROAD STREET, CANTERBURY, KENT. S.A.E. LATEST NEW LIST

## SPLESSIONAL THE YUKAN AEROSOL WAY — Get these AIR DRYING GREY HAMMER or BLACK WRINKLE (CRACKLE) Finishes Other Yukan Air

Yukan Acrosol spraykit contains 16 ozz. fine quality durable easy instant-spray. No stowe baking required. Hamquer a vailable in grey, blue, 90d. bronze. Modern Eggshell Black Wrinkie (Crackle) sil at 14/11 at our counter or 15/11, carriage paid, per push-button sell-spray can. Also Durable, heat and water resistant Black Match firish (12 ozz. elf-spray cans.)

resistant Black Fract mount (a. o. o. o.) [3] (a carriage pild. SPECIAL OFFER: I can plus optional transferable snap-on trigger handle (value 5/-) for 18/11, carriage paid. Choice of IJ selfspray plain colours and primer (Motor car quality) also available. Anti-Tarnish Gold

Please enclose cheque or P.O. for total amount to: Finishes.

YUKAN, Dept. WW/10, 307a EDGWARE ROAD,

LONDON, W.2.

Open all day Saturday, Closed Thursday alternoons.

SLYDLOK FUSES 15 amp. 230 v. D.C. 440 v. A.C. 1/6 ea., 15/- per doz.

New. 9/6 pr. Moving coil type, with ear muffs for noise excluding. 12/6 pr. Same fitted with moving coil mike, 17/6 pr. Carbon hand mike, 17/6 each. P. & P. 2/each item. No. 10 Assembly Headsets and Mic., moving coil, 17/6 ea. P. & P. 2/6.

TANNOY LOUDSPEAKERS. Re-entrant type, ideal for public address, enclosed in waterproof wooden case, complete with steel baffle designed to produce directional reproduction at 5 watts. 7.50, 27/6 each.

SMALL GEARED MOTORS. 12-24 v. D.C., reversible, with gears attached 15/- ea.; with blower attachment, 12/6 ea.; with fan assembly, 12/6 ea.

TRANSMITTER. BC 625, part of T/R. SCR522. For spares only. Chassis only. Complete with valves. except 832s and Relay. 21/- ea. Carr. U.K. 4/-.

SIEMENS HIGH SPEED RELAYS. H96B type, 50 +50 ohms. 6/- ea.; Type H96D, 500+500 ohms, 6/- ea.; Type H96E, 1,700+1,700 ohms, 7/6 each. Carr. 1/-.

"TELE L" TYPE FIELD TELEPHONES. These "TELE L" TYPE FIELD TELEPHONES. These telephones are fitted in strong steel case complete with Hand Gen. for calling each station. Supplied in new condition and tested. 70/- per pr. Carr. 7/6.

POST OFFICE TYPE RELAYS. 3,000 sers. 2 c/o. 2 m., slugged coil 140 ohms; 2 c/o, slugged coil 500 ohms. All at 6/- each. Carr. 1/-. 3,000 Type, by Ericsson Telephones, 2 1,000Ω 1 Br. 2 Mc. C/O, plus 3 C/Os 12/6 ea., 2,000Ω 4 C/Overs. 10/- ea.; 500Ω 4 C/Overs, 10/- ea. P. & P. 1/- ea.

MORSE KEYS. No. 8 assembly complete with leads. terminals and cover, 6/6 each. Carr. 2/-.

PRESSURE GAUGE. 2in. round brass case, 0-160lb. 9/6 each. Carr. 1/6.

VIBRATORS. 6 v. 4 pin: 12 v. 4 pin: 12 v. 7 pin. Syn. All 6/- each. Carr. 1/-.

ELECTRO MAGNETIC COUNTERS. Reg up to 9999, coil res. 300Ω 5/- each. Carr. 1/-. Register equipment.

ELECTRIC PRIMING PUMPS. AMERICAN SURPLUS. 24 v. D.C. Overall size 7×2½×2½in, 7 G.P.H. Brand New. 37/6 eech. Carr. 2/-.

P.O. TYPE Desk Telephones. Type 162CB, no bell or ringing dial, black only. Brand new, boxed, 27/6. Carr. 2/6 each.

P.O. TYPE TELEPHONE HAND GENERATORS. 38 v. A.C. New 7/6. P. & P. 1/-.

MODULATION TRANSFORMERS. 150 watts, suitable for pair 813s, driving 313s. Size 6in. × 5in × 3½in. Brand new, boxed. Price 27/6. Carr. 4/6.

MEGGER Insulation Tester 500 v. with Contest range from 0.1 ohm to infinity. Bakelite case with hand gen. \$9 es. Carr. 5/6. 2 ranges, ex-Hoover stock.

CUT OUT. 12 v. or 24 v. operation. Heavy duty silver contacts (5c 849), 7/6 ea. Carr. 1/6.

LIGHTWEIGHT HEADSET (part of "88" W. Set Equipt.) complete with Boom mic., carbon made to highest Ministry Spec. Moving coil earpieces. Our price 35/- set. Carr. 3/-. Also Super Lightweight hand set, 17/6 ea. Carr. 2/-.

200 AMP. 24 v. D.C. GENERATORS. Type P3, ex Air Ministry, £9/10/- ea. Carr. 10/6.

MINIATURE RUSSIAN TRANSISTOR RADIOS. Mcd. wave, complete with rechargeable Merc. batteries and 2 spare batteries and charger, leather case, only 65/-. P. & P. 2/-.

P.C.R. 12 V. VIBRATOR POWER PACKS. Brand new, 22/6 ea. P. & P. 5/-.

CONDENSERS. Paper, Sprague, 1 Mf. 500 v., 5/-doz. 1 Mfd. 1,500 v., 7/- doz. (incl. P. & P.)
HEAVY DUTY TERMINALS. Ex. equip.
Black
only, will take spade (rominals and wander plug. 1/6 pr.
15/- doz. pairs. P. & P. 1/6 ea. doz.

11FT. WHIP. AERIALS. 6 Section. Copperised steel and painted. Dia.: & -tin. Complete with moulded base 2½×3½in. 12/6 Complete. P. & P. 2/6.

FATIGUE METERS. 24v. D.C. Consisting of 6 × 496D Relays. 500+500Ω. 6×300Ω Electro Mag. counters, etc. £3/10/- ea., Carr. 4/6d.

S.A.E. all enquiries.



## VERTISEMENTS CLASSIFIED

DISPLAYED SITUATIONS VACANT AND WANTED: £5 5s per single col. inch LINE advertisements (run-on): 6/- per line (approx. 7 words), minimum two lines. Where an advertisement includes a box number (count as 2 words) there is an additional charge of 1/-. SERIES DISCOUNT: 15% is allowed on orders for twelve monthly insertions provided a contract is placed'in advance

BOX NUMBERS: Replies should be addressed to the Box number in the advertisement, c/o Wireless World, Dorset House, Stamford Street, London, S.E.1.

No responsibility accepted for errors.

Advertisements accepted up to OCTOBER 6 for the NOVEMBER issue, subject to space being available.

## SITUATIONS VACANT

INIVERSITY OF NOTTINGHAM.

DEPARTMENT OF ELECTRICAL AND ELECTRONIC ENGINEERING.

EXPERIMENTAL OFFICER.—Applications are invited for the above-appointment to commence as soon as possible. Candidates should have a good knowledge and practical experience of basic electronic circuit techniques using both vacuum-tube and solid-state devices; they will normally be expected to have H.N.C. or equivalent qualification. Salary will be within the range £915. to £1,525 per annum. Forms of application and further particulars, returnable not later than 30th September, 1967, from the Registrar.

and further particulars, returnable not later than 30th september, 1987, from the Registrar.

SUNDERLAND AREA HOSPITAL MANAGEMENT COMMITTEE.

SENIOR ELECTRONIC TECHNICIAN.—Applications are invited for the above post to carry out duties in the Sunderland, South Shields and Cherry Knowle Groups (one of eight similar posts in the Newcastle Region). Qualifications should include the Higher National Certificate (Electronics) or Light Current Electrical Engineering, or City and Guilds Telecommunications Engineering Certificate (Final or Full), or of similar academic level. The person appointed should have wide experience in the electronic field including telecommunications, radio frequency transmission and reception, audio-frequency systems, domestic and public entertainment, pulse generation, automatic control systems, and electro-medical apparatus. Hospital experience would be an advantage. The Technician will be responsible under the Group Engineer, Sunderland Area Hospital Management Committee, for organising a system of routine maintenance covering a wide variety of electronic apparatus. National Health Service conditions of service and salary within the scale 2890-21,300 per annum. The successful applicant will be expected to reside within a reasonable distance of our Headquarter age.

Applications giving full details of age. experience and present salary, together with the sent to the Group Secretary, Sunderland Area Hospital Management Committee, General Hospital, Chester Road, Sunderland within one week.

A N OVERSEAS CAREER with International Aeradio

Management Committee, General Mospital, Chester Road, Sunderland within one week.

A N OVERSEAS CAREER with International Aeradio Limited.
TO meet the requirements of constant growth and expansion, we invite applications from technicians and engineers for an overseas career in North, West and East Africa, the Mediterranean area and the Arabian Gulf. If you have recently completed service in a trade such as Ground Wireless Fitter in the R.A.F. Radio Electrical Artificers in the Royal Navy or R.E.M.E., Army, or have other experience in the maintenance of H.F., and V.H.F. communications, R.T.T. and navigational aids, we should be interested to hear from you. Successful candidates would normally spend six weeks at our Radio Engineering School, Southall Middlesex, before proceeding overseas, but in some cases staff with suitable qualifications and experience may be offered immediate posting. Overseas staff receive a tax-free salary with married and child allowances if appropriate and accommodation, bachelor or and if the assurance schemes.

WRITTEN applications, please to Personnel Manager. International Aeradio Limited, Aeradio House, Hayes Rd. Southall, Middlesex.

MINISTRY of Defence (Army Department). Proof

MINISTRY of Defence (Army Department). Proof and Experimental Establishment, Shoeburyness,

Essex.

ELECTRICAL Engineer (graded E.O./A.E.O.) for project work and investigations concerned with
development of V.H.F. equipment for range instrumentation, including telemetry in high shock loading
environments. Qualifications: Degree. H.N.C. or
equivalent in Electrical Engineering or Electronics plus
at least three years' experience in V.H.F. circuit design
and systems engineering, under 22, minimum qualification is G.C.E. in five subjects, including two scientific/
mathematical subjects at "A" level or equivalent
level. Salary: E.O. (minimum age 26), £1,365-£1,734;
A.E.O. £568; (at 18) £803, (at 22) £1,1365-£1,734;
A.E.O. £568; (at 18) £803, (at 22) £1,1017, (at 26 or
over) £1,243. Prospect of permanent pensionable appointment.—Application forms from Ministry of
Defence CE2(f) (AD), Northumberland House, Northumberland Avenue. London, W.G.2.

umberland Avenue. London, W.O.2. [1845]

TRAINED engineers required for interesting work on radio/radar equipments at a flying unit in North Wales. Apply.—Short Bros. & Harland, Ltd., R.A.E. Llanbedr, Merioneth, N. Wales. [170]

MEDICAL Physics Technician required by clinical enurophysiology, and electroencephalography laboratories of a post-graduate teaching hospital. The work is mainly related to electronic apparatus used in Investigating brain function and is varied and interesting; grading and salary (Whitely Council) according to qualifications and experience.—Applications to House Governor and Secretary, The Maudsley Hospital. Denmark Hill, London, S.E.5.—

ELECTRONIC DESIGN & DEVELOPMENT ENGINEERS (ALL GRADES) SALARIES UP TO £2,800 P.A.

ELECTRONIC TEST & SERVICE ENGINEERS (ALL GRADES) SALARIES UP TO £1,600 p.a.

TECHNICAL SALES ENGINEERS (EXPERIENCED) SALARIES UP TO £1,800 p.a.

ALSO

DRAUGHTSMEN, PRODUCTION ENGINEERS

We have over 500 registered vacancies for above types of engineers in the Home Counties and South England areas. If you have had at least 2 years' experience in British Industry and require a job which offers first class prospects, top salaries and interesting work.

Phone (any time day or night) or write to:—

ELECTRONICS APPOINTMENTS LTD.,

Norman House,
105-109, Strand, W.C.2.

TEMple Bar 5557-8.



7

**A** 

111

3

П

5

П

7



MELMELMEL

ш

## INSTALLATION SERVICE ENGINEERS, PARTICLE ACCELERATOR

Location: Crawley

To install and service Electron Linear Accelerators used principally in hospitals throughout the world for the treatment of cancer.

Ideally we are looking for engineers with previous experience of maintaining fully electron linear accelerators.

We also invite applications from engineers with experience in two or more of the following as we are prepared to give training as necessary.

- 1. High Vacuum Equipment
- 2. High Power Pulse Modulators
- 3. Microwave Equipment or Components
- 4. Transistorised Pulse Circuitry
- 5. Measurement of Ionising Radiations
- 6. Electro-Mechanical Engineering
- 7. Technical Writing
- 8. Radiography

or if you are a Radar Mechanic or Service Engineer; Hospital Electronics or Physics Workshop Technician you may also like to enquire as we are prepared to undertake extensive training for those with sound basic knowledge and experience.

Please write or telephone quoting reference SI/SE/100 for an application form to the Personnel Officer (C), The M.E.L. Equipment Company Ltd., Manor Royal, Crawley, Sussex; telephone Crawley 28787 Ext. 475.

MEIMEIMEIMEIMEI



## The Civil Service

Professional and Technical Appointments

## RADIO AND ELECTRONIC ENGINEERS — BOARD OF TRADE (CIVIL AVIATION)

Qualified engineers required as Assistant Signals Officers in the field of Civil Aviation for the provision and installation of advanced electronic equipment—including the latest type of radar, telecommunications, navigational aids, etc.

QUALIFICATIONS: Degree with 1st or 2nd class honours in Electrical Engineering or Physics, or have passed all examinations for M.I.E.E., A.M.I.E.R.E. or A.F.R.Ae.S.

AGE: 23 and normally under 35 on 31st December, 1967 (extension for Forces and Overseas Civil Service).

SALARY (Inner London): On the scale £1,040-£1,985 (will become £1,110-£2,052 on 1st January, 1968) depending on age and qualifications. Good prospects of promotion. (Reference: S/85/ASO.)

## **EXECUTIVE ENGINEERS** — POST OFFICE

About 30 posts in London and Provinces for electrical, electronic and mechanical engineers to develop and design communications systems & postal service equipment.

QUALIFICATIONS: Degree in Mechanical or Electrical Engineering, Physics, or Applied Physics or, exceptionally, very high professional attainment. Final year students may apply.

SALARY (Inner London): £877-£1,806. Promotion prospects.

AGE: At least 21 and normally under 35 on 31st December, 1967. Some extensions for service in H.M. Forces or Overseas Civil Service. (Reference: S/322).

The above posts are pensionable and APPLICATION FORMS are obtainable from the Secretary, Civil Service Commission, Savile Row, London, W.1. Please quote appropriate reference.

## TEST ENGINEERS

Men qualified to at least O.N.C. or who have had similar training in H.M. Services, and are experienced in the final test of complex transistorised V.H.F. assemblies and subassemblies, are invited to apply for the above posts.

The Company operates pension, life assurance and sick pay scheme. There are good sports, social and club facilities, plus an excellent cafeteria

Please address applications to:

The Personnel Officer,



Park Avenue, Bushey, Herts.

## Science Research Council

## RADIO & SPACE RESEARCH STATION

Ditton Park, Slough, Bucks.

Male Assistant Experimental Officers are required for a three-year tour of duty at Stanley, Falkland Islands, for operating and maintaining advanced apparatus for recording scientific information transmitted by telemetry from satellites (shift work).

Married staff live in rent-free accommodation in modern well-furnished bungalows.

## Qualifications:

University or C.N.A.A. degree, H.N.C. or equivalent qualification. If under age 22, five G.C.E. passes including two science or mathematical subjects at "A" level (or equivalent).

## Salary:

Minimum pay whilst overseas £800 per annum on scale rising to £1,318. Starting pay at 26 years (or over) £1,092. Additional overseas allowances and shift pay.

Send for details to:-

The Secretary, S.R.C., Radio and Space Research Station, Ditton Park, Slough, Bucks.

Tv Service Engineer & Trainee for London retail business of the highest standing; estd over 40 years; good position and prospects for suitable applicants with high standards of service, state age and details of experience.—Box WW 57, Wireless World.

WEST London Aero Club invite "A " and "B" licensed engineers with capital and/or necessary equipment to commence Radio Workshop Alternative propositions may be considered. Write full details to—White. Waltham Airfield, near Maidenhead, Berks.

MEDICAL RESEARCH COUNCIL. Electronics enthusiast wanted for interesting work on experimental apparatus in well equipped laboratory. Salary according to ability, with good prospects of promotion. Apply: The Director, Powered Limbs Research Unit, West Hendon Hospital, Goldsmith Avenue, London, N.W.9.

SERVICE technician for domestic radio and television German, 31, married, 2 children, presently employed as a service workshop manager in Switzerland, seeks permanent position in England or Ireland. Sound knowledge of radio and television techniques. Fully experienced in fault diagnosis and maintenance work of television and radio receivers, tape recorders, record players, etc. Trained for PAL-Colour-TV-Service by Philips (Zurich) and Telefunken (Hannover). Ability to write German technical descriptions and instructions. Please write to: Helmut Fritze, Rosentalwer 11, 6340 Baar/ZG, Switzerland.

## RESEARCH ASSISTANT

A Research Assistant with experience in Applied Physics, Electronics or Instrument, Design is required to assist in investigations into the electrical and electro-optical properties of organic materials.

The work, which is essentially of a practical nature, is connected with the design and development of new test equipment and techniques and with the development of organic electro-optical devices.

Inventiveness and the ability to think practically are more important than paper qualifications. The post offers an opportunity to those working in the fields of instrument and electronics technology to widen their interest and to enter the rapidly expanding polymer and plastics industry.

## **OUALIFICATIONS**

H.N.C. or Pass Degree standard preferred but consideration will be given to those with other qualifications provided that evidence is available of practical ability and experience.

If you are interested, please send a postcard requesting an application to:—

Mrs. A. C. Holdom, Personnel Officer, I.C.I Petrochemical & Polymer Laboratory, P.O. Box 11, The Heath, Runcorn, Cheshire.



## NATIONAL AIR TRAFFIC CONTROL SERVICES Radio Technicians

The Board of Trade has vacancies for men wanting vital and interesting work on the latest equipment in TELECOMMUNICATIONS FOR CIVIL AVIATION at Civil Airports, Air Traffic Control Centres, Radar Stations, and other Engineering Establishments.

\*\*\*\*\*\*\*\*\*\*\*\*

**Qualifications.** Practical experience in at least one of the main branches of Telecommunications. Preference will be given to those candidates with City and Guild Certificates or O.N.C. in Engineering.

Age. 19 or over.

**Salary.** From £812 (at 19) to £1,046 (at 25 or over); scale maximum £1,201. From 1st January 1968 these rates will become £828 (at 19) to £1,076 (at 25 or over); scale maximum £1,242. Non-contributory pension for established staff.

Career Prospects. Radio Technicians are encouraged to study for higher technical and professional qualifications. They are helped in this by part time and, in special cases, full time release. Once qualified, there are excellent prospects of established posts and promotion to higher grades with a salary maximum of £2,174 (£3,105 from 1st January 1968).

| Writefor | details to: | Mr.T.H   | . Malle | tt, B.S | Sc.(Eng.) |
|----------|-------------|----------|---------|---------|-----------|
| C. Eng., | M.I.E.E.,   | Room     | 754,    | The     | Adelphi,  |
| London,  | WC2, mark   | king you | ır enve | lope    | "Recruit- |
| ment EJ  | 6702/1".    |          |         |         |           |

Name

Address

Not applicable to residents outside the U.K.

# ENGINEERS

## IBM computers can give you a future plus

To become a successful IBM Data Processing Customer Engineer, you need more than engineering qualifications. You need to be able to talk confidently and well to any level of customer management, and to have a pleasing personality in your work. As a DPC E, you work in direct contact with your customers, on some of the world's most advanced data processing equipment.

You must have a sound electronic and electromechanical background, such as ONC/HNC Electronic or Electrical, or Radar/Radio/Instrument Fitters course in the armed services.

You will get thorough training on data processing equipment throughout your career. Starting salaries depend on experience and aptitude, but will not be less than £1,100 a year. Salary increases are on merit—within 3 years you could be earning £1,750. Drive and initiative are always well rewarded at IBM; promotions are made on merit and from within the company.

If you would like this chance to become part of a rapidly expanding and exciting computer industry, can maintain a high standard of work in one of the foremost companies in the world, and are between 21 and 31, write to IBM.

Send details of training, experience and age to Miss S. A. Jones, IBM United Kingdom Limited, 389 Chiswick High Road,

London, W4, or simply telephone 01-995 1441, quoting reference DP/WW/843.

IBM

Ideal opportunity to further your experience and be associated with Aeronautical Research and Development ELECTRONIC CRAFTSMEN
ROYAL AIRCRAFT ESTABLISHMENT, BEDFORD

Electronic Craftsmen are required to work in a wide range of new and interesting fields in electronic engineering, covering instrumentation associated with model aircraft, digital data measurements and recording, digital computer techniques, radio telemetry systems coupled to research flying, aircraft simulation involving servo systems and analogue computing, closed circuit television systems, aircraft radio/radar systems with particular reference to automatic blind landing of aircraft and also ground radio/radar systems associated with Air Traffic Control. In all these fields Craftsmen work very closely with research scientists and engineers, and are given every opportunity to expand their experience. Craftsmen are mainly employed in the construction, testing and maintenance of equipments. Encouragement is given to craftsmen to further their technical education. Men who have had an approved apprenticeship or training in electronics, telecommunications, light current electrical engineering or H.M. Forces training in radio, radar and wishing to further their experience should apply. Radio/T.V. service experience would be an advantage. R.A.E. can offer excellent working conditions with good prospects for promotion. Ministry housing scheme available for married candidates from outside the area.

Applications should be made to:-

The Labour Manager, Royal Aircraft Establishment, Bedford Tel.: BEDford 55241 Ext. 594.

UNITED KINGDOM ATOMIC ENERGY AUTHORITY CHAPELCROSS WORKS

## INSTRUMENT MECHANICS

Experienced mechanics with knowledge of electronic equipment and/or industrial instrumentation are required for fault diagnosis, repair and calibration of a wide range of instruments used in nuclear reactors and radiation laboratories.

HOUSING immediately available.

For further details write to:-

Labour Manager, Chapeleross Works. ANNAN. Dumfriesshire

## SENIOR TEST ENGINEERS

The Transmitter Test Department of Pye T V T Limited require Senior Test Engineers for Work on VHF and UHF Television Transmitter Equipment.

Applicants should possess H.N.C. and have had at least three years' experience in the testing of Transmitter Equipment.

Opportunities also exist for Junior Test Engineers with good prospects for promotion. Salary will be negotiable according to experience.

Write in confidence to the:

Personnel Officer, Pye T V T Limited, Coldhams Lane, Cambridge.

Nedical Physics Technician, Grade III, required for the Regional Neurological Centre, to work in Electronics Laboratory on design and development of apparatus concerned with neurology and neurosurgery. There is considerable scope for initiative and the successful candidate will be expected to hold H.N.C. qualification, although consideration will be given to those with O.N.C. and experience in similar field. Whitley Council Conditions of Service. Salary scale £980-£1,300 p.a. Applications with names and addresses of two referees to Hospital Secretary, Newscatte General Hospital, Newcastle upon Tyne, 4. 75 soon as possible.

Soon as possible.

UNIVERSITY OF ABERDEEN. Department of Medical Physics. Applications are invited for the post of Research Assistant to organise and the charge of a small group servicing a wide range of medical electronic equipment and to assist in sever idevelopment projects. Applicants should have experience of modern electronic techniques and construction methods. Appropriate and wide ranging experience is more essential than formal proof of academic ability. Salary on scale £945-£1,415. with initial placing according to qualifications and experience. Superannuation (F.S.S.U.). Further particulars should be obtained from The Secretary, The University, Aberdeen, AB9 1AS, with whom applications (2 copies) should be lodged not later than October 16th, 1967.

## HOME OFFICE

requires

## WIRELESS TECHNICIANS

at Depots throughout the Country

The IOB-Installation and maintenance of V.H.F. and U.H.F. systems for police, fire and civil defence services.

PAY—£892 (at age 21)-£1,201 p.a. Commencing pay at age 25 or over £1,046 p.a. Increase in rates of pay due January, 1968. Five-day, 40 hour week and 3 weeks' paid holiday a year.

Paid sick leave and overtime.

Time off for study-opportunity for a permanent job with non-contributory

Good promotion prospects.

IF YOU HAVE—City and Guilds Intermediate Telecommunications Technicians Certificate or a similar standard of qualification and good experience in Telecommunications, one of these jobs could be yours.

For full details apply to:-

Home Office, G.4 Division (Room 208), Horseferry House, Dean Ryle Street, London, S.W.1.

## UNIVERSITY of BRISTOL

Department of Extra-Mural Studies

## **WEEKEND COURSES**

## COLOUR TELEVISION **AUTUMN 1967**

October 6th, 7th, 8th: Lecturer: H V Sims . . . in Bristol (B.B.C.)

November 24th, 25th, 26th:
Lecturers: Dr. G. B. Townsend, M. H. Cox
A.B.C. T/V)...in Bristol.

November 17th, 18th, 19th: Lecturer: H. V. Sims (B.B.C.) . . . in Stroud, (Glos.).

October 20th, 21st, 22nd: Lecturer: H. V. Sims (B.B.C.) . . . in Salisbury (Wilts.).

Full details from 20a Berkeley Square, Bristol, 8. Telephone: Bristol 24161, ext. 230.



Unidentified aircraft
flying 100 miles out.
Suddenly, radar screen
blanks out.

Bill Stamford moves in fast!

## Skilled or unskilled, you could learn Bill's trade!

Last year, Bill was bored stiff in a dead-end civvy job. Now look at him! He's a qualified R.A.F. Electronic Mechanic. With a spaceage trade at his fingertips and an exciting future ahead. He gets bags of opportunities for sport and soon he'll be on his way to the Mediterranean, where he hopes to learn dinghy sailing. And as if this isn't enough, he's got good friends, four weeks paid leave a year and money to enjoy it all. If this sounds the life for you, visit your nearest R.A.F. Careers Information Office (address in phone book) or post off the coupon and get all the facts.

| R.A.F. Careers Information Service (864DT1), Victory House, Kingsway. London, W.C.2. Please send, without obligation, details of R.A.F. Careers. You can join when you are 17. (Enquires from U.K. Residents only.) |
|---------------------------------------------------------------------------------------------------------------------------------------------------------------------------------------------------------------------|
| Name                                                                                                                                                                                                                |
| Address                                                                                                                                                                                                             |
| Date of Birth                                                                                                                                                                                                       |
| THE ROYAL AIR FORCE                                                                                                                                                                                                 |

## **English Electric Computers**

## **Computer Servicing**

"System 4" is English Electric's latest range of computers. These machines are highly sophisticated, using micro-integrated circuitry and the latest electronic techniques.

The demand for these machines has already reached a very high level and sales continue to rise. This has created an immediate need for engineers to service these computers.

The men required to fill these positions should have the following qualifications:—HNC/ONC; a knowledge of radar servicing in the forces or industry; and a logical approach to complex problems. Applicants with relevant practical experience will also be considered.

Salaries and staff conditions are excellent.

Training is given on full pay in our schools at London and Newcastle.

If you are interested in one of these positions and want to make a career with the foremost computer Company in Europe. Apply in writing to:—Personnel Officer, Dept. WW.M.29, English Electric Computers Limited, 24 Minerva Road, Park Royal, London, N.W.10.

## Electronic Technicians

Tektronix Guernsey Ltd. has vacancies in the Test Department for technicians competent to work on the Company's wide range of oscilloscopes and associated equipment. Successful applicants are likely to have had at least two years' experience of fault finding on complex electronic equipment. Alternatively recognised qualifications may substitute for practical experience. The Company is attractively situated in the Channel Islands and offers good conditions of employment. Application forms may be obtained from the



Personnel Manager, P.O. Box 65, Guernsey, quoting Ref. No. WW/3.

## Government of ZAMBIA REQUIRES

## TELECOMMUNICATIONS TECHNICIANS

for the General Post Office on contract for one tour of 36 months in the first instance. Commencing salary according to age and experience in scales (including overseas addition) indicated below. A supplement of not less than £200 a year is also payable direct to an officer's home bank account. Gratuity 25 % of total salary drawn. Both gratuity and supplement are normally TAX FREE. Liberal leave on full salary or terminal payment in lieu. Free passages. Quarters at low rental. Children's education allowances. Contributory pension scheme available in certain circumstances.

Candidates for appointment as Equipment Technicians (salary scale rising from £1460 to £1855 a year) must possess at least the Intermediate City and Guilds Group Course Certificate and have had ten years or more training and practical experience

for the General Post Office on contract for one tour of in one or more of the following branches: (i) Carrier 36 months in the first instance. Commencing salary according to age and experience in scales (including graph Machines: (iv) Automatic Exchanges.

(Reference M<sub>3</sub>D/62916Wr)
Candidates for appointment as Line Technicians
(Salary scale rising to £1580 a year) must possess at
least two appropriate City and Guilds Certificates
and have had ten years or more training and practical experience in one or both of the following
branches: (i) Underground and Overhead Cable
Distribution: (ii) Subscribers Installations.

Distribution: (ii) Subscribers Installations. (Reference M<sub>3</sub>D/62959 WF)
Apply to CROWN AGENTS, M. Dept., 4, Millbank, London, S.W.r., for application form and further particulars, stating name, age, brief details of qualifications and experience, and quoting the relevant reference.

## What's up to 2" wide, can be over a mile long, has a magnetic oxide coating and can travel at speeds up to 120" per second?

Clue: It is used on computers, in television studios, missile guidance systems, language laboratories and by recording companies.

Answer: "SCOTCH" MAGNETIC TAPE.

Considerable expansion within the 3M Company has created vacancies in the Magnetic and Electrical Products Division. These exist for men who have a working knowledge of electronics such as may have been acquired in the Armed Forces or the telecommunications field generally. Experience of industrial selling would be an asset but is not essential as full training will be given.

If you are between 25 and 35 and feel that you are one of the men we are looking for, 3M can offer you an exciting and rewarding position PLUS the following benefits:

1. Good basic salary. 2. Incentive bonus. 3. Expenses. 4. Car. 5. First class employee benefits. 6. Excellent prospects for promotion.

Write in confidence giving details of experience and quoting ref; MT/17, to:—

MR. D. J. STUCKEY, 3M COMPANY LTD., 3M HOUSE, WIGMORE ST., LONDON, W.1.






## Government of UGANDA REQUIRES

## TELECOMMUNICATIONS ENGINEERS

for the Ministry of Internal Affairs, on contract for one or two tours of 21-27 months each in the first instance. Basic salary, according to age and experience in the scale £747-£1,389 a year, liable to Uganda Income Tax. In addition an allowance, normally TAX FREE, ranging from £600-£816 a year will be paid by the British Government direct to an officer's bank account in Uganda. Gratify 25% of total emoluments. Educational allowances. Outfit allowance £25. Liberal leave on full salary. Accommodation provided at reasonable rental or hotel allowance in lieu. Contributory pension scheme available in certain circumstances.

Candidates between 30 and 45 years of age, who will serve as Superintendents/Assistant Superintendents of Police (Radio), must possess a City and Guilds Final Certificate Course 49 or equivalent qualification with at least 6 years practical experience including installation and maintenance of fixed and mobile V.H.F. equipment (A.M. and F.M.); H.F. medium and low power S.S.B. and D.S.B. transmitters and receivers; Radio teleprinter equipment; Small diesel and petrol electric generating plants. Duties will include the supervision and instruction of local maintenance staff under training

Apply to CROWN AGENTS, M. Dept., 4 Millbank, London, S.W.r. for application form and further particulars, stating name, age, brief details of qualifications and experience and quoting reference M3D/62331 WF.



BRITIAN'S CAR RADIO SPECIALISTS
Have a vacancy for

## RADIO DEVELOPMENT ENGINEER

Applications are invited from men in the age range 25-45 who have had practical experience of modern Radio Design techniques, preferably but not necessarily, on Car Radios

but not necessarily, on Car Radios.
As an excellent commencing salary is envisaged, the successful applicant will probably be a person who is seeking a position where he can work largely on his own initiative.

Write in the first instance, giving personal information and brief details to:—

The Personnel Manager,
RADIOMOBILE LIMITED,
Goodwood Works,
North Circular Road,
London N.W.2.

GLA 0171

A SUBSIDIARY OF EDSMITHS INDUSTRIES LIMITED

## **English Electric Computers**

## **Engineers**

If you are a young engineer of H.N.C. or equivalent standard with ideas and initiative and would like to join a research team on work relating to novel forms of Computer Input/Output, we should be delighted to discuss career prospects with you.

Successful applicants will be able to design and build their own special test equipment. A well-equipped laboratory with supporting workshop is available.

Please write or telephone for application form, to:

The Personnel Officer,

Dept. WW.V.4, English Electric Computers Limited,

24 Minerva Road, London, N.W.10.

Tel: 01-965 2894

## DEVELOPMENT ENGINEERS

## FOR RADIO TELEVISION AND AUDIO

G.E.C. (Radio & Television) Ltd., require engineers for an expanding development programme in entertainment electronics.

Independent and interesting project.

Initiative and ability suitably rewarded with attractive salaries.

Also junior Engineers with a degree or other suitable qualifications are invited

Evening or Saturday morning interviews can be arranged.

Apply to:

Chief Television Engineer or

Chief Radio Engineer,

G.E.C. (Radio & Television), Ltd., (McMichael), Wexham Road.

Slough, Bucks.

Tel.: Slough 24541.

## **ELECTRONICS TEST ROOM ENGINEER**

Applications are invited for an ELECTRONICS ENGINEER, experienced in Testing and Setting to work Electronic and Electro-Mechanical instru-

This post would be suitable for a man who has had experience in the Services on such work; and has been trained in the appropriate Service's Courses. Apply stating age, training and experience to the:

> Personnel Manager, Barr & Stroud Limited. Anniesland, Glasgow, W.3.

EXPERIENCED Cinema Sound Engineer required for service and installation; good salary and conditions.—Box W.W. 1822, Wireless World.

THE General Post Office has vacancies for Radio Operators II at its Coast Radio Stations. Applications are invited from men between 21 and 35 years of age who must hold either the Postmaster General's First or Second Class Certificate of Competence in Radio-telegraphy or an identical certificate issued by a Commonwealth Administration or the Irish Republic. The posts, which will be temporary in the first instance, carry a salary scale of £725-£1,061. dependent on age at entry, successful applicants will be eligible to enter the open competitive selection for permanent appointment to be held in the Spring of 1968. Applicants should write to: The Inspector of Wireless Telegraphy, Union House. St. Martin's-le-Grand, London. E.C.1 or telephone London Headquarters 5628 (01-432 5628) for further information.

## RADIO TECHNICIANS

A number of suitably qualified candidates are required for permanent and pensionable employment (mostly in Cheltenham, but from time to time there are some vacancies in other parts of the U.K., including London). There are also opportunities for service abroad.

service abroad.

Applicants must be 19 or over and be familiar with the use of Test Gear, and have had practical Radio/Electronic workshop experience. Preference will be given to candidates who can offer "O" level and GCE passes in English language. Maths and/or Physics, or hold the Gity and Guilds Telecommunications Technical Intermediate Certificate or equivalent technical qualifications.

tions.

Pay according to age, e.g. at 19—2812 at 25—21046 (highest age pay on entry) rising on 1.1.68 to at 19—2828, at 25—21.076.

Prospects of promotion to grades in salary range 21,169-21,041. There are a few posts carrying higher salaries.

Annual leave allowance of 3 weeks 3 days rising to 4 weeks 2 days. Normal Civil Service sick leave regulations apply.

Application forms available from:—

Recruitment Officer (RT),

Government Communications Headquarters,
Oakley, Priors Road,
Cheltenham, Glos.

## AN OPPORTUNITY IN HONG KONG

## A PRODUCTION MANAGER

AND ALSO

## A SENIOR DEVELOPMENT ENGINEER

Required for a

## DOMESTIC RADIO ASSEMBLY FACTORY IN HONG KONG

Excellent Pay and Conditions for the right men

Write full particulars to Box 5036, c/o "Wireless World"

Opportunity for Engineer electrically minded to join well known importers of photographic goods, to service electronic flash equipment. Interesting and progressive work. Excellent salary and L.Vs. - 5 day week.

Some experience in Radio or T.V. an asset. Phone CLE 8031 - for appointment.

## **GOVERNMENT OF QATAR — ARABIAN GULF** TRANSMITTING ENGINEER

The Government of Qatar seek applicants for the above post in their new Broadcasting Division. Candidates should have a University Degree, plus 5 years' experience.

SALARY in range £1,855-£2,300 per annum. Point of entry according to qualifications and experience. Contract period three years.

## NO INCOME TAX

GRATUITY payable on completion of contract. Initially bachelor quarters provided, FREE fully furnished married accommodation available on completion of short probationary period. FREE air passages on appointment, termination and annual U.K. leave for applicant, wife and up to 3 children under 18. Two months U.K. leave per year. FREE medical and dental treatment.

FOR APPLICATION FORMS apply in writing to "Oatar Vacancy" Tennant Trading Ltd., 9, Harp Lane, Gt. Tower Street, E.C.3.

## TELEVISION ENGINEERS

with management in mind

Rapidly expanding Company in CCTV requires six senior engineers to control its Sales/Servicing operations in the London, Birmingham, Manchester, Southampton, Leeds and Bristol and West of England areas. Ability to maintain one inch helical scan video VR. 7003 recording machines, T/V monitors and vidicon cameras essential.

In addition to servicing CCTV installations, they will be required to promote new business in their areas. Estate car will be provided and there is a pension scheme. Salary to be negotiated and promotion for the right men guaranteed.

Write giving full details to: Technical Director, Television Applications 9/11 Limited, 9/London, W.1. Windmill Street,



## Student Engineers



## PYE TELECOMMUNICATIONS LTD.

have vacancies in their Training Scheme for student engineers between 18 and 21 to take sandwich courses leading to a Higher National Diploma in Electrical Engineering and subsequent professional qualifications.

This is an excellent opportunity for young men who wish to make a career in telecommunications engineering.

Applicants must have passed five subjects in the G.C.E. examinations. Two of these passes must be mathematics and physics, preferably both at advanced level. Students with Ordinary National Certificate (Electrical) and appropriate credits will also be considered.

Please apply to the Personnel Manager,
PYE TELECOMMUNICATIONS LTD.,
NEWMARKET ROAD, CAMBRIDGE

## EDITORIAL WRITER

If you are interested in writing about the techniques covered by

## "WIRELESS WORLD"

and are between the ages of 28 and 35 you are invited to apply for a vacancy which has occurred on the editorial staff.

Applicants, preferably possessing a degree or H.N.C. in physics, should send details of education and experience to the Editor - in - Chief, "WIRELESS WORLD," Dorset House, Stamford Street, London, S.E.1.

## TECHNICAL ASSISTANT

(PATENTS)

Required by Pye of Cambridge for varied work in their Patent Department. Applicants should have a sound basic knowledge of electronics or light electrical engineering and the ability to interpret and describe the essentials of new technical devices. Previous experience in a Patent Agent's Office would be helpful but is not essential.

Applications, giving brief details of age, qualifications and experience should be addressed to the Personnel Manager, Pye of Cambridge Ltd., St. Andrews Road, Cambridge.

TEST Engineers required; experienced in testing radio communications equipment; must be able to diagnose fault conditions, and align and calibrate such equipment; staff appointments, excellent starting salaries.—Call, 'phone or write: The Personnel Manager, Redifon Ltd., Broomhill Rd., Wandsworth, London, S.W.18. Vandyke 7281.

INSTITUTE of Psychiatry.—Technician required to take charge of construction and maintenance of the scientific equipment of one of the departments in the Institute. The work is varied and interesting, and although primarily electronic, may involve some mechanical skills.—Application forms from the Secretary. Institute of Psychiatry, De Crespigny Park, Denmark Hill, London, S.E.S. (Ref. PSY.).

A FULL-TIME technical experienced salesman required for retail sales; write giving details of age, previous experience, salary required to—The Manager, Henry's Radio, Ltd., 303, Edgware Rd., London, W.2.

## BOOKS, INSTRUCTIONS, ETC

MANUALS, circuits of all British ex-W.D. 1939-45
Mireless equipment and instruments from original
R.E.M.E. instructions; s.a.e. for list, over 70 types.—
W. H. Balley. 167a, Molfat Road, Thornton Heath.
Surrey. CR4-8-PZ.
WANTED, back issues PIEE Pt B and POEEJ.
especially POEEJ prior to 1947; IEE prior to
1954 and after 1964.—P. Rockwell, 5800 Hillburne,
Chevy Chase, Md. 20015 U.S.A. [63]

Wireless WORLDS complete 1949 to 1961, offers.
—Tel. Wimbledon 9273.

## TAPE RECORDING ETC.

TAPE to disc transfer, using latest feedback disc cutters; EPs from 21/-; s.a.e. leaflet.—Deroy, High Bank, Hawk St., Carnforth, Lancs. [162]

## MISCELLANEOUS

METALWORK, all types cabinets, chassis, racks, etc., to your own specification, capacity available for small milling and capstan work up to lin bar PHILPOTT'S METALWORKS, Ltd., Chapman Loughborough.

## **Computer Engineers**

Due to continued expansion NCR require additional ELECTRONIC and ELECTRO-MECHANICAL ENGINEERS for Computer Maintenance. Posts are available for men wishing to become Site Engineers.

Training Courses are arranged for suitably qualified men. H.N.C. Electronics, City & Guilds Final or equivalent standard required. Men from Forces with radar experience welcome.

Knowledge of electronic or electro-mechanical equipment necessary. Good Pension and Bonus Plan in operation.

Please write for Application Form to The Personnel Officer,

NCR, 1000 North Circular Road, London, NW2, quoting WW9.

Plan your future with



## TEST ENGINEERS

Fenlow Electronics Ltd. have vacancies for test engineers to work on the testing of advanced solid state D.C. Amplifiers, Digital Voltmeters, Spectrum Analysers and Instrumentation Tape Recorders. Selection will be on the basis of experience and ability, although a minimum qualification of O.N.C. would be desirable but not essential. Please reply giving details of relevant experience to:-

Chief Test Engineer, Fenlow Electronics Ltd., Springfield Lane, Weybridge, Surrey.

## CCTV INSTALLATION **TECHNICIANS**

Salary up to £1,550 per annum plus Tax Free Allowance of approximately £300 per annum.

The work is the installation of complex CCTV systems for a variety of applications mainly in the UK but with occasional opportunities for overseas work.

Applicants should have a good knowledge of television including camera and signal distribution equipment. An apprenticeship in the electronics industry together with a City and Guilds Final or ONC would be a considerable advantage.

Applications giving full details of qualifications and experience should be addressed to Box 5038, Wireless World, Stamford Street, London SE1.

Science Research Council RADIO & SPACE RESEARCH STATION

> Ditton Park, Slough, Bucks Experimental Officers/Assistance

Experimental Officer Experimental / Assistant Experimental Officers are required to assist in work on the propagation of radio waves through the ionosphere and troposphere. include the design and development of apparatus and analysis of the results of experiments. Current work includes studies of the upper atmosphere and ionosphere with apparatus in rockets and satellites, investigation of wave propagation through the ionosphere and troposphere using an 82-foot steerable aerial, study of the propagation of millimetre and submillimetre radio waves, and use of lasers for studies of the lower atmosphere. Programmers are also required for duty with a large computer—now being installed. Qualifications:

University or C.N.A.A. degree, H.N.C. or equivalent qualification. If under age 22, five G.C.E. passes including two science or mathematical subjects at "A" level (or equivalent).

Salaries

A.E.O. netween £568 and £1,243. E.O. between £1,365 and £1,734. Send for details to:-

The Secretary, S.R.C., Radio and Space Research Station, Ditton Park, Slough, Bucks.

Coulter Electronics Limited require a

## SENIOR TESTER

and a

## JUNIOR TESTER

for work on their specialized electronic equipment for particle sizing. The senior applicant must have had at least two years' experience of fault finding on electronic equipment.

Please apply:

Personnel Manager, High Street South, Dunstable, Beds.

## TEST GEAR ENGINEER

To design test units and establish test methods for the electrical parts of control and measuring equipment. To assist in the running of the section which develops and constructs these test units.

Applicants should have practical industrial experience of D.C. and low frequency apparatus and components. O.N.C. is desirable but not essential. Starting salary of £1,200 p.a. or more, depending on experience and qualifications.

Apply to the Recruitment Officer, Rank/ Pullin Controls, Great West Road, Brent-ford, Middlesex. Tel.: 01-560 1212 Ex. 240

## BP

## SENIOR TECHNICIAN

(Electronics)

A vacancy has arisen in the COMMUNICATION DIVISION at our London Head Office

Applications are invited from men aged 30-35 who have:-

 (i) a sound working knowledge of transistor circuitry, PLUS
 (ii) practical experience in at least two of the following:

 Facsimile: Transistor/Resistor Logic: Recording Systems (disc and tape): Low power VHF systems: Electronic timing and switching devices: Electron research

 and switching devices: Electro-mechani-

cal switching circuitry.

Knowledge of PABX equipment would be an advantage.

Candidates would normally be expected to be qualified to H.N.C. level, but extensive experience in relevant fields of work would compensate for lack of formal qualifications.

The Company offers a Non-contributory Pension Scheme, an excellent Luncheon Club and wide range of social facilities.

Please write giving details of age, qualifications and experience to,

C. Pepperell, Recruitment Placement Branch, The British Petroleum Company Limited, Britannic House, Moor Lane, London, E.C.2, quoting Ref. H.7835/WW7

INTERESTED in amateur radio? A new radio society is being formed in the liford (Essex) area to be known as the Redbridge Amateur Radio Society and all readers in and around this area are cordially intied to come along and spend a pleasant evening with us; further details may be obtained from.—The Secretary, Mr. T. L. Stoakes, G3JTE, 62. Dudley Rd... liford, Essex.

## SERVICE & REPAIRS

REPAIRS.—Our modern service department equipped with the latest test equipment including a wow and flutter meter and multiples stereo signal generator is able to repair Hi Fl and tape recording equipment to manufacturers standard.—Telesonic Ltd. 92, Tottenham Court Rd. London. W.1. 01-656 8177. [169

## HOME OFFICE SENIOR WIRELESS TECHNICIANS

The Home Office has vacancies for Senior Wireless Technicians in its Central Communications Establishment at Harrow offering interesting work on police, fire and Civil Defence v.h.f., and u.h.f., radio systems.

PAY: Starting at £1,288, rising to £1,504 a year; £1,338 to £1,597 from 1st January, 1968.

HOURS AND LEAVE: 5 day, 40 hour week; 3 weeks' paid holidays a year.

Applicants should have City and Guilds Intermediate Telecommunications and Technician's Certificate, or a similar standard of qualification, and good experience of construction and maintenance of v.h.f., and u.h.f., wireless equipment.

For full details apply to:

Home Office, G.4 Division (Room 208), Horseferry House, Dean Ryle Street, S.W.1.

## PORTABLE/MOBILE VHF RADIO TELEPHONE

TYPE W.S.B44 MK.3




(EXPORT ONLY)

Crystal troiled 95 Mc/s.

using B7G valves. Line Up: 5-CV138, 2-CV136, -1CV137, LOV140, 2-CV418, 1-CV2129. Amplitude modulation. Cast aluminium case, size 14 in. x 12 in. x 17n, Weight 31 besuit-in 6 in. speaker. Output and Battery Volts Meter Mike and phones sockets. Internal Vibrator (synchronous type) for 12 v. D.C. operation. Suitable for fixed or mobile use. Available with connecting plugs. Price £15/10/- (Including P0B London). Each unit fully tested, and in as new condition. (Crystais for specified frequencies in the 60-95 Mc/s. range can be supplied to order at extra cost.)

## MARCONI CANADIAN TRANSMITTER RECEIVER GROUND STATION No. 52



WORLD WIDE RECEPTION

WORLD WIDE RECEPTION

★ SHIPPING ★ AMATEUR ★ BROADCAST

Comprises Receiver, Transmitter and Power Unit for 12 v.

D.C. operation. Frequency overage: 1.75-16 Mo/n. (18-170

metres) in 3 (elly tunable switched wavebands. Power output

D.C. operation. Frequency overage; 1.76-16 Mo/n. (18-170

D.C. operation. Frequency overage) (18-170

D.C. operation. Frequency overage) (18-170

No. 52 Transmitter only £9/10/6. Carriage 20/-.

No. 52 Transmitter only £9/10/6. Carriage 20/-.

No. 52 Power Unit only £9. Carriage 20/-.



## NATIONAL HRO SENIOR RECEIVERS 5T MODEL

In excellent tested condition. Available with 9 coils coverage 50 Ke/s, to 30 Me/s, complete with PSU, £31/10/-. Carr.

## FAMOUS BRITISH R107 RECEIVERS BY COSSOR

Frequency enverage 1:2-17 Me/s. Continuous in 3 switched bands. B.F.O. RT, CW, AF and RF gain, Aerial Trimmer. Internal speaker and two phone outputs. Internal Power Supply for 100/250 v. A.C. Mains. Also 12 v. D.C. making this suitable for 8hip. Mobile or Fixed Station.

Excellent condition. Fully tested, complete working, 618. Carr. 30c. Excellent condition. £15. Carr. 30/-.



## MURPHY B40 NAVAL

MURPHY B40 NAVAL

RECEIVERS

5 bands 650 kc/n.30 Mc/n. 10 valves.
Built-in speaker: phone: output.
2 lt.P. speaker: phone: output.
2 lt.P. speaker: phone: output.
2 lt.P. speaker: phone: sind band-pase filter, nobe limiter, etc., etc., to. 150/230 v. A.C. Size 104 x134 x16in.
Cost well over 2500. Supplied tested working with circuit diagram.
252/10/-. Carr. 30/-.
Also B41, L.F. version £15. Carr. 30/-.

30/s, SPECIAL OFFER! Both above receivers £30, Carr. £3.

HALLICRAFTERS

35FT, AERIAL MASTS (As illustrated) Seven 5ft. 8in, interlocking sections of 2in, heavy gauge tube. Complete with swivel base plate calibrated in degrees, nylon guy lines, and ground spikes. Finished olive green. £17/10/r. Carr. 40/r.
ALSO 70FT. 14 sections as alrove plus block and tackle. £35. Carr. 50/-.

TELESCOPIC AERIAL MASTS. Tubular TELESCOPIC AERIAL MASTS. Tubular steel copperised spray finish, ring cam locking on each section provides for full or any height required. Suitable all fixings and base locations. Bottom section 18th. diameter. 20tt. 4 section. Closed 5tf. 9th. Veight 16tb. 60/-. Carr. 10/-. 34tt. (7s. pection. Closed 5tf. 6iu. Weight 20tb. 80/-. Carr. 10/-.



ALL 19 SETS & ACCESSORIES AVAILABLE

S.A.E. All Enquiries-List 1/-

A. J. THOMPSON (Dept. WW)

"Eiling Lodge" Codicote, Hitchin, Herts. Tel.: Codicote 242

## RESISTANCE WIRES

**EUREKA-CONSTANTAN** 

Most Gauges Available

NICKEL-CHROME MANGANIN NICKEL-SILVER

## COPPER WIRE

ENAMELLED, TINNED, LITZ, COTTON AND SILK COVERED

SMALL ORDERS PROMPTLY DESPATCHED B.A. SCREWS, NUTS, WASHERS soldering tags, eyelets and rivets

EBONITE and BAKELITE PANELS. TUFNOL ROD, PAXOLIN TYPE COIL FORMERS AND TUBES. ALL DIAMETERS SEND STAMP FOR LIST. TRADE SUPPLIED

## POST RADIO SUPPLIES

33 Bourne Gardens, London, E.4

B.B.C.2. TV, RADIO, TAPE REC. SERVICE SPARES, U.H.F./625, modify your set to B.B.C.2. 1955 to 1963 models covered, manufacturers' complete kits and tuners, send for free list. Ferguson 625 IF amp chassis 39/6 (or less valves 19/6), circuit and instr. 3/6 bp 4/6 prilips complete kits experience of the complete kits and tuners, send for less valves 19/6), circuit and instr. 3/6 bp 4/6. Prilips complete complete kits and vision dual 40/60/625 IF amp and output chassis 42/6, bp 4/6. New UHF tuners including valves 29/6, or Philips transistorised 70/- p. p. 4/6. Fireball Tuners, new tested exclusive offer of special manufacturers types suitable for KB. Ultra, Ferguson, HMV, etc., 75/-, new turret tuners, Brayhead 3001/3 58/6. Cyldon c/f 19/6; Brayhead 10, 16, 55Mc/s 19/6; KB 16, 58Mc/s 10/-; Ekco 16Mc/s 10/-, post 4/6, many others available. TV Signal Boosters, transistorised. Pyc-Labeaer Bl B3 and u.h.f. battery 75/-, u.h.f. mains 97/6, u.h.f. masthead 105/-, post free; L.O.P.T.s, scan coils, framed output transf. mains droppers, etc., for all popular makes CRTS, 14, 17, 19in from £4/3 (callers only). Tape recorder belts, heads, motors, etc. Salvaced components, large selection transformers, scan coils, turrets, etc. Enquirles invited, c.o.d. despatch available. Manor Supplies, 64, Golders Manor Dr. London, N.W.11: callers 599B. High Rd. N. Finchley, N.12 (near Granville Rd.). Hill, 9118 (day), Spe. 4032 (evg).

## ARTICLES FOR SALE

PHŒNIX transformers Correx FT106A, Pri. 0/115/ 220/24OV, E.S. SEC. 48/50/52V, 3A, list, 126/-each, brand new, 32/6 each, carr. 5/6, mail only,— Davies, 12, Hampden Hill, Ware, Herts.

## Quartz Crystal Units



RELIABILITY

PRICE ECONOMY

vou can DEPEND

on

illustrated Price List

THE QUARTZ CRYSTAL CO. LTD.

Q.C.C. Works, Wellington Crescent, New Malden, Surrey (MALden 0334 & 2988)

WW-169 FOR FURTHER DETAILS

## **EXCLUSIVE OFFER**

PERMANENT OR TRANSPORTABLE STEEL **60-FOOT AERIAL TOWERS** 

As supplied to **British and other Governments** 

\* Unique design.

\* Scientific Construction.

having the following remarkable features.



\*Entirely self supporting, requiring an guys, stays, foundations, pickets or spikes or any attachment to the ground.

\*Fitted with step ladder to the top and balcony with railings all round (You can walk right round the top with both hands free. hands free.)

hands tree.)

\*12 feet square at base tapering to 6 feet square at top, they are quite sale when subject to gale force winds and will accept 50 square feet superficial srea on top at force of 60 m.p.h. They require ground area of 20 feet square.

\*Will support up to 2 tons of equipment on top, the whole tower can be completely fowered to the ground by 2 men in 20 minutes and raised in the same time.

★Can be completely erected and dismantled by 3 men.

mantied by 3 men.

Breaks down for transport by 2 tou lorry into parts easily handled by 2 men, there are no small loose parts, no nuts or bolts to get lost or damaged; all screws and adjustments are fully protected from rust and so desired to be free from damage when transported or left loose on the ground.

ported or left loose on the ground.

\*Foolproof—the Tower cannot be erected if not assembled correctly. No skilled labour is required and no special tools are necessary.

\*Can be raised and lowered, erected and dismantled and removed as many times as desired.

\*Everything necessary for the complete tower to be put into use and raised and lowered is provided; full drawings and instructions.

These fine Towers were made in England by B.I.C.C. and cost the Government £2.200 each. They are BRAND NEW and in maker's original packing. You can see one erected at our premises.

## Cost £2,200 **Price Brand New** £345

40-page list of over 1,000 different items in stock available-keep one by you.

| ★T-200 Panadaptors 450/470 Kcs                | £30    | 0  |
|-----------------------------------------------|--------|----|
| A-1 Multi-core Cable Testers 2 Kv,            |        | Ŏ  |
| *Narda 500 w. Ultrasonic Cleaner              | £85    | ō  |
| *Sliding Shelves rack mounting                |        | Ō  |
| Magnetic Recording Wire, 1-hr. reel           |        | Õ  |
| 3M Video Recording Tape, in                   |        | Ŏ  |
| Marconi S.S.B. Receivers HR-22 2/32 mc/s .    | £140   | ñ  |
| #9 foot BC-610 Whip Aerials                   | £1 1   | 5  |
| R.C.A. 420 Mc/s, Yagi 5 el, Beams             | £2 1   | 0  |
| Model 15 Teletype Page Printers               | £29 1  | 0. |
| Model 14 Teletype Tape Readers                | £25    | 0  |
| Model 14 Teletype Reperforators               | £25    | 0  |
| *R.C.A. 25 watt Projector Londspeakers, range |        |    |
| 1 mile                                        | £14 1  | 0. |
| *Metro-Viekers Vacuum Pumps 230 v. A.C        | £22 1  |    |
| *Precision Mains Filter Units                 |        | LO |
| *E.M.I. Recording Bridges                     |        | .0 |
| *Avo Geiger Counters                          |        | LO |
| *Phileo W.S. No. 43 Transmitters 350W         | £75    | 0  |
| Metro-Vickers HS.500 Waveform Monitors .      |        | 0  |
| *E.M.I. 3794 Waveform Monitors on trolleys .  |        | 0  |
| ★Motorola 6 v. Mobile Transmitters 30/40 Me/s | £12 1  | lo |
| *Pen-type Personal Dosemeters                 |        | 15 |
| *Western Electric Relay Test Sets 1-181       |        | LO |
| *Monitor Type 56 and Power Units              |        | ΓŎ |
| *Marconi TF 1053 Noise Meters                 | £45    | 0  |
| *AN/UPM-17 Spectrum Analysers 10/18000        |        | _  |
| Me/s                                          | P.U    | P. |
| *AN/URM-33, 34, 35 Signal Generators 1000/    | D 27 1 | -  |
| 8000 M/es                                     | P.U.   |    |
| *AN/PDR-27 Radiac Sets                        | £17 1  | O  |
| Carriage extra at cost on all above.          |        |    |
| pottmile over a st cont on an ano. or         |        |    |

We have a large quantity of "bits and pieces" we cannot list—please send us your requirements—we can probably help—all enquiries answered.

P. HARRIS ORGANFORD DORSET

WESTBOURNE 65051

WW-170 FOR FURTHER DETAILS

## LONDON CENTRAL RADIO STORES

MODERN HAND SETS with coiled lead, grey, white and black,

TELEPHONE COILED HAND SET LEADS. 3 core 5/6. P.P. 1/-MODERN DESK PHONES, 2 tone grey or black, with internal bell and handset with 0-1 dial, £4/10/-, P.P. 7/6.

Down an analose with 0-1 dust, 24120/5 - 17. 70.

10-WAY PRESS-BUTTON INTER-COM TELEPHONES in Bakelite case with junction box handset, bridge distributed, Guaranteed. 26/10/-per unit.

20-WAY PRESS-BUTTON INTER-COM TELEPHONES in Bakelite case with junction box. Thoroughly overhauled. Guaranteed. 27/15/- per Unit.

WIRELESS SET No. 38. A.F.V. Freq. range 7.3. to 9.0 Mc/s. Working range 4 to 2 miles. Size 101 x 4 x 64 in. Weight 64 ib. Includes power supply 81b—and spare valves, and vibrator also tank aerial with base. £6 per pair or £3 single. P.P. 25/.

ELECTRICITY SLOT METERS (1/- in slot) for A.C. mains. Fixed tariff to your requirements. Suitable for hotels, etc. 200/250 v. 10 A. 80/-. 15 A. 90/-, 20 A 100/-. P.P. 7/6. Other amperages available. Reconditioned as new, 2 years guarantee.

QUARTERLEY ELECTRIC CHECK METERS. Reconditioned as new. 200/250 v. 10 A. 42/6; 15 A. 52/6; 20 A. 57/6. Other amperages available. 2 years guarantee.

TWIN GONG TELEPHONE, extension belts, 21/-.
P.M. MOVING COIL SPEAKERS. 5in. 9/6; 8in. 3 ohm 10/6.
Elliptical 7×4in. 3 ohms 10/6. P.P. 3/6.

8-BANK UNISELECTOR SWITCHES. 25 contacts, alternate wiping £2/15/-; 8 bank half wipe, 25 contacts 47/6. P.P. 3/6.

DESK PHONES. Black Bakelite cases, complete with hand set and internal bell with 0-1 dia. 42/6. P.P. 6/-.

HIGH-SPEED ELECTRO-MAGRETIC COUNTERS. Ex-Govt. 4 digit. 25/50 v. D.C. Size 4×1×1in. Single coil, 2,300Ω. Single coil 500Ω, 8/6. P.P. 3/6.

EX GOVT. BALANCED ARMATURE THROAT MIKES complete with plug, new. 7/6. P.P. 3/6.

DESK PHONES from 35/-. Various types in stock. Final End Selectors. Relays, various callers, also 19 Receivers in stock. All for callers only.

23 LISLE ST. (GER 2969) LONDON W.C.2 Closed Thursday 1 p.m. Open all day Saturday

T.V. camera. Pye Lynx auto vidieo output, as new. [186] cost £160; offers over £100.—Mai. 0079. [1861]

MODEL 8 Mark 2 Avometer, 3 years old, complete two pairs of test prods. leads. manual teather carrying case. used research only, all ranges and condition perfect; £16.—Tel. 01-722 5059. [1862]

HALF-Price bargain, 2 Lowher P.M.2 Mk. II speaker units, frequency range 20-20,000 c.p.s.; outstanding reproduction and efficiency, little used; £20 each, cost £80.—Box WW 60 Wireless World.

"TELECOMM" UHF receiver, 300/1,000 mc/s, 9 Valves, a.e. mains, list £175, accept £155, also VHF model 70/170 mc/s, accept £125, both superbnew models, will exchange either for Eddystone 770R. Box W.W. 1860. "Wireless World."

Box W.W. 1860. "Wireless World."

CARBON pile voltage regulators, 24v, 30/-; Rotax rotary converters, 24v DC input, output 115v, 3-phase, 400 cycles, 1.8 amps. £6; capacitors, 5mfd. 7.5KV D.C. working, 25/-; carriage paid.—Sotonian Trading Co., 53, The Avenue, Southampton. 1888

LESONA high production transformer & coil winding nachiner fully automatic, 3 independent winding heads, clutches and counters, motorised on portable bench, with starter; also other winding machinery, for details s.a.e.—102, Parrswood Rd., Manchester 20.

WE OFFER a large range of Patterns of

## TRANSFORMER LAMINATIONS

in RADIOMETAL, MUMETAL and H.C.R.

Stocks of most patterns available. .Please send for list.

AVAILABLE "C" & "E" CORES, CASE AND FRAME ASSEMBLIES ALSO

## BLACK

GREEN LANE, HENDON, N.W.4 Phone: SUNnyhill 1855 & 3033.

## HI-FI CONTINENTAL STEREOPHONIC RADIOGRAM CHASSIS



Magnificent " Continental " stereophonic Radiogram chassis with piano key switches, built-in ferrite rod aerial. Comes complete built-in ferrite rod aerial. Comes complete with two [0in. elliptical loudspeakers, plus a mono/stereo 4-speed automatic record changer. Complete 29½ gns. (Units available separately if required. Chassis only 21 gns.) Special terms available of £10/6/6 deposit followed by 18 monthly payments of £1/7/3 (total H.P. of £34/17/-) plus 17/6 P.P. Send £11/4/0 now.

## IMPERIAL HI-FI STEREOPHONIC RADIOGRAM CHASSIS



The Imperial stereophonic 4-waveband chassis The Imperial stereophonic 4-waveband chassis has the most advanced specifications yet offered in this country. There is a built-in ferrite rod aerial, seven piano key buttons, controlling mono/stereo selection. Gram Long-Medium-Short-FM-ON/OFF. The unit comes complete with two 10in. elliptical loud-speakers plus a mono/stereo 4 speed automatic record changer. Complete £41/9/6.

matic record changer. Complete £41/yo. Chassis only 29½ Gns.
Special terms available of £13/16/6 deposit followed by 24 monthly payments of £1/8/10 (total H.P. £48/8/6) plus 17/6 P.P. Send £14/14/0 now.

EMPRESS HI-FI AM/FM STEREOPHONIC CHASSIS



This most advanced Radiogram chassis with Ihis most advanced Radiogram chassis with automatic push button selection covers Short, Medium and Long wavebands, plus V.H.F./F.M. Offered complete with 2 10 x 6 speakers, 4 speed Stereo/Mono autochanger, only £35/19/6. Chassis only £35/2 gns. Special terms available of £12 deposit followed by 18 monthly payments of £1/11/7 (total H.P. £40/8/6) plus 17/6 P. & P. Send £12/17/6 now.

All Lewis Radio equipment including valves is fully guaranteed for one year, free of charge. Send your cheque or P.O. today while stocks last to Dept. W.107.



WW-171 FOR FURTHER DETAILS

## **AMERICAN**

## TEST & COMMUNICATIONS EQUIPMENT

Loran Receiver Indicators, suitable for navigation or Scope conversion, price from £5. S.A.E. for details.

AN/VRC-19 152/174

F.M. Transceivers. Mc/s. £10. AN/URC-4 & AN/URC-11 "Handy-Talkies"

AN/ARN-6 & AN/ARN-44 Compass Receivers. AN/ARN-14 Power Supplies DY-66.

AN/FPN-13 X band Radar Beacons.

CU-168/FRR 2/32 Mc/s Antenna Couplers. AN/URM-30 Test Set for AN/URC-4's.

AN/URM-61 Signal Generator 1.8/4 Gc/s. TS-47 Test Oscillator 40/500 Mc/s. £25.

T-216/GR XTL Controlled Signal Generator 225/399.9 Mc/s.

RF. Wattmeters. TS-118/AP TS-27/TSM R-C Bridges.

TS-170/ARN-5 I.L.S. Test Set.

TS-297/U Multimeters.

AF/RF Signal Generators, 20 TS-382D/U cps/200 kc/s.

TS-497B/UR Signal Generator 2/400 Mc/s. TS-147A/UP Radar Test Sets.

TS-917A/CG (Stelma TDA-2) Telegraph Distortion Analysers.

ME-22/PCM Decibel Meters-45/+25 DBM. General Radio 1550A Octave Band Noise Level

Tektronix 541, 543 & 545 spare Tubes Type 5BHP2A. Price £14.

★ GENERAL CATALOGUE AN/102 1/- ★ ★ U.S. Mil. Semiconductor Price List S.A.E. ★

## SUTTON ELECTRONICS

Salthouse, Nr. Holt, Norfolk. Cley 289

SETAR 8-channel timing and recording system; records to nearest 1/100 sec on 5-hole teleprinter tape; for use in ergonomics, experimental psychology, etc.; a computer programme for analysis available; cost £1.435 in 1964, little used and well cared to £500 or near offer.—Apply to K. Kapota, Institute of Experimental Psychology, 1. South Parks Rd., Oxford. [1859]

A BETTER deal for cash customers. We do not provide interest-free credit but offer a generous discount of 15% for cash; call, write or phone; every item of equipment despatched brand new in sealed cartons on receipt of remittance with order; agents for all leading makes; amplifiers, tuners, motors, pick-ups, loudspeakers and tape recorders. Audio Services, Ltd., 82, East Barnet Rd., New Barnet, Herts. Tel. Barnet 6605.

## ARTICLES WANTED

WANTED.—G.C.E. metal cone speakers.—Box www

WANTED.—Cash paid for valves, televisions, radios any quantity.—S. Willetts, 43, Spon Lane, Wes Bromwich, Staffs. West [162

TURN your platinum points, etc. into cash. or prices paid.—Kayser, 170, Highbury Quadrant, London, N.5. Can. 6765.

Manufacturers, Wholesalers, Importers, etc. of the Radio and Electronic Industries

We are spot cash purchasers for all types of redundant and surplus stocks.

Phone or write Hillside 2713

Stonegrove 7624

Broadfields Disposals Ltd., 8, Broadfields Avenue, Edgware, Middx or

Mayco Products Ltd., 21 Lodge Lane, N. Finchley, N.12

## OSMABET LTD.

50-0-00 v. A.C. 1 a. 40/-.

HEATER TRANSFORMERS. Prim. 200/250 v. A.C.: 6.3 v. 5.5 a. 9/6; 6.3 v. 3 a. 15/-; 6.3 v. 6 a. 25/-; 12 v. 1.5 a. 15/-; 12 v. 3 a. 22/6; 12 v. 0.5 a. 7/6; 24 v. 3 a. 50/-; 24 v. 5 a. 7/0/-; 24 v. 8 a. 110/-; 24 v. 12 a. 140/-.

Comprehensive range of transformers and chokes stocked. Carrage extra all transformers from 3/6 to 7/6 cach.

TRANSFORMERS WOUND TO YOUR SPECIFICATION BULE TAPE ERASER, and head demagnetiser, 200/250 v. A.C. suitable any size spool, any type head, 35/-, leaflet S.A.E. BATTERY ELIMINATORS. Input 200/250 v. A.C. output 9 v. D.C.: PP9, 150 m.A. 45/-; PP3 15 m.A. 17/6, Leaflet S.A.E.

CONDENSERS, Electrolytle, 2,500/50 v. 7/6; 6,000/15 v. 3/6; 1,000/25 v. 2/6; 100/450 v. 3/6; 500/330 v. 7/6; 100 × 200/250 v. 5/-; 200/450 v. 5/-; min. postage 1/6.

LOUDSPEAKERS SPECIAL OFFER. New stock, famous make. Heavy duty 12in. 15 watt or 25 watt. 3 or 15 ohms. Lits 25/6/j. LESS 20% Discount, while stocks last. Carriage extra 5/6 cach.

GARRARD UNITS, less cartridge, 1000, 100/-; 2000, 110/-; 3000, 130/-; 8P25, cast, £9/15/-; AT60 II, £11; 8P22, 90/-: B.S.R. Super Slim U.425 autholianger with cartridge, 100/-. All New Brand. Plus cartriage 7/6.

FLUORESCENT LOW VOLTAGE LIGHTING. Input 6, 12, 24 v. D.C. Extensive range of fluorescent fittings and inverters. Lists S.A.E. VIBRATORS. 4 pin, 12 v. D.C., non-synchronous. Post 2/-

S.A.E. all enquiries please. 46 KENILWORTH ROAD, EDGWARE, MIDDX.

Tel.: STOnegrure 9314.

HIGHEST prices paid for certain G.E.C. and other relays in any condition, also wanted, notched relay contacts, s.a.e. details.—Eley Electronics, 112. Groby Rd., Glenfield, Leicester.

WANTED, all types of communications receivers and test equipment.—Details to R. T. & I. Electronics, Ltd., Ashville Old Hall, Ashville Rd., London, E.11. Ley. 4986.

## NEW GRAM AND SOUND EQUIPMENT

GLASGOW.—Recorders bought, cameras, etc., exchanged for versa.—Victor Morris. 343, Argyle St., Glasgow, exchanged:

## VALVES

VALVE cartons by return at keen prices; send 1/for all samples and list.—J. & A. Boxmakers. 75a,
Godwin St., Bradford, 1. [116

## RECEIVER, TYPE 1933A

A compact 20 valve, crystal controlled receiver of modern manufacture, in metal case. Size 12in.×8in.×4in. Con-sisting of main double-sided chassis and front panel with 5 plug-in sub-chassis, I.E., R.F. amplifier type 478, I.F. amplifier type 479, Osc. amplifier type 477, A.M. and F.M. ampliner type 479, Osc. ampliner type 477, A.M. and F.M. demodulator type 1 and A.F. amplifier type 480. All connections are brought out to Plessey sockets on front panel and arc connected by flexible lead (not supplied) to the control box type 381, which provides a pre-selector and tunable frequency range of 66-77 Mc/s. Both units are in new condition and offer possibilities for conversion to 4 meter band complete with circuit diagram. Price £4/10s., postage 10/6.

New catalogue No. 17

Government and Manufacturers' surplus, 3/. Post Free.



## QUALITY-TESTED PAX

NOW EVEN MORE FOR YOUR MONEY

|    | NON            | EVEN       | MORE                     | FOR          | YOUR      | MOI   | AF.    |
|----|----------------|------------|--------------------------|--------------|-----------|-------|--------|
|    | 2 Dri          | ft Trans   | 2N 1225 Ge               | rm. PN       | P 100 M   | c/s.  |        |
| ,  | 6 Ma           | tched Tra  | nя. OC44/4               | 5/81/81      | D         |       |        |
|    | 16 Re          | d Spot AF  | Trans. Pl                | NP           |           |       |        |
|    | 16 Wh          | oon Rect   | 3 A 100-40               | PNP          |           |       |        |
|    | 2 10           | A Billicon | Rects. 100               | PIV          |           |       |        |
| į. | 2 OC           | 139 Trans  | . NPN Swi                | tching       |           |       |        |
|    | 1 12<br>3 8i). | A SCR 10   | 0 PIV                    |              |           |       | 4      |
|    | 12 Ass         | orted Con  | nputer Dio               | des          |           |       |        |
|    | 4 NP           | N Med. 8   | peed Switc               | hing Tr      | ans       |       |        |
| ı  |                |            | 250 mW a                 |              |           |       |        |
| 'n | 3 200          | Mc/s. Sil. | Trans. NI                | PN BS        | 726/27    |       |        |
|    | 2 Bi-          | directiona | Trans. Af                | 3Y66 P       | NP        |       |        |
| ۰  |                |            | 400 mW 3                 |              |           |       |        |
|    | 4 Hig          | on Current | Trans. OC                | 28. 1 O      | Vt        |       |        |
| r  | 5 SIII         | con Rects  | . 400 PIV                | 250 mA       |           |       |        |
|    |                |            | tors Mulla               |              |           |       |        |
| ۰  | 3 NP           | N Billicon | OC20 100                 | M C/6.       |           |       |        |
|    | 4 OA           | 202 Sil. D | iodes Sub-               | min          |           |       |        |
| ۲  | 2 Lo           | w Noise T  | PN VCB 1                 | 2N929        | /30       |       |        |
|    | 1 Sit.<br>8 OA | Trans, N   | (CV448)                  | 00 ZT8       | 6         |       |        |
| ۰  | 4 00           | 72 Transis | tors Mulla               | rd Type      | е         |       |        |
|    | 4 OC           | 77 Transis | tors Mulla               | rd Type      | e         |       |        |
| r. | 5 Me           | tal Alloy  | Transistors<br>0 PIV 500 | Mat T        | уре       |       |        |
|    |                |            | as. Egyt. C              |              |           |       |        |
| á  | 5 GE           | T883 Trai  | is. Eqvt. C              | C45          |           |       |        |
|    |                |            | . PNP Tra                |              |           |       |        |
| r  | 3 VH           | 708 SH. T  | oxy Trans.               | Icia. NI     | PN Mc/s.  |       |        |
|    | 5 GT           | 41/45 Ger  | m. Trans. l              | PNP E        | qvt. OC71 |       |        |
|    |                |            | w Noise Ge               |              |           |       |        |
| 1  |                |            | odes 75 PI<br>Diodes Sul |              |           |       |        |
|    | 3 NP           | N Germ. '  | Frans. NK                | T773 E       | qvt. AC I | 130 . |        |
|    | 2 00           | 22 Power   | Trans. Ger               | m            |           |       |        |
|    | 2 00           | 25 Power   | Trans. Ger<br>I Trans    | m            |           |       |        |
|    | 4 AC           | 128 Trans  | . PNP Hig                | h Gain       |           |       |        |
|    | 2 AC           | 127/128 (  | lomp. pair               | PNP/N        | IPN       |       |        |
| ľ  | 10 Ass         | orted Gol  | f Bonded I               | Diodes       |           |       |        |
|    | CONTRACTOR     | 1000       |                          | And the same |           | -     | DITT'S |

FREE One 10/- Pack of your own choice FREE

| ~ 4             | _        | or comme |                                                                                                                                                                                                                                                                                                                                                                                                                                                                                                                                                                                                                                                                                                                                                                                                                                                                                                                                                                                                                                                                                                                                                                                                                                                                                                                                                                                                                                                                                                                                                                                                                                                                                                                                                                                                                                                                                                                                                                                                                                                                                                                                |
|-----------------|----------|----------|--------------------------------------------------------------------------------------------------------------------------------------------------------------------------------------------------------------------------------------------------------------------------------------------------------------------------------------------------------------------------------------------------------------------------------------------------------------------------------------------------------------------------------------------------------------------------------------------------------------------------------------------------------------------------------------------------------------------------------------------------------------------------------------------------------------------------------------------------------------------------------------------------------------------------------------------------------------------------------------------------------------------------------------------------------------------------------------------------------------------------------------------------------------------------------------------------------------------------------------------------------------------------------------------------------------------------------------------------------------------------------------------------------------------------------------------------------------------------------------------------------------------------------------------------------------------------------------------------------------------------------------------------------------------------------------------------------------------------------------------------------------------------------------------------------------------------------------------------------------------------------------------------------------------------------------------------------------------------------------------------------------------------------------------------------------------------------------------------------------------------------|
| w               | ar.      | 6        | TK22C Germ. Switching Trans                                                                                                                                                                                                                                                                                                                                                                                                                                                                                                                                                                                                                                                                                                                                                                                                                                                                                                                                                                                                                                                                                                                                                                                                                                                                                                                                                                                                                                                                                                                                                                                                                                                                                                                                                                                                                                                                                                                                                                                                                                                                                                    |
| м               | <i>.</i> | 3        | 2N1307 PNP Switching Trans.<br>Germ. Diodes General Purpose                                                                                                                                                                                                                                                                                                                                                                                                                                                                                                                                                                                                                                                                                                                                                                                                                                                                                                                                                                                                                                                                                                                                                                                                                                                                                                                                                                                                                                                                                                                                                                                                                                                                                                                                                                                                                                                                                                                                                                                                                                                                    |
|                 | •        | 20       | Germ. Diodes General Purpose                                                                                                                                                                                                                                                                                                                                                                                                                                                                                                                                                                                                                                                                                                                                                                                                                                                                                                                                                                                                                                                                                                                                                                                                                                                                                                                                                                                                                                                                                                                                                                                                                                                                                                                                                                                                                                                                                                                                                                                                                                                                                                   |
| -               |          | 7        | CG62H Germ. Diodes Egyt. OA71                                                                                                                                                                                                                                                                                                                                                                                                                                                                                                                                                                                                                                                                                                                                                                                                                                                                                                                                                                                                                                                                                                                                                                                                                                                                                                                                                                                                                                                                                                                                                                                                                                                                                                                                                                                                                                                                                                                                                                                                                                                                                                  |
|                 |          | 3        | AF116 Mullard Type Trans                                                                                                                                                                                                                                                                                                                                                                                                                                                                                                                                                                                                                                                                                                                                                                                                                                                                                                                                                                                                                                                                                                                                                                                                                                                                                                                                                                                                                                                                                                                                                                                                                                                                                                                                                                                                                                                                                                                                                                                                                                                                                                       |
| ш               | -        | 12       | Assorted Germ. Diodes Marked                                                                                                                                                                                                                                                                                                                                                                                                                                                                                                                                                                                                                                                                                                                                                                                                                                                                                                                                                                                                                                                                                                                                                                                                                                                                                                                                                                                                                                                                                                                                                                                                                                                                                                                                                                                                                                                                                                                                                                                                                                                                                                   |
| 40              | 87       | 1        | 30 Amp Power Rectifier 100 PIV                                                                                                                                                                                                                                                                                                                                                                                                                                                                                                                                                                                                                                                                                                                                                                                                                                                                                                                                                                                                                                                                                                                                                                                                                                                                                                                                                                                                                                                                                                                                                                                                                                                                                                                                                                                                                                                                                                                                                                                                                                                                                                 |
| w               |          |          | 30 Amp rower nectifier 100 FIV                                                                                                                                                                                                                                                                                                                                                                                                                                                                                                                                                                                                                                                                                                                                                                                                                                                                                                                                                                                                                                                                                                                                                                                                                                                                                                                                                                                                                                                                                                                                                                                                                                                                                                                                                                                                                                                                                                                                                                                                                                                                                                 |
| -7              |          | 4        | AC126 Germ. PNP Trans.                                                                                                                                                                                                                                                                                                                                                                                                                                                                                                                                                                                                                                                                                                                                                                                                                                                                                                                                                                                                                                                                                                                                                                                                                                                                                                                                                                                                                                                                                                                                                                                                                                                                                                                                                                                                                                                                                                                                                                                                                                                                                                         |
|                 |          | 5        | 1 Amp. Gerni. Rect. 200 PIV ORP61 Photo-conductive cell                                                                                                                                                                                                                                                                                                                                                                                                                                                                                                                                                                                                                                                                                                                                                                                                                                                                                                                                                                                                                                                                                                                                                                                                                                                                                                                                                                                                                                                                                                                                                                                                                                                                                                                                                                                                                                                                                                                                                                                                                                                                        |
|                 |          | 1        | ORP61 Photo-conductive cell                                                                                                                                                                                                                                                                                                                                                                                                                                                                                                                                                                                                                                                                                                                                                                                                                                                                                                                                                                                                                                                                                                                                                                                                                                                                                                                                                                                                                                                                                                                                                                                                                                                                                                                                                                                                                                                                                                                                                                                                                                                                                                    |
|                 |          | 4        | Silicon Rects. 100 PIV 750 mA                                                                                                                                                                                                                                                                                                                                                                                                                                                                                                                                                                                                                                                                                                                                                                                                                                                                                                                                                                                                                                                                                                                                                                                                                                                                                                                                                                                                                                                                                                                                                                                                                                                                                                                                                                                                                                                                                                                                                                                                                                                                                                  |
|                 |          | 3        | AF117 Trans. Mullard Type                                                                                                                                                                                                                                                                                                                                                                                                                                                                                                                                                                                                                                                                                                                                                                                                                                                                                                                                                                                                                                                                                                                                                                                                                                                                                                                                                                                                                                                                                                                                                                                                                                                                                                                                                                                                                                                                                                                                                                                                                                                                                                      |
| 7               |          | 7        | OC81 Type Trans                                                                                                                                                                                                                                                                                                                                                                                                                                                                                                                                                                                                                                                                                                                                                                                                                                                                                                                                                                                                                                                                                                                                                                                                                                                                                                                                                                                                                                                                                                                                                                                                                                                                                                                                                                                                                                                                                                                                                                                                                                                                                                                |
|                 | /        | - 3      | OC171 Trans. Mullard Type                                                                                                                                                                                                                                                                                                                                                                                                                                                                                                                                                                                                                                                                                                                                                                                                                                                                                                                                                                                                                                                                                                                                                                                                                                                                                                                                                                                                                                                                                                                                                                                                                                                                                                                                                                                                                                                                                                                                                                                                                                                                                                      |
| _               | -        | 3        | 2N2926 Sil. Epoxy Trans                                                                                                                                                                                                                                                                                                                                                                                                                                                                                                                                                                                                                                                                                                                                                                                                                                                                                                                                                                                                                                                                                                                                                                                                                                                                                                                                                                                                                                                                                                                                                                                                                                                                                                                                                                                                                                                                                                                                                                                                                                                                                                        |
| -               |          |          | Over I man a Trans.                                                                                                                                                                                                                                                                                                                                                                                                                                                                                                                                                                                                                                                                                                                                                                                                                                                                                                                                                                                                                                                                                                                                                                                                                                                                                                                                                                                                                                                                                                                                                                                                                                                                                                                                                                                                                                                                                                                                                                                                                                                                                                            |
| 21              |          | 7        | OC71 Type Trans.                                                                                                                                                                                                                                                                                                                                                                                                                                                                                                                                                                                                                                                                                                                                                                                                                                                                                                                                                                                                                                                                                                                                                                                                                                                                                                                                                                                                                                                                                                                                                                                                                                                                                                                                                                                                                                                                                                                                                                                                                                                                                                               |
| wi              | No.      | 2        | GET9 Power Trans. 60 VcB. 8 A                                                                                                                                                                                                                                                                                                                                                                                                                                                                                                                                                                                                                                                                                                                                                                                                                                                                                                                                                                                                                                                                                                                                                                                                                                                                                                                                                                                                                                                                                                                                                                                                                                                                                                                                                                                                                                                                                                                                                                                                                                                                                                  |
| w               |          | 25       | Trans. Heatsinks fit TO18, 8012, etc.                                                                                                                                                                                                                                                                                                                                                                                                                                                                                                                                                                                                                                                                                                                                                                                                                                                                                                                                                                                                                                                                                                                                                                                                                                                                                                                                                                                                                                                                                                                                                                                                                                                                                                                                                                                                                                                                                                                                                                                                                                                                                          |
| м               | ,        | - 1      | TK400A Power Germ. Trans. ADY22                                                                                                                                                                                                                                                                                                                                                                                                                                                                                                                                                                                                                                                                                                                                                                                                                                                                                                                                                                                                                                                                                                                                                                                                                                                                                                                                                                                                                                                                                                                                                                                                                                                                                                                                                                                                                                                                                                                                                                                                                                                                                                |
| -               | -        | 2        | 28701 Sil. Trans. Texas<br>BFY16 Sil. Trans. STC                                                                                                                                                                                                                                                                                                                                                                                                                                                                                                                                                                                                                                                                                                                                                                                                                                                                                                                                                                                                                                                                                                                                                                                                                                                                                                                                                                                                                                                                                                                                                                                                                                                                                                                                                                                                                                                                                                                                                                                                                                                                               |
| ~               | _        | 2        | REV16 Sil. Trans. STC:                                                                                                                                                                                                                                                                                                                                                                                                                                                                                                                                                                                                                                                                                                                                                                                                                                                                                                                                                                                                                                                                                                                                                                                                                                                                                                                                                                                                                                                                                                                                                                                                                                                                                                                                                                                                                                                                                                                                                                                                                                                                                                         |
|                 |          | 2        | Zeners Z2A 150F. 15 V 1 watt                                                                                                                                                                                                                                                                                                                                                                                                                                                                                                                                                                                                                                                                                                                                                                                                                                                                                                                                                                                                                                                                                                                                                                                                                                                                                                                                                                                                                                                                                                                                                                                                                                                                                                                                                                                                                                                                                                                                                                                                                                                                                                   |
| -               | -        | 3        | BCY43 Sil. Trans. 100 mc/s.                                                                                                                                                                                                                                                                                                                                                                                                                                                                                                                                                                                                                                                                                                                                                                                                                                                                                                                                                                                                                                                                                                                                                                                                                                                                                                                                                                                                                                                                                                                                                                                                                                                                                                                                                                                                                                                                                                                                                                                                                                                                                                    |
| 70              |          | 3        | DC 145 SH. ITAIN. 100 IIIC/B.                                                                                                                                                                                                                                                                                                                                                                                                                                                                                                                                                                                                                                                                                                                                                                                                                                                                                                                                                                                                                                                                                                                                                                                                                                                                                                                                                                                                                                                                                                                                                                                                                                                                                                                                                                                                                                                                                                                                                                                                                                                                                                  |
| -74             | 9.       |          | 12 Volt Zeners 400 mW                                                                                                                                                                                                                                                                                                                                                                                                                                                                                                                                                                                                                                                                                                                                                                                                                                                                                                                                                                                                                                                                                                                                                                                                                                                                                                                                                                                                                                                                                                                                                                                                                                                                                                                                                                                                                                                                                                                                                                                                                                                                                                          |
| -               | _        | 2        | GET571 Germ. Trans. OC28                                                                                                                                                                                                                                                                                                                                                                                                                                                                                                                                                                                                                                                                                                                                                                                                                                                                                                                                                                                                                                                                                                                                                                                                                                                                                                                                                                                                                                                                                                                                                                                                                                                                                                                                                                                                                                                                                                                                                                                                                                                                                                       |
| _               | _        | 43       | 10A 600 PIV Sil. Rects. 18425R                                                                                                                                                                                                                                                                                                                                                                                                                                                                                                                                                                                                                                                                                                                                                                                                                                                                                                                                                                                                                                                                                                                                                                                                                                                                                                                                                                                                                                                                                                                                                                                                                                                                                                                                                                                                                                                                                                                                                                                                                                                                                                 |
|                 |          | 3        | BC108 Sll. NPN High Gain Trans                                                                                                                                                                                                                                                                                                                                                                                                                                                                                                                                                                                                                                                                                                                                                                                                                                                                                                                                                                                                                                                                                                                                                                                                                                                                                                                                                                                                                                                                                                                                                                                                                                                                                                                                                                                                                                                                                                                                                                                                                                                                                                 |
| w               |          | 2        | Zener Diodes 25 W 18 and 22 V                                                                                                                                                                                                                                                                                                                                                                                                                                                                                                                                                                                                                                                                                                                                                                                                                                                                                                                                                                                                                                                                                                                                                                                                                                                                                                                                                                                                                                                                                                                                                                                                                                                                                                                                                                                                                                                                                                                                                                                                                                                                                                  |
| ч               |          | 1        | 2N910 NPN 8il Trans. VCB100 80 Mc/s                                                                                                                                                                                                                                                                                                                                                                                                                                                                                                                                                                                                                                                                                                                                                                                                                                                                                                                                                                                                                                                                                                                                                                                                                                                                                                                                                                                                                                                                                                                                                                                                                                                                                                                                                                                                                                                                                                                                                                                                                                                                                            |
| м               |          | - 2      | 1000 PIV Sil. Rect. 1.5 A R8310 AF                                                                                                                                                                                                                                                                                                                                                                                                                                                                                                                                                                                                                                                                                                                                                                                                                                                                                                                                                                                                                                                                                                                                                                                                                                                                                                                                                                                                                                                                                                                                                                                                                                                                                                                                                                                                                                                                                                                                                                                                                                                                                             |
| -               | _        | 3        | High Volt. AF Trans. PNP ACY17                                                                                                                                                                                                                                                                                                                                                                                                                                                                                                                                                                                                                                                                                                                                                                                                                                                                                                                                                                                                                                                                                                                                                                                                                                                                                                                                                                                                                                                                                                                                                                                                                                                                                                                                                                                                                                                                                                                                                                                                                                                                                                 |
| п               | _        | 3        | BSY95A Sil. Trans. NPN 200 Mc/s                                                                                                                                                                                                                                                                                                                                                                                                                                                                                                                                                                                                                                                                                                                                                                                                                                                                                                                                                                                                                                                                                                                                                                                                                                                                                                                                                                                                                                                                                                                                                                                                                                                                                                                                                                                                                                                                                                                                                                                                                                                                                                |
| 22              | 4-       | 3        | OCIONO Sil Tuna Malland                                                                                                                                                                                                                                                                                                                                                                                                                                                                                                                                                                                                                                                                                                                                                                                                                                                                                                                                                                                                                                                                                                                                                                                                                                                                                                                                                                                                                                                                                                                                                                                                                                                                                                                                                                                                                                                                                                                                                                                                                                                                                                        |
| wi              | ior.     | 2        | OC200 Sil. Tras. Muliard<br>Sil. Power Rects. BYZ13                                                                                                                                                                                                                                                                                                                                                                                                                                                                                                                                                                                                                                                                                                                                                                                                                                                                                                                                                                                                                                                                                                                                                                                                                                                                                                                                                                                                                                                                                                                                                                                                                                                                                                                                                                                                                                                                                                                                                                                                                                                                            |
| м               | •        |          | On Danie Warne Whyloo Male Wilson                                                                                                                                                                                                                                                                                                                                                                                                                                                                                                                                                                                                                                                                                                                                                                                                                                                                                                                                                                                                                                                                                                                                                                                                                                                                                                                                                                                                                                                                                                                                                                                                                                                                                                                                                                                                                                                                                                                                                                                                                                                                                              |
| м               | у.       | 1        | SB. Power Trans. NPN100 Me/s. TK201A                                                                                                                                                                                                                                                                                                                                                                                                                                                                                                                                                                                                                                                                                                                                                                                                                                                                                                                                                                                                                                                                                                                                                                                                                                                                                                                                                                                                                                                                                                                                                                                                                                                                                                                                                                                                                                                                                                                                                                                                                                                                                           |
| -               | -        | - 6      | Zener Diodes 3-15 V Sub-min                                                                                                                                                                                                                                                                                                                                                                                                                                                                                                                                                                                                                                                                                                                                                                                                                                                                                                                                                                                                                                                                                                                                                                                                                                                                                                                                                                                                                                                                                                                                                                                                                                                                                                                                                                                                                                                                                                                                                                                                                                                                                                    |
| 0.1             | -        | 1        | 2N1132 PNP Epitaxial Planar Sil. Trans                                                                                                                                                                                                                                                                                                                                                                                                                                                                                                                                                                                                                                                                                                                                                                                                                                                                                                                                                                                                                                                                                                                                                                                                                                                                                                                                                                                                                                                                                                                                                                                                                                                                                                                                                                                                                                                                                                                                                                                                                                                                                         |
| ш               | _        | 2        | 2N697 Epitaxial Planar Trans. Sil                                                                                                                                                                                                                                                                                                                                                                                                                                                                                                                                                                                                                                                                                                                                                                                                                                                                                                                                                                                                                                                                                                                                                                                                                                                                                                                                                                                                                                                                                                                                                                                                                                                                                                                                                                                                                                                                                                                                                                                                                                                                                              |
| w               | 89       | 4        | Germ. Power Trans. Eqvt. OC16 Mullard                                                                                                                                                                                                                                                                                                                                                                                                                                                                                                                                                                                                                                                                                                                                                                                                                                                                                                                                                                                                                                                                                                                                                                                                                                                                                                                                                                                                                                                                                                                                                                                                                                                                                                                                                                                                                                                                                                                                                                                                                                                                                          |
| 76              | ш.       | 1        | Unijunction Trans. 2N2646 Eqvt. D5E29                                                                                                                                                                                                                                                                                                                                                                                                                                                                                                                                                                                                                                                                                                                                                                                                                                                                                                                                                                                                                                                                                                                                                                                                                                                                                                                                                                                                                                                                                                                                                                                                                                                                                                                                                                                                                                                                                                                                                                                                                                                                                          |
| 200             |          | 2        | Sil. Trans. 200 Mc/s. 60 Veb ZT83/84                                                                                                                                                                                                                                                                                                                                                                                                                                                                                                                                                                                                                                                                                                                                                                                                                                                                                                                                                                                                                                                                                                                                                                                                                                                                                                                                                                                                                                                                                                                                                                                                                                                                                                                                                                                                                                                                                                                                                                                                                                                                                           |
| -               | Diam's   | ī        | Sil. Planar Trans. NPN 100 Mc/s. BSV25                                                                                                                                                                                                                                                                                                                                                                                                                                                                                                                                                                                                                                                                                                                                                                                                                                                                                                                                                                                                                                                                                                                                                                                                                                                                                                                                                                                                                                                                                                                                                                                                                                                                                                                                                                                                                                                                                                                                                                                                                                                                                         |
|                 | 100      | î        | Sil. Planar Trans. NPN 100 Mc/s. BSY25<br>Sil. Trans. IS104 150 Mc/s. HFE 200 NPN                                                                                                                                                                                                                                                                                                                                                                                                                                                                                                                                                                                                                                                                                                                                                                                                                                                                                                                                                                                                                                                                                                                                                                                                                                                                                                                                                                                                                                                                                                                                                                                                                                                                                                                                                                                                                                                                                                                                                                                                                                              |
|                 |          | 2        | SCRs 50 PIV 1 A TO 5 can                                                                                                                                                                                                                                                                                                                                                                                                                                                                                                                                                                                                                                                                                                                                                                                                                                                                                                                                                                                                                                                                                                                                                                                                                                                                                                                                                                                                                                                                                                                                                                                                                                                                                                                                                                                                                                                                                                                                                                                                                                                                                                       |
| 100             | 107      |          | COLUMN TO THE TAXABLE COLUMN C |
| 1               |          | 1        | Tunnel Diode IN37220 (TD5) G.E.                                                                                                                                                                                                                                                                                                                                                                                                                                                                                                                                                                                                                                                                                                                                                                                                                                                                                                                                                                                                                                                                                                                                                                                                                                                                                                                                                                                                                                                                                                                                                                                                                                                                                                                                                                                                                                                                                                                                                                                                                                                                                                |
| 13              |          | 1        | Unijunction Trans. 2N2160 TO-5 can G.E                                                                                                                                                                                                                                                                                                                                                                                                                                                                                                                                                                                                                                                                                                                                                                                                                                                                                                                                                                                                                                                                                                                                                                                                                                                                                                                                                                                                                                                                                                                                                                                                                                                                                                                                                                                                                                                                                                                                                                                                                                                                                         |
|                 | 100      | 2        | Sil. Rects. 5 A 400 PIV Stud Type                                                                                                                                                                                                                                                                                                                                                                                                                                                                                                                                                                                                                                                                                                                                                                                                                                                                                                                                                                                                                                                                                                                                                                                                                                                                                                                                                                                                                                                                                                                                                                                                                                                                                                                                                                                                                                                                                                                                                                                                                                                                                              |
|                 |          | 2        | Germ. Power Trans. OC28/29 10 A Sil. Stud Rect. 800 PIV                                                                                                                                                                                                                                                                                                                                                                                                                                                                                                                                                                                                                                                                                                                                                                                                                                                                                                                                                                                                                                                                                                                                                                                                                                                                                                                                                                                                                                                                                                                                                                                                                                                                                                                                                                                                                                                                                                                                                                                                                                                                        |
| ш               |          | - 1      | 10 A Sil. Stud Rect. 800 PIV                                                                                                                                                                                                                                                                                                                                                                                                                                                                                                                                                                                                                                                                                                                                                                                                                                                                                                                                                                                                                                                                                                                                                                                                                                                                                                                                                                                                                                                                                                                                                                                                                                                                                                                                                                                                                                                                                                                                                                                                                                                                                                   |
|                 | 107      | 1        | Tunnel Diode AEY11 1050 Mc/s. BTC                                                                                                                                                                                                                                                                                                                                                                                                                                                                                                                                                                                                                                                                                                                                                                                                                                                                                                                                                                                                                                                                                                                                                                                                                                                                                                                                                                                                                                                                                                                                                                                                                                                                                                                                                                                                                                                                                                                                                                                                                                                                                              |
| м               | •        | 2        | 2N2712 Sil. Epoxy Planar HFE225 max                                                                                                                                                                                                                                                                                                                                                                                                                                                                                                                                                                                                                                                                                                                                                                                                                                                                                                                                                                                                                                                                                                                                                                                                                                                                                                                                                                                                                                                                                                                                                                                                                                                                                                                                                                                                                                                                                                                                                                                                                                                                                            |
| m.              | ,        | ĩ        | 2N1257 PNP Sil. Planar TO-5 can                                                                                                                                                                                                                                                                                                                                                                                                                                                                                                                                                                                                                                                                                                                                                                                                                                                                                                                                                                                                                                                                                                                                                                                                                                                                                                                                                                                                                                                                                                                                                                                                                                                                                                                                                                                                                                                                                                                                                                                                                                                                                                |
| Contract of the |          |          | 8il. Power Trans. NPN 25721 85 W                                                                                                                                                                                                                                                                                                                                                                                                                                                                                                                                                                                                                                                                                                                                                                                                                                                                                                                                                                                                                                                                                                                                                                                                                                                                                                                                                                                                                                                                                                                                                                                                                                                                                                                                                                                                                                                                                                                                                                                                                                                                                               |
| 11.1            |          | 1        | SH. FOWER I BIRS. NFN 20721 80 W                                                                                                                                                                                                                                                                                                                                                                                                                                                                                                                                                                                                                                                                                                                                                                                                                                                                                                                                                                                                                                                                                                                                                                                                                                                                                                                                                                                                                                                                                                                                                                                                                                                                                                                                                                                                                                                                                                                                                                                                                                                                                               |
|                 |          | - 6      | 2N2926 NPN SIL Planar Trans,                                                                                                                                                                                                                                                                                                                                                                                                                                                                                                                                                                                                                                                                                                                                                                                                                                                                                                                                                                                                                                                                                                                                                                                                                                                                                                                                                                                                                                                                                                                                                                                                                                                                                                                                                                                                                                                                                                                                                                                                                                                                                                   |
|                 | 100      | - 6      | BY100 Type Sil. Rects                                                                                                                                                                                                                                                                                                                                                                                                                                                                                                                                                                                                                                                                                                                                                                                                                                                                                                                                                                                                                                                                                                                                                                                                                                                                                                                                                                                                                                                                                                                                                                                                                                                                                                                                                                                                                                                                                                                                                                                                                                                                                                          |
| 195             | 88       | 25       | Sil. and Germ. Trans. mixed all marked new                                                                                                                                                                                                                                                                                                                                                                                                                                                                                                                                                                                                                                                                                                                                                                                                                                                                                                                                                                                                                                                                                                                                                                                                                                                                                                                                                                                                                                                                                                                                                                                                                                                                                                                                                                                                                                                                                                                                                                                                                                                                                     |
|                 |          | 10       | New Power Trans. GEC replaces OC16/26/28                                                                                                                                                                                                                                                                                                                                                                                                                                                                                                                                                                                                                                                                                                                                                                                                                                                                                                                                                                                                                                                                                                                                                                                                                                                                                                                                                                                                                                                                                                                                                                                                                                                                                                                                                                                                                                                                                                                                                                                                                                                                                       |
| -               |          | 1        | 25024 Sil. Power Trans. NPN 100 V 100 W                                                                                                                                                                                                                                                                                                                                                                                                                                                                                                                                                                                                                                                                                                                                                                                                                                                                                                                                                                                                                                                                                                                                                                                                                                                                                                                                                                                                                                                                                                                                                                                                                                                                                                                                                                                                                                                                                                                                                                                                                                                                                        |
|                 | 100      | î        | Sil. Potted Bridge Rect. 800 PIV 2A                                                                                                                                                                                                                                                                                                                                                                                                                                                                                                                                                                                                                                                                                                                                                                                                                                                                                                                                                                                                                                                                                                                                                                                                                                                                                                                                                                                                                                                                                                                                                                                                                                                                                                                                                                                                                                                                                                                                                                                                                                                                                            |
|                 | 100      | -        | Dir. a cooks aritigo secuti 000 117 2/1 / / / / / / / / / / / / / / / / / /                                                                                                                                                                                                                                                                                                                                                                                                                                                                                                                                                                                                                                                                                                                                                                                                                                                                                                                                                                                                                                                                                                                                                                                                                                                                                                                                                                                                                                                                                                                                                                                                                                                                                                                                                                                                                                                                                                                                                                                                                                                    |
| 10              | nig.     | 401      |                                                                                                                                                                                                                                                                                                                                                                                                                                                                                                                                                                                                                                                                                                                                                                                                                                                                                                                                                                                                                                                                                                                                                                                                                                                                                                                                                                                                                                                                                                                                                                                                                                                                                                                                                                                                                                                                                                                                                                                                                                                                                                                                |
|                 |          |          |                                                                                                                                                                                                                                                                                                                                                                                                                                                                                                                                                                                                                                                                                                                                                                                                                                                                                                                                                                                                                                                                                                                                                                                                                                                                                                                                                                                                                                                                                                                                                                                                                                                                                                                                                                                                                                                                                                                                                                                                                                                                                                                                |

## BI-PAK EXCLUSIVE-SILICON TRANS.

300 Mc/s. NPN Planar Sim. 2N706 2/- 2/9 1/6 1/3 1/-1·24 25-99 99-499 500-999 1000 up Price Qty. SILICON PLANAR DIODES 1/- (1-99); 10d. (100-499) 60 P.I.V. 200 m.A. Sub-min. 9d. (500-999); 7d. (1000 up) ALL BRAND NEW—TESTED AND GUARANTEND. Full Data and List of possible Replacements available.

| AF117  | 3/6  | M D   | OA91  | 1/3 |
|--------|------|-------|-------|-----|
| AF139  | 10/- |       | OA182 | 1/6 |
| AFZ 12 | 10/- | UE    | OA200 | 3/- |
| BC107  | 6/-  | L V   | OA202 | 3/6 |
| BC108  | 5/-  | L     | OC44  | 1/9 |
| BFY50  | 10/- | _     | OC45  | 1/9 |
| BFY51  | 7/6  | AC    | OC71  | 2/3 |
| BFY52  | 10/- | R E   | OC73  | 3/- |
| OA5    | 1/9  | K E   | OC76  | 3/- |
| OA9    | 1/10 | D S   | OCSID | 2/3 |
| OA10   | 1/9  |       | OC82D | 2/3 |
| OA47   | 2/-  | BRAND | OC170 | 2/6 |
| OA70   | 1/3  |       | OC200 | 4/- |
| OA79   | 1/9  | NEVV  | OC201 | 7/6 |
| OA81   | 1/6  |       | ORPI2 | 8/6 |

## **NEW SILICON RECTIFIERS TESTED**

| PIV.       | 750 m | A 3 AM    | P 10 AM | 1P 30 AMP |
|------------|-------|-----------|---------|-----------|
| 50         | 2/-   | 3/-       | - 4-6   | 9/6       |
| 100        | 2/3   | 3/6       | 6/-     | 15/       |
| 200        | 2/6   | 4/6       | 6/6     | 20/-      |
| 300        | 3/-   | 4/9       | 8/-     | 22/-      |
| 400        | 3/6   | 6/-       | 9/-     | 25/-      |
| 500        | 4/-   | 6/6       | 9/6     | 30/-      |
| 600        | 4/3   | 7/-       | 10/-    | 37/-      |
| 800        | 4/9   | 8/-       | 15/-    | 40/-      |
| 1000       | 6/-   | 10/-      | 17/6    | 50/-      |
| 750 - A T/ | DHAT  | TVDE 2 1/ | And DOA | CTUD TVDE |

## TRANSISTOR MANUAL BY G.E.

| CIRCUITS, APP |           | INC.          |
|---------------|-----------|---------------|
| CHARACTERIS   | TICS,     | LA. S.C.Rs.   |
| THEORY.       | 30/-      | G.T. SWITCHES |
|               | TH        | EORY, RATINGS |
| 647 PAGES     | EACH      | APPLICATIONS. |
|               | P.P. 2/6. |               |

S.C.R. MANUAL BY G.E.

| * | VALUE | PACKS for '67 | - 1 |
|---|-------|---------------|-----|
| 1 | NEW   | UNTESTED      | 4   |

120 GERM. SUB-MIN. DIODES 10/-

## MIXED TRANSISTORS 10/-

SILICON RECTIFIERS 10/-16 750 mA

20 ALL TYPES ZENERS 10/-

SIL. NPN TRANSISTORS 10/-25

SILICON RECT. 10/-10

GERM DIODES 75 GOLD-BONDED 10/-

PNP NPN TRANSISTORS 10/-30 SILICON

SILICON 60 DIODES 10/-

ZENERS RECTIFIERS 40 TOP HAT 10/-

GERM UP TO RECTIFIERS 10/-20

40 TRANSISTORS 10/-

LIKE OC81 AC128 50-400 PIV 10 SCRs 20/-

WW DIGITAL COMPUTOR TRANSISTORS and DIODES AVAILABLE. PRICES ON REQUEST.

Our vast stocks change daily with hunderds of Semicon-ductor bargains becoming available. Just send 2/6 to cover 3 months mailing of our lastet stock luts, eqvt. charts, circuits, etc.

Charts, circuits, etc.

Minimum Order 10/-. CASH WITH ORDER FLEASE.

Add I/- postage and packing per Order. GUARANTEED by
return postal service. Overseas add extra for Air Mail.

BI-PAK GUARANTEE SATISFACTION OR MONEY BACK

## VALVES WANTED

WE buy new valves, transistors and clean new com-ponents. large or small quantities, all details, quotation by return.—Waiton's Wireless Stores, 55, Worcester St., Wolverhampton.

## CAPACITY AVAILABLE

AIRTRONICS. Ltd., for coll winding, assembly and wiring of electronic equipment, transistorised subunit sheet metal work.—5a. Walerand Rd., London, S.E.13. Tel. 01-852 1706.

## SERVICESOFFERED

ELECTRONICON, Ltd.—From drawing board to production with minimum delay; let us be your research development, design and prototype department. Pilot production runs a speciality.—176, Lythalis Lane. Coventry. Tel. Nuneaton 2553 or Coventry 86544, [160]

## BUSINESS OPPORTUNITIES

WANTED by well known manufacturer, someone interested in doing free lance development work on simplified electronic sound mechanisms, suitable for application to toys, payment will be by results.—Box W.W., 1864, "Wireless World."

## TUITION

STODY Radio, Television & Electronics with the world's largest home-study organization, I.E.R.E., City & Guilds, R.T.E.B., etc. Also practical courses with equipment: No books to buy. Write for free prospectus stating subject to I.C.S. (Dept. 442), Interest House, Parkgate Rd., London, S.W.11.

## TRAIN TODAY FOR TOMORROW

Start training TODAY for one of the many first-class posts open to technically qualified men in the Radio and Electronics industry. ICS provide specialized training courses in all branches of Radio, Television and Electronics—one of these courses will help YOU to get a higher paid job. Why not fill in the coupon below and find out how?

## Courses include:

- RADIO/TV ENG. & SERVICING
- AUDIO FREQUENCY
- CLOSED CIRCUIT TV
- ELECTRONICS—many new courses
- ELECTRONIC MAINTENANCE
- INSTRUMENTATION AND SERVOMECHANISMS
- COMPUTERS
- PRACTICAL RADIO (with kits)
- NEW PROGRAMMED COURSE ON **ELECTRONIC FUNDAMENTALS**

## Guaranteed Coaching for:

- Inst. Electronic & Radio Engs.
- C. & G. Telecom. Techns' Certs.
- C. & G. Supplementary Studies
- R.T.E.B. Radio/T.V. Servicing Cert.
- Radio Amateur's Examination
- P.M.G. Certs. in Radiotelegraphy
- General Certificate of Education

Start today - the ICS way

## INTERNATIONAL CORRESPONDENCE SCHOOLS

Dept. 230 Parkgate Rd., London, S.W.11. Please send FREE book on

| Name . | <br> |         | <br> |  |
|--------|------|---------|------|--|
|        |      |         |      |  |
|        | <br> | Ø====== | <br> |  |

## LAWSON BRAND NEW TELEVISION TUBES

are supplied with every tube.

Terms: C.W.O. Carriage and nsurance 10/-.

## LAWSON THEBS

18 CHURCHDOWN ROAD, MALVERN, WORCS.

Tel. MAL 2100

Complete fitting instructions The continually increasing demand for tubes of the very highest performance and reliability is now being met by the new Lawson "Century 99" range of C.R.T.s.

> "Century 99" are absolutely brand new tubes throughout, manufactured by Britain's largest C.R.T. manufacturers. They are guaranteed to give absolutely superb performance, needle sharp definition, screens of the very latest type giving maximum Contrast and Light output; together with high reliability and very long life.

> "Century 99" are a complete range of tubes, in all sizes, for all British sets manufactured 1947-1964.

Our stocks are very large and we can supply the EXACT tube you require by returning

WW-172 FOR FURTHER DETAILS



12"-£4:10:0 14"-£5:10:0 17"-£5:19:0

19"-£6:19:0 21"-£7:15:0



Once OFF every 24 hours at any manually pre-set times. Used but perfect and fully guaranteed. Wiring instructions supplied. With metal case—no lid—7/6

P.P. 3/VENNER 40-DAY CLOCKWORK TIMESWITCH. In metal case. 0-1 amp. rating.
Switches on every half hour for adjustable periods from three to thirty seconds.

Size 45/= P.P. 7/4 in. X6in. X4in.

Tom three to thirty seconds. Size 45/= 4/5, 74in. X6in. X4iin.
OTHER TYPES IN STOCK. WRITE FOR DETAILS.
ELECTRIC WATT. HOUR METERS.
Ferranti 25 amp. 29/6. P.P. 4/6.
Sangamo Weston 40 amp. 35/-. P.P. 4/6.
Box 365, KINGSWOOD SUPPLIES (W.W.6), 4 Sale Place, London, W.2. Tel: 01-723 8189

RADIO officers see the world. Sea-going and short appointments. Trainee vacancies during 1967. Stamp for prospectus.—Wireless College, Colwyn Bay. [128]

KINGSTON-UPON-HULL Education Committee College of Technology, Principal E. Jones, M.Sc. Committee, F.R.I.C.
FULL-TIME courses for P.M.G. certificates and the radar maintenance certificate, also in electrical and electronic engineering.—Information from College of Technology, Queen's Gardens, Kingston-upon-Hull.

TV and Radio, City & Guilds, R.T.E.B. Certs, etc., on "satisfaction or refund of fee" terms, thousands of passes. For full details of exams and home training courses (including practical equipment) in all branches of radio. TV electronic, etc., write for 152-page handbook—free; please state subject.—British Institute of Engineering Technology (Dept. 150K). Aldermaston Court. Aldermaston, Berks.

## INCTANT \* \*

AMAZING NEW AMERICAN DYNA-MOTOR UNIT which runs from any 12-v. CAR BATTERY and produces a 240 v. at 220 watts. Marvellous for TELEVISION, ELECTRICAL DRILLS, MAINS LIGHTING and all Universal AC/DC mains equipmenl. Wonderful for A.C. FLUORESCENT LIGHT-ING. ONLY £12/10 - o'us 30/- carr. Send stamped addressed envelope for illustrated details. Open 7 days a week.



## SCIENTIFIC PRODUCTS (Dept. H)

Onward Building (rear of Fleetwood Arms Hotel), Mount Street, Fleetwood, Lancs,

## GENUINE BRAND NEW PRODUCTS AT LESS THAN HALF PRICE

BRAND NEW BRITISH RECORDING TAPES—P.V.C.
POLYESTER AND MYLAR, with fitted leaders in polythene and boxed, manufactured by reputable British firm, all 100% tested, not to be confused with sub-standard, imported or used tapes.

8. 2. 3 160' 20 5 5 100' 20 5 100' 20 100' 20 100' 20 100' 20 100' 20 100' 20 100' 20 100' 20 100' 20 100' 20 100' 20 100' 20 100' 20 100' 20 100' 20 100' 20 100' 20 100' 20 100' 20 100' 20 100' 20 100' 20 100' 20 100' 20 100' 20 100' 20 100' 20 100' 20 100' 20 100' 20 100' 20 100' 20 100' 20 100' 20 100' 20 100' 20 100' 20 100' 20 100' 20 100' 20 100' 20 100' 20 100' 20 100' 20 100' 20 100' 20 100' 20 100' 20 100' 20 100' 20 100' 20 100' 20 100' 20 100' 20 100' 20 100' 20 100' 20 100' 20 100' 20 100' 20 100' 20 100' 20 100' 20 100' 20 100' 20 100' 20 100' 20 100' 20 100' 20 100' 20 100' 20 100' 20 100' 20 100' 20 100' 20 100' 20 100' 20 100' 20 100' 20 100' 20 100' 20 100' 20 100' 20 100' 20 100' 20 100' 20 100' 20 100' 20 100' 20 100' 20 100' 20 100' 20 100' 20 100' 20 100' 20 100' 20 100' 20 100' 20 100' 20 100' 20 100' 20 100' 20 100' 20 100' 20 100' 20 100' 20 100' 20 100' 20 100' 20 100' 20 100' 20 100' 20 100' 20 100' 20 100' 20 100' 20 100' 20 100' 20 100' 20 100' 20 100' 20 100' 20 100' 20 100' 20 100' 20 100' 20 100' 20 100' 20 100' 20 100' 20 100' 20 100' 20 100' 20 100' 20 100' 20 100' 20 100' 20 100' 20 100' 20 100' 20 100' 20 100' 20 100' 20 100' 20 100' 20 100' 20 100' 20 100' 20 100' 20 100' 20 100' 20 100' 20 100' 20 100' 20 100' 20 100' 20 100' 20 100' 20 100' 20 100' 20 100' 20 100' 20 100' 20 100' 20 100' 20 100' 20 100' 20 100' 20 100' 20 100' 20 100' 20 100' 20 100' 20 100' 20 100' 20 100' 20 100' 20 100' 20 100' 20 100' 20 100' 20 100' 20 100' 20 100' 20 100' 20 100' 20 100' 20 100' 20 100' 20 100' 20 100' 20 100' 20 100' 20 100' 20 100' 20 100' 20 100' 20 100' 20 100' 20 100' 20 100' 20 100' 20 100' 20 100' 20 100' 20 100' 20 100' 20 100' 20 100' 20 100' 20 100' 20 100' 20 100' 20 100' 20 100' 20 100' 20 100' 20 100' 20 100' 20 100' 20 100' 20 100' 20 100' 20 100' 2

| S.P. | 3"  | 160'   | 2/-  | 5"   | 600"   | 6/-  |
|------|-----|--------|------|------|--------|------|
|      | 51" | 900"   | 8/-  | - 7" | 1,200' | 9/-  |
|      | -   |        |      |      |        |      |
| L.P. | 3"  | 225    | 2/6  | 5"   | 900'   | 8/6  |
|      | 54" | 1.200  | 10/- | 7"   | 1,800' | 13/- |
| D.P. | 3"  | 350    | 4/6  | 5"   | 1,200  | 12/- |
|      | F3# | 1.8004 | 16/- | 70   | 9.400  | 20/- |

Brand new pre-recorded beginners and brush-up courses on tape, in FRENCH, GERMAN, ITALIAN, SPANISH Full set course of 26 lessons recorded at 3 \( \frac{1}{2} \) i.p.s. on Scotch \( \frac{1}{2} \) E.M.I. Course lasts 1 hr. and is complete with manual our price just 19/6, retail 59/6.

## 100% TESTED TRANSISTORS

|              | /0   |            |      | av.      |      |
|--------------|------|------------|------|----------|------|
| OC23         | 8/-  | AF116      | 4/-  | AD149    | 8/-  |
| OC25         | 8/-  | AF117      | 4/-  | AFZ12    | 8/-  |
| OC26         | 8/-  | AF118      | 41-  | BCY33    | 6/6  |
| OC28         |      | AF119,     |      | BCY34    | 6/6  |
| OC35         | 10/- | AF125      | 4/-  | BCY38    | 6/6  |
| OC38         | 12/6 | AF127      | 4/-  | BCY39    |      |
|              |      | AC107      | 8/-  |          | 6/6  |
| OC44         | 3/-  | AC126      | 4/-  | BFY50    | 5/6  |
| OC45         | 3/=  | AC127      | 14/- | BFY51    | 5/6  |
| OC46         | 3/-  | AC128      | 41-  | BFY52    | 5/6  |
| OC70         | 3/-  | AD140      | 8/-  | GET103   | 4/-  |
| OC71         | 3/-  | OC169      | 4/-  | GET113   | 4/-  |
| OC72         | 3/-  | OC170      | 41-  | GET116   | 10/- |
| OC75         | 3/-  | OC161      | 41-  | GET118., | 5/-  |
| OC78D        | 3/-  | OC171      | 41-  | GET119   | 5/-  |
| OC81         | 3/-  | OC172      | 4/-  | GET573   | 5/-  |
| QC81D        | 3/-  | OC200      | 8/-  | GET587   | 5/-  |
| OC76         | 3/-  | 0022       | 8/-  | GET873   | 4/-  |
| OC78         | 3/-  | OC30       | 8/-  | GET887   | 4/6  |
| OC82         | 3/-  | UC36       | 12/6 | GET889   | 4/6  |
| DC82D        | 3/-  | OC77       | 4/-  | GET890   | 4/6  |
| DC84         | 4/6  | OC83       | 4/-  | GET896   | 4/6  |
| AF114        | 41-  | OC123      | 4/6  | GET897   | 4/6  |
| AF115        | 4/-  | 2N404      | 6/6  | GET898   | 4/-  |
| TO A NICEOTO |      | MATTER CEM |      |          |      |

TRANSISTORS. MATCHED SETS
1 0C44+2 OC45, per set, 10/-.
1 GET3749 sleeved Yellow 0C44, per set, 10/-.
1 GET373P sleeved White OC45 1st I.F., per set, 10/-.
1 GET373P sleeved Blue OC45 2nd I.F., per set, 10/-.
1 GET373P sleeved Blue OC45 2nd I.F., per set, 10/-.
1 OC410+2 OC31, per set, 9/6.
0C83 GET118/119, set of 3, 9/6.

DIODES. OA81 4/-, OA95 4/-, OA182 4/-, OA202 4/-.

SILIGON DIODES BYZ 12 (400 v. P.I.V., 6 amp.), 5/-. BYZ 13 (200 v. P.L.V., 6 amp.), 5/-.

ELAC SPEAKERS, 7 x 4in. Price 12/6.

4 TRANSISTOR PUSH/PULL ULTRA, Lin amplifier, 1 watt output, battery operated, designed for electronic instruments, microphones and public address. Many other uses, Price 15/6.

CABINET TO MATCH ABOVE, 10/-.

VOLUME CONTROLS, with switch, price 3/6. TRANSISTORISED CAR RADIOS, normally £12/10/-.

Our price £6/19/6.
TELESCOPIC OAR AERIALS, 3 extensions, price 17/6. ALL GOODS SUPPLIED GARRY OUR MONEY BACK SATISFACTION GUARANTEE

Postage on all orders 1/-.

STARMAN, 28. Linkscroft Avenue, Ashlord, Middlesex Ashlord 53020.



WW-173 FOR FURTHER DETAILS

## FAMOUS ARMY SHORT-WAVE TRANS-RECEIVER MK. III



This set is made up of three separate units:—(1) a two valve amplifier using a 6V6 output valve; (2) (some only) a V.H.F. transreceiver covering 229-241 Mc/s. using 4 valves; (3) the main short-V.H.F. transreceiver covering 229-241 Mc/s. using 4 valves; (3) the main short-wave Transmitter/receiver covering, in two switched bands, just below 2 Mc/s./ 4½ Mc/s. and 4½ Mc/s-8 Mc/s. (approx. 160-37.5 metres) using 9 valves. For RT, CW and MCW. The receiver is superheterodyne having one R.F. stage. frequency changer, two I.F. (465 Kc/s)-Signal detector, A.V.C. and output stage, A B.F.O. included for CW or single side, band reception. TX output valve 807 other valves octal bases. Many extrasteg. e.g. netting switch, quick flick dial settings, squelch, etc. Power requirements LT 12 volts, HT receiver 275 volts D.C. HT transmitter 500 volts D.C. Size approx. 17½in.X7½in.X1lin. Every set supplied in new or as new condition in carton with book including circuits only 64 l0s. 0d., or Grade 2 slightly used 50s., carriage both 15s.

A FULL KIT of brand new attachments for this set including all connectors, control box, headphones and mike, aerial tuning unit, co-axial lead, etc. at only 45s., carriage 5s. WE MAKE A MAINS 200/250 VOLT POWER UNIT in louvred metal case to plug direct into set power socket to run (1) receiver, 70s., post 5s.; (2) TX and RX, £6 10s. 0d., post 7s. 6d.; (3) 12 Volt D.C. input to run receiver 50s., carriage 5s. A charge of 10s, to unpack and test the receiver of these sets is made only if requested.

## V.H.F. TRANS-RECEIVER MK. 1/1

This is a modern self contained tunable V.H.F. low powered frequency modulated trans-receiver for R.T. communication up to 8-10 miles. Made for the Ministry 8-10 of Supply at an extremely high cost by well-known British makers, using 15 midget B.G. 7 valves, receiver incorporating R.F. amplifier.



incorporating R.F. amplifier.
Double superhet and A.F.C.
Slow motion tuning with the dial calibrated in 41 channels each 200 kc/s apart. The frequency covered is 39 mc/s-48 mc/s. Also has built-in Crystal calibrator which gives pips to coincide with marks on the tuning dial. Power required L.T. 4½ volts, H.T. 150 volts, tapped at 90 volts for receiver. Every set supplied complete with valves and crystals. New in carton, complete with adjustable whip aerial, and circuit. Price £4/10/-, carriage 10/-. Headset or hand telephone 30/-. Internal stabilised power unit for mains 200/250 A.C. £6 10s. 0d.

IOHN'S RADIO (Dept. F) OLD CO-OP, WHITEHALL ROAD. DRIGHLINGTON, BRADFORD.

Tel.: DRIGHLINGTON 732

TO THE TRADE

TO THE TRADE
Giving Up Business. Entire Stock Offered as a
Whole.

A.R.88 Receivers, Signal Generators TF.114G,
Wee Meggers, Wavemeter, Various Oscilloscopes,
Valve Voltmeters, Various Meters, Pulse Generators, etc. Approx. £500 worth. Trade Price.
All in excellent condition. View by Appointment
Only. Midlands Area.
S.A.E. for Complete List. Best Offer Accepted.
Box No. 5037 c/o "Wireless World."

I.E.R.E., City & Guilds and R.T.E.B. exams.; specialised I.C.S. home-study course will ensure success; for details of wide range of exam. and diploma courses in radio. TV and electronics, also new practical courses with kits, write to:—I.C.S. (Dept. 522). Parkgate Rd. London, S.W.11.

London, S.W.11.

ALDERMASTON Court Postal Training for B.Sc. (Eng.) Part 1, A.M.I.E.R.E. A.M.S.E. City & Gullds G.C.E. etc., prepares you privately for high pay and security as Technician or Technologist, thous ands of passes. For details of exam and courses and of passes. For details of exam and courses and la branches of Engineering, Building, Electronics 12c. (Including latest information on C.Eng.), write for 12c. page handbook—free; please state interest.—British Institute of Engineering Technology (Dept. 151K).

## TEST EQUIPMENT - SURPLUS AND SECONDHAND

SIGNAL generators, oscilloscopes, output meters, wave voltmeters, frequency meters, multi-range meters, etc., etc., in stock.—R. T. & I. Electronics, Ltd., Ashville Old Hall, Ashville Rd., London, E.11. Ley, 4986.

REDUNDANT OR SURPLUS RADIO - ELECTRONIC STOCKS WANTED OSMABET LTD.

46 KENILWORTH ROAD, EDGWARE, MIDDX. TEL: STONEGROVE 9314

## MIGHTY MIDGET 12 VOLT PORTABLE/MOBILE PA SYSTEM

ldeal for all outdoor and indoor uses—sports events, fetes, regattas, van salesmen, etc., etc. 12 volt 16 watt. Amplifier size only 1\(\frac{1}{8}\times 3\frac{3}{8}\times 5\frac{1}{8}\times in, with inputs for mike, radio and tape recorder. Can be mounted on any car or boat etc. Complete with dynamic microphone and mounting breekets.

mounting brackets. PRICE 12 gns. 12in. REFLEX HORN SPEAKERS, 8 ohms inp. 10 watts output. Freq. response 450-6,500 c.p.s. Waterproof, shockproof, lightweight. Attractive 7 gns. Each Also 5in, dia. 5 watts. 3 gns. each.

GARRARD RECORD PLAYER BARGAINS

New with maker's Guarantee



AUTOCHANGERS £5.15.6 1000 £7. 7.0 2000 Model £7.19.6 Model AT6MK11£9. 9.0 Model £9.19.6 AT60 Model £11.11.0

SINGLE PLAYERS Model SRP12 £4. 4.0 Model £9.19.6

Carr. 8/6 each

All complete with t/o crystal cartridge. Send S.A.E. for full list of other Garrard

AT60 Mk. 1I WOODEN BASE. Teak finish with rigid Perspex cover suitable for any of the above units (except SRP.12) £5/15/-. Carr. 5/-.

units.



## PONY SUPER 9 TRAN-SISTOR WALKIE TALKIES

communication for Business, Farms, Home. Boating, etc. Brilliant design, beau-tifully finished. etc. Bnilt-in speaker/ nicrophone 10. telescopic section aerial. Battery strength indicator. Size 5% × 1% × × 1½ × Complete 2% in. batteries, earphones, wrist strans logns.pr. 26 gns. value for only

Attractively boxed. Guaranteed Brand new.

600ft. 5in. Std. 7in. Std. 5in. L.P. 5in. L.P. 7in. L.P. 1.200ft. 900ft. 1,200ft. 10/-1,200ft. 1,800ft. 600ft. 1,200ft. 1,800ft. 2,400ft. 15/-4in. D.P. 5in. D.P. 15/-22/6 5in. D.P. 5in. D.P. 7in. D.P. 3in. T.P. 4in. T.P. 5in. T.P. 12/6 600ft. 4in. T.P. 900ft. 5in. T.P. 1,800ft. 5in. T.P. 2,400ft. 7in. T.P. 3,600ft. 15/-40/-P. & P. 2/6 per order.

SEND 1/- FOR ILLUS-TRATED CATALOGUE OF TAPE AND AUDIO **ACCESSORY BARGAINS** 

## GEE BROS. RADI

15 LITTLE NEWPORT STREET, LONDON, W.C.2 GER. 6794/1453

Open 9-6 Mon-Fri., 1 p.m. Sat. Adjoining Leicester Square Tube

WW-174 FOR FURTHER DETAILS

## PAL COLOUR T.V.

THE PAL SYSTEM AND MULLARD CIRCUITS DESCRIBED, 12/6, P. & P. 1/-

SILICON CONTROLLED RECTIFIERS by RADIO AND AUDIO SERVICING by King. 30/-. P. & P. 1/3.

SUP. P. & P. 1/3.

RADIO AMATEURS HANDBOOK by A.R.R.L. 40/-. P. & P. 4/6.

RAPID SERVICING OF TRANSISTOR EQUIPMENT by King. 30/-. P. & P. 1/3.

SHORT WAVE LISTENING by Vastenhoud.

12/6. P. & P. I/-. 101 WAYS TO USE YOUR SIGNAL GEN-ERATOR by Middleton. 18]-. P. & P. 1/-. TRANSISTOR ELECTRONIC ORGANS by Douglas. 18/-. P. & P. 1/-. WORLD RADIO AND T.V. HANDBOOK by Johansen. 32/-. P. & P. 1/-.

Where possible 24-hour service guaranteed!

## UNIVERSAL BOOK CO.

12 LITTLE NEWPORT ST., LONDON, W.C.2 (Leicester Square Tube Station)

SURPLUS AND SECONDHAND HRO Rx5s, etc., AR88, CR100, BRT400, G209, S640, etc., etc., in stock.—R. T. & I. Electronics, Ltd., Ashville Old Hall, Ashville Rd., London, E.11. Ley, 2086

RECEIVERS AND AMPLIFIERS-

## TECHNICAL TRAINING

P.M.G. Certificates, City & Guilds and I.E.R.E.
Examinations. Also many non-examination courses
in Radio, TV and Electronics. Study at home with
world famous I.C.S. Write for free Prospectus stating
subject to—International Correspondence Schools (Dept.
443), Intertext House, Parkgate Rd., London, S.W.11.
1168

CITY & GUILDS (Electrical, etc.) on "Satisfaction or Refund of Fee" terms. Thousands of passes, For details of modern courses in all branches of electrical engineering, electronics, radio, T.V., automation, etc., send for 132-page handbook—free.—B.I.E.T. (Dept. 152K), Aldermaston Court, Aldermaston, Berks. [146]

BECOME "Technically Qualified" in your spare time, guaranteed diploma and exam, home-study courses in radio, TV servicing and maintenance. R.T.E.B., City & Guilds, etc., highly informative 120-page Guide—free,—Chambers College (Dept. 837K), 148, Holborn, London, E.C.1.

**DISCOUNT TRANSISTORS** 

Reduced prices (in brackets) for FIVE OR MORE SAME TYPE. Additional discount: 10% on orders over £5, 15%, over £10. All goods first grade, makers' markings, guaranteed to specifica-

fion.

NEW NPN PLANAR BC168 3/- (2/6).

Within its ratings this is an EXACT EQUIVALENT OF BC108. Max. Vee, 20 v.; Ic, 100 mA.;

Pe, 180 mW. Typ. N.F. 2dB; fT 300 MHz.

BC107B (hfe 250-500), 5/- (4/-); BC109C (hfe
450-900), 5/- (4/-); 2N706, 3/6 (3/-); 2N2926 from
3/- (2/6); 2N3702, 4/- (3/6); 2N3703, 4/- (3/6);
2N3704, 4/- (3/8), 2N3705, 4/- (3/6); 2N3707, 5/(4/6); 2N4058 new low-noise pnp, 6/6 (5/9); B-5000
25W npn, 10/- (9/-); T13028, 18/- (15/-); 2SB187

hi-gain fee pnp, 2/- (1/9).

25W npn, 10/- (9/-); T13028, 18/- (15/-); 25B187 hi gain Ge npn, 2/- (1/9).

RECTIFIERS: IS557 Si, 500 mA. 800 piv, 3/6 (3/-); IS44 planar diode, 3/6 (2/6); min. Se bridges; 30 V. rms input: 150 mA., 4/- (3/6); 700 mA. 7/- (6/-).

FOR "W.W." DESIGNS

REGULATED POWER SUPPLY (July); T13028, 2SB187, IS557. LOW-DISTORTION OSCILLATOR (Aug.); 2N706, 2N3704, 2N3707, Thermistor R54, 21/-. See our ad., July, p. 117 for other designs.

Thermister No. 217. See our act, just, just, for other designs.

MAINS TRANS. SUBMIN. 9-0-9 v. 80 mA., with performance curves for rectifier cets giving 9, 18, 36 v., 11/- (9/-).

Orders over 5/- U.K. post free. C.W.O. mail

AMATRONIX LTD. (Dept. WWI0) 396 SELSDON RD., CROYDON, SURREY, CR2 ODE

WW-175 FOR FURTHER DETAILS

WANTED. Your redundant or surplus stocks of Transformer Laminations, "C" Cores. Enamel Copper Wire, Transistors and Diodes.

GOOD PRICES PAID

J. BLACK

44 GREEN LANE, HENDON, N.W.4. Phone: SUNnyhill 1855 & 3033

HAMMERITE HAMMER PATTERN BRUSH PAINT
FOR PANELS, METALWORK, ETC. TRIAL TIN (covers 5 sq.ft.) only 3 6 + 9d. post.

AR DRVING, JUST BRUSH ON. WITHSTANDS 180°C, oil water, etc. COLOURS: Blue, silver, black, bronze (tinters avail able). 24 oz. tins 3/6; 4; blut 7/6; l plut 15/-; carr. up to 5/, olup to 10/-, 1/8; over 10/-, 3/-. Very special prices for larger sizes Return of post service. Fireproof thinners, transfers etc. List free AMAZING RESULTS. JUST TRY IT.

FINNIGAN SPECIALITY PAINTS (W) Mickley Square, Stocksfield, Northumberland. Tel: Stocksfield 2280

Monthly  ENTHUSIASTS

for tape recording subscribe to the Magazine with the ZEBRA stripes! 25/- (U.S.A.) \$3.75) yrly, incl. postage.

■ FREE SPECIMEN COPY ON REQUEST PRESTIGE HOUSE, 14-18 HOLBORN, LONDON, E.C.I. 01-242 4851

MANUFACTURERS OF ELECTRONIC EQUIPMENT

Can we assist you by manufacturing Control Panels, Assemblies, Sub-Assemblies. Long or short runs. Quality guaranteed Rock & Taylor Ltd., Hayes Lane Trading Estate, Lye, Worcs. Tele:- Lve 3227/8

SPECIALIST SUPPLIERS IN ELECTRONICS, AUTOMATION AND ELECTROMECHANICS

SERVO & ELECTRONIC SALES LTD.

43. High Street, orpington Kent. (Technical enquiries).
Tels: Orpington 31066, 33976
67, London Road, Croydon, Surrey. (Main counter sales branch.)
Tel:: 01-688 1812
Mill Road, Lydd, Kent. (Routine orders.)
A.C./D.C. 3-Digital Voltmeters 0-250V. A.C., 0-1,000 V. D.C.
292/10/Write for full specification and a copy of our Servo and General Out.

## HEATHKIT

The World's largest manufacturers of

## **ELECTRONIC KITS**

We invite you to visit our showrooms at 233 TOTTENHAM CT. RD., LONDON, W.1. Telephone 01-636 7349.

Send for free catalogue, Dept. TC5

## **DEIMOS LTD**

TAPE RECORDERS FOR RESEARCH, INDUSTRY AND PROFESSIONAL AUDIO

single and multichannel 8 CORWALL LANE, HILLINGDON, MDX. HAYes 3561

## ADJUSTABLE HOLE & WASHER CUTTERS



Write for illustrated brochure of our full range with straight or Morse taper 1-4 or Bitstock shank

AKURATE ENGINEERING CO. LTD. Cross Lane, Hornsey, London, N.8

WW-176 FOR FURTHER DETAILS

## BOOKS

"RADIO Designer's Handbook." Editor. F. Langford-Smith. B.Sc. B.E., Sentor Member I.R.E. (U.S.A.). A.M.I.E. (Aust.). a comprehensive reference book, the work of 10 authors and 25 collaborating engineers, containing a vast amount of data in a readily accessible form; the book is intended especially for those interested in the design and application of radio receivers or audio amplifiers. Television, radio transmission and industrial electronics have been excluded in order to limit the work to a reasonable size. 65/-net from all booksellers. By post 67/9 from Illife Books Ltd., Dorset House, Stamford St., London, S.E.I.

net from all booksellers. By post 67/9 from Illife Books Ltd., Dorset House, Stamford St., London, S.E.1.

"ULTRASONIC delay Lines." C. F. Brockelsby, B.Sc., A.R.C.S., A.M.L.E.E., J. R. Palfreeman, R. W. Gibson, B.Sc. (Eng.), Grad. I. Mech. E. The authors are members of a team which has been working on ultrasonic delay lines, since the early days at the Mullard Research Laboratories. This is the first book to be written specifically on the subject, which has important applications in radar, radio and television, electronic computers, pulse-forming of the control of the control of the computers of the control of th

## DINSDALE MK II AMPLIFIERS

Printed circuits and parts for mono and stereo versions. Special new power amp, printed board eliminates earth loop problems.

BAILEY 20 WATT AMPLIFIER. All parts variable for this unit including Radiometal-cored Driver Transformer and recommended bi-filar wound Mains Transformer.

MULLARD IOW, A.B. TRANSISTOR AMPLIFIER. SPECIAL CLEARANCE.

Printed Circuit Boards to Mullard specification, fully drilled and fluxed, Price 4/- each or 7/- for two post free.

Layout Diagrams 9d. each. All other parts available. Please send S.A.E. for all Lists.

## WIRELESS WORLD DIGITAL COMPUTER

PRINTED CIRCUITS for modules and all Resistors, Capacitors and Transistors will be available as further details are released. Credit accounts are available for the convenience of bona-fide Educational establishments. Please send S.A.E. marked "W.W.COMP," for further

HART ELECTRONICS 321 Great Western Street, MANCHESTER 14

## ALL GOODS GUARANTEED

ALL GOODS GUARANTEED
CONVERTOR/BATTERY CHARGER. Input
12 v. D.C., output 240 v. 50 c/s., 170 watts max.
Input 240 v. 50 c/s., output 12 v. S amp D.C. Fully
fused with indicator lamps. Size 9½ v. 10 v. 4½.
Weight 19 lb. An extremely compact unit that will
give many years reliable service, supplied with plug
and leads. Only £4/10/-. P. & P. 15/-.
DEKATRON SCALER/TIMERS—various models
from £6 to £12. Write for details.
TRANSISTORS—Not remarks.

| INAINS     | 13 1 O K3- | -IAOC Lelliat vs. |          |
|------------|------------|-------------------|----------|
| OC71 Mul   | 2/- ea.    | 2N696 Tex         | 10/- ea  |
| OC75 Mul   |            | 25018 Tex         | 15/- ea- |
| OC200 Mul  | 3/- ea.    | 2\$301 Tex        | 9/- ea.  |
| OC201 Mul  |            | 25701 Tex         |          |
| ACY19 Mul  |            | 2\$702 Tex        |          |
| BCZII Mul  | 7/- ea.    |                   |          |
| GET885 Mul | 4/- ea.    | V30/201P New      | 6/- ea.  |
| 2N1305 Rca |            | V60/10P New       | 9/6 ea.  |
|            | MALL       | /FC               |          |

6AK5......3/6 ea. 6SN7....3/- ea. 12AT7....3/- ea. DL92/94 12SN7/B36 .... 2/6 ea. 6CH6...... 5/- ea.

sealed, 5/6 ea.

seated, 3/0 ea. 3000 Series 5 k/ohms, 2-pole make, HD contacts, 3/6ea. Siemens sealed HS 48 v. spco type H96E, 3/- ea. American time delays 28 v. 15-3000 secs., 20/- ea. RECTIFIERS. 2 amp. stud 100 piv., 3/- ea. Bridge

816 ea. TRANSFORMERS, all 200/250 inputs, tapped 0-6-12-18. 3 amp, 15/- ea., 7 amp., 30/- ea. NEW DIODES. Mullard genuine OA81, 1/6 ea. CV448/425, 1/- ea. MIXED DIODES. All good, 6/- doz.

METROSILS. Ideal pulse suppression, 2/- ea. CONDENSERS. 8 mfd. 600 vw. by T.C.C., Dubilier, complete with clips, 3/- ea. Cash with order. Post paid over 10/-.

CHILTMEAD LTD., 22 Sun Street, Reading, Berks.

WW-177 FOR FURTHER DETAILS

## NEW ADVENTURE

## SOUND REPRODUCTION - \* -

Full details of "BRIMHAM" speaker systems and enclosures only from

> P. F. & A. R. HELME (Dept. WW.)

Butcher Pasture, Summerbridge, HARROGATE, Yorks.

WW-178 FOR FURTHER DETAILS

HANDBOOKS

SURPLUS

## NEW RESISTORS-LOW PRICES

**NEW RESISTORS—LOW PRICES**Carbon film low noise. Large quantities stocked. W 10%, 1/9 doz.; 13/6 100; 12/- 100 of one value. ½W 5%, 2/- doz.; 16/- 100; 14/6 190 of one value. 4.7Ω to 10MΩ to your choice. All standard values. Skeleton pre-sets: 100, 250, 500Ω etc. to 10MΩ, horizontal or vertical mounting, 1/- each. **TRANSISTORS**: BC107 4/3; BC108 3/11; BC109 4/6; 2N3053 7/9; 2N3055 £1; BFY50 7/6; BFX85 10/9; 2N3702 4/-; 2N3707 5/-; 2N2147 15 9; 2N1304 4/-; 2N3707 5/-; 2N2147 15 9; 2N1304 4/-; 2N3707 5/-; 2N2147 15 9; 2N1306 4/-; 2N3819 24/6; Motorola equiv. 10/-; 2N2646 12/9; OA47, OA70, OA81, OA90, OA95 2/-; OA202 3/-, Request catalogue giving data on over 180 up-to-date semiconductor types to cover all applications and available from stock. 10% DISCOUNT OVER £3. NO SURPLUS ON "SECONDS." ELECTROVALUE, 6 MANSFIELD PLACE, ASCOT, BERKSHIRE

6 MANSFIELD PLACE, ASCOT, BERKSHIRE

## WW-180 FOR FURTHER DETAILS

"WIRELESS Servicing Manual." W. T. Cocking.
M.I.E.E. This is the tenth edition of a book
which since 1936 has been known to radio serviceman
everywhere as a reliable, thorough and comprehensive
guide to solving most of the problems that arise in the
repair, maintenance and adjustment of the modern
radio receiver. In the present edition a major addition is a chapter devoted to transistors and trains:stor
sets. The author of "Wireless Servicing Manual"
is well known to a wide circle of readers as former
editor of "Electronic Technology" and now of "Industrial Electronics." His crisp, lucid style makes this
handbook of utmost value to the service man o'nd
amateur alike. 25/- net. 26/- by post from fillife
Books Ltd., Dorset House, Stamford St., London,
S.E.1.

S.E.1.

"BASIC Mathematics for Radio and Electronics."

By F. M. Colebrook, B.Sc., D.I.C.A.C.G.I., Revised and enlarged by J. M. Head. M.A. (Cantab.). Dresents in readable form a complete course in basic mathematics from engineering students of all kinds and leads on to the more advanced branches of mathematics of increased importance to radio engineers. In this edition the chapter covering the application of mathematics to radio has been revised and enlarged while new subjects covered include Stability, Linear Differential Equations. Elementary Statistics. Short Cuts to Numerical Calculations and an Introduction to Matrices. Will be invaluable to those without previous knowledge of the subject. 17.6 net from all booksellers. By post 18.6 from lifte Books, Ltd., Dorset House. Stamford St., London, S.E.1.

RUN TELEVISION, DRILLS, LIGHTING, Etc., from a 12 Volt CAR BATTERY



A Superbly designed POWER CONVERTER. A 12 volt INPUT gives a 200/240 volt OUTPUT. Enables you to run up to 220 watt AC/DC TELEVISION, lighting and equipment. Thousands of uses. Indispensable to workshops and garages. The units is contained in a compact louvred steel case. Complete with connecting leads and full operating instructions. Ready to connectup and use.

List Price over £30. Our price whilst stocks last £6/19/6. Carriage 12/6. C.W.O. C.O.D. extra.

Dept. W.W.I, S. & R. Supplies, 24, Cawoods Yard, Mill Street, Marsh Lane, Leeds, 9.

WW-181 FOR FURTHER DETAILS



SMITHS PRECISION SIX MINUTE DELAY ACTION SWITCH

Clockwork actuated 10/6 EACH Post 2/6 (3 or more post free).

Separate switching up to 6 mins, 15 amps. 250 volts-MADE FOR ROLLS WASHERS. Ideal photographic timer, sequence switching operations, etc., etc. Brand new units at a fraction of their value.

T.V. REMOTE CONTROL For Philips 19TG111A, 121A, 122, 123, 23TG111A, 113A, 121A, 131A, Stella ST1033A; 39A, 43A, 53A. Cossor CT1910A, 21A, CT2310A, 21A, 31A. Philips Price 3 gns.

OUR PRICE 12/6 Post 2/6



## GARRARD GRAM MOTORS COMPLIES B.S.S. 170. 2 POLE INDUCTION MOTOR, 2,500 r.p.m. 115 v. A.C. For models, fans, etc.

15/- pair for 230 v. in series.

## TRANSISTOR BOOSTER-**DOUBLE YOUR VOLUME!**

Cream plastic cabinet speaker with 20ft. lead for transistor radio, intercom, mains radio, tape recorder. Size: 74in. x 54in. x 3in. 30/- Post



THE INSTANT BULK TAPE ERASER AND RECORDING HEAD DEMAGNETISER 200/250 A.C. 35/- Post Leaflet S.A.E.

SPECIAL OFFER! BRAND NEW B.A.S.F. TAPES 60 min. Cassette C60 (For Philips etc.) 17/6 7 in. L.P. 1,800 ft. (Cat. LGS35) 45/- Post 2/6--3 or 7 in. D.P. 2,400 ft. (Cat. LGS26) 70/- more post free.

## RADIO COMPONENT SPECIALISTS

337 WHITEHORSE RD., CROYDON Tel: 01-684-1665

|                                           | SEMI  | CON   | DUCT  | OR    | BARG | AINS   |       |
|-------------------------------------------|-------|-------|-------|-------|------|--------|-------|
| Type                                      | Price | Type  | Price | Type  |      | Type   | Price |
| OC35                                      |       | OC81D |       | ACY20 | 5/8  | BCY39  | 6/6   |
| OC24                                      | 8/-   | OCS2  | 3/-   | ACY21 | 5/8  | BFY50  | 5/6   |
| OC25                                      | 6/-   | OC82D | 3/-   | ACY22 |      | BFY51  |       |
| OC26                                      | 6/-   | O(33  | 4/-   | ACY28 | 4/8  | BFY52  | 5/6   |
| OC28                                      |       | OC84  | 4/6   | AD140 | 8/-  | BFY53  | 6/6   |
| OC30                                      |       | OC123 | 4/6   | AD149 |      | BY100  | 4/8   |
| OC35                                      | 10/-  | OC170 | 4/-   | AF114 | 4/-  | BYZ12  | 8/-   |
| OC36                                      | 10/-  | OC171 |       | AF115 |      | BYZ13  |       |
| OC38                                      | 10/-  | OC172 | 4/-   | AF116 |      | GET103 | 4/-   |
| OC44                                      | 3/-   | OC202 | 8/-   | AF117 |      | GET113 | 4/-   |
| OC45                                      | 2/6   | OC205 | 8/-   | AF118 |      | GET116 | 10/-  |
| OC46                                      |       | OA81  |       | AF125 |      | GET118 | 4/6   |
| OC70                                      |       | OA95  |       | AF127 |      | GET119 | 4/6   |
| OC71                                      | 2/6   | OA182 | 2/-   | AFZ12 |      | GET887 | 4/6   |
| OC72                                      | 2/6   | OA202 | 2/-   | A8Y55 | 5/-  | GET889 | 4/6   |
| OC75                                      |       | AC107 |       | ASY58 |      | GET890 | 4/8   |
| OC76                                      |       | ACI26 |       | BCY10 |      | GET896 | 4/6   |
| OC77                                      |       | AC127 |       | BCY12 |      | GET897 | 4/8   |
| OC78                                      |       | ACY17 |       | BCY33 |      | GET898 | 4/6   |
| QC78D                                     |       | ACY18 |       |       |      | BC107  | 8/-   |
| OC81                                      |       | ACY19 |       | BCY38 |      | BC107  | 8/-   |
| Unmarked, Untested Transistors 60 for 10/ |       |       |       |       |      |        |       |

orders available on request. Post and packing 1/- per order.

A. MARSHALL & SON (LONDON) LTD. (Dept. W.W.11)

28 Cricklewood Broadway, London, N.W.2. Tel.: 01-452 0161

## LABHIRE LIMITE

Announce a new electronic instrument hire service with many unique features. This is designed to provide industry with most advanced electronic instrumentation—for periods from a week to many months—without capital expenditure or service worries.

If you would like to know more about this competitively priced service write or call:

LABHIRE LIMITED, Station Approach, Bourne End, Bucks. Telephone: Bourne End 23106

Mail order only to:
INSTRUCTIONAL HANDBOOK SUPPLIES, Dept. W.W.,
TALBOT HOUSE, 28 TALBOT GARDENS, LEEDS, 8. WW-179 FOR FURTHER DETAILS

WW-182 FOR FURTHER DETAILS

## RADIO MICROPHONE SYSTEMS

Completely cordless, all contained in one neat unit, no bigger, no heavier than a torch, no following flex, no bulging pocket transmitter. The "Hike-Mike" integrated Microphone/Transmitter is available for single or multi-channel operation with existing systems and embodies SHURE microphone inserts to provide studio quality performance. Literature on request.

Trade Terms on application. G.P.O. approved. 2 year guarantee. Immediate service re-

placement.



AUDAC Consultants and Design Engineers. Specialist III V. Fish, and equipment. Special purpose recording mechanisms. Audio equipment. Consultants and Design Engineers. Specialist in V.H.F. and U.H.F. communications

Audac Marketing Co. Ltd., Forest Works, Carey Road, Wareham, Dorset. Tel: Wareham 2245 (4 lines)



WW-183 FOR FURTHER DETAILS

## TO ADVERTISERS

|      | Appointments                                                                                                                                                                                                                                                                                                                                                                                                                                                                                                                                                                                                                                                                                                                                                                                                                                                                                                                                                                                                                                                                                                                                                                                                                                                                                                                                                                                                                                                                                                                                                                                                                                                                                                                                                                                                                                                                                                                                                                                                                                                                                                                   | Vacant       | Advertisements                                                                                                                                                                                                                                                           | appear of             | n pages             | 131-140                                                                                                                                                                                                                                                                                                                                                                                                                                                                                                                                                                                                                                                                                                                                                                                                                                                                                                                                                                                                                                                                                                                                                                                                                                                                                                                                                                                                                                                                                                                                                                                                                                                                                                                                                                                                                                                                                                                                                                                                                                                                                                                        |                   |
|------|--------------------------------------------------------------------------------------------------------------------------------------------------------------------------------------------------------------------------------------------------------------------------------------------------------------------------------------------------------------------------------------------------------------------------------------------------------------------------------------------------------------------------------------------------------------------------------------------------------------------------------------------------------------------------------------------------------------------------------------------------------------------------------------------------------------------------------------------------------------------------------------------------------------------------------------------------------------------------------------------------------------------------------------------------------------------------------------------------------------------------------------------------------------------------------------------------------------------------------------------------------------------------------------------------------------------------------------------------------------------------------------------------------------------------------------------------------------------------------------------------------------------------------------------------------------------------------------------------------------------------------------------------------------------------------------------------------------------------------------------------------------------------------------------------------------------------------------------------------------------------------------------------------------------------------------------------------------------------------------------------------------------------------------------------------------------------------------------------------------------------------|--------------|--------------------------------------------------------------------------------------------------------------------------------------------------------------------------------------------------------------------------------------------------------------------------|-----------------------|---------------------|--------------------------------------------------------------------------------------------------------------------------------------------------------------------------------------------------------------------------------------------------------------------------------------------------------------------------------------------------------------------------------------------------------------------------------------------------------------------------------------------------------------------------------------------------------------------------------------------------------------------------------------------------------------------------------------------------------------------------------------------------------------------------------------------------------------------------------------------------------------------------------------------------------------------------------------------------------------------------------------------------------------------------------------------------------------------------------------------------------------------------------------------------------------------------------------------------------------------------------------------------------------------------------------------------------------------------------------------------------------------------------------------------------------------------------------------------------------------------------------------------------------------------------------------------------------------------------------------------------------------------------------------------------------------------------------------------------------------------------------------------------------------------------------------------------------------------------------------------------------------------------------------------------------------------------------------------------------------------------------------------------------------------------------------------------------------------------------------------------------------------------|-------------------|
|      | Acoustical Mfg Co Ltd 4                                                                                                                                                                                                                                                                                                                                                                                                                                                                                                                                                                                                                                                                                                                                                                                                                                                                                                                                                                                                                                                                                                                                                                                                                                                                                                                                                                                                                                                                                                                                                                                                                                                                                                                                                                                                                                                                                                                                                                                                                                                                                                        | Hall         | Flootric Ltd                                                                                                                                                                                                                                                             | PAGE<br>38            | 1 O '-M             | av Fleetranies                                                                                                                                                                                                                                                                                                                                                                                                                                                                                                                                                                                                                                                                                                                                                                                                                                                                                                                                                                                                                                                                                                                                                                                                                                                                                                                                                                                                                                                                                                                                                                                                                                                                                                                                                                                                                                                                                                                                                                                                                                                                                                                 | PAGE              |
|      | Acoustical Mfg. Co. Ltd. 4 Adcola Products, Ltd. Cover iii. A D.S. Relays, Ltd. 30 Advance Electronics, Ltd. 30 Advance Electronics, Ltd. 96 Amatronix, Ltd. 146 Amatronix, Ltd. 146 Amplivos, Ltd. 146 Amplivos, Ltd. 15 Anders, Electronics, Ltd. 15 Anders, Electronics, Ltd. 16 Anders, Electronics, Ltd. 17 Andrew Antennas, Ltd. 73 ANTEX, Ltd. 10, 99 Antiference, Ltd. 42 Andrew, Ltd. 48 A.P.T. Electronics, Ltd. 42 Audic, Ltd. 75 Audic Dealer Feature 126, 127 Audix B.B. 77 Audix | Hari<br>Hari | l Electric, Ltd.<br>msworth, Townley & Co.<br>ris Electronics (London), Li                                                                                                                                                                                               | id 45                 |                     | ax Electronics                                                                                                                                                                                                                                                                                                                                                                                                                                                                                                                                                                                                                                                                                                                                                                                                                                                                                                                                                                                                                                                                                                                                                                                                                                                                                                                                                                                                                                                                                                                                                                                                                                                                                                                                                                                                                                                                                                                                                                                                                                                                                                                 |                   |
|      | Alm Electronics                                                                                                                                                                                                                                                                                                                                                                                                                                                                                                                                                                                                                                                                                                                                                                                                                                                                                                                                                                                                                                                                                                                                                                                                                                                                                                                                                                                                                                                                                                                                                                                                                                                                                                                                                                                                                                                                                                                                                                                                                                                                                                                | Har          | ris Electronics (London), Liris, P.  t Electronics verson Surplus Co. Ltd. field Instruments, Ltd. thkit me, P. ry's Radio, Ltd. sehold Electrix, Ltd. vell's Radio, Ltd. Radio Services, Ltd. tt, A. H. (Capacitors), Ltd.                                              | 146                   | Raaco<br>Racal      | Instruments, Ltd.  1 Electronics, Ltd.  2 T.V. Components (Acton). Lt.  3 T.V. Services, Ltd.                                                                                                                                                                                                                                                                                                                                                                                                                                                                                                                                                                                                                                                                                                                                                                                                                                                                                                                                                                                                                                                                                                                                                                                                                                                                                                                                                                                                                                                                                                                                                                                                                                                                                                                                                                                                                                                                                                                                                                                                                                  | 82                |
|      | Amatronix, Ltd.                                                                                                                                                                                                                                                                                                                                                                                                                                                                                                                                                                                                                                                                                                                                                                                                                                                                                                                                                                                                                                                                                                                                                                                                                                                                                                                                                                                                                                                                                                                                                                                                                                                                                                                                                                                                                                                                                                                                                                                                                                                                                                                | Hati         | field Instruments, Ltd.                                                                                                                                                                                                                                                  | 44                    | Radford             | Electronics, Ltd                                                                                                                                                                                                                                                                                                                                                                                                                                                                                                                                                                                                                                                                                                                                                                                                                                                                                                                                                                                                                                                                                                                                                                                                                                                                                                                                                                                                                                                                                                                                                                                                                                                                                                                                                                                                                                                                                                                                                                                                                                                                                                               | d. 109            |
|      | Anders, Electronics, Ltd. 11, 74                                                                                                                                                                                                                                                                                                                                                                                                                                                                                                                                                                                                                                                                                                                                                                                                                                                                                                                                                                                                                                                                                                                                                                                                                                                                                                                                                                                                                                                                                                                                                                                                                                                                                                                                                                                                                                                                                                                                                                                                                                                                                               | Hear         | thkit<br>me. P.                                                                                                                                                                                                                                                          | 146                   | Radio d             | & T.V. Services, Ltd.                                                                                                                                                                                                                                                                                                                                                                                                                                                                                                                                                                                                                                                                                                                                                                                                                                                                                                                                                                                                                                                                                                                                                                                                                                                                                                                                                                                                                                                                                                                                                                                                                                                                                                                                                                                                                                                                                                                                                                                                                                                                                                          | 92                |
|      | Andrew Antennas, Ltd. 73                                                                                                                                                                                                                                                                                                                                                                                                                                                                                                                                                                                                                                                                                                                                                                                                                                                                                                                                                                                                                                                                                                                                                                                                                                                                                                                                                                                                                                                                                                                                                                                                                                                                                                                                                                                                                                                                                                                                                                                                                                                                                                       | Hen          | ry's Radio; Ltd                                                                                                                                                                                                                                                          | 117                   | Radio               | Exchange Co.                                                                                                                                                                                                                                                                                                                                                                                                                                                                                                                                                                                                                                                                                                                                                                                                                                                                                                                                                                                                                                                                                                                                                                                                                                                                                                                                                                                                                                                                                                                                                                                                                                                                                                                                                                                                                                                                                                                                                                                                                                                                                                                   | 106               |
|      | Antiference, Ltd                                                                                                                                                                                                                                                                                                                                                                                                                                                                                                                                                                                                                                                                                                                                                                                                                                                                                                                                                                                                                                                                                                                                                                                                                                                                                                                                                                                                                                                                                                                                                                                                                                                                                                                                                                                                                                                                                                                                                                                                                                                                                                               | How<br>H.P   | rell's Radio, Ltd                                                                                                                                                                                                                                                        | 97                    | Radiosp             | ares. Ltd.                                                                                                                                                                                                                                                                                                                                                                                                                                                                                                                                                                                                                                                                                                                                                                                                                                                                                                                                                                                                                                                                                                                                                                                                                                                                                                                                                                                                                                                                                                                                                                                                                                                                                                                                                                                                                                                                                                                                                                                                                                                                                                                     | 145               |
|      | Audac, Ltd. 148                                                                                                                                                                                                                                                                                                                                                                                                                                                                                                                                                                                                                                                                                                                                                                                                                                                                                                                                                                                                                                                                                                                                                                                                                                                                                                                                                                                                                                                                                                                                                                                                                                                                                                                                                                                                                                                                                                                                                                                                                                                                                                                | Hun          | t, A. H. (Capacitors), Ltd.                                                                                                                                                                                                                                              | 2                     | Rank-W              | P. F.<br>Tharfedale, Ltd.                                                                                                                                                                                                                                                                                                                                                                                                                                                                                                                                                                                                                                                                                                                                                                                                                                                                                                                                                                                                                                                                                                                                                                                                                                                                                                                                                                                                                                                                                                                                                                                                                                                                                                                                                                                                                                                                                                                                                                                                                                                                                                      | 119               |
|      | Audio Dealer Feature 126, 127                                                                                                                                                                                                                                                                                                                                                                                                                                                                                                                                                                                                                                                                                                                                                                                                                                                                                                                                                                                                                                                                                                                                                                                                                                                                                                                                                                                                                                                                                                                                                                                                                                                                                                                                                                                                                                                                                                                                                                                                                                                                                                  | Ilim         |                                                                                                                                                                                                                                                                          |                       | Rastra<br>Readers   | & T.V. Services, Ltd. Components Specialists Exchange Co or Products, Ltd. P. P                                                                                                                                                                                                                                                                                                                                                                                                                                                                                                                                                                                                                                                                                                                                                                                                                                                                                                                                                                                                                                                                                                                                                                                                                                                                                                                                                                                                                                                                                                                                                                                                                                                                                                                                                                                                                                                                                                                                                                                                            | 116               |
|      | Avon Communications & Electronics, Ltd. 77                                                                                                                                                                                                                                                                                                                                                                                                                                                                                                                                                                                                                                                                                                                                                                                                                                                                                                                                                                                                                                                                                                                                                                                                                                                                                                                                                                                                                                                                                                                                                                                                                                                                                                                                                                                                                                                                                                                                                                                                                                                                                     | I.M.         | e Books Ltd 99. O. (Electronics), Ltd ustrial Instruments, Ltd                                                                                                                                                                                                           | 97                    | Reslosor<br>Rock &  | und, Ltd                                                                                                                                                                                                                                                                                                                                                                                                                                                                                                                                                                                                                                                                                                                                                                                                                                                                                                                                                                                                                                                                                                                                                                                                                                                                                                                                                                                                                                                                                                                                                                                                                                                                                                                                                                                                                                                                                                                                                                                                                                                                                                                       | 49                |
|      | Avon Communications & Electronics, and                                                                                                                                                                                                                                                                                                                                                                                                                                                                                                                                                                                                                                                                                                                                                                                                                                                                                                                                                                                                                                                                                                                                                                                                                                                                                                                                                                                                                                                                                                                                                                                                                                                                                                                                                                                                                                                                                                                                                                                                                                                                                         | Inst         | itution of Electronics<br>ructional Handbooks Supplier<br>rnational Correspondence S                                                                                                                                                                                     |                       | Rola C<br>R. S. C   | elestion, Ltd.                                                                                                                                                                                                                                                                                                                                                                                                                                                                                                                                                                                                                                                                                                                                                                                                                                                                                                                                                                                                                                                                                                                                                                                                                                                                                                                                                                                                                                                                                                                                                                                                                                                                                                                                                                                                                                                                                                                                                                                                                                                                                                                 | 32, 34<br>20, 121 |
|      | Batey, Wm. & Co. 91<br>Belclere Co., Ltd. 54                                                                                                                                                                                                                                                                                                                                                                                                                                                                                                                                                                                                                                                                                                                                                                                                                                                                                                                                                                                                                                                                                                                                                                                                                                                                                                                                                                                                                                                                                                                                                                                                                                                                                                                                                                                                                                                                                                                                                                                                                                                                                   | Inte         | rnational Correspondence S                                                                                                                                                                                                                                               | chools<br>71, 92, 144 | R.S.T.              | Valves                                                                                                                                                                                                                                                                                                                                                                                                                                                                                                                                                                                                                                                                                                                                                                                                                                                                                                                                                                                                                                                                                                                                                                                                                                                                                                                                                                                                                                                                                                                                                                                                                                                                                                                                                                                                                                                                                                                                                                                                                                                                                                                         | 91                |
|      | Belclere Co., Ltd. 54 Belling & Lee, Ltd. 48 Bentley Acoustic Corpn., Ltd. 118 Bi-Pak Semiconductors 143 Bi-Pak Ltd. 114                                                                                                                                                                                                                                                                                                                                                                                                                                                                                                                                                                                                                                                                                                                                                                                                                                                                                                                                                                                                                                                                                                                                                                                                                                                                                                                                                                                                                                                                                                                                                                                                                                                                                                                                                                                                                                                                                                                                                                                                       |              |                                                                                                                                                                                                                                                                          |                       | Sallis,             | A T s (Electronics), Ltd. 16 . Supplies Transformers, Ltd. 16 te Products Trading Co. 16 Electronic Sales Electronics, Ltd. 123, 15 Ltd. 123, 15                                                                                                                                                                                                                                                                                                                                                                                                                                                                                                                                                                                                                                                                                                                                                                                                                                                                                                                                                                                                                                                                                                                                                                                                                                                                                                                                                                                                                                                                                                                                                                                                                                                                                                                                                                                                                                                                                                                                                                               | . 143             |
|      | Bi-Pak Semiconductors 143<br>Bi-Pre-Pak, Ltd. 114                                                                                                                                                                                                                                                                                                                                                                                                                                                                                                                                                                                                                                                                                                                                                                                                                                                                                                                                                                                                                                                                                                                                                                                                                                                                                                                                                                                                                                                                                                                                                                                                                                                                                                                                                                                                                                                                                                                                                                                                                                                                              | Johr         | rson Bros. (London), Ltd.                                                                                                                                                                                                                                                | 17                    | Samson<br>S. & R    | Supplies                                                                                                                                                                                                                                                                                                                                                                                                                                                                                                                                                                                                                                                                                                                                                                                                                                                                                                                                                                                                                                                                                                                                                                                                                                                                                                                                                                                                                                                                                                                                                                                                                                                                                                                                                                                                                                                                                                                                                                                                                                                                                                                       | 147               |
|      | Bi-Pre-Pak, Ltd. 104 Bird, Sydney S. 114 Bird, Sydney S. 142, 166 Britsin, Chas. (Radio) Ltd. 142, 166 British Institute of Engineering Technology 13 British Institute of Engineering Technology 13                                                                                                                                                                                                                                                                                                                                                                                                                                                                                                                                                                                                                                                                                                                                                                                                                                                                                                                                                                                                                                                                                                                                                                                                                                                                                                                                                                                                                                                                                                                                                                                                                                                                                                                                                                                                                                                                                                                           | Kave         | ewitch Delove Itd                                                                                                                                                                                                                                                        | owar 11 00 0X         | Savage<br>Scientif  | Transformers, Ltd                                                                                                                                                                                                                                                                                                                                                                                                                                                                                                                                                                                                                                                                                                                                                                                                                                                                                                                                                                                                                                                                                                                                                                                                                                                                                                                                                                                                                                                                                                                                                                                                                                                                                                                                                                                                                                                                                                                                                                                                                                                                                                              | 144               |
|      | Britain Chas (Radios Ltd. 103<br>British Institute of Engineering Technology 13<br>Brown N. C. Ltd. 95                                                                                                                                                                                                                                                                                                                                                                                                                                                                                                                                                                                                                                                                                                                                                                                                                                                                                                                                                                                                                                                                                                                                                                                                                                                                                                                                                                                                                                                                                                                                                                                                                                                                                                                                                                                                                                                                                                                                                                                                                         | King         | switch Relays, Ltd. Cogswood Supplies Enterprises                                                                                                                                                                                                                        | 144                   | Service<br>Servo &  | Trading Co. 10                                                                                                                                                                                                                                                                                                                                                                                                                                                                                                                                                                                                                                                                                                                                                                                                                                                                                                                                                                                                                                                                                                                                                                                                                                                                                                                                                                                                                                                                                                                                                                                                                                                                                                                                                                                                                                                                                                                                                                                                                                                                                                                 | 00. 101           |
|      | Brown, N. C., Ltd. 95 Brush-Clevite, Ltd. 47 Br. S. Radio and Electrical Store 130 Buckingham Press, Ltd. 96 Bulgin, A. F., & Co. Ltd. Edit. 515 Bullers, Ltd. 58                                                                                                                                                                                                                                                                                                                                                                                                                                                                                                                                                                                                                                                                                                                                                                                                                                                                                                                                                                                                                                                                                                                                                                                                                                                                                                                                                                                                                                                                                                                                                                                                                                                                                                                                                                                                                                                                                                                                                              | Kole         | ectric, Ltd.                                                                                                                                                                                                                                                             | 70                    | Shure I<br>Sinclair | Electronics, Ltd                                                                                                                                                                                                                                                                                                                                                                                                                                                                                                                                                                                                                                                                                                                                                                                                                                                                                                                                                                                                                                                                                                                                                                                                                                                                                                                                                                                                                                                                                                                                                                                                                                                                                                                                                                                                                                                                                                                                                                                                                                                                                                               | 29<br>24, 125     |
|      | B.S. Radio and Electrical Store                                                                                                                                                                                                                                                                                                                                                                                                                                                                                                                                                                                                                                                                                                                                                                                                                                                                                                                                                                                                                                                                                                                                                                                                                                                                                                                                                                                                                                                                                                                                                                                                                                                                                                                                                                                                                                                                                                                                                                                                                                                                                                | Labs         | gear, Ltd                                                                                                                                                                                                                                                                | 54                    | S.M.E.,<br>Smith    | Ltd. (Radio) Ltd                                                                                                                                                                                                                                                                                                                                                                                                                                                                                                                                                                                                                                                                                                                                                                                                                                                                                                                                                                                                                                                                                                                                                                                                                                                                                                                                                                                                                                                                                                                                                                                                                                                                                                                                                                                                                                                                                                                                                                                                                                                                                                               | 28                |
|      | Bulgin, A. F., & Co., Ltd Edit. 515                                                                                                                                                                                                                                                                                                                                                                                                                                                                                                                                                                                                                                                                                                                                                                                                                                                                                                                                                                                                                                                                                                                                                                                                                                                                                                                                                                                                                                                                                                                                                                                                                                                                                                                                                                                                                                                                                                                                                                                                                                                                                            | Labi<br>Lask | hire, Ltd.                                                                                                                                                                                                                                                               | 88. 89                | Smith.              | John, Ltd.                                                                                                                                                                                                                                                                                                                                                                                                                                                                                                                                                                                                                                                                                                                                                                                                                                                                                                                                                                                                                                                                                                                                                                                                                                                                                                                                                                                                                                                                                                                                                                                                                                                                                                                                                                                                                                                                                                                                                                                                                                                                                                                     | 34                |
|      |                                                                                                                                                                                                                                                                                                                                                                                                                                                                                                                                                                                                                                                                                                                                                                                                                                                                                                                                                                                                                                                                                                                                                                                                                                                                                                                                                                                                                                                                                                                                                                                                                                                                                                                                                                                                                                                                                                                                                                                                                                                                                                                                | Law:         | son Tubes                                                                                                                                                                                                                                                                | 144                   | Spencer             | W                                                                                                                                                                                                                                                                                                                                                                                                                                                                                                                                                                                                                                                                                                                                                                                                                                                                                                                                                                                                                                                                                                                                                                                                                                                                                                                                                                                                                                                                                                                                                                                                                                                                                                                                                                                                                                                                                                                                                                                                                                                                                                                              | 116               |
|      | Cannon         Electric         Co.         Ltd.         99           Carr         Fastener         Co.         Ltd.         68           Casteleo         (G.B.)         Ltd.         77           Cathodeon         Crystals         16           Chambers         Colege         121           118         118                                                                                                                                                                                                                                                                                                                                                                                                                                                                                                                                                                                                                                                                                                                                                                                                                                                                                                                                                                                                                                                                                                                                                                                                                                                                                                                                                                                                                                                                                                                                                                                                                                                                                                                                                                                                              | Leve         | gear, Ltd. hire, Ltd. ty's Radio, Ltd. sys Radio, Ltd. son Tubes m Instruments, Ltd. eil Electronics, Ltd. is Radio Co. or Electronics, Ltd. tt-Soldering Developments, i-Air (Supplies), Ltd. har Products, Ltd. con Central Radio Stores don Microphone Co. stra, Ltd. | 31                    | Sutton              | Radonics, Ltd. 123, L<br>Ltd. G. W. (Radio), Ltd. 1<br>John, Ltd. Products Distributors Vanducts Distributors Vanducts Distributors Vanducts Electronics                                                                                                                                                                                                                                                                                                                                                                                                                                                                                                                                                                                                                                                                                                                                                                                                                                                                                                                                                                                                                                                                                                                                                                                                                                                                                                                                                                                                                                                                                                                                                                                                                                                                                                                                                                                                                                                                                                                                                                       | 142               |
|      | Cathodeon Crystals, Ltd. 16                                                                                                                                                                                                                                                                                                                                                                                                                                                                                                                                                                                                                                                                                                                                                                                                                                                                                                                                                                                                                                                                                                                                                                                                                                                                                                                                                                                                                                                                                                                                                                                                                                                                                                                                                                                                                                                                                                                                                                                                                                                                                                    | Lexo         | or Electronics, Ltd.                                                                                                                                                                                                                                                     | 77<br>Ltd. 58         | Tape F              | tecording Magazine                                                                                                                                                                                                                                                                                                                                                                                                                                                                                                                                                                                                                                                                                                                                                                                                                                                                                                                                                                                                                                                                                                                                                                                                                                                                                                                                                                                                                                                                                                                                                                                                                                                                                                                                                                                                                                                                                                                                                                                                                                                                                                             | . 146             |
|      | Chambers College 121<br>Chart-Pak 118                                                                                                                                                                                                                                                                                                                                                                                                                                                                                                                                                                                                                                                                                                                                                                                                                                                                                                                                                                                                                                                                                                                                                                                                                                                                                                                                                                                                                                                                                                                                                                                                                                                                                                                                                                                                                                                                                                                                                                                                                                                                                          | Lind<br>Line | l-Air (Supplies), Ltd                                                                                                                                                                                                                                                    | 66                    | Technic             | al Ceramics, Ltd.                                                                                                                                                                                                                                                                                                                                                                                                                                                                                                                                                                                                                                                                                                                                                                                                                                                                                                                                                                                                                                                                                                                                                                                                                                                                                                                                                                                                                                                                                                                                                                                                                                                                                                                                                                                                                                                                                                                                                                                                                                                                                                              | 62, 63            |
|      | Clark, A. N. (Engineers), Ltd. 56<br>Codar Radio, Ltd. 52                                                                                                                                                                                                                                                                                                                                                                                                                                                                                                                                                                                                                                                                                                                                                                                                                                                                                                                                                                                                                                                                                                                                                                                                                                                                                                                                                                                                                                                                                                                                                                                                                                                                                                                                                                                                                                                                                                                                                                                                                                                                      | Lone         | don Central Radio Stores                                                                                                                                                                                                                                                 | 142                   | Telcon              | Metals, Ltd.                                                                                                                                                                                                                                                                                                                                                                                                                                                                                                                                                                                                                                                                                                                                                                                                                                                                                                                                                                                                                                                                                                                                                                                                                                                                                                                                                                                                                                                                                                                                                                                                                                                                                                                                                                                                                                                                                                                                                                                                                                                                                                                   | 68                |
|      | C.R.E.I. (London)                                                                                                                                                                                                                                                                                                                                                                                                                                                                                                                                                                                                                                                                                                                                                                                                                                                                                                                                                                                                                                                                                                                                                                                                                                                                                                                                                                                                                                                                                                                                                                                                                                                                                                                                                                                                                                                                                                                                                                                                                                                                                                              | Lons         | stra, Ltd.<br>craphone, Ltd.                                                                                                                                                                                                                                             | 93                    | Teonex,             | Ltd.                                                                                                                                                                                                                                                                                                                                                                                                                                                                                                                                                                                                                                                                                                                                                                                                                                                                                                                                                                                                                                                                                                                                                                                                                                                                                                                                                                                                                                                                                                                                                                                                                                                                                                                                                                                                                                                                                                                                                                                                                                                                                                                           | . 78              |
|      | Chart-Pak   1118   Clark A. N. (Engineers)   Ltd.   56   Codar Radio, Ltd.   32   Creators, Estd.   90   C.R.E.I. (London)   27   Cursons, B. W.   130   Cybernaut Controls, Ltd.   104                                                                                                                                                                                                                                                                                                                                                                                                                                                                                                                                                                                                                                                                                                                                                                                                                                                                                                                                                                                                                                                                                                                                                                                                                                                                                                                                                                                                                                                                                                                                                                                                                                                                                                                                                                                                                                                                                                                                        | Lyon         | ns. Claude, Ltd                                                                                                                                                                                                                                                          |                       | Thomps<br>Thorn     | on, A. J.<br>Special Products, Ltd.                                                                                                                                                                                                                                                                                                                                                                                                                                                                                                                                                                                                                                                                                                                                                                                                                                                                                                                                                                                                                                                                                                                                                                                                                                                                                                                                                                                                                                                                                                                                                                                                                                                                                                                                                                                                                                                                                                                                                                                                                                                                                            | 57                |
|      |                                                                                                                                                                                                                                                                                                                                                                                                                                                                                                                                                                                                                                                                                                                                                                                                                                                                                                                                                                                                                                                                                                                                                                                                                                                                                                                                                                                                                                                                                                                                                                                                                                                                                                                                                                                                                                                                                                                                                                                                                                                                                                                                | Mall         | ory Batteries, Ltd                                                                                                                                                                                                                                                       | 84                    | Trio Co             | proporation                                                                                                                                                                                                                                                                                                                                                                                                                                                                                                                                                                                                                                                                                                                                                                                                                                                                                                                                                                                                                                                                                                                                                                                                                                                                                                                                                                                                                                                                                                                                                                                                                                                                                                                                                                                                                                                                                                                                                                                                                                                                                                                    | 56                |
|      | Davis. Jack (Relays). Ltd.         94           Daystrom. Ltd.         20           Deimos. Ltd.         146           Delta-Q Electronics         91                                                                                                                                                                                                                                                                                                                                                                                                                                                                                                                                                                                                                                                                                                                                                                                                                                                                                                                                                                                                                                                                                                                                                                                                                                                                                                                                                                                                                                                                                                                                                                                                                                                                                                                                                                                                                                                                                                                                                                          | Mare         | coni Instruments, Ltd                                                                                                                                                                                                                                                    | 59, 65                | T.R.S.<br>Turner,   | tecording Magazine Electrical Instruments, Ltd. al Ceramics, Ltd. al Trading Co. Metals, Ltd. June Ltd. Ju | 100               |
|      | Delta-Q Electronics                                                                                                                                                                                                                                                                                                                                                                                                                                                                                                                                                                                                                                                                                                                                                                                                                                                                                                                                                                                                                                                                                                                                                                                                                                                                                                                                                                                                                                                                                                                                                                                                                                                                                                                                                                                                                                                                                                                                                                                                                                                                                                            | Mars         | shall, A.                                                                                                                                                                                                                                                                | 147                   |                     |                                                                                                                                                                                                                                                                                                                                                                                                                                                                                                                                                                                                                                                                                                                                                                                                                                                                                                                                                                                                                                                                                                                                                                                                                                                                                                                                                                                                                                                                                                                                                                                                                                                                                                                                                                                                                                                                                                                                                                                                                                                                                                                                |                   |
|      | Eddystone Radio, Ltd. 46 Elcom, Ltd. 70                                                                                                                                                                                                                                                                                                                                                                                                                                                                                                                                                                                                                                                                                                                                                                                                                                                                                                                                                                                                                                                                                                                                                                                                                                                                                                                                                                                                                                                                                                                                                                                                                                                                                                                                                                                                                                                                                                                                                                                                                                                                                        | McM          | furdo Instrument Co., Ltd.                                                                                                                                                                                                                                               | 85                    | Universa            | Carr Supplies                                                                                                                                                                                                                                                                                                                                                                                                                                                                                                                                                                                                                                                                                                                                                                                                                                                                                                                                                                                                                                                                                                                                                                                                                                                                                                                                                                                                                                                                                                                                                                                                                                                                                                                                                                                                                                                                                                                                                                                                                                                                                                                  | . 146             |
|      | Electrolube, Ltd                                                                                                                                                                                                                                                                                                                                                                                                                                                                                                                                                                                                                                                                                                                                                                                                                                                                                                                                                                                                                                                                                                                                                                                                                                                                                                                                                                                                                                                                                                                                                                                                                                                                                                                                                                                                                                                                                                                                                                                                                                                                                                               | Mills        | S, W.                                                                                                                                                                                                                                                                    | 106, 107              | Valradio            | ectronics, Ltd.                                                                                                                                                                                                                                                                                                                                                                                                                                                                                                                                                                                                                                                                                                                                                                                                                                                                                                                                                                                                                                                                                                                                                                                                                                                                                                                                                                                                                                                                                                                                                                                                                                                                                                                                                                                                                                                                                                                                                                                                                                                                                                                | 93, 95            |
|      | Electrosil. Ltd                                                                                                                                                                                                                                                                                                                                                                                                                                                                                                                                                                                                                                                                                                                                                                                                                                                                                                                                                                                                                                                                                                                                                                                                                                                                                                                                                                                                                                                                                                                                                                                                                                                                                                                                                                                                                                                                                                                                                                                                                                                                                                                | Mode         | coni Instruments, Ltd. riott Magnetics, Ltd. shall, A. co Products, Ltd. furdo Instrument Co., Ltd. or-Electronics s, W lature Electronic Components ern Book Co. ganite, Ltd. Supplies, Ltd. lcore Solders, Ltd.                                                        | 121                   | Vitality            | Bulbs. Ltd.                                                                                                                                                                                                                                                                                                                                                                                                                                                                                                                                                                                                                                                                                                                                                                                                                                                                                                                                                                                                                                                                                                                                                                                                                                                                                                                                                                                                                                                                                                                                                                                                                                                                                                                                                                                                                                                                                                                                                                                                                                                                                                                    | . 98              |
|      | Electro-Winds, Ltd                                                                                                                                                                                                                                                                                                                                                                                                                                                                                                                                                                                                                                                                                                                                                                                                                                                                                                                                                                                                                                                                                                                                                                                                                                                                                                                                                                                                                                                                                                                                                                                                                                                                                                                                                                                                                                                                                                                                                                                                                                                                                                             | M.R.         | Supplies, Ltd.                                                                                                                                                                                                                                                           | 74                    | Vortexio            | on, Ltd.                                                                                                                                                                                                                                                                                                                                                                                                                                                                                                                                                                                                                                                                                                                                                                                                                                                                                                                                                                                                                                                                                                                                                                                                                                                                                                                                                                                                                                                                                                                                                                                                                                                                                                                                                                                                                                                                                                                                                                                                                                                                                                                       | 81                |
|      | Enthoyen Solders, Ltd                                                                                                                                                                                                                                                                                                                                                                                                                                                                                                                                                                                                                                                                                                                                                                                                                                                                                                                                                                                                                                                                                                                                                                                                                                                                                                                                                                                                                                                                                                                                                                                                                                                                                                                                                                                                                                                                                                                                                                                                                                                                                                          |              |                                                                                                                                                                                                                                                                          |                       | Watts,              | Cecil E. Ltd. R. A. Ltd. k Engineering & Electronics. Ltd                                                                                                                                                                                                                                                                                                                                                                                                                                                                                                                                                                                                                                                                                                                                                                                                                                                                                                                                                                                                                                                                                                                                                                                                                                                                                                                                                                                                                                                                                                                                                                                                                                                                                                                                                                                                                                                                                                                                                                                                                                                                      | . 130             |
|      | Eddystone Radio, Ltd.         46           Elcom, Ltd.         70           Electrolupe, Ltd.         72           Electronics (Croydon), Ltd.         111           Electrosil, Ltd.         55           Electrovalue         147           Electro-Winds, Ltd.         147           English Electric Valve Co., Ltd.         3, 5, 7, 9           Enthoven Solders, Ltd.         6           Erre Resistors, Ltd.         8           Ever Ready Co. (G.B.), Ltd.         33                                                                                                                                                                                                                                                                                                                                                                                                                                                                                                                                                                                                                                                                                                                                                                                                                                                                                                                                                                                                                                                                                                                                                                                                                                                                                                                                                                                                                                                                                                                                                                                                                                               | Nute         | brex, Ltd.                                                                                                                                                                                                                                                               |                       | Welbroo             | k Engineering & Electronics. Ltd                                                                                                                                                                                                                                                                                                                                                                                                                                                                                                                                                                                                                                                                                                                                                                                                                                                                                                                                                                                                                                                                                                                                                                                                                                                                                                                                                                                                                                                                                                                                                                                                                                                                                                                                                                                                                                                                                                                                                                                                                                                                                               | 1. 114            |
|      | Ferrograph Co., Ltd., The 60 Finnigan Speciality Paints 146 Foamair, Ltd. 30                                                                                                                                                                                                                                                                                                                                                                                                                                                                                                                                                                                                                                                                                                                                                                                                                                                                                                                                                                                                                                                                                                                                                                                                                                                                                                                                                                                                                                                                                                                                                                                                                                                                                                                                                                                                                                                                                                                                                                                                                                                   | Omr          | on, Ltdabet, Ltd                                                                                                                                                                                                                                                         |                       | Welwyn              | Electric. Ltd. Tool Co. yde Developments. Ltd. struments, Ltd.                                                                                                                                                                                                                                                                                                                                                                                                                                                                                                                                                                                                                                                                                                                                                                                                                                                                                                                                                                                                                                                                                                                                                                                                                                                                                                                                                                                                                                                                                                                                                                                                                                                                                                                                                                                                                                                                                                                                                                                                                                                                 | 98                |
|      | Foamair, Ltd 30                                                                                                                                                                                                                                                                                                                                                                                                                                                                                                                                                                                                                                                                                                                                                                                                                                                                                                                                                                                                                                                                                                                                                                                                                                                                                                                                                                                                                                                                                                                                                                                                                                                                                                                                                                                                                                                                                                                                                                                                                                                                                                                | Park         | er A R                                                                                                                                                                                                                                                                   | 96                    | West In             | struments, Ltd.                                                                                                                                                                                                                                                                                                                                                                                                                                                                                                                                                                                                                                                                                                                                                                                                                                                                                                                                                                                                                                                                                                                                                                                                                                                                                                                                                                                                                                                                                                                                                                                                                                                                                                                                                                                                                                                                                                                                                                                                                                                                                                                | 95                |
|      | Gardners Transformers, Ltd                                                                                                                                                                                                                                                                                                                                                                                                                                                                                                                                                                                                                                                                                                                                                                                                                                                                                                                                                                                                                                                                                                                                                                                                                                                                                                                                                                                                                                                                                                                                                                                                                                                                                                                                                                                                                                                                                                                                                                                                                                                                                                     | Park         | Royal Porcelain Co., Ltd.                                                                                                                                                                                                                                                | 69                    | Weyrad              | (Electronics). Ltd.                                                                                                                                                                                                                                                                                                                                                                                                                                                                                                                                                                                                                                                                                                                                                                                                                                                                                                                                                                                                                                                                                                                                                                                                                                                                                                                                                                                                                                                                                                                                                                                                                                                                                                                                                                                                                                                                                                                                                                                                                                                                                                            | . 92              |
|      | Garrard Eng., Ltd. 39 Gee Bros. (Radio), Ltd. 145 General Electric Co., Ltd. 80                                                                                                                                                                                                                                                                                                                                                                                                                                                                                                                                                                                                                                                                                                                                                                                                                                                                                                                                                                                                                                                                                                                                                                                                                                                                                                                                                                                                                                                                                                                                                                                                                                                                                                                                                                                                                                                                                                                                                                                                                                                | Patt         | rick & Kinnie                                                                                                                                                                                                                                                            | 130                   | Wilkinso            | ordon Direct Supplies (Electronics). Ltd. y Electrical Radio Co., Ltd. n, L. (Croydon). Ltd.                                                                                                                                                                                                                                                                                                                                                                                                                                                                                                                                                                                                                                                                                                                                                                                                                                                                                                                                                                                                                                                                                                                                                                                                                                                                                                                                                                                                                                                                                                                                                                                                                                                                                                                                                                                                                                                                                                                                                                                                                                   | 72<br>102         |
|      | General Post Office 14                                                                                                                                                                                                                                                                                                                                                                                                                                                                                                                                                                                                                                                                                                                                                                                                                                                                                                                                                                                                                                                                                                                                                                                                                                                                                                                                                                                                                                                                                                                                                                                                                                                                                                                                                                                                                                                                                                                                                                                                                                                                                                         | Pinn         | er, A. B. Royal Porcelain Co., Ltd., ridge Transformers, Ltd., rick & Kinnle Radio, Ltd., acle Electronics, Ltd., sev Co., Ltd.                                                                                                                                          | 104, 105              | Wingrov             | e & Rogers, Ltd                                                                                                                                                                                                                                                                                                                                                                                                                                                                                                                                                                                                                                                                                                                                                                                                                                                                                                                                                                                                                                                                                                                                                                                                                                                                                                                                                                                                                                                                                                                                                                                                                                                                                                                                                                                                                                                                                                                                                                                                                                                                                                                | . 91              |
|      | Goldring Mig. Co., Ltd. 25                                                                                                                                                                                                                                                                                                                                                                                                                                                                                                                                                                                                                                                                                                                                                                                                                                                                                                                                                                                                                                                                                                                                                                                                                                                                                                                                                                                                                                                                                                                                                                                                                                                                                                                                                                                                                                                                                                                                                                                                                                                                                                     | Proo         | ps, Bros., Ltd.                                                                                                                                                                                                                                                          | 26                    | Yukan               | Products                                                                                                                                                                                                                                                                                                                                                                                                                                                                                                                                                                                                                                                                                                                                                                                                                                                                                                                                                                                                                                                                                                                                                                                                                                                                                                                                                                                                                                                                                                                                                                                                                                                                                                                                                                                                                                                                                                                                                                                                                                                                                                                       | . 130             |
|      | General Factoric Co., Ltd.         80           General Fost Office         14           Glaser, L., Co., Ltd.         130           Goldring Mig. Co., Ltd.         25           Goodmans Industries, Ltd.         36           Grampian Reproducers; Ltd.         66                                                                                                                                                                                                                                                                                                                                                                                                                                                                                                                                                                                                                                                                                                                                                                                                                                                                                                                                                                                                                                                                                                                                                                                                                                                                                                                                                                                                                                                                                                                                                                                                                                                                                                                                                                                                                                                         | Pye          | ps, Bros., Ltd. Radio Supplies Telecommunications, Ltd.                                                                                                                                                                                                                  | 67                    | Z. & I.             | Aero Services, Ltd 12                                                                                                                                                                                                                                                                                                                                                                                                                                                                                                                                                                                                                                                                                                                                                                                                                                                                                                                                                                                                                                                                                                                                                                                                                                                                                                                                                                                                                                                                                                                                                                                                                                                                                                                                                                                                                                                                                                                                                                                                                                                                                                          | 28, 129           |
| Peir | sted in Great Britain for the Publishers Transcar I                                                                                                                                                                                                                                                                                                                                                                                                                                                                                                                                                                                                                                                                                                                                                                                                                                                                                                                                                                                                                                                                                                                                                                                                                                                                                                                                                                                                                                                                                                                                                                                                                                                                                                                                                                                                                                                                                                                                                                                                                                                                            | PRINTIONA TO | Dornat House Stamford St. L.                                                                                                                                                                                                                                             | andon GWI he Co       | Barrie Barrie De    | with Contract to the Contract to the                                                                                                                                                                                                                                                                                                                                                                                                                                                                                                                                                                                                                                                                                                                                                                                                                                                                                                                                                                                                                                                                                                                                                                                                                                                                                                                                                                                                                                                                                                                                                                                                                                                                                                                                                                                                                                                                                                                                                                                                                                                                                           |                   |

Printed in Great Britain for the Publishers, Lifye Tronnical Publications Ltd., Dorset House, Stamford St., London, S.E.1, by Cornwall Press, Parls Garden, London, S.E.1. Wireless World can be obtained abroad from the following: Australia and New Zealand: Gordon & Gotch, Ltd. India: A. H. Wheeler & Co. Canada: The Wm. Dawson Subscription Service, Ltd.; Gordon & Gotch, Ltd.
SOUTH Afraica: Coatral News Agency, Ltd.; William Dawson & Sons (S.A.), Ltd. United States: Eastern News Co., 306 West 11th Street, New York 14. CONDITIONS OF SALE AND SUPPLY: This periodical is sold subject to the following conditions, namely that it shall not, without the written consent of the publishers first given, be lent, resold, hired out or otherwise disposed of by way of Trade at a price in excess of the recommended maximum price shown on the cover; and that it shall not be lent, resold, hired out or otherwise disposed of in a mutilated condition or in any unsuthorised cover by way of Trade; or affixed to or as part of any publication or advertising, literary or pictorial matter whatsoever.



## HIGH EFFICIENCY TOOLS

NO HEAT SINK REQUIRED WHEN IDLING.


UNRIVALLED DEPENDABILITY ON CONTINUOUS OPERATION.

ROBUST CONSTRUCTION DESIGNED AND BUILT TO WORLD SAFETY STANDARDS.

PERFECT BALANCE TO ELIMINATE OPER-ATOR FATIGUE.

WEIGHT: 141 OZS.

BITS MANUFACTURED TO YOUR OWN STANDARDS



RIGHT ANGLE

1/2" DIA BIT INSTRUMENT

TEMPS AVAILABLE 250° C-27 WATTS

360° C-50 WATTS

410° C-60 WATTS

500° C-95 WATTS

VOLTAGES AVAILABLE FROM 6 VOLTS-250 VOLTS

FOR D'RECT SALES AND SERVICE

ADCOLA PRODUCTS LTD.
ADCOLA HOUSE
GAUDEN ROAD
LONDON, S.W.4

FOR IMMEDIATE SERVICE
PHONE 01-622 0291/3



## The world's finest cored solder



- Contains 5 cores of non-corrosive high speed Ersin flux. Removes surface oxides and prevents their formation during soldering. Complies with B.S. 219, 441, DTD 599A, B.S.3252, U.S. Spec. QQ-S-571d.
- Savbit alloy contains a small percentage of copper and thus prolongs the life of copper soldering iron bits 10 times. Liquidus melting temperature is 215C°—419°F.

  Ministry approved under ref. DTD/900/4535
- Solder Tape, Rings, Preforms and Washers, Cored or Solid, are available in a wide range of specifications.
- Liquid fluxes and printed circuit soldering materials comply with Government specifications. Ask for special details.

## FOR THE FACTORY

| STANDAR<br>ARE MAD |      |               |        |        |
|--------------------|------|---------------|--------|--------|
|                    |      |               | FT. PE |        |
| S.W.G.             | INS. | M.M.          | 60/40  | SAVBIT |
| 10                 | .128 | 3.251         | 25.6   | 24     |
| 12                 | .104 | 2.642         | 38.8   | 36     |
| 14                 | .080 | 2.032         | 65.7   | 60.8   |
| 16                 | .064 | 1.626         | 102    | 96.2   |
| 18                 | .048 | 1.219         | 182    | 170    |
| 19                 | .040 | 1.016         | 262    | 244    |
| 20                 | .036 | .914          | 324    | 307    |
| 22                 | .028 | .711          | 536    | 508    |
| 24                 | .022 | . <b>5</b> 58 | 865    | 856    |
| 26                 | .018 | .46           | 1292   | 1279   |
| 28                 | .014 | .375          | 1911   | 1892   |
| 30                 | .012 | .314          | 2730   | 2695   |
| 32                 | .010 | .274          | 3585   | 3552   |
| 34                 | .009 | .233          | 4950   | 4895   |
|                    |      |               |        |        |

| STANDARD ALLOYS INCLUDE |               |              |        |  |  |  |
|-------------------------|---------------|--------------|--------|--|--|--|
| TIN/LEAD                | B.S.<br>GRADE |              | G TEMP |  |  |  |
| 60/40                   | К             | 188          | 370    |  |  |  |
| Savbit No 1             | _             | 215          | 419    |  |  |  |
| 50/50                   | F             | 212          | 414    |  |  |  |
| 45/55                   | R             | 215          | 419    |  |  |  |
| 40/60                   | G             | 234          | 453    |  |  |  |
| 30/70                   | . J           | 2 <b>5</b> 5 | 491    |  |  |  |
| 20/80                   | V             | 275          | 527    |  |  |  |

| HIGH AND LOW MELTING POINT ALLOYS |                                                                 |                |                      |  |  |
|-----------------------------------|-----------------------------------------------------------------|----------------|----------------------|--|--|
| ALLOY                             | DESCRIPTION                                                     | MELTING<br>°C. | TEMP.                |  |  |
| T.L.C.                            | Tin/Lead/Cadmium<br>with very low melting<br>point              | 145            | 293                  |  |  |
| L.M.P,                            | Contains 2% Silver<br>for soldering silver<br>coated surfaces   | 179            | 354                  |  |  |
| P.T.                              | Made from Pure Tin for use when a lead free solder is essential | 232            | 450                  |  |  |
| Н.М.Р                             | High melting point solder to B.S. Grade 5S                      | 296-<br>301    | 5 <b>6</b> 5-<br>574 |  |  |

## BIB ACCESSORIES



## model 8 wire stripper and cutter

Immediately adjustable to eight thicknesses by setting multi-gauge selector. Cuts wire cleanly and splits plastic twin flex. Plastic cushioned handles, nickel plated. 8 6d

## new tape head maintenance kit for reel and cassette tape recorders



Contains 1 Bottle of Bib Instrument Cleaner. 2 Blue Tape Head Applicator Tools. 2 White Tape Head Polisher Tools. 10 Applicator and Polisher Sticks. 1 Double-ended Brush. 1 Packet of Cleaning Tissues. Complete with Instruction Leaflet in Folding Plastic Wallet 12/6d

MULTICORE SOLDERS LTD., HEMEL HEMPSTEAD, HERTS. PHONE HEMEL HEMPSTEAD 3636. TELEX 82363