Wireless World

RADIO AND ELECTRONICS

Vol LVI No 4 Two Shillings

April 1950

tailor-made

flexible cables for electronic equipment

If you need special multi-unit low-loss cables for electronic equipment—let us design and manufacture them to your requirements. They may include coaxial, twin, quad and small power or control cores in any combination.

BICC can offer you specialised production facilities for this work, as well as the services of skilled engineers who have tailormade low-loss cables for all current requirements.

Why not take advantage of this opportunity? Write to-day and let us assist you with your problems.

Cables on right are examples which have been designed and manufactured by BICC to meet specialised needs.

Polythene-insulated P.V.C. sheathed multicore cable with microphone and control cores for film studio use.

Multicore polytheneinsulated and sheathed television camera cable. Overall diameter 0.5 inches.

P.V.C. sheathed multicore polythene-insulated flexible television camera cable. Overall diameter 0.8 inches.



BRITISH INSULATED CALLENDER'S CABLES LIMITED NORFOLK HOUSE, NORFOLK STREET, LONDON, W.C.2

Wireless World

ELECTRONICS RADIO AND

Managing Editor : HUGH S. POCOCK M.I.E.E.

PUBLISHED MONTHLY. Price 2/- (last Thursday of

preceding month) by ILIFFE & SONS LTD., Dorset House,

Stamford St., London, S.E.I. Telephone: Waterloo 3333 (60 lines). Telegrams: "Ethaworld, Sedist, London."

Home and Overseas, £1 6s. 0d.; U.S.A. and Canada, \$4.50

Birmingham : King Edward House, New Street, 2.

8-10, Corporation Street.

26B, Renfield Street, C.2.

260. Deansgate, 3

H. F. SMITH

YEAR OF PUBLICATION 40th

In This Issue

EDITORIAL COMMENT ... 121 INTERMODULATION DISTORTION. By Thomas Roddam 122 INTERFERENCE FROM TELEVISION RECEIVERS. By M. G. Scroggie ... 126 **RE-SHUFFLING EUROPE'S FREQUENCIES** 130 SHORT-WAVE CONDITIONS. By T. W. Bennington 131 "HIGH-QUALITY REPRODUCTION"...... 132 **TEST REPORT: MURPHY V150 TELEVISION SET** 133 STANDARD FREQUENCY TRANSMISSIONS. By A. G. Thomson 137 BROADCASTING IN AMERICA 138 FRINGE-AREA TELEVISION (Continued) ... 139 WORLD OF WIRELESS ... 140 IRON-CORED INDUCTANCE. By " Cathode Ray " 143 DEFLECTOR COIL CHARACTERISTICS-2. By W. T. Cocking ... 147 UNBIASED. By "Free Grid" 152 MANUFACTURERS' PRODUCTS 153 LETTERS TO THE EDITOR 155 . . RANDOM RADIATIONS. By " Diallist " 160

Dependable ortable Wherever the requirement is H.T. from a low voltage D.C. source, Wearite Vibrators offer a ready solution to the problem. Types available include non-synchronous, synchronous and split-reed synchronous for inputs of 2, 6, 12, 24 and 32 volts. A brochure on vibrator practice and transformer design is available, price 6d, post free. BRATORS

38, SLOANE ST. · LONDON · S.W.I TEL SLOANE 2214/5 FACTORY: SOUTH SHIELDS, CO. DURHAM

April 1950

Editor:

Coventry :

Glasgow :

Manchester

ANNUAL SUBSCRIPTION :

BRANCH OFFICES:

No. 1

WIRELESS WORLD

APRIL 1950

AN JNTRODUCTION TO THE PRINCIPLES & DESIGN TECHNIQUES

It is generally accepted that the future of Television is intimately bound up with the availability of larger pictures. It is also recognised that there are limitations, imposed by economic factors, to the size of picture obtainable by viewing directly the face of a cathode ray tube.

The present series of advertisements, of which this is the first, provides technical information concerning a system of projection television employing the MW6-2 picture tube in conjunction



The main components of the projection television system

with an optical system and ancillary apparatus which Mullard are making available to television equipment manufacturers. In projection television a small picture of high intrinsic brilliance is formed on the luminescent screen of a miniature cathode ray tube and an enlarged image of this picture is projected on to a viewing screen. Before the system could be developed, a number of major problems had to be solved. The first was that of designing and of producing at economic cost, a miniature cathode ray tube capable of giving a picture so bright and sharp that it would stand enlargement to from 7 to 23 diameters, i.e., from 50 to 500 times its original size.

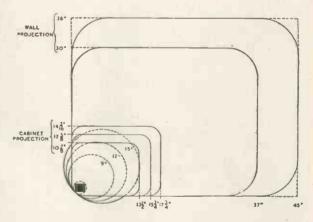
The second problem was to select from the various available methods of optical enlargement one which could be translated into simple apparatus suitable for manufacture on a quantity basis at low cost while preserving the dimensional precision essential in any optical system.

One of the subsidiary problems arose from the fact that to produce adequate illumination from a cathode ray tube with a $2\frac{1}{2}^*$ diameter screen the tube must be operated at an anode voltage of 25 KV. A power unit to generate this voltage economically and safely had to be included in the system.

PROJECTION TELEVISION

A complete system comprising the Mullard 2¹/₂" projection television tube, an associated optical unit and an E.H.T. power pack is available. The set manufacturer can incorporate this in any suitably designed television chassis.

Five models of the optical unit are available, three for "cabinet projection," i.e., where the viewing screen is incorporated in the cabinet itself; and two for "wall projection" in which the television receiver is used in conjunction with an external screen.



The illustration shows the sizes of the pictures available with the standard apparatus and the small black rectangle indicates to the same scale the size of the image on the projection television picture tube.



Manufacturers enquiries should be addressed to :---MULLARD ELECTRONIC PRODUCTS LTD., SET MAKERS DEPARTMENT CENTURY HOUSE, SHAFTESBURY AVE., W.C.2 (MVM 123)



VOL. LVI. No. 4.

APRIL, 1950

Broadcasting Monopoly

A LTHOUGH the B.B.C.'s charter does not expire until the end of next year, it seems highly probable that long before then the basic constitution of British broadcasting will be hotly discussed. The report of the Beveridge Committee, which will have an important influence on the ultimate fate of the B.B.C., will presumably add fuel to the fire. Broadcasting is now the "big business" side of radio, and nobody in any other branch is entirely unaffected by its prosperity or otherwise.

We imagine that few of our readers wish to see any violently disruptive changes, but equally, most of them will have ideas on how the fundamental control of broadcasting might be changed for the better. Much food for thought—and ammunition for discussion—on the organizational side of the matter is to be found in a new book, "British Broadcasting: A Study in Monopoly," by R. H. Coase,* and described as an historical study of the monopolistic organization of broadcasting in Great Britain. This is a severely factual study : the author comes to no conclusions, but implicit in the book is the underlying idea that he does not think the present monopoly is a good thing, or, perhaps more fairly stated, that he regards the case for monopoly as not proven.

Mr. Coase (and a good many other people) do not seem fully to realize that broadcasting—and, for that matter, all forms of radio communication —is to some extent a natural monopoly, just like the supply of water or gas. Broadcasting in the U.S.A. is generally cited as the antithesis of monopoly, but could one have a more perfect example of a local monopolist than the occupant of an exclusive channel? It is all a matter of degree; some frequency channels, such as those in the e.h.f. bands, constitute small and strictly local monopolies at all times, while the right to use other channels in the h.f. bands confers an almost world-

• A London School of Economics publication, issued by Longmans, Green and Company, price 128 6d.

WIRELESS WORLD, APRIL 1950

wide monopoly at certain times. Broadcasting in a vast country like the U.S.A. can in the nature of things be organized on a less monopolistic basis than in a compact area like Great Britain. We can limit the monopoly of channel licensees by such artifices as reduction of transmitter power, directional aerials, or even time-sharing, but what is granted to them still remains a monopoly. Let us avoid catchwords, especially those with a political significance, in thinking of these matters.

This criticism is not intended to decry the great value of Mr. Coase's book, which has obviously been compiled with great care and is fully documented. The historical chapters constitute what is probably the most complete account yet published of the growth of our present system. The arguments produced for and against the monopoly are set out in detail, while the author's commentary in the last chapter will provoke thought and discussion. Wire broadcasting and foreign commercial broadcasting are treated at some length.

So much for Mr. Coase's excellent book, which shows how thoroughly the question of broadcasting reform has already been debated during almost a quarter of a century. Will any new proposals be brought forward before the B.B.C. Charter be-comes due for renewal? Among the many suggestions made, some have been for a system intended to introduce competition in programmes, and to these Wireless World has always turned an attentive ear. A re-examination of such proposals after a long lapse of time gives the impression they lack an air of reality, but it may be that there is a new factor. If we do, in fact, want strongly competitive programmes, might not a licence to broadcast on e.h.f. be given to an entirely independent organization-or, for that matter, to a number of organizations? When the experimental transmitter at Wrotham has completed its tests, the vexed question of a.m. versus f.m. will be decided. and the time will be ripe for starting a national service on metre waves.

Intermodulation Distortion

A Simplified Method of Measurement Not Requiring a Harmonic Analyser

By THOMAS RODDAM

OES distortion really matter? How much distortion can we allow? These are regular topics of discussion in the high-fidelity audio world, but the discussion is nearly always limited to questions of harmonic distortion. It has always seemed to me to be very difficult to explain why the note of, say, a clarinet should be affected by a little on-linearity in the amplifier. After all, the reed mechanism which produces the note is not a linear device by any means, and the non-linearity is not closely controlled. Surely all that distortion can do is to make one clarinet sound like a different one, and so on through the orchestra. Except, of course, for the ocarina, which you can look up in Grove's "Dictionary of Music," and which produces a pure tone, and which will sound like a flute if you add The piano is another special case, harmonics. because of the compromises which are involved in the fixed temperament. In addition the piano, from our point of view, is not really a single instrument, because it can be, and usually is, used for producing more than one note at a time. The ordinary instrument, like the flute or the fiddle, however, produces enough harmonics for the odd I per cent more or less to be unimportant, and at first sight it would seem that those energetic gentlemen who go down to o.I per cent are carried away by the idea of linearity for linearity's sake.

It would be very pleasant if this were true: it isn't. The "member of the indigenous population of a tropical region in the concentration of fuel " the nigger in the wood-pile—is intermodulation. In a nice old-fashioned amplifier, without feedback, the intermodulation and the harmonic distortion are related in a fairly simple way, so that either can be used as a measure of the goodness of an amplifier. Feedback makes the situation more complex, however, and the proper thing to do is to measure the intermodulation. First of all we shall see why intermodulation is a serious problem, why it makes an audio-frequency system have a "muddy" quality.

Nature of Intermodulation

For the purposes of this discussion we shall consider that we have two instruments, a double-bass and a flute, playing together with equal levels. The doublebass is booming away at 50 c/s, with its harmonics at 100 c/s, 150 c/s, 200 c/s and so on : in the diagram of Fig I the harmonics are shown up to 300 c/s. The amplitudes are chosen rather arbitrarily, and they suit the figure rather than the double-bass : have not checked the actual distribution, and indeed I rather wish I had chosen the organ, to avoid argument. The flute has a fundamental of 1,000 c/s, and I have drawn harmonics up to the sixth.

When we listen with a not-too-good reproducing system to the sounds produced by this combination we shall observe that if either instrument plays by itself the effect is quite satisfactory : the sort of distortion assumed is 5-10 per cent. When both instruments are playing together, the flute takes on a harsh quality, losing the characteristic liquid tone. This harshness persists even if we put a filter in the loudspeaker leads, cutting off all frequencies below, say, 800 c/s, and thus eliminating all the sounds produced by the double-bass. A frequency analyser provides us with the reason : Fig I shows the sort of result we shall obtain. In addition to the expected frequencies, which are shown by the solid lines, we find a set of intermodulation products, shown by the dotted lines. These appear as a cluster of sidebands round each of the flute tones, and the most having frequencies is that important group In particular, the flute funda- $(1,000 \pm 50 n)$ C/S. mental of 1,000 c/s is accompanied by 950 c/s and 1,050 c/s, corresponding to an amplitude modulation of the 1,000 c/s by the double-bass 50 c/s. This modulation gives a "dirty," thick tone; when we have an orchestra, the vast complex mass of intermodulation tones produces a complete confusion of the sound, so that the separate groups of instruments can no longer be distinguished.

The amount of intermodulation for a given nonlinearity is not too difficult to calculate. It is, however, of particular interest to see what happens when we are using a lot of negative feedback. Up to the overload point the amplifier is then linear, for all practical purposes. The distortion is down in the 0.1 per cent region, and it is getting rather difficult As we increase the level above the to measure. overload point the distortion curve starts to rise quite sharply, and if we look at the output for a sinusoidal input we see something like the solid curve in Fig 2 (a). Most of the sine wave is reproduced perfectly, but the tips are chopped off by the overloading action. We cannot do anything about this by adding more feedback; in the overload region the output voltage is constant, while the input moves along the peak part of the curve. The instantaneous gain is therefore zero, so that the reduction of distortion by feedback, the factor $(\mathbf{I} + \mu\beta)$, is simply unity, no matter how big we make B.

Suppose that in Fig 2 (a) the frequency is 50 c/s, and that we add a relatively low level of about 500 c/s. In Fig 2 (b) we see the resulting waveform, and in this figure the level of the 500 c/s is about 12 db below that of the 500 c/s. The dotted part of the curve shows the signal which has been lost due to the overloading. We can get the same overall effect if we add to the undistorted signal the rather curious signal shown in Fig. 2 (c). This is the distortion signal, using distortion in its most general sense. The ear will perceive the two tones, 50 c/sand 500 c/s, and in addition the "buzz" shown in

Fig 2 (c), which consists of short bursts of 500 c/s every 1/100th of a second. This is then the intermodulation distortion.

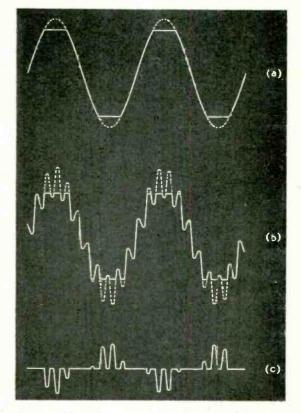
One reason why we are sometimes led very much astray by ordinary harmonic distortion measurements is our habit of measuring at 400 c/s or 1,000 c/s. True, the harmonics of 400 c/s are easily heard, and it is a nice easy frequency for measurement purposes. At lower frequencies, however, new troubles arise in the amplifier, even before we add feedback. The output transformer distortion is roughly inversely proportional to frequency, so that at 40 c/s it is ten times as great as at 400 c/s. The screen decoupling circuits in pentode stages sometimes start to fall in efficiency, and this can produce distortion for reasons which are outside our present scope. It all adds up to this, though: the amplifier, before feedback is added, will produce more distortion at low frequencies:

With feedback there is a new trouble. Knowing that feedback improves the frequency response we may be tempted to cut the coupling capacitors and the transformer inductance; the gain without feedback may be much lower at the edges of the working band than in the middle. We do this at the top, too, using higher anode resistances than we should, and allowing stray capacitances to mount up to dangerous values. We put on our 20 db of feedback, in the middle of the band, and overlook the fact that at 40 c/s and 5,000 c/s the gain has fallen, say, 10 db and we only have 10 db of feedback. Distortion, instead of being reduced to one-tenth, is only reduced to one-third, and we have more distortion at 40 c/s anyway. But we have a good frequency response : we have good distortion figures at 400 c/s; and it still doesn't sound right. Perhaps we should measure the intermodulation.

Alternative Methods

The first and most obvious method of measurement is to use the selective valve voltmeter, or wave analyser, to measure the components shown in Fig. 1. Of course we shall only put in two pure tones, and fairly good values to choose are 40 c/s and 4,000 c/s. with the amplitude of the 40c/s either 12db or 20db above the level of the 4,000c/s. It is unfortunate that there is no generally agreed standard for this measurement but there is no generally agreed annovance level. either. When more people get down to this sort of test we shall have more knowledge of what is permissible. Anyway, using the wave analyser we can measure the amount of 3,960c/s, and of 4,040c/s, which should be the same, and take this as a measure of the intermodulation. The wave analyser is not a cheap instrument, and it is certainly not one which can be rigged up easily. In practice, too, I find it rather tedious to use. For intermodulation testing we can find a rather more convenient technique. Let us look again at Fig. 2(c). Rounding off the corners we see that it shows a waveform which is approximately the same as the sum of the two waveforms shown in Fig. 3. One, Fig. 3(a), is a term of the low-frequency component, possibly accompanied by some harmonics which will not concern us : the other, Fig. 3(c), is a term consisting of the high-frequency component modulated more than 100 per cent by the low-frequency component. If we call the two frequencies f_1 and f_2 . the intermodulation terms we shall try to measure are of frequencies $(f_h \pm nf_1)$ where n is 1, 2, 3, etc. PREQUENCY IN CYCLES PEF SECOND

Fig. 1. Two musical instruments, producing fundamental frequencies 50c/s and 1,000c/s, and the harmonics of these frequencies, sound harsh because of the intermodulation products (shown dotted).



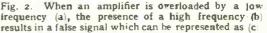
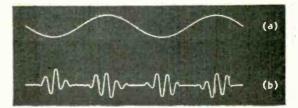
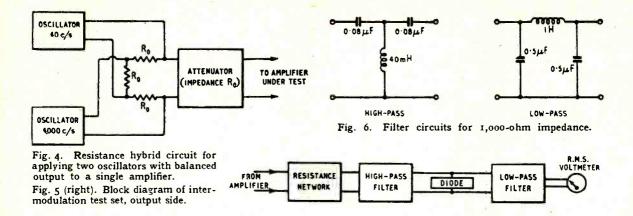


Fig. 3. Approximate components into which the waveform shown in Fig. 2(c) can be resolved.



123



We shall neglect $(mf_h \pm nf_1)$, the terms round the harmonics of f_h .

On the input side of the system we need, of course, two oscillators, one for the 40c/s and one for the 4,000c/s. We must combine the signals from these, and the safest thing to do is to use the circuit of Fig. 4. This makes use of what is called a resistance hybrid, which is a balanced bridge circuit. The oscillators must be provided with output transformers to prevent earths appearing in the wrong places, and as the two oscillators are connected to the two diagonals of the bridge there is no interaction between the oscillators. When the amplifier has a high input impedance the attenuator may be replaced by a potentiometer of resistance R_{in} the tapping point going off to the grid. One point of the circuit may be earthed. No serious error will be caused if we use oscillators which produce 1-2 per cent harmonics, so that resistance-capacitance oscillators can be used without filters, and we have something to set against the cost of two oscillators instead of the one needed for harmonic measurement.

Output Circuit

The measuring side is rather more difficult. The amplifier output consists of the two fundamental terms, 40 c/s and 4,000 c/s, the harmonics of these, 80 c/s, 120 c/s, 160 c/s, etc., and 8,000 c/s, 12,000 c/s, etc., as well as the important intermodulation terms which we want to measure. First of all, let us get rid of the 40 c/s and its harmonics. By using a high-pass filter with a cut-off at 2,000 c/s we can be certain that a very simple filter will get rid of all traces of the 40 c/s: a rough calculation shows that a single section should produce 6odb attenuation at 200 c/s and more than The output of this filter consists of 100db at 40 c/s. the 4,000 c/s, slightly modulated by the 40 c/s and its harmonics. We can treat this as a modulated signal from which we want to remove the modulation, the ordinary problem of the final detector in a receiver. A diode rectifies the 4,000 c/s carrier, and the modulation is extracted by means of a low-pass filter, which stops 4,000 c/s but allows harmonics of 40 c/s to pass. The output of this filter is made up of the intermodulation products.

Fig. 5 shows the general arrangement : the resistance network provides a good load for the amplifier under test, in case the output valve does not like working into the rather variable impedance presented by the filter. If used for power amplifiers, with an output level of some watts, there is no need to incorporate transformers, but the filters can be built with impedances of the order of 1,000 ohms. This gives a reasonable input to the diode, which can, however, by linearized by resistances or bias : it is not necessary to do this, because the actual modulation depth should be very low indeed. The final meter will probably need a single stage of amplification before it if a normal type of metal-rectifier meter is used. Measurements at lower levels demand that the high-pass filter should be followed by a step-up transformer, which will drive the diode reasonably hard.

The switching arrangements have not been shown in Fig. 5. The output meter should be connected so that it can be switched to read the amplifier output, and also the output level across the diode. This second measurement is mainly to take account of any transformer which we have included in the circuit. To determine the intermodulation we apply, at first separately, the 40 c/s and 4,000 c/s tones, using the output meter on the amplifier output to set the levels. Conveniently we can set the 4,000 c/s at 12db below the 40 c/s level. Then we read the level of 4,000 c/sappearing across the output of the high-pass filter, and the level of intermodulation products at the output of the low-pass filter. The ratio of these last two measurements, and the other two levels, define the behaviour of the amplifier.

It will be noted that there are no sharply-tuned circuits in this system, so that the same equipment can be used for tests at low frequencies up to about 100 c/s, and high frequencies down to 2,500 c/s.

The values of the filter elements for an impedance of 1,000 ohms are shown in Fig. 6. When other impedances are to be used, all inductances must be multiplied by R, the impedance in kilohms, and all capacitances divided by R. The filters are not very critical, because the frequencies to be stopped lie a long way from the pass band, and the frequencies to be passed are well away from the cut-off.

Listening Tests

Intermodulation measurements will provide a pretty rude shock to some high-quality enthusiasts. Expressing intermodulation distortion as the ratio of unwanted terms to the high-frequency (4,000 c/s), which is 12db down on a 400 c/s low frequency (not 40 c/s, which we have used) it is claimed that a trained observer cannot detect less than 10 per cent. This corresponds to something like 2-3 per cent of harmonic

distortion. There is not a great deal of information about this, and my own guess is that 10 per cent is too much for good quality reproduction of orchestral music. What we need, however, is a thorough series of co-ordinated listening tests and measurements.

APPENDIX

The mathematics of the two kinds of distor ion Suppose that the relation between input and output voltage in an amplifier is expressed by the equation

 $v_0 = a v_1 + b v_1^2 + c v_1^3 \dots$ where v_0 is the output voltage, and

 v_1 is the input voltage.

For a single tone input

 $v_1 = A \sin \omega t$

 $v_0 = A \left[a \sin \omega t + b A \sin^2 \omega t + c A^2 \sin^3 \omega t + \dots \right]$ = A $[a \sin \omega t + \frac{1}{2}bA (I - \cos 2\omega t)]$

$$+ \frac{1}{4}cA^2$$
 (3 sin ωt – sin 3 ωt) + . .

We therefore have a second harmonic term $-\frac{bA}{c}\cos 2\omega t$

nd a third harmonic term
$$\frac{cA^{2}}{m}$$
 sin $3\omega t$

So long as cA^2 is not too large, the harmonic distortion is

second harmonic $\frac{bA}{2a}$. 100% third harmonic $\frac{cA^2}{4a}$. 100%, and so on.

For two tones

 $v_1 = A \sin \omega_1 t + B \sin \omega_2 t$

 $\begin{array}{l} 1 \\ v_0 &= a(A\sin\omega_1 t + B\sin\omega_2 t) \\ &+ b(A\sin\omega_1 t + B\sin\omega_2 t)^2 + \ldots \\ &= a(A\sin\omega_1 t + B\sin\omega_2 t) + A^2 b\sin^2\omega_1 t \end{array}$

+
$$B^2b \sin^2 \omega_2 t$$
 + 2ABb $\sin \omega_1 t \sin \omega_2 t$ + .

The last term can be written

2ABb sin $\omega_1 t \sin \omega_2 t$

 $= ABb \left[\cos \left(\omega_1 - \omega_2 \right) t - \cos \left(\omega_1 + \omega_2 \right) t \right]$

This is the major intermodulation term in our discussion above, and defining the intermodulation as the ratio of this term to the amplitude of the higher frequency we can proceed, considering at first only one sideband. The ratio of the cos $(\omega_1 - \omega_2)l$ term to the fundamental is ABb/aA = Bb/a.

The presence of two sidebands increases this figure by 2, because we must add on a root-mean-square basis. $\sqrt{2}$, because we must add on a root interfore $(\sqrt{2b/a})B$. The total intermodulation distortion is therefore $(\sqrt{2b/a})B$. compared with the figure of (b/2a)A for the second-harmonic distortion. For second-order terms the inter-modulation distortion is therefore 2.8 times the harmonic distortion. Higher-order terms can be computed, and it will be found that the ratio is greater: in practice values of about 3.5 to 4 are observed.

NEW BOOK

Elements of Sound Recording. By John G. Frayne and Halley Wolfe. Pp. 674 + xii; 483 illustrations. John Wiley & Sons, Inc., and Chapman & Hall, Ltd., 37, Essex Street, London, W.C.2. Price in U.K. £3 8s.

THIS book is based on a series of U.S. Government **1** wartime training courses at the University of California. The authors, both of the Electrical Research Products Division of the Western Electric Company, have revised and expanded their material to produce this text-book.

Whilst bearing a resemblance to the 1938 volume "Motion Picture Sound Engineering," the scope of this new work is greater, and it collates a mass of useful information scattered throughout the literature on every aspect of sound recording and reproduction, although the concentration of attention on film recording and

reproduction remains. The first five chapters deal with fundamentals; e.g., sound waves and their perception, electrical, acoustical

WIRELESS WORLD, APRIL 1950

and mechanical analogues, thermionic valves and amplifiers. Chapters 6 to 10 cover network theory, including design data for attenuators, filters, equalizers, compressors and limiters.

The principles of disc recording and processing are treated in chapters 13 and 14, and chapter 29 deals with magnetic recording, both in theory and practice. Chapters 15 to 28 are devoted to clear expositions of variable-area and variable-density film recording, and the latest developments of these techniques, including noise-reduction methods. Two chapters discuss the important intermodulation test methods and flutter measurements, and an excellent chapter covers film processing. Film reproducing systems, both 35 mm and 16 mm, are described, with separate sections on loudspeaker arrays and studio/theatre acoustics. The last chapter discusses multi-channel reproduction and the problems and possibilities of stereophonic recording.

The treatment is not highly mathematical, and helpful numerical examples are included. Mathematical analyses have been restricted to cases where they are essential for a complete understanding of the subject.

Another most important part of this treatise is the bibliography at the end of each chapter, which enables the reader to explore the topics further.

This book is well printed and illustrated and is remarkably free from errors; it can be thorough recommended to the advanced student and professional sound technician. D. W. A.

Padding Inductor

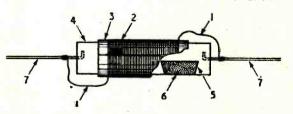
THE production of radio and similar apparatus having a neat and tidy appearance is facilitated if as many as possible of the smaller circuit components are mounted by suspending them by their own lead-in wires, either directly in the wiring or between spaced parallel bars of insulating material. Thus, it is of value to be able to extend the method which is used for supporting resistors and capacitors to small coils and chokes. A variable padding inductor which may be mounted in the manner described is shown in the accompanying sketch and described below.

The conductor (I) is wound into a coil (2) upon a sleeve (3) of insulating material. The sleeve is made so that it can slide on the former (4), which is recessed to receive a slug of magnetic material (6). The magnetic material may be of any shape and it may pass through the centre of the former instead of at the edge. It is only necessary that it should lie approximately at one end of the former. In the illustration, the magnetic slug completely fills the slot (5) and is keyed thereto by the sloping side walls.

The sleeve (3) carrying the coil is adjusted in position by sliding it along, in order to produce the required value of inductance, and it is then fixed to the former by an adhesive or by other means. The lead in wires (7) and the magnetic material for the slug may be moulded into the coil former.

One great advantage of this arrangement is that the inductances may be accurately adjusted before they are fitted or they may, alternately, be adjusted *in situ*.

O. S. P.



Semi-adjustable padding inductor designed for suspension by means of its connecting wires.

Interference from **Television Receivers**

Some Experiments Show How

Line-Scanning Equipment

Sound Broadcast Sets are Affected by the

By M. G. SCROGGIE, B.Sc., M.I.E.E.

OW that television receivers are being installed on an increasingly large scale, it is necessary to give them serious consideration as sources of interference with broadcast and other receivers. Complaints so far seem to have been few, but there is reason to expect that they might increase even more rapidly than the growth of television reception, unless precautions are taken.

The first step is to understand the nature of the interference. It consists of a series of carrier waves spaced at intervals of 10.125 kc/s, which strongly suggests that they are harmonics of the line-scan generator. That this is, in fact, the cause can easily be demonstrated by moving the "Line Hold" control, preferably when reception is cut off (so as to remove synchronizing signals). The frequency of the interference varies directly with the line frequency.

As one would expect, the interference is most noticeable on the long-wave band, but at close quarters it is detectable all over the medium-wave band, and even on short waves. The interfering harmonics being so closely spaced, one of them is bound to be within 5.063 kc/s of any frequency to which the receiver is tuned, and therefore liable to cause an audible beat note with all programmes. Whether or not it actually is audible depends only on the intensity of the interference relative to that of the signal.

For example, the 20th harmonic of 10.125 kc/s is 202.5 kc/s, which gives a 2.5-kc/s beat note with the 200-kc/s Droitwich transmitter of the B.B.C. This beat frequency (which is near the frequency of maximum hearing sensitivity) is unaffected by adjustment of the listening receiver, and remains constant so long as the 50-c/s mains are accurately on frequency and the line-scan generator in the television receiver is synchronized. Most listeners who regularly make use of Droitwich either receive a strong signal from it or are at present outside the television service areas, and in general it is only when an indoor aerial is installed fairly close to a neighbour's television receiver that the interference is strong enough to be noticeable. Over most of the present television areas the medium-wave local stations yield quite a strong signal even on the usual "bit of wire," and the line-scan harmonics are weaker than on long waves, so that they are still less likely to be noticeable. The evidence to be brought forward presently will lead to the conclusion that all except local stations are more than likely to be interfered with if a television receiver is located within a few yards of the aerial; and the absence of complaint goes to support the belief that there is very little distantstation listening, or that there are already so many heterodynes in the broadcast bands that a few dozen more excite little comment.

Preliminary Tests

Before bringing forward the experimental results, it may be as well to clarify the subject of interference fields, because much of the literature on the subject is misleading. In particular, interference is commonly described as "radiated," whereas in most cases, such as that now being considered, 'radiation is of negligible importance. Within a radius of $\lambda/2\pi$ from the source, induction fields predominate; and at 200 kc/s the distance $\lambda/2\pi$ works out at 240 metres, or about 260 yards. Even at 1,500 kc/s it is 35 yards. Experiment shows that perceptible interference from television receivers is well within these ranges, and it can therefore be regarded as due entirely to induction fields. Although, of course, an electric or a magnetic field is the same however it is propagated, the importance of making the foregoing distinction lies in the fact that a radiated field necessarily consists equally of magnetic and electric constituents, whereas induction fields can be mainly one or the other, or a mixture in any proportion. Therefore, when measuring the field strength at a distance from the source greater than a wavelength, the response of either a coil or a vertical aerial will (if properly carried out and calculated) give the same answer: but at close quarters the results picked up by a coil are no indication of the electric field strength.

The most likely part of a television receiver to set up an external magnetic field is the line deflectioncoil unit. Ideally, the whole energy of the field is concentrated where it is required-across the neck of the c.r. tube-and the return path has zero reluc-tance. This ideal is, of course, unattainable, and in practice a considerable proportion of the total field energy is in the return path, and may spread far outside the coil, especially if no iron is provided. The iron yoke, which is normal practice to-day,* reduces the interference from this source, as well as increasing the power efficiency of the system; but as will be seen later it certainly does not eliminate the interference.

For sources of electric field one looks at those parts of the line-scan circuit at high voltage, especially if they are widely spaced. The systems that have recently been coming into general use for generating the anode voltage for the c.r. tube from the line fly-

* For details see W. T. Cocking, "Deflector Coil Characteristics," Wireless World, March 1950.

back circuit tend to increase the field on both counts; the voltage is stepped up to 5 kV or more, and there are more high-voltage parts tacked on to the linescan circuit proper. Some of these are almost unavoidably spaced well away from the chassis and other low-potential parts, and they set up a strong external field.

In some preliminary tests to obtain a general idea of the extent of the interference, two television receivers were used. One, which will hereafter be denoted by TI, was a pre-war model with conventional thyratron time-base generators and rectified 50-c/s e.h.t. The other (T2) was a typical modern table model with flyback e.h.t. The broadcast receivers were: RI, a "fixed" table model with either indoor or outdoor aerial; and R2, a mains/battery portable. The location was on the edge of S.E. London.

It was first of all established that the interference was coming direct from the television sets themselves and not perceptibly via the mains or the coaxial aerial feeder. No appreciable difference resulted on changing over from battery to mains connection; and the interference increased rapidly as the television set was approached.

Quite clearly, too, T₂ caused substantially more interference than T₁. And whereas the whistles from T₁ were pure, those from T₂ were perceptibly modulated by a 50-c/s pulse; in fact, within a few feet this modulation was audible even without a carrier wave to act as beat oscillator.

Tuned to 200 kc/s (Droitwich), R2 emitted a whistle only when within about 5 ft of T1, but up to about 15 ft of T2. Reception of Droitwich on R1, used with a few feet of aerial wire hung up haphazardly, was interfered with practically anywhere in the house. Used with a good inverted-L type of outdoor aerial at the side of the house farthest from T2, interference was negligible.

On medium waves, there was no perceptible interference when tuned to either of the local stations (Brookmans Park at about 25 miles) with either receiver, unless the aerial was in the same room as T₂. Most other stations were accompanied by **a** whistle, with the receiver anywhere in the house.

Interference in the region of 8 Mc/s was detected when the indoor aerial of R_I was brought within a few feet of T2.

Situation of Receivers

Since in flats and attached houses it is possible for a receiver to be within a few feet, or even inches, of a neighbour's television set, the likelihood of severe interference can certainly not be ignored. In most cases there should be no difficulty in overcoming the matter amicably and with little trouble by shifting one or both of the receivers, and taking particular care to keep the sound-broadcast aerial as tar as possible from the television set. Present and prospective television transmitters are so sited that most of the receivers are likely to be installed in places where the Home and Light programmes are obtainable at over-riding strength without any elaborate anti-interference measures. It is in the exceptional circumstances where there are television receivers in places farthest from the nearest Home and Light stations, or where listeners want Third Programme or other relatively weak stations, that trouble is likely to arise If the listener can be persuaded to erect a proper

WIRELESS WORLD, APRIL 1950

outdoor aerial with screened downlead, most of it may be overcome. But the need for minimizing the interference at its source will obviously need attention.

Magnetic Interference Field

With a view to studying this side of it, some further experiments were carried out. An important factor is the rate at which the induction fields fall off as the distance from the source increases. Many of the books state that the strength of the induction field is inversely proportional to the square of the distance, without making it unmistakably clear that this applies only to certain particular kinds of source, such as isolated "current elements" (which, seeing that they have no return path, are of theoretical interest only), or approximately to those whose size is comparable with one wavelength. In the present case, however, the source of the magnetic field can be regarded as a coil with dimensions small compared with the distance at which the interference is detected and very small compared with λ . And the source of electric field can be regarded as two alternating opposite charges separated by a similar small dimension. On these assumptions, it can be shown that the field falls off inversely as the cube of the distance.

Experimental confirmation of this fact, as regards the magnetic field, was obtained by means of the apparatus indicated in Fig. 1, where L_1 is a screened coil as defined in the R.M.A. Receiver Testing Specification of 1936 for the purpose of setting up a standard magnetic field for testing receivers having frame aerials. It is provided with a screen to neutralize any external electric field. L_2 is a search coil, connected to a receiver provided with a beat oscillator, used for comparing the interference from the television receiver T2 with the known field from L_1 .

Initially L_1 and L_2 were placed coaxially. and it was noted at the outset that turning L_2 about a vertical axis yielded a figure-8 response diagram, with clearly defined nulls when its axis was at right angles to that of L_1 . With T₂ as source, however, the polar diagram was a cardioid, owing to the fact that no special precautions were taken to exclude "vertical effect" (electric pick-up) in L_2 . This comparison demonstrated the absence of electric field from L_1 and its presence around T₂. A simple form of earthed screen round L_2 and its connecting leads eliminated response to the electric field from T₂ and changed the cardioid into a figure-8. The screens around L_1 and L_2 were, of course, arranged so as to

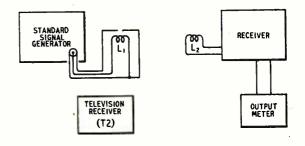


Fig. 1. Outline of apparatus used for measuring magnetic field strength in the neighbourhood of a television receiver. A comparison method is employed.

127

present no closed loops that could modify the magnetic field.

The signal voltage which had to be set up across L_1 in order to give a constant beat-frequency output from the receiver was plotted against distance (between centres of coils) over a range of about 50 to 85 cm, and on log paper the points marked out a straight line whose slope was 3.0, indicating the cube law to a surprising degree of accuracy considering that extreme precision was not attempted. The correction for the radius of L_1 (5 cm) was ignored; it would hardly be appreciable beyond about 25 cm. The experiment was repeated with both L_1 and L_2 turned through 90°, so that their axes were parallel, with nearly the same result.

These and all other quantitative tests were carried out at about 190 kc/s, corresponding to the 19th harmonic from T₂.

With the axis of the search coil pointing towards the deflecting coils in T₂, the response was a maximum from back and front of the set, almost zero from the sides, and moderate from top and bottom. Some comparative results at a distance of $2\frac{1}{2}$ feet are shown in the following Table:—

_	Axis of search coil			
Position of television	Horizonta			
receiver	pointing towards source	parallel to source	Vertical	
Back or front facing search coil.	12≟-13 db	2 db	6 db	
Side facing search coil.	—1 db	ə̃½ db	4 db	
On its side, with top or bottom facing search coil.	8 db	2 <u>1</u> db	0 db	

Maximum response was obtained from the back, with the **a**xis of the search coil inclined at about 30° to the horizontal. This is rather surprising, as from the design of the deflecting-coil system one would have expected the field to be vertical; and, of course. it would be advantageous for it to be so, as pick-up by frame aerials in the same horizontal plane would then be at a minimum.

Frame-aerial sets are not likely to be much used in close proximity to television sets, and in any case can easily be moved away from the most intense zone of interference, or orientated to cut it out; so the magnetic interference field is not likely to be a major nuisance. This is just as well, for a substantial reduction, beyond that obtained under the incentive of deflection power efficiency, would probably be troublesome and expensive to achieve. The deflection-coil system—possibly including the transformer —might have to be totally enclosed in mumetal or a thicker gauge of some other metal.

On the basis of measurements at a distance of about $2\frac{1}{2}$ feet in the horizontal plane containing the deflection coils, and assuming the inverse-cube law, Fig. 2 shows the horizontal component of magnetic-

field strength at the back of this particular television receiver. Sets using the core type of deflection coil would probably be slightly worse, and open (air-core) coils much worse.

The electric-field strength is not quite so easy to measure. Some idea was obtained by means of the simple apparatus shown in Fig. 3. The pick-up device was a vertical rod 3 feet high. C was adjusted so that the capacitance added to the receiver tuning coil was the same in both positions of the switch S. All except the aerial was more or less screened. The receiver was first tuned to give an audible beat note with the 19th harmonic from T₂ picked up by the rod at a measured distance; then, with the switch moved to B, the unmodulated signal from the generator was adjusted to give the same output. The signal microvoltage required was then regarded as equal to that picked up by the rod.

Electric Interference Field

The main source of electric interference field was quite clearly the line-scan output valve and e.h.t. rectifier, with their high-potential connections; and by far the greatest intensity came from the back of the set. This was no doubt due to the layout of components in the set and to deliberate and fortuitous internal screening; the front, too, was largely screened by the graphite coating on the 12-in c.r. tube. Both electric and magnetic fields were thus strongest in the direction most likely to interfere with neighbours when the set is placed against a party wall—a point that designers should consider.

Measurements were taken at several distances along the line of maximum electric interference in the horizontal plane. Without knowing the effective height of the rod aerial one cannot convert these figures into field strength, but by calculation the effective height of such an aerial should be about half its actual height. On this assumption, the readings were used to give the electric-field-strength line shown dotted in Fig. 2. Although the readings appeared to be appreciably influenced by wires and other topographical features of the laboratory, the few data obtained conform reasonably well to the inverse-cube law; and the electric field at this frequency (192.375 kc/s) appears to be slightly stronger than the magnetic field.

It is reasonable to expect a good standard of broadcast reception on medium and long waves with field strengths down to 1 mV/m. Since it is generally accepted that for high-quality broadcast reception the strength of interference should be at least 40 db below that of the desired signal, it should not exceed $10 \mu \text{V/m}$. On the basis of the results recorded in Fig. 2, the distance at which interference is reduced to this level is found to be about 40 feet, which agrees quite well with the listening tests and confirms the conclusion that a typical modern television receiver can cause objectionable interference to neighbours.

The set used had a considerable amount of internal screening around the sides, top and bottom which was obviously provided to reduce interference. The effect of removing this screening was tried and it was found to increase the field strength (measured at $7\frac{3}{4}$ feet distance) by a factor of 4.7. On the other hand, supplementing the screening by a very crude wire screen at the back reduced it to 0.36; and experiments with pieces of metal foil left little doubt that a turther substantial reduction could be obtained by

continuing the screening by means of such foil across the back, even without blocking the ventilation slots. It may be of interest to consider the harmonic

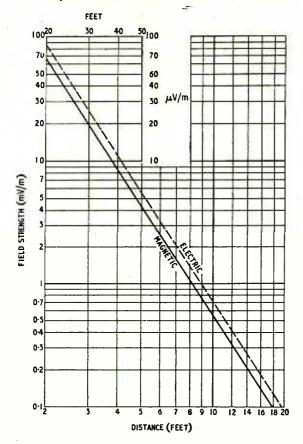


Fig. 2. The continuous line indicates the magnetic field, and the dotted line the electric field, from a typical television receiver, measured along the direction of maximum strength in the horizontal plane. For ease of comparison, magnetic field strength is given in terms of the equivalent radiated-field strength.

STANDARD GENERATOR C T 2

Fig. 3. Outline of apparatus used for measuring electric field strength in the vicinity of a television receiver.

WIRELESS WORLD, APRIL 1950

structure of a perfect sawtooth waveform. The relative amplitude of the harmonics varies in two ways with the order of the harmonic, usually denoted by n. Basically it is proportional to $1/n^2$; but there is another factor, which can have any value from o to I, being $\sin k\pi n$, where k is the fraction of the wave occupied by the forward stroke, namely, 0.84 in the line scan. There is not much point in computing it for the higher harmonics, because the results vary greatly with slight variations in k, and in any case the actual deflecting-current waveform, which is responsible for the magnetic interference field, is not ideal. The tendency is for the higher harmonics to be attenuated by series impedances and shunt admittances; on the other hand, particular harmonics are liable to be accentuated by resonance conditions in the circuits, or by flyback transients.

The electric field has, of course, the same waveform as the disturbing voltage, and this approximates to sinusoidal half-cycles during the flyback period, separated by relatively constant periods during the scanning strokes. The analysis of such a wave is extremely complex, but basically its harmonic amplitudes are proportional to I/n. At the higher frequencies, therefore, the strength of the electric interference may be expected to fall off less rapidly than the magnetic-field strength.

If the system of spot-wobble described by R W. Hallows* comes into use, it will introduce a further potential source of interference—the ro-Mc/s oscillator. This high frequency is radiated very readily, so care will have to be taken to screen the whole system adequately, including the deflection coils. Summing up: The line-scanning system in tele-

Summing up: The line-scanning system in television receivers is a source of both magnetic and electric interference fields. The magnetic field tends to be reduced by the present trend of design, but would probably be difficult to reduce much more; fortunately it chiefly affects portable receivers, which are in the minority and can be moved out of the interference. The electric field tends to be increased by the trend of design, and may be very serious: it does not, however, seem unduly costly or awkward to reduce it very substantially by simple screening, but the back should not be overlooked. When this has been done, the normal precautions for avoiding interference, by moving the aerial away from the affected zone, should in most cases clear the remaining trouble.

* Wireless World, March 1950, p. 84.

Guide to the Ionosphere

"SHORT-WAVE Radio and the Ionosphere" is a new edition of a book published by Wireless World six years ago under the title of "Radio Waves and the Ionosphere." The author, T. W. Bennington, has now produced what is to all intents and purposes a new book which will be of value to all who are in any way concerned with long-distance communication on wavelengths of, very roughly, IO to IOO metres.

The physical processes in short-wave propagation are simply explained without mathematics. The practical aim is always kept in mind, and the author shows how available data can be applied to solving everyday problems of short-wave transmission and reception.

problems of short-wave transmission and reception. "Short-Wave Radio and the Ionosphere" is issued by our publishers, lliffe and Sons Ltd., Dorset House, Stamford Street, London, S.E.I, at 105 6d (postage 2d).

Re-Shuffling Europe's Frequencies

The Introduction of the

Copenhagen Broadcasting Plan

ALTHOUGH the Plan for the re-allocation of frequencies to Europe's 350-odd broadcasting stations was agreed upon by 25 of the 32 countries who participated in the Copenhagen Broadcasting Conference in 1948, it was not certain even at the beginning of March that it would be implemented on the 15th. However, most of the difficulties had been overcome by the appointed day.

The two major difficulties were the clearing of the 1,500-1,605-kc/s band of marine services in order that the medium-wave broadcasting band could be extended and the provision of frequencies for services which were not catered for in the Plan—such as "Airmet." Whilst the latter is a purely domestic problem, the first is an international one.

Before dealing with the implementation of the Broadcasting Plan, we should, perhaps, consider the problem of frequency re-allocation in the wider field. It will be recalled that the Atlantic City Conference of 1947 allocated the frequencies between 10 kc/s and 10,500 Mc/s to services on a regional basis. It was then necessary for further conferences to be held between countries within each region or zone to distribute the available frequencies to their broadcasting stations, marine services, etc. Two conferences were held at Copenhagen in 1948; the one already referred to and the Maritime Mobile Radio Service Conference.

It has been suggested by some that it would have been preferable to leave the re-allocation of broadcast frequencies until such times as the international situation was more settled, thereby ensuring a greater degree of conformity. Some consider that the post-war situation was not untenable, so why not leave well alone? The truth is that in this country we were far better off than most other countries on the Continent—largely due to our geographical position. Moreover, the medium-wave broadcast band was extended $(525-1,605 \text{ kc/s} instead of} 550-1,500 \text{ kc/s})$, so it was only reasonable to make full use of it. It is worth noting, in passing, that the 1934 Lucerne Plan, which but for the war would have been superseded by the Montreux Plan in March, 1940, was still adhered to by the large majority of stations at the end of hostilities. There have, of course, been considerable changes in the last two or three years.

Great Britain's Share

So far as this country is concerned the Copenhagen Plan, even when all the operational problems have been ironed out, does not provide for an improved broadcasting service, as there is a general lowering of the wavelengths allocated to us. In considering the general effect of the broadcasting plan, it must be remembered that since the introduction of the Lucerne Plan, countries which then had but a few low-power stations now operate many transmitters of considerably increased power. Not only did these have to be accommodated but provision had to be made for still further stations for some of the "backward" countries—in all some 70 new transmitters are allocated frequencies.

Some criticisms have been levelied against the Plan because we in this country have to share wavelengths with other countries. As Sir Noel Ashbridge recently pointed out, our geographical position—on the edge of the zone—makes it essential that we share with the countries most remote from us. The dropping of one of the Third Programme wavelengths below zoo metres has called forth considerable comment. It is estimated by the industry that some 75 per cent of the receivers in use will not tune down to this wavelength of 194 metres (1.546 kc/s). The 3,000,000 post-war receivers do, of course, cover this end of the band. We are not alone in this matter—nearly every country is allocated a frequency in this band. The Conference was not unmindful of the difficulties, and in allocating the Vatican City 1,529 kc/s added the rider that it could operate on 1.484 kc/s until such time as receivers covering the higher frequency were in more general use.

Broadcasting authorities are, in the main, keeping to the frequencies allocated to them, although in some countries there have been exchanges of frequencies between stations. Luxembourg has, in the past, used 232 kc/s, although it was allocated 1,249 kc/s under the Lucerne Plan. It is continuing to use this frequency with a power of 150 kW as well as its Copenhagen allocation of 1,439 kc/s with a power of only 1 kW. A transmitter with the full permitted power, of 150 kW is planned to come into operation next January.

Policing the Ether

Unfortunately there is no international organization which has the authority to act as "policeman of the ether" to ensure that all stations are law abiding. The recently constituted European Broadcasting Union although at the moment including 21 countries among its members—will not be able to act officially in this capacity, as the Copenhagen convention stipulates that the "expert" organization to "supervise its effective and regular implementation" must be nominated by at least 28 of the 33 countries invited to the Copenhagen conference. The new Union will, however, be able to make use of its checking station at Brussels to keep a watching brief on the situation.

At the time of going to press a deadlock had been reached over the question of a trequency for the meteorological station "Airmet" at Daventry. The G.P.O. has been unable to find a frequency for the service in the broadcasting bands—it has been operating on a "borrowed" frequency (245 kc/s) since its introduction—as no provision was made for it at Copenhagen. Kalundborg is now using 245 kc/s.

Services which previously operated in the band into which broadcasting has been extended (1,500 to 1,605 kc/s) are moving out. What is known in this country as the maritime "local services"—lighthouses and lightships—are moving from this band to the 1,850-1,865kc/s band. The change will, however, have to be gradual owing to the difficulties of supplying new crystals for the stations.

The Copenhagen Maritime Convention provides for the transfer of the direction-finding frequency from 375 kc/s to 410 kc/s. The W.T. distress and calling frequency remains on 500 kc/s, but it is recommended that the radiotelephone distress frequency should be changed from 1,650 kc/s to 2,182 kc/s. This is unlikely to be introduced for some time. In conformity with the Maritime Convention, a number of the G.P.O. coast stations have changed their "mobile services" frequencies. The complete list is: Burnham, 476 kc/s; Cullercoats, 484; Land's End, 438 and 522; Niton, 464; Portpatrick, 472; Stonehaven, 458; Wick, 432; Humber, 441; N. Foreland, 418: Seaforth. 447: lersev and Guernsev. 516.

A complete list of the Copenhagen broadcasting frequencies was given in our November, 1948, issue, and a reprint is available from our Publisher, price $7\frac{1}{2}d.$, including postage. The allocations are also given, together with the pre-Copenhagen frequencies, both numerically and geographically, in the fifth edition of our booklet, "Guide to Broadcasting Stations," price 18 6d.

SHORT-WAVE CONDITIONS

February in Retrospect : Forecast for April

By T. W. BENNINGTON (Engineering Division, B.B.C.)

DURING February, the average daytime maximum usable frequency for these latitudes remained about the same as during January, instead of increasing, as had been expected. The reason for this may have been the decrease in sunspot activity which occurred during The night-time m.u.f. was considerably the month. higher than during January, and should now continue to increase towards mid-summer.

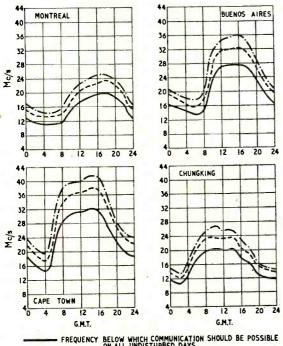
Daytime working frequencies remained relatively high, U.S.A. though slightly lower than during January. stations working on frequencies between 29 and 35 Mc/s represent the highest frequencies for transatlantic propagation during the month, whilst the 28-Mc/s band was usable on most undisturbed days. 10 Mc/s was about the highest regularly usable night-time frequency.

Despite the presence of a giant sunspot during the month the average sunspot activity decreased considerably

Though some severe ionospheric storms occurred to-wards the end of the month, February was not, on the whole, a very disturbed month. The most disturbed periods were 2nd-3rd, 7th-8th, 20th-22nd and 23rd-25th. Eight Dellinger fadeouts were reported during the month, the most severe being at obro on 15th and at 1010 on 21st.

Forecast .- During April, daytime m.u.fs in these latitudes should undergo a considerable decrease, and this decrease should continue towards mid-summer. Nighttime m.u.fs should continue to increase.

Daytime working frequencies should be considerably lower than during March on circuits running in east-



- FREQUENCY BELOW WHICH COMMUNICATION SHOULD BE POSSIBLE

---- PREDICTED AVERAGE MAXIMUM USABLE FREQUENCY ---- FREQUENCY BELOW WHICH COMMUNICATION SHOULD BE POSSIBLE FOR 25% OF THE TOTAL TIME

west directions from this country, while on north-south circuits the decrease should be of a smaller order. It is unlikely that 28 Mc/s, for example, will be usable at any time over east-west circuits, though it should still be frequently usable to distant southerly points. At night, 11 Mc/s should remain usable the night through over most circuits. Daytime frequencies will, of course,

remain operative for longer periods than during March. Medium-distance communication is likely to be possible during the daytime on higher frequencies than during March, because of the fact that the E layer will control this type of transmission for several hours. Sporadic E transmission is not likely to be frequent.

A moderate amount of ionospheric disturbance is to be expected during April.

The curves indicate the highest frequencies likely to be usable over four long-distance circuits from this country during the month.

Unusual Ionospheric Storm

Effect of Giant Sunspot on 20th February

VERY early on 20th February a giant sunspot crossed V the sun's central meridian and, presumably as a result of this occurrence, a severe ionospheric storm started during the evening of that day. Though this possessed the main characteristics usually associated with such storms, one or two of its effects were of a rather unusual nature.

It is generally thought that sunspots, when in an "active state, emit a stream of corpuscles, and that some of these escape from the sun and travel out into space at a high velocity. The stream of corpuscies may be pictured as a conical-shaped jet, having the sunspot The corpuscles are more likely to encounter at its apex. the earth if they are shot out when the sunspot is near the sun's central meridian, as was the case on 20th February. On entering the earth's atmosphere they give rise to magnetic storms, ionospheric storms, auroral displays, and other phenomena.

The first sign of radio disturbance occurred at about 1745 G.M.T., when a peculiar "rumble" was noticed on the B.B.C. short-wave stations, and soon spread to European short-wave stations and then to more distant This phenomenon, to which attention has preones. viously been drawn', consists of a rhythmic beat, which causes a wavering note of low audio frequency to appear on the station under observation. It frequently is the first "radio" sign that an ionospheric storm is starting, and usually occurs only on stations which are within the skip zone of the observer. The exact mechanism of its occurrence is obscure.

By 1900 G.M.T. all the usual effects of an ionospheric storm were present, i.e., distant stations on the higher frequencies were weak or inaudible, rapid fading was present on lower ones and the F-layer measured critical frequencies soon became abnormally low. These effects persisted, in a greater or less degree, throughout the storm, which did not abate until early on 22nd February. Reverting again to the evening of the 20th. At 1920

G.M.T. Leningrad v.h.f. station on 45.8 Mc/s and Stock-holm on 41.934 Mc/s began to be strongly received in

¹ Nature, Vol. 157, p. 477, April 13th, 1946.

this country, and, incidentally, to cause some serious interference to the London television service. They continued to do so until after 2100 G.M.T. Meanwhile the Northern Lights had been observed in widespread parts of the country.

It has been observed, these many years past, that when ionospheric storms of such a severe type occur, the harmonics of northern European stations on very high frequencies are heard in this country, though this is the first time that interference to the television services has resulted. The phenomenon is almost certainly due to the production, by the action of the solar corpuscles, of the "auroral" type of Sporadic E. These highly ionised "clouds," lying within the E region somewhere to the northward, would become capable of propagating frequencies perhaps up to the order of 100 Mc/s. thus enabling v.h.f. stations to be heard far beyond their normal range.

A further unusual feature of this storm has been reported. At 2230 G.M.T. rapid fading was reported on the London Home Service. It is possible that this was caused by exceptional turbulences in the F layer, for a proportion of the energy being received, even at locations near the transmitter, might have been arriving by way of that layer.

T. W. B.

"High-Quality Reproduction"

Points from a Discourse before the British Sound Recording Association

IN a combined lecture-demonstration on February 24th, before the British Sound Recording Association, H. J. Leak gave his personal views on "High-Quality Reproduction—How to Achieve It."

Starting with a demonstration, he gave a comparison between the reproduction of a 5-piece orchestra in a neighbouring room through a high-quality microphoneamplifier-loudspeaker channel, and the same orchestra in the lecture hall a few moments later, playing the same music. After inviting the audience to discuss the results among themselves, Mr. Leak then proceeded to analyse the various elements of the circuit and to state his preferences where more than one solution presented itself.

On the subject of loudspeakers he thought that, with the possible exception of horn-loaded types, multiple units gave better results than single units for widerange reproduction, and his preference was for direct radiators rather than horn-loading. Care was necessary in the choice of cross-over frequency and he was in favour of dividing filters of the constant-resistance type.

Many people were inclined to take amplifiers for granted, on the assumption that greater distortion was always to be found in the loudspeaker and other links in the chain. In Mr. Leak's opinion—and this was not challenged—the amplifier was always important, and small differences in non-linearity could be detected by ear in the presence of much larger distortions elsewhere.

Gramophone pickups should be designed to perform two equally important functions (1) faithful reproduction of the content of the record groove, and (2) preservation of the record and the stylus point. Small mass of moving parts was essential, and no more than the minimum downward pressure required for adequate tracing should be employed. Generally speaking, disc and stylus wear increased as the square of the weight on the point. The wear on saphire styli was for this reason often excessive, and also because of poor selection of material and grinding. Tungsten carbide styli were also open to the objection that the surface often showed pitting as a result of imperfections in the sintering process by which they were formed. Diamond, on the other hand, was up to 200 times better than saphire from the point of view of wear on itself, but just because of its hardness, special care in polishing was necessary if record wear was to be avoided. To get a good surface was a long and costly process, compared with which the cost of the diamond was negligible.

As regards the pickup movement, Mr. Leak's preference was for the moving-coil principle and for a

132

coil of several turns rather than the single turn ribbon type, which he thought liable to hum pickup.

A top resonance in the pickup above 20 kc/s should be aimed at, and the l.f. resonance should be below 20 c/s. Large vertical compliance, as provided in many American designs, was liable to cause distortion owing to the translation of vertical into lateral movement. This had some bearing also on the problem of motor rumble.

Mr. Leak then played some records through his highquality gear and contrasted the performance of records fresh from the press with those which had been played several hundred times.

Finally, a radio programme was reproduced and the effect of a sharply tuned whistle filter was demonstrated. In Mr. Leak's opinion a whistle filter was an essential part of any radio feeder unit.

part of any radio feeder unit. A lively discussion followed in which the question of loudspeaker damping was one of the leading topics. It was generally agreed that it was not possible to have too much damping, but one speaker thought that there was little effect in reducing the electrical damping beyond a 10:1 ratio. For further improvement, control of the diaphragm itself by horn loading was essential.

In concluding the meeting, the chairman, Mr. W. S. Barrell, mentioned the importance of musical material^{*} in high-quality tests. When he himself wished to impress other people he played them Tchaikowski, but when judging other people's efforts he always insisted on Bartok!

"Williamson" Amplifier Booklet

SINCE it was first described in Wireless World in 1947, the "Williamson" amplifier has acquired a world-wide reputation for high-quality reproduction of records and radio programmes. Its 15-W power output is regarded as optimum for domestic use, while harmonic and intermodulation distortion is negligible.

All the information published on the amplifier, including subsequent modifications and additions in the way of auxiliary equipment (including pre-amplifiers, tone compensating circuits and a radio feeder unit) has now been collected into a booklet to be issued by our Publishers early in April at 38 6d (postage 2d). The booklet gives, in effect, a complete specification for a general-purpose reproducer of a standard which will do more than justice to the best loudspeakers at present obtainable.

Murphy V150 Television Set

12-in Tube Table Model with Unusual Features

EVIDENCE that the design of television receivers is still far from being standardized is afforded by this set, for it has quite a number of unusual features in its circuit. It has, for instance, two signal-frequency stages and only one at intermediate frequency. Then the latter is reflexed to act also as a sync-pulse amplifier.

The circuit comprises basically a superheterodyne with two r.f. stages and a triode-hexode frequencychanger. The signal then splits into the sound and vision channels with one i.f. stage each. On the sound side this is followed by a diode detector, a diode noise limiter and a tetrode output stage. On vision the i.f. stage is followed by a diode detector and then by a v.f. stage with a diode noise limiter. Its output is fed to the grid of the c.r. tube with an RC coupling and a diode d.c. restorer.

An output is also taken from the cathode of the v.f. stage to a diode sync separator and thence back to the i.f. stage which, in addition to its main function, acts as a pulse amplifier.

It can do this without having to amplify two signals simultaneously as in the ordinary reflex arrangement, because the positive-going pulses applied to it from the sync separator occur when the i.f. input to it is zero and vice versa. This occurs because in the British television standards a sync pulse is transmitted by suppressing the carrier. The result is in this set that the i.f. valve handles the pulse output of the separator and the i.f. signal alternately in time sequence.


For the line time base a single-valve current generator is used, but for the frame there are two valves. One is a conventional blocking-oscillator voltage generator and the other a pentode output valve. E.H.T. is obtained from the line fly-back with the aid of a valve rectifier.

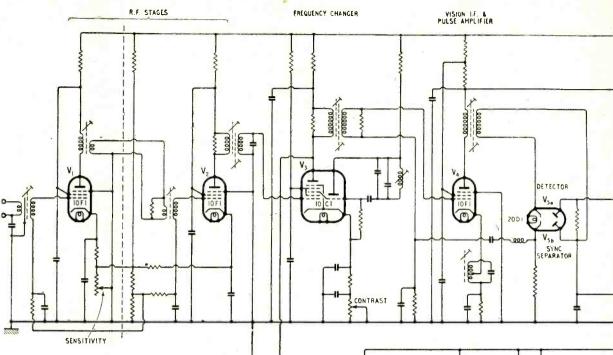
The power supply is obtained by the usual a.c./ d.c. technique. The valve heaters are series connected and fed from the mains through a voltagedropping resistor. A valve rectifier is used for the h.t. supply and acts as a half-wave rectifier. The set is, however, not suitable for d.c. supplies because the heater of the c.r. tube is fed through a transformer. The characteristics of a c.r. tube heater differ considerably from those of a valve, and it is not safe to connect it in series with the valves unless special precautions are taken. These often comprise the use of a thermistor and/or a thermal-delay switch to safeguard the tube heater. In this set the makers have preferred to use a small transformer and have accepted the consequent restriction of the set to a.c. supplies only.

The tube is a 12-in type having a triode gun. It is mounted behind a safety glass panel and only two controls appear at the front. They are Contrast and Sound Volume, the on-off switch being combined with the latter.

The other controls are at the rear. One is Brightness, and it is a knob-operated control. Frame Hold, Line Hold and Frame Amplitude (=Picture Height) are three sliding controls which can be locked in position by a turn of their knobs. The Vision Noise Limiter and Sensitivity Controls are screw-driver adjustable through holes in the back. Internally, there is a Frame Linearity Control and the perma

Murphy V150 television set with 12-in tube and chassis view showing the r.f. side. The first r.f. stage is mounted as a sub-assembly immediately below the tube base.





nent magnet is adjustable by three screws for focus and picture centring. These internal controls are, of course, intended for adjustment by the dealer, not the user.

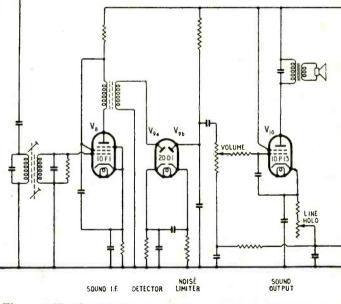
No continuous adjustment of picture width is provided, but a step control is arranged by means of a tapped deflector coil in conjunction with a series tapped choke.

A wooden cabinet is used, the loudspeaker grille being on one side of it. With the exception of the loudspeaker, which is mounted on the cabinet, everything is contained on one chassis. The back is held on by six screws. The chassis is held by four screws under the cabinet, access to two of which necessitates the removal of a wooden batten held in place by three further screws. The chassis can then be drawn out, the loudspeaker leads are long enough for this to be done without unsoldering them.

The Frame Linearity, since it affects picture height as well as linearity, must be adjusted in conjunction with Frame Amplitude. The adjustment is very easy, however, and very good linearity is obtainable.

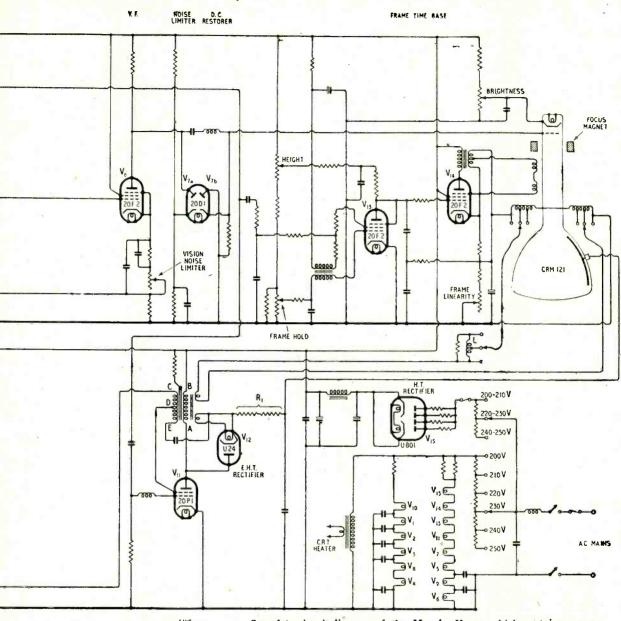
ever, and very good linearity is obtainable. The focus and picture centring adjustments are far from easy, for they are very interdependent. A good deal of experience is needed to obtain quickly a well-focused and properly positioned picture. However, the adjustments are stable and once the proper settings are found readjustment will probably be needed only at long intervals, for example when replacing the tube.

The Line Scan synchronizes well and locks rigidly. The frame scan does not lock nearly so solidly and the setting of the Frame Hold Control is more critical. The setting for good interlacing is very critical. The stability, however, is quite good, and once the control is properly set it should not need frequent readjustment.



The Sensitivity Control is a control of bias on the two r.f. stages and is pre-set by the dealer to suit the field strength existing in the district. The Contrast Control is a further gain control operating to vary the bias on the mixer. It is the panel control. It is somewhat unusual to have this as the main picture control with Brightness as a pre-set at the rear. The roles of these two controls are more commonly reversed.

The line-scan oscillator and e.h.t. circuits are unusual and interesting. A tetrode valve V_{11} is connected as an oscillator using the screen grid and anode as the operative electrodes, only the sync pulses being applied to the control grid. The anode winding is AB and the grid winding CD. The form is that of a Hartley oscillator but



LINE TIME BASE

Complete circuit diagram of the Murphy V 150, which contains many unconventional features (see text)

the constants are so chosen that there is a slow rise of current to form a substantially linear scan with a rapid fall for the fly-back.

The deflector coils are tapped to form a picturewidth control. A tapped coil L in series enables the total inductance on the transformer to be maintained constant for, as turns are reduced on the deflector coil, more turns can be introduced in the loading coil and vice versa. The free-running frequency of the time base is dependent on this total inductance and can be adjusted without much effect on picture width by adjusting the loading-coil turns only.

On fly-back, there is the usual positive pulse on the valve anode at A. There is also a negative pulse on the screen grid at D. This last is stepped up at E by the transformer action and the total voltage AE is applied through the rectifier V_{12} to C_1 , which becomes charged nearly to the peak value. During the following scan stroke V_{12} is non-conductive and E is near earth potential, so that C_1 discharges through R_1 to provide the tube current and keep C_2 charged. In this way an e.h.t. supply of about 6 kV is obtained.

A peculiarity of the circuit is that the screen of the line-scan oscillator is fed from the cathode of the sound output stage V_{10} . This valve is really used as a screen-feed resistor, its cathode resistor forming the Line-Hold Control, and the purpose of this arrangement is to minimize the effect of mainsvoltage variations on the frequency of the time-base. As the mean screen potential is close to earth nearly

the full h.t. supply voltage appears across this stabilizing valve, and it can also be used for the output stage of the sound receiver.

The reflex arrangements are quite simple. The picture signal required at the detector output is negative-going and the sync pulses positive. The signal developed on the cathode of the v.f. stage is the same and is applied to the sync diode V5b which conducts only on the sync pulses. Its output of positive-going pulses is applied through a filter to the i.f. grid circuit. The output of the stage is developed across a resistor in the anode circuit and applied through a differentiator to the line time base and through an integrator to the frame time base.

On test, the receiver gave a

very satisfactory performance, the picture being bright and stable. The brightness is adequate for daylight viewing but naturally the best results are secured when the room lighting is at a minimum. The controls are, on the whole, easy to adjust, and stable enough for readjustment to be rather a rare occurrence. As already mentioned, the frame-hold control is very critical for good interlacing, and it is unlikely that the man-in-the-street will be able to

set it properly. Once set, however, the interlace seems to hold well over long periods. The picture detail is good and the noise limiters function well. The wooden cabinet is $16\frac{1}{4}$ -in high by $16\frac{5}{8}$ -in deep, plus a 3-in extension at the rear covering the tube base. The width is greater at the front than at the rear, being 187in, as compared with 173in. The set Costs f_{54} including purchase tax, and is made by Murphy Radio, Welwyn Garden City, Herts.

MARINE RADIO JUBILEE

 F^{IFTY} years ago no British merchant ship was equipped with radio. When a ship left port she was lost sight of until she reached her first port of call. This continued until, on April 25, 1900, Marconi's Wireless Telegraph Co. formed a separate company-the Marconi International Marine Communication Co.-to cater for the radio needs of shipping.

The first ocean-going British merchant ship to be


fitted with Marconi wireless telegraphy apparatus for everyday use was the Lake Champlain, in 1901. The installation, similar to that shown in the photograph. included a 10-in induction coil-working off a 12-volt accumulator, a coherer receiver and a morse inker. The operator on the first voyage recalled some of the incidents in an article in Wireless World some years later.

High-lights in the progress of marine radio-the first

d.f. installation (1912) and the first marine radiotelephone (1920) -are recalled at the M.I.M.C. exhibition, about which details are given elsewhere in this issue, and in the book "Wireless at Sea—The First Fifty Years'' (15s), by H. E Hancock, published by the company to mark the Jubilee.

EDWARDIAN MARINE RADIO: A Marconi installation fitted in a liner in 1904. The cord-and-pulley device, actuated from a lever on the manipulating key base, was for changing the aerial from transmitter to receiver.





Standard Frequency Transmissions

National and International Problems in Establishing a Service

By A. GRAHAM THOMSON

THE need for an international service of standard frequency transmissions is becoming increasingly evident and its possibility has been brought considerably nearer by the experimental service from the Rugby station, which was started on February 1st this year (see p. 99 of March issue). It may be recalled that the National Physical

It may be recalled that the National Physical Laboratory used to transmit a very small programme of standard frequencies. With its larger resources the U.S. National Bureau of Standards was able to give more frequent transmissions; moreover, the development of its service was not interrupted by the war and its station, WWV, in Washington now transmits standard frequencies continuously. The National Physical Laboratory, on the other hand, was obliged to discontinue its standard frequency transmissions when war broke out.

After the war the need for resuming this service was established by a committee under the chairmanship of Dr. R. L. Smith-Rose. Rather than set up a large transmitting station at Teddington, the General Post Office was asked to assume technical responsibility for the transmissions. The frequencies used by the Rugby transmitter for the experimental service are 60 kc/s and 5 and 10 Mc/s.

The essential requirements of a standard-frequency service are that the transmission should be steady, constant, and capable of being measured with extreme accuracy. Since the transmitting and receiving stations may be situated in different countries there must be world-wide agreement on standards.

World Coverage

At the international conference held in Atlantic City in 1947 it was agreed that certain frequencies be reserved for standard frequency transmissions, namely 2.5, 5, 10, 15, 20 and 25 Mc/s. The American service is operating continuously on all these frequencies and its transmissions are available as a standard of reference to anyone who can receive them, the accuracy being guaranteed to one part in 10 million. At a conservative estimate this service covers an area extending for not more than 2,000 miles round Washington. To supplement this service an experimental station is being operated by the Bureau on the Island of Maui, Hawaii. It operates on 5, 10 and 15 Mc/s with the call WWVH.

Although Washington's signals can often be received in Britain, its reception is not always satisfactory, so that British establishments cannot rely on this service.

The new British service was introduced after consultation with various Commonwealth countries, notably Australia, New Zealand, Canada and South Africa, and discussions took place on the possibility of setting up a network of standard frequency transmitting stations throughout the world. The British service is intended to cover the whole of Western Europe and North Africa, as well as a large section of the Atlantic Ocean where it is required for the calibration of ships' receivers and transmitters. It is expected that South Africa and Australia will each establish similar services in due course, though no up-to-date information is available as to the progress of their plans.

It will be recalled that, as an interim measure, in 1948 the Department of Scientific and Industrial Research issued a list of B.B.C. and Post Office stations which in the normal course work on frequencies which are known and kept very constant. (See Wireless World, September, 1948, p. 322.)

Mutual Interference

Since only six channels have been made available for the transmission of standard frequencies, countries operating services of this nature will often be transmitting on the same frequencies. Should two or more stations be transmitting simultaneously, listeners would probably be unable to identify the service which they were receiving, and a certain amount of mutual interference might also result. It might therefore become necessary at a future date to draw up an international time-sharing plan.

To ascertain whether any serious difficulties of this nature were likely to be encountered, the National Physical Laboratory agreed with the American Bureau of Standards that an attempt should be made to find out to what extent the transmissions from Rugby on 5 and 10 Mc/s interfered with the Washington services on the same frequencies. For example, in the middle of the Atlantic, half-way between Rugby and Washington, the signals might be approximately equal in strength. It has to be discovered whether this will cause any confusion to ships' receiving stations. For international exchange purposes the National Physical Laboratory will measure Washington's signals at Teddington, so that they can be directly compared with those transmitted from Rugby.

The measurement of frequencies can now be undertaken with an accuracy even greater than that which astronomers have achieved in the measurement of time. The method adopted consists in timing the beat resulting from the comparison, for example, of a frequency of a million cycles per second with another of one million and one cycles per second, the resulting beat being 1 c/s. This beat can be counted and measured very accurately, thus giving the difference to one part in a million without any complicated calculations.

In practice, the operator wishing to measure a frequency sets up his receiver, compares the frequency of the signal received with that of a local standard which is known very accurately, and measures the resulting beat.

Broadcasting in America

Will Television Oust "Sound"? : AM/FM Controversy : Programme Problems

FROM AN AMERICAN CORRESPONDENT

A TYPICAL comment of the average American family owning a television set is: "We never turn on our radio in the evenings any more only sometimes during the day when there are no television programmes." How many such families are there? Industry sources estimate that at the end of last year 3,100,000 American families owned TV sets; 2.5 million of the sets having been sold in 1949. It is estimated that during this year sales will be 3.8 million. By 1954 it is anticipated that 19,100,000—0r 42 per cent—American families will have television sets.

Only a few years ago television was a novelty; now its programmes reach 57 cities and serve many of the most concentrated markets in the U.S. Television, therefore, is already a serious threat to other forms of mass entertainment.

Sound broadcasting is losing its audience, especially during the evening when the biggest shows are on the air on both radio and TV. A few big national advertisers put their big programmes on sound and vision networks simultaneously. Some are considering the abandonment of radio in favour of television. The prevailing view in the industry and in the Government is that television will supplant radio as the dominant broadcasting medium within five years. Hundreds of the 2,800 or more broadcasting stations now operating in the United States are expected to go off the air within three years.

How Did This Condition Arise?

The pat answer is that the public is fed up with radio and has seized upon TV as having more appeal. To understand this, it must be realized that to the American public not "vested interest" is sacred. The moment it has served its purpose it will be discarded, and something new built up to take its place.

For many years, American radio has failed to build up any important new programme ideas, or develop any important new talent. The blame for this must be shared by both the networks and advertisers. Networks were reluctant to spend large sums over a long period of time to build up audiences for new programmes or talent. Similarly, advertising sponsors, when they buy a show or some outstanding talent, want an established audience—just like the guaranteed circulation of a publication. The net result is that the same big-name artists and the same type of show are featured year after year.

It looked for a time as if FM might save sound broadcasting. During the war, FM transmitter manufacturers bombarded AM stations with a high-pressure sales drive to "order your FM transmitter now and be first with FM after the war." Many AM stations fell for the argument, but defensively.

After the war, FM stations blossomed fast. Then the receiver manufacturers had to be persuaded reluctantly—to produce FM and/or AM-FM receivers. For a time, the public caught on, and it looked as if FM might go places. This had AM stations and networks worried, for it was splitting their audience. They wanted to duplicate their programmes on both AM and FM. The musicians union said no. So the programmes for FM stations had to be provided separately—mostly with good music on transcriptions, a refreshing change.

A few regional FM networks, linked by coaxial cable and/or short-wave relays, made their appearance. It was then possible for FM listeners to realize the inherent quality of FM when live orchestras broadcast over the FM networks. But all this ended abruptly when the musicians' union lifted its ban on duplication. Immediately, FM stations began carrying the regular network programmes, which sounded no better over FM than they did over AM.

In any case, few receivers were capable of reproducing the full range of quality of which FM is capable. Few were equipped with automatic frequency control; so tuning an FM set was in most cases difficult to begin with, and then it had to be fiddled with as drift set in. The interference-free feature of FM carried little weight. There is little interference in the primary service area of an AM station. So public interest in FM died overnight. At a recent I.R.E. meeting in Syracuse, N.Y., the figures in the table were given which tell the story.

However, all is not well with TV broadcasters. Costs are terrific. It costs around \$500,000, on the average, to build a television station—about five times the cost of the average radio station. Then programmes cost several times as much as radio shows. The average half-hour TV network show, to reach the still relatively small TV audience, costs an advertising sponsor as much as \$14,000. Television networks also are expensive. A network as big as the present broadcasting networks would cost an estimated ten million dollars a year in rentals.

Receiver Sales-Dollar Volume Percentage.

			<mark>1947</mark>	1948	1949
TV	+ 8,0		8%	35%	80%
AM		· · ·	76%	46%	12%
FM			16%	19%	8%

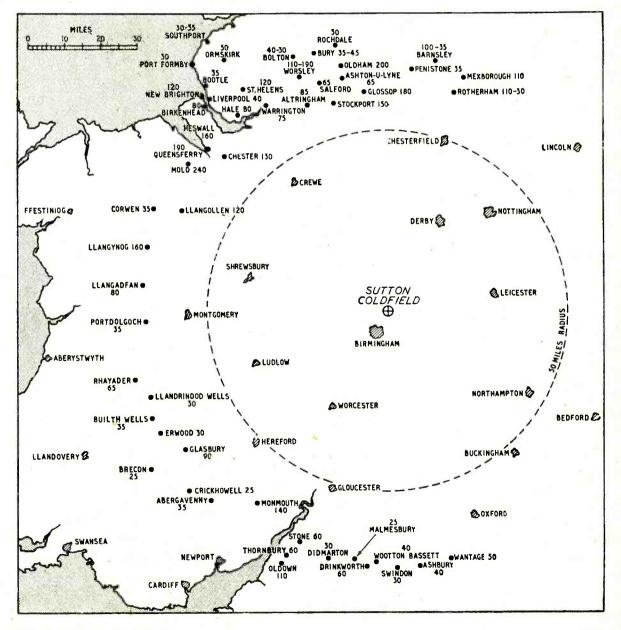
These high costs mean that the great majority of television broadcasters are incurring heavy losses. This brings up the question as to whether it will ever be possible to provide television facilities outside the big metropolitan areas. There are vast areas in the United States with very low population density, yet these people are clamouring to be served, and, in anticipation of TV, are not buying new broadcast receivers. But if television, like "sound" broadcasting, is to be supported wholly by advertising, the rates may be too high for the medium to be employed in any but concentrated market areas.

Fringe-Area Television (Continued)

More Measurements of Field Strength from Sutton Coldfield

THIS map presents data collected by Belling and Lee, Ltd., on the second half of a survey carried out on a radius of roughly 70 miles from the Midlands station at Sutton Coldfield. Readings obtained with a mobile field-strength measuring van on the first half of its tour were given in our last issue. Height of the four-element receiving aerial array used for the measurements was 40ft above ground level. Vision signal strengths are shown in microvolts per metre for the Midlands station.

At a few sites wide variations were met: these are indicated by minimum and maximum figures. At most sites a good picture was obtainable in the van from a representative commercial monitoring receiver fitted with a single-stage pre-amplifier when signal strength was 70 μ V/m or over. As might be expected, the greatest variations in strength shown on this map are in the hilly country of Wales. Remarkably good signals were recorded at Chester and in the surrounding area.



WORLD OF WIRELESS

International S-W Broadcasting * Set-

Makers' Report * New European Union *

Television Frequencies

High-Frequency Broadcasting

ON April 1 the International High-Frequency Broadcasting Conference, which has the formidable task of allocating frequencies (between 3.5 and 27.5 Mc/s) to the world's short-wave broadcasting stations, opens in Florence. This country's delegation will include representatives from the G.P.O., B B.C., and the Foreign Office.

B.B.C., and the Foreign Office. Although the bands available for high-frequency broadcasting were allocated at the Atlantic City Conference in 1947, it remains for a plan to be drawn up allocating the available frequencies within those bands to the countries using, or desirous of using, short-wave broadcasting. It was realized that the claims for

It was realized that the claims for channels—many times greater than the number available—could only be met by some stations using the same frequency on a time-sharing basis and others, suitably disposed geographically, sharing frequencies. A further point to be considered was that the usefulness of some frequencies depended on the sun-spot cycle.

At a conference held in Mexico from October, 1948 to April, 1949, and attended by representatives of 64 countries, a "basic plan" was drawn up for one phase of a sunspot cycle on a time-sharing and channel-sharing principle. From this plan has been prepared, by a specially appointed Technical Plan Committee, a number of what are called derivative plans. These have been submitted to all countries participating in the conference for comment, and it is to consider these plans and comments that the i-lorence conference has been called.

B.R.E.M.A. Report

WHILST a good deal of the 55-Radio Equipment Manufacturers' Association is domestic, in that it concerns only the members of the association, there are a number of points of general interest.

In the section outlining the more important matters dealt with by the Technical Committee, reference is made to the problems involved in selecting preferred vision and sound i.f.s for television receivers in order to get the best results from the B.B.C. 5-channel scheme. It is interesting to note, in view of the forthcoming short-wave broadcasting conference, that the B.B.C. has advised the association that it intends to make the fullest possible use of the 21-26 Mc/s band, and has recommended that receivers intended for export should cover this in addition to the lower bands down to 3.5 Mc/s. Various technical problems relat-

Various technical problems relating to standards for sound equipment have been examined during the year. One of them relates to the need for a method of making accurate and comparable acoustic measurements at a reasonable cost without resorting to the use of an expensive damped room or the free air method. Experiments on the use of acoustic ducts for testing loudspeaker units and microphones show that a degree of accuracy approaching that of a properly designed acoustically damped room are possible.

European Broàdcasting

THE Torquay conference, attended by representatives of broadcasting organizations of 23 countries, saw the birth of the European Broadcasting Union and the demise of the International Broadcasting Union (U.I.R.) founded in 1925. The new Union includes among its members the broadcasting organizations of all the Western European countries and those of Egypt, Greece, Morocco and Tunis, Lebanon, Syria, Turkey and Yugoslavia.

Since 1946 there have been two international broadcasting organizations in Europe, neither of which had sufficient backing to act as the continent's mouthpiece in broadcasting matters. With the withdrawal of eleven countries from the International Broadcasting Organization (O.I.R.) last November, it has moved its headquarters from Brussels to Prague.

The wavelength checking station at Brussels, which was set up by the U.I.R. and taken over by the O.I.R. after the war, will come under the control of the new Union.

Television Topics

T is understood that a decision has been made on the allocation of frequencies to the next two television transmitters to be completed. The North of England station at Holme Moss will operate on channel 2--vision 51.75 Mc/s, sound 48.25 Mc/s--and the Scottish transmitter at Larkhill on channel 3--vision 56.75 Mc/s, sound 53.25 Mc/s.

The change in picture aspect ratio from 5:4 to 4:3 announced in our last issue will be introduced by the B.B.C. on April 3rd. B R.E.M.A.

National Show

A LTHOUGH the Radio Industry Council had tentatively booked Olympia for a period in June in 1951-53 for the National Radio Exhibition, it has been decided that an autumn show is preferable. As it was impossible to secure a later date at Olympia, it has been decided to hold the shows at Earls Court in September.

The past sixteen radio shows (1926-39, 1947 and 1949) have been held at Olympia. The next exhibition, of course, will be at Castle Bronwich, Birmingham, from September 6 to 16, plans for which are



THE FIRST PRESIDENT of the European Broadcasting Union, Sir Ian Jacob, Director of Overseas Services, B.B.C. (centre), with, left to right, Sir Noel Ashbridge, F. C. McLean, H. Bishop and R. D. Marriott, B.B.C. delegates to the Torquay conference.

WIRELESS WORLD, APRIL 1950

.

now well advanced. Provision is made for 122 stands, a television studio and a communal television demonstration room. Individual demonstrations of television will be permitted on the stands, but there will not be a radio-frequency distribution system for broadcast receivers as was used at Radiolympia last year.

Physical Society's Show

A DMISSION to the annual exhibition of scientific instruments and apparatus organized by the Physical Society—which is being held at the Imperial College, South Kensington, from March 31 to April 5—is by ticket, valid for a specified session (either morning or afternoon) available from the Society, 1, Lowther Gardens, London, S.W.7.

Among the papers to be given during the exhibition are "Colour Vision and Colour Television," by Dr. W. D. Wright, at 6.15 p.m. on April 3.

R.E.C.M.F. Exhibition

THE seventh exhibition, of components, valves, materials and test gear, organized by the Radio and Electronic Component Manufacturers' Federation, opens at Grosvenor House, Park Lane, London, W.1, on April 17th. Admission to the show, which will be open from 10 to 6 for three days, is restricted to holders of invitation cards issued by the R.E.C.M.F., 22, Surrey Street, London, W.C.2. There will be 103 exhibitors.

Television by Relay

THE first television relay service for an area, as distinct from blocks of flats, is being installed in Gloucester by Link Sound and Vision, Ltd., formed jointly by Pye and Murphy for the provision of such services in "fringe areas" of television stations.

The system comprises a master receiving station picking up programmes from Sution Coldfield and redistributing them by wire to subscribers, who will also have the choice of four sound programmes. The charge—including the licence fee—is 7s 6d a week.

PERSONALITIES

Col. A. H. Read, O.B.E., has been appointed Director of Overseas Telecommunications (G.P.O.) in succession to H. Townsend who recently retired on his appointment as Assistant General Secretary of the International Telecommunication Union. Col. Read was G.P.O. Deputy Inspector of Wireless Telegraphy for fifteen years and Inspector for three years.

H. B. Rantzen, head of the Engineering Designs Department, B.B.C., has been appointed Director of Telecommunications Services with the United

WIRELESS WORLD, APRIL 1950

INTERIOR of Radio Luxembourg's new mobile recording van supplied by E.M.I. The two magnetic-tape recorders are in the centre ; left, is the disc recorder and play-back desk; ; and, rig'nt, the engineer's control panel.

Nations. He is to take up his new duties in New York at the end of March after 20 years with the B.B.C.

at the end of March after 20 years with the B.B.C. John B. McMilian, M.A., B.Sc., who has been with E.M. I. Institutes

who has been with E. M. I. Institutes since January, 1947, has been appointed to the new position of Director of College Studies with the Institute. Prior to joining E. M. I. he was with the R.A.F. Education Branch, where he specialized in teaching radio and radar. **P. T. V. Page**, B.Sc., has been appointed Director of Postal Studies with E.M.I. Institutes. He was for some time lecturer in electrical engineering at

P. T. V. Page, B.Sc., has been appointed Director of Postal Studies with E.M.I. Institutes. He was for some time lecturer in electrical engineering at the Military College of Science, Bury, and subsequently becane Officer Commanding. Heavy A.A. Workshop, R.E.M.E. (Canadian First Army) and later Technical Staff Officer on the German Control Commission. **H. G. Menage** has left R. A. Rothermel. Util and heat in control the complete sector.

H. G. Menage has left R. A. Rothermel, Ltd., and has joined the technical staff of E. Shipton & Co., Ltd., of Northwood Hills, Middlesex, where he is specializing in research and development work on Rochelle crystals.


is specializing in research and development work on Rochelle crystals. **E. R. A. Milne** has joined the staff of Fielden (Electronics), Ltd., as sales manager and will operate from their new works at Paston Road, Wythenshawe, Manchester. He was previously northern area technical representative for the Everett Edgcumbe Co. **C. T. Nuttall**, who for the past four years has been sales engineer in the Radio Division of T.C.C., has been appointed technical sales manager of British Mechanical Productions, Ltd.,

C. T. Nuttall, who for the past four years has been sales engineer in the Radio Division of T.C.C., has been appointed technical sales manager of British Mechanical Productions, Ltd., and the General Accessories Co., Ltd., who, respectively, manufacture and market Clix components. Prior to joining T.C.C. he was with the Gramophone Company.

B. A. Pettit, who has been with the British Radio Equipment Manufacturers' Association for about four years as a technical assistant, has joined Plessey's as technical representative in their sales organization.

IN BRIEF

South African Television.—Marconi's and Cinema Television are joining forces to present a television demonstration to visitors to the Rand Agricultural Show to be held in Johannesburg from April rst to 10th. The demonstration, which is being organized in co-operation with the South African Broadcasting Corporation, will include projection television using a full-size cinema screen as well as reception on domestic Bush receivers.



A record monthly increase of 45,800 television licences in the United Kingdom was reached in January. This brought the total to 285,500 at the end of the month. There was a decrease of 17,400 in the number of "sound" licences in force. The total number of sound and vision licences was 12,209,700.

Exports.—Figures issued by the Board of Trade reveal that the number of domestic receivers exported last year was 295.036 compared with 308.224 and 400.508 in 1948 and 1947 respectively. The only countries to which the export of sets increased were South Africa, India, Malaya and Egypt. There was a reduction in the number of valves and cathode-ray tubes exported—5,197.831 compared with 5,623,637 the previous year. The 1947 figure, however, was 4,447,167. The value of transmitting equipment exported increased from $f_2,720,156$ in 1948 to $f_{3,150,656}$ last year. The 1947 figure was $f_{1,441,962}$.

National Field Day.—The R.S.G.B. is organizing a National Field Day for the 24 hours from 1600 G.M.T. on June 3rd. Stations will operate in the 1.8, 3.5, 7 or 14MC/s bands. The rules for the contest are given in the February issue of the *R.S.G.B. Bulletin*.

Electronic Control of industrial equipment will be covered by the paper on "Control of Electric Power and Sequence Flow in Material Handling," by J. O. Knowles, M.A., to be given during the convention which is to be held concurrently with the second Mechanical Handling Exhibition at Olympia from June 6th to 17th. The exhibition and convention are being organized by our associate journal Mechanical Handling.

Dutch Television.—It is understood that the experimental television transmissions which have been continuing for some months from the Philips station on 567 lines are in future to be radiated on 625 lines. A correspondent informs us that about 90 per cent of the 400-odd receivers in use in the Netherlands are amateur constructed

Navigation.—An exhibition entitled "Navigation Through The Ages," prepared by the British Council in conjunction with the Institute of Navigation, opened in Oslo on March 15th. The exhibition, which closes on April 4th, includes photographs and diagrams of the Liverpool Harbour radar, a complete ship-borne radar in-stallation and other radio-navigational aids.

McMichael Radio are exhibiting a 12valve radiogramophone on the motor vacht Northwind which, with a display of British products on board, is leaving on March 30th for a three-month goodwill trade mission to some twelve Mediterranean ports including Tangier, Cyprus, Athens, Alexandria and Haifa.

Marconi Marine Jubilee .- A series of warconi Marine Jublice, A scries of events has been arranged by the Marconi International Marine Com-munication Co. to mark the 50th anni-versary of its formation—April 25th, 1900. An exhibition is being held at the Baltic Exchange, London, F.C., until Acaril 4th Admission is by in until April 4th. Admission is by in-vitation cards which have been supplied to shipping interests, societies and many manufacturers. The develop-ment of Marine wireless is depicted by replicas of ships' radio cabins for each decade from 1900. A luncheon for Marconi veterans has been arranged for \pril 1st.

Foire de Paris .- Some thirty of the 225 French radio manufacturers ex-hibiting at the Paris international trade fair (May 13th-29th) will be showing 819-line television receivers.

American Television Stations totalled int at the end of January. The pic-torial list of tuning signals of 77 U.S. television stations recently published in *Radio-Electronics*, to which we referred in our February issue, was a little misleading. We commented on the fact that about 50% were purely pictorial giving no facility for receiver adjust-ment. We are informed that all U.S. stations transmit standard test patterns as well as a pictorial identification signal. The published list included a selection of both.

Argentina.—Two 100-kW medium-wave broadcasting transmitters have been ordered by the Argentine Govern-ment from Marconi's for installation at Gral Pacheco, some 15 miles from Buenos Aires.

Norway's most northerly broadcasting station at Vadso, Finnmark, which was destroyed during the German occupation, has been rebuilt and a 20-kW transmitter has been installed $_{20}$ -kW transmitter has been installed by Standard Telephones and Cables for the Norwegian broadcasting authorities. Since the end of the war a temporary 1-kW transmitter has been operating on 347 kc/s. The new trans-mitter is operating on 701 kc/s under the Copenhagen plan. Owing to its situation within the Arctic Circle, special attention had to be given to the thermal insulation of the building and the air from the valve-cooling plant is used to heat the building. Tenders for the supply of a quantity

Tenders for the supply of a quantity of telecommunications equipment are being sought by the Greek Ministry of Posts, Telegraphs and Telephones. Among the purely radio items are:-equipment for radio links to the U.S.A. and the U.K. and for inter-island multi-channel radio networks. The specification can be inspected at the Commercial Relations and Exports Department, Board of Trade, Room 1080, Thames House North, Millbank, London, S.W.r (Reference CRE(IB)43990/50). Closing date for tenders is April 25th. Decca Radar.-To enable demonstra-tions of equipment to be given and to provide instructional facilities for ships' officers, the Decca Navigator Co. has installed Decca ship's radar equipment on the Woodside Landing Stage, Birkenhead. The chairman of the company recently stated that it was proposed to form a separate company to handle the radar equipment.

Pickup Repairs.—We understand that Martin Slater Radio, 42, Broad-wick Street, London, W.I, have stocks of spares and replacement parts for "Lexington" moving-coil pickups, and are in a position to undertake repairs.

"View Master" Pre-amplifier."-A constructional chart for an r.f. unit for addition to the "View Master" television receiver is now issued at 15 Id by post from the office of the sponsors at 10, Norfolk Street, London, W.C.2.

R.F. Heating .- The correct title of **R.F. Heating.**—The correct title of L. Hartshorn's book reviewed on page 98 of our last month's issue is "Radio Frequency Heating." This error is particularly to be regretted, as "High Frequency Heating," the title incor-rectly attributed to the book, is a needlessly vague and ambiguous description, all too widely used, that is deplored by Wireless World.

R.C.A.-The office of R.C.A. Photophone, which is an associate company of the Radio Corporation of America, has been transferred from 43, Berkeley Square, London, W.1, to 36, Wood-stock Grove, Shepherd's Bush, London, W.12 (Tel.: Shepherd's Bush 1200). Information on R.C.A. radio equipment and valves is obtainable from this address.

Hazlehurst Designs, Ltd., have moved from 186, Brompton Road, London, S.W.3, to 34, Pottery Lane, London, W.11 (Tel.: Park 6955).

Aeradio .--- The address of International Aeradio, Ltd., is 40 Park Street, London, W.I, and not Parker Street as stated last month.

MEETINGS

Institution of Electrical Engineers

Institution of Electrical Engineers Radio Section.—"A Review of Some Television Pick-up Tubes," by J. D. McGee, M.Sc., Ph.D., and "The De-sign of a Television Camera Channel for Use with the C.P.S. Emitron," by E. L. C. White, M.A., Ph.D., and M. G. Harker, B.Sc. (Eng.) on April 12th.

Discussion on "The Relation Between Production, Operation and Main-tenance of Service Radio Equipment,"

opened by D. H. Hughes on April 24th. Both meetings will be held at 5.30 at the I.E.E., Savoy Place, London, W.C.2.

Cambridge Radio Group. — "The Structure, Electrical Properties and Applications of the Barium-Titanate Class of Ceramic Materials," by Prof. Willis Jackson, D.Sc., D.Phil., at 8.15 on April 18th, at the Cavendish Laboratory. Cambridge Radio Group. - "The

North - Eastern Radio Group,— "Radar Automatic Tracking," by F. J. V. Ritson, B.Sc., at 6.15, on April 3rd, at King's College, Newcastle-on-

Scottish Centre.—Faraday lecture on "Radar," by R. A. Smith, M.A., Ph.D., at 7.0 on April 18th, at the Royal Technical College, Glasgow.

South Midland Radio Group. "Energy Conversion Devices for Electrical and Electronic Measurement of Non-Electrical Quantities," by J. C. Finlay, at 6.0 on April 27th, at the James Watt Memorial Institute, Great Charles Street, Birmingham.

British Institution of Radio Engineers London.---"U.H.F. Propagation and Characteristics," by D. W. Heightman, at 6.30 on April 20th, at the London School of Hygiene and Tropical Medi-cine, Keppel Street, W.C.I. West Midlands Section. -- "Inter-modulation Analysis," by C. R. Amey at 7.0 on April 20th, at the Wolver-hampton and Staffordshire Technical College, Wulfruna Street, Wolverhamp-ton. ton.

Scottish Section.—" Electrical Mea-surements," by F. M. Bruce, M.Sc., Ph.D., at 6.45 on April 6th, at the Institution of Engineers and Shipbuilders, Glasgow. (Joint meeting with the Institute of Physics.)

Television Society

London Meeting. — "Television Transmission over Telephone Lines," by T. Kilvington, B.Sc. (Eng.), at 7.0 on April 14th, at the Cinema Exhibitors' Association, 164 Shaftesbury Avenue, London, W.C.2. Leicoster Centre. — "Large Screen Television Projection Unit," lecture

and demonstration by member of staff of Mullard's at 7.0 on April 5th, in Room 104, at the College of Art and Technology, Leicester.

Institution of Electronics North-West Branch.—" Cathode-Ray Tubes for Television," by J. A. Darby-shire, M.Sc., Ph.D., at 6.30 on April 18th, in the Reynolds Hall, College of Technology, Manchester.

British Sound Recording Association London. — "Practical Microgroove Recording and Reproduction," by A. R. Sugden and R. W. Lowden, at 7.0 on April 21st, at the Royal Society of Arts, John Adam Street, London, W.C.2.

Society of Relay Engineers

"Radio Communication at Very-High Frequencies," by J. R. Brinkley (Pye, Ltd.), at 2.30 on April 25th, at the Royal Society of Arts, John Adam Street, London, W.C.2, preceded by the 6th annual general meeting of the Content of the conference Society at 11.30, in the Conference Room, Aldwych House, Aldwych, Lon-don, W.C.2.

Guild of Radio Service Engineers Edinburgh Branch.—" Radio Valve Development," by C. H. Gardner (Mul-lard Electronic Products) at 7.30 on April 20th, at Unity House, 4 Hillside Crescent, Edinburgh.

Radio Society of Great Britain London.—" Radio Interference Sup-pressors," by H. Andrews, B.Sc., at 6.30, on March 31st. "Mobile V.H.F. Equipment," by L. P. Brielden, Gurg Leid, at 6.30 up

J. R. Brinkley (Pye, Ltd.), at 6.30 on April 28th.

Both meetings will be held at the I.E.E., Savoy Place, London, W.C.2.

I.E.E., Savoy Place, London, W.C.2. Hull Electronic Engineering Society "Distortion," by W. S. Milner, M.Eng, at 7.30 on March 31st. "Electronic Servo-Control for In-dustry," by S. H. Dale (G.E.C.), at 7.30 on April 14th. Both meetings of the Society will be held at the Electricity Showrooms, Ferensway, Hull.

Iron-Cored Inductance

Before Using Read Instructions (if Any) on the Label

By "CATHODE RAY"

F you are very precise you will of course object to the title. I know that inductance is only what is called a concept, and can no more be ironcored than can a production target or the equator. The full title (to which the Editor would object) is "The Meaning of the Term 'Inductance' (or, more strictly, 'Self-Inductance') as Applied to Inductors with Ferromagnetic Cores." For example, when a certain iron-cored coil is said to have an inductance of 20 henrys, what is meant? And if the purchaser measures it and finds it to be 10 henrys, ought he to have his money back?

First, a quick "recap" on the meaning of inductance in general. When a current flows in any circuit it sets up a magnetic field. A coil (or inductor) is just a piece of circuit so arranged that the magnetic field is much more concentrated than it would be if the wire were stretched out straight; but what is said here about coils applies in some degree to every part of a circuit. The magnetic field causes so-called magnetic flux—much more of it where the space is filled with iron than where it is air or other nonmagnetic materials.

If the current varies, the amount of flux varies. A circuit linked with a varying magnetic flux has an e.m.f. induced in it. So, when the current in a circuit varies, the variation sets up an e.m.f. in it. And this e.m.f. invariably acts in the direction tending to oppose the current variation that caused it. Circuits in which a relatively large e.m.f. is induced by current changing at a given rate are said to have a large inductance. Obviously such circuits need a correspondingly large e.m.f. to be applied to them to force the current to change at that rate; in other words, they show a strong preference for the current to stay as it is. The number of volts induced in a circuit when the current in it is varying at the rate of one ampere per second is said to be its inductance in henrys. (If it were due to current varying in another circuit, it would be distinguished by calling it the mutual inductance between the two circuits.)

The point I want to focus attention on is that the induced e.m.f. is caused by the variation of magnetic flux, and only indirectly by the current. In fact, the e.m.f. would be induced just the same if the flux variation were produced by waving a permanent magnet about, with no current at all. (Come-off-it Charlie will of course point out that permanent magnetism is believed to be due to molecular movements of electrons, which should be reckoned as electric currents; but we need not follow that red herring.) If the flux were in exact proportion to the current, as it is in circuits where iron (etc.) is kept well away, there would not be the same point in distinguishing between flux variation and current variation. It is because iron "multiplies" the magnetic flux, and the multiplying factor (or permeability, μ)

WIRELESS WORLD, APRIL 1950

itself varies, that complications arise in the meaning of the word "inductance."

They are rather similar to the complications that arise in the meaning of "resistance" when that word is applied to rectifiers and valves and other circuit parts in which the current is not always exactly proportional to the voltage. But unfortunately inductance is more complicated still. However, it may be instructive to begin with resistance.

Fig. I is a typical current-voltage graph of an ordinary resistor—a straight line passing through the origin. So the resistance, V/I, is always the same whatever values of V and corresponding I on the graph are used for calculating it. The resistance is constant and the graph is described as linear.

Fig. 2 is a typical anode-current—anode-voltage graph of a valve, and is markedly non-linear. Its resistance, reckoned as V_a/I_a , obviously depends very largely on the particular point selected on the graph. At point A, V_a and I_a are IOV and 5 mA respectively, so the resistance is 2,000 Ω ; at B, they are IOV and IOMA, so the resistance is IO,000 Ω . Neither of these values is what is wanted for judging the effectiveness of the valve for signal handling. If the signal causes V_a to vary IOV above and below point B, I_a varies only 0.01 mA above and below the same point, and on this basis the resistance is I,000,000 Ω . As we all know, resistance in this sense—the "a.c." resistance

Fig. 1. Graph of an ordinary linear resistance.

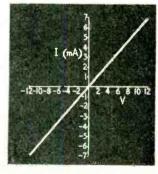
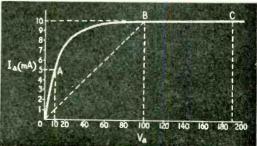


Fig. 2. Graph of non - linear resistance $(V_a/I_a \text{ curve of} a \text{ typical pentode})$.



----is represented by the slope of such a graph turned on its side. From such a viewpoint the slope at B is very steep, indicating the high resistance we have just calculated; whereas the more gradual slope of a line drawn from B to O represents the "d.c." resistance, $10,000\Omega$.

An important point about the a.c. resistance is that it depends on the assumption that the portion of graph swept over by the signal voltage is straight. If the graph is in fact curved at the point concerned, the calculation only makes sense by supposing that the signal voltage is infinitesimal. (As a matter of fact, one *can* give a meaning to resistance as applied to a non-linear circuit element, by using the familiar formula

watts = $\frac{(volts)^2}{ohms}$

or, in tidier form, $R = V^2 / P$, where V is the r.m.s. voltage and P the power in watts; but it involves the waveform of V and the impedance of the rest of the circuit and leads to incredible difficulties in calculation.)

For instance, if the peak signal amplitude from point B happened to be 90 V, so as to involve the portion of graph stretching from A to C, it would be very difficult to say what the a.c. resistance of the valve was. It would *not* be correct to calculate it from the slope of the straight line joining A to C; that is to say, by dividing 180 by 5.1.

And that is just the sort of difficulty one is up against with iron-cored coils.

The Make-up of Inductance

Let us first see how the inductance of a linear (aircore) coil is made up, for comparison with Fig. I. Inductance is defined in terms of the back-voltage induced when the current is changing at the rate of one ampere per second, though as we have noted it is the rate at which the magnetic flux linked with the circuit is changing that is really responsible. Current is only brought into it because in practice it is more likely to be measurable than the number of flux linkages it sets up. But seeing that just now we are trying to get at the roots of the affair we must not overlook any of the middlemen in the transaction.

Magnetic flux—the total flux, not its density—is often reckoned in lines (also called maxwells), but the up-to-date unit consists of 100 million (10⁸) lines,

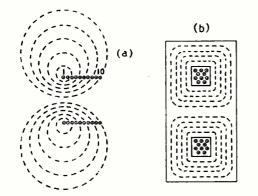


Fig. 3. In a single-layer air-core coil (a) much of the flux due to current in one turn fails to link with other turns. Most of this complication is avoided by using a continuous iron core (b).

and is called the weber. The advantage of the weber is that it belongs to the same practical system of units as volts and amps and henrys, so that one gets the very easy rule that changing the flux linked with one turn of wire at the rate of one weber per second induces an e.m.f. of one volt. If 100 turns are linked with the same flux, each turn has one volt induced in it, giving a total for the whole coil of 100 volts; just as if the coil consisted of one turn with the flux linking it changing at the rate of 100 webers per That is why it is flux-linkages that must be second. counted, and is one reason why a high inductance results from using many turns. The other reason is that more turns give more flux for a given currentand current is the basis for reckoning inductance. So if the one weber of flux were produced by one amp flowing through one turn, the inductance of the turn would be one henry; one hundred turns carrying the same current would cause 100 webers of flux, and assuming all of it linked all the turns there would be 10,000 flux linkages per amp and so the inductance of the coil would be 10,000 henrys.

These are not very likely figures in practice, but they are easy ones for making clear why inductance is proportional to the square of the number of turns. Another thing that is not quite practical about this example is the assumption that all the flux links every turn in the coil. In Fig. 3 (a), which is supposed to be a cross-section of a single-layer coil, a few of the imaginary flux lines due to the current in turn I have been dotted in, and it is clear that only a small proportion of them link turn 10. The inductance of a coil like this would be a good deal less than turns-squared times the inductance of one turn. It could be brought nearer to it by winding the turns closer together, and much nearer still by providing an easy path for the flux by giving the coil an iron core, as in Fig. 3 (b). The rise of inductance due to more complete flux linkage would of course be in addition to the very large increase likely to be obtained by the flux-multiplying effect, or permeability, of the iron core.

Just as the calculation or measurement of resistance in its simple or Ohm's-Law sense depends on the current through it being strictly proportional to the voltage, as in Fig. 1, so our definition of inductance assumes that the flux is strictly proportional to the And so it is, except when core materials current. having permeabilities substantially greater than 1 are These materials-principally iron, but also used. various alloys-are distinguished by the name "ferromagnetic." Corresponding to the graph needed to show the relationship between current and voltage in a circuit element where it is non-linear (e.g., Fig 2) is the B-H graph of a ferromagnetic material. B is the flux density, which (sticking to the same system of units) is given in webers per square metre crosssection of flux path; and H is the magnetizing force, in ampere-turns per metre length of flux path. The permeability, μ , is simply B/H. The only snag about using these units is when it comes to permeability, the figure for vacuum (and nearly the same for all except ferromagnetic materials) being $4\pi/10^7$, instead of I as in the older system of units. In practice one works most of the time in relative permeabilities, which are the same as the old permeabilities. It is only in the actual equation $\mu = B/H$ that the awkward figure has to be used in order to keep the units right.

Now although valve curves display a great variety

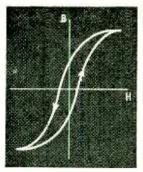




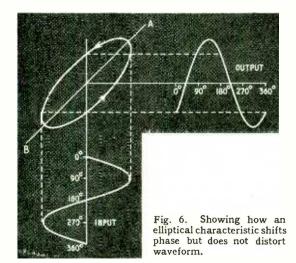
Fig. 4. Typical B_iH curve for iron, using a.c. of a fixed amplitude.

Fig. 5. (Right) Each value of a.c. amplitude gives a different B/H loop.

of non-linearity, at least they are normally the same coming and going. If one plotted the curve in Fig. 2 by increasing V_a and noting the corresponding values of I_a , the result should be the same as if one had started from the top and worked down to zero. If it were not so, it would be a sign that either something had been wrong with the valve at the start, or it had been made wrong by applying excessive voltages or currents. But unfortunately the B-H plots always depend on whether the magnetism is going up or coming down. In other words, B (and therefore μ) depends not only on the value of H now but also on what it was before.

but also on what it was before. I say "unfortunately," in connection with inductance; of course it is very fortunate in other ways because it makes permanent magnets possible. They depend on the fact that when H has been raised to a suitably large value there is still a good deal of B left after H has been brought back to zero.

If one starts with a completely unmagnetized core (B=o), and begins to pass current through the coil (increasing II), the B increases in a manner not unlike the current in a pentode valve (Fig. 2). But when H is reduced again, the downcoming curve is to the left of the upgoing one. After the core has been taken through a number of complete cycles of equal positive and negative H, the upgoing and downcoming parts of the curve are the same every



WIRELESS WORLD, APRIL 1950 .

time (Fig. 4). That certainly simplifies matters a bit; but to cover other maximum values of H it is necessary to draw a whole series of these loops, as in Fig. 5. Obviously just knowing the value of H is not nearly enough to fix the value of B. With H=0 (magnetizing current cut off), B might be anything between a large positive and a large negative flux density.

However, what we are concerned with just now is the bearing of all this on inductance. Seeing that H is in ampere-turns per metre we can say that it is directly proportional to the current. So varying the current at, say I amperes per second varies H at a definite knowable rate. The trouble is that the corresponding rate of B variation depends on whereabouts on the B-H loop H is varying. Although B-H curves have as much variety of shape as valve curves, they are all more or less curved; so one is up against the same difficulty in determining the inductance as in determining the resistance of a valve. More difficulty, in fact, because with valve curves there is at least a definite I_a corresponding to each V_a (other things being constant). As with valve curves, the only reasonably calculable condition is when the range of variation is confined to a part of the curves that is tolerably straight. Looking at Fig. 5 (which is fairly typical) the prospect might not seem very bright. With even the smallest H variation, the graph opens out into a loop. Nor must it be supposed that by starting at a point such as p one could work up and down between q and r, as one could on a valve curve. The B-H curve would open out into a little local loop, which would slope less steeply than the line qr.

On the other hand, it is not as bad as it may look, because until the range of H is made so large as to cause the loops to bend over noticeably (due to "saturation"), they are roughly elliptical in shape. Now if you start with a sine-wave input, as in Fig. 6, and trace the output corresponding to it, via an elliptical characteristic curve, you will find that the output waveform is quite undistorted, just as if the characteristic had been perfectly linear, the only effect of the opening-out being to shift its phase. In so far as B-H loops resemble ellipses, then, they do not distort the waveform; the effect is to shift the phase of the induced voltage in such a way as to introduce resistance into the circuit as well as inductance. In any case, the sort of iron chosen for use in chokes, transformers, and other components in which the inductance matters, generally has a very thin loop; so the "up-and-down" effect is not always so pronounced as in Fig. 5.

Complications

In Fig. 6 the amplitude of the output is the same as would be obtained from that input if the characteristic had been a straight line (AB) having the same slope as the ellipse. In the same way, the inductance can be reckoned from the B-H curve by taking account of the slope of the loop. This is all right so long as the shape of the loop is not too unlike an ellipse; but when it bends over at the ends the waveform of the induced voltage is no longer the same as that of the current. What this means in practice is that if the a.c. passed through an iron-cored coil is so large as to saturate the core at the current peaks, there will be distortion. Not only so, but (as we found with the resistance of a non-linear compoO

nent) it becomes a very difficult matter to say what the inductance is; impossible, if one doesn't have details of the rest of the circuit. For one thing, the amplitudes of the harmonics resulting from the distortion depend on the impedance of the whole circuit to the harmonic frequencies. The straight line joining the tips of the loop is not necessarily a good approximation. So, for what remains, we shall be assuming that the loops are reasonably elliptical.

Calculating the inductance of an iron-cored coil is a complicated enough matter, even when one can make this assumption, because the cross-sectional area of the core is unlikely to remain the same throughout, and it is very difficult to decide how much flux passes through the surrounding air ("leakage flux"), and the smallest air-gap in the flux path may need more magnetizing force than the whole of the iron part. So the following example is of purely theoretical interest, merely to link up the information given in the B-H curve with the definition of inductance.

Suppose a coil has 500 turns and carries a peak current of 25 mA, and the size of the core is such that the average length of the flux lines is 10 inches (say 0.25 metre) and its cross-section is 1.5 square inches (say 0.001 square metre). Then the number of ampere-turns is $0.025 \times 500 = 12.5$; and H, the ampere-turns per metre, 12.5/0.25 = 50. The B-H curve shows, say, that the B corresponding to this peak H is 0.2 weber per square metre. So the total flux is 0.2×0.001 = 0.0002 weber. The flux linkages or flux-turns therefore amount to $0.0002 \times 500 = 0.1$, set up by 0.025 amp. If this current were changing at the rate of I ampere per second the flux linkages would change at 0.1/0.025=4 weber-turns per second ; so the inductance is 4 henrys.

If the peak current were much higher, so that the B-H curve bent over towards saturation, the slope of the curve would be less, B would not go up in the same proportion, and the inductance would be less. If it were not for this non-linearity, there would be no need to know the current in order to calculate the inductance. But with an iron core the inductance at first increases as the alternating current is increased from a very small value; but soon it starts to decrease, and falls off continuously as the current rises towards saturation values. And while this is happening the inductance not only falls off but becomes rather indefinite, depending on waveform and circuit conditions. If you try to measure it, you get different answers according to the method




Fig. 7. Graph corresponding to the magnetization of iron by d.c. plus a relatively small a.c. employed. So it is no use claiming that the accuracy is 0.1%, even if you have a very nice bridge!

One more aspect of the matter remains: I mentioned that the effective slope of the B-H curve with H varying between the limits marked out by the points qr in Fig. 5 is not what it might seem to be from the diagram. What does happen is shown in Fig. 7. If d.c. is passed through the coil so as to magnetize the core with a force equal to H₁, B will rise by some such curve as that shown, to p. If now a small a.c. is superimposed, the core will work round a little loop qr, having a slope considerably less than that of the main curve at p. In other words, the a.c. inductance is less than one would expect.

If now the d.c. is increased, the main curve tends to flatten out, and the little loop does so too. Increasing the d.c. reduces the a.c. inductance. With a given d.c., the a.c. inductance also depends to some extent on the amplitude of the a.c., for reasons already considered. And for reasons not considered, the inductance falls off if the frequency is made very high. So the isolated statement that the inductance of an iron-cored coil is, say, 20 henrys, doesn't mean very much. And it is quite pointless to attempt to measure it with extreme accuracy, unless all the conditions are very precisely known and specified.

French Scientific Instruments

Electronics at the Science Museum Exhibition

W1TH the object of stimulating closer relations between scientific workers in Britain and France. an exhibition of French scientific instruments was held at the Science Museum from 9th to 26th February last. The exhibition was representative of all branches of physical measurement and included a wide range of electronic instruments.

The Centre Nationale de la Recherce Scientifique showed an interesting four-channel electronic switch for the simultaneous display on a cathode-ray tube of coincident phenomena; e.g., measurement of vibration at several points in a structure, sound intensity measurements in rooms, encelphalography, etc. The four voltages are chopped at 34 kc/s and sample pulses are selected with phase differences of 90 degrees from the four arms of a Maxwell bridge each with its associated amplifier. The audio-frequency range available is 0-6,000 c/s. Also shown on this stand were a cathode-ray recording phasemeter and a single-valve RC generator for low frequencies (0-30 c/s).

Sensitive direct-reading instruments for measuring magnetic fields were included in the exhibit of the Office National d'Etudes et de Recherches Aéronautiques. The primary of a small transformer with high-permeability core material is supplied with sinusoidal current of audio frequency. In the presence of a superimposed unidirectional field, the output contains even harmonics, the strength of which is proportional to the field. The second harmonic is filtered, rectified and applied to a pointer meter calibrated in millioersteds. In one instrument there are five ranges of o to 10 up to 0 to 1,000 millioersteds, and compensation is provided for ambient field. Another instrument is designed to explore remanent magnetism in ferromagnetic structures and has a centre zero indicating the direction as well as the strength of the field.

The Commissariat a l'Energie Atomique showed a wide range of stabilized high-voltage supplies, low-noise amplifiers, pulse scalers and counters and radiation monitors.

Deflector Coil Characteristics

2. Characteristics of Line Coils

By W. T. COCKING, M.I.E.E.

A S an indication of the order of magnitude of the LI² figures to be expected of deflector coils Table I shows figures for a number of coils designed for radar use. They have been collected from various sources and reduced to the form of expression adopted in this article. They are not strictly indicative of the relative merits of the different type of deflector coil, for the coils are of varying physical dimensions; in particular, there is considerable variation in their lengths and inside diameters.

The LI² figures vary from 1.1 for a ring-type iron-circuit built of slotted laminations to 5.2 for an air-core coil. To supplement these figures and give them some practical meaning, the ring-type coil used in the *Wireless World* Television Receiver has LI² = 2.6. In addition, the smallest LI² theoretically possible is about 0.5. Table 1 shows that a figure of 1.1 is a practical possibility. One can hardly expect to be able to approach the theoretical minimum very closely but a figure around 0.75 might not be impossible.

The importance of this may be judged when it is said that the power input to the output stage of the *Wireless World* Television Receiver is 45 W (94 mA at 480 V). A reduction of Ll² from 2.6 to 1.1 would reduce this to 18.3 W, assuming the valve efficiency to be unaltered, which is not necessarily true. An Ll² figure of 0.75 would mean a power input of only 13 W. These figures include transformer losses and might be further reduced by improvement in this component.

Theoretical considerations indicate that to improve efficiency it is necessary to shorten the end connections as much as possible and to minimize the

	Table 1		1	
Coil	LI ² (mH, A ²)	<mark>R/L</mark> (Ω, mH)	RI ² (mH, A ²)	
I. Air core	2.7	4.2	11.3	
2. Air core	3.4	1.8	6.12	
3. Air core	5.2	1.5	7.8	
4. Circular iron core	2.1	1.2	2.52	
5. Ditto, with ex-	1			
ternal screen	1.35			
6. Circular iron ring	1.9	2.1	4	
7. Slotted circular iron ring	1.1	1.6	1.76	
8. Square iron core	3	1.2	3.6	
9 Square iron core	4.6	0.39	1.8	

internal dimensions of the iron ring. Very little information is available about the extent to which efficiency is affected by changes in the dimensions, however, and in order to gather some information about this the writer carried out a series of experiments.

A set of bent-up end coils was made in which the side wires each occupied 45° around the circumference of a circle, so that the eight sides of the two line and two frame coils filled the circumference. The outside diameter was made 42 mm so that tests could be made with a standard iron "ring" The coils were assembled around a lamination. very thin-walled paper tube of 36-mm inside dia-This represents the minimum practical meter diameter. The overall length of the assembly was 53 mm and the length inside the bent-up ends of the frame coils was 32 mm. The ends themselves were made of minimum length, the inside wires of the line coils lying directly on the assembly tube. The ends of the frame coils were necessarily longer for they had to pass over the side wires of the line coils.

The coils were wound to shape in a special former,

	Table	2
-		

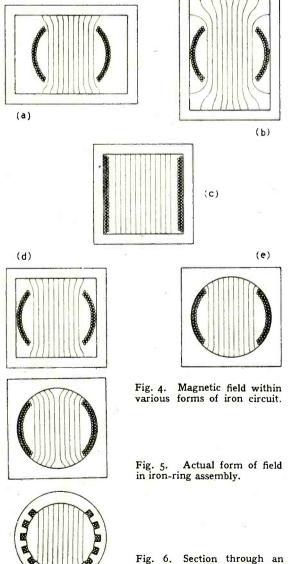
Ring	և (mH)	LI ² (mH, A ²)	R/L (Ω, mH)	(Ω, A^2)
None (i.e., air core)	6.1	2,1	2.69	5.65
2. 1-in stack of 0.014-in laminations : 42-mm internal diameter	9.1	1.06	1.8	1.91
rest spaced in 5 groups to lin	8.9	1.14	1.84	2.1
 Three flat strips 2³/₄in by 15/16in bent round and overlapped Single layer No. 24 galvanized-iron wire 1¹/₄-in long 	7.8 7.1	1.34 1,55	$\frac{2.1}{2.31}$	$\frac{2.81}{3.58}$
 Stack of L-laminations in 7 groups spaced 1/16 in to 1 in total length, forming square window of 42-mm side	8.1 7.3	1,11 1.26	$\frac{2.02}{2.3}$	2.25 2.9
As 6, but rectangular window 42×68 mm : (a) long side horizontal (b) short side horizontal	8.0 7.2	1.24 1.47	2.05 2.27	2.54 3.33

deasured characteristics of bent-up end coils at line frequency with various iron rings.

the wire size being changed twice in the line coils and once in the frame to obtain a grading of the turns density and a more uniform field. The line coils had 180 turns each and the frame 200.

The results obtained with the line coils of this assembly are given in Table 2. With no iron, ring 1, the Ll^2 figure is 2.1. This is considerably better than the air-core coils of Table 1 and is to be attributed to the smaller dimensions of this coil.

The addition of a 1-in stack of laminations with a circular hole of 42-mm diameter, ring 2, brings Ll^2 down to 1.05, a very big improvement. About one-half of the laminations were now removed and the remainder stacked in five groups which were spaced out to occupy the same total length as the full coil, ring 3. This increased Ll^2 to 1.14, a reduction of efficiency of about 7%. These laminations, incidentally, were of unknown vintage; they were reputed to be Rhometal.



A ring was next made by cutting three flat strips from some transformer laminations, bending them into semi-circles and placing them overlapping around the coil assembly as a ring, ring 4. Each strip measured $2\frac{3}{51}$ in by $\frac{3}{51}$ in. This iron ring gave $LI^2 =$ 1.34. It is not nearly as good as the proper ring, but very much better than nothing. A winding of No. 24 galvanized iron wire was tried, ring 5, and this gave a figure of 1.55.

The conclusions to be drawn from these experiments are that while a full stack of proper laminations gives the best results the amount of iron used is by no means critical and that if the highest possible efficiency is not necessary very considerable liberties can be taken with the iron circuit. The use of spaced laminations to reduce the quantity of iron is in particular, permissible. Unless it is important to reduce the amount of iron in order to save weight, however, it may not be worth while to do so for the arrangements for spacing the laminations may well be more costly than the laminations saved. We have, however, established the fact that it is permissible on efficiency grounds to space the laminations, and this is important, because in some forms of iron circuit it may permit standard laminations to be used or an iron circuit to be fabricated from overlapping strips.

Effect of Window Size

The next step in the experiments was to try the effect of varying the window size. A " ring " with a square window of 42-mm side was built from L laminations assembled in seven spaced groups to a total length of 1 in, ring 6. This had a window area of $4/\pi = 1.27$ times that of the circular window. Rather surprisingly this gave an Ll² figure of 1.11, slightly better than with the comparable circular window, ring 3. It would not be wise to conclude from this that the square window is better than the round, however, for the difference is small and may be accounted for by experimental error and by differences in the grades of iron. Suitable laminations in the same grade of iron were not available. All that one can safely conclude is that there is not much difference between square and circular windows of the same side and diameter respectively.

A similar ring with a 54-mm side to the window, ring 7, gave $LI^2 = 1.26$. These figures tend to show that LI^2 varies as the square root of the length of side of a square window (fourth root of window area), but not enough figures are available to warrant the statement as a general law.

The experiment was next tried of using a rectangular ring 42 mm by 68 mm. With the long side horizontal, ring 8 (a), this gave $LI^2=1.24$ but with it vertical, ring 8 (b), it gave $LI^2=1.47$. This conclusively proves that it is not the area of the window which matters but the position of the iron in relation to the winding and tube. The fact that LI^2 varies when the rectangular ring is rotated about the coil assembly shows that the magnetic field does not fill the window uniformly.

Now the magnetic lines of force are closed loops surrounding the current-carrying wires and their paths are partly in air and partly in iron. They tend always to take the path of lowest reluctance. In view of this one would expect the field distributions to be of the forms sketched in Fig. 4. Such distributions are in accordance with the facts already

noted. The field outside the side wires lies mainly in the iron and the large air space between the wires and the iron side limbs in (a) does not reduce efficiency appreciably because there is little magnetic field within it.


When there is a large space between the wires (b) and the upper and lower limbs of the iron, however, the efficiency suffers considerably because this space is filled with magnetic field. A square iron circuit with the windings disposed as in (c) is particularly inefficient because the whole of the window area must be filled by the field. This arrangement is sometimes used with core-type structures because it is relatively easy to construct.

The reason for the small difference in efficiency between circular and square rings of the same diameter and side now appears plain. They are shown at (d) and (e) and in the latter the circular opening is superimposed dotted. It is plain that in the region of the field there is very little difference between the two.

However, the field distributions shown in Fig. 4. although plausible, are not accurate. A further experimental fact disagrees with them. This is that large air gaps between the two halves of the ring just where the field appears to enter the iron have very little effect !

A deflector coil was measured with a 1-in stack of Silcor IV laminations giving a 42-mm ring and and Ll^2 figure of 1.15 was obtained, the inductance being 11.9 mH. The two halves of the stack were then separated to give a $\frac{1}{2}$ -in gap between the two sets of laminations. With the field distributions of Fig. 4 one would expect LI² to rise considerably. However, it increased to 1.19 only while L dropped to 11 mH. The region immediately over and below the centre cannot, therefore, be carrying appreciable field.

This result is a surprising one and it was confirmed by some measurements with a different winding and a different lamination. These were special laminations forming a 42-mm ring, but having material cut away so that the gap did not entail moving the iron away from the coil at the sides. The air gaps were actually $\frac{3}{4}$ in with these and LI² turned out at 0.94. This must not be taken to indicate that the gap



Complete deflector-coil assembly comprising two pairs of bent-up end coils with iron-ring.

2.0 1-0 1-8 1-7 1-6 16 1.5 15 (mH. A') F-4 14 1-3 13 1.2 12 1.1 11 1.0 10 0-0 9 1.8 6 0-7 so 10 20 40 RING LENGTH (mm)

Fig. 7. These curves show the effect of varying the length of an iron-ring on a bent-up end type coil.

improves the efficiency, for the winding was a different one and each side-limb occupied some 60° instead of 45° only. This coil will be referred to in more detail later.

In view of this the field must crowd together round the edges of the wires somewhat in the manner sketched in Fig. 5. An attempt was made to confirm this with iron-filing patterns but it proved very difficult to secure satisfactory patterns because of the very confined space in which they were needed. Diagrams inside the coil assembly could easily be secured and indicated no serious curvature over this important region.

One other form of iron ring deserves mention. This is one built from slotted circular laminations, of the form shown in Fig. 6. It reduces the space inside the iron to a minimum for the inside diameter of the iron can be made only just sufficient to clear the tube neck and the windings placed in the slots in the iron.

Owing to the difficulty of obtaining such laminations the writer has carried out no experiments with them. Some figures culled from other sources are given in Table 1, however. On theoretical grounds the improvement in efficiency through their use is unlikely to exceed about 20%. If the whole window were filled with field the improvement could be 36%, but it is not, and there is some waste flux in the slots, so that the maximum gain from a slotted lamination is probably 20%. In view of this, and taking into account the difficulty of obtaining them (and their probable high cost, for their production is obviously very wasteful of material) and the fact that they make the self-capacitance of the winding very high, their use is not considered to be worthwhile. They will not be further treated here.

So far, no mention has been made of the effect of the length of the iron ring. The stack length used in the previous experiments was 1 in (ring 2, Table 2) and this is the length usually adopted for


this type of iron circuit. No great increase was possible with the particular coil assembly used for the various rings of Table 2 because of the bent-up ends of the frame coils. A new pair of line coils was constructed, therefore, this time by an actual bending process. The turn distribution was much the same but the total turns were greater and the ends were rather longer and thinner. The laminations used had the same 42-mm internal hole, but were this time of Silcor IV and 0.02-in thick.

The curves of Fig. 7 show the way in which L and L1² vary with the length of the ring; LI² continually decreases as the ring is lengthened Lut only very little beyond a certain point. As the ring length increases from zero, LI² decreases very rapidly at first but after about 1 in only very slowly. Increasing the length from 1 in (25.4 mm) to 1.71 in (43.5 mm) changes LI² from 1.14 to 1.11. It is clear from this that the usual 1-in stack of laminations is about right; any longer stack gives no worthwhile improvement.

The inductance curve gives a clue to the reason for this. As the ring length is increased from zero the inductance rises rapidly at first and then more slowly. When the ring exceeds about 25 mm, however, the inductance starts to rise more rapidly again.

When the ring is fairly short its main effects are to reduce the external field and increase the useful internal field while it also increases the inductance of the side wires of the coil. As it is lengthened it becomes effective over an increasing length of the coil. However, when the length exceeds a certain figure the ends of the ring begin to approach the bent-up ends of the coil and to increase their effective induct-The field produced by these ends is mainly ance. external to the c.r. tube and has no useful effect; the increase of the end inductance with increasing core length is thus detrimental. It so happens that the increase of efficiency from the side wires is rather the greater ; otherwise, the LI2 curve would turn up for long rings and show a definite optimum value. However, the two effects nearly cancel one another and a long ring is of no practical advantage.

The effect of ring material is not great. A I-in.



Core-type deflector-coil with external screens removed.

stack of 0.014-in laminations of unknown material gives $LI^2 = 1.06$ (coil 2, Table 2). The same windings with a 1-in stack of 0.02-in Silcor IV laminations gives $LI^2 = 1.16$.

Core-type Assemblies

So far only ring-type iron circuits have been considered. The iron-core types are important because they offer some constructional advantages; in particular, the windings are very simple. Certain measurements were, therefore, carried out to determine their efficiency.

An experimental core-type assembly with a square window of 42.8-mm side was constructed. The laminations were L-shaped cut to size from transformer U stampings.

They were assembled in groups of three, separated by larger L-shaped paxolin spacers of $\frac{1}{8}$ -in thickness. The spacers carried five shallow slots on all four edges so that when wound the wire just cleared the laminations on the one hand and just did not fill the slots on the other.

The fabrication of these spacers proved very laborious, but the method would be very suitable for production since they could be simple mouldings. The whole assembly was made in two L-shaped halves which were placed together after winding. The laminations were not interleaved but had butt joints at two diagonally opposite corners. Incidentally, this was found to cause serious raster distortion. An exceedingly good butt joint is needed to reduce the distortion to within tolerable limits.

The overall length of this coil assembly was 2.01-in and the core length 1.75 in. The core-type coil can inherently have a longer core than the ring type for the outside wires of the line and frame coils are quite separate and do not cross each other as they do with the bent-up end coils of the ring-type iron circuit. The frame and line windings can be of the same length.

On test this coil had an LI² value of 3.1, which compares very unfavourably with the ring-type. Indeed, it is worse than an air-core bent-up coil. This low efficiency occurs partly because the windings are close to the iron rather than the neck of the tube and so the whole of the window is filled by the field. It also occurs because the end connections to the side wires pass close to the iron around its ends and outside. The field produced by these connections is waste just as the field produced by the bent-up ends of the ring-type is waste. The length of wire involved in these outer wires of the core-type coils is greater than that needed for bent-up ends in a ring type and it is much closer to the iron. The waste field produced is, therefore, much greater in a core-type assembly than in a ring-type.

However, at line frequency it is possible greatly to reduce the waste field of a core-type coil by using a closely-fitting copper screen. This is not effective at frame frequency, for the action depends on eddy currents and is consequently frequency sensitive. The addition of a closely-fitting copper screen to the four external sides of the coil described above reduced LI² from 3.1 to 2.2.

This change was almost entirely one of inductance, which dropped from 9.4 mH to 6.6 mH, the current changing from 0.57 A to 0.58 A only. As one would expect, the screen has very little effect on the field active for deflection, but greatly reduces the waste external field. The addition of copper and plates was then tried. The one at the rear had a $1\frac{1}{2}$ -in centre hole and the one at the front a 2-in hole to clear the tube. They were mounted as closely as possible to the end wires where the wire comes out from the inside of the core and passes over the end plate to turn outside the core.

These screens brought $L1^2$ down to 1.81 and the inductance to 5.05 mH. The current rose to 0.6 A. This indicates that the end screens do, in fact, cut off some useful field, but they reduce the waste field much more.

The effect of the full screening is to reduce Ll^2 from 3.1 to 1.81. It would actually have been possible to have reduced Ll^2 still further, for the screens used did not fit as closely to the wire as they might have done and their whole action depends on very tight coupling between screens and wires.

The reduction of inductance by the screens is accompanied by a considerable increase in the effective resistance of the coil. This may be important if any large inductance reduction is obtained for it may result in the energy lost in the resistance being no longer negligible compared with the energy stored in the magnetic field.

A few further experiments were carried out with this type of coil. The same core was retained and the arrangement of the external wires was much the same. Inside, however, instead of placing the wires close to the iron they were placed near the tube. The aim was to make the internal wires occupy as nearly as possible the same position as in a bent-up end coil with an iron ring. The difference between this coil and the bent-up end coil with the 42-nm side square-iron ring described earlier, was thus a slightly longer iron-stack, a 42.8-mm window and the different end connections.

Unscreened, this coil gave $LI^2 = 3.19$. This compares with 3.1 for the original winding. The gain obtained by placing the wire near the tube is thus more than offset by the increased length of the end connections. With copper end and outer screens LI^2 dropped to 1.85,—again slightly worse than with the wire near the core.

We thus conclude that although it is preferable to place the wire near the tube when using a squareiron ring, it is better to place it near the iron when using a square-iron core. The difference in the latter case is negligibly small and within the limits of experimental error. However, the coil is usually much easier to wind when it is near the iron so that this is the preferred alternative.

Circular Cores

No iron-core type which the writer has made has proved nearly as efficient as an iron-ring type. It should be noted, however, that no experiments were carried out using a circular core. Such a core would undoubtedly be more efficient than a square one for it would enable the internal wires to be placed next to the c.r. tube neck without lengthening the end connections. Coil 7 of Table I indicates that such a core can give a deflector coil of the same order of efficiency as the ring type. The chief objection to a circular core is the practical difficulty of winding. Unless very few turns are employed it is essential to use a toroidal-winding machine.


Core-type coils with external screening also have one practical disadvantage; the inductance, and hence the efficiency, depends on the coupling between the wind-

WIRELESS WORLD, APRIL 1950

ing and the screen. In manufacture it is likely that close tolerances would have to be set on the physical dimensions of both if considerable variations between completed assemblies were not to occur.

The general conclusions are thus that for the line scan "bent-up end" type coils with an iron ring should be used. The iron ring should be a stack of laminations but it need not be a solid stack; very little is lost by using only 50% of a full stack if the remainder is spaced out to occupy the space of a full stack. A circular window is better than a square one, but only very slightly, and a gap in the ring reduces the efficiency negligibly.

(To be concluded)



A selection of clamps and fittings embodying the Spire speed nut principle, having various radio applications.

THE Spire "speed nut" is a relatively new development and, unlike the ordinary threaded nut, does not have to be tightened with any great amount of force as its holding power, and resistance to vibration, are dependent solely upon spring tension. Simple spring shapes affording a vibration-proof lock

Simple spring shapes affording a vibration-proof lock provide speedy and effective assembly of sheet metal parts and for securing glass or plastics to metal or nonmetal surfaces. Since only moderate pressure is needed, the risk of damage to fragile parts is very small indeed.

The Spire nut bears no resemblance to the orthodox threaded variety as it is a thin, flat strip of springy steel with a slight curvature and having a centre hole with two wings, one a shade longer than the other. Being a self-locking affair, neither spring washer, locknut or the equivalent is needed. Another feature is the speed with which these nuts can be assembled, as the tension is not critical for secure fixing.

The very nature of the device lends itself to many variations in design, and the locking portion can be made integral with some larger fitting, such as a cable or tubular capacitor clip (single or double). Coil former supports embodying a Spire nut for the threaded shank of a dust iron core are available also, and one style is illustrated.

These are essentially manufacturers' parts, and various styles can be made to meet special production requirements. The makers are Simmonds Aerocessories, Ltd., Treforest, Glamorgan, Wales.

" Preferred-Value Attenuators "

Correction to Diagrams

We regret that owing to a printer's error. Fig. 1 and Fig. 4 in this article (p. 71, February) have become interchanged. The caption "Fig. 1" refers, of course, to the diagram on page 72, whilst the caption "Fig. 4" refers to the diagram on page 71. UNBIASED

nowt can be done about owt until the committee to advise the P.M.G. has been appointed. It is on the recommendations of this committee that

ence clauses in the

1949 Act are in-

operative and

the P.M.G. will make the necessary regulations regarding interference.

Personally, I have little sympathy with those who manufacture or use "un-'lenced'' apparatus, but I must confess to feeling the

same lack of sympathy with those radio users who permit an over-loud loudspeaker to cause acoustic discomfort to other listeners and to non-listeners.

Acoustic interference from an over-loud loudspeaker is, in my opinion, covered by the Act, since such interference must necessarily arise from electro-magnetic causes, just as the acoustic interference brought about in a listener's loudspeaker or television screen by a neighbour's vacuum-cleaner arises from electro-magnetic causes in it.

Eatanswill 1950

THE last General Election showed up clearly the power of P.A. to add to the growing impersonal mechanization of our lives. The next Election, which newspapers with Birnam Wood-Dunsinane equivocation, tell us will come sooner rather than later, will undoubtedly show it up more clearly still unless I can be given time to organize an anti-P.A. party and to equip my candidates with the necessary personal P.A. apparatus to silence all opposition.

The wireless set in the home can be quickly switched off if you feel that a political speaker's remarks are causing a dangerous rise of blood pressure, but we are all helpless against the P.A. van bowling and bawling along our streets. It is even useless determining not to vote for the side which makes, what the greatest of our poets calls, "this horrid din that doth offend our ears," for it would mean not voting at all, since all parties use this offensive street weapon.

Even the political meetings in the market places of our ancient country towns are no longer the personal man-to-man affairs they used to be when candidates kissed all the babies, washed and unwashed, and their mothers, too, in cases where the Dickensian reply was "Barkis the Dickensian reply was

By FREE GRID

is willin'." To-day, in this mechanized age, trained troupes of glamorous female osculators, hired from a theatrical agency, kiss the fathers instead, while the candidate protects himself from homely hecklers by sheltering behind a barrage of loudspeakers and a missile-proof "windscreen" fitted with an electrically driven egg wiper. Even in the meeting halls the heckler's lone voice stands no chance against the mechanical mouthings from the platform.

One remedy would be for each member of the public to be provided with a compact pack P.A. outfit of the type once used by guides in the Fatherland, which I illustrated in these columns some years ago and again reproduce. But it is essential that it be far more compact than this, so that it can become everybody's vade mecum.

I am glad to say that I have pro-duced a successful prototype by adopting and adapting the miniature technique used in the modern hearing aid. The biggest problem was the loudspeaker, but even this has been solved by making the horn collapsible and constructing it on the lines of my ancient gamp. The "metal ribs provide an excellent "umbrella" aerial for drawing on the B.B.C.'s military band music to reinforce my heckling.

But providing the public with personal P.A. to bark back at the perambulating political P.A. vans



would only result in a mad P.A. "armaments race," whereas by equipping my party with pocket P.A., we ought to be able to blast our way to Westminster and place an anti-Political P.A. Act on the Statute Book. Even if Birnam Wood be come to Dunsinane before these words appear, there will be other elections, and we must adopt the motto evolved for the Boy Scouts -"Be Prepared."

WIRELESS WORLD, APRIL 1950

"Gallio-like Attitude.'

Fiat Justitia

MANY people grumble at the wireless licence fee paid to the G.P.O. and question whether they get the moneysworth to which they think the fee entitles them. The trouble is, of course, that, like the dog owner, they are entitled to nothing in return for their licence fee and get nothing. Some people think that the wireless licence fee is a special levy instituted in 1922 for the upkeep of the B.B.C. It is nothing of the kind, as many of us old hands know full well, as we have Edward VII. We made bitter pro-tests at the passing of the first Wireless Telegraphy Act, which made it necessary for us to seek official permission to do something we had been doing without let or hindrance since Queen Victoria's time.

The licence has never even en-titled us to the services of the Post Office in detecting interference. This has merely been an act of grace on the P.M.G.'s part, done without any sordid profit motive. Perhaps it is because wireless licence receipts didn't depend directly on the P.M.G.'s success or otherwise in detecting and checking interference that he and his young men have adopted such a Gallio-like attitude towards the whole question. Gallio, for the benefit of those of you who, as Mr. Churchill once remarked in the House, had the misfortune to be "educated" at Eton, was the first man to be pilloried for adopting the "couldn't-care-less" attitude.

A reader living near the leafy glades where Henry VIII's hal-berdiers assured him interferencefree reception of Queen Elizabeth's mother, has written, so the Editor tells me, complaining of the P.M.G.'s attitude in this matter. The Editor, being a truthful man, has admitted that the Post Office attitude to interference leaves a nasty taste in the mouth, but at the same time has pointed out that the anti-interfer-

Manufacturers' Products

New Equipment and Accessories for Radio and Electronics

Volume Level Meter

THE characteristics of this instru-ment, which is now in produc-tion by Taylor Electrical Instru-ments, 419-424, Montrose Avenue, Slough, Bucks, are in conformity with standards established in America and elsewhere for pro-gramme level indicators.

Essentially the instrument is an a.c. voltmeter of the rectifier type designed to give a zero reference level equivalent to 1 milliwatt when connected in series with 3,600 ohms across a 600-ohm line. "VU's" across a 600-ohm line. are then virtually db referred to rmW with the additional qualification that the readings are taken on programme material rather than with a steady sine-wave input, and that



Taylor Instruments' "VU '' meter.

the ballistic constants of the meter movement conform to the following standards: Speed—When full-scale voltage is applied the pointer must reach 99 per cent of full scale deflection in between 270 and 330 milli-seconds. *Damping*—When full scale voltage is applied the overswing is

between I and 12 per cent. The scale is calibrated in "VU" and percentage, and positive readings above zero are marked in red. The price is £5 tos.

Coaxial Cable Connector

O meet the need for a simple and reliable connector for coaxial cables carrying an appreciable amount of radio-frequency power, the Plessey Company, Vicarage Lane, Ilford, Essex, has added a new concentric plug and socket to their existing Breeze range. It is available in sizes to accommodate Uniradio 4 and 30 cables that figure in much of the high-frequency equipment used by the Services and by some makes of industrial r.f. apparatus.

The new connector will carry up

Plessey Breeze concentric plug and socket with polythene insulation.



Ekco pre-amplifier and attenuator.

Mobile model PTR6 v.h.f. radiotelephone, which embodies a selective calling system, made by Plessey.



from a fixed installation, but not from a mobile. The mobile units can receive the calling signals, and either aural or visual indicators can be employed.

During stand-by operation the power consumption is 23 watts only, and power units for 6, 12 or 24 volts d.c. and 200 to 250 volts a.c. are available.

Electric Solderguns

WOLF ELECTRIC TOOLS, W Pioneer Works, Hanger Lane, Ealing, London, W.5, have pro-duced a range of electric soldering irons. Two patterns are made: an orthodox type and one with a con-

WIRELESS WORLD, APRIL 1950

to 19 A and withstand voltages of z.5 kV in one case and 3 kV in the other. It comprises a panel member and cable fitting, the latter being available for straight or right-angle connection. Casings are made of diecast aluminium, and the insulation is high-quality polythene.

Television Accessories

E^{KCO} television receivers are pro-vided with means for the ready attachment of either a pre-amplifier (for areas of low field strength) or an attenuator (for areas of very high field strength). This takes the form of a slide on the back of the cabinet to take either amplifier or attenuator and a socket on the receiver chassis for the power supply to the amplifier.

An amplifier measures 32in×3in× $2 \ddagger$ in and costs $\pounds 2$. It is available in two types, LGA108 for London and LGA1108 for Birmingham. An attenuator suitable for either transmission costs 7s and measures $9/10in \times 1\frac{3}{8}in \times 1\frac{3}{8}in$. The makers are E. K. Cole, Ltd., Southend-on-Sea.

Versatile Radio-telephone

THE PTR6 radio-telephone set made by the Plessev Company, Vicarage Lane, Ilford, Essex, is in-tended for use in motor cars and on motor cycles. It employs amplitude modulation and operates on a single crystal-controlled frequency in the band 67 to 100 Mc/s.

In the case of motor cycle installations, the equipment is divided into two units of approximately equal weight which are mounted behind the saddle and on either side of the rear wheel. The short vertical aerial can be assembled on an extension of the rear number plate support. When fitted in a car, everything is housed in a single container.

The receiver is an eleven-valve superheterodyne, and special attention has been given to the a.g.c. system and to the noise limiter; the one to ensure even signal strength under all conditions and the other to keep out extraneous noise.

Five valves are used in the transmitter, which is crystal controlled; it gives from 6 to 7 watts r.f. out-put to the aerial. The modulation amplifier can be switched to feed a "loud hailer" type of speaker when this facility is needed.

A feature of this equipment is that it enables selective calling of any one or all of ninety mobile, or fixed installations to be effected

153

tinuous feed of solder to the copper bit.

These irons reach the operating temperature very quickly; the average time to reach a temperature sufficient to melt 60/40 solder is about 31 minutes.

Despite the quick heating, the design of the element is such that overheating cannot occur, so that the tool may be left unused for quite long periods without the copper bit scaling and burning away.

The design feature that prevents overheating of the copper bit also restricts the general rise in temperature, so that the life of the heater element is correspondingly pro-longed. Conservation of heat also leads to economy in consumption, which becomes quite appreciable in the larger industrial sizes.

In addition to studying the electrical qualities of the tool, the makers have also considered ease of handling, and, as the illustration shows, the grip is of the off-straight kind and shaped to fit the hand.

Wolf soldering irons and solderguns are made for voltages of 25 to 250 and in sizes ranging from 60 to 200 watts. A 60-watt automatic feed soldergun costs f_2 10s, while a plain soldering iron of the same wattage costs 198 6d.

Crocodile Clips


N^O fewer than eighteen different varieties of crocodile clips are now made by A. F. Bulgin and Co., Bye Pass Road, Barking, Essex. A few are illustrated here, three being of the kind that find application in radio test rooms and research laboratories and also in the amateur's den, while the remaining two have been designed for battery charging.

The small sizes are rated at 5 amps, while the larger models will carry up to 25 amps. Among the former is one with special jaws. serrated



Wolf soldergun with drum of resincored solder fixed on the hand grip and (right) Mullard valve volt-ohm meter type E7555 with an r.f. probe.

Samples of Bulgin crocodile clips.



teeth on one and plain tongueshaped for the other. This has been produced especially for gripping very fine wires. One of the larger models has curved serrated jaws for securing a firm grip on the round lugs of car batteries.

Many varieties of finish are em-ployed; for example, copper plate, cadmium plate, nickel plate and lead plate on a steel body, or natural brass and nickel-plated brass. The steel body varieties in the small 5-A size cost $4\frac{1}{2}$ d each (6d for cadmium plate) and the brass type 6d and 71d each. Large 25-A battery clips with red, black or white identity inserts in the thumb-grip cost 101d and is each, according to type.

Valve Volt-ohm Meter

RECENTLY introduced by Mul-lard Electronic Products, Century House, Shaftesbury Avenue, London, W.C.2, is a valve volt-ohm meter with the type number E7555. covering a wide range of voltages and frequencies and having very high input resistances on all ranges. A feature of interest is the inclusion of a position on the selector switch for reversing the input to the meter on the d.c. ranges, thus obviating the need to change over the actual connections when taking measurements on circuits where voltage may change sign.

Six ranges are provided for d.c. voltages covering full-scale readings of 3, 10, 30, 100, 300 and 1,000. A multiplier can be inserted on the handphere can be inserted on the last two ranges by a press-switch which extends their f.s. readings to 3 kV and to kV respectively. Up to too V the input resistance is $15 M\Omega$, from 300 to 1,000 V it is to $M\Omega$ and from 3 kV to to kV it rises to the reading.

rises to 100 M Ω .

Measurements of a.c. and a.f.



voltage up to rokc/s is effected by direct connection to the instrument, and the range covered is o to 10 kV. A probe unit containing a diode is provided for r.f. measurements up to 30 Mc/s, and the range is 0-100 V

Resistance can be measured also, and six ranges together cover o to $2 M\Omega$. The meter is a.c. operated, and costs £45.

Loudspeaker Cabinets

DESIGNED to combine acoustic efficiency with good appearance, range



"Ventex" cabinet for Goodmans 12-inch loudspeakers.

cabinets made by C. T. Chapman (Reproducers), of Riley Street, Chelsea, London, S.W. Io, are matched to the low-frequency characteristics of the loudspeaker units with which they will be used. Type 1255 is designed for the Goodmans Axiom 12 or 22, with bass resonance at 55 c/s and extends the frequency response down to 30 c/s with an average power handling capacity of 15 or 20 watts, depend-ing on the type of unit. In the Type 1275 cabinet the character-istics of the Goodmans T2 unit with a bass resonance of 75 c/s are taken as the basis for design.

The dimensions of the Type 1255 are $31\frac{1}{2}$ in $\times 22\frac{1}{2}$ in $\times 15\frac{3}{4}$ in, and of the Type 1275, $25\frac{1}{2}$ in $\times 21$ in $\times 14\frac{1}{2}$ in. The foundation cabinet work is of heavy reinforced construction and alternative polished veneer finishes of walnut, sycamore, mahogany, etc., are available. The price is f_{15} 10s, including packing, but not carriage.

LETTERS TO THE EDITOR ANYWHERE ANYWHERE

The Editor does not necessarily endorse the opinions expressed by his correspondents.

Output Impedance Control

I MUST thank Mr. Thomasson for his immediate proof of my statement that the mention of damping factor will always provoke corre-spondence. His discussion of the mechanism is no doubt correct, though personally I prefer to regard the problem as one of designing a filter network: perhaps I may re-place the "swinging door" analogy by a swinging urchin on a swinging gate.

power figures given have The puzzled me. If I am listening at a level of 50 mW, with this power representing the level of a line-up tone at 40% modulation, the peak level cannot exceed about 300 mW for 100% modulation. We obviously cannot resolve our difference in your correspondence columns.

The onset of oscillations can be detected by ear: at first the oscillation occurs only at peaks (maxima or minima) of low frequencies, and resembles the "buzz effect"; under steady state conditions the measured distortion may be as low as 1%. At higher oscillation levels there is severe peak chopping. It is true that the oscillations are observed only because of the degralation of quality, the frequency being usually 40-80 kc/s.

The requirement for a gain of I/B| (the minus sign is just a nuisance), is that AB should be large: I do not know whether the B dropped out after the manuscript stage or whether I meant to write "A must be large compared with I/B," the form which is most nearly related to the idea used in choosing A.

The plan of feeding a number of loads from a single amplifier is quite satisfactory provided that the generator impedance is low enough and the valve sees the optimum impedance at full load. Since the article was written a three-stage amplifier has been constructed, feeding 40 points at 50 mW each. The individual load resistances are 600 ohms, and each is fed through a 600-ohin resistance. The total power with all loads connected is 4 watts, and the output transformer is designed to give optimum load-ing with 30 ohms connected to the line. The amplifier generator impedance is o.r ohm. No clicks are observed when loads are connected, and any disturbance injected at one outlet is attenuated 80 db to the others. The only way to specify such amplifiers is to say that they will give an output of E volts (II in this particular case) with a maxi-mum power output of W watts (4 in the 3-stage amplifier). To scale down the impedances for the direct connection of loudspeakers would clearly be difficult: the wiring alone would make the achievement of a few milliohms impossible.

Finally, Sir, may I thank Mr. Thomasson for his kind conclusion. O si sic omnes.

THOMAS RODDAM.

IN the first paragraph of the article by Thomas Roddam in the February 1950 issue, there appears a statement which seems to me to indicate that the author cannot have thought very clearly about the theory of loudspeaker damping and transient response.

He says that if a loudspeaker has too much electro-mechanical damping then "transients are lost com-pletely." Analogies are made between the behaviour of a loudspeaker diaphragm and the behaviour of swing doors and galvanonieters. The conclusions about the amount of damping desirable, which are drawn from these analogies, would be correct only if a loudspeaker diaphragm were very stiffly suspended, and if the aim were to make the diaphragm displacement follow faithfully the amplifier output waveform. This may be the aim in the case of highquality headphones, which work into a very small volume of air, i.e. the ear-cavity, but the situation is quite different in the case of a loudspeaker, as may be seen by considering the behaviour of an idealized loudspeaker.

The ideal moving-coil driving system would have a coil wound of wire of zero resistance and would be fed from an amplifier of zero output impedance. The self-inductance of the coil, when held stationary, would also be zero; it can in practice be made quite small by having a field magnet powerful enough to saturate the pole-pieces and so reduce their a.c. permeability to a very low value. Under these conditions the coil velocity would, at all instants, have to be such as to generate a motional back-e.m.f. just equal to the amplifier output voltage. The waveform of the coil *velocity* would then be exactly the same as that of the amplifier output voltage, and this would of course apply to transients as well as to sustained notes.


To complete this concept of an AMPLIFIERS -MICROPHONES LOUDSPEAKERS



Portable Model B 65 (open)

Can you provide a public address system at a moment's notice? With a B65 it is simple—just place the equipment in a suitable position and switch on. Incorporated within an easily portable case are the amplifier complete with loudspeaker, rotary transformer, 6-volt unspillable accumulator and microphone with cable. Power output is approximately 5 watts. The equipment is a most useful outfit for political meetings, religious gatherings, auctioneers, etc., and numerous other applications where no electric supply mains are available.

Price complete £29 10 0 An external speaker can be attached if desired.



Portable Battery Mains Amplifier B 619

Operates on 12-volt battery or, by means of separate plug-in adaptor unit, on A.C. mains. Power output approximately of watter 16 watts.

Full details of these models and others in the large Trix range of equipment available on request.

Send for latest catalogues and price list.

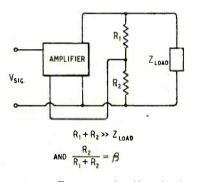
THE TRIX ELECTRICAL CO. LTD. 1-5 Maple Place, Tottenham Court Road, 'Phone : Museum 5817 London, W.I. Grams & Cables : " Trixadio, Wesdo, London."

ideal loudspeaker, the coil would be attached to a light, but perfectly rigid, diaphragm, working into a large exponential horn. The horn would present the same resistive acoustic impedance to the diaphragm at all frequencies, so that the fre-quency response of the loudspeaker would be level, and the transient response perfect.

Mr. Voigt has tried very hard to make loudspeakers which approach as close as possible to this ideal, and the excellent fidelity obtainable from a Voigt speaker, under really favour-able conditions, does, I think, provide a good practical demonstration that the above basic principles are cor-rect; in particular, it may be remarked that the transient response, when fed from an amplifier of low output impedance, is quite outstandingly good.

These arguments do, I think, show that it is not, in general, correct to suppose that a loudspeaker gives the best transient response when the amplifier output impedance is adjusted to give critical damping; and further, that with a properly designed speaker, the best results, particularly as regards transient response, are obtained when the electro-mechanical damping is very high.

It is, however, quite likely that some commercial loudspeakers will sound best when the damping is reduced, but for quite different



For example, if a loudreasons. speaker is deficient in extreme bass, an easy way to compensate this (not really a very elegant way) is to feed it from a high-impedance source, thereby allowing the bass resonance to have more effect. The rising top response produced may be corrected by a simple top-cut tone control. It is also possible for some fairly highfrequency diaphragm resonances to be more prominent when a very "rigid" drive is applied to the diaphragm by the speech coil, and in a loudspeaker in which there is a bad resonance of this type, more pleasant results may again be obtained when the amplifier output impedance is fairly high. With regard to the circuit used for

providing a variable output impedance, I think its main virtue is its ability to give negative values of output impedance. If I am not mistaken, the voltage across the loudspeaker, with a constant signal input, is proportional to $Z_{load}/(Z_{out} +$ Z_{load}) in which Z_{out} is varied by means of R_4 . Hence, as far as variation of gain with output impedance is concerned, the result is the same as it would be if we had a zero-impedance amplifier and put a variable resis-tance between this and the loudspeaker; the special circuit des-cribed can, however, produce an effect equivalent to making this variable resistance negative. My derivation of the above result is as follows.

In the accompanying diagram the amplifier in the box has internal positive feedback, as in Fig. 3 of the article under discussion, and has a high-impedance output (pentode). Its gain, expressed as a mutual con-ductance, is G which is variable by the positive feedback.

$$\frac{\mathbf{V}_{load}}{\mathbf{V}_{sig}} = \frac{\mathbf{GZ}_{load}}{\mathbf{1} + \mathbf{GZ}_{load}\beta}$$
$$\mathbf{Z}_{oul} = \frac{\mathbf{I}}{\beta \mathbf{G}}, \therefore \mathbf{G} = \frac{\mathbf{I}}{\beta \mathbf{Z}_{oul}}$$

Hence

$$\frac{\mathbf{V}_{load}}{\mathbf{V}_{sig}} = \frac{\mathbf{Z}_{load}/\beta\mathbf{Z}_{out}}{\mathbf{I} + \mathbf{Z}_{loud}/\mathbf{Z}_{out}}$$
$$= \frac{\mathbf{I}}{\beta} \cdot \frac{\mathbf{Z}_{load}}{\mathbf{Z}_{out} + \mathbf{Z}_{load}}$$

It may possibly be of some interest to mention that we have a stabilized power-supply at T.R.E. in which variable positive feedback is applied to the stabilizing amplifier, with the result that the output impedance of the power-pack may be adjusted to positive zero or negative values. PETER J. BAXANDALL.

Malvern.

I MUST protest against the state-ment of your contributor Thomas Roddam, in the February issue of Wireless World, that an overdamped loudspeaker will have a poor transient response. On the contrary, provided the damping is electromagnetic, and is mainly due to the speaker being fed from a low source impedance, the greater the damping the better the transient response.

That this is so may be seen from the following reasoning. The driving force on the voice coil is proportional to the current passing through it, which will be given by the difference between the source e.m.f. and the motional e.m.f., divided by the total electrical impedance of the source plus voice coil. If this impedance is very small, then the driving force will be practically infinite unless the motional e.m.f. is equal and opposite to the source e.m.f. at all times. Under these conditions, the motional

continued

e.m.f. must follow the source e.m.f. and so the velocity of the voice coil will be proportional to the source e.m.f. Thus all frequencies will be well reproduced, until the mechanical impedance of the cone system becomes so large that the current needed to drive it produces appreciable voltage drop in the coil and source. This is clearly the condition for good transient response, although the cone will be practically "blocked" as far as external mechanical forces are concerned

Mathematically these statements may be proved as follows :

The driving force F_M in the coil is equal to Bii, where B is the flux density, l the length of the coil and ithe current passing through it.

$$\therefore B/i = Z_M \xi$$

where Z_M is the mechanical impe-dance of the coil and cone assembly and ξ the displacement.

The back e.m.f. will be

$$Bl\dot{\xi} = \frac{B^2l^2}{Z_M}$$

Therefore the total electrical impedance looking into the coil is $Z_B +$ $\frac{10-t^2}{Z_{\rm M}}$, where $Z_{\rm B}$ is the blocked impe- B^2l^2

dance of the coil.

If Z_8 is the source impedance, we have T2 1.4

$$= \frac{E\epsilon^{jan}}{Z_{s} + Z_{B} + \frac{B^{2}l^{2}}{Z_{M}}}$$

and

$$\mathbf{F}_{\mathbf{M}} = \frac{\mathbf{B}/\mathbf{F}, \epsilon^{\mathrm{jot}}}{\mathbf{Z}_{\mathbf{S}} + \mathbf{Z}_{\mathbf{B}} + \frac{\mathbf{B}^{2}/2}{\mathbf{Z}_{\mathbf{M}}}} = \mathbf{Z}_{\mathbf{M}} \dot{\boldsymbol{\xi}}$$

Therefore

È

$$= \frac{BlE\epsilon^{j\omega t}}{B^{2/2} + 7\pi(7\pi + 7\pi)}$$

If $g(\omega)$ is the Fourier transform of an applied transient voltage, then we have

$$\begin{split} \dot{\xi} &= \frac{1}{2\pi} \int_{-\infty} \frac{B l g(\omega) \epsilon^{-j\omega t} \, d\omega}{B^2 l^2 + Z_M (Z_8 + Z_B)} \\ \text{If } Z_M (Z_8 + Z_B) \leqslant \mathfrak{l}, \text{ then} \\ \dot{\xi} &= \frac{1}{2\pi B l} \int_{-\infty}^{\infty} g(\omega) \epsilon^{-j\omega t} \, d\omega \end{split}$$

and is therefore proportional to the applied transient voltage. Otherwise the integrand will have poles at the zeros of Z_{M} and of $Z_{S} + Z_{B}$, and resonances at these frequencies will

be produced. Kenton, HOWARD PURSEY. Middlesex.

THOMAS RODDAM, in his article in your February issue, gives the expression for the output impedance of multi-stage amplifier as

$$\frac{\Gamma_a}{\Gamma + A\beta} \sqrt{\eta}$$

where n is the output transformer ratio (which way is n as a matter of interest?). This expression is based on a popular canard that the

output or source impedance at the primary of the output transformer is

ra ; the true value for the $I + A\beta$

multi-stage however. case is \mathbf{r}_a

 $I + A_1 \mu \beta$.

 A_1 is the gain from the point of injection of the feedback voltage to the grid of the output stage.

 μ is the amplification factor of the output valve.

 r_a is the a.c. resistance of the output valve.

 β is the feedback ratio.

In the case of a high-impedance output valve, the error involved in using the author's expression can be quite considerable. Even granting the author's expression, the output impedance as seen at the secondary would be

$$\left[\frac{\mathbf{r}_{a}}{\mathbf{I}+\mathbf{A}\beta}\right]/n^{2} \text{ not } \left[\frac{\mathbf{r}_{a}}{\mathbf{I}+\mathbf{A}\beta}\right]\sqrt{n}$$

The true expression for output impedance at the secondary becomes, therefore,

r. $[\mathbf{I} + \mathbf{A}_{1\mu\beta}]n^2$

(it has been assumed that the transformer ratio is n:I) E. JÉFFERY.

Arborfield:

I FEEL sure that most quality enthusiasts like myself can offer nothing but our appreciation and praise for the article on "Output Impedance Control" by Thomas Roddam which appears in your February issue.

Mr. Roddam, in his closing paragraph seemed to be interested in the application of his circuit to the wellknown Williamson amplifier. He goes so far as to suggest how it may be done, subject to obvious pre-cautions. It would be simple enough to split R10 and R22 in the Williamson amplifier so that R_{10} is substituted for R1 and R22, for R3, but this method almost destroys the self balance of V_5 and V_6 , and the self balance of V_3 and V_4 is totally destroyed. This being so, V_3 and V_4 , also V_5 and V_6 must match to within 3% or less, because upon application of positive feedback the mismatch is made prominent. The arm (R_3, R_4, R_1) with the greater gain, giving the higher feedback voltage, thus has command of the negative loop already in existence. The whole method fails in this case, for the above reasons, and also that the response curve is lost, because of the positive loop gain falling at upper frequencies, although the negative loop tends to correct this. The loss of self-balance is the most important drawback. HENRI J. PICHAL. Southend-on-Sea.

Dark Television Screens?

WAS interested to read the letter from Alan Humphreys in the March issue of Wireless World on the subject of dark-screen cathode-ray tubes. Some time ago I took cut a provisional patent incorporat-ing this idea, but I would point out that though it is possible by this means to considerably increase the contrast on the screen when viewed in daylight, it is not easy to produce a fluorescent material with a dark ground which will still transmit the light from activated portions with negligible attenuation.

The light produced on the screen is largely generated in the surface layers of the crystals at the back of the screen, and any darkening of the background, as seen from the front, must therefore intercept and attenuate the transmitted light.

In the case of cathode-ray tubes having a screen which fluoresces as a colour, as distinct from the white fluorescence normally required for television, a considerable improve-ment can be achieved by treating the crystals with a dye of the same colour as the fluorescence; the attenuation is then small, but the background is relatively dark. Screens which glow with a white fluorescence present a much more difficult problem and really require naturally dark crystals in a very thin layer. I know of no suitable material for this purpose. The use of F centres in crystal

lattice structure should not be overlooked as a possible method of achieving the desired result. The skiatron projection system was, of course, a method in which this property was used.

R. C. JENNISON. Manchester, 13.


Ultrasupersonics

I NOTICE a growing tendency to apply the term "ultrasonic" to vibrations with frequencies above the upper limit of audibility. Ultra, meaning beyond, could apply equally well to frequencies below the lower limit of audibility (e.g., those associated with the passage of a group of meteorological secondary depressions).

'Supersonic'' (meaning above) is in danger of being lost by default to the aerodynamicists, who apply it consistently and with every right to speeds above the speed of propagation of sound in air.

In the early stages of the development of the art of producing vibrations of extra-high frequency and large amplitude, with which I had some connection (circa, 1917), it never occurred to us to talk of any-thing but "supersonics," and I fail to see now why we should abandon a perfectly good word, just because the flying types have "muscled in."

As an indication of the sort of mess we shall get into if we don't make a stand, consider this definition from a well-known American textbook: "Ultrasonic is a term textbook: used to designate any sound above



THREE ELEMENT TELEVISION AERIAL FOR LONG DISTANCE RECEPTION

This aerial has been specifically designed for reception at long range where an H type aerial gives insufficient signal or excessive interference. The third element provides stronger signals and much sharper directional reception, resulting in brighter and clearer pictures with minimum interference. The high front-back ratio of the D.6 is also very effective in stronger signal areas in eliminating ghost images or reducing severe interference.

The signal gain compared with a standard dipole is approximately 7 db. (2-1). All connections enclosed and sealed against corrosion. MODEL D.6 (London Area)

List Price £5.0.0 MODEL D.6/B (Midland Area)

List Price £4 . 10 . 0

Mast mounting Brackets, for surface mount-ing (SMB/2) or Brackets for chinney lashing (LSG/2). List Price (per pair) SMB/2 £1.0.0. (per pair) LSG/2 £2.0.0. Full details on request.



the audible frequency range. Supersonic is a term used to designate any very intense sound regardless of frequency."

What is "very intense," or, for that matter, "sound above the audible frequency range?"

HENRY MORGAN. Hindhead, Surrey.

Stereophonic Broadcasting : B.B.C.'s Reply

N your March issue, Major Jeffery takes us to task for not keeping listeners sufficiently informed on our engineering policy and developments. I hope there are not many of your readers who think this, because we always give as much information as we can as soon as it can be given. But when changes or new developments are of an experimental nature we must take care that we do not mislead listeners.

The change of location of the Third Programme transmitter serving the London area was announced in the Press three days before it took place. In addition, microphone announcements were made in both the Third and Home Service programmes before the change was made.

There has been no secret about the new v.h.f. station at Wrotham. As far back as March, 1948, we announced the location of this station. which has been built for experimental frequency modulated and amplitude modulated transmissions. Now that the construction of the station has been completed, we shall shortly issue a statement concerning test transmissions.

We do not propose to radiate

ASSOCIATED

binaural transmissions from Wrotham. We first studied this system of transmission before the war and made some experimental transmissions both by radio and over short-distance wire circuits. The idea is an interesting one, but the advantages are doubtful and the objections are overwhelming. As far as I am aware, there is not now and never has been a regular service of binaural broadcasting in any part of the world. The system requires that the programme chain must be duplicated from the studio right through the low-frequency and high-frequency chain to the aerial. Moreover, there must be duplication of receiving equipment at the listeners' end. The cost would be very high and double the number of carrier frequencies would be required for transmission. It is no exaggeration to say that, in all the wave-bands now used or projected for sound broadcasting, it would be quite impossible to find sufficient channels to enable this to be done.

Finally, there is no doubt that such a system would interest only a relatively small number of listeners, and for this reason, if for no other, it is doubtful whether we should be justified in spending so much money to give a specialized service to so few people.

H. BISHOP, Chief Engineer, B.B.C.

" Industrial High Frequency Electric Power"

T was disappointing to find, in his review of my recent book ebruary 1950 issue), that (February 1950 A. H. C.'s principal criticisms ap-

TECHNICAL BOOK	Net Price	By
SHORT WAVE RADIO AND THE IONOSPHERE. T. W. Bennington	10/6	10/10
RADIO VALVE DATA. Characteristics of 1,600 Receiving	214	2.0
RADIO DATA CHARTS by P T Poster MA D.D.	3/6	3/9
WIRELESS DIRECTION FINDING P. D. K.	7/6	7/11
D.Dig. (Hons.), Fourth Edition	45/-	45/9
GUIDE TO BROADCASTING STATIONS. Fifth Edition BASIC MATHEMATICS FOR RADIO STUDENT., by F. M.	1/6	1/7
Colebrook, B.Sc., D.I.C., A.C.G.I. Second Edition	10/6	10/10
FOUNDATIONS OF WIRELESS. By M. G. Scroodie, B.Sc.		
M.I.E.E. RADIU LABORATORY HANDBOOK. Fourth Edition, by	7/6	7/10
M. G. Scröggle, B.Sc., M.I.E.E.	12/6	1 <mark>2/11</mark>
WILLIAMSON AMPLIFIER: Articles on design of a high-quality Amplifier	- 14	
SUPERHETERODYNE TELEVISION UNIT	3/6	3/9
(long-range) unit for use with the equipment described in Television Receiver Construction	2/6	20
		2/9
A complete list of books is available on application	a	
Obtainable from all leading booksellers of from		
ILIFFE & SONS LTD., Dorset House, Stamford Street, Lon	adon,	S.E.1.

WIRELESS WORLD" PUBLICATIONS

pear to arise from considering certain statements without their context. Statements which he rightly condemned as incorrect when applied to high-frequency oscillators actually refer to Class A resistanceloaded amplifiers. I think this is made sufficiently clear in the text (pp. 110-113). I think it is also fair criticism to say that A. H. C. gave his readers little indication of what the book is about. E. MAY.

continued

Erdington, Birmingham.

" Solving Parallel Problems "

MENTAL arithmetic is easy if one is using one's own mental processes, but may be more difficult if other people's are being followed. To my mind there is a simpler ap-proach to the calculation of the combined resistance of resistors in parallel than that outlined by D. A. Pollock in your March issue.

Any resistance R is equivalent to n resistances in parallel, each having the value $n\mathbf{R}$. Thus, to quote Mr. Pollock's first example of $I\Omega$ in parallel with 2Ω , 1Ω is equivalent to two parallel resistances of 2Ω each. The whole then becomes three 2Ω resistances in parallel, and the resultant is one-third of any individual one; i.e., $\frac{1}{3} \times 2 = \frac{2}{3}\Omega$.

Mr. Pollock's third example of 24,000 Ω and 8,000 Ω may also be worked out :-

$$\frac{\frac{1}{R} = \frac{I}{2_{4,000}} + \frac{I}{8,000}}{\frac{I}{2_{4,000}} + \left(\frac{I}{2_{4,000}} + \frac{I}{2_{4,000}} + \frac{I}{2_{4,000}} + \frac{I}{2_{4,000}}\right)}$$
$$= \frac{4}{2_{4,000}} = \frac{I}{6,000}$$

Therefore, $R = 6,000\Omega$.

In addition, three or more parallel resistances can be manipulated simply, provided a convenient lowest common multiple can be found.

Consider 10 Ω , 20 Ω and 30 Ω in parallel. The lowest common multiple is easily seen to be 60, and each resistance must therefore be considered as a number of parallel resistances of 602. Their numbers are, at a glance, seen to 6, 3 and 2, totalling II. The resultant resistance is thus $60/11 = 5.45\Omega$. London, S.E.11. R. PARFITT.

CLUB NEWS

Southend.-The contest for the new Pocock cup and other trophies competed for by members of the Southend and District Radio Society (G5QK) will take place on March 3st. Sec.: J. H. Barrance, M.B.E. (G3BUJ), 49. Swanage Road, Southend-on-Sea, Essex.

Sunderland .- The fifth talk in the series on valve manufacture which is being given by members of the staff of the Edison Swan Electric Co. to the

Sunderland Radio Society will deal with sealing, exhausting, agcing, etc. It will be given by J. Finney at 7.30 on April 19th at Prospect House, Prospect Row, Sunderland. Sec.: C. A. Chester, 38, Westfield Grove, High Barnes, Sunderland, Co. Durham.

Wadebridge.-The West of England Amateur Radio Club is holding a short-wave listening contest in the 20and so-metre bands from 1800 on April 8th to 2100 on April 9th. Sec.: C. Richards, W.E.A.R.C., St. Issey, Wadebridge, Cornwall.

Warrington .- Meetings of the Warrington and District Radio Society (G3CKR) are held on the first and third Mondays of each month at 7.30 at the Sea Cadet Headquarters, Wilderspool Causeway, Sec.: J. Speakman, Davy-hulme Cottage, Dark Lane, Whitley, Nr. Warrington, Lancs.

Watford.—Members of the Watford and District Radio and Television Society conduct a hospital service which includes the maintenance of the radio equipment in the Watford Peace Managial Hospital Meetings of the Memorial Hospital. Meetings of the club are held at 7.30 on the first and third Tuesdays of each month at The Cookery Nook, The Parade, Watford. Sec.: R. W. Bailey (G2QB), 32, Cassio-bury Drive, Watford Herts.

Manufacturers Literature

LLUSTRATED leaflets describing the DACIO mains portable and RGII radiogramophone, from Bush Radio, Power Road, London, W.4.

Supplementary list "Brand New Components, 1950," from A. F. Bulgin & Co., Bye Pass Road, Barking, Essex.

Leaflet describing the "Grampus" all-square welding vice for building angle framework, from C. Caspar & Co., 146-7, Grosvenor Road, London, S.W.1.

Leaflet No. 7, describing the Type SPIO slow-speed oscilloscope (o.1 to 50 c/s) for medical and industrial re-search, from A. E. Cawkell, 7, Victory Arcade, The Broadway, Southall. Middlesex.


Technical descriptions of "Cintel" Type 2000/5 stabilized e.h.t. power packs; R.C. oscillator and automaticrequency monitor; and microsecond counter chronometer, from Cinema Television, Worsley Bridge Road, Television, Lower Sydenham, London, S.E.26.

Leaflet describing "Elac" per-manent-magnet focus units, from Electro Acoustic Industries, Broad Lane, Tottenham, London, N.15.

Illustrated leaflet (V5/TT/50) giving details of Ferranti television tubes, from Ferranti, Ltd., Hollinwood, Lancs.

List of transmitters and receivers for the radio amateur, from Radiocraft, Ltd., 25, Beardall Street, Westow Hill, London, S.E.19.

Leaflet giving detailed specification of the Eddystone "750" communica-tions receiver, from Stratton & Co., Alvechurch Road, West Heath, Birmingham, 31.



List No. V.H.80 To mate with above, has strong laminated insulation of highest

quality.

values

values. List No. E.S.1. Moulded E.S. Fuse or lamp holder, with finest moulded and laminated bakelite insulation, and strong nickel-plated ter-minals. One of many popular types.



ILLUSTRATED

CATALOGUE ONE SHILLING

post free



A. F. BULGIN & CO. LTD. BYE-PASS ROAD, BARKIN Telephone: RIPpleway 3474 (Slines

WIRELESS WORLD, APRIL 1950

BULGIN

RANDOM RADIATIONS

By "DIALLIST"

Are Americans Insular?

THE NOTE on American insularity in last month's W.W. may have surprised readers who don't see much of U.S.A. publications; to those who see a good many of them it seemed just the kind of tactful statement that may do something to improve the present unsatisfactory position. I don't believe that American editors and writers wilfully belittle the great things in radio, radar and television that have originated and continue to originate here, in France, and in other European countries. What I think many of them do is, consciously or unconsciously, to play up to the desire of their readers to see their own land first in everything. By so doing they render these readers a disservice, for many of them remain woefully ignorant of important advances in various branches of electronics and telecommunications that are made in other countries. The average American owner of a television receiver does not, for example, realize two things of some importance regarding the relative merits and demerits of television in the U.K. and U.S.

The TV Aspect

The first of these is that the B.B.C.'s technique is immeasurably superior to that behind the bulk of U.S.A. television transmissions: I have never yet met an educated American who did not at once volunteer an opinion on these lines after seeing our television. In these notes I have quoted more than once extracts from American publications which show that they tolerate standards of linearity which would keep the B.B.C.'s telephone exchange busy with the complaints of irate viewers if they obtained here even for an evening or two. The second is that a television receiver of comparable screen size costs a good deal less here than it does in the States. I've often wondered why this should be so and I just don't know the full answer, though, of course, they have to cope with variable tuning. The American home market is probably ten times as big as ours and their valves are very much less expensive. But it is our manufacturers who have found out how to provide the public with the moderately priced receiver.

And Radar

I am completely flabbergasted by some of the post-war American articles on the subject of radar. One of these began: "There was nothing new about the magnetron True enough; but the cavity magnetron was revolutionary-and the article never so much as mentioned Boot or Randall! Another article led off with the astonishing statement: "It is not generally realized that at the beginning of the war the German radar was much superior to the British." Not, we were told, until America showed how things should be done was the position retrieved! Yet another article told its readers that until America came into the war and produced I.F.F. the British had no means of telling whether a "target" on the radar screen was friendly or hostile! Well, I was regularly using I.F.F. day and night from quite early days of hostilities and I know that our people invented not only the system, but also the name, which is, of course, short for Identification Friend or Foe. It's a pity that any country should give the appearance of trying to steal the applause in matters of science. Theoretical or applied science, like music and other forms of art, is international and should know no frontiers

Radierlscortia?

So, for at any rate four years including 1950, there won't be a Radiolympia. This year's show is to be held at Birmingham in September and for the three following autumns Earls Court has been chosen. A good site, I think, for it's easy to get to it from any part of London. I think it's a good idea to hold the radio show at Birmingham this year, for the town, apart from its own big population, is far more easily and more cheaply accessible than London to a great number of people living in the Midlands and the West. Thank goodness, the proposal (quite strongly supported by some sections of the radio industry) to hold the national radio show in June instead of September was not adopted. The surest way of making the radio exhibition a sickening flop would be to hold it in the hottest, finest and traditionally most glorious outdoor month in the British calendar.

Women and Wireless

"FREE GRID" and others have remarked not once but many times on the general inability of the allegedly gentler sex to tune a radio receiver by ear. To me it is one of the profounder mysteries of nature that a woman with a genuine love of music can listen spellbound to the rendering of an Albert Hall concert by a set that is anything up to a couple of kilocycles off tune. Mrs. Diallist, for example, can never have enough music, whilst I can endure only small and infrequent doses of anything that is not simple, cheerful and what Americans might call easy on the ear. Yet, whenever I go into the room where the broadcast receiver lives and find her listening to a musical transmission that she has herself tuned in I dash to the control knobs almost in one bound. My unmusical ears are offended by the lopped sidebands and instantly rebel against a cacophony which their musical opposite numbers were accepting as euphony.

The More it Grows

As MORE stations come into operation the popularity of television as a form of home entertainment should increase far more rapidly than would be expected from the number of people that each transmitter adds to those within receiving range. Here's the reason. Every station will be connected to London by a two-way link; it will therefore be possible to transmit to and relay from London events taking place in any television area. There is no doubt that "actu-ality" broadcasts are those making the strongest appeal to viewers. So far, these are limited to events in the London area; but it will soon be possible to tap the Midlands. Later will come the North of England, Scotland and the West. When television can show the whole country the Grand National, the Waterloo Cup, a rugger match at Murrayfield or Cardiff, soccer at a large selection of grounds, a meet of the Devon and Somerset at Dunkery Beacon, and things of that kind, its appeal will become irresistible.

Fine Limits of Accuracy

VALVE CHARACTERISTIC METER

SPECIALLY USEFUL FOR TELEVISION WORK

A comprehensive instrument built into one compact and convenient case, which will test any standard receiving or small power transmitting valve on any of its normal characteristics and under conditions corresponding to any desired set of D.C. electrode voltages. A patented method enables A.C. voltages of suitable magnitude to be used throughout the Tester, thus eliminating the regulation troubles associated with existing simple D.C. testing methods.

A polarised relay protects the instrument against misuse or incorrect adjustment. This relay also affords a high measure of protection to the valve under test. Successive settings of the Main Selector Switch enable the following to be determined :--

Complete Valve Characteristics including Ia/Va, Ia/Vg, Ia/Vs. Amplification Factor, Anode, A.C. Resistance, 4 ranges of Mutual Conductance covering mA/V figures up to 25 mA/V at bias values up to 100 V., together with "Good/Bad" comparison test on coloured scale against rated figures. "Gas" test for indicating presence and magnitude of grid current, inter-electrode insulation hot and col I directly indicated in mcgolms, separate cathode-to- cater insulation with valve hot. Asis Rectifying and Signal Diode Valves under reservoir load conditions, and covers all the heater voltages up to 126 volts.

The instrumen: operates on A.C. main, 103-233V,, 5:-50 c/s. The AUTOMATIC COIL WINDER & ELLCTRICAL EQUIPMENT CO., LTD WINDER HOUSE, DOUGLAS STREET, LONDON, S.W.I. Phone : VICtoria 3404-9

Precision Electrical Testing Instruments

A

- APRIL 1950

B.C.C. V.H.F.

RADIO TELEPHONE

The B.C.C. Mobile Radio-Telephone illustrated here wil! give two-way communication with the Fixed Station up to a distance of 25 miles or with the

This B.C.C. equipment sets a new standard in V.H.F. Communications Technique and has been approved by the G.P.O. and Home Office. The complete range con-

Fixed Stations ... Models LIII & HIII Mobiles Models L67 & H67

Hand Portables ... Models L45AV & H45AV This equipment can be supplied to cover any spot frequency in the 75-100 Mc/s or 150-185 Mc/s bands.

portable Pack-set up to 5 miles.

Write now for full details and outstanding features

of this remarkable

sists of :

Pack Sets ...

equipment.

EOUIPMENT

... Models L45V & H45V





2

Size T/R. 11 žin. × 8in. × 4in. (30 cm. × 21 cm. × 10 cm.) Power Pack 8in. × 5 žin. × 3 žin. (21 cm. × 14 cm. × 8 cm.) Weight T/R 15 ž lbs. (7 kg.), Power Pack 9 ž lbs. (4.2 kg.) The Transceiver is easily installed below the instrument panel with the small power pack in any convenient place. The remarkably low battery drain permits connection of the set to the car batteries, obvlating the cost and weight of auxiliary accumulators or larger dynamo.

BRITISH COMMUNICATIONS CORPORATION LTD. Gordon Avenue, Stanmore, Middlesex. Tel. GRImsdyke 1455

INTRICATE PARTS

but not too

intricate

for



Made in Three Principal Materials FREQUELEX

An insulating material of Low-Di-electric Loss, for Coll Formers, Aerial Insulators, Valve Holders, etc. PERMALEX

A High Permittivity Material. For the construction of Condensers of the smallest possible dimensions. TEMPLEX

A Condenser material of medium permittivity. For the construction of Condensers having a constant capacity at all temperatures.

BULLERS LOW LOSS CERAMICS

BULLERS LTD., 6, Laurence Pountney Hill, London, E.C.4 Telegrams: "Bullers, Cannon, London"

Phone : Mansion House 9971 (3 lines)

Spire Speed Nuts reduce the number of parts to be handled. Can they be assembled better and *cheaper*? Yes, their relatively large bearing surface and self-locking spring tension eliminate need for plain washers or separate locking devices. They are fixed in a moment; *stay* fixed as long as you like. It's their unique double-spring action that gives Spire such a grip. Will you see what Spire, fastest thing in fastenings, can do to help you? Write for more information now.



Enquirles to :

"SPIRE'S



OUR ASSEMBLY COSTS

The SNB type of Cable Clips are made as standard to suit up to 1" dia. Spring steel takes a kindly view of small variations in O/D. Spire Clip and screw replaces pressing, bolt, nut and washer. Two parts instead of four

THAT'S FIXED THAT

Simmonds Aerocessories Ltd., Byron House, 7-8-9, St, James's Street, London, S.W.1. HEAD OFFICE AND WORKS: TREFOREST GLAMORGAN 16

SOUND & VISION KIT

21 Valves. Suitable for 9in., 10in. and 12in. Mignetic Tubes. Less Tube, tube holder and Mask. Chassis all stam ord out. State whather for Sutton Coldfield or Alexandra Park. Complete with booklet, instructions, etc. £21 12s. 6d. carr. paid. Pre-Amplifier de Luxe. Consisting of power pack and two R.F.E. Built up and enclosed in case. £7 12s 6d. carr. paid. Small Pre-Amplifier. No power pack. 42s. 6d. carr. paid. Co-Axial Aerial. 75 ohms. 1s. 6d. per yd. All new.

MAINS TRANSFORMERS, FULLY INTERLEAVED,

SCREENED AND IMPREGNATED. ALL PRIMARIES ARE 230/250 v. Half Shrouded.

HS63. Output 259/0/25Cv. 60 m/a. 6.3v. at 3 amps. 5v. at 2 amps. 15/6 HS43. Windings as above. 4v. at 4 amps. 4v. at 2 amps...... 15/6 Output 2 252/0/250v, 80 m/a. 17/6 HS2

· · · · · · · · · · · · · · · · · · ·	7/6
	7/6
	9/6
	916
1	9/6
1	

Fully Shrouded

Output	
FS2. 25)/ J/250v, 80 m/a.	19/6
FS39. 30)/1/30Cv. 80 m/a.	19/6
FS3. 35)/)/350v. 80 m/a.	196
FS1X. 2;)/)/25Cv. 100 m/a.	21/6
FS30X. 3))/)/300v. 100 m/a.	21/6
FS3X. 3;)//350v. 100 m/a.	21/6
All the above have 5.3-4-0v. at 4 amps., 5-4-0v. at 2 amps.	
F543. Output, 425/0/425v. 200 m/a. 6.3v. 4 amps. C.T. 6.3v.	
4 amps. C.T. 5v. 3 amps. Fully shrouded	42/6
	-1-1-0
	62/6
4 amps. C.T. 5v. 3 amps. Fully shrouded	orio
F30X. Output, 300/0/300v. 80 m/a. 6.3v. 7 amps. 5v. 2 amps.	2416
Framed, Flying leads	26/6
F35X. Output, 350/0/350v. 250 m/a. 6.3v. 6 amps. 4v. 8 amps.,	E D I A
4v. 3 amps., 0-2-6.3v. 2 amps. Fully shrouded	59/6
FS163X. Output, 353/3/350v. 160 m/a. 6.3v. 6 amps. 5v. 3 amps.	-
Fully shrouded	37/6
FS43X. Output, 425/0/425v. 250 m/a. 6.3v. 6 amps. 6.3v. 6 amps.	
5v. 3 amps. Fully shrouded	57/6
HS6. Output, 253/3/250v. 100 m/a. 6.3v. 6 amps. C.T. 5v. 3 amps.	
For receiver R1355. Half shrouded	24/6
HSI50. Output, 353/0/350v. 150 m/a. 6.3v. 3 amps. C.T. 5v.	
3 amps. Half shrouded	25/9
F36. O stput, 253/3/250v. 100 m/a. 6.3v. 6 amps. C.T. 5v. 3 amps.	
Half shrouded	25/9
FS120. Output, 350/0/350v. 120 m/a. 6.3v. 2 amps. C.T. 6.3v.	
2 amps. C.T. 5v. 3 amp. Fully shrouded	27/6
The above have inputs of 200/250v.	
The above have inputs of zoo/zoov.	

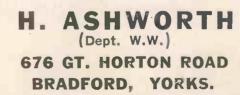
FILAMENT TRANSFORMERS

F4. Output, 4v. 2 amps.	7/6
F6. Output, 6.3v. 2 amp.	7/6
F66. Output, 6.3v6 amps.	5/3
F6X. Output, 6.3v3 amps	5/-
F12. Output, 12.6v. tapped 6.3v. at 3 amps	15/6
F24. Output, 24v. tapped 12v. at 3 amps	21/6
F12 and F24 framed with Flying Leads.	
FU6. Output, 0-2-4-5-6.3v. at 2 amps.	9/-
F29. Output, 0-2-4-5-6.3v. at 4 amps.	15/-
FU6 and F29 clamped with Flying Leads.	
F5. Output, 6.3v. at 10 amps. 5v. at 10 amps. 12.6v. at 5 amps.	
10v. at 5 amps	31/6
F6/4. Output, four at 6.3v. tapped at 5v. at 5 amps. per winding,	
giving by suitable series and parallel connections 24v. at 5 amp.,	
20v. at 5 amp., 18v. at 5 amp., 15v. at 5 amp., 12.6v. at 10 amp.,	
10v. at 10 amp., 6.3v. at 20 amp., 5v. at 20 amp	47/6
F5 and F6/4 framed with Flying Leads	
OUTPUT TRANSFORMERS	
UUIFUI INANGFURMENG	

MOPI. Ratios 26, 46, 56, 66, 90, 120-1 50 m/a. max. current. C.T. for Q.P.P. Class B, etc. Secondary 2/4 ohms. Top panel	
and clamped each	5/
OPI. Midget Power Pentode, ratios 30, 60, 90-1, 40 m/a., Secondary 2/3 ohms	3

OP2. Midget Pentode, ratios 45-1, Secondary 2/3 ohms. 40 m/a. OP10. 10/15 watts output. 20 ratios on Full and Half primary 1/3 ohms. 40 m/a. per doz. 33/-OP10. 10/15 watts output. 20 ratios on Full and Half primary 16/3 OP30. 30 watts output, 20 ratios on Full and Half primary.....23/9 Williamson's O.P. Transformer to Author's specification £3/12/6 Chokes for Williamson's Amplifier. 30H at 20 m/a., 15/6; 10H at 150 m/a. 29/6

C.W.O. (add 1/- in £ for carriage), all orders over £2 carriage paid.



Excerpts from recent reviews of the CORNER RIBBON LOUDSPEAKER The Gramophone (Jan. 1950)

This loudspeaker must, I feel, be considered as one of the most advanced designs so far made available to the public anywhere in the world. . .

. . the Corner Ribbon gave the most natural reproduction I have so far encountered.

Wireless World (Jan. 1950)

Transients. . . One does not need to wait for loud and dramatic passages in the music to demonstrate this. It is there all the time, in the bowing attack of strings in pianissimo passages and in other subtle ways that will be appreciated by those who have ears to hear.

For all reviews and all

public demonstrations of the Corner Ribbon Loudspeaker the following equipment was used :---

AMPLIFIER Type QA12/P-capable of the finest quality of reproduction yet achieved, the performance being determined by the limitations of the loudspeaker employed. As supplied to the B.B.C. £30.0.0 . .

PICK-UP

Type C/500 with elliptical reproducing point and con-nected via type CQA/R Compensator unit. Com-plete pick-up and com-£9.6.0 pensator ..



CORNER RIBBON LOUDSPEAKER £83.0.0


Other loudspeakers for those with less to spend but who still require the best performance for the available outlay include the SL.15 Labyrinth at £19,10.0 and the Concert Labyrinth at £48.0.0.



IOmm

10mm Sub-Miniature Valves -FIRST BRITISH RANGE For Communications and Industrial Equipment

The sub-miniature valves listed below are the first of a wide range which offers special advantages in communication and industrial equipment where saving in space and weight is of importance. The range includes battery and mains types together with voltage stabilisers. All types with the exception of the diode EA76 are built on flat B8D glass bases on which the leads are disposed on a pitch circle of 6mm diameter.





MULLARD NEWS LETTER If you are not already on the mailing list for this service of advance information on new valves, please write to us for full particulars on your business letterheading.

Туре	Description	Length (mm)	Filament (V)	or Heater (mA)	Va (V)	∀g2 (∀)	Vgi (V)	la (mA)	gm (ma/V)	га (КΩ)	Pout (W)
DF72	Sharp cut-off R.F. Pentode	41.2	1.28	25	67.5	67.5	0	1.7	1.0	650	-
DF73	Variable-mu R.F. Pentode	41.2	1.25	25	67.5	67.5	0	1.7	0.8	450	-
DAF70	Single Diode A.F. Pentode	41.2	1.25	25	67.5	67.5	0	0.9	0.45	200	-
DL75	A.F. Output Pentode	41.2	1.28	25	90	90	-3	1.3	0.67	500	0.047
EF70	High Slope R.F. Pentode with short g3 base	38	6.3	200	100	100	-2	3.0	2.3	100	
EF72	High Slope R.F. Pentode	38	6.3	150	100	100	-1.4	7.0	8.0	200	
EF73	High Slope non-R.F. Pentode	311	6.3	200	100	100	-2.0	7.8	5.0	250	-
EC70	R.F. Triode for use as Oscillator up to 800 Mc/s	38	6.3	150	100	_	-2.0	13	5.5	3.6	0.75 500 Mc/
*EA76	Single Diode	28.4	6.3	150	180 (r.m.s.)	-	-	9 (max)	-	-	-
70B1	Voltage Stabiliser	90.Z	V burr	ning=70V	., Curren	t range=	5-15 mA.	A.C. res	istance=3	300(2.	-

* 5 mm diameter bulb. Leads disposed on pitch circle of 2.3 mm diameter.



INDUSTRIAL POWER VALVES · THYRATRONS · INDUSTRIAL RECTIFIERS · PHOTOCELLS FLASH TUBES · ACCELEROMETERS · CATHODE RAY TUBES · STABILISERS AND COLD CAIHODE TUBES **REFERENCE LEVEL TUBES** . . . ELECTROMETERS, ETC. MULLARD ELECTRONIC PRODUCTS LTD., CENTURY HOUSE, SHAFTESBURY AVENUE, LONDON, W.C.2

New Two Speed-m F # da At the turn of a switch you

LONDON. W.1.

THIS MONTH'S BARGAIN RECEIVING UNITS TYPE 25 LESS VALVES. IN GOOD CONDITION.

7/6d. post free.

Can easily be converted into Medium wave-band Receiver.

Contains two 465 Kcs. I.F. Transformers,

Retail price, without

pick-up £12-10-0

have two speeds, 331/3 or 78 r.p.m. The Turntable is a full 12" diameter; its main spindle precision ground and lapped, runs in phosphor bronze bearings. The synchronous motor is virtually vibrationless and is suitable for playing standard, transcription and microgroove recordings. Guaranteed mechanically perfect. New super lightweight pick-up available with the interchangeable heads for microgroove and standard recordings.

Manufactured by

6

A. R. SUGDEN & CO. (ENGINEERS) LTD. WELL GREEN LANE

ALEC

RECORD PLAYERS AND MOTORS Collaro RC49. A single-knob-controlled mixed automatic Record Changer for A.C. operation on 100/150 volts supply ... fl4 6 8 Collaro Rim Drive Gram Unit. Comprising motor board, with auto stop motor and 10in. turntable. A.C. operation 100/250 volts. With Bakelite arm and magnetic pick-up-AC504MB ... £5 3 3 With Bakelite arm and crystal pick-up-AC505CB ... £5 17 6 Collaro AC47 Motor. A heavy duty speed-controlled motor with a 12in. non-magnitic turntable. Fixing bolts and rubber suspension provided. A.C. opera-tion 100/250 volts ... £5 18 2 Collaro U48 Motor. The latest inter-ference-free, totally enclosed A.C./D.C. gram motor with auto stop and 12in. turn-table. For operation on 100/250 volts A.C./D.C. Consumption only 14 watts 29 14 2 DECCA Record Player Unit. Com-

ES 14 2 DECCA Record Player Unit. Com-prising motor board, turntable and well-known Decca light-weight pick-up £8 14 2 PICK-UPS

known Decca light-weight pick-up 20 19 20 PICK-UPS Wilkins & Wright. A light-weight moving coil pick-up with a frequency response from 5 to 15,000 cps. Including transformer £7 10 7 Connoisseur. A magnetic pick-up giving 0.5 volts at the secondary of the special coupling transformer. Response 25-12,000 cps. Including transformer £4,10 5 Goldring 121. An attractive light-weight pick-up requiring no trans-former. No transformer equired £3 15 5 Replacement sapphire for above 9 9 Goldring Headmaster. Complete with three quickly interchangeable heads to suit all types of recordings, matching transformer and Goldring Tonaliser 20 5. S12 Model now only £2 0 6. S12 Model now

SPEAKERS SPEAKERS Goodmans Axiom 22. The latest high-fidelity 20-watt permanent magnet 12in. speaker Goodmans Axiom 12. 12in. speaker with twin cones, 15 watt £8 8 0 Wharfedale W12 Unit. 12in. unit with frequency response from 25 to 10,000 cps. peak input, 15 watts frequency response from 25 to Wharfedale. W10 C/S. The popular 10in. speaker for quality enthusiasts. Speech coil 2/3 ohms or 12/15 ohms frequency for 25 0

18, TOTTENHAM COURT ROAD,

SHOP HOURS : Mondays to Fridays 9-5.30. Saturdays 9-1 FULL MAIL ORDER FACILITIES :: PLEASE ADD POSTAGE

popular IUin. speaker for quality et	ithu	Slast	is.
5 ohms		5	
Wharfedale Golden 10C3. An	n in	crea	s -
ingly popular 10in. unit provid	ling	goo	bd
quality at a resonable price	£4	10	0
Other well-known Wharfedale spe	aker	• uni	ts
available from stock are listed belo			
note new prices.)			
Wharfedale 10in, Golden			
(2/3 or 12/15 ohms)	£4	0	0
Super 8in, CS	£4	0	0

og far

PRODUCT

YORKS.

BRIGHOUSE

Phone : MUSeum 2453, 4539

urchase Ta:

\$5.8.4

Connoisseur

 :	£4	0	0
 :	£1	17	0
 3	£1	12	6
	£1	2 .	6
		£1 £1	£1 17 £1 12

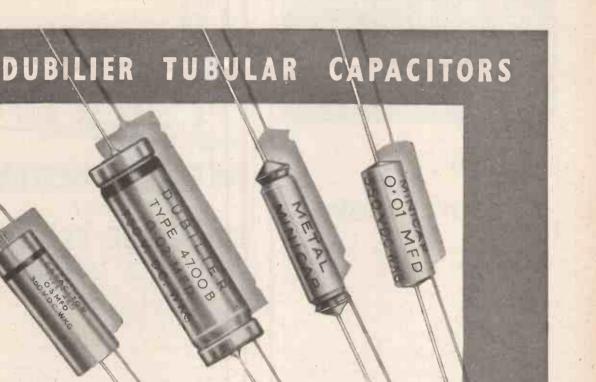
SAPPHIRE Standard size, straight or trailer type, RUBY each 8/8 Miniature size, straight or trailer type, SAPPHIRE each 6/6 Miniature size, straight or trailer type, RUBY each 8/8

Please state type of pick-up when ordering.

VIEWMASTER

All specified components now available for London and Birmingham Editions at Current Prices. each £6 17 6

Table Cabinet, as specified.



Of the many forms of capacitors available, one of the most popular is the Tubular Paper, which fits most conveniently into any wiring assembly. In order to meet specific requirements, Tubular Capacitors must be chosen with care by the designer and engineer; Dubilier Tubular Paper Capacitors are produced in a wide range covering all needs, for instance :--

A. Type 460 Tubular Paper Capacitors for all general requirements.

B. Metal-cased Tubular Paper Capacitors for use in Tropical conditions.

C. Metal-cased "Minicap" Tubular Paper Capacitors to withstand severe tropical conditions and high altitudes. D. "Minicap" Tubular Paper Capacitors for miniature application combining minimum size and weight with excellent electrical properties.

.7

We shall be pleased to forward full technical details of these Capacitors upon request, and our technicians are always at your service for consultation with regard to their use.



D22

MAKERS OF THE WORLD'S FINEST CAPACITORS DUBILIER CONDENSER CO. (1925) LTD., DUCON WORKS, VICTORIA ROAD, NORTH ACTON, W.3 (Phone: Acorn 2241 (5 lines). 'Grams: Hilvoltcon, Phone, London. Cables: Hilvoltcon, London. Marconi International Code



8

No! don't move

There's no need to get closer to the television screen to see detail. Stop where you are and let a Magnavista Television bring the picture to you !

See the pictures larger, clearer and without distortion with the aid of a Magnavista lens which has a wide angle of view.

> Lock for the Magna ista name - your g arantes of quality

PRICES

Туре	£	s.	d.
A.7, 6 in	3	3	0
A.1, 2, 4, 5, 8 and 9, 9 in	4	14	6
D.I, C.I, 10 in. and 12 in	5	5	0
D.I, 15 in.	5	15	6
A.3 (Un.versal), 9 in	6	16	6
B.2 (Universal), 10 in	7	7	0

MAGNAVISTA Magnification is Television Perfection



RE NEWS ABOUT EDDYSTONE BE EDDYSTONE "YACHTSMAN'S RECEIVER (M DEL 720)

A new instrument designed for use in cabin cruisers, yachts, and small craft generally operating from 12 volts D.C. (consumption 2 amps). Internal loudspeaker. The wave range is 80 to 620 and 900 to 2,300 metres, covering the following services :-

- I. Weather forecasts (B.B.C. and Airmet). 2. Time Signals.
- 3. Consol Navigational System 4. Trawler and small ship band 5. 600 metre international 6. News and general broad-distress band casts

Made with the most reliable tropical-proof components the receiver is suitable for use in salt laden atmosphere. An outstanding example of EDD $JS \Gamma JNJ$ speciality design —a receiver made for a speci ic purpose. AVAILABILITY TO BE ANNOUNCED SOON

EDDYSTONE COMMUNICATIONS RECEIVER (Model 750)

The new high-performance short and medium-wave receiver employing the double-superheterodyne principle

> Price £49 10s. SUPPLIES NOW COMING THROUGH

WEBB'S **RADIO STATION** LOG-BOOK

An indispensable item for both the licensed radio transmitting station and the short-wave listener, who can record stations heard with all necessary details. 144 pages on good quality writing paper, clearly printed and ruled in accord-ance with modern ideas. THIS LOG-BOOK OFFERS REALLY GOOD VALUE FOR MONEY. In the approved format, size 94in. x 84in., opens long-wise and remains flat.

Price to collers 3/4 each plus Sd. by post

We can supply radio dealers and RADIO SOCIETIES at special trade terms for minimum quantities of one dozen.

Webb's Radio, 14, Soho St., Oxford St., London, W.1, Phone : GERrard 2089. Shop Hours : 9 a.m. - 5.30 p.m. Sats 9 a.m. - 1 p.m.

APRIL 1950

RECORD IT ON

A once-in-a-lifetime performance ----and with the Soundmirror it is yours to keep.

That is the intimate, personal pleasure of Soundmirror ownership—you make your own personal recordings of the music of the masters for playback whenever you wish.

Made in England: Protected by British and Foreign Patents and Patents Pending.

TAPE

MAGNETIC

£62 0 0 EXCLUSIVE OF MICROPHONE.

RECORDER

a

- Anyone can operate the Soundmirror. One single fingertip control provides for Play—Record—Rewind or Fast forward requirements.
 Recordings on reels of inexpensive magnetic tape can be played back
- at once.
 Recordings can be retained permanently, or old items erased as
- countless new recordings are made.
- Sections of reels may be cut and joined together.
- Sound Library. You can build up your own Sound Library of Music, Talks, Family happenings Weddings, Birthdays, etc.


Write for full details or a demonstration by appointment to the manufacturers :---

THERMIONIC PRODUCTS LTD

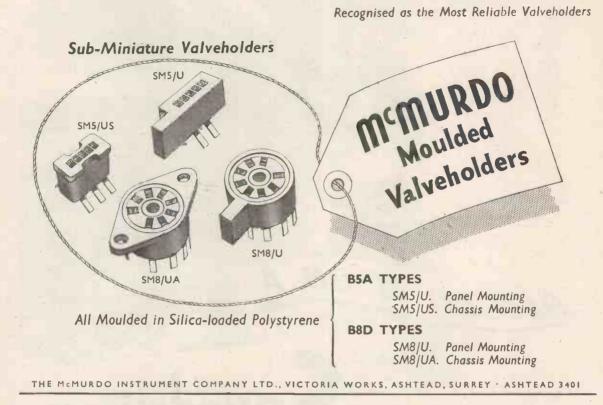
(DIVISION S/M-W/W)



MORRIS HOUSE, JERMYN STREET, HAYMARKET, LONDON, S.W.I Telephone : Whitehall 6422 (5 lines)



APRIL 1950





-SIMON SOUND SERVICE-

Recorder House, 48/50 George Street, Portman Square, London, W.I., England

Telephone : Welbeck 2371 (4 lines)

Telegrams : Simsale, Wesdo, London


To the electrical and radio service engineer

An oscilloscope in miniature .

The criterion of usefulness of a cathode-ray tube as an oscilloscope is the ratio of the screen diameter to the diameter of the spot but there is a practical limit to the extent to which the screen diameter can be reduced, even though the spot size is reduced in proportion. One outstanding feature of this oscilloscope is the comparatively large screen for an instrument of such small dimensions. Although the overall dimensions of the case are $11\frac{1}{2}$ in. $\times 5\frac{3}{4}$ in. $\times 4\frac{1}{4}$ in., the tube has a $2\frac{3}{4}$ in. screen.

List Price £27 . 0 . 0 (Discount to the Trade)

> The Miniature Cathode-ray Oscilloscope Type 244



METROPOLITAN-VICKERS ELECTRICAL CO. LTD. MANCHESTER 17, ENGLAND

· 11

RE 902

CHTING THE CRIME WAVE GUARTZ CRYSTAL UNITS

The Police "999" emergency call system depends for its successful operation on instantaneous radio communication between Police headquarters and the fleet of patrol cars. Radio equipment in the patrol cars is used under the most arduous conditions but it must be available for instant use 24 hours in the day.

No wonder then that more and more Police authorities throughout the country are using G.E.C. quartz crystals in their radio equipment.

Pioneering research and experience in making over a million units, ensure a product of the highest quality. For all your quartz crystal requirements be sure to specify G.E.C.

Quick delivery service for urgent requirements for experimental or replacement purposes.

Write for our leaflet QC.4904.



SALFORD ELECTRICAL INSTRUMENTS LTD PEEL WORKS, SILK STREET. SALFORD 3, LANCS. A Subsidiary of THE GENERAL ELECTRIC CO. LTD., OF ENGLAND



THIS SET

will satisfy your expert judgment

When you criticise a radio, you must in fairness, ask yourself: Is this set as good as it could be for the price? When you examine a Sobell set, any Sobell set, we feel confident that you will agree that it gives superb value for the money.

Look at Model 610, for instance. It is a typical model from the large Sobell range—a 6 valve, all-wave superhet with easily removable scale for new wavelengths, 10" speaker, and 6 watts push-pull output, A.C. mains, 200/250 volts. We invite you to check every component—circuits, signal rectification, tuning controls, the I.F. selectivity, the radio sensitivity. We know that you'll find them even better than you expected.

WITH

2 years

FREE ALL-IN-SERVICE

★ Valves and Cathode Ray Tubes are subject to the standard B.V.A. guarantee. Because you know much more about radio than the average man-in-thestreet, we needn't stress the fact that we just couldn't afford to operate the Sobell 2 years free maintenance plan* if our sets were not the good sets they are.

The Sobell dealer in your district will be glad to arrange a demonstration of any of the new models—one of which will suit your pocket, and give you the technical efficiency you so rightly demand—a set you will be proud to own.



RADIO AND TELEVISION

SOBELL INDUSTRIES LTD., Langley Park, Slough, Bucks. Tel.: Slough 22201/5

OODM 4

ISWATTS (3)/58 MH UDIONS

12" P.M. Loudspeaker 15 Watts Peak A.C.

AUDIOM 60

REGISTERED TRADE MARK



In their tradition of excellence

proudly present

the

model we recommend Goodmans High Fidelity Heavy Duty Output Transformer Type H.4 or Multi Ratio General Purpose Output Transformer Type T4/123 (5,000, 8,000, 10,000, 14,000 ohms pushpull). Nett Weight, 5 lbs .-- 2,265 grammes MORE FLUX DENSITY-GREATER EFFICIENCY-IMPROVED PERFORMANCE. A single cone medium heavy duty reproducer with an outstanding smoothness in response and performance. The magnet assembly using anisotropic material provides a total flux of 158,000 maxwells on a 14in. pole, the back centring device being a dustproof linen disc with concentric corrugations. Func-tional in design and of robust precision construction, this 12in. unit meets the most modern needs in the field of Public Address Installations, small cinemas, high power radiogramophones, etc.

Also available ready mounted in a strongly constructed mahogany cabinet (Model AL/5).

Overall Diameter 12 5/16in. (31.3 cms.)
Overall Depth 6 15/16in. (17.6 cms.)
Voice Coil Diameter
Fundamental Resonance 75 c.p.s.
Voice Coil Impedance 15 ohms
Power Rating
Flux Density
Total Flux
Nett Weight 12 bs. 13 ozs. (5,810 grammes)
Finish Grey Rivelling Enamel.

GOODMANS INDUSTRIES LTD., Lancelot Rd., Wembley, Middx. Tel.: Wembley 1200 (8 lines). 'Grams : Goodaxiom, Wembley.

APRIL 1050



By courtesy of AMPLIVOX, LTD,

14

RAINHAM

. ESSEX · ENGLAND · Telephone : Rainham Essex 240

STAND No. 2, R.C.M.F. EXHIBITION, 17th-19th APRIL, 1950 Great Hall, Grosvenor House, Park Lane, London, W.I

GOOD NEWS for the discriminating gramophone enthusiast **GREAT REDUCTION IN PRICES**

SENIOR MODEL

This has a handsome bakelite tone arm with offset head to facilitate tracking. The performance is superb and will give you new pleasure from your favourite recordings. Old price, including Purchase Tax, 65/-.



MODEL S.IZ

A perfectly straight tone arm fitted with the improved Rothermel Cartridge head which minimises breakage of the crystal element under ordinary use. The S.12 gives a very high per-formance over a wide frequency range.

Old price, including Purchase Tax, 60/8. NEW PRICE 26/-

of ROTHERMEL CRYSTAL PICK-UPS

To bring the more expensive models within the reach of the most slender purse, the famous Rothermel Crystal Pick-ups have been greatly reduced in price. Now, the superb performance of these high class instruments can be enjoyed by all all.

(This price reduction came into force on lanuary 1st. 1950.)

CONCERNING CRYSTALS

ROCHELLE Salt Crystals lend themselves admirably for use in the construction of High Fidelity Electrical Pick-ups. The chief characteristics of these instruments are clearness of attack and extreme somitivity, giving a large output voltage for direct connection to the domestic Radio Receiver. The Pick-up Cartridge consists of a bimorph crystal element, coupled to a light stylus Dimorph crystal element coupled to a light stylus chuck. Due to the flexibility of the crystal, very little mechanical damping is required, resulting in an element having excellent characteristics with a rising low frequency response to com-pensate for recording deficiencies.

JEWEL TIPPED NEEDLES

These give hundreds of playings, and improve reproduction with negligible wear on records. Straight, Trailer and Miniature types are available. If your retailer cannot supply, write direct to the Purchase Tax 11/6. pioneers of Crystal Pick-ups.



The well-known popular Pick-up embodying the improved Rothermel Cartridge head. Although moderately priced, it gives a very high perform-ance and is thoroughly recommended for allround use

Old Price including Purchase Tax, 60/8.

NEW PRICE 26/-Purchase Tax 11/6.



This has been expressly designed to bring high fidelity crystal reproduction within the reach of all. Although the price is low, it nevertheless possesses many of the features found in the more expensive models. A thoroughly sound instruexpensive models. A thoroughly sour ment with a remarkable performance. Old Price, including Purchase Tax, 36/2.

NEW PRICE 19/6 Purchase Tax 8/8.

Phone: Maida Vale 6066 (3 Lines)

R. A. ROTHERMEL LTD., Canterbury Road, Kilburn, London, N.W.6.

NEW high efficiency



Actual size illustration

RATINGS

Fildment Voltage
Filoment Current0.14 amp
Peak Inverse Voltage 15 max. kV *
D.C. Output Current 2 max. mA
Peak Anode Current
Curge Anode Current. 40 max. mA
Anode to filament capacitance . 0.65pF

* For circuits where anode and filament voltages rise at approximately the same rate, e.g., as in fly-back and R.F. oscillator circuits. Where used on power input circuits with full A.C. anode voltage applied on switching. the maximum P.t.V. is 10 kV. E.H.T. rectifier for Television Tubes

031

srar

MINIATURE BULB

The Osram type U37, because of its low filament rating and capacitance, greatly improves circuit efficiency. This miniature directlyheated half-wave rectifier has been primarily designed to provide EHT for cathode ray tubes from an R.F. source or by rectification of the fly-back voltage. It is also suitable for use in peak reading voltmeter circuits where its low capacitance allows satisfactory operation at high frequencies and its 1.4 volt filament may be operated from a single unit cell. It is a soldered-in type valve, 48 mm. overall excluding connections.



THE GENERAL ELECTRIC CO. LTD. MAGNET HOUSE, KINGSWAY, W.C.2

16

WIRELESS WORLD

APRIL: 1950

BUILD YOUR OWN EHTUN

Send 6d. for a copy of "The All Metal Way" containing full details of this and other radio applications, to Dept. W.W.4.

"The All Metal Way" tells you how to build 4 simple, safe and efficient E.H.T. units with



and also gives details of rectifiers for H.T. and L.T. supplies and detection.

> Three E.H.T. units are described where E.H.T. up to 5kV is obtained from the 350-0-350 volts winding of the normal mains transformer; and one unit which gives up to 6kV from the line output transformer.

WESTINGHOUSE BRAKE & SIGNAL Co., Ltd. 82 YORK WAY, KING'S CROSS, LONDON, N.I

THE TAYLOR BUZZER

This small buzzer has a number of applications, such as continuity testing, a signal for telephones and communication circuits, or as a source of interrupted supply for bridge circuits.

It operates at approximately 500 cycles per second, and the consumption at 3 volts is very approximately 100 mA. Also it will operate satisfactorily from 4 volts A.C. 50 cycles.

TAYLOR ELECTRICAL INSTRUMENTS LTD 419-424 MONTROSE AVENUE, SLOUGH, BUCKS, ENGLAND Tuisphone SLOUGH 21381 (4 lines) Grams & Cables TAYLINS, SLOUGH

M.R. SUPPLIES Ltd

(Established 1935)

(Established 1935) Selected material only—all new and perfect. All prices nett. PUBLIG ADDRESS SPEAKERS. Real opportunity for brand new G.E.C. model 1886 10-wait Pressure Units, 150hms coil, with built-in line transformer, in weather-profocwline, §5 model for only 65/- despatch 16/0, or complete with all-metal 30 in. Projector Horn, 25/12/3, or with 42in. true exponential Horn, with detachable lare, all metal, 58/7(6). Complete speakers carriage paid England and Wales, 67 EEL, PEPPOINI and tail P.A. Speakers, astending up to 12ft., strong and rigid, 55/- (des. England 5/-, Scotland/Ireland 8/6). P.A. contractors please note the above astroctive offert.

sttra e offers

bore astimative offers. ROTARY CONVERTERS. New machines under half list price. Input 110 v. D.C. output 330 v. 50 c.1 ph. 100 watts, $\pounds 5/17/6$ (des. 5/-). Also same machine monnied on all-wave radio filter, $\pounds 9$ (des. 5/-). ANODE CONVERTERS (Rotary Trans-formers). The most useful rating—new and boxed. Input 12 v. D.C., output 250 v. 125 ma. D.C., 25/6 (des. 1/6). **HIGH DUTY PRESSURE VANE FUMPS.** Made to top specification in bronze throughout for Admirtally. Power required to drive 1 h.p. Will pump 3,000 g.p.h. against 75ft. head, suction lift up to 25 feet. Will move liquids or air. Industrial concerns will be supplied with photograph, giving dimensions, on request. Price 26/15/- (des. 4/6). Also the reliable STUART GENTEIFUGAL PUMPS from stock. Self-contained Motor/Fump Units for 220/250 v. A.C. No. 10 (20 g.p.h.), 25/15/-(des. 1/6). No. 12 (600 g.p.h.), 28/10/- (des. 3/6). Larger models and piston pumps from stock. Details on request.

(des. 1/6). No. 12 (800 g.p.h.), $\underline{\underline{B}}(\underline{1}0]$ -(des. 3/6). Larger models and piston pumps from stock. Details on request. AIR COMPRESSORS, new, slightly solids. Up to 300 (b, per sq. in. Overall length $\underline{B}(\underline{n})$, fitted splind driving shart (power required about 4 h.p.), $\underline{25}/$ - (des. 1/-), PRESSURE GAUGES (Dewrance), 0/350 (b, per sq. in. In stardy brass housing, 3in. dial, 4in. mounting finage, in maker s boxes, 16/6. OAFLILABY THERMOSTATS. Range 55° F: to 30° F., capacity 3 amps. Terminals for either open or closed circuit on rise or fall in temperature. This 8 h. long, pablicy thus 31t. long. (des 11.6 control of hot-water radiators, propagating beds, photo-chemical variations and other immeriator uses, 17/6 (des. 1/6). AIR THERMO-STATS, range 40/80° F., differential 4° F., capacity 10 amps. with manual on-off switch. The perfect temperature control for rooms, factories, greenhouses, labora-taries, etc., 38/6.

switch. The perfect temperature control for rooms, factories, greenhouses, labora-tories, etc., 39/6.
REMOTE READING AIR (or immersion) THERMOMETERS, Scaled - 35° C. (or + 55° C. (covering 0/131° F.). Luminous. Approx. 10ft.tube to 12in.temperature rod. Many uses: processing, soil and propagation, photographic work, etc., 10/-(des. 1/-).

rdd. Many uses: processing, soll and propagation, purographic work, st., 10; (des. 1/). HIGH DUTY SELENIUM RECTIFIERS, industrial type, funnel cooled, D.C. delivery up to 30 rolis 50 amps. A pair must be used for this delivery at full-wave rectifica-tion. Size 13jin.x4jin.x4jin.etal the price about \$9 each). A limited number, brand new, at 72/6 seach. OUE NEW MULTI-PURPOSE TRANSFORMER. Primary tapped 200/220/240 v. 50 c. Secondary tapped 0/512/2003 volts 3 amps. This ingenious transformer provides the following secondary voltages: 5, 7, 8, 10, 12, 15, 18, 20, 25 and 30 ut 2 amps., with further adjustment by mis-voltager prinary, 27/6 (des. 1/-). F.E.F. MOTORS, 200/250 v. A.O. Shaded pole type, suitable for stjrrers, tappe recorders, ine projectors, scoling and extractor fans, etc., 1200 r.p.m., running torque 400 gram/ems, frame 3jin.x Sjin., wentilated enclosed, shaft each end, 29/6 (des. 1/-). SHUNT-WOUND L.V. MOTORS, 12/24 v. D.O., body 3/in.x2/in.square, 2,000 r.p.m., ahaft and pulley each end, precision made, high torque. 10/6 (des. 9d.) Very alghtly solled. The diligent and enthusiastic service

The diligent and enthusiastic service

M. R. SUPPLIES Ltd., 68, New Oxford Street, London W.C.1 - Telephone MUSeum 2958 -

your specific needs in mind

designed

with

The Cossor general purpose Oscillograph is designed and built by electronic engineers who are themselves familiar with the everyday problems which technicians have to face. The instrument consists of a Double Beam Tube operated at 2kV., a Time Base, Y Deflection Amplifiers and Internal Power Supplies The Operation is Base and the Supplies. The 90mm. screen is flat, and traces

Signals are are presented over the tun area. Signals are normally fed through the Amplifiers, and are presented over the full area. MODEL normany reu mrough the Amphiners, and the calibrated Y-Shift controls provide a measurement of the applied voltages. The Time Base operates repetitively, or by external trigger (for single stroke operation), or at trigger pulse repetition frequency for continuunger purse repetition nequency for continu-ous scanning. A calibrated X-Shift Control ous scanning. A canorated A-onit Contr is provided for the measurement of Time. COSSOR

Specially developed for use with Cossor Oscillographs, Specially developed for use with Cossof Oscillographs, it provides the simplest means of recording stationary It provides the simplest means of recording stationary of non-recurrent waveforms and slow transients by the means discussion of encoded encodered as or non-recurrent wavelorms and slow transients by the moving film method on standard perforated 35 the moving film method on standard perforated 35 mm. film or paper. Of robust construction, it has provision for power drive by the Cossot Three-Speed Motor Attachment, Model 1429.

Double Beam OSCILLOGRAPH


Further details obtainable on application to :-A. C. COSSOR LTD., INSTRUMENT DIVISION, HIGHBURY, LONDON, N.S

CT 12



ANOTHER WINNER BY RUCO'S

6-POSITION VARIABLE SELECTIVITY A 3-WAVE BAND FEEDER UNIT. R.F. STAGE. INFINITE IMPEDANCE DETECTION.



DON'T DELAY! Write now for details RUCO PRODUCTS **197 Lower Richmond Road** RICHMOND, SURREY 'Phone PRO. 7463.



TRONIC INSTRUMEN 17. PARADISE ROAD - RICHMOND - SURREY - ENGLAND 240 Pages of Valve information for designers & maintenance engineers

MAZDA VALVE MANUAL

This handy pocket-sized booklet contains 240 pages of valuable information for all Radio Engineers and designers. Divided into five sections covering Receiving, Transmitting, Industrial and Special Purpose Valves, and Cathode Ray Tubes, it contains ratings, characteristic curves, basings and typical operating conditions of a large number of Ediswan Mazda valves in those groups. In addition, there are a number of outline drawings and some useful notes on valve symbols. Priced at a nominal figure, it is excellent value. Send Postal Order 1/4 (which includes postage and packing) to the Technical Publications Department.

This booklet is a condensed version of the Ediswan Loose-leaf Valve Manual.

THE EDISON SWAN ELECTRIC CO. LTD., 155 CHARING CROSS ROAD, LONDON, W.C.2

Inductance Meter Type M148-1

For direct reading measurement of inductance values between .05 Micro/Hys. and 100 m/Hys.-accuracy 2%.

A stable variable frequency oscillator (16 Kc/s.-5 Mc/s.) is used to resonate the unknown inductance with a fixed standard capacitor.

> Provision is made for the measurement of small capacities and Q at resonance frequency. Price £38.5.0.



THE WAYNE KERR LABORATORIES LTD. NEW MALDEN SURREY MALDEN 2202

THE "MODEL RD3 DE LUXE" PRE-AMPLIFIER

Designed for use with the. "Williamson " and similar high quality amplifiers, this unit has the following outstanding features :

Five valves employed.

Component Bridge

Type BIOI

50 cycles.

± .1%

A general purpose component bridge providing faci-lities for measurements *in situ*. Operating frequency

Capacity : 5 pfds.-500 mfds. in eight ranges Resistance : 5 ohms—500 megohms in eight ranges Inductance : 100 m/Hys.---5,000 Hys. in four ranges Leakage : 0-1,500 microamps. Q : 0-30 General accuracy $\pm 2\%$ Comparison Measurement $\pm .1\%$ Price 26 gns.

- Low noise input stage (Mullard EF40).
- Bass and treble tone controls of the variable slope type, giving a range of ± 18 DB at 20 and 20,000 cps. Cross-over frequency 1.000 cps.
- 500 ohms cathode follower output stage.
- Three alternative switch selected inputs.
- Pick-up (bass compensated) sensitivity 30 m/V.; Radio I sensitivity 350 m/V.; Radio 2 sensitivity 3 V.
- Power requirements : 20 m/A. at 400V, 1.5A. at 6.3V.
- Chassis dimensions : Length ITin, Width 7in, Height Sin,

PRICE : Completely wired and tested, in chassis form, £10/10/-" (A detailed description of this unit is available on request.)

The "Williamson" Pre-amplifier.

(As described in the November issue)

All components available from stock, including close tolerance resistors and capacitors. A detailed component Price List for this unit will be forwarded on request.


ROGERS DEVELOPMENTS Co. 106 HEATH STREET, HAMPSTEAD, LONDON, N.W.3 HAMpstead 6901



ASTOR BOISSELIER & LAWRENCE LT.D

Works and Laboratories: West Drayton, Middlesex.

Wayne (err



NEW... JAN COMPONENT STANDARDS BRING DEPENDABILITY

All components meet the latest JAN (Joint Army-Navy) specifications. This means maximum resistance to wear, corrosion, humidity, fungus, temperature, and time. Thus, equipment failure is minimized and maintenance and replacement costs are reduced to the absolute minimum.

Temperature — equipment operates dependably from -55° C to $+75^{\circ}$ C (-67° F to $+167^{\circ}$ F). Humidity—equipment performs normally at 100% humidity

with condensation.

Altitude—equipment operates at full power at altitudes up to 10,000 feet (3,048 meters), and withstands shipping altitudes up to 30,000 feet (9,144 meters).

NEW... UNIT CONSTRUCTION PROVIDES OPERATING FLEXIBILITY

A flexible, multifrequency station can be formed from a combination of 96D and 96-200C Transmitters, one or two 50H Modulators, and a 36D Rectifier. This provides for either simultaneous transmission on several frequencies or the selection of an individual frequency best suited to your particular communication problem.

NEW... FRONT CONTROLS PROVIDE ADJUSTMENT CONVENIENCE

All controls are located on the front of transmitter: all R. F. stages and antenna tuning, under and overload and tonekeying adjustments, selection switch for external frequency shift excitation, rotary meter switch, exciter output control.

NEW... DRAWER-TYPE CONSTRUCTION Means Easy Maintenance Ball bearing, drawer-type construction permits the transmitter to be quickly withdrawn from cabinet. All components are instantly accessible, no components are hidden or buried. WILCOX ANNOUNCES A COMPLETELY NEW

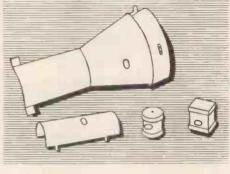
96 Series Transmitting Station 2-18 mc/s 2500 Watts

Write Today for complete information and specifications. WILCOX ELECTRIC COMPANY KANSAS CITY 1, MISSOURI • U.S.A.

APRII. 1950



The value of MUMETAL for magnetic screening is well appreciated and shields for cathode ray tubes, transformers and other devices susceptible to stray magnetic fields are made in large quantities. Apart from producing a range of MUMETAL SCREENS for all normal applications, we undertake the manufacture of special screens, either in the form of DEEP DRAWN CANS for large quantity production, or hand fabricated assemblies for the shielding of apparatus of complicated shape. Whether the screening reduction is to be 10 dB, or 100dB, we can offer a solution, and the services of our technicians are always available. A list of standard sizes of screens will be sent on request. We also manufacture RADIOMETAL, RHOMETAL, H.C.R. ALLOY, TELCON BIMETAL, TELCON BRONZE (Beryllium - Copper), TELCUMAN and TELCOSEAL **GLASS SEALING ALLOYS**



111 HIGH STREET, ESHER, SURREY

Telephone : Esher 3384



37

THE TELEGRAPH CONSTRUCTION & MAINTENANCE CO. LTD Head Office: 22 OLD BROAD ST., LONDON, E.C.2, Tel.: LONdon Wall 3141 Enquiries to: TELCON WORKS, GREEN WICH, S.E. 10. Tel.: GREenwich 3291





123, Hyde Road,

Ardwick 4284.

NL

Sit back and Enjoy the NEW-**CONCERT MASTER'!**

This latest high fidelity amplifier has all the features which you have asked for. Of impeccable performance, it is of compact size and includes a detachable control panel which is quite It contains no valves, and has no H.T. or L.T. volunique. tages. It is instantly removed by snap fasteners and makes the amplifier eminently suitable for fitting into a cabinet, the main amplifier being placed at the bottom and the control head on its six feet cable can be placed just where you want it. This last word in amplifier design will take high or low output pick-ups and has provision for radio and microphone inputs.

PRICE £29.10.0 TWO YEAR GUARANTEE




Valves : 2 type P27/500, 3 x 6 C5, 3 x 6 SF5 (all Triode!), 1 x 5 U4 ; Maximum Output : 10 watts ; Distortion : below 0.5 per cent. at 10 watts ; Frequency Characteristic : linear 30-20,000 c.p.s., taken overall including 6ft. cable ; Sensitivity : 30m. V.R.M.S., Radio, .25v. R.M.S. ; Input Impedance : 100,000 ohms; Output Impedance : 3, 7, 15 ohms ; Hum Level and Background Noise : 80 db ; Supply Voltage : 200/250 A.C. Size : 103in. x 115in.

DEFERRED TERMS AVAILABLE ON ALL MODELS



WRITE NOW FOR OUR CATALOGUE ILLUSTRATED CONTAINING FULL PAR-TICULARS OF ALL CHARLES AMPLIFIERS AND USEFUL IN-FORMATION ON SOUND EQUIPMENT FOR HOME OR HALL.

THE R.A. TUNING UNIT The R.A. Tuning Unit plugs directly into any Charles into any Charles Amplifier to make a radio receiver o o maximum selectivi-ty and quality. Other amplifiers can be quickly adapted to take the R.A. Unit. 3 wave-bands.Choice of high-fidelity superhet or T.R.F.



Price 10 gns. plus £2.6.8 tax. TWO YEAR GUAR-ANTEE. Escutcheon Plate as shown 5/- extra.



... acclaimed by music lovers; or its exceptionally high fidelicy, this magnificent amplifier covers all normal requirements for home or concert hall. Distortion level below 0.5 per cent. Two channels Distortion level below 0.5 per cent. Two channels of bass boost ensure unusually smooth balance and depth. Designed for any type of pick-up. Radio input socket provided. Two-year guarantee. Price & 27.10.0. Heavy perforated steel cover with bottom plate and rubber feet, 45/- extra. Delivery by passenger train. Carriage paid. 10/- deposit (returnable) for crate.



A seven-valve amplifier especially designed for the light-weight high-fidelity type plck-up. Independent bass and treble controls. Price complete 17 gns. or in kit form, 13 gns. Blueprint available separately 2/6.





KENSINGTON HIGH STREET, LONDON, W.8. WEStern 3350 Telephone : 181

APRIL 1950



S EMAC

6 7 8 9 10 ECT RECORDING R D O N DIS K

Below are just a few of the many outstanding features which have made the LED Recording Machine the considered choice of the discriminating professional sound recordist.

- (I) WIDELY SPACED PILLAR SUPPORTS for cutterhead arm eliminate side play.
- (2) VIBRATION-FREE DRIVING MECHAN-ISM reduces background noise to the minimum.
- (3) CAST LIGHT ALLOY TURN-TABLE WITH GUNMETAL RIM assures maxi-mum moment of inertia for minimum actual weight.
- (4) FINE ADJUSTMENT OF CUTTER ANGLE compensates for smaller length variations of cutters.
- (5) ROBUST LIGHT ALLOY MOUNTING PLATE with generous turntable bearing ensures stability.
 (10) SINGLE LEVER CONTROL automatically engages tracking mechanism as cutter is lowered.
- (6) PRECISION GROUND STAINLESS STEEL LEADSCREW provides really accurate tracking.
- (7) RIGID CAST LIGHT ALLOY CUTTER-HEAD ARM supported at both ends to ensure consistent stability.
- (8) PATENTED ELECTRO MAGNETIC CUTTERHEAD with built-in equaliser, possessing exceptionally stable characteristics.
- (9) AUTOMATIC FRICTION BRAKE ensures accurate turntable speed when reproducing.

Full details and technical data on request.

M S · S · RECORDING COMPANY D POYLE CLOSE . COLNBROOK . BUCKINGHAMSHIRE . TELEPHONE . COLNBROOK 87 & 115

LTL

THE NAME IS USUALLY < RANSFORMER CO. LTD

Woden components are specified for the most popular circuits and published in the leading technical journals.

Send for catalogue and details of components for the "Wireless World" Williamson Amplifier.

ROAD PHONE: FFS· BIL. 41959

Why you should use



ONENTS

1157 Eddystane Eddystone

oden

den der

- I Maximum "Wetting" Capacity.
- 2 Accelerated Fluidity.
- 3 Moderate soldering bit temperatures.
- 4 Mechanical bonding and periect Electrical conductivity ensured.
- 5 Minimum amount of solder used per joint.
- corrosive, and or high dielectric strength. 7 No harmful fume deposits. 8 Continuous, unvarying core.
- 9 Even distribution of activator in core.
- 10 Approved by Air Ministry and General Post Office.

Supplied in a wise range of Gauges and Alloys on 1 lb and 7 lb reels, works coils, or as required. Prices on application.

Sole Manufacturers

H. J. Enthoven & Sons, Ltd.

89, UPPER THAMES STREET, LONDON, E.C.4. Phone: Mansion House 4533. Works: Rotherhithe, Groydon, Derbyshire.

Stars for Sale!

SPECIFIED T.V. PARTS from stock

T.C.C. CONDENSERS 2pF 20% 10pF 10% 18pF 20% 40pF 10% 40pF 20% 40pF 20% 500 pF ceramic do. 1/-2/6 1/3 2/6 1/9 1/9 1/6 1/2 1/2 1/2 1/9 2/2 1/9 1/10 1/10 SOTI do SOD 3 do. SCT1 do. BOTI do. SCTI micadisc CM30 .0001 mica. do. CM20 CM20 do CM20 Metalmit 001 CP119W CP3OS 002 do. do. .005 CP328 CP338 .01 do. .01 da OP32N CP33N .'9 CP33N CP378 CP378 CP37N CP36H 2/1 2/3 2/2 2/8 11 13 4/6 7/6 7/6 P48N 543 CP55QO OP56VO OP56QO OP58QO OE30N OE30G CE30B 15 2/6 2/6 2/6 4/6 4/9 6/6 Micropack CE19F Lectropack 16/350 CE26L CE29L 30/350 do. 32/450 do. 32 + 32/450 do. 40/350 do. 250/50 do. CE37P 10/-Televisor 12/-CEIOL 7/6 CEIODA 13/6 CE25AA 6/9 CE10DA 13 CE25AA A Jo do MORGANITE RESISTORS Type I midget in 20% Type I midget in 10% fype R midget Iw. 20% Type R midget Iw. 20% 41669





Britain has invited the World!

Preparations for this year's British Industries Fair began before B.I.F. closed in 1949. To build up the greatest commercial event of 1950 organization has been continuous.

DURING THE SUMMER

3,050 manufacturers applied for a million square feet of display space. Exhibitors in 90 trades were allocated to 32 groups of allied industries.

IN AUTUMN

120,000 buyers throughout the world began to receive personal invitations.

THROUGH THE WINTER

63 advertising campaigns were launched in 33 languages — and a special campaign was prepared in America.

IN THE NEW YEAR

27,000 advance *catalogues were sent exclusively to buyers abroad.

BY SPRINGTIME

10,000,000 pieces of printed information had been distributed within business communities overseas.

\star


NOW — some 15,000 importers are travelling here to see what we can make.

Will you be there?

LONDON—EARLS COURT AND OLYMPIA. Weekdays 9.30 a.m.—6 p.m. Buyers Badges and *Catalogues, 2/6 each, obtainable only at Fair. Public admitted Saturday and Wednesday (May 13 and 17) 1/6 each building.

BIRMINGHAM—CASTLE BROMWICH. Weekdays 9.30 a.m.—6 p.m. Buyers Badges and *Catalogues, 2/6 each, obtainable only at Fair. Public admitted daily from 2 p.m. (all day Saturday) 2/6.

APRIL 1950



MINISCOPE

tracks down parasitic oscillations

A 9.6.C. PRODUCT

WELL-CONNECTED" IN

A.F. Amplifier test. Test signal to input. "Miniscope" probes across output of each stage in turn. Trace clearly indicates stage in which parasitic oscillations are present.

INPUT to amplifier under test — undistorted sine-wave, generous amplitude.

The M. 861B " Miniscope "-the most compact of all oscilloscopes —weighs only $7\frac{1}{2}$ lbs and measures only $6\frac{3}{4}^{"}$ in height—yet is a thoroughly reliable portable instrument of immense value to the serious radio engineer - and at a reasonable price. Specification

"X" plate sensitivity 50 v/cm. "Y" plate sensitivity 60 v/cm. Time Base frequency sweep 10 - 50,000 c.p.s. Price £21.0.0 "Add-on" Units available

M.862B Double Beam Unit Price £12.0.0. DELIVERY - AT ONCE

M.863B I.F. Alignment Unit Price £8.10.0. Send for leaflets Nos. X.9832. X.365 and X.475

minimise

trouble shooting with a MINISCOPE

THE GENERAL ELECTRIC CO. LTD., MAGNET HOUSE, KINGSWAY, LONDON, W.C.2



6

E. C. I TELEPHONE: CLERKENWELL 5977

As specified for conversion of the Type 25 unit of the T.R. 1196 With only 5 connections and I-hole fixing, the job is done in double quick time, yet efficiently and cheaply. A simple answer to your coil and switching problems-is this Midget Coilpack. Full circuit diagrams and instructions are supplied with each prealigned coilpack

A FEW

MINUTES



A Portable Superhet Battery model is also available. Send stamp for FREE circuits and our new lists of coils, Coilpacks and matched radio components, also "Bargain Bulletin." Trade and Export enquiries invited.

OSMOR RADIO PRODUCTS LTD. (Dept. W.5) BRIDGE VIEW WORKS, BOROUGH HILL, CROYDON, SURREY Telephone : Croydon 1220

28

FLCO

GUARA

TELEVISION AERIAL DOWNLEADS

FIGON

FOR improved PICTURE QUALITY AND maximum EFFICIENCY

TELCON have recently introduced a new 80 ohm balanced screen twin feeder for fringe area operation. This coupled with our well-known K.12.SM. covers all possible requirements for screened twin television aerial feeders.

CABLE CHARACTERISTICS

Area	Local	Fringe
Code	K.12.SM.	BA.24.PSM.
Attenuation db/100 ft. at 45 Mc/s	5.9	2.5
Overall diameter	0.232″	0.297″

Further details of these and other R.F. Cables on application.

Your guarantee of quality and perfection is the Telcon Black, Blue and Brown identification thread.

THE TELEGRAPH CONSTRUCTION & MAINTENANCE CO LTD Founded 1864

Head Office: 22, OLD BROAD STREET, LONDON, E.C.2. Phone: LONdon Wall 3141 All enquiries to: TELCON WORKS, GREENWICH, S.E.10. Phone: GREenwich 3291

APRIL 1950



SELENIUM The **New** SenTerCell Rectifiers miniature H.T. Rectifiers

The new range of SenTerCel miniature H.T. selenium rectifiers

No limit to size of reservoir capacitor.

have these unique features :

- Withstands overloads such as charging current of deformed electrolytic condensers.
- Low price. ٠
- . Small size and light weight.
- Simple mounting. .
- Outlast life of equipment.
- Instant starting.
- Low heat dissipation. .

Ratings

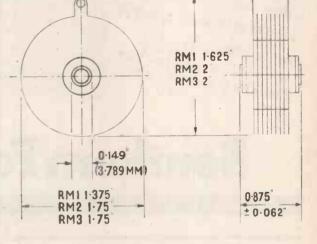
TYPE	RM1	RM2	RM3
		35°C 55°C 100 mA 60 mA	
Maximum input voltage (r.m.s.) Maximum peak inverse voltage	125 volts 350 volts	125 volts 350 volts	125 volts 350 volts
Maximum instantaneous peak current Weight	Unlimited	Unlimited	Unlimited 2 oz.


For larger outputs, an assembly of two rectifiers mounted on one bracket is available.

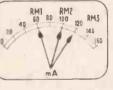
SELENIUM RECTIFIERS

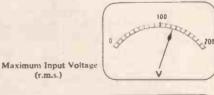
Standard Telephones and Cables Limited

Registered Office : Connaught House, Aldwych, London, W.C.2 RECTIFIER DIVISION, Warwick Road, Boreham Wood, Herts.









Maximum instantaneous Peak Current-unlimited

(r.m.s.)

Telephone : Elstree 2401.

Telegrams : Sentercel Borehamwood.

0.75



MEADFIELD ROAD · LANGLEY · BUCKS · Tel: LANGLEY 301

W.1

DURALUMIN

FOR

T-V AERIALS

DURALUMIN, the aluminium alloy which combines great strength with lightness, is ideally suitable for television aerials. It is of good appearance, withstands wind and weather, will not rust and is nonmagnetic. Moreover, DURALUMIN is easily workable without the aid of special tools.

Our range of non-ferrous metals covers every requirement in the wireless field, whether it be aluminium alloys, brass or copper, and is available in a variety of forms including extruded rods and sections, tubes, sheet, strip and wire.

BRAMINGHAN

JAMES BOOTH & COMPANY LIMITED ARGYLE STREET WORKS · BIRMINGHAM 7

A D.C.-A.C. CONVERTER

With a popular specification giving sufficient power to drive 90% of the Radio and Radiogramophones available to-day.

TYPE No. 230/110-A

Input 180-270 volts D.C. Output-200-250 volts A.C. Frequency 50 or 60 cycles. Stability ½ of 1% of absolute frequency


Designed and built by the experts of Vibrator conversion since 1937

More than 20 other types available with Input D.C. voltages of 6-250 v. Output A.C. voltages of 200-250 v. Wattage loadings of 10-300 watts. Frequency choice 50, 60 or 75 c.p.s.

Individual specifications also considered by

VALRADIO LIMITED 57 FORTESS ROAD LONDON N.W.5 Phone: GULliver 5165

TIME CHANGES accurately measured



Will measure very short time intervals in the range 1 Microsecond to 1 Second with an accuracy of $\pm 1\mu S$, $\pm 0.005\%$ and 10 Microseconds to 10 seconds with an accuracy of $\pm 10\mu S$, $\pm 0.005\%$.

The instrument has many other applications apart from Time measurement including Random Counting, Frequency Measurement, Frequency Division etc.

For further particulars please write for Leaflet No. MCC1/1.



SEE OUR EXHIBIT OLYMPIA Stand C.16 **CINEMA - TELEVISION LIMITED**

A Company within the J. Arthur Rank Organisation

Counters & Chronometers
 Metal Detectors
 Oscilloscopes
 Photo-Electric
 Cells
 Cathode Ray Tubes
 Geiger-Muller Tubes
 Electronic Instruments
 WORSLEY BRIDGE ROAD
 LONDON
 S
E
26

Telephone: HITher Green 4600

Northern Agents: F. C. ROBINSON & PARTNERS LTD. 287 Deansgate, Manchester 3 Scottish Agents: ATKINS, ROBERTSON & WHITEFORD LTD 100 Torrisdale Street, Glasgow, S.2

REGISTERES

APRIL 1950





HOME STUDY backs radio experience with sound technical knowledge

MANY men who wished to link their radio experience with a sound technological background have received successful instruction by means of an ICS Course. Its value has been proved not only to amateurs but to men who already have a professional interest in radio and television engineering, including those taking qualifying examinations. It is invaluable, also, to students who wish to prepare themselves for a job in this field. Courses of Instruction covering radio and, if necessary, television, include the following :

Complete Radio Engineering Radio Service Engineers Radio Service and Sales · Advanced Short-Wave Radio Elementary Electronics, Radar and Radio Television Technology

And the following Radio Examinations : British Institution of Radio Engineers P.M.G. Certificates for Wireless Operators City and Guilds Telecommunications Wireless Operators and Wireless Mechanics, R.A.F.

Write today for our FREE "Radio" booklet which fully describes the above ICS Courses and the facilities for the complete study of Radio and/or Television technology. The ICS Advisory Department will also give free and impartial advice on the need of and the means of instruction.



CELLES I ON The Foremost Name in

Sound Reproduction

MODEL P44.

- Overall Diameter 123"
- Voice Coil Impedance ohms 3.0
- Magnet Pole Diameter
- Flux Density (Gauss) 10,000
- Total Gap Flux (Maxwells) 60.000
- Peak Power Capacity 10W
- CELESTION,



The General Public should please order through their Local Dealers.

Manufacturers are invited to write for details of the full range of Celestion speakers.

SUMMER ROAD THAMES DITTON, SURREY

31

INSIDE

1

INFORMATION

about the switch that is superior

f you're interested in switches — and who isn't these days — spare a minute to examine this 'X-ray' picture of a Cutler-Hammer 10 amp. switch. See the ingenious 'snuffer' action — an original C-H feature — which eliminates pitting and arcing when breaking heavy loads. Note also that the silver alloy moving contact is self-aligning and selfcleaning. And finally observe the substantial area of the spring-leaf fixed contacts to ensure cool working.

Now if you're looking for a robust switch for a real job of work, here's the fellow to do it. May we submit samples and details of the wide range of operating mechanisms available?



Other British N.S.F. products include : 'Oak' Rotary, Push-button and Slider switches; Carbon and wire-wound potentiometers for Television and Radio applications; Paper tubular capacitors; Wire-wound resistors.

NOTE THESE C.-H. FEATURES

Famous Cutler-Hammer "Snuffer" action
 Spring leaf fixed contacts Silver alloy
 Bridging contact
 Long helical actuating
 spring
 One piece moulded case
 Insulated
 toggle lever
 Large headed terminal screws
 Quick make and break mechanism.

Nominal ratings 6 or 10 amps. 250 volts suitable for A.C. and D.C. service. Available in a wide range of single and double pole types operated by lever, plunger, slider or trigger, with screw terminals. Enquiries invited.



BRITISH N.S.F CO. LTD. KEIGHLEY YORKS

Phone: Keighley 4221/5. Grams: ENESEF, Keighley

LONDON OFFICE: 9 Stratford Place, W.I. Phone: Mayfair 4234 Licensees of Igranic Electric Co. Ltd. for the above products of Cutler-Hammer Inc. Milwaukee, U.S.A.



The "SELECTEST" is built for the main job in radio servicing — that of measuring VOLTS, AMPERES and OHMS — and nothing else. That was the intention. The result is that it does this job accurately and reliably — and will continue to do it. There is no better instrument for the job. You can rely on a "SELECTEST" — it's a G.E.C. Measuring Instrument.

Cat. No. M4111.

VOLTS A.C. 7.5, 15, 75, 150, 300, 600, 750, 1,500, D.C. 150mV, 300mV, 1.5 3, 15, 30, 75, 150, 300, 600, 750, 1,500 V. AMPS A.C.75, 150, 750 mA. 1.5, 7.5, 15 A. D.C. 1.5, 3, 15, 30, 150, 300 mA. 1.5, 3, 15, 30 A.

Price £16.5.0

1,000

100 000

I Megohm.

F.S.D. I mA

OHMS

Flease send for feaflet No.X334

SELECTEST

THE GENERAL ELECTRIC CO. LTD., MAGNET HOUSE, KINGSWAY, LONDON, W.C.2.



DON'T CHOOSE UNTIL YOU HAVE ENQUIRED ABOUT



Grampian recording equipment has been supplied to The Egyptian State Broadcasting Corporation, Swedish State Broadcasting Corporation, G.P.O. Research Station and other authorities, and to a large number of private Recording Studios.

GRAMPIAN REPRODUCERS LTD. Hanworth Trading Estate, Feltham, Middlesex 'Phone: Feltham 2657 Grams: REAMP, FELTHAM *Cyldon*" VARIABLE Capacitors

MEASURING INSTRUMENT


MULTI-RANGE



TYPE TR. SQUARE LAW TRANSMITTING. Aluminium end-plates and vanes with rounded polished edges. Ground steel spindle. Ceramic insulation. Air gap '068 ins. Range of max. capacities : ICO-S00 pF. 32 ins. wide. 133 ins. high

MICA TRIMMERS to AIR DIELECTRIC HIGH-VOLTAGE Transmitting Capacitors

> SYDNEY S. BIRD & SONS, LTD. CAMBRIDGE ARTERIAL RD. ENFIELD, MIDDX. Phone: Enfield 2071-2. Grams: Capacity.Enfield.





Stourport on Severn, Worcestershire


FOR RESISTORS and all radio components FREQUENTITE - FARADEX - TEMPRADEX

STEATITE & PORCELAIN PRODUCTS LTD.

Telephone : Stourport 111 Telegrams : Steatain, Stourport



37



The important characteristics of the Marconi F.M. RECEIVER TESTER are :

• Crystal standardised c.w., f.m. and a.m. signal generator with audio frequency power meter.

- Carrier range 21-168 Mc/s in three bands.
- Output 1µV to 31.6 mV, continuously variable; high level 0.1V max.
- Frequency modulation up to 75 kc/s on the low frequency band, 150 kc/s

VITAL

STATISTICS

- on the medium band or 300 kc/s on the high frequency band.
- Amplitude modulation to nominal depth of 30% over the complete range.
- Internal modulation frequency, 1000 c/s.

There are other impressive features also in an instrument which is up to date in technique, soundly-designed and carefully engineered. Full details on request.



F.M. RECEIVER TESTER Type TF 913

MARCONI INSTRUMENTS LIMITED

ST. ALBANS, HERTFORDSHIRE.

Telephone : St. Albans 6161/5.

Northern Office: 30 Alblon Street, HULL. Western Office: 76 Portview Road, AVONMOUTH. Southern Office & Showrooms: 109 Eaton Square, LONDON, S.W.1. Midland Office: 19 The Parade, LEAMINGTON SPA.



38


WIRELESS WORLD

FREQUENCY SHIFT EQUIPMENT Jable

FREQUENCY SHIFT RECEIVING TERMINAL

Type FSR1. For the conversion of radio communication receivers to frequency shift operation.





FREQUENCY SHIFT KEYING UNIT

Type FSK2. For the conversion of radio transmitters to frequency shift keying.

The above equipment can be fitted on site by Station Engineers. Modification of the radio equipment, if required, would be of a minor nature.

AUTOMATIC TELEPHONE & ELECTRIC Co. Ltd. (RADIO & TRANSMISSION DIVISION) Strowger House, Arundel Street, London, W.C.2

> Telephone: TEMple Bar 9262. STROWGER WORKS, LIVERPOOL, 7

APRIL 1950



CHOKE-TYPE VOLUME CONTROL

A highly efficient control for use on loudspeakers with crossover networks, or where frequency discrimination must be avoided. The control may be fitted across the input to the separator, or individual controls may be fitted to each loudspeaker. Suitable PRICE 27'6

for circuits of 2-30 ohms, up to 30 watts. Not recommended for use with high impedance valves without feedback.

LOUDSPEAKER SEPARATOR

Tel: Radlett 5674-5-6

An effective device for dividing the bass and treble between two loudspeakers at low impedance, thus eliminating modulation distortion between treble and bass and permitting the most suitable mounting and placing of each speaker. The two loudspeakers should be fitted with magnets of similar flux density. The treble unit may be the same size as, or smaller than, the bass unit.

TYPE A	For 7 to	16 ohms	(with	terminals)	65/-
TYPE B	22 22	22	with		55/-
TYPE C	" 2 to			terminals)	
TYPE D	>> >>				75/-
Crossover at	I,000 C.	p.s. Max	cimun	input 30	watts.

Types C & D are more costly than Types A & B because higher component values are necessary at lower impedance. The over-all efficiency is the same in each case. Made and guaranteed by



WHARFEDALE WIRELESS WORKS, Bradford Road, Idle, BRADFORD, YORKS. Telephone: IDLE 461.

THE NEW **B.P.L.** SUPER RANGER TUNERS 20 000 OHMS PER VOLT. D.C. VOLTS : and 100 mV to 5kV D.C. CURRENT : HI-FIDELITY $1 \mu A$ to 1 Amp. A.C. VOLTS : 0.5V to 5kV. **AMPLIFIERS** A.C. CURRENT : 10 mA to 10 Amps 10000 Q / 10.1 **RESISTANCE** : TRF Tuners from £10-10-0 Plus Tax 1 ohm to 2 megohms "£15-15-0 " " SUPER-HET SUPF RANGER **OUTPUT**: AMPLIFIERS ** £14-14-0 No Tax 0 to 62 db PRE-AMPLIFIERS " £7-7-0 " 11 METER : 5-inch Long arc, fitted with knife-Full details in illustrated leaflet. edge pointer and mirror scale. GOODSELL LTD., 40, GARDNER ST., LIST PRICE : BRIGHTON, Sx. Tel: 26735 £22 - 15 - 0.Easy Terms : **BRITISH PHYSICAL LABORATORIES** LONDON RADIO SUPPLY CO., BALCOMBE, SX. HOUSEBOAT WORKS, RADLETT, HERTS,

40

WIRELESS WORLD



Closed Thursday 1 p.m. Open all day Saturday and weekdays 9 a.m.-6 p.m.

APRIL 1950

a step in the

right



44

direction

In this new Ambassador Console we have put quality reproduction before anything else. Its six valve A.C. superhet circuit possesses unusual features which contribute to the receiver's most outstanding fidelity of reproduction. The response of the whole L.F. system to the L.S. terminals is flat within I D.B. limits from 50-I2,000 c.p.s. Push-pull output via a high quality output transformer feeds a 12" high flux density loudspeaker.

PRICE £36 · O · O TAX PAID

A IMBASSADOR Of Liter Britain

RADIO WORKS, HUTCHINSON LASE, BRIGHOUSE, YORKS.



Here is a wide range high fidelity moving coil type Microphone which combines good sensitivity with a level response curve. Equally suitable for Auditorium or Outdoor Work, and its use can confidently be advised for Amateur as well as Professional use. Housed in modern streamlined die cast alloy case of great strength and finished in hammered metallic lacquer with chromium plated grille. Delivery from stock. List price £8.80

Dimensions 3" diam. 3%" back to front, Net weight 2 lb. Frequency response 60-9,000 c.p.s. Output impedance 15 ohms. Fitting 5/16" 8.S.F. Connection 2-pin plug.



Frampian Reproducers Ltd., Hampton Road, Hanworth, Middx. Phone: Feltham 2657.




THREE PICKUPS ARE NOW BEING PRODUCED

RIBBON MOVING COIL AND MICROARMATURE

ALL HAVE THEIR SPECIAL APPLICATION AND FULL DETAILS WILL BE SENT ON REQUEST.

Anyone who has applied for information during the last 12 months will automatically receive a copy and is requested not to make another application immediately.

J. H. BRIERLEY (GRAMOPHONES & RECORDINGS) LTD.





D

V A

Vance features in AUDIO GENERATOR design

THE combination of wide-range, high accuracy and low distortion will commend the Advance H.I Audio Generator to all critical Service Engineers. The 15 c/s to 50 Kc/s coverage is achieved by the use of a bridge

type resistance-capacity oscillator with three switched ranges. Stability throughout is attained by a highly efficient stabilizing circuit. followed by two amplifier stages with heavy negative feedback.

Output : Sine wave 200 microVolts to 20 Volts, plus/minus I db, or Square wave 400 microVolts to 40 Volts (800 microVolts to 80 Volts peak to peak). Measured distortion is less than 1% at 1,000 c/s. In attractive cream enamel sprayed steel case, 134" x 104" x 8". Weight only 14 lbs.

> C 0

*The Scale reproduced above is actual size.

plus-minus l c/s SINE & SQUARE WAVE OUTPUT MAX. POWER LIST PRICE F20 OUTPUT-UNDISTORTED 0.25w into 2,000 ohms. MPONEN BACK BD. SHERNHALL ST, WALTHAMSTOW, LONDON, E.IT. 'Phone : LARkswood 4366/7/8

COVERS

15 c/s to 50 Kc/s

in three stages

ACCURACY

plus-minus 1%

43

APRIL 1950

Leaders in their field



BM40-30-watt Portable Battery/Mains Amplifier.

An attractive appearance and unique construction combined with first-rate performance gives this instrument a hallmark of distinction.

- Designed for both A.C. Mains and Battery operation.
- Provision for independent electronic mixing of two microphones and one gramophone channel.
- Built-in vibrator.
- Special tone control circuit, with independent bass boost and cut, and treble boost and cut.

These and many other features make the BM40 the most up-to-date amplifier on the market.

Write for further details of this and other portable amplifiers.


Industrial Amplifiers.


B.S.R. industrial amplifiers are designed for staff location and broadcasting of music in factories, hotels, hospitals, recreation centres and every application where high quality reproduction and dependability are important.

Two and sometimes three simultaneous programmes are called for in hospital installations, and even as part of room service in hotels.

More and more schools are specifying B.S.R. equipment for B.B.C. broadcasts, musical appreciation and folk dancing.

Quotations for installations are gladly given without obligation.





Telemaster Inter-Office Communicating Equipment.

The most up-to-date equipment available.

Adds new dignity to every business establishment be it office, shop, restaurant, factory or indeed anywhere where there is need of rapid and simple means of communication.

Models available to suit every possible requirement. De Luxe multi-point models allowing communication between any or all stations, and executive control models for simple two-way conversation between master and extension.

Birmingh	am Sou	ind	Repro	ducers	Ltd.
Claremont	Works,	Old	Hill,	Staffs.,	Eng.

Wireless World

ELECTRONICS RADIO AND

Managing Editor : HUGH S. POCOCK M.I.E.E.

PUBLISHED MONTHLY. Price 2/- (last Thursday of

preceding month) by ILIFFE & SONS LTD., Dorset House,

Stamford St., London, S.E.I. Telephone: Waterloo 3333 (60 lines). Telegrams: "Ethaworld, Sedist, London."

Home and Overseas, £1 6s. 0d.; U.S.A. and Canada, \$4.50

Birmingham : King Edward House, New Street, 2.

8-10, Corporation Street.

26B, Renfield Street, C.2.

260. Deansgate, 3

H. F. SMITH

YEAR OF PUBLICATION 40th

In This Issue

EDITORIAL COMMENT ... 121 INTERMODULATION DISTORTION. By Thomas Roddam 122 INTERFERENCE FROM TELEVISION RECEIVERS. By M. G. Scroggie ... 126 **RE-SHUFFLING EUROPE'S FREQUENCIES** 130 SHORT-WAVE CONDITIONS. By T. W. Bennington 131 "HIGH-QUALITY REPRODUCTION"...... 132 **TEST REPORT: MURPHY V150 TELEVISION SET** 133 STANDARD FREQUENCY TRANSMISSIONS. By A. G. Thomson 137 BROADCASTING IN AMERICA 138 FRINGE-AREA TELEVISION (Continued) ... 139 WORLD OF WIRELESS ... 140 IRON-CORED INDUCTANCE. By " Cathode Ray " 143 DEFLECTOR COIL CHARACTERISTICS-2. By W. T. Cocking ... 147 UNBIASED. By "Free Grid" 152 MANUFACTURERS' PRODUCTS 153 LETTERS TO THE EDITOR 155 . . RANDOM RADIATIONS. By " Diallist " 160

Dependable ortable Wherever the requirement is H.T. from a low voltage D.C. source, Wearite Vibrators offer a ready solution to the problem. Types available include non-synchronous, synchronous and split-reed synchronous for inputs of 2, 6, 12, 24 and 32 volts. A brochure on vibrator practice and transformer design is available, price 6d, post free. BRATORS

38, SLOANE ST. · LONDON · S.W.I TEL SLOANE 2214/5 FACTORY: SOUTH SHIELDS, CO. DURHAM

April 1950

Editor:

Coventry :

Glasgow :

Manchester

ANNUAL SUBSCRIPTION :

BRANCH OFFICES:

No. 1

WIRELESS WORLD

APRIL 1950

AN JNTRODUCTION TO THE PRINCIPLES & DESIGN TECHNIQUES

It is generally accepted that the future of Television is intimately bound up with the availability of larger pictures. It is also recognised that there are limitations, imposed by economic factors, to the size of picture obtainable by viewing directly the face of a cathode ray tube.

The present series of advertisements, of which this is the first, provides technical information concerning a system of projection television employing the MW6-2 picture tube in conjunction



The main components of the projection television system

with an optical system and ancillary apparatus which Mullard are making available to television equipment manufacturers. In projection television a small picture of high intrinsic brilliance is formed on the luminescent screen of a miniature cathode ray tube and an enlarged image of this picture is projected on to a viewing screen. Before the system could be developed, a number of major problems had to be solved. The first was that of designing and of producing at economic cost, a miniature cathode ray tube capable of giving a picture so bright and sharp that it would stand enlargement to from 7 to 23 diameters, i.e., from 50 to 500 times its original size.


The second problem was to select from the various available methods of optical enlargement one which could be translated into simple apparatus suitable for manufacture on a quantity basis at low cost while preserving the dimensional precision essential in any optical system.

One of the subsidiary problems arose from the fact that to produce adequate illumination from a cathode ray tube with a $2\frac{1}{2}^*$ diameter screen the tube must be operated at an anode voltage of 25 KV. A power unit to generate this voltage economically and safely had to be included in the system.

PROJECTION TELEVISION

A complete system comprising the Mullard 2¹/₂" projection television tube, an associated optical unit and an E.H.T. power pack is available. The set manufacturer can incorporate this in any suitably designed television chassis.

Five models of the optical unit are available, three for "cabinet projection," i.e., where the viewing screen is incorporated in the cabinet itself; and two for "wall projection" in which the television receiver is used in conjunction with an external screen.



The illustration shows the sizes of the pictures available with the standard apparatus and the small black rectangle indicates to the same scale the size of the image on the projection television picture tube.



Manufacturers enquiries should be addressed to :---MULLARD ELECTRONIC PRODUCTS LTD., SET MAKERS DEPARTMENT CENTURY HOUSE, SHAFTESBURY AVE., W.C.2 (MVM 123)



THE BRIMAR MINIATURE A.C. RANGE

These high efficiency types feature rugged construction and small overall dimensions, they are fitted with the standard B7G base. Each valve is exactly equivalent to its popular American counterpart and bears the identical number.



Seated height, Ifin. max.

TYPE 6BA6

High Slope Vari-mu R.F. Pentode

Heater Voltage	6.3 volts
Heater Current	0.3 amp.
Anode Voltage	250 volts
Anode Impedance	1.5 meg.
Mutual Conductance	4.4 mA/V
Anode to grid capacitance	0.0035 pF. max

TYPE 6BE6 Special Heptode Frequency Changer

Heater Voltage	 	6.3 volts
Heater Current	 	0.3 amp.
Anode Voltage	 •••	250 volts
Anode Impedance	 	1.0 meg.
Conversion Conductance	 	0.475 mA/V
Oscillator Slope	 • • •	7.25 mA/V*

* The exact value depends on circuit conditions.

TYPE 6AT6

Double Diode Triode

Heater Voltage		•••	6.3 volts
Heater Current	•••		0.3 amp.
Anode Voltage			250 volts
Anode Impedance	•••	•••	58,000 ohms
Amplification Factor	·	•••	70

TYPE 6AQ5 Output Beam Tetrode

Heater Voltage... 6.3 volts Heater Current 0.45 amp. Anode Voltage 250 volts max. Mutual Conductance ... 4.1 mA/V Optimum Load 5,000 ohms

Power Output ... 4.5 watts



TYPE 6X4 Full Wave Rectifier

Heater Voltage	6.3 volts
Heater, Current	0.6 amp.
RMS Input per	
Anode	325 volts max.
Rectified Current	70 mA max. 🤤
Heater-	
Cathode Poten-	
tial (Peak)	450 volts max.

Types 6BE6, 6BA6, 6AT6, may be operated in A.C. or A.C./ D.C. equipment. An equivalent range of 0.15 amp. valves will be available shortly, including types 12BE6, 12BA6, 12AT6, 50C5 and 35W4.

TECHNICAL ADVICE SERVICE

Write to Dept. 4530 for Data Sheets on the above valves.

STANDARD TELEPHONES AND CABLES LIMITED, FOOTSCRAY, SIDCUP, KENT.



PERHAPS no phrase in sound reproduction has been more loosely used in the past than "high fidelity." What some people would term high-fidelity reproduction caused others to shake their head. Obviously, ideas and ideals of fidelity were measured by differing standards. What, then, is "true fidelity"? Fortunately, this can accurately be measured and graphically expressed, but we have to seek the assistance of a very critical science—that of acoustics—which provides objective rather than subjective answers.

Here we are concerned more particularly with the reproduction of sound via an electrical pick-up. The authority of acoustic science has laid down a performance which it regards as ideal, but naturally, one that is unconcerned with the practical limitations which beset the manufacturer. For matters of cost and usage are no concern of the theorist. Indeed, the manufacturer could produce a pick-up with the approved ideal response, but such an instrument might cost, say, twenty-five guineas; and again it is conceivable that it would be so fragile as to preclude its use in the home. Further, even given a pick-up with the ideal response, and built on the most robust its actual reproduction is lines. still limited by the characteristics of commercial recordings. A practical pick-up must be capable of being used with a wide range of equipment, each item of which has its own idiosyncrasies. So problems manufacturer's the multiply, and a compromise of some kind is necessary.

The Quest

A year ago, however, after long experience in the design and mass production of pick-ups, Cosmocord Limited were convinced that an entirely *new* approach was essential. The easy way might have been to set a new, good, practical standard and say "This is high fidelity, and you ought to like it." But the honest approach starts

A new approach to "High Fidelity"...

and the coming of "New-True Fidelity"

the other way round, viewing everything from the user's point of view and the while, stimulating research at every step. That was the Cosmocord way.

And the Conclusions . . .

The most important conclusions were :

- (1) That the average user does not want to spend time and money finding suitable equalising networks, etc. The pick-up must be a success from the word "go."
- (2) he wants his records to last the pick-up must, therefore, cause the minimum possible wear.
- (3) he wants the pick-up to be robust enough to withstand even the most careless of handling.
- (4) and lastly, he wants the pick-up at a price he can afford.

Moreover, defects such as high tone-arm resonance, high needletip impedance and high tracking weight, excessive needle talk, reproduction of motor rumble and tracing distortion in the upper register, all these must be eliminated. So with these considerations in mind acos research set about developing the ideal pick-up-and the result is the GP.20.

Stage by Stage Achievement

First the stiffness of the assembly was reduced until the pick-up satisfactorily tracked commercial records at seven grams. Then, because warped records or badly aligned turntables and badly sprung motors might cause the pick-up to jump grooves, the tracking weight was deliberately increased to 13-14 grams. This extremely low needle pressure, coupled with the use of a flexible, sprung permanent sapphire stylus, reduces record wear to an absolute minimum, thus ensuring vastly longer life to records. Further, this flexibility of the assembly makes the unit virtually damageproof.

Needle talk, tracing distortion and distortion due to "pinch

effect," were greatly reduced by increasing the vertical compliance of the assembly until it was little less than the lateral compliance. The outstandingly good frequencyresponse was achieved by making the crystal assembly appear as a terminated mechanical transmission line, and arranging -that the terminating section would give pre-emphasis of approximately 6 db per octave above 1,000 cps. This resulted in the working pick-up characteristic from commercial recordings (turn over at 250 cps) being substantially flat from 20 to 250 cps, dropping approximately 6 dbs between 250 and 1,000 cps, and flat beyond that frequency up to 9 Kcs, the response falling above this frequency.

The pre-emphasis between 250 and 1,000 cps provides an automatic bass boost, eliminating equalising circuits of any kind. The frequency response, was set flat to 9,000 cps, as being completely adequate to give the best reproduction from commercial records.

The output of the GP.20 is more than half a volt at 1,000 cps, and sufficient to load fully any domestic set or amplifier. The GP20 is free from peaks in the upper register, the response being smooth over the whole range.

The tone-arm design is unique in that it is supported on a single needle point, thereby reducing lateral and vertical friction to the barest possible minimum. Torsional arm resonance is eliminated.

Finally-the Cost

Last, but not least, is the cost. The list price of the GP.20 in Great Britain is 50s. plus 21s. 5d. purchase tax. So acos research and acos mass production techniques, utilising the most efficient piezo-electric assembly, have produced an instrument comparable in price with ordinary pick-ups, but with a laboratory performance. Indeed a justification of the new approach to "high fidelity" reproduction, since it produced the GP.20 and achieved what we like to term "New-true Fidelity"for that, assuredly, it provides.

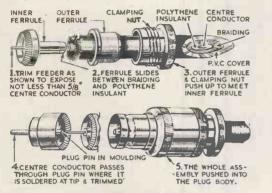
WIRELESS WORLD

11

"THE "BELLING-LEE" PAGE Providing technical information, service and advice in relation to our products and the suppression of electrical interference METHOD OF LOADING "BELLING-LEE" compass bearing. The aerial must COAXIAL PLUGS L642/P and L632

It has been found that the correct method of loading the new range of coaxial plugs is not so obvious as we would have liked, so we are taking this opportunity of showing how we think it should be done.

This range is generally accepted as being a great improvement on the older range, and we only regret that our most optimistic opinion of sales requirements, has left us with enormous outstanding orders on which we hope our deliveries will improve very shortly.



Clickety-Click! R.E.C.M.F. Exhibition, April 17th, 18th, 19th

Although this issue will be in your hands some weeks before the opening of the R.E.C.M.F. Exhibition at Grosvenor House, London, it is the only opportunity we have of telling you that our stand number is 66. This is, of course, a private exhibition for industrial and electronic engineers and is not open to the public.

We always consider this exhibition to be one where we give first place to components. We have several interesting items in process of development, and hope that we will be able to bring them forward sufficiently to enable us to introduce them.

One of the items for which we anticipate a large demand is the "Screenector" range of plugs and sockets, comprising coaxial, twin and three-way types. We hope to be able to show a reliable 10 mA. fuse, also valveholders for B7G and B9A.

There will be many other components to make it well worth your while to look for our stand; we were not so lucky in the ballot this year, but we have had a good run for our money

Although primarily a components exhibition, aerials will not be forgotten, and we will be able to show the results obtained by our Mobile Research Unit. All aerials shown will have their polar diagrams available for inspection.

In our polar diagrams we have changed from decibels to microvolts, as this makes it easier for a greater number of people to compare the merits of two types of aerials.

Orientation of **Television** Aerials

The directional feature of a Television aerial may be used either to boost the signal or to minimise electrical interference. It may also be used to eliminate "ghosts" caused by reflections from large metal objects such as gas holders or aircraft hangars.

Normally the dipole, i.e. the active element, should lie between the reflector and the transmitter, but in certain localities this rule falls down. Quite recently, when carrying out some tests with our Mobile Research Unit between Salisbury Plain and the Marl-borough Downs, using the very directional "Multirod,"*I the signal from Alexandra Palace was weak and the aerial appeared to have no directional properties whatever. A signal was obtainable at zero. The answer, of course, was that reflections were being picked up from the Downs all around. In this particular locality a good strong and sharply directional signal was ob-tained from Sutton Coldfield.

This phenomena is becoming commonplace in many towns and villages situated on the fringe and in hilly districts.

In such circumstances it is just not good enough to depend upon a be rotated while someone looks at the screen. A field telephone set is ideal for this kind of work.

Suppression of Motor Car Ignition Interference

We hope regular readers of this page will excuse us from bringing up this matter once again. The fact that the fringe area is now covering such a vast extent of country emphasises the problem. Public utility organisations have given a wonderful lead by suppressing their vehicles, but we regret to say that the public have done little or nothing.

Is your car fitted with a distributor suppressor costing 1/6d? Service men in the industry who read this page—are all the firms' cars suppressed ? If everybody with a stake in the industry did their bit, and if every owner of a Television Receiver suppressed his car, and if every such owner pressed home this point every time neighbours and friends came in to enjoy a programme, then we would be well on the way to better times. It is selfish for those in London and Birmingham to omit this suppressor because they get such a strong signal that it does not matter. Countless hundreds, yes, thousands of motorists from these great centres run out to the fringe areas on business or pleasure, and when so doing ruin the pleasure of others. In many fringe areas motor car interference is so severe that it upsets the stability of the receiver, which loses the picture altogether. This single suppressor does not affect the performance of the car.

A most informative, but easily read and illustrated leaflet has been prepared by the Television Society, and if any reader of this page who is troubled by ignition interference would like to have a few to distribute to his neighbours, then please write and ask us. They will be sent post free. Readers in any section of the Radio Industry are urged to bring this to the notice of the appropriate individuals in their firm. Leaflets are available for those who ask for them.

*I "MULTIROD" four-element array (including two directors). Sold with 14-foot mast but with-out lashings. £13 - 18 - 0





The WESTON S.75 Multi-Range Test Set **53 Ranges with Rotary Switch Selection** This uniquely comprehensive Test Set has 53 ranges for measuring AC and DC current and voltage, resistance and insulation. It is completely self-contained, with internal batteries to provide power for the ohms ranges and selfcontained power pack for insulation measurement at 500 v. Selection is carried out by two 20-position switches. A fully protective safety device is fitted and is operative for forward or reverse overload. The 150 division 6" scale is uniformly divided and is fitted with an anti-parallax mirror. The set is enclosed in a handsome bakelite case and fully complies with B.S.S. No. 89 covering first grade instruments. Full details of this, and other Weston electrical measuring instruments will gladly be supplied on request.

SANGAMO WESTON LIMITED

TELEPHONE: ENFIELD 3434 (6 LINES) AND 1242 (4 LINES)

AREA DEPOTS:

201 St. Vincent Street, Glasgow.
Milburn House, Newcastle-on-Tyne.
22 Booth Street, Manchester.
33 Princess Street, Wolverhampton.

Central 6208 Newcastle 26867 Central 7904 Walverhampton 21912

Why we designed the **STEREOPHONIC AMPLIFIER**

In our search for really high quality we had already built an amplifier of .01 per cent. distortion and 40 times damping factor, which we believe is the finest straight amplifier in the world. Unfortunately we have been unable to obtain a single speaker which will faithfully reproduce the whole range, and when used to drive twin speakers via a cross-over network these introduced more distortion and peaks than could be tolerated. From this we drew the following conclusions.

The attainment of really high quality had always been marred by defects at the speaker end of the reproducer which were :---

- (a) The inability to cover the whole audio range with handling capacity of 8 to 10 watts at the lowest piano frequency of 26 cycles.
- (b) The interference caused by the Doppler effect, or where this has been minimised, the lack of speech coil feedback and damping at frequencies where that particular speaker should be silent.
- (c) The variation in acoustic power at the ends of the audio band, or the difference in efficiency of the two speakers when fed by cross-overs after the amplifier.
- (d) The resonance of the choke and condenser network at various frequencies which in one case gave a variation of 5 ohms to 105 ohms for a nominal 15 ohms impedance.

All these points were considered, and an amplifier was then designed and built to overcome all those deficiencies, the audible results exceeded expectations and a stereophonic effect was noticed on some records and the amplifier accordingly called "Stereophonic."

The requirements of triode cathode follower and 8 to 10 watts output is best met by PX4's, since their mains consumption is low compared to pentodes strapped as triodes and heater hum does not bother a cathode follower. A single valve is capable of the equivalent acoustic requirements at the higher frequencies. The cross-over is fitted in the middle of the amplifier where it is not concerned with power transfer and does not introduce resonance or distortion.

Superlatives fail in the description of the quality of reproduction from this new amplifier, but may we just say it gives the finest quality reproduction of any unit, some costing almost a thousand pounds, that we and many others have heard. This is due to the lack of resonances from the loud speakers, with the result that needle scratch is barely audible, even with the full audible frequency range.

Unlike most reproducers where bass is reduced to ensure good unmodulated treble it is possible in this case to retain the full richness of the bass without interfering in any way with the treble response, and the lowest organ note to the highest strings can be reproduced at the same time without modulation distortion. This high quality is maintained even at whisper strength to an abnormal degree.

In these few words we cannot convey just how good this quality of reproduction really is, but we do invite you to a demonstration, and if possible bring your own well-known test records, upon which to base your judgment

Chassis complete with valves

Price $36\frac{1}{2}$ gns.

VORTEXION LIMITED, 257.261 THE BROADWAY, WIMBLEDON, LONDON, S.W.19Telephones LIB 2814 and 6242-3Telegrams "Vortexion, Wimble, London"

"WE have heard this loudspeaker in operation and there can be little doubt that the makers' claim of a frequency range of 50 to 14,000 c/s can be substantiated."

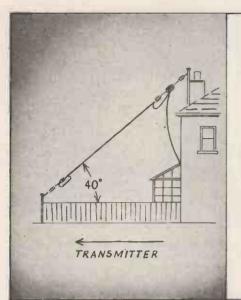
ON a plane baffle the Concentric Duplex gives a clean and full-bodied bass response of surprisingly good quality for a 10 in. diaphragm. The diaphragm suspension is also of a type well suited for use in conjunction with a cabinet of the 'bass-reflex' type if this is preferred.''





£6 - 6 - 0 Complete with matching transformer and filter condenser.

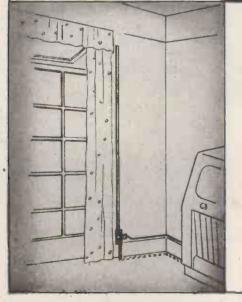




(Above) E. M. I. Tilled Wire Aerial.



(Below) E.M.I. Flexible Dipole Indoor Aerial.



THE E.M.I. TILTED WIRE AERIAL has remarkably efficient directional properties and in many cases has proved to be the only solution to intricate problems — problems connected with interference, reflections, wave-splitting, etc., which no ordinary dipole aerial could deal with. Supplied in complete form, this aerial is ready for erection on site and connecting to the receiver. Its outstanding features are :—

High sensitivity • Exceptional directional properties • Equally effective reception of Sound and Vision frequencies • Greatly reduced interference pickup • Adequate side band acceptance • Very simple to install • Price complete—£5.0.0 Type T 1020 (London area), Type T1100 (Midlands area).

THE RIGHT AERIAL IS ESSENTIAL FOR GOOD RECEPTION

THE E.M.I. FLEXIBLE DIPOLE INDOOR TELE-VISION AERIAL is for use in areas of adequate signal strength. Scientifically designed and manufactured, its features include :—

• High Efficiency Reception • Transformer Rejector. Ensures correct coupling of aerial to feeder • Adaptability. Works equally well with the majority of receivers • Simplicity of Installation. Takes but a few minutes to fix in a room or loft • Unobtrasive. Price complete 25s. Type T 1091 (London area), Type T 1092 (Midlands area).

E.M.I. SALES & SERVICE LTD Dealer Development Division HEAD OFFICE, HAYES, MIDDLESEX.

S.S.13A

LIKE LOCALS" **YANKS ROLL** IN

WHEN YOU HAVE A " D.X. PLUS TWO FEEDER UNIT" working in conjut thion with the "TONEMASTER AMPLIFIER."

Every feature to ensure good listening is incorporated in this equipment, including Tone Controls, and Master Volume Controls brought out to a separate panel to facilitate mounting.

THE "D.X. PLUS TWO FEEDER UNIT " covers from 5 to 2,000 metres in five overlapping steps, plus infinitely variable selectivity, tuning indicator, etc.

THE "TONEMASTER" AMPLIFIER incorporates push-pull output, negative feedback and separate electronic tone control circuits.

OVERALL COST £44.10.0 plus purchase tax.

SOUND SALES' PRODUCTS are backed by 12 MONTHS IMPORTANT : We wish to disclaim that this company GUARANTEE, plus 20 years' experience in the manufacture has any connection whatsoever, with any other firm of electronic equipment.

has any connection whatsoever, with any other firm marketing any product of a similar nature.

Soun

MANUFACTURERS OF ELECTRONIC PROD

London Office, Demonstrations Lloyds Bank Chambers, 125 Oxford St., London, W.I. (Gerrard 8782)

Head Office and Works West Street, Farnham, Surrey (Farnnam 6461/2,3)

TELEVISION -WELL PAID **OPPORTUNITIES**

- See "Situations Vacant" in this and other journals.
- We receive daily enquiries from employers for our students.


Write to-day for our FREE BOOKLET giving full details of all DAYTIME and POSTAL COURSES.

ETC.

I.3

Write to Dept. 16





SCIENTIFIC Pioneers & MADE Specialists in Small Values VALVE MADE Wac Ltd Afescent 6nh111 Joh-the-FRESTRA xbbitt Harrow THE address for :-

HOW DOES YOUR REPRODUCTION COMPARE WITH THIS ?

H. J. GAINS AND COMPANY LTD. 80 Coleman Street London, E.C.2

Messrs. H. J. Leak & Co. Ltd. 20th January, 1950 Brunel Road,

Westway Factory Estate, London, W.3.

Dear Sirs,

Now that I have had the opportunity of giving my new gramophone equipment a thorough and exhaustive test on all types and ages of records, I feel compelled to write and congratulate you on having at last created what I and my friends consider to be the finest and truest medium for the reproduction of recorded music in the home.

The equipment, as a whole, far exceeds my initial hopes and the occasions when one is completely taken aback by the almost frightening reality are many.

Taking the main items separately and having only a limited technical knowledge, I would like to mention that firstly, the Pick-up, both mechanically and electrically, Is superb and is by far the finest yet encountered—no trace of resonance is audible and the flat response makes one quite unaware that, when listening to a record, a Pick-up is being used at all.

The Amplifier is everything and more than you claim it to be and the Loudspeaker, for its size, is quite unbelievable in its forwardness and diffusion of sound, without a doubt as near perfect as it is yet possible to get for the averagesized room found in most houses to-day. No trace of cabinet resonance has yet been heard.

" Jarlander 197

To end my appreciation and thanks, I would like to tell of one incident which I am sure you will be interested to hear and that concerns a friend of mine who called to hear the new Instrument. He is an organist and an experienced musician. When the suggestion was made that an organ record should be put on he immediately dismissed the idea by saying that no gramophone was capable of reproducing the organ which would be fit to listen to. Ignoring this I put on a record of Germani at the organ of Westminster Cathedral playing the Prelude and Fugue by Bach. To say he was astonished Is putting it mildly and before half-way through the record he had named the player, the organ, and the reason for knowing it. The organ in question has apparently a hardness of the reeds in the upper register and this, coupled with the non-resonant deep bass, the absolute clarity left him quite speechless. He left my house in a complete daze of wonderment.

I have written this letter entirely because, after 20 years of striving, I really feel that *at last* the goal is reached and it is thanks to you all that it has been made possible.

With sincerest thanks and my warmest congratulations.

I remain,

Yours truly, CECIL W. GAINS

LEAK equipment makes it possible for you to hear your records faithfully reproduced and ensures you pleasure surpassing anything you have previously enjoyed.

TL/12 TRIPLE LOOP FEEDBACK AMPLIFIER Price **£25.15.0** RC/PA REMOTE CONTROL PRE-AMPLIFIER Price **£6.15.0** LEAK DYNAMIC PICK-UP WITH RUBY STYLUS 8gns plus 7. LEAK '550' CABINET LOUDSPEAKER SYSTEM 55gns.

We are the only amplifier manufacturers who publish a NATIONAL PHYSICAL LABORATORY REPORT in substantiation of claimed performance figures.

If you are interested in high-fidelity reproduction or recording you are certain to find our 16-page illustrated booklet of considerable value. It is presented in a form acceptable both to the professional communications engineer and to the amateur enthusiast seeking the highest possible quality of reproduction.



WRITE FOR BOOKLET W/TL/I2

H. J. LEAK & CO. LTD. (Est. 1934)

BRUNEL ROAD, WESTWAY FACTORY ESTATE, ACTON, W.3.

Phone : SHEpherds Bush 5626.

*

Telegrams : Sinusoidal, Ealux, London.

Foreign : Sinusoidal, London.

APRIL 1950

UNIVERSITY RADIO, LIMITED Offer Guaranteed Used Equipment at Attractive Prices

Parmeko 12 v. input mobile Amplifiers, 15 watts, ex-W.D. Complete valves and hand mike.			
Perfect	٤H	0	0
1948 Lexington Quality Ampli- fier, radio unit and preAmp., complete with valves, etc., as new. Cost £90. Our price	671		0
Muirhead Thermionic Volt-			Ŭ
meter, type A. As New. 200/ 250 A.C.	£1	0	0
Cambridge Thermionic Volt- meter, Moulin model, small	£7	10	0
Taylor 1,000 o.p.v. model 70A. As new	£7	10	0
Taylor A.C. D.C. Minor 120A.	65	10	0
As new Avo Minor, A.C./D.C. As new	- 65		0
Avo Minor, D.C. As new	£2		6
Avo 40. As new	£II	10	0
Avo 47A, ex-W.D., as 40. As new	£10	0	0
Taylor Cap Res. Bridge. As new	£8	0	0
Taylor 85A, 20,000 o.p.v. test meter. As new	£12	0	0

Avo Cap and Res. Bridge. As			
new	£7	0	0
G.E.C. Miniscope. As new	£15	0	0
Collaro Bar Type Record			
Changer. As new		0	0
Taylor Model 47AP Valve			
Tester and test meter com-			
bined, in portable case. As new	617	0	0
Taylor Valve Tester Model 45A,	211	0	0
Perfect	211	0	0
Tripplet U.S.A. A.C./D.C. Test			
Meter and Valve Tester com-			
bined, A.C. 110 v. Perfect con-		0	0
dition. As new		U	0
H.M.V. Battery Portable, 2-wave			
press buttons in black leather-			
ette case. Pre war but in per-			
fect condition. 2 volt Acc. and			
Н.Т	£8	0	0
Rotary Converter, D.C. to A.C.			
110 D.C. to 230 A.C. 50 cycles			
I phase 150 watts. No case or			
filter unit otherwise perfect	£5	0	0
As above, 220-240 D.C. to 230			
A C 120 water and	25	0	0

Generator. Perfect	. £25 0 0	
2 Only, Marconi RGI139 S waveband Communication Receivers, 75 Kc/s to 30 meg	IS	
less power pack in steel case callers only. Each	s,	
Hammarlund Comet pro Con plete with coils and valves		
Du Mont 'scope, Model 224A. A new	£18 10 0	
Garrard A.C./D.C. Recor Changers, mixer type RC6 U16C. Brand new ateac	55	,
Steel 3ft. Cabinet containin Amplifier radio unit and Ampl	ng li-	
fier. Callers only BSR Model AG4 Amplifier an player in steel case mike an	nd	
gram inputs. Complete		
Eversheds Bridge Megger, 50		
volts with built-in resistanc box, perfect condition Portable Mike Stands, chrom	£15 10 0	J
Brand new, 12 only left, East		

WE NEED GOOD USED EQUIPMENT URGENTLY. OFFER PLEASE SEND. BRING OR PHONE FOR

1154 Transmitter, complete with valves	£9	0	0
Evershed 500 volt Megger in aluminium case, perfect working order	£9	10	0
Radio and Transformer Service			
Audio Oscillator, complete in perfect condition. Almost new. A.C. 200-250	£11	10	0
Hallicrafter SX43, complete with Hallicrafter speaker, per- fect condition	£45	0	0
Medical Infra Red and Ultra			
Violet Lamp on tubular stand. Good condition	£8	10	0
Adaptagram fitted with Garrard RC65 mixer changer in walnut cabinet. As new	£20	0	0
Adaptagram, as above, fitted with A.C./D.C. unit		0	0
Plessey Mixer Changer, A.C. As new	£10	10	0
Collaro, non mixer. As new	€8	10	0
Columbia Record Player in case with lightweight P.U. As new	£8	0	0
Decca Deccalian non auto. As	£20	0	0
Vortexion 50-watt Amplifier			
in metal case, perfect working order with valves	£15	0	0
Complete. Perfect	£8	0	0
Telefunken, 6 volt 6 valve. As above	£6	0	0
E.M.I. Service Capacity Bridge, Perfect	£6	10	0
Eddystone 5-10 metres Con-			
verter. As new	64	10	0
Hallicrafter S 20R. As new	£14	0	0

DME 40 with seation in par			
R.M.E. 69, with speaker, in per- fect working order	£1 8	10	0
Avo D.C. Meter, only	£4	15	0
B.P.L. Latest Model Super Ranger test meter, 1,000 o.p.v. As new	£ 14	0	0
Pam 25-watt Amplifier, 2 Pam speakers in cabinet with Pam Gramoplayer M/C mike and stand 200/250 A.C. volts. As			
new	£ 37	10	0
BC 342 and BC348, in perfect condition with all valves	£15	0	0
Halcyon Radiogram, A.C. 5 valves, 3 wavebands Collaro auto changer	£27	0	0
Eddystone 358, complete with coils in good condition	£22	0	0
Garrard RC50 Mixer Changer, Good condition	εH	10	0
			-
Rothermel 10-watt Amplifier, complete. Perfect. Mike and gram inputs		0	
Rothermel 10-watt Amplifier, complete. Perfect. Mike and gram inputs. Lowther 7, valve recording am- plifier less valves, in good con- dicion 1947 Baker quality Amplifier		0	
Rothermel 10-watt Amplifier, complete. Perfect. Mike and gram inputs Lowther 7, valve recording am- plifier less valves, in good con- diction	£10	0	0
Rothermel 10-watt Amplifier, complete. Perfect. Mike and gram inputs Lowther 7, valve recording am- plifier less valves, in good con- dicion 1947 Baker quality Amplifier with valves (2) PX4 in good con-	£10 £7 £9	0 0	0
Rothermel 10-watt Amplifier, complete. Perfect. Mike and gram inputs	£10 £7 £9	0 0	0
Rothermel 10-watt Amplifier, complete. Perfect. Mike and gram inputs Lowther 7, valve recording am- plifier less valves, in good con- diction. 1947 Baker quality Amplifier with valves (2) PXA in good con- dition. Cost £28. Our price Simon Sound Service Recording Amplifier model EA25. As new 35 watt Amplifier, A.C. in 4ft. 6in. totally enclosed rack with radio unit mike and gram in-	£10 £7 £9 £20	0 0 0	0 0 0
Rothermel 10-watt Amplifier, complete. Perfect. Mike and gram inputs Lowther 7, valve recording am- plifier less valves, in good con- diction	£10 £7 £9 £20	0 0 0	0 0 0
Rothermel 10-watt Amplifier, complete. Perfect. Mike and gram inputs Lowther 7, valve recording am- plifier less valves, in good con- diction	£10 £7 £9 £20 £17	0 0 0 0	0 0 0 0 0

STC 30-watt A.C. Amplifier			
mike and gram inputs with			
valves. Complete	£8	10	G
Portable Transmitting Receiv-			
ing Equipment, Type 3 Mk. II 5 to 15 megs. Battery or mains			
A.C. 250. In good condition	610	10	0
Marconi Inductance Bridge,			
Type TF30ID. Perfect	£35	0	0
Chassis with choke and Partridge			
transformer 500.500 250 mills			
at 45/- each. Not ex-W.D. Primary 200 to 250 v. Callers		÷	
only.			
Eta Wave Coil Winder (one			
only), hand wind-can be			
motorised complete, with all accessories. As new	622		0
Taylor 65B signal Generator.	LAA	v	v
As new	£11	0	0
Avo 1948 model Sig. Gen. As new	£10	10	0
Avo Valve Tester with roller			
panel, 1948 model. As new	£11	10	0
Taylor Cap. and Ind. Adaptor,			
model 313c. As new	£	17	6
Collaro De Luxe Auto Change Microgram. As new	in		
Latest model Hartley Turner	244	μ	0
	£6	0	- 0
Taylor 85A A.C./D.C. Test		. *	
Meter. As new	£12	10	0
Taylor 90A. As new	£10	10	0
Oak Twin Turntable Cabinet,			
less motors and Pick ups, with			
ten-way mixer panel and Ampli- filter. Good condition. Callers			
only	£7	10	0
We have various items to clear			-
we have taken in part-exchange de	als, ·	Che	ap
mains transformore chassis		110	-

mains transformers, chassis, Amplifiers, all perfect to callers only. Ex-W.D. sets, etc. No fixed condensers or small components stocked.

CASH OR CHEQUE WITH ORDERS. ALL ITEMS LISTED ARE CARRIAGE PAID.

22 LISLE STREET, LEICESTER SQUARE, LONDON, W.C.2

'Phone GERrard 4447 and 8582. Hours 9 to 6. Thursdays 9 to 1.

56

WIRELESS WORLD

DENIER RADIO COMPAN

57

Announcing PREMIER TELEVISOR KITS

USING 9" OR 12" MAGNETIC C.R. TUBES including all parts, valves and loudspeaker, but excluding C.R. TUBE

(CARRIAGE, ETC., 15/-)

CIRCUIT DETAILS

The Vision Receiver consists of 4 R.F. stages (EF54's) which are followed by a Diode Detector and Noise Limiter (6H6) which is directly coupled to the Video valve (EF54).

Complete Kit with valves, £3/16/0. Carriage 2/6.

The Sound Receiver comprises 3 R.F. stages (65H7's) followed by a Double Diode Triode (6Q7), which acts as Detector and L.F. Amplifier. A Noise Limiter (EA50) is also incorporated. The output valve (6V6) drives a IOin. P.M. Moving Coil Speaker with closed field magnet, which is included in the Time Base Kit.

Complete Kit with valves, £3/1/0. Carriage 2/6.

The Time Bases employ blocking oscillators on both Line (6SH7 and 807), and Frame (VR137 and 6V6). E.H.T. is taken from the Line Output Transformer through a voltage doubler employing two valves (VUIII). The Sync separators are 6H6 and 6V6.

Complete Kit with valves, £8/5/6. Carriage 5/-.

The Power Supply is from a double wound mains transformer completely isolating the receiver from the mains. The H.T. Rectifier is a 5U4G.

Complete Kit with valves, £4/16/6. Carriage 5/-.

-FEATURES-

 ★ Uses 9 in. or 12 in. Tubes.
 ★ Noise Limiter on Vision and Sound.

- * P.M. Focusing.
- sion and 🗙 Uses 21 valves.
- * Non-Lethal E.H.T.
- * Each Kit available separately.

* Recommended for use in fringe areas.

CONSTRUCTION BOOK 3'-

Ready Approx. March 25th, 1950

★ Delivery of Kits will commence soon after.

167 LOWER CLAPTON ROAD, LONDON, E.5

Telephone : AMHerst 4723

· APRIL 1950

FMIER RAI MORRIS & CO. (RADIO) LTD.



PREMIER MIDGET RADIO KIT. Due to greatly increased production we are now able to offer this Kit at a greatly radiaced price. Including an attractive Brown or ivory Bakelite case, 121n. long x51n. wide x51n. high. The value line up is 6K7 637, 6V5 and a Selenium Restifier in the A.O. model; and 6K7, 637, 25A6 and a Selenium Rectifier in the A.O. Model. Both are for use on 200 to 250 volt mains. The dialisillaminated, and the receiver presents a very attractive appearance. Coverage is for the medium and long wavebands.

Complete kits of parts with cabinet and diagrams, \$4/19/6, inc. Purchase Tax. State if A.C. or A.C./D.C. is required.

PREMIER MIDGET SUPERHET KIT. This powerful Midget Superiset Receiver is designed to cover the short-wave bands between 16 and 50 metres and the medium wavebands between 200 and 537 metres. Two models are produced, one for 200-250 volt A.C. mains, and the other for 200-250 volts A.C. or D.C. mains. Both sre supplied with the same plastic cabinet as the TRF Receiver. The A.C. valve line-up is 6KS, 6K7, 607, 6V6 and a Scienium Rectifier. The A.C./D.C. line-up is the same, with the exception of the output valve, which is a 25A6. The Jinis fuluminated, making a very attractive receiver.

Complete kit of parts with cabinet and diagrams, £6/19/6, Inc. Purchase Tax. State if A.C. or A.C./D.C. is required.

PLASTIC CABINETS, as illustrated above. In Brown, or Ivory, 17/6.

COLLARO AUTOMATIC RECORD CHANGERS.

Type RC500 Rim-drve. Plays nine loin, or 12in, records. A.C. 100/250 v., with High Fidelity Magnetic or Crystal Pick-up, £10/15/-. With Sapphire Stylus, 5118/4 211/8/4.

COLLARO GRAMOPHONE UNITS. Higb-grade Rim-drive Motors, complete with Pick-up and Automatic Stop-Start. A.C. 100/250. With Mag-netic Pick-up, £5/3/2. With Crystal Pick-up, £5/17/7.

COLLARO GRAMOPHONE UNITS AT NEARLY HALF PRICE. Motor, Tone arm and Pick-up in one unit. Auto Stop-Bistr, variable speed, 12in Lurntable. Induc-tion Motor for 100/260 v., 50 cycles, with Magnetic Pick-up, 26 d-. With Crystal Pick-up, 27/4/8.

CONRAD GRAMOPHONE MOTORS. A reliable Rim-drive Motor for A.O. 200-250 v. operation £2/17/6.

GOVERNMENT SURPLUS MAINS TRANSFORMERS. All are for use on 230 volt 50 cycle Mains.

Price TYD

WILLIAMSON AMPLIFIER KIT. We can supply the Kit of Parts for the latest version o this famous amplifier complete in every detail fo \$10/10/-.

WILLIAMSON AMPLIFIER OUTPUT TRANSFORMERS to specification, 63/-. Mains Transformers, 45/-.

H.T. ELIMINATOR AND TRICKLE CHARGER KIT. All parts to construct an eliminator to give an output of 120 voits at 20 mA. and 2 voits to charge an accum-uiator. Uses metal rectifier. 35/-.

TELEVISION AERIALS. The K.A. Loft Aerial for those close to the transmitter, London or Birmingham frequency, 20/-.

WALL FIXING DIPOLE, 32/6.

WALL FIXING DIPOLE, with reflector, 60/-

See our new catalogue for complete range.

Type	Dia	meter	Persist ence	Price
VCR521 (CV1521)	31	in.	Long	5/-
			Short	15/-
	. 51	in.	Short	15/-
			Long	20/-
			Short	15/-
VCR522 (CV1522)				TOVA
All have 4 v. Heaters.	screen	COTORL	is green.	
TRANSMITTING AND	SPECI	AL P	URPOSE VA	LVES.
705.A	10/-	RL18	(OV1197)	5/-
861	60/-	803 .		25/-
832	10/-		4B (CV3505)	
V868 (CV1068)	6'6	MR30	0/E(CV3558)	15/-
EL266 (OV15)	40/-			5/-
805	17/6			10/-
KB/S (CV160)	60/-			
E1191 (CV12)	60/~			5/-
EHTT (CV19)	60/-		CV187)	6/6
VT30 (CV1030)	7/6		W649)	3/6
U17 (CV1113)	5/-		OV1199)	5/-
E1232 (CV92)	20/-		(Klystron)	5/-
PT25H (CV1046)	5/~		(CV1072)	7/6
VU133A (OV54)	6/6		(CV1755)	3/6
	6/6		(CV1102)	6/6
			CV1262)	6/6
DQP (CV1141)	6/6			
717A (CV3594)	6/6		(CV20)	6/6
KB/S Magnetron			0	6/6
(0V186)	40/-	£1328	(CV76)	40/-

ELECTRON MULTIPLIER PHOTO CELL TUBES. Type 931A. Brand new. Guaranteed, 30/-. Base, 2/6.

Base, 2/6. T.Y. WHITE BUBBER MASKS. We can now supply a specially designed White Rubber Mask for 6ln. C.R. Tubes at 7/6 each. 9ln. White Masks, 9/6. 1210. White Mosks, 15/-. SUPER QUALITY TELEVISION MACHIFYING LENS. to suit 5in., 6in. or 7in. Tubes. Increase picture size considerably, 25/- each.

PERMANENT MAGNET FOCUS POTS. Available for all Tubes, 15/-. Please state Tube used.

THE NEW PREMIER 1950 CATALOGUE

contains all the newest TV Kits, Com-ponents, Aerials, Tubes, etc., in addition to thousands of Radio Bargains.

Now ready - 3d.

SUPER MOVING COIL MIKE AND STAND. We have purchased the entire stock of a famous Manufacturer of PA Equipment at a very low price, and are oriering a \$5/6/- Super Moving Coil Mike, with a chronium plated folding stand to nustch. The list price of the stand was \$9/8/-WE OFFER THE PAIR AT 79/6. LESS THAN HALF THE USUAL PRICE.

We can supply all parts from Stock for the VIEW-MASTER Televisor. For London or Birmingham. Instruction Booklet, 5/-, post free.

UDSPEAKERS	1	4	mula em	
UDSPLARERS			8in., 12/6	
5in. 1	0/-		10in. 23/6	

LO

207, EDGWARE ROAD, W.2

Gin. 10/2 1 Jun. 20/0 MOVING COLL EARPICES. Comprise a llin. Moving Coll Loudspeaker fitted with noise excluding rubber caps. Make excellent Mikes. Phones or Speakers. 2/2. each.

SPECIAL HEADPHONE OFFER. High-grade Double Headphones, using balanced armature units, D.O. Res. 60 ohnne, 3/8 per pair. Matching transformer if required, 2/6 euch.

SPECIAL OFFER OF ELECTROLYTIC CONDEN	SERS
16 + 16mf 500 v. working	
8 + 8mf 500 v. working	4/3
32 + 32mf 350 v. working, ali. cans	
32mf 350 working	2/6
16mf 350 v. working, ali. cans	2/6
16mf 450v. working, cardboard	3/6
8mf 450 v. working, cardboard	2/3
4mf 500 v. working, cardboard	2/8
16 + 8 450 v. working, ali. cans	4/11
All Capacities and Voltages available.	

An expanded with the set of the

A LARGE NEW PURCHASE ENABLES US TO OFFER AT A LOWER PRICE THAN EVER R107. ONE OF THE ARMY'S FINEST COMMUNICATIONS RECEIVERS. (Ree'' W.W.'' August, 1945.)



9 valves, R.F. amp. osc. Frequency Changer, 2 I.F.s. (465 kc.), 2nd Detector, A.V.O. Af. amp. B.F.O. A.O. mains, 100-260 v. or 12 v. accum. Frequency range 17.5 to 7 Mc/s, 7.35 Mc/s to 2.9 Mc/s, 2.0 to 1.2 Mc/s. Monitor L.S. built in Complete. Write for full details. Price £12/12/-, plus 21/- carriage and packing.

BATTERY GHARGERS. Input 100/250 v. A.C. Output 15 volts at 16 amps. Continuously variable metered output. Usual price \$24. Our price, \$10/10/- each, plus 10/- carriage.

BATTERY CHARGER KITS. All incorporate Metal Rectifiers. Transformers are auitable for 200-250 v. A.C. 50 cycles. Cat. No. Price

2002.	Charges 6-volt Accumulator at 1 amp.	
	Resistance supplied to charge 2 v.	
	Accumulator	£1/2/6
2003.	Charges 12-volt Accumulator 1 amp	£1/7/6
2004	Output 15 v. 4 a. Variable Resistance	
	and Meter	£3/15/-
2005.	Output 15 v. 6 a. Variable Resistance	
	and Meter	£5/~/~
2007.	Output 30 v. 5 a. Variable Resistance	mor i
	and Meter	£6/-/-
2009.	Output 24 v. 3 a. Variable Resistance	20.1
	and Meter	€4/5/-
		3/2/01

ALUMINIUM CHASSIS, 16 S.W.G. Substantially made

of of igne automatic	II WILL IOUT SIGO.	Price
7 × 31 × 21n.		3/3
		4/-
10 × 8 × 21in		5/6
12 × 9 × 24in,		6/8
14 × 9 × 21 in		6/11
16 × 8 × 21in		7/3
20 × 8 × 21in		7/11
$22 \times 10 \times 2$ in.		10/-
10 × 9 × 3in		6/3
12 × 10 × 3in		6/10
$14 \times 10 \times \text{Sin.}$.		7/11
16 × 10 × 3in		8/6
20 × 10 × 3in.		10/-

MAINS NOISE ELIMINATOR KIT. Two specially designed chokes with three smoothing condensers with dircuit diagram. Outs out all mains noise. Can be assembled inside existing receiver.

A/- complete.

GO-AXIAL GABLE. Super quality cable, consisting of a centre copper core, a polyvinilresin type insulator, a flexible screen, a weather-proof P.V.O. outer cover. Just the thing for Television lead-in, super mike cable, etc., 80 ohms impedance, Cat. No. C.755, 3d, per foot.

GRAMOPHONE AMPLIFIER KIT. Gonsists of Complete Kit of Parts for a 24 watt, Mains-operated 2-stage Amplifier for use with any type of pick-up. Volume and tone controls are incorporated. Output impedance is 3 ohms. Cat. No. AMP147. Price complete, 65/-. For 200-250 v. mains with valves and diagrams.

SECTIONAL WHIP AERIAL. Seven sections which plug into each other making an aerial 14ft. long. Thinnest section jin. diam., thickest section jin. diam. Weather-proof enamel. 3/6 each complete. INSULATED BASE for above, 2/6 each.

METER KIT. A FERRANTI 500 MICROAMP M/O METER, with separate High Stability, High Accuracy, Resistors to measure, 15, 60, 150 and 600 voits D.C. Scale length Him., diameter 2410. D()- the complete kit.

5 KV. ELECTROSTATIO VOLTMETER. Scale length 34n., flush mounting, 44n., diameter, £2/10/~.

BRANCHES Phone : AMBassador 4033 AND AT -

'Phone : AMHerst 4723

All POST ORDERS to 167, LOWER CLAPTON ROAD, LONDON, E.5. Terms of Business : Cash with order or C.O.D. over £1. Send 2d. stamp for list.

ROAD IS OPEN UNTIL 6 p.m. ON SATURDAYS EDGWARE

WIRELESS WORLD



As is usual in all Premier Kits every single Item down to the last Bolt and Nut is supplied. All chassis are punched and layout diagrams and theoretical circuits are included.

Five Easy to Assemble Kits are supplied :			
VISION RECEIVER with valves, carriage 2/6	£3	13	6
SOUND RECEIVER with valves, carriage 2/6	£2	14	6
TIME BASE with valves, carriage 2/6	62	7	6
POWER SUPPLY UNIT with valves, carriage 5/	£6	3	0
TUBE ASSEMBLY, carriage and packing 2/6	£2	18	6

This unit includes the VCR97 Tube, Tube Fittings and Socket and a 6in. P.M. Moving Coil Speaker with closed field for Television. The Instruction Book costs 2/6, but is credited if a Kit for the complete Televisor is purchased.

Any of these Kits may be purchased separately; in fact, any single part can be supplied. A complete priced list of all parts will be found in the Instruction Book.


20 Valves are used, the coils are all wound and every part is tested. All you need to build a complete Television Receiver is a screwdriver, a pair of pliers, a soldering iron and the ability to read a theoretical diagram.

A well-made walnut finish


PEDESTAL CABINET

is available from stock at £5/10/0 plus 7/6 corriage and packing.

Working Models can be seen during transmitting hours at our Fleet Street and Edgware Road Branches.



59



PRE-AMPLIFIER FOR FRINGE RECEPTION AREAS

We can supply the complete kit of parts to make this wide band width Pre-Amplifier, using 2 EF54 Pentodes. Powered by the TV Kit, it Is completely screened. With all parts, valves, chassis, diagrams, etc., 27/6. All parts available separately.

PLEASE STATE IF THE LONDON OR BIRMINGHAM MODEL IS REQUIRED.

- 152-153, FLEET STREET, E.C.4 Phone: CENtral 2833 All POST ORDERS to 167, LOWER CLAPTON ROAD, LONDON, E.5. 'Phone : AMHerst 4723 Terms of Business : Cash with order or C.O.D. over £1. Send 2d. stamp for list. 207, EDGWARE ROAD IS OPEN UNTIL 6 p.m. ON SATURDAYS

REORGANISATION SALE=

A Battery Charger for 7/6

MERCURY vapour rectifiers are ideal for battery charging, electroplating operating D.C. gear etc., but they are not as much used as they might be on account of their being rather expensive. Fortunately we have a good quantity for which the Government paid the high price and which we can supply to you for the low price of 7/6d. each or six for £2. To quickly make up a car or wireless battery charger, all you need is a transformer to give 4v. filament current and a lamp to act as series resistance so as you probably have these two items in you junk box you can have a source of D.C. for a very low price. The data on this mercury rectifier is :--

Filament 4 volts; maximum plate current 2.5 amps, maximum plate voltage 2,000. You should buy some of these before we sell out.

Motor with Gearbox

THESE motors can be driven from A.C. or D.C. mains or 6, 12 or 24 volt batteries-Each is fitted with a gear box which reduces the speed down to about 3 revs. per min. thus making it suitable to drive a rotating aerial or similar. They are very powerful when run off batteries and would work a drill or grindstone (with gearbox removed of course) On A.C. however they are not so powerful except with gearbox. Size of the motor is 7 x 4in. approx. These are also motor generators and will give you h.t. to work a radio from your car battery. Price 13/6 or 6 for $\pounds_3/10/0_{\circ}$

"Sniperscope"

FAMOUS wartime "cats eye" used in conjunction with a lens system and h.t. for seeing in the dark. This is an infra-red image converter cell with a silver caesium screen which lights up (like a cathode ray tube) when the electrons released by the infra-red strike it. It follows that as light from an ordinary lamp is rich in infra-red these cells will work : burglar alarms, counting circuits, smoke detectors and the hundred and one other devices as will the simpler type of photo cell. Here then is a golden opportunity for some interesting experiments price 9/6d. each, or six for 52/6d. Data will be supplied with cells if requested.

D.C. Transformers

TECHNICIANS will of course say that this is not a correct description but it is a very useful way of describing a device which reduces d.c. mains to a voltage suitable for working toy trains etc. These are really rotary transformers but when driven off the mains they give out raz volts at $\frac{3}{4}$ amp. Another good point about these is that they are totally enclosed so the mains can be kept away from tiny fingers. Also they can be used as motors for driving models or to give h.t. from car batteries. Price only 5/6d. each.

Thermal Delay Switches

THIS is a thermal relay. One use is to delay the application of H.T. until the valves reach operating temperature so that condensers receive only working voltage instead of peak voltage. The normal delay is about one minute, but can be varied by means of adjusting screws. Fitted with perforated cover to protect winding. Price 2/9 each, six for 12/-.

2¹/₂in. Flush Mounting Amp Meter

BAKELITE case made by first grade firm. Ideal for battery chargers and test purposes. Price 5/6 each, six for 30/-.

Miniature Power Station

THIS is the 1260 watt charging switch-It contains five high board. wattage slider type variable resistors, 4 flush meters reading up to 15 amps each and one reading up to 40 amps. In addition there is a volt meter with a selector switch to permit voltage checking of all circuits, two cut-outs, switches, fuses and terminals. The whole being mounted on a panel and enclosed in a metal case with doors and feet. A source of D.C. fed in will be split up to permit battery charging at varying currents. If used with a generator the field of same and hence its voltage output can be controlled by the first slider. Excellent break-down value as any one of the sliders would cost much more than we ask for the whole unit. Price 47/6, carriage 12/6.

24v. 3 Amp Accumulators

THESE comprise 12 2v. cells in glass jars all fitted into a wooden crate size 12in. x 4 jin. x 7in. It is quite a simple matter to separate the units and by so doing you would have twelve 2v. accumulators each size 4 jln. high by 1 jin. square for portables etc. Alternatively you could connect in series parallel and make a 12v. 6 amp or even 6v. 12 amp battery. These have never been filled and are in pertect condition. Price 25/each.

Two Valve Amplifier

THIS is the famous little unit A1124 which contains a two-volt triode and a QPP output valve, only the minimum of modification is tequired then it is suitable for microphone or gramophone work. Or it can easily be made into a loud speaking telephone. Price complete with valves 11/6 each.

Receiver R1124

20.

. .

THIS receiver contains a host of useful stuff, the most important of which is a coll pack which needs only the adjustment of its trimmers to receive A.P. sound. It also contains Westectors, resistors, switches and all the parts which make up a slx valve super-

34

het. The values contained are three type 9D2 and one each of 8D2, 4D1 and 15D2. We understand that these receivers have never been used. Price only 13/6 each.

Battery Superseders

THIS is a 2 volt vibrator power unit complete and fully smoothed, giving constant L.T. supply of 1.4 volts and 90 volts or 180 volts at 35 milliamps. The unit operates from 2 volt accumulators and the current drain is 700 milliamps approximately. These units were made for the Canadian 58 Walkie Talkie, but they are easily adaptable for any use, full circuit diagram is supplied, thus modifications if and when necessary can be speedily effected. The unit is complete in metal case with two uncharged high amperage 2 volt batteries and a charging cable which enables these accumulators to be re-charged from an external 6 volt source. Special price is 37/6 each, carriage and packing 5/- extra.

2v. Synchronous Vibrators

AMERICAN manufacture, brand new and perfect. Price 7/6 each. Note these are exactly as used in the above mentioned vibrator power units.

Selector Switch 10B

COMETIMES known as an impulse motor an impulse relay, remote selector, etc. This is an interesting item which has many uses. It consists of a solenoid, the armature to which is connected to a ratchet wheel so that each time the solenoid is energised the ratchet wheel moves one notch. Secondary switches are built-in which permit : Inching, following a four position switch, continuous running and undoubtedly a host of other equally useful operations. Articles have appeared in journals showing how these selectors can be used for remote and even tadio control. We consider that they are also suitable for say a works personnel calling system which would require only the minimum of wires between signal points as only impulses are required to operate the switches. Price 3/9 each, six for 18/-.

Telephone Hand-Sets

T HESE hand-sets are very similar to the normal G.P.O. type, in fact the only real difference is in the shape of the mouthpices and in the switch which is fitted into the handle (note it is a simple business to short out the switch if you wish). The hand-sets are made of bakelite and are fitted with G.P.O. pattern microphone and earphones. These can be fitted into existing bell circuits without additional wiring, or if you wish we can give details of a very good circuit which requires 4 wires between stations, but which would not be a costly installation because suitable wire can be supplied at 6d. per yard. The price of the hand-sets only is 8/- each.

14.00

IN bakelite moulded cases with switch in handle, 2/3 each, six for 11/-.

Pilots Compasses

THESE are precision made compasses, alcohol filled and spring mounted in a metal case and then enclosed in a wooden box. They undoubtedly cost the Government several pounds each. We, however, are able to offer these perfect at 8/6 each.

Battery Charger 21

THIS is an excellent unit fitted with heavy duty mains transformer and metal rectifiers. Its output is 160-200v. at } amp, so it is ideal for charging wet H.T. batteries. It can of course be used for charging L.T. batteries, in fact it will charge 70 cells simultaneously or any number up to this. In addition to charging cells, this unit can also be used to work D.C. appliances off A.C. mains, or if its output is fed nto a resistance network then you can have a source of D.C. for experi-The charger works off standard menting. 200-250 mains, and is contained in a neat perforated case, price 22/6.

Building a Car Radio?

IF so you will need a Vibrator unit. We can offer one made by the celebrated Mallory Co., of America. These work off 12 volts (you could fit a 6v. transformer) and are complete with synchronous vibrator and all necessary resistors and condensers. Slightly soiled due to storage but unused and perfect. Price 11/6 each.

Self Repairing Fuses

TROL

FUSES blow out at regular intervals in the best regulated workshops. Sometimes it is but a simple matter to pull out the bridge, find the fuse wire and re-wire the fuse, more than not, however, before power can be restored a pair of steps has to be found or someone has to run down to the basement. Ninety nine and a half per cent of this effort can be saved for ever by installing a Re-set Magnetic Trip in series with the mains. In big shops each man can have his own R.M.T. he thus can have as many short circuits as he likes without fear of interfering with his colleagues. Our R.M.T. is housed in a cast iron case. is a sound safe job, which complies with all Home Office and other regulations. It is reset simply by pushing up a toggle and also serves as an on and off switch, and can thus be used to isolate the bench. Price 19/6.

Radio Unit "Q."

THIS is a piece of equipment which contains a really nice lot of bits and pieces, it is in fact one of the nicest break-down units we have been able to offer. It contains amongst other things a strong chassis 18in. x 6in. x 31in. fitted with 13 Amphenol type Valve Holders. Among the parts mounted on the chassis are relays, I mfd. and 2 mfd. can type condensers. Ceramic variable condensers, small transformers and chokes, grid caps, and Pye plugs etc. Three banks of Mica Condensers (approximately 36) all in perfect condition. Also cight Paxolin panels 6in. x 2 lin, with feet. containing approximately 60 assorted resistors and 25 assorted tubular condensers. Price 6/-, plus 2/6.

Constructor's Parcels

WE believe that we have the best stock of new Manufacturers and Gov. surplus components in the South, so before making that radio or T.V. why not send 6d. for our list. In this list we describe several constructor's parcels one extra special bargain is Parcel No. 1, which contains a superhet chassis of heavy gauge metal cadmium plated and with all necessary holes for mains transformer. five valves, tuning condenser etc. The size of the chassis is 14 x 6 x 2in. and in this parcel we include a glass scale, scale supporting brackets and backplate, pointer, drive drum pulleys and two spindles with instructions showing how parts all fit together and how the cord fits around the drum and pulleys. The price of this parcel is 6/6 plus 1/6 post and packing

Free Electron Devices

TF we quoted the figure of our total stock of valves you would most likely accuse us of kidding so we will just say that it is better than average and that you stand a better chance of getting what you want by coming to us. Our stock includes : receiving types, modern and obsolete and at B.O.T. prices, special types such as thyratrons, magnetrons clystrons, spark gaps, voltage regulators, neons, photo cells, multipliers mercury vapour rectifiers; Tungar rectifiers, transmitting types with outputs up to 250 watts etc., etc. We haven't a complete valve list available at present but our general list (price 6d.) includes many and we are always willing to advise with regard to special types. Prices from 2/6.

Cathode Ray Tubes

WE have the following types in stock: VCR97 this has a 6 jin. green screen and is the tube specified for practically all lowprice and Government surplus televisors. Price is 27/6 plus 2/6 post and ins. If you object to the green but don't mind a slightly smaller picture we can offer either CV1112. or CV3776 both of which while being only 5¼ in. have nevertheless fast blue/white fluorescence. Note all these tubes are unused and guaranteed the serial number will be entered on your invoice, and if the tube gives trouble during the period six months from date of invoice it will be replaced. Also note we have quite a selection of tubes, send 6d. for a copy of our price list.

This Month's Snips

YOU will agree that these two pages are full of bargains, but there are two special ones to which we would like to draw your immediate attention, the first is a heautifully made toin. P.M. speaker, a real precision product made by a very famous speaker firm for a set manufacturer whose luck was against him. It is undoubtedly a toin, which reproduces with all the quality of a 12in. It has three special features (1) a solid diecast frame (2) a special speech coil suspension which gives wider frequency response (3) dustproof cone assembly. Speech coil is normal 2.3 ohm impedance. Price during sale period is 15/-, plus 2/6 post and insurance. A second snip this month is the 8in. P.M. speaker made by the same firm whose name incidently we are not allowed to mention but you will recognise it immediately. This again has normal 2/3 ohm coil. Price during sale period is II/-, plus I/9 post and insurance. Both are of course brand new and perfect.

Odds and Ends

JUST some items picked at random-Midget I.F. transformers type No. 400B 465kc dust cores, 12/6. Block condenser 4 mfd. 500v. size 41in. high by 12 square ideal for fluorescent control and power factor correction etc., 2/- each, six for 10/-. Ditto but 800v. and slightly larger same price. 2 inc. moving coil meter, 3/6 each, six for 18/-, Rubber covered 22 s.w.g. tinned conner ideal for chassis wiring etc., 16/- for 500 vd. coil. G.P.O. microphone insert unused, 1/6 each, six for 7/6. Two gang .0005 tuning condenseis long spindle, 4/-. Metal Rectifier, 250v. 80 ma., 3/9. Filament Transformer 6.3v. 2 amp, 6/-, six for 30/-. Mains Transformer 250-0-250 at 60 ma., 6.3v. and 5v or 4v. and 4v., 13/9 each.

Trimmers 30pf ceramics, 4d. 50pf miccompression type, 4d. Trackers 300-500pf, 9d. Sleeving 12 assorted 1 yd. lengths, 2/6. Knobs from 4d. each. Rola energised 61in speaker, 700 ohm field with transformer, 11/6, iess transformer, 9/-.

Orders for and enquiries relating to the items on these two pages must be sent to the address below. Where your total order is $\pounds z$ or more only include the specially mentioned carriage and other charges, otherwise under $\pounds z$ add 1/6, under $\pounds z$ add 1/-. Postable items can be sent C.O.D. additional charge approx. 1/-. Good stock of all items at time of going to press. Bargain list 6d. p.f.

PRECISION EQUIPMENT (2) ELECTRON HOUSE, Windmill Hill, RUISLIP MANOR, MIDDX.

enry's COMPONENTS ELECTRONIC ELECTRONIC & TELEPHONE EQUIPMENT

E.M.I. MARCONI AUTOMATIC RECORD CHANGERS. TYPE A.C.100, Light-weight pick-up, complete with matching trans-E.M.I.

TYPE A.C.100. Light-weight pick-up, complete with matching transformer, $\pounds 10/10/8$, carr. paid. Latest type. E.H.T. TRANSFORMERS. Output 2,500 v., 5 mA, 4 v., 1.1 amps., 2-0-2 v., 2 A, (for VCR97), 35/- only. Output 3,250v. 5 mA, 6.3 v., 1 A, 2-0-2 v., 2 A, (for SCPI), 39/6. Output 4,000 v., 10 mA, 2-0-2 v., 2 A., 48/-. Output 5,000 v., 10 mA, 2-0-2 v., only 69/-. All input 200/250 v., and fully guaranteed. TRIMMER KIT. 'Qualrad.'' An essential to every radio man. This famous kit can be supplied by us at 30/- only ! (List price 45/-). Comprising : 1, 2, 4, 5, 6, 8 BA box spanners, 5 screwdriver trimmers (vertical and horizontal), 4 spanners, vane-setter, and thickness gauge. Attractively finished in white ivory. All neatly laid out in black crackle box. An absolute bargain 1 RIJSS RECEIVERS. We have been fortunate in securing a further

box. An absolute bargain 1 R.1355 RECEIVERS. We have been fortunate in securing a further limited quantity of this now well-known receiver which needs no further introduction. Brand new, and unused. Price whilst stocks last is 55/- placking and carriage. R.1355 MAINS TRANSFORMER. 200/250 v. input. Outputs 250.0-250 at 120 mA., 6.3 v. at 6 A., 5 v. at 3 A. Fully shrouded top chassis mounting and guaranteed 100 per cent. Only 28/6. MINIATURE MAINS TRANSFORMER. 250-0-250, 60 mA., 6 v. 3 A., 5 v. 2 A., fully shrouded, well finished, size 3jin. x 3in. x 2jin. Price 211-.

24in. Price 211-. **RECEIVER TYPE 25.** The receiver portion of the T/R 1196. Covers 4.3-6.7 Mc/s and makes an ideal basis for an all-wave receiver, as per "Practical Wireless," August issue. Complete with valves types **EF36(2).** EF39(2). EK32 and EBC33. Supplied complete with necessary conversion data for home use. Only 22/6. Chassis only, 8/6. 6in. CATHODE RAY TUBES. VCR97, electrostatic, non-persistent, individually boxed, ready for transit. 35/- each only. Postage and pack-ing free.

ing free.

ing tree. Side contact base for above, 2/-. 6in. Masks for above. Not ex-Govt. but specially manufactured to give rectangular picture. Black 6/6. White, 7/6. VCR. 139A C/R TUBES. Electrostatic 24in., tested and guaranteed O.K. Only 15/- each, plus 2/6 post and packing. Bases can be supplied at 2/- each.

A SIGNAL TRACER at minimum cost. An easy-to-build unit that can be used for R.F., I.F., and Audio signal tracing, without any switching or tuning. Highly sensitive, easy-to-build, responds to signals picked up from an ordinary receiving aerial. The circuit is that of a high-gain, 3-stage resistance-coupled audio frequency amplifier, with a 5-inch speaker in the Output of the

frequency amplifier, with a 5-inch speaker in the Output of the Power Amplifier stage. We shall be pleased to supply a complete kit for the construc-tion of the above, right down to the last nut and bolt, for the low price of 43/18/6. Concise instructions and circuits are sup-plied. If preferred, circuit and instructions only can be supplied for 1/6 post free. All items may be purchased separately. This is a highly efficient instrument, and a MUST for every radio man.

NO. 18 SET. RECEIVER PORTION. A four-wave superhet receiver operating from 6-9 Mc/s (33m-50m). Valve line-up: 3 ARPI2 (VP23), and AR8 (HL23DD). Requires only 144 v. H.T., 12 v. G.B. and 3 v. L.T., in perfect condition, only 17(6, plus 1/6 packing and carriage. An absolute bargain. Suitable brand new headphones can be unabled at 2/6 nor abir.

carriage. An absolute bargain. Suitable brand new neadphones can be supplied at 3/6 per pair. **RECEIVER TYPE 21.** The receiver portion of the WS/21 operating from 4.2-7.5 Mc/s. Incorporating B.F.O. and crash limiter. Valve line-up 7 ARP12 (VP23), and 2 ARB (HL23DD) plus spare valve of each

Inne-up / ARF12 (VF23, and 2 ARG (HL23D) plus spare valve of each type, making eleven valves in all. Only 35/- complete SKV ELECTROSTATIC VOLTMETER. 0-SKV, panel-mounting, 34in, scale, brand new, 50/-each. RI626 V.H.F. RECEIVER. Ex-A.M. Comprising 10 EF50 valves, 2 EB34, 24 v. rotary generator, relays, and hundreds of condensers and resistors. Complete in grey metal case. Absolutely brand new, 75% only

ELAC P.M. FOCUSING RINGS. Without doubt the very latest

and most satisfactory method. Type R17. Low Flux—for Tetrode tubes, 21/- each. Type R20. For Triode tubes—medium E.H.T., 22/6 each. Type R25. For tubes up to ISKv. Also for tubes (Triode) difficult to focus at lower voltages, 25/- each. VIEW-MASTER. TV CONSTRUCTION ENVELOPE. As

demonstrated at Radiolympia, contains eight full-size assembly and wiring diagrams, and 32-page illustrated booklet packed with technical in-formation. All components required are standard and can be supplied from stock. Envelope price 5/-, post free. State LONDON or MID-LANDS

MICROAMMETER. 0-500 micro/a, 2-in. scale, moving coil, panel

mounting, 7/6 each. Send stamp for current Component List. Probably the most compre-hensive in the trade.

5. HARROW ROAD, LONDON, W.2. PADdington 1008/9 and (401

AWRENCES

"Han

UNUSED RADAR UNITS AND COMPONENTS. in stock large quantifies of material for 3 cm. and 10 cm. bands, including Transmitters, Modulators, T.R. Units, Test instruments, and a wide variety of Valves and other parts. Full stock lists are available on revariety of Valves and other parts. quest

quest. MARCONI AMPLIFIERS TYPE 6. A really fine Rack Mounting job. Employs two PX25 valves in push-pull. Standard size panel is fitted with Anode Current Meter, volume control, etc. Power Unit Type 6, also supplied, is of very robust construction, with delayed H.T. switching. Operates on 230v. A.C., 50 cycles. The two units, finished in black crackle, supplied with standard 19in. Rack, 516. high, fitted with blank panels. These may be removed for installation of Transmitter, Record Player, Radio or other units. Price only £8. New valves extra, £3/19/0 per set. Orders strictly in rotation. Tel EVISION MASTER 366. Made her Bonding Core. USA

TELEVISION MASTS. 36/f. Made by Bendix Corp. U.S.A. Telescopic 5in. dia., self-supporting on patent base. Constructed of laminated resin impregnated timber. This superbly engineered product is ideal for mounting beam arrays, etc. As supplied to leading industrial and Public Concerns. Complete £6.

NEW R.C.A. CRYSTALS. 100 kcs. Invaluable for Frequency Meters, etc., 22/6.

CATHODE RAY INDICATOR UNITS TYPE APN4. This famous unit is designed for use with the SCPI tube, and 26 Octal Valves, Front Panel closely resembles an expensive oscilloscope, and is fitted with controls for Focus, Brilliance, Time Base, etc. Unused and spot-lessly clean less valves and tube, as shipped by the makers. Including Mumetal Tube Screen and wrinkle finished case, together with circult diagram indicating values of the countless components. Price only Def. 25/

NEW AMERICAN ISIN, AUDITORIUM ENERGISED SPEAK-ERS. Ortho-dynamic A-15. Excellent response. A limited stock at £7/10/0.

SPECIAL CONVERSION COMPONENTS FOR SCR274 N COMMAND RECEIVERS. Medium Wave Coils for BC4.3. BC454, BC455. Speedily fitted without additional modification. Full instructions supplied. Please state type required. Complete Coil Assembly, 10/6. Specially produced A.C. Power Packs, plug on to receiver, and operate on 230v. A.C. supply without tedious modi-fication, complete with valve rectifier, 45/-. Command Receiver Dynamotors, 28v., plug-on type, exact replacement, new, 12/6.

V.H.F. TUNING ASSEMBLY. Consists of one two gang, and one V.H.F. IONING ASSEMBLY. Consists of one two gang, and one three gang split stator condenser, mounted on sub-chassis, with four B7G button holders, and 2 meter coils atop. Suitable for preamps, convertors, etc., 7/6. AMERICAN I.F.F. SETS BC966./ABKI. Ten valves, Dynamotor, countless parts. These sets are in excellent condition, with hand-back sets are in excellent condition.

countless parts. book, 25/-.

R.C.A. FOCUSSING COILS FOR ELECTROMAGNETIC TUBES, with neck dia. up to 1.5in., 6/6. Also Deflector Coil Unit. 6/6.

NEW MAGNETRON MAGNETS. 9 lb. Possess enormous powers of attraction, and lift much more than their own weight. Multitudes of uses, 5/-.

NEW AMERICAN STAR IDENTIFICATION INSTRUMENTS. Complete with charts for all latitudes in Northern and Southern Hemisphere. In Leather Case, with instructions, only 5/-.

RADAR A.T.R. GAS GAPS. Type 724A. Complete with silver plated tuneable cavity, 15/-. ELECTRON MULTIPLIER PHOTO CELLS TYPE 931A.

27/6, new. High sensitivity.

NEW MICROAMMETERS. Flush mounting Grade I movements. 500 microamps, 7/6; Ditto, but scaled 0-15-600v., 6/6; also 50 micro-amps, this 20,000 ohms per volt meter is a must at 15/-.

DYNAMOTORS PE94. 28v. to 300v., 200 mA, and -150v. bias. Converts to & h.p. A.C. Motor. Complete with control gear, in cabinet with conversion data. 18/6.

NEW METAL STORAGE CABINETS. Twelve sliding drawers. Ideal for segregation and neat storage of small parts. Overall size $6 \times 10\frac{1}{2} \times 7\frac{1}{2}$ in. 17/6.

TELEVISION MAGNIFIER LENS. A most satisfactory method for improved viewing of 5in., 6in., and 7in. tubes. Easily installed 27/.

SKY WAVE WHIP AERIALS. Nine foot element. Base Insula-tor has long leakage path for all weather operation. Mounted on roof top, this aerial provides first class results, and reduces inter-ference level. To clear at 7/-.

C.R. TUBES. Type 2API, complete with holder and mumetal screen, 25/-. Type VCR97, in maker's crate, guaranteed, 37/6. NEW R.C.A. QUALITY AMPLIFIERS. Several types in stock, rated at 15 and 25 watts output. For 230v. A.C. From £15. Details

on request. SATISFACTION GUARANTEED OR MONEY REFUNDED.

TERMS : C.W.O. PRICES INCLUDE CARRIAGE.

LAWRENCES, 61, Byrom Street, Liverpool, 3 Telephone: CENtral 4430



TO PRESENT A NEW AUTOMATIC RECORD CHANGER

for 10" or 12" records FULLY E.M.I. GUARANTEED.

A SPECIAL FEATURE of the mechanism allows a record to be stopped part-way through ; the next record is automatically placed on the turntable. All operations are effected by a single control-knob. The pick-up is of the high fidelity lightweight type. Packed by manufacturers

EST RELIABILITY.

The player is designed for either 10in. or 12in records and will accommodate ten discs.

accommodate ten discs. Like all E.M.I. products, the record changer is of high FOR ONLY quality and carries full manufacturers' guarantee.

FOR AC MAINS

Convert your radio into a first-class automatic radiogram



PORTABLE D.C. VOLT-OHM-MILLIAMMETER

Test meter for D.C., with the following ranges: 0/1.5v.; 0/3v.; 0/30v.; 0/30v.; 0/3 Kv.;0/500 ohm; 0/5,000 ohms; 0/60 m/a.; for $only 18/6. Dimensions <math>4\frac{3}{4} \times 2\frac{3}{4}$ m. Com-plete with carrying strap. Fundamental voltage ranges: 0/1.5 and 0/3v., but we supply ter-minals and resistors for extending the ranges as above, thus greatly increasing meter's utility. Conversion can be effected in a very short time. Detailed illustrated leafet free. HURRY! Get your portable tester while stocks last. A genuine snip far too good to miss.

Instrument only 15'-

Instrument 18/6 Kit for extend-3/11 ranges ing All post free.

MOVING COIL HEADPHONES

American type with padded ear cushions. 4/11 pair. Post 9d. Low resistance.

THIS MONTH'S SNIP !

Brand New Guaranteed

COLLARO RC.500

AUTO RECORD CHANGERS

Plays nine 10in or 12in records. A.C. Mains 100-2500, with high fidelity crystal pick-up, £4 cash down and 6 monthly payments of 22/6.

MINIATURE A.C./D.C. POWER PACKS




New 29/6 Carriage and backing 2/6

A very small power supply for use on any voltage between 97-250 volts A.C. or D.C. mains. Size $8\frac{1}{2} \times 3\frac{1}{2} \times 2\frac{1}{2}$ in. Complete with mains tapping block and lead. Off load D.C. voltage output approx. 250 volts. On normal load for small superhet approximate output 100-120

500 ohm Line-Matching TRANSFORMER Excellent little transformer, admirably suited for matching high resistance phones to a low impedance output or line.

Primary Z, 500 ohms; Secondary Z, 5,000 ohms. BRAND NEW. Postage and packing 6d. 2/- each.



Tax paid. Carriage ONLY £15 and packing 10/-.

MAKING A TV SET ? EHT Smoothing condensers : o.1 mfd., working voltage 5 Kv. condensers : capacity Another M.O.S. Special at 4/11 (postage 5d.).

H.P. A.C. REVERSIBLE INDUC-**TION MOTORS**

A sturdily constructed 50v. 50 c/s., 3 phase motor, rated for contin-uous use. rated By means of resistor the and condenser included with the with motor

can operated

form the standard 200-250v. A.C. mains supply. Full wiring instructions are given with details of securing rotation in either direction. **30/-**BRAND NEW. Carriage paid. Reversing switch 2/- extra.

R.1132A

Normally this 10-valve receiver covers the range 100/124 mc/s. By simple alteration to the coils, this may be extended to cover 144/146 mc/s. Additional sensitivity can be secured using a 6/6 or 9003 broad band R.F. stage. Receiver has large full vision dial with superb slow motion control. A.V.C. control effected on all normal stages, and local oscillator voltage stabilized Art S meters is included stabilized. An S. meter is included.

Condition as new. £4/19/6 Carriage and Store-soiled other- £3/10/0 packing 10/-. wise as new,

ROTARY POWER UNITS

These units give a 110v., 400 c/s output, at a rating of 45 Watts, when used on 24v. D.C. For those having gear which employs a 110v., 400 c/s power unit, this alternator will provide the solution of unmodified operation. £4 BRAND NEW. (Carriage paid)

MARCONI 7207 SHORT WAVE RECEIVERS

CANCELLED EXPORT ORDER

FIRST AGAIN

THIS SUPERLATIVE production, incorporating a record changing unit made by E.M.I., is the finest bargain in high quality record players yet offered to the discriminating public. The auto-change

mechanism is precision made, and designed for HIGH-

A fully tropicalised FULL-SIZE 5-valve superhet receiver for 110v. A.C. mains in handsome light walnut veneered cabinet covering frequencies 13-46, 46-150, 190-560 metres (3 bands) with built-in speaker. Brand new and carrying full maker's guarantee. Cannot be repeated.

WITH EVERY SET—AN AUTO-TRANSFORMER TO USE THIS SET ON 200-250V. A.C. FREE PRECISION LIFTING GEAR

wormdriven unit originally designed for lifting bombs bombs into aircraft. Can be either motorized or hand operated. Non-slip clutch inco porated in the gear unit. Steel lifting hawsers carry load of over 12 cwt. with lift of over 7 ft. Whole unit is brand new, brand new, complete with original packing.



with cables and shackle bolt in

Motor, aircraft, and engineering organisations have a host of uses for this lifting gear, which was built for the Air Ministry regardless of cost.

Prices on application according to quantity required.

PHOENIX INSULATORS

Phoenix feed-through insulators, less feed-through rod and bushes (4 BA screwed rod is satisfactory). Four domes to make 2 complete insulators, at a bargain price. Callers 1/3 (postage 6d.)



Terms: Cash with Order.

MAIL ORDER SUPPLY CO. The Radio Centre 33 Tottenham Court Road, London, W.1. MUS, 6667

U.E.I. CORPN.

The Radio Corner, 138, Grays Inn Rd., London, W.C.1

('Phone : TERminus 7937)

We offer below many items for the Television and Radio Constructor. Note them carefully-it will pay you. **RECEIVERS R.1355.** As specified for "Inexpensive Television." Complete with all valves and a copy of the booklet. New condition. ONLY 55/- (carriage, etc., 7/6).

RF UNITS TYPE 25, specified with above for London Area Station. ONLY 17/6 (postage, etc., 1/6).

RF UNITS TYPE 26, specified for Birmingham Station now all sold, but we can supply one of the other RF Units with full details of Modification, which has been fully tested some 70 miles from Sutton Coldfield. NEW IN CARTONS, ONLY 25/- (postage 1/6). BRAND

INDICATOR UNITS TYPE 6. As specified for "In-expensive Television." Complete with valves and VCR97 CR Tube. BRAND NEW IN CRATES. ONLY 90/-(carriage, etc., 7/6).

INDICATOR UNITS TYPE 62. Contains 16 valves SP61, 2 of EB34, 2 of EA50, and VCR97 CR Tube. ONLY 75/- (carriage, etc., 12/6).

TRANSFORMERS for "Inexpensive Television" can be supplied as follows; Time Bases and Vision Transformer, 350-0-350 v. 160 ma., 5 v. 3 a., 6.3 v. 6 a., 6.3 v. 3 a. ONLY 36/-. Sound Receiver Transformer, 250-0-250 v. 100 ma., 5 v. 3 a., 6.3 v. 6 a. ONLY 27/6. EHT Transformer for VCR97 tube, 2-0-2 v. 1.1 a., 2-0-2 v. 2 a., 2,500 v. 5 ma. ONLY 30/-. POSTAGE 1/6 per transformer, please.

MAGNIFYING LENS for 6in. CR Tube. Brings up the picture size to approx, that given by a 9in. tube. First grade, oil filled. ONLY 25/- (postage, etc., 1/6).

RUBBER MASK for 6in. CR Tube. Made of White Rubber, and designed to grip the tube. Opening gives Picture size of Sin. x 4in., but is easily cut larger. ONLY 7/6 (postage, etc., 6d.).

BURGOYNE AERIAL COAXIAL CONNECTOR. Specially designed for efficient watertight coaxial connecions, Complete in Maker's Cartons with full fitting instructions. Listed at 24/6. OUR PRICE TO CLEAR 10/- post paid.

BATTERY SUPERSEDERS. A beautifully made 2 v. Vibrator Power Unit used on Walkie Talkies, this is readily adapted for use on normal receivers to give constant HT supply. Manufactured by Electronic Laboratories of America this is really a first class job, and comes to you with instruction book giving full details and circuits of VPU and Walkie Talkie. From 2 v. Input delivers 90 v. or 180 v. at 30 ma. H.T. and 1.5 v. LT. ONLY 60/- (postage, etc., 2/-).

10 VALVE IN METRE SUPERHET RECEIVER. A ground control radar receiver, this will convert into a first class Television Receiver for the fringe areas. Contains 6 valves SP61, 2 of EA50, and I each RL7 and RL16, and 6 I.F.T.s of 12 mcs, with 4 mc. bandwidth. BRAND NEW IN MAKER'S CARTONS, ONLY 59/6 (carriage, etc., 5/-).

RECEIVER R.3585. An ideal unit for conversion into a London Area Television receiver, as it contains a "Pye 45 mcs. I.F. Strip and the following valves: 7 of EF50, 4 of SP61, 8 of EF36, and I each EB34 and EF39. BRAND NEW IN MAKER'S CASES, ONLY 90/- (carriage 7/6).

FULL DETAILS OF TELEVISION CONSTRUC-TION from ex Govt. Radar Units for Birmingham and London can be supplied for 1/9 (post paid). Everything available from stock, price list enclosed. SEND FOR YOUR COPY NOW.

Cash with order please, and print name and address clearly.

Everything for the-RADIO/TV DININ'I USTA STI

RECEIVER RI355. The justly famous receiver unit specified in the "Inexpensive Television" booklet. Valve line-up: 8 SP61; I VR92, I VUI20, and a 5Z4. In new and unused condition but slightly store soiled. The heavy demand indicates that the Ri355 is certainly the TV constructor's most popular unit at the moment. 59/6 carriage paid.

PYE STRIP FOR 45 Mcs. A complete vision receiver with 4 R.F. stages: Detector, Video Amplifier and Phase Splitter. Uses 6 EF50s and an EA50. Stripped from brand new equipment. Offered at 39/6, jess valves, post free, or complete with all valves, 67/6.

R28/ARC5 VHF RECEIVER. Frequency coverage 100-156 Mcs. Valve line-up: 4 717A, 2 12SH7, 2 12SL7, 1 12SK7 and a 12A6 COMPLETE WITH FOUR CRYSTALS AND MOTOR TUNING, etc. Housed in metal case, size 132 x7 x 44in. Unused and in impeccable condition. 45/- plus 2/6 carriage and packing. This month's out. standing offer.

COMMAND RECEIVER TYPE BC454. A 6-valve superhet com-plete with valves. Line-up: 3 125K7, i 125K7, i 12K8, i 12A6— all GT types. Frequency range 3-6 Mcs., I.F. value 1415 Kcs. Unused and in very good condition. 32/6 plus 2/6 carriage.

COMMAND RECEIVER for medium-wave operation. Frequency coverage 200-600 metres. Valve line-up as for the BC454. Will readily convert into a useful car radio. Unused and in excellent condition. £4/19/6 plus 2/6 carriage and packing.

RECEIVER R1224. A S-valve battery superhet of sterling quality and outstanding performance. Valve line-up: 2 VP23, 1 FC2A, 1 HL2 and I 22OPA. Frequency coverage is 30-300 metres. Batteries required are H.T. 120 v., G.B. 9 v., and L.T. 2 v. This receiver is extensively used by fishing travelers and similar craft. Circuit diagram provided and the unit is supplied brand new and complete. Only £4/19/6, plus 7/6 carriage and packing. **BECEIVEP DILITE**

RECEIVER RII55A. BRAND NEW, UNUSED and in TRANSIT CASES. This receiver is so well known and renowned that we consider a specification unnecessary. Probably your last chance of purchasing the king of receivers at a modest price. 41/19/6 carriage paid to your door. Absolutely brand new and in magnificent condition.

WIRELESS SET NO. 18. Battery superhet chassis. Frequency coverage 6-9 Mcs. Valve line-up : 3 ARP12 and 1 AR8 ; and 465 Kcs. I.F. transformers. In new condition but store soiled. 18/6 post free.

POWER UNIT TYPE 247. Enclosed in grey steel case size II $x 9\frac{1}{4} \times 7\frac{1}{2}$ in., with chrome handles. For 230 v. 50 cycles A.C. mains operation. Output 600 v. at 200 mA, smoothed D.C. and 6.3 v. 3 amps A complete power unit including a 5U4G rectifier for only 55/-, carriage paid. New and in transit box.

"WALKIE-TALKIE" OFFER

AMERICAN TRANSCEIVERS TYPE 48. FREQUENCY COVERAGE 6-9 Mcs. WE PROUDLY OFFER THE COMPLETE STATION, WHICH IS ALL BRAND NEW AND PACKED IN 6 CARTONS, COMPRISING THE FOLLOWING ITEMS: I TRANSMITTER/RECEIVER TYPE 48 (WALKIE-TALKIE) COM-PLETE IN CASE AND COMPLETE WITH 10 VALVES AND I ONE MEGACYCLE CRYSTAL, 2 SATCHELS, I GROUND AERIAL, SPARE VALVE CASE COMPLETE WITH 10 SPARE VALVES, I KEY ASSEMBLY, I HAND MICROPHONE, 2 HEADSETS, I KEY ASSEMBLY, I HAND MICROPHONE, 2 HEADSETS, I KAND GENERATOR, TOGETHER WITH MOUNTING TRIPOD, 2 BATTERY BOXES AND ALL NECESSARY INTER-CONNECTING CABLES AND A COMPREHENSIVE INSTRUC-TION MANUAL. £13/19/6 carriage paid.

WANTED

WE REQUIRE RELAYS STRIPPED FROM EX-GOVERNMENT EQUIPMENT. WE OFFER CASH OR USEFUL COM-PONENTS IN EXCHANGE. CALLERS ONLY, PLEASE.

We hold large stocks of radio and television components and equipment, and varied items of unusual interest to every constructor. Why not and varied items of unusual interest to every constructor. Why not visit us and inspect at your leisure ? A cordial invitation extended to all.

Best Buy at Britain's



CHARLES BRITAIN (Radio) Ltd. II, UPPER SAINT MARTIN'S LANE, LONDON, W.C.2 TEM 0545 3 minutes from Leicester Square Station (up Cranbourn Street) Open all day Saturday

Shop Hours 19-6 p.m. (9-1 p.m. Thursday),

64

APRIL 1950





E

APRII. 1950

RADIO EXCHANGE CO.



RECEIVER TYPE 18

RECEIVER TYPE 18 A four valve, battery superhet. covering 6-9 mc/s, that only requires the addition of batteries to receive dozens of short wave stations ! COMPLETE with four two volt valves, and a pair of matched headphones with jack-plug. OUR PRICE, 22/6

RECEIVER TYPE 21. The receiver section of the W/8 21, covering from 4.2-7.5 mc/s, and 18-31 mc/s; with 9 two volt valves, BFO, crash limiter, and s/m drive, they may be operated from 6v. L.T. and 120v. H.T.; removal of a resistor from each filament lead permits 2v. L.T. operation. Complete with valves, circuit and connecting data, 35/-

VIBRATOR TYPE 21. The vibrator pack for the above receiver, contained in a metal case measuring 9×10×21, this unit will fit beneath the receiver. and Its 6v input, matching the 6v. L.T. circuit of the receiver, will provide a small, complete unit. ONLY 19/9



RECEIVER TYPE 3584 This unit contains fifteen EF50's, two SP61's, one EBC33, one EF36, three EB34's and one EA50 ; a midget 80v. motor, dozens of resistors, condensers, pots, etc., would make this one of today's most attractive "buys," but the "Pye " 45 mc/s L.F. strip, which is ideal for London TV makes the unit a "must" for every amateur. BRAND NEW, in maker's crates. £5/12/6 carriage paid

MIDGET MOTORS, of U.S. manufacture, and measuring 1_{1} dia. x 2_{1} length, these operate from 27 v. input and develop 1/135 h.p. Beautifully made, they will find a variety of uses in the workshop and home. In new condition. Price 9/6.

RECEPTION SET VRL

RECEPTION SET VRL. Made by Vancouver Radio Laboratories and covering 1.5-29 mc/s in four hands, these superb receivers have never before been offered on the surplus market

these superb receivers have have before been intered on the superb receivers have never before been intered.
* 19 valves (6.3v.).
* Variable selectivity Xtal filter.
* Noiselimiter.
* R.F. gain control.
* Two speed indication of A.G.C.
* Magic eye.
* Built-in speaker.
* Full view dial.
* Crystal calibrator, providing "pips" every 10,100 or 1,000 ke/s.
* Metaotively built from tog grade components.
* Self contained for 110v. input... but we supply a suitable atep-down transformer FREEP.
PRICE £28/10/-, carriage paid. Complete with 19 spare valves, £29/10/-


These units are in brand new condition, but were removed from their transit cases by the Ministry of Supply, Immediately prior to sale.

POWER UNIT TYPE 19. A rotary convertor, deliver-ing 540v. at 60 mA., and 257v. at 110 mA., plus a 275v. vibrator unit, both operating from 12 or 24 voits input, make this an ideal emergency or mobile power supply unit. OUR PRICE, 12/8.

TRANSFORMERS. Large modulation transformers, fully shrouded, and measuring $3\frac{1}{2}\times3\frac{3}{2}\times51$. These may be used as mains step-down transmotormers, provid-ing a 2:1 ratio, and capable of handling some 75 watts. Price g/-cach.

HEAVY DUTY OUTPUT TRANSFORMERS. Multi-ratio output transformers, with a centre tapped primary, one high resistance secy, and one tapped low resistance secy., price 4/6.

RADIO EXCHANGE CO., (W), CAULDWELL STREET, PLEASE WRITE YOUR NAME AND ADDRESS IN BLOCK LETTERS



YOUR CHASSIS, SIR !

YOU can build the handsome SUPERHET pictured above ! It's so SIMPLE, failure is IMPOSSIBLE ! Yet the performance equals that of commercially built units at double the price. YOU can be proud of your achievement—since the cost is well within your pocket ! How is it done ? Thousands of our delighted friends know that the secretiles in the use of the pre-aligned MODEL 30 TUNING UNIT competition the former 3, wavehand model 30 superher

the secretile's in the use of the pre-aligned MODEL 30 TUNING UNIT comprising the famous 3 waveband model 30 superhet. Coil pack, pair of 'MM'1.F. Transformers, dial (with new station names) and 2 gang Condenser--the WHOLE ALIGNED AND SEALED AS A UNIT! Price 54/9 (Inc.) or 76/6 with J.B. spin-wheel Tuner. We supply completely punched chassis 12in. Y 9in, x 23in, at 10/6 e.a., AND "Easy-a-A.B.C." construction sheets at 3/6 per set AND all Components for 30 Feeder Unit, 40 Feeder Unit (with R.F. stage), 5v. A.C., 5v. A.C./D.C., 6v. A.C. and 10 watt quality Amplifier. For further details, and a host of circuits, etc., send 1/- NOW for "The Home Constructor's Hand-book" and Catalogue. All standard Radio and Television lines available, of course, at the KEENEST, prices 1

RODING-LABORATORIES (Mail Order Dept.) 70, LORD AVENUE, ILFORD, ESSEX Phone: WAN, 3486

High Fidelity

TYPE " K. "

Reproduction.

All goods sold as used unless otherwise stated

The S. G. Brown Type "K" Moving Coil headphones, with the following outstanding characteristics, supply that High Fidelity Reproduction demanded for DX work, monitoring and laboratory purposes, etc.

CHARACTERISTICS.

D.C. RESISTANCE, 47 Ohms. IMPEDANCE 52 Ohms, at 1,000

c.p.s. SENSITIVITY, 1.2 x 10-12 Watts at 1kc. = .0002 Dyne/cms

Descriptive Literature on request

PRICE £5.5.0 PER PAIR

Your Local Dealer can supply

For details of other S. G. Brown Headphones (prices from 30/- to 77/6) write for illustrated Brochure "W.W.

HEADPHONES WHICH UPHOLD BRITISH PRESTIGE

Telephone : Watford 7241	S.	6. B m	wn,	E	Ea.
SHAKESPEA	RE	STREET,	WATFOF	D,	HERTS.

APRIL 1950

67

BARGAINS IN EX. GOVT. RADAR AND SURPLUS **RECEIVERS, TRANSMITTERS,** AND TRANSMITTING SPECIAL VALVES, AND Table COMPONENTS.

World Renowned for Service & Roliability

THE VIEWMASTER.

EVERYTHING FOR THE SERVICEMAN. AMATEUR. EXPERIMENTER. RADIO **TELEVISION** CON-AND STRUCTOR.

BRAND NEW RADAR UNITS. Sup-plied in Wood Transit Case. Con-taining 22 brand new valves: 15 EF50: 2 VR55; 1 KR55; 1 VR55; 1 VR56; 1 EA50; Also a removable 45 Mc/s. LF. Strip (Receiving Unit Type 153). Hundreds of components Resistances, Condensers, 12 Pot/Meters, Relays, Ceramio and Amphenol valve holders, ct. Totsly enclosed in metal case, black finish. Overall dimensions 71 x 13×211. ctc. Totally enclosed in metal case, black finish. Overall dimensions 71 × 13×21in. LASKY'S PRICE 130/-. CARRIAGE 7/6 EXTRA.

CATHODE RAY TUBES TYPE VCR97. BRAND NEW EX-GOVERNMENT. FULLY GUARANTEED. SUPPLIED IN SPRUNG WOOD TRANSIT CASE. UMARACTERISTICS: Heater 4 volts.1 amp H.T. 2.5 Kv. Maximum. Tested before despatch. before despatch. LASKYS PRICE 35/-, CARRIAGE FREE.

VCR97 SCREEN ENLARGERS, LATEST TYPE PLASTIC OIL FILLED LENSES. Will give a bigget, better, clearer, and sharper picture from your 6in. cathode ray tube.

LASKY'S PRICE : 1st grade 29/8 2nd grade 25/-Postage 1/6 per lens extra.

RUBBER MASKS FOR VCR97 Black Circular, Price 3/6, each. Square white, Price 7/6, each.

6 VOLT VIBRATOR PACKS, NEW AND UNUSED. Output 300 volks 80/100, m/s. With minimum of con-version this unit will run any normal A.C. maine radio, from a 6V source. Supplied complete with 6 volt vibrator and 6×5 rectifier, in black metal case, size: 6in. × 5in. × 4in. BRITISH WANUFACTURE. LASKY'S PRICE 25/-. POSTAGE 1/6.

V.H.F. RECEIVER UNITS. These units are partly stripped but contain a wealth of components, resis-tances, condensers, colle, I.P., trans-formers, etc. Also 4 valves; 2 EF39; J EBC3; J EL53, Overalldimensions; 10fin, × 7iin, × 6in. LASKY'S PRICE 10/-, carriage 2/6 extra

EX A.M. RECEIVER TYPE R.D.F.I. Oontains 14 valves: 2 VR66; 1 524G; 1 VR137; 5 VR65; 1 VR63; 3 EA50. Hundrede of componenta, resistances condensers, etc., also included ls a block smoothing condenser 3 x 5 x 5 mfd. 500 v.w. Frequency is 14 metres but can easily be altered to 2 metre working. Unit contained in grey metal case, size linx xlin. x8in. Weight 30 bs. LASKY'S PRICE 32/6, CARRIAGE 3/6 EXTRA.

LFF. RECEIVERS. BRAND NEW AND UNUSED. SUPPLIED IN MAKER'S ORIGINAL CARTONS, Contains 8 new vaires; 4 SP41; I EA50; I VE75; 2 CV6. Also hosts of components, colls, condensers, resis-tances, switches, etc. A motor genera-tor with sinput of 24 voits and output of 480 voits. LASKY'S SPECIAL CLEARANCE PRICE 19/11, CARRIAGE 3/6 EXTRA

PACKARD-BELL TYPE K MICRO-FHORE PRE-AMPLIFIER UNIT. BRAND NEW IN MAKER'S CAR-TON. Supplied complete with circuit and 28D7 twin pentode. Also input and output transformers and many other components. Enclosed in lightweight metal case, size 4jin × 5in. × 4in. Weight 3j lbs. LASKY'S FRICE 12'6, POST FREE.

The television set you can build at hume from standard parts. * London or Midlands Operstion. *Brilliant high definition black an white picture. #Superb reproduction. * Uses 91n. or 121n. Cathode Ray Tube. * Table or Console Model. * Incorporates all the latest developments Television for the home constructor at its funest.

Television for the home constructor at its facet. Send today for the OONSTRUCTION ENVELOPE, a 32-page bookle crammed with top-rate information and all the neces-sary data, also 8 full size working drawings and stage by stage wiring instructions. Model "A" for use in Sutton Coldideld Area. PRICE 5/- per copy, post free. See the New-Master working. Demonstra-tions every day during transmitting hours. All components to build the Viewmaster now in stock and available for immediate delivery. Mauntheout the distructions. Sin and 12in. Cathode Ray Tubes in stock

9in. and 12in. Cathode Ray Tubes in stock for Immediate delivery. Manufactured by Mazda, Mullard, G.E.C., Brimar, PRIOES: 9in. £11/4/10, including Tax, 12th... 215/2/5. including Tax. Brimar 12in., aluminised £16/1/4, including Tax, If you cannot call to collect Cathode Ray Tubes, please enquire for details of our special delivery service. Anywhere in the U.K. fully insured. Complete Price List of Viewmaster Components will be supplied free on request. Full details for building a pre-amplifier for fringe area reception now available, price 1/- per copy.

pre-amplifier for filage area reception now available, price 1/- per copy. RADAR RECEIVER TYPE 3084A. BRAND NEW AND UNVSED. IN MAKER'S ORIGINAL WOOD TRANSIT CASE Specifications: 14 brand new Valves: 7 EFS6; 2 VR136; 1 VR137; 1 HVR2; 1 R3; 1 V307; 1 EA56. Dozens of useful components, including an 80 volt A.O. Motor used for aerialswitching, front panel tuning control, etc. Withliftle modification this unit will be ideal for television reception. Also autiable for converting to a 2 metre receiver. Totally enclosed in metal case, size 19×8×7in. Weight in case 40 bs. LASKY'S PRIOE 50;6 CARRIAGE 5/- EXTRA. CIRCUITS NOW AVAILABLE. Full circuit for the 3084A Receiver. PRIOE 1/6. PLUB 33. POSTAGE. Full circuit diagram giving suggested sound and vision reception. PRIOE 2/6, PLUS 34. POSTAGE. Full circuit diagram giving suggested sound and vision receivers, time base and all assolited directive, power packe, etc., utiling available & Government equipment (3084A, VCR97, etc.). PRICE 3/6, plus 3d, POSTAGE. PRICE FOR THE COMPLETE SET OF 3 CIRCUITS, 7/-, FOST FREE.

FOR CALLERS ONLY. CLEARANCE OF ODD EX-GOVERN-MENT CHASIS TOO NUMEROUS TO LIST. Some partly stripped, others complete. Indicators, recei-vers, transmitters, modulators, etc. Prices range from 1/6 upwarde. We strongly recommend you to pay us a visit during this month and see for yourself the bargains available.

EX A.M. COMMUNICATION RECEIVER TYPE R.1155.



Brand new in Wood Transi Case. Complete with 10 valves. Aerial tested before despatch. Circuit: B.F.O., A.V.O., B.F.AMF., 2 LF. stages, Magio Eye, etc., 5 wave bands, frequency range: 18.5-7.5 Mc/s: 7.5-3.0 Mc/s; 1.500-600 kc/s: 500-200 kc/s; 200-75 kc/s. LASKY'S PRICE <u>£12/10</u>- Car-riage (in transit case) 7/6 extra. Full modification data and circuit details supplied free with each Beceiver.

BRAND NEW AND UNUSED. IN MAKER'S ORIGINAL CARTON. EX. A.M. UNIT

BRAND NEW AND UNUSED. IN MAKER'S OKIGINAL CARTON. EA.A.M. UNIT TYPE 567 C/WW. Containing l1 mew valves: 2.524G; 2.5U4G; 1 VU120; 1 6X5GT; 1 EF50; 1 EF55; 1 6V4G; 2. V870 (voltage stabiliser). Dozens of various components, luchuding high voltage condensers, chokes, pot/ineters, resistances, condensers (B mid, 300 vol.), ex. llin. × 8in. Weight 40 lbs. LASKY'S PRICE 49/6, CARRIAGE 50/F EXTRA.

EX A.M. MOVING COIL HAND MICROPHONE AND HEAD SETS. Robustly constructed. Price 6/6 PER PAIR. POST FREE. CHOKES. 80 m/a, 10-20 Henrys. PRICE 3/11 EACH, POST 6d. EXTRA. MULTI-RATIO OUTPUT TRANSFORMERS. Standard type. PRICE 3/11. POST 6d. EXTRA. MIDGET OUTPUT TRANSFORMER SUITABLE FOR PENTODE. PRICE 3/6. MINIATURE OUTPUT TRANSFORMER SUITABLE FOR PERSONAL RECEIVERS. PRICE 3'- EACH.

. Nend a 24d. stamp with your name and address (In block letters please) for a copy of our entrient stock list giving full details of our Ex-Government Radio Radar and Surplus equipment, THE LASKY'S RADIO BULLETIN.

370 HARROW ROAD, PADDINGTON, LONDON, W.9 (Opposite Paddington Hospital)



CO-AXIAL CABLE. SUITABLE FOR

TELEVISION. SCREENARD. POINT EXTRA. PER VARD. POINT EXTRA. SCREENED in Diam. PRICE 84. FER VARD. POST EXTRA. TWIN BALLNEED FEEDER. FAKCE 54. FER VARD. FOST PAKCE 54. FER VARD. FOST FRICE 50. FER YARD. FOST EXTRA. Any length of these cables cut to your

requirements.

R.F. UNITS TYPE 24. BRAND NEW IN MAKER'S CARTON. Frequency 30-26 Mc/s. Contains 3 SP61 valves, and components. LASKY'S PRICE 12/6. POST 1/6

R.F. UNITS TYPE 25. NEW AND UNUSED IN MAKER'S CARTON. LASKY'S PRICE 19/6. CARRJAGE 2/6 EXTRA.

R.F. UNITS TYPE 26. NEW AND UNUSED IN MAKER'S CARTON. LASKY'S PRICE 35/-. CARRIAGE 2/6 EXTRA.

AMERICAN INDICATOR UNITS. TYPE ID-32/APS 6. BRAND NEW AND UNUED. Contains Sin. Cathode Bay tube, Type 3FP7, etc. LASKY'S PRICE 25/-, CARRIAGE AND INSURANCE 2/6 EXTRA.

EX A.M. BATTERY ELIMINATORS. Output 120 volts 30 m/a D.C. LASKY'S PRICE. Input 110 volts, 60 c.n.s., 12/6. LASKY'S PRICE. Input 230 volts, 50 c.p.s., 19/11. GARBIAGE 3/6 per UNIT EXTRA.

GARBIAGE 3/6 per UNIT EXTRA. MAINS TRANSFORMERS. ALL 200-250 VOLTS TAPFED PRIMARY. SBTJ. 330-0-330 volts 80 mla; 6.3 v. 58T/S. 300-0-360 ovlts 80 mla; 6.3 v. 58T/S. 300-0-360 ovlts 80 mla; 6.3 v. 58T/S. 300-0-360 volts 200 mla; 6.3 v. 58T/S. 300-0-360 volts 220 mla; 6.3 v. 58T/S. 300-0-350 volts 250 mla; 6.3 v. 5.4 v. 4 v. 5 v. 3 a. PRIOE 37/6, FOST 1/6. Chassis mounting. 58T/S. 300-0-300 volts 200 mla; 6.3 v. 5 v. 3 a. PRIOE 37/6, FOST 1/6. Upright chassis mounting. 58T/S. 300-0-300 volts 200 mla;

POST 1/6. Upright chassis mounting. CONDENSER BARGAINS. BRAND NEW STOCK FULLY GUARANTEED FAMOUS MANUFAGTURER'S SUR-JULS. 8 MFD. 500 V.W. PRICE 3/-EACH. 8 POR 20/-. ELECTRO-LYTIC 450 V.W. 8 × 32 MFD at 4/11 EACH. 16×16 MFD at 4/11 EACH. ELECTROLY-TIC 350 V.W. 16×32 MFD at 4/11 EACH. ELECTROLYIC 500 V.W. 32 MFD. at 4/11 EACH. ACM. HIGH VOLTAGE SMOOTHING CON-DENBERS. 301 MFD. 4 K.W. WORK HIGH VOLTAGE T.C.C. VISOONOL MIG. PRICE 1/6 EACH. NEW HIGH VOLTAGE T.C.C. NEW HIGH VOLTAGE T.C.C. VISOONOL 4/6 EACH.

PHOTO ELECTRIC CELLS. TYPE VA26, Requires 100 volts D.C. or Peak A.C. to function. PRICE 12/6 EACH. POSTAGE 1/6 EXTRA.

CO-AXIAL PYE PLUGS AND SOCKETS PRICE 9d. EACH, 1/- PEB PAIR. CO-AXIAL INTERCONNECTORS. PRICE 1/6 EACH

MINIATURE TWO GANG TUNING CONDENSERS. .0005 mfd. Size: 210. x 14in. x 14in. 4in. Spindle. LASKY'S PRICE 5/. EACH. POST 6d. EXTRA.

MINIATURE THREE GANG TUNING CONDENSERS. .0005 mfd. Size 24n. ×14n × 14in 4in.sonde. LASEY'S PRICE 7/8 FACH, POST 6d. EXTRA.

15

TELEPHONE : CUNningham 1979. Hours: Mon. to Sat. 9.30 a.m. to 6 p.m. Thurs. half day 1 p.m.



WIRELESS WORLD

APRIL 1050

OUTSTANDING OFFERS for the discerning buyer

RECEIVER TYPE RI155A. Frequency coverage in five switched bands. 18-7.5 Mc/s, 7.5-3 Mc/s, 1,500-600 kc/s, 500-200 kc/s, 200-75 kc/s. Complete with all valves, 100-1 ratio slow motion drive, B.F.O., A.V.C., etc. Power requirements : 210 v. D.C. approx. at 60 mA.; 6 or 6.3 v. D.C. or A.C. at 3.5 A. Price £12/10/-. Carriage 7/6.

RII32A RECEIVERS. Il valves 100-126 Mc/s. Grey cabinet, 19in. x 11in. x 10in. Brand new in original crates, $\pounds 4/19/6$, plus carriage 5/-. 12 only available.

ABK1 10-VALVE IFF RECEIVERS. Have 6 of 65H7, 2 of 6H6, 2 of 7193, Motor Gen. with reduction gear, 3 relays, etc. New condition, 20/- each, carr. 5/-.

26/ARC5 RECEIVERS (Similar to 454). 3-6 Mc/s. Brand new in sealed cartons less Dynamotor, 42/6. (Dynamotors available if required, 28 V., 17/-), carr. 1/4.

BC433G RADIO COMPASS UNITS. Absolutely brand new and complete with 15 valves. 7 only £5/19/6 each, carr. paid.

ANTENNA REELS TYPE RI142. Motorised; 1/13th h. motor; 28 V. 5 A. Detachable pulley, elaborate reduction gearing instantaneous positive stop; works well on only 12 V. Ideal for rotary beams. Brand New in Sealed Cartons. Price 30/-. Post I/-.

906D FREQUENCY METER. 150-225 Mc/s. Resonance Meter. Brand new, in original crates. 3 only, 50/- each, carr. pald.

PLUG-ON POWER PACKS, for Command Receivers BC453/4/5. No alterations to wiring. Complete with rectifier valve, 50/-, carr. paid.

MODULATOR UNITS. Type 64. 7 valves, 2 VR91, CV73, CV85, 2 VU133, VT604A, 3 relays, 4.5 2,000 V., 1 .05 3,500, and many useful parts, 18/6 each, plus carr. 5/-. Brand New.

CONDENSERS. SPECIAL OFFER 25, .1 $\mu F.$ 1,000 V. and 25, .25 $\mu F.$ 500 V. Brand new goods; 10/- the lot of 50, post paid.

TU6B TUNING UNITS. Equal to Brand new (less outer case), 3-4.5 Mc/s., 10/-. Carr. 1/4. TU5B complete, 1.S-3 Mc/s. case). 3-4.5 Mc 22/6 carr. paid.

BC456B 40W. MODULATOR UNITS. 1625, 1215, VR150 Stabiliser, 3 supersensitive relays, modulation trans., etc. Brand new in sealed carcons. 10 only, 19/6 plus 1/4 carr. Few used models perfect condition less valves, 7/6, post paid.

EF50 VALVE HOLDERS. Finest guality. Brand new, 3/- doz. Post 6d.

POWER UNITS PE94A. 28 V. input. Output 300 V. at 260 mA. 150 V. at 10 mA., 14.5 V. at 5 A., 40/- each, carr. paid.

POWER UNITS. TYPE 10. Hoover manufacture. 24 V. input. Output 300 V. 120 mA., 150 V. 10 mA., 6 V. 5 A., each 40/-, carr. paid. (3 Ohm).

PAMPHONIC PA SPEAKERS. 10in. in handsome maroon metal cabinet. In original makers' packing (not surplus), 55/-each. Less than cost.

MOVING COIL 5in. SPEAKERS. Brand new Goods, 10/each. Post 9d.

BC306 AERIAL TUNING UNITS. Aerial Variometer, S way Ceramic 3 pole switch, Porcelain lead through insulators, precision slow motion dial, 3, 6,000 V. 80 µµF. condensers, 10/each, carr. 1/4.

AIRCRAFT COMPASSES. Diameter 61/2 in. depth 4in. Perfect condition, 21/-, carr. paid.

SCR522 TRANSMITTER CHASSIS. Less valves. (Modula-tion trans., choke and crystal switch, included but not fitted) 19/6, carr. 3/6. (Exceptional offer.)

VIEWMASTER TELEVISION RECEIVER PARTS FROM STOCK.

VIEWMASTER CONSTRUCTIONAL ENVELOPE FOR BIR-MINGHAM, S/4. Post paid.

PROMPT DELIVERY AND SATISFACTION GUARANTEED AS ALWAYS.

21d. stamped envelope must accompany all enquiries.

Lists Available

H.P. RADIO SERVICES LTD.

Britain's Leading Radio Mail Order House Estd. 1935

55 COUNTY RD., WALTON, LIVERPOOL, 4

Staff Call Signs, G3DGL, G3DLV

Tel. Aintree 1445

10

1070 Harrow Road, London, N.W.10 (Nr. S RJ - S LANE) Tel. LADoroke 1734. a 19 10.00

AMPLIFIERS. College gen-AMPLIFIERS. College gen-eral purpose units. Model AC10E 10 watt 4 valve unit. Neg. feedback. Separate Mike stage, separate inputs for mike and gram with twin faders. Tone control. Complete in case with chrome handle, £8/18/6.

MODEL ACIOE 18/18/6 Complete in case with chrome handle, £8/18/6. (Carriage 5/- extra). Model ACI8E, 6 valve unit with output of 18 watts. Push-pull output with feedback over 3 stages. Separate mike stage. Inputs as ACI0E. Twin faders and tone control. Complete with case and chrome handles. £13/18/6. Carr. Paid. Model UI0E, 6 valve unit for DC/AC mains, specification as ACI8E. 10 watts output with feedback over 3 stages. Separate mike stage. £11/11/- (carriage 5/- extra). All above have out-puts to match 3, 8 or 15 ohm speakers, and are ready for immediate use. Input volts average, mike .003, gram, 3 v. No preamplifier re-quired. Model ACEC, Record/Radio amplifier, 5 valves P.P. output with feedback over 3 stages. Output 8 watts. Chassis model. Supplies H.T., L.T. for tuning unit. Output to 3, 8 or 15 ohms speaker, £9/18/6. Carriage paid. M 3del AC4C, A.C. or U4C, AC/DC, 3 valve chassis units. 4 watts to 3 ohms, £4/19/6 (carr. 2/6 extra). Stamp for fuller details. Above are as supplied to Clubs, Schools, Hospitals, etc. TRANSFORMERS. E.H.T. 2,500 v. S mA, 4 v. 1 Å. A, 4 v. 2 A. C.T. (for VCR7) input 200-240 v. (in 10 v. streps) 27/6 : 2 x 350 v. 6 v. 6 A, 5 v. 4 A, 4 v. 3 Å A, 35/- ; 2 x 350 v. 80 mA, 6 v. 4 A, 5 v. 2 A, .22/6 ; Heavy-duty output, 30 watt 10 ratio (20-1 to 140-1 C.T.). 23/9 ; Ultra midget for 154, 354, etc., 3/11. Filament 115/230 v., 6 v. 2 Å. A, .7/6. All above are new manufacture, not surplus. SPEAKERS. Truvox 2 Åin., 11/9 ; 10in., 18/6 ; 12in., 37/6 ; Truvox 5in., 10/- ; Plessey 8in., 11/9 ; 10in., 18/6 ; 12in., 37/6 ; Truvox 5in., 10/- ; Plessey 8in., 11/9 ; 10in., 18/6 ; 10in., 28/6. CONDENSERS. 8.II. S00/550 v. C'b'd. Blocks, 8 mid 3/3 ; 8 + 8, 4/9 ; 8 + 16, 6/- ; Midgat 450 v. Can type, 16 + 8, 3/9 ; 8 + 8, 3/6 ; 16 + 16, 4/- ; 25 mid.25 v. 10d. ; 2 ang. 0005, 4/3 ; 3 gang, 6/9 ; with

PRATTS RADIO

doz. **VARIABLE CONDENSERS.** 2 gang .0005, 4/3 ; 3 gang, 6/9 ; with feet and long shaft, presents 50pl, ceramic, 4d. ; 100 and 500 pl., 1/3. **MISCELLANEOUS.** U.S. Octal bases : Paxolin, 4d, ; Volume con-trols, all values, 5K to 2 meg., wjswitch, 4/6 ; less switch, 2/9. Voltage droppers with ft. and 2 sliders, 3 A., 800 ohm or .2 A., 950 ohm, 4/6 ; Chokes (not W.D.) 60 mA. 20 Hy, 400 ohm, 6/6 ; 90 mA. 10 Hy, 10/6 ; 150 mA., 10 Hy, 14/3. Bulgin Jack sockets, 1/6 ; Plugs, 9d. ; Wearite "P " coils, 3/- each. Wearite I.F.'s Standard 10/- each. Oben 10-6. Callers very welcome. Naerest Tube Kensal Green. All Goods New and Unused. C.O.D. or C.W.O. Post Free over £1.

This Month's G2AK Bargains

BC306A Antenna Units. These consist of a very fine black crackle cabinet I6in. high, 8in. wide and 8in. deep. Front panel with only two controls, both in useful positions. The top one is a pointer knob controlling a three bank, five position low capacity all ceramic switch, and the bottom one is a very smart looking engraved 24in. dis. slow motion dial (3-1 reduction) driving through a ceramic flexible coupler, a variometer type coil, on the top of the cabinet are a pair of large stand off insulators. These cases would make excellent V.F.O. or Low Power transmitters, etc., as when coil is removed there is a stack of room to build ; also plenty of room on front panel for meters, switches, condensers, etc. These are all new, and in original cartons. Price only 17/6, post free (Eire 3/6 extra). H.T. Dry Batteries. These are heavy duty 157v. plus 5.2v. in her-

H.T. Dry Batteries. These are heavy duty IS7v. plus 5.2v. in hermetic sealed metal cases. $10\frac{1}{2}$ in x $4\frac{1}{2}$ In x 4in. Weight 11b. These are special mercury type batteries and are first class value at 8/6, plus 1/6 postage.

H.R. Headphones, brand new, 8/6 per pair, plus 1/- postage. Moving Coil Hand Microphones, with switch, 3/11 each. Transformer, for above, 2/- each.

500 Micro-amp Meters, scaled 0-600, 5/- each.

T.U. Units, All Brand New : T.U.S, 15/- ; T.U.6, 7, 8, 9, 10 and 26,

10/= each or the set of seven for £3, carriage 2/6 each, 10/= the set. Eire, double carriage charges.

13ft. tin. dia. Co-Ax Cable, with Pye plug each end, 2/6, postage 6d.

70 Ohm zin. Dla. Co-Ax Cable, 8d. per yard. Postage 1/6 any length.

70 Ohm Twin Feeder Cable (not screened), 5d. per yard. 300 Ohm Twin Ribbon Feeder, 5d. per yard. Postage 1/6 any length.

Moving Coil Headphones, with Moving Coil Hand Microphone, 6/-, postage 1/-.

PLEASE PRINT YOUR NAME AND ADDRESS

CHAS. H. YOUNG, G2AK All Callers to 110 DALE END, BIRMINGHAM Mail Orders to 102 HOLLOWAY HEAD, BIRMINGHAM

Telephone : MIDLAND 3254

APRIL 1050.

WIRELESS WORLD

D. COHEN RADIO & TELEVISION COMPONENTS

MAINS TRANSFORMERS

Universal Replacement Type. Primary 200/250 v., 280-280 v. 60 mA., 6 v. tapped 4 v. 2 amp., 5 v. tapped 4 v. 2 amp., 6 v. 0.3 amp. 10/6, plus 1/- post and packing.

350-350 v. 130 mA., 6 v. 5 amp.,
 350-350 v. 130 mA., 6 v. 5 amp.,
 5 v. 3 amp. Primary 200/250 v.
 18/6, plus 1/- post and packing.
 Heater transformer, 6 v. 14 amp.
 Primary 230/250 volts. 6/-, plus

Standard output transformer, 5000 ohm imp. 3/3, plus 6d. & P

P. & P. Midget O.P. transformer, 5000 ohm imp. 2/9, plus 6d. P. & P. Smoothing choke, 10 Henry 80 mÅ. 3/9, plus 6d. P. & P. Smoothing choke. Midget. 40 mÅ. 1/11, plus 3d. P. & P. Line matching transformer. Pri, imp. 500 ohms. Sec. 15 ohms.

imp. 500 ohms. Sec. 15 ohms. 10/-

10/-. Mains Transformer—primary 110-250 v. secondary 350-0-350 v. 250 ma. 6 v. 4 amp. 4 v. 3 amp. tions and bobbin, extra heaters could be easily wound. £2/2/-, plus 2/- post and packing. Semi-shrouded drop through type primary 200-240 v. secondary 350-0-350 v. 80 ma. 6 v. 3 amp. 5 v. 2 amp., 15/- plus 1/6 post and packing.

5 v. 2 amp., 15/- pius 1/0 post and packing. Heater Transformer. 2-4 or 6 v. 2 amps. primary 230-250 v., 7/6 plus 1/-, post and packing. Car Radio Vibrator Transformer. 6 or 12 v., 6/-, plus 1/- post and octing.

Auto Transformer 110-250 v. input, 70 v. 0.2 amps. and tapping for dial lamp. 5/-, plus 1/- post and packing. Small dimensions.

ELECTROLYTIC CONDENSERS

CONDENSERS 2 mfd, 250 work. 9d. 50 mfd, 50 work. 1/9. 16-24 mfd, 350 work. 2/11. 100 mfd, 12 v. work. 1/3. 16-16 mfd, 450 work. 3/6. 50 mfd, 12 v. work. 1/-. 8 x 32 mfd, 450 work. 4/-. Midget tubular 1/2 x 1/2 mfd. 450 work. 2/9. 16 x 8 mfd, 450 work. 1/31. 500 mfd. 6 v. work. 1/31. 500 mfd. 6 v. work. 1/31. 500 mfd. 6 v. work. 1/3. 16 x 32 mfd. 450 v. work. 4/6. 8 mfd. 450 v. k 3/3. 8 mfd. 450 work. 3/3. 30 x 30 mfd. 350 work. 3/9.

P.M. SPEAKERS

	with	less
Size	trans.	trans.
5in	12/6	
6‡in	12/6	
8in		11/9
10in	17/6	14/6
Post and packin	ng on abo	ve items
1/- each extra.	- ·	

THE HEART OF THE BURGOYNE SEVEN GUN. As illustrated 200/250 v. input. 13/6 plus 1/6 post and packing. Copper bit, 6d. ; automatic[switch assembly, I/-, plu packing. plus 6d. post and

0



In **CONSTRUCTOR'S** PARCEL

illustrated. illustrated. Comprising 5-valve super-het chassis with trans-former cut-out, size 13žin. x 6in. x 2in., with L.M. & S. scale, size 7in. x Sin. Backplate two supporting brackets, drive drum, pointer, two-speed spindle, pointer, two-speed spindle, twin gang condenser. Mains transformer 250/ 250 v. 60 mA., 6 v. 3 amp., 4 v. 2 amp. a n d 6 fin.

ROLA energisedspeaker with OP transformer. Complete. 27/-

as

Plus 2/- post and packing.

5-VALVE SUPERHET

CHASSIS with transformer cut-out, size 1321n. x 6in. x 2in. with L.M. & S. scale, size 7in. x 5in. Two supporting brackets, drive drum, pointer and three pulley wheels. Complete. 6/6 Plus 1/6 post-and packing.

3-VALVE TELEVISION PRE-AMPLIFIER

with own power supply, A.C. mains 200/250 voits. Slug tuned input, interstage and output. Complete with valves. For London or Birmingham frequency. Price £4 plus 2/6 post and packing.

CONSTRUCTOR'S PARCEL, comprising chassis 104in. x 54in. x 2in., with speaker and valve holder cut-outs, ROLA 5in. P.M. with O.P. trans. twin gang with trimmers, pair of TRF coils, 4 International Octal valve holders and wave change switch. Price 17/6, plus 1/6 post and packing.

SUPERHET COIL KIT, comprising medium and short wave coils, twin gang, pair of 465 IFs, 6 pole 3 way switch, 6 trimmers, two trackers and 5-valve superhet chassis with IF and speaker cut-outs. 14/6, plus 1/- post and packing. MINIATURE CHASSIS, size 81 in. x 32 in. x 12 in., miniature twin gang 00037, pair of miniature Wearite IFs, Type 4008, four B7G valve holders, frame aerial and medium wave osc. coil. £1 9s. 6d., post and packing 1/6. Scamp for lists trade and retail.

BUTTON NEON INDICATOR. c/w. brass batten holder 230 v., 1/-,

plus 6d. post and packing. STANDARD 465 KC. I.F's. Air cored Q.110. 6/- per pair.

STANDARD 465 KC. I.F.'S. Iron cored Q.120. 7/- per pair.

CERAMIC 220 pf. tolerance 10%. £4 per thousand.

60

VALVE HOLDERS. Paxolin International octal. 4d. each. Moulded Inter-national octal, 6d. each. EF50 ceramic 7d. each. Moulded B7G slightly soiled 6d. each.

LINE CORD. 3-way 0.3 amp. 180 ohm per yard, 10d. per yard.

METAL BRAIDED WIRE

with PVC outer insulation. 6d. per yard.

POSTAGE STAMP TRIMMERS 50pf. 4d. each.

ENERGISED **SPEAKERS**

ROLA 611n. 700 ohm field with O.P. trans. 5000 ohm imp. 11/6

imp. 17/0 put packing. Ioin. Mains energised 2,000 ohms field with O.P. trans. 5,000 ohm imp. 17/6 plus 1/6 post and

Bin. Mains energised 1,000 ohms
field with OP. trans. 5,000 ohm.
imp. 15/-plus 1/-postand packing.

TUNING CONDENSERS

.0005 twin gang with feet. 4/-. .0005 twin gang, fitted feet, trimmers and drum. 4/6. Midget .00037 twin gang, 6/-. Midget .00037 twin gang, fitted trimmers and Perspex dust cover. 6/6.

cover. 6/6. .0005 tuning condenser. 2/3. Post on the above items, 6d.

extra.

POLISHED WALNUT **RADIO CABINET**

15in, high. 17in. long. 10in. deep. c/w. L.M. & S. dial. Size 94in. long x 44in. wide, and 5 valve superhet chassis. Valve holder and transformer cut-outs. 27/6 plus 2/- post and packing. packing.

METAL RECTIFIERS

250 v. 125 mA. 4/3, post 6d. 250 v. 60 mA. 2/6, post 6d. 24 v. 4 amp. 18/6, post 1/-.

MAINS DROPPERS

.2 amp. 1000 ohms tapped 900 ohms. 1/9, post 3d. .2 amp. 717 ohms, tapped 100 ohms .2 amp. 717 ohms, ohms. 1/6, post 3d.

> WAVE CHANGE SWITCHES 6 note 3 way 1/2

0	pore		way.		(the s
3	pole	2	way.	- 1	12.
6	pole	2	Way.	- L.	12.
- 5	DOLE	3	way.	- 1	12.
-		-			

WHITE KNOBS

12-sided, I in. dla., in. deep. 5d. each.

BROWN KNOBS

Izin. dia. 4d. each.

BLACK KNOBS

Serrated edge, brass bushed, quarter inch spindle. £4 per thousand.

VARIABLE TRACKERS $300 \times 300, 100 \times 500, 100 \times 220, 500 \times 750, 2100, 150 \times 150, 1000 \times 1000, 250 \times 250, Ceramic bases,$

9d. each.

POST ORDERS ONLY -67 RALEIGH AVENUE, HAYES, MIDDLESEX

WHY THE MURPHY IS YOUR HOBBY RADIO? T.V. PATTERN GENERATORSilverstone's Cater for That COSTS MORE For the correct alignment of T.V. receivers it is Perhaps your other hobbies or your work come essential to have the complete synchronising under the headings of: waveform, as used by the B.B.C., present in the PHOTOGRAPHY. DRAWING-OFFICE, test signal. The MURPHY T.P.G.11 provides ELECTRICAL ENGINEERING. FTC? this in a small, portable equipment. The makers contend that a pattern generator which does not Then you will find Silverstone's cater for them all. give such a waveform is only of limited use; In fact, we claim to have the largest range of Governtherefore the extra cost of the right answer first ment Surplus Goods in the country. time was a luxury their dealers could not afford You will realise this if you send $2\frac{1}{2}d$. stamp for our beautifully produced illustrated Catalogue, full of Governto be without. ment Surplus Bargains, all carrying the famous Silverstone If you are actively engaged in Television installaguarantee of absolute satisfaction or money unconditiontion, service or manufacture, you NEED the ally refunded. Murphy Pattern Generator, it is not a luxury but a necessity, and there is no comparable UNIVERSITIES, GOVERNMENT MUNICIPAL AUTHORITIES alternative. DEPARTMENTS AND EMINENT INDUSTRIAL FIRMS THE WORLD HAVE BOU ALL OVER For full specifications write to : BOUGHT. THE AND CONTINUE TO BUY FROM SILVERSTONE'S. F LIVINGSTON HOGG 65. BARNSBURY STREET, LONDON, N.1. WE SHOULD WELCOME THE OPPORTUNITY or Telephone TUDor 5277 BEING OF SERVICE TO YOU OF for a demonstration H. SILVERSTONE F. LIVINGSTON HOGG, SPECIALIST 20. OXFORD ROAD, MANCHESTER I IN HIGH-GRADE INSTRUMENTS Tel : CENtral 2001 FOR THE COMMUNICATIONS INDUSTRY. RELAYS Products of AND Quality & Reliability KFY SWITCHES MAINS TRANSFORMERS ARGEST EX-GOVT. STOCK A. F. TRANSFORMERS IN GT. BRITAIN THERMAL DELAY SWITCHES Types 600-3000 Relays — Siemens High Speed Also A.C. 250 volts 50 cycles SMOOTHING CHOKES Uniselector Switches, Carbon Insets, Telephone Components, Plugs, Jacks, Handsets, Co-Axial Cables _____ Government Contractors POWER RESISTANCES Made bu JACK DAVIS (Dept. W.) OLIVER PELL CONTROL LTD **30 PERCY STREET, LONDON, W.I** Telephone: WOOLWICH 1422-1426 CAMBRIDGE ROW . WOOLWICH . S.E.18 Phones: MUSeum 7960, LANgham 4821 ADCOLA" SOLDERING INSTRUMENTS Technical Excellence combines with beauty and Designed for Wireless Assembly and Maintenance SUPPLIED FOR ALL VOLT RANGES FROM 6/74. TO 230/504. soundness of DESIGN in the The three Adcola Models covering the requirements of the Television, Telecommunication and Radar Engineers assure thorough jointing. It in. dia. Bit. Standard Model — 22/6 It in. dia. Bit. Standard Model — 25/-It dia. Detachable Bit — — 30/-★ Width: 16.5 m/m Length: 25 m/m Height: 1.5 to \$pp-5 m/m 2 to \$20pP-...0*5 m/m 2 to \$20pP-...1*5 m/m 2 to \$20pP-...1*5 m/m 2 to \$20pP-...1*5 m/m OXLEY DIFFERENTIAL AIR REPLACEMENT. UNIT BIT ELEMENTS AVAILABLE. Patented in England and Abroad. 2 to 32pF-12.5 m/m Law: Straight line capacity Power Factor: Less than '001 Insulation: Over 2,000 megohnse Voltage: 500 D.C. DIELECTRIC TRIMMER Sole Manufacturers ADCOLA PRODUCTS LIMITED OXLEY DEVELOPMENTS CO., LTD., ALLIANCE HOUSE, CAXTON STREET, WESTMINST LONDON, S.W.I. Tele. BRixton 8075 WESTMINSTER, ULVERSTON, N. LANCS. TEL. ULVERSTON 3306

70-

-APRIL 1950

APRII. 1950



ENGINEERING COMPANY LIMITED GARTH ROAD · LOWER MORDEN · SURREY · TEL.: DERWENT 4814-5010

71

CRC 4



WIRELESS WORLD

APRIL 1950

G. W. SMITH & CO., (RADIO) LTD.

A.R. 88 Complete Switch Assembly, ceramic with divisional screening, boxed, new, 17/6 each.

Television. "Responcer" units, 10 valve $l\frac{1}{2}$ m, ideal for long range reception, complete with valves and circuit, 45/- each.

Television. Midget moulded mica condensers 1,000 and 500 pf, 4d. each.

Television. E.F. 50 holders amphenol, 3d. each ; ceramic 6d. each. Clips, spring Id.; screw 4d.; diode 3d.; ceramic 4-pin, 2 on a panel, 9d. Television. Coils wound on $\frac{1}{2}$ in. polystrene formers with dust cores, single hole fixing, 7d. each.

Television. High voltage condensers. 1 MFD Mansbridge oil filled type, the only type that you can fit and forget. 3KV 2/-; 4KV 3/-; 5KV 3/3 each.

Television. Condensers, .001 mica 5,000 volt, 1/3 each. Ceramic cup 9,000 volt, 1/3 each. Ditto 15,000 volt, 1/6 each.

Television. Pre-Amplifiers type 208a ex-W.D. with 2 EF 50 valves complete with full conversion instructions, 2 stage version of the Pye strip, 19/6 each. Ideal for sound or vision.

Television. Resistors, types hard to get. 6.8K 5 watt, 9d. each. 4.5K 15 watt, 1/- each. 2.5K 15 watt, 1/- each.

Special Offer. 6mfd 1,000 volt working Mansbridge condensers, metal cased, 2/6 each.

Open All Day Saturday.


3 LISLE STREET, LONDON, W.C.2 Phone : GERRARD 8204 HIGH FIDELITY AT ANY LEVEL** Prose your reproducer sound thin at low volume? Fit our fully compensated volume control and by automatically correcting for scale distortion experience real listening enjoyment with only one control, giving correct bass output from a whisper to full volume. Follows well

known Fletcher Munson loudness curves. Fully screened will replace existing volume control. -20 38/6 post paid c.w.o. C. T. CHAPMAN (Reproducers) Ltd. FLAxman 317

RILEY WORKS, RILEY STREET, CHELSEA, S.W.10 Manufacturers of VENTEX cabinets.



TELE-RADIO (1943)	11).
177, EDGWARE ROAD, LONDON,	W.		
COMPONENTS FOR QUALITY AMI	PLIF	IER	lS.
Chassis punched and drilled	£	7	6
Partridge mains transformer 425/150 mA	£2		0
Partridge mains transformer 425/200 mA	£4	8	0
Partridge smoothing choke 25H 60 mA Partridge smoothing choke 13H 200 mA	εı	10	0
Partridge Williamson output transformer	An U		
(wire ends)	£5	0	0
Partridge Williamson output transformer			
(lag Board)	£5		0
Wharfedale L.S. W10/CS 10in. cloth suspension Wharfedale L.S. Golden 10in. Unit 2/3 & 15 ohms	£7 £4	5	0
Wharfedale L.S. Super 8/CS. 2/3 and 15 ohms	£4	0	ŏ
Goodman's single cone loud speakers Audio 60	£6	15	0
Goodman's double cone loud speakers			
Axiom 12	£8	8	0
Vitavox K 12/10 loudspeaker	£7	0	0
Partridge output transformer PPO/O 6,000 ohms A-A. Sec. 3.75 & 15 ohms	£2	12	6
Partridge output transformer PPO/1 8,000	LA	14	
ohms A-A. Sec. 3.75 & 15 ohms	£2	12	6
Partridge output transformer PPO/2 10.000			
ohms A-A. Sec. 3.75 & 15 ohms	£2	12	6
Matched KT66 valves per pair	£	16	6
Matched 6V6 valves per pair Matched 6F6 valves per pair	£1 £1	5	8
Matched PX4 valves per pair	Ξ	13	. 0
Matched PX25 valves per pair	£2	14	10
Matched 6B4 valves per pair		18	4
Matched 2A3 valves per pair	£I	5	8
Williamson quality amplifier can be seen and heard at ou Edgware Road. When ordering please include sufficien	r prei	nise: Dost	s in
and packing. Shop Hours : MonSat., 9 a.m6 p.m. Thursday, 9			-
Phone : PAD 6116 or 5606	a.m.	-ı p.	m.



London County Council Norwood Technical College W. Norwood,

'Phone: GIPsy Hill 2268/9

London, S.E.27

Telecommunications and Electronics

Graduateship of the British Institution of Radio Engineers. Full details of Day and Evening Courses are obtainable from the Principal.

Vacancies for the 1950/51 Session (commencing September next) are limited.

SEND FOR AN APPLICATION FORM NOW (121)

WINDSOR AUDIO OSCILLATOR



ALL WINDSOR & TAYLOR TEST EQUIPMENT IS AVAILABLE ON H.P. SEND FOR DETAILS AND CATALOGUES

TAYLOR ELECTRICAL INSTRUMENTS LTD 419-424 MONTROSE AVENUE, SLOUGH, BUCKS, ENGLAND Telephone SLOUGH 21381 (4 lines) Grams & Cables TAYLINS, SLOUGH

MODEL 190A

SPECIFICATION

CIRCUIT

A conventional R.C. oscillator circuit is used employing two triodes with negative feedback.

FREQUENCY RANGES 20-20,000 c.p.s. in 3 ranges.

POWER OUTPUT

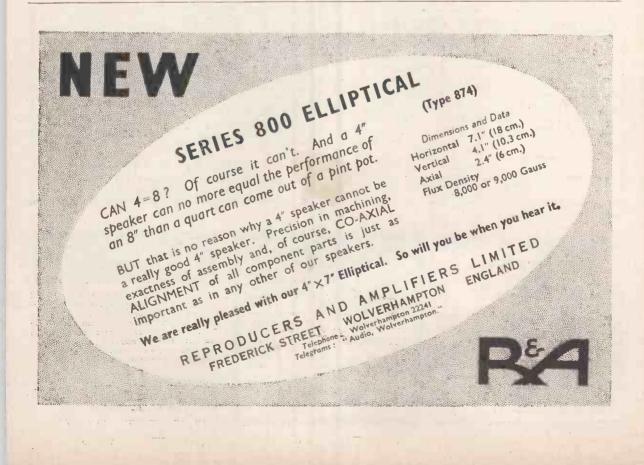
Maximum output is 500 milliwatts matched to either. 600 ohms or 5,000 ohms.

POWER SUPPLY 100-125 and 200-250V. 40/100/c/s.

> LIST PRICE £22.10.0 EARLY DELIVERY

other products include:

Multirange A.C. D.C. Test Meters Signal Generators Valve Testers A.C. Bridges Circuit Analysers Cathode Ray Oscillographs High and Low Range Ohmmeters Output Meters Insulation Testers Moving Coil Instruments



WIRELESS WORLD

Richard Allan PRESTIGE CONSOLE SPEAKER

Console Extension Sneaker with continuously variable constant Impedance Volume Control.

In Walnut as illustrated £12 195. 6d: TRANSFORMER DIMENSIONS. 324" x 224" x 84". 25/- Extra.

- 10" Die Cast Chassis, . 14" Diameter Centre Pole.
- . Critical Dimensions To .0005"
- Completely Dust Proof Assembly.
- Impedance 4 ohms at 400 c.p.s.
- Peak input 8 watts. .
- Flux Density 14 000 Lines per sq. cm.
- Total Flux 82.000 lines. •
- Bass Resonance 65 c.p.s.
- Self aligning Magnet Assembly.
- Special Curved cone is highly damped by the field provided by a 2 lb casting of Alcomax II. .
- Level response from 60 to 9,500 c.p.s.

RICHARD ALLAN RADIO LTD. BAFFLETTE HOUSE BATLEY YORKSHIRE

KERSHAW'S KORNER KALLING !!! T.V. AMATEURS BARGAINS IN GOVERNMENT SURPLUS

ELECTRONIC TELEVISION COMPONENTS ELECTRONIC TELEVISION COMPONENTS MODULATOR TYPE 20 consisting of 2 valves VUIII, 4 volt 5kV E.H.T. rectifiers, 5 valves type KT44 (very suitable for line output), and 1 valve type MH41. This modulator is a marvellous unit for spare parts and is offered for the very low price of 42/- inc..carriage. RCR.3515. I.F. strip 13.5 Mc/s, ideal for "W.W." Televisor. 6 I.F. stages with 3 Mc/s band width. EASO Detector and EF39 Video O.P. Our price, 30/- each. complete with valves. INERT 1.5 v. CELL BATTERIES, long life, fill with plain water and have continuous use. Ideal for every purpose. 3 for 2/6. Post raid

naid. All Goods post paid. No lists or Catalogues.

S. KERSHAW

KERSHAW'S KORNER, PERSHORE STREET, BROMSGROVE STREET, BIRMINGHAM S. Phone Midland 4282-7097

MORSE CODE TRAINING



There are Candler Morse Code Courses for BEGINNERS AND OPERATORS Send for this Free "BOOK OF FACTS"

It gives full details concerning all Courses.

CANDLER SYSTEM CO. THE (Room 55W), 121 Kingsway, London, W.C.2 Candler System Co., Denver, Colorado, U.S.A.

BRIDISCO

CRYSTAL SET, 9/2. Housed in a sturdy bakelite cabinet and complete with fully

bakelite cabinet and complete with fully shielded permanent detector. Permanent Detector, 2/6. Crystal and Whisker, 6d. Cats Whisker Detector Kit, 1/9. Tapped Coil, 3/6. Diode Valve Crystal, 4/6. Experi-menters' Crystals, 3/- for six assorted. Headphones. High creitrance. 15/0. Headphones.-High resistance, 15/-; low resistance with special balanced armature units, perfect for crystal sets 7/6.

TELEVISION MIDLANDS. A complete set of coils and chokes for sound and vision panels, wound under strict laboratory supervision to "Electronic Engineering "Specification. 19/6.

From your local retailer, usual factor or :-BRITISH DISTRIBUTING CO., 66 HIGH STREET · LONDON, N.8. (SEND FOR LITERATURE)

Quality HOME CONSTRUCTORS

A complete set of components to construct a 10 watt amplifier including Woden potted mains transformer. 5 valves, 10 in. speaker with transformer, Components of the highest quality, No Govt. surplus. Three switched inputs, negative Price Complete to the last screw £7 10 0 (Subject)

BEETHOVEN ELECTRIC EQUIPMENT

MIDLAND INSTRUMENT CO.-

<section-header> FOR GOVT. SURPLUS STOCK ETC. MOORPOOL CIRCLE, BIRMINGHAM 17.

FT.300 TRANSMITTERS Manufactured by Federal Telephone & Radio Corp. U.S.A. Four RF units operating on C.W. simultaneously at 3 kW output each. 2 Mc to 20 Mc. RCA TRANSMITTERS. Type E.T. 43328, 2 Mc to 20 Mc, 350 W. c/w, 250-w. r/t, two 813's output. Separate speech amplifier. Two 805 modulators. Rectifier-four 866's. HALLICRAFTERS. BC610 with speech amplifiers, aerial tuning units truing hoves and coils.

HALLICRAFTERS. BC610 with speech amplifiers, aerial tuning units, tuning boxes and coils. HIGH SPEED TELEGRAPH equipment, "Boehme" (U.S.A.), Up to 400 words per minute on line or wireless. New. Working demonstration on request. AR.88,D's. SX 28's. HRO's with 5 or 9 coils, power packs. METAL RECTIFIERS type 78. Max. D.C., output at 36 v. 56 amp. Supply voltage. 200/250 v. Brand new. All above items in excellent working conditions with new valves, Large stock of transmitting condensers, valves, crystals and other components. Alignment and repair of communication receivers and all other amateur equipment. equipment.

P.C.A. RADIO

THE ARCHES CAMBRIDGE GROVE, LONDON W.6. 'Phone RIV. 3278 Branch, 170, Goldhawk Road, W.12

> feed back, push-pull output, tone control, steel chassis. Suitable home or small hall. CASH WITH ORDER

> > Chapel Lane, Sands, High Wycombe Tel: 1152/3

D

Wireless World Classified Advertisements

Bate 6/- for 2 lines or less and 3/- for every additional line or part thereof, average lines 6 words. Box Numbers, 2 words pins 1/-. Trade discount details available on application. Press Day: May 1850 issue, first Post Thursday, March 30th. No responsibility accepted for errors,

WARNING

Readers are warned that Government surplus Readers are warned that Government surplus components which may be offered for sale through our columns carry no manufacturers' guarantee: Many of these components will have been designed for special purposes making them unsuitable for civilian use, or may have de-teriorated as a result of the conditions under which they have been stored We cannot undertake to deal with any complaints regarding any such components purchased.

NEW RECEIVERS AND AMPLIFIERS MASON'S Vivenhoe, nr. Colchester.

ILUSTRATED catalogue, price 9d, full de-tails of Denco and Eddystone range, tuning units, television kits and Bernards radio books UNIVERSAL ELECTRONIC PRODUCTS. 36 Marylebone High St., London, W.1. Wei-back 4058 tuning

UNIVERSAL ELECTRONIC PRODUCTS 35. Marylebone High St., London, W.1. Wei-beck 4058. SPECIALISTS in the design and manufacture of high fidelity reproducing equipment from 5-100 wats for domestic or industrial purposes. Our new twin channel amp!ifler (type U.E.57). With independent bass and treble outputs, pro-vides the most satisfying standard of reproduc-tion we have yet experienced. It is now being demonstrated in our showrooms daily (we close Thursday 1 p.m., Saturday 4.30 p.m.), and we invite those who seek perfection from recorded music to hear this superb instrument. We also offer tuning units or complete chassis designed and constructed to individual requirements. Complete with power units and loud-speakers; few only available. MCELROY ADAMS MFG. GROUP, Ltd. (Halli-crafters), 46, Greyhound Rd., London, W.5. TTHE new Junior 5B 4-valve Swatt quality

Speakers; lew Only available.
 MceLROY ADAMS MFG. GROUP, Ltd. (Halli-crafters), 46, Greyhound Rd., London, W.6.
 THE new Junior 5B 4-valve Swatt quality amplifier; £11/5 complete; ideal for use with the SH6 superhet feeder unit 3-wave band all miniature valves and colis; price. £15/5/7.
 FELICITY GRAMOPHONE Co., 87a, Upper Richmond Rd., S.W.15, Putney 1685. [004]
 TRUETONE amplifiers and tuners built to your requirements by high quality experts.
 from 5-50w; £5 upwards.—For demonstration.
 write or phone, A. S. Colman, J. St. Stephen: S. Gone, W.2. Bay. 366i after 7 p.m. 15176
 BERNARDS, Makers of television, radio, deliver; teletaction invase; chassis and E.H.T. supply combined. invases, chassis, precision deliver; teletaculty amplifiers. Incode & 21/2 / 2. deliver; teletaculty amplifiers. Jerecision deliver direct. 2007
 built instrument, bass and treble boost. diag agin, complete with power pack, £12/10. less power pack, £8/15; send for descriptive literature and approval terms.—Broacast & Acoustic Equipment Co., Ltd., Tombland. Nor-wich.
 Doef document, diver huitt in promer

wich. 10067 $\mathbf{D}^{\mathbf{X}}_{\mathbf{X}}$ receiver. ideal for SWL and beginner, mains operated O-v-1 with built-in power pack, uses two EFSO valves, available wired and tested, less valves, £4/19/6, or in kit form. 5/18/6; fuil details given in list R/2—Radio-craft, Ltd., 25, Beardell St., Upper Norwood. S.E.19.

<text><text><text><text>



Screening Box. It is merely to remind you that all Partridge Precision Components (standard or "to specification" types) are now available as hermetically sealed units.

*

Then there's the 'PPO' range, designed to meet more fully the particular demands of push-pull output transformers where wide A.F. range with low distortion are vital.



<text><text><text>

Ealing 6962. [3674 RECEIVERS, AMPLIFIERS_SURPLUS AND SECONDHAND ARBS, must sell, good condition; offers.—Box 2895. H.R.O. Senior, less power supply; £15/15.— Box 2758. FOR sale 60w G.E.C. amplifier with valves. as new, £45.—Box 2660. [5054 M.CRI (20-3.000 metres). comp. outfit and Chruth, perfect order: \$7.—Box 2760. [5188 T.V. Premiler, complete, £12. 2 tuners. 1 re-ceiver, £1-£2; seen London.—Cen, 7300. (5222

 Ceiver, E1-E2:; seen London. —Cen, 7300.
 VORTEXION amplifier, 50watt, £300; 1522
 Wused. —W. Smith, 1. Rose Cottage, Friest Row. Sussex.
 Courter List, and State and [5222 little

NATIONAL 1-10A (30-300mc/s), with matched power pack and speaker. latest model. 20 hours use; cost over £50.—Offers to Box 2709.

SEVERAL amplifiers, microphones, speakers, etc., for sale at extremely low prices; s.a.e. for list.-Strange, 2a, Eastern Rd, Waltham-stow, E.17. MINIATURE 7w a.c./d.c. push-pull amoli-fiers, mike/gram input, three only; 95/-each.-Collins Radio, 24, Lilyville Rd., SW.6. Renown 4178. [5113] each.—Collins Radio. 24. Lilyville Rd., S.W.G. Renown 4178. COMPLETE set parts for 5-valve suparhet dition: #4 post free.—Shackle, High St., Har-lington. Hayes, Middx. A R88D and LF, receivers for sale, also A Canadian V.R.L. and BC 312-D-N, 1124D receivers with six valves, 12/6.—J. Rae, 39, Penn Rd., Wolverhampton, Staffs. BECLIVER, APPLIFIERS-SURPLY
AND SECONDATA
Port sale, Hallicrafter SX25 radio receiver, interest, with two natched speakers; nearest, failed illocation speakers; nearest, failed illocation, failed illocatio

V corner horn carries of the construction of the corner horn, £20. corner horn, £20. GCODMAN 12-in twin disphragm, £5/10. GCODMAN 12-in twin disphragm, £5/10. GCLAREMONT RADIO, 112. Pentonville Rd. N.1. Tet. Ter. 7945. VITAVOX Console speaker KC10, perfect. VITAVOX Console speaker KC10, perfect. Toffer.-9, Evelyn Ave., Aldershot, [5069 HARTLEY Turner 215, perfect condition, E6.-Westwood, 26, Springbank Rd., Avr. [5153]

BAKER 18in. on 1in. baffle, 4ft. square; 28 or offer.—P., 31, Lynwood Grove, Orping-ton. Tel. 1801.

D or oner, e., s., successful ton. Tel. 1801. [5046 PAIR Wharfedale W10CS 150hm, with Wharfedale crossover unit, £9 as new. Cole, 41, Queens Walk, Ashford, Middlesex. [5163]

SPEAKER cases, large public address, with S slight alteration, suitable for bass reflex type for Godman's speaker, etc., sound construc-bork wood & co., 67, Lowlands Rd., Harrow, Middx. [4903

LOCK WOOD E Cor, 01, 14903 Middx. [4903 LOUDSPEAKERS in stock for immediate delivery; brand new by famous makers at knockout prices; PM 5in, 10/-; 64/in with trans, 15/-, 8in, 16/6; 10/n, 22/-; mains energised 1250 ohm Field 8in, 15/-; 10in with trans, 22/-(add 9d post).—Roding Labs., 70, Lord Avenue, liford. [4733]

itford. (4733 NEW P.M. speakers, all carriage paid, 8in Celestion, 12/- each, or box of 4 at 43/-; 10in Goodman with dust cover, 19/- each, or box of 4 at 70/-; Rola Regal in moulded bake-lite case, $84/\sin x 8in x 44/ain$, at 27/- (list 54/-), or 6 at 150/-,-Ward, "Corfield," West Cliff, Dawlish, Devon, [5015]

1



NEW HARTLEY-TURNER PRODUCTS

We are primarily speaker manufacturers, but there has always been an Insistent demand for amplifiers to drive our speakers. We have supplied these in kit form and completely assembled, and they have given excellent results. However, the demand continues to increase, and the time has come to redesign the amplifiers completely on a basis of "professional" construction. A design which is suitable for homeconstruction cannot be so compact as a factory-built job, and the cost as a finished amplifier is higher.

At the same time the vexed question of tone-control had to be answered. Readers of our technical literature will remember that we have not been very enthusiastic about the use of versatile tone-control amplifiers because they seem to introduce an appreciable amount of distortion, and we have contented ourselves with compensating the bass cut on records. But particularly because our American customers have pressed us to supply good tone correction for microgroove and other records, we have spent a lot of time examining the problem from all angles.

We can now announce that we have developed a tone-control pre-amplifier of most advanced design, which gives extremely good control of both treble and bass without introducing either distortion or hum. We believe it is a real advance on other designs of similar purpose. It can, of course, be used remote from the main amplifier, so that tone and volume control can be done from the playing desk.

The new amplifiers are available with 14 or 25 watts output, and the performance is of a very high order indeed. They can be fed direct from a radio unit which gives 0.5 volt output, or from a pick-up of similar output and having a rising characteristic in the bass. With a high-grade pick-up of low output

and level response, the tone-control

and level response, the tone-control pre-amplifier is necessary. Music lovers have a high opinion of Harcley-Turner gramophone reproduction, and this new equipment used with a Hartley-Turner 215 Speaker will provide a quality of reproduction better than ever. We can definitely guarantee complete freedom from bass reasonance, a smooth frequency response extending to 18,000 c.p.s., very low sur-face noise, and no focussing of the high frequencies. A postcard request will bring you our new catalogue and keep you posted on other develop-ments which are imminent. Even if you are onour maling list we should be grateful for a card to make sure our list is up-to-date.

make sure our list is up-to-date. SPECIAL FOR OWNERS OF THE 215 SPEAKER We have recently made a discovery of great importance in speaker technique which still further improves the smoothness and frequency response. This new development can be applied to all 215 speakers at low cost. Send for descriptive leaflet today.

H. A. HARTLEY CO. LTD 152, HAMMERSMITH ROAD LONDON, W.6, Riverside 7387

LOUDSPEAKERS_SURPLUS AND SECONDHAND VOIGT; large corner horn (domestic) and home constructor's horn with bass chamber; choice of loudspeaker unit's light diaphragm or standard; first-class condition.—Box 2653. NEW DYNAMOS HOTOPS ETC [5038

The constructor should will be associate the second standard; These classs condition.--Box 2537
 NEW OYNAMOS, MOTORS, ETC.
 BATTERY chargers, 4 models 2-6-12v, 1-2-4
 BATTERY chargers, 4 models 2-6-12v, 1-2-4
 BATTERY chargers, 4 models 2-6-12v, 1-2-4
 Barnon Construction and the second standard st

applications, CHAS, F. WARD, Lordscroft Works, Haverhill, Suffolk, Tel. 253.

CHAS. F. WARD, Lordscrut Works, Havefnill, Sufolk. Tel. 253. DYNAMOS, MOTORS, ETC.-SURPLUS AND SECONDHAND D. C.-A.C. Valradio converter, 200-250v input and output, 200watt, used 250 hours; £9/10. -Box 2698. CONVERTERS. One only, 120watt 220volts d.e. to 115volts a.c. single-phase; made by John-son, Gt. Portland St.; one only, 200watt 100volts d.e. to 220volts a.c. by Electro Dynamic Co.; both above have radio suppression. WRITE to H. O. R. Schupke. Radio Engineer, King's Rd., Shalford, Gulldford. ENTERS Schuber 2010 Schuber 2010 Schuber 2010 ENTERS Schuber 2010 Schuber

above have radio suppression.
WRITE to H. O. R. Schupke, Radio Engineer, King's Rd., Shalford, Gulldford.
[5205]
[Fifte engines, no petrol engines. Wisconsin c. complete petrol tank 114, stall, and filter, exhaust box, handle starter mag, impulse coupled. 18mm pluss, detachable head, alu, piston, 114in shaft, big-end inspection plate, fitted governor 2.000rpm; guaranteed new and unused, external paint slightly store solled; E12/10 and 10/-, carr. Eng. and Wales.
DOUGLAS twin 349cc ohv air-cooled, fan, petrol tank exhaust, oll pressure gauge B.T.H. mag, twin V pulley, provision for mounting dynamo, new, unused, perfect; £20 and carr. J.A.P. No. 2a engine 1.2hp complete, petrol tank, etc., instruction book, new and unused; his encine is not ex-Govt, or surplus, £14 del.; 550 wait 12y charging boards; field circuit, res., 4 charging circuits, 12a; 5mc anmeters; inc voltmeter, switches, Siydlok fuses, 5 var. res., 2 cut-outs, steel case crated new, unused; £4/15 del.
ONAN 12-15y 600 wait petrol lighting plants. self-starter. last 6, new, unused; £25/10 del. 552 solid: fuse, steel case 75/- delivered; 24-360 wit. 200 wait petrol lighting plants. self-starter. last 6, new, unused; £4/15 del.
ONAN 12-15y 600 wait petrol lighting plants. self-starter. Last 6, new, unused; 520 amp, control by 3 rotary switches, ammeter and choke wt. 2 cwt, 220 and car.
ROTARY converters, 244 input, 230/1/50 out; 80wait, fuses, switches out, put meter 0-250/v rect. m/c, steel case. 75/- delivered; 24-32y soldering froms, 100wait, £1, h. duty rubber covered S0amp cable, 10vds 18/6 del. Sea avered. S0amp cable, 10vds 18/6 del. Sea avered. S0amp cable, 10vds 18/6 del. Sea avered. Goverters. 244 input, 230/1/50 out; 80wait, fuses, resistances, etc., 4 take-offs, superb unit, in case, or send £5 carriage paid; 75/-

rectiners. EEARCE, 66, Gt. Percy St., London, W.C.1 97/6, charging switchboards, 12v-32v, 500 uts, fuscs, resistances, etc., 4 take-offs, superbulk, fuscs, resistances, etc., 4 take-offs, superbulk, 1000 watts, 91bx71b, 340 physical states, 1000 states, 1000 states, 1000 states, 1000 physical states, 1000 states, 1000 states, 1000 states, 1000 physical states, 1000 states,

The Transferrer

122.

APRIL 1050

DYNAMOS, MOTORS, ETC.-SURPLUS AND SECONDHAND ROTARY converters, 220v d.c. input, 230v a.c. output s/phase 50c., 200 watt, 400watt, 500watt, with starters, several unused, £5, £6, 47. carriage paid.-R. J. -Miller, 15, Addiade Crescent, Westham, Weymouth, Dorset. [5237

NEW TEST EQUIPMENT STANDARDS for R-O bridge set of five. 17/6 Dost free; list of test gear in kit form. A. MacLachian & Co., 16. Thistle St. Stir-ling. A VAILABLE for early delivery, two-beam

Spot free; list of test for this for the set of the set

Idefulfers.—Erskine Laboratorics, Lui, Schuty, Scarborough. [3456 HIGH-GRADE resistance meters, incorporat-ing an scale Weston microatmeter, 6 ranges covering 14-ohm to 10 mesohns; accuracy better than 1%; mains operated; ideal for factory pro-duction of structor use; immediate delivery; fur-duction of structor of the structor of the works, Alperton, Middx. Tel. Wembley 2735. TEST EQUIPMENT-SURPLUS AND SECONDHAND A V0 test meter, model 40, in perfect condition; End

A VO test meter, model 40, in perfect condition; EVERSHED & Vignoles 500volt megger, unused; E12. -Box 2693. [5124 COSSOR 339A scope, as new, £25; Avo Minor a.c./d.c.; £4/10.--Hopkin, 13, North St., Otey, Yorks. [5039 ELECTROSTATIC voltmeters, 0-5500. 24/sin, Ferranti make; 40/-, post free.-7. [0597 COSSOR double beam oscilloscope and fre-duency modulated signal generator, work-shop soiled but unused, £25. ULTRA Mark II oscilloscope, unused, bargain. Uogns. and the scilloscope and sector

10gns. BRAND new Hunts capacitance and resistance analyser, surplus new stock, 10gns. BRAND new Avo Model 40, surplus new stock.

BRAND new Avo Model 40, surplus new stock.
 DGRAD New Avo Model 40, surplus new stock.
 BAKER & SON, 31-33, Oxford Rd., Worth-IS236
 DGRAD New Avolt 10, Surplus new stock.
 DYS Cossor D.B. osc. No. 339; 1 Cossor
 DGNE Cossor D.B. osc. No. 339; 1 Cossor
 DYS Cossor D.B. osc. No. 339; 1 Cossor
 DYS Cossor D.B. osc. No. 339; 1 Cossor
 DYS Cossor D.B. osc. No. 339; 1 Cossor
 DGNE Cossor D.B. osc. No. 339; 1 Cossor
 DGNE Cossor D.B. osc. No. 339; 1 Cossor
 DSGNE Stock 540; new, only used 3 times; best offer secures.—Cook, 184. Robin Hood Lane.
 Brham. 28.
 Tadorstone 540; new, only used 3 times; best offer secures.—Cook, 184. Robin Hood Lane.
 Macon London, W.3.
 M ARCONI TF 144G s. gen. (85kc-25mc), Sal-460 (1996).
 M ARCONI TF 144G s. gen. (85kc-25mc), Sal-100 s. gen. (370-645mc) and new or as new;
 list now available on recuest.—R.T. & I. Service 254. Grove Green Rd., London. E.11. Log 6496.
 MALOR 65A signal generator, hardly used.

Ist how are green Rd., London, E.11. Lev.
 4936.
 Aryor 65A signal generator, hardly used, and the guaranteed perfect. 211 or nearest; Wolsey Trikit 1 tiple training and the size of the

The Amateurs' Den, 181, Date that [5203 MARCONI sig. gen. T.F.517/1, 10-60me/s, 150-500me/s (covers 144), perfect condi-tion, £45; W1191 and wavemeter, Class D, both converted to 230v a.c. input, as new, £5 each: C.R.100, excellent condition, £16; another T.F.5177A, incomplete but perfect order, £25,-Bav 2694. [5125]

Box 2594. [5125] A GENUINE bargain.—Portable volt-ohm-meters in p'astic case, size 3% in×3% in× 24 in, sc:le 0-1.5, 0-5v, 0-60 milliamus, 0-500 ohms, 0-5,000 ohms, voltage range easily extend-able, order now while they last; 12/9 each, post pid; Tully tested and guaranteed.—R. S. Powell, 109, Colville Rd., Oulton Broad. [506]

109, Colville Rd., Oulton Broad. [5061 **M** OTOMATIC voltage regulators for a.c. mains. Ferranti 7.5kva, moving coll, frequercy compensated, undistorted output waveform, tapped to suit any nominal supply between 200 and 250v. ph. 45 to 66cps, input voltage may vary from 88% to 108% of nominal. output 100% ±14%, complete with voltmeter, spares, handbook, brand new, in original olied paper wrappers and export packing cases, Govf. sur-pus; offered at a fraction of normal cost; over-seas enquirles invited.—P. B. Crawshay, 166. Pixmore Way, Letchworth, Herts. [5136 **TRANSMITING EQUIPMENT**

TRANSMITTING EQUIPMENT TR9 transmitter-receivers: these were for-meriy sold at 26 each. the remaining few to be cleared at 25/-. carriage paid. THE STAMFORD RADIO Co., 199, Stamford St., Ashton-under-Lyme, Lancs. [4795 R EES-MACE XMR., Inp. 12v., Vib. power pack 750v., valves F61, 2x807; complete. new, make powerful mob. unit. 45/-.—Box [5178]

I KANSFORM'ERS (Postags Extra Under 52) As supplied by as to the Ministry of Supply, B.B.O., Education Authorities. Admirality, etc. Interlaved and Impregnated. Screened primaries tamped 200/250 v. (Also built to your specification—prompt deliveries— **DROP THROUGH TYPE. TOP SHROUD** (a) 2500-0250 v. 60 mA., 4v, 4 a., 4v, 2 s., 15/6 (b) 2500-250 v. 60 mA., 4v, 4 a., 4v, 2 s., 15/6 (c) 200-0250 v. 60 mA., 4v, 4 a., 4v, 2 s., 15/6 (c) 200-0250 v. 60 mA., 4v, 4 a., 4v, 2 s., 15/6 (c) 200-0250 v. 80 mA. 17/6 (c) 200-0250 v. 100 mA. 19/6 (c) 300-0300 v. 100 mA. 19/ 200-0-200 v. 80 mA. 17/6 200-0-200 v. 80 mA. 17/6 350-0-300 v. 80 mA. 17/6 350-0-350 v. 100 mA. 19/6 300-0-300 v. 100 mA. 19/6 500-0-300 v. 100 mA. 19/6 FOLLY SHRDODED OPRIGHT TYPES 3600-3550 r, 150 mA., 6.3 4.0 v. 6 a. 0.T., 6-4-0 v. 3 a. 250-0-252 v, 180 mA., 6.3 v. 4 a. 0.T., 6.3 v. 4 a. 0.T., 6 v. 3 a. 425-0-422 v, 180 mA., 6.3 v. 4 a. 0.T., 4.220-0-422 v, 180 mA., 6.3 v. 4 a. 0.T., 4.220-0-422 v, 180 mA., 6.3 v. 4 a. 0.T., 4.220-0-422 v, 180 mA., 6.3 v. 4 a. 0.T., 4.250-0-425 v, 180 mA., 6.3 v. 4 a. 0.T., 4.250-0-425 v, 180 mA., 6.3 v. 4 a. 0.T., 4.040-mM061 (J) above is suitable for WIIIIan GY. 39/ db. 42/6 (k) 44/6 a 471-WILLIAMSON PRE-AMP MAINS TRANS-FORMER WILLIAMSON AMPLIFIER REPRINT 19/6 WILLIAMSON OUTPUT TRANSFORMER Built to Author's specification, 1.7Ω secondaries. Approved type £3.12.6 WILLIAMSON SMOOTHING CHOKES $\begin{array}{c} \label{eq:constraints} \hline \textbf{WILLIAMSON SMOOTHING CHURLS}\\ \hline \textbf{WILLIAMSON SMOOTHING CHURLS}\\ \hline \textbf{WILLIAMSON SMOOTHING CHURLS}\\ \hline \textbf{PRE-AMP CHORE, A0H, 20 mA 1.300}\\ \hline \textbf{I5/6}\\ \hline \textbf{PRE-AMP CHORE, A0H, 20 mA 1.300}\\ \hline \textbf{FEDER WINTS}\\ \hline \textbf{FEDER WINTS}\\ \hline \textbf{High-class radio feeder units with R.F. stage. Switched plek-up sockets. Glass scales. Completely aligned. MODEL A. Covers 16(50, 190)(56) and 900(2,000 metres. Trice, including 900(2,000 metres. Trice, including$ Send for the valve you urgently require. C.O.D. POLISHED ALUMINIUM CHASSIS, 16 S.W.G. POLISHED ALUMINIUM CHASSIS, 16 S.W.G. 4 SIDES, 3 in. DEEP 10in. × 6in., 10in. × 8in., 8:6; 12in. × 9in., 10/6; 14in. × 9in., 10/6; 10in. × 8in., 10/6; 20in. × 8in., 10/6; 10/6; 10/6; 10/6; 10/6; 1 original official off £1 9 6 12 6 12 6 clip INSTRUMENT WIRES INSTRUMENT WIRES Comprehensive range in enamelied cotton and slik covered copper wires from 16 R.W.G. to 40 S.W.G. EX-GOVT. SURPLUS A good range of equipment at barxain prices. S.T.G. Ball Microphones. Liet approx. 223 24 15 0 500 Y.A. Auto Transformers, 115/230... 22 2 0 PACKARD BELL PUSH-PULL PRE AMPS. In sealed cartons with acces-sories and two valves, 65L7 and 28D7 16 6 28D7 16 6 28D7 TRANSMITTING VALVES 807, 6/-; 805, 25/-; 813, 36 6; 616, 9/6; 636, 9/6. SEND NOW 54. in stamps for 52-PAGE CATALOGUE and supplementary list. Terms C.W.O. or C.O.D.

COULPHONE RADIO

"The Return of Post Mail Order Service" **53 BURSCOUGH STREET** ORMSKIRK, LANCS. Phone 987 60

TRANSMITTING EQUIPMENT W 7-Bmc/s.65/- each, two 60w transmitters. Isans each.--Collins Radio. 24, Lilyville Rd.. S.W.G. Renown 4178. HALLICRAFTER transmitters. Type HTME (BCG10), complete to masters' lates speci-fication, covering all frequencies from line to Somes, complete with speech amplifier, connect-ing cables, etc.; limited quantities only now available.

Age cables, etc., inflited quantities only now available. PANORAMIC adaptor, Type MCA44, British-made, suitable fitment to any good-class communication receiver, in addition to all Halli-crafter models, immediate delivery. HALLICRAFTER official sole agents in U.K. in-cluding service and spares. McELROY ADAMS MFG, GROUP, Ltd., 46, Greyhound Rd., London, W.G. Tel. Fulham 1802. Cables, Hallicraft, London. [5212 New CRAMONIQUE AD 2011

Crewhound Rd., London, W.6. Tei. Fulnam 1802. Cables, Hallcraft, London, IS212 NEW CRAMOPHONE AND SOUND EQUIPMENT In String and Corner deflectors, scientifically designed acoustic chambers for 8 to 15in speakers; lists. Broadcast & Acoustic Equip-ment Co., Ltd., Tombland, Norwich. 10064-TRANSFORMERS, tone control and loud TRANSFORMERS, tone control and loud TRANSFORMERS, tone control and loud Clarke, 30. Langland Crescent, S. Stanmore, Middx. Wor. 5321. 1976. W recording machines, blank discs, £25; M.S. S. Phones, magnetic tape, amplifiers, etc.; full trade terms; immediate delivery.—Sound Discs (Supplies), Ltd., 178, Bispham Rd., Southport, Lancs. Ust disc recording machines, blank

Lancs. [400] CUINE-VOX disc recording machines, type C/J; a precision-built unit in chassis form, fully assembled and ready for immediate 5in to 13in recordings from existing amplifier and microphone equipment or from conventional radio or radiogram apparatus; price 25gns ex works

works. COMPLETE recording channels with amplifier and moving-coil microphone from 60gns. WRITE for details to Kine-Technic Services, Ltd., 60, Aylward Road, London, S.W.20. Tel. Liberty 2426. Callers by appointment only. 15210

Bayly Bros. 46, Pavilion Drive, Leign-on-Sez, Essex. [5179] M COTORS. BSR shaded pole type, for re-corders, etc., RI 52/-, RS & gram motors, rim drive, diecast turntable, £3/4/3; Collaro AC47, centre drive, variable speed, 12in turntable, £5/18/2; gram units, Collaro AC504 motor and magnetic PU, £5/3/2, or with erystal PU, £5/17/6; Garrard "S" motor and magnetic PU, £5/17/6; Garrard RC70A autor changer, non-mixer, £10/7/7; Marconi AC100; lindtwelght PU, non-mixer, £10/0/8; all prices include PT, all sent post free. FRITH RADIOCRAFT, Ltd., Leicester, 10027 GRAMOPHONE AND SECONDHAND TWO CDR49A Simons recorders, as new; £300 the pair or near offer; would split.-Box 2697. [5135]

Two CDR49A Simons recorders, as new, 2500
 The pair or near offer; would split.-Box 2697.
 EESSEY autochange mixed record player, excellent condition; nearest offer to £10.-Box 2761.
 G.E. variable reluctance pick-up and tone-offers to Box 2657.
 G.S. feeder in steel cabinet, as new, 512.
 S. charles R.F.A.I. amplifier, as new, 412.
 S. Charles R.F.A.I. amplifier, as new, 512.
 B.S.R. twin disc recording outfit complete with all accessories. as new, under makers' guarantee, list price £410; nearest to £250.-Box 2118.
 MAGNETIC sound recording wire, stainless

Constraintee, like price brite price brite (5027) Box 2118. MAGNETIC sound recording wire, stainless steel, temporary wooden spools, apport. 14 hours' running time at 2ft per sec.; 14/- per spool.-A. Smart, 40, Grange Rd., Halesowen. 7 v. 3 w.b. a.c./d.c. superhet r'gram chassis, glass dial in 3 colours: PP. autput, 15/45: 8v. a.c. 2w.b. and gram; schools broadcast set. 6V6 P.P. output 2 chassis; £22/10.-Box 2759. .5187

r

WIRELESS WORLD

MAINS TRANSFORMERS



We can offer, FOR IMMEDIATE DELIVERY from very generous stocks, a wide range of ultra-high quality fixed paper Condensers, from .001 µF to 8 µF. Also STOCKS of small, genuine MICA Condensers from .00001 (10 pf) to .01 µF (10,000 pf). Prices are exceedingly moderate.

Enquiries are invited for manufacturers' requirements, wholesale and export only for bulk quantities, and for scheduled deliveries over a period, as required. Most condensers are now available for immediate delivery.

Please request our 4 page bulletin CONSEVEN 01114

CLAUDE LYONS LTD. 180 Tottenham Court Rd., London, W.1

and 76, Oldhall St., Liverpool 3, Lancs.



GRAMOPHONE AND SOUND EQUIPMENT -SURPLUS AND SECONDHAND COLLARO RC500 autochanger, unused. as new, 88/15.-Box 2742. RADIOGRAM, W.W. quality amp. Rola 12in Ryspeaker, crystal pickup, Paillard motor, local station tuner, perfect, in oak cabinet: £25-Deadman, 6, Abingdon Rd., Kensington, Lon-don. W. 5173

station tuner, perfect, in oak cabinet: £25.-Deadman, 6, Abingdon Ed., Kensington, Lon-don, W. [5173] M AGNETIC recording, stainless steel wire. .0036in dia, special offer, 302 spools 15/-. Loz spools 20/-; experimental data and sample of wire 2/6.-H. Wilson, 17, Berwood Farm Rd. Sutton Colfield. [5226] H.M.V. electrical reproducer model 12, auto-cabinet, overhauled H.M.V., fitted latest speaker. Supero quality and volume. feeds 2 extensions; £40.-Marsh, 15, LeMay Av., Grove Park, S.E. 12. Royal 6162 Rew American brush sound mirror tape re-recorder and playback, 230 volts, with microphone, provision for radio and external speaker, E120; armour portable wire recorded, 230 volts, with microphone and playback, 275. -Harris, 93, Wardour St., W.I. [5121 MEW COMPONENTS TELEKIT SUPLY CO.

TELEKIT SUPPLY Co. S.L.C.5 monitor units, llinx61/inx81/4in, detach-able cover. hinged viewing hood incorporating 2/sin VCR.139, 3 valves and acaning components, the basis of an excellent oscilloscope, complete with suitable on excellent oscilloscope, complete tess VCR.139, 15/-; ditto luito suitable excerning the suitable of the suitable of the suitable superior finals, 15/-; ditto luits, 56/-; ditto, empty uniformished cases, black crackled, with suitable construction kits, and have extensive experies conclusts for the "Wireless World." "Electronic Engineering," and "Viewmaster" "Electronic construction kits, and have extensive experies conclusts for the "Wireless World." "Electronic Engineering," and "Viewmaster" "Electronic construction kits, and have extensive experies conclust for the diding; a free technical obtain their kit from us. Ditale Usion, or exall bandwidth 3-8 mc/s; price 97.6; TELEVISION coll sets, we manufacture and the complete of the recognised kits for either the complete of the recognised kits for either the complete of the substance of the substa

price 97/6. TELEKI SUPPLY Co., 51 Addington Rd., West WIRELESS World televisors. FOR annumber POR annumber TELEKI SUPPLY Co., 51 Addington Rd., West WIRELESS World televisors. FOR annumber F

FOR approved components all enquiries should be addressed to the makers, "Handyparts," 226-228, Merton Rd., Wimbledon, S.W.19, Lib, 7461, S.a.e. for replies. TRANSFORMERS to exact specification.

LINE O/P trans. for W.W. televisor, 50/-: O/P trans. for Williamson amplifier, 75/-: mains trans. for Williamson pre-amp and radio feeder unit. 60ma O/P, 28/6; television filament trans. 6.3v 8amp and 2, 4, 6.3v 2amp. 28/6; tag panis fitted as specified, trans. for amplifiers, tele-visors, valve testers, test gear. chargers, etc., to any published specification. or to your own design.

VISO'S, VANCE GERLES, USAL GEAL, CHARRELS, UNANCES, VANCE GERLES, VEAL GEAL, ON UNDERS, VOID OWN de P.D. TRANSFORMER PRODUCTS, 31. Queenstown Rd., Battersea, S.W.8. Tel. Mac. Al80.
THE simplest s'het pâck, type MI, M.L. Waves, 22/6; thousands in use. DOUGLAS COIL Co. Brinklow, Nr. Rugby. VIEWMASTER all parts in stock; valves. tubes, cabinets.-H.G. Radio, 1350, Strat-ford Rd., Birmingham, 28. BRAND new telephone handsets, carbon mike, alway cord and plug, latest streamline type, 10/6 each, post 9d, or 2 for £1 post free; fully FUBERANCE AFT. Ltd., Leicester. 10026 A LENK & GOULD 5, Obelisk Parade, Lewis-ham, S.E.13 (opp, Gaumont Cinema), offer the following items, new and unused unless otherwise stated.

the tolowing thems. new and unused unless otherwise stated. POTENTIOMETERS, whre wound, 0.5, 5, 100, 200 250, 500, 600, 2K, 5K, 10K, 15K, 20K, 35K, 50K-ohm; carbon, 500, 3K, 10K, 20K, 25K, 50K, 10K, 200K, 250K, 500K, 1M, 2M, 3M-ohm;

100K, 200K, 250K, 500K, 1M 2M, 5M-onm; 1/9 each. RESISTORS, ¹/₄ watt 3d, ¹/₅ watt 4d, 1 watt 6d, 2 watt 9d 4 watt 1/-; w'de range. EHT CONDENSERS, 0.1mid, 4KV wkg, small block, 3/- each; 0.1 5KV wkg, 1/6 each; 0.0015 mfd, 8KV wkg (tubular), 2/6 each; 6 mfd 1.5KV wkg, block 3/- each. MAT RESISTORS, 350 ohm, 250 watt, 2/- each. 91/2 par dg

wirk block 3/- each. MAT RESISTORS. 350 ohm. 250 watt. 2/- each. 21/- per doz. HUMDINGERS. 0-10 ohm. 6d each. 5/- per doz. G.E.C. 2mid. 500 V.D.C. wirk paper 9d. each. 6/- per box of 10. JONES pluzs and sockets complete. 4-pln 1/-6-pin 1/6. 8-pin 1/9, 10-pin 2/-. 12-pin 2/6. PYE pluzs and sockets, straight 1/3. angle 1/-. T-pieces 6d. connectors 6d. B. & L. 7-pin plugs and sockets, 2/-; B. & L. 10-pin pluzs and sockets, 2/-; G. & L. 10-pin pluzs and sockets, 2/-; G. & L. 10-pin pluzs and sockets, 2/-; G. & L. 80-TARY switches. 10% s.p. 1/9; 6w. parallel-ing. 1/-; 50. 3w. 1/6; PLESSEY lightweight PM speakers 5in 10/-. 8in 13/6. 10in 19/6; Truvox 121n P.M., 42/6. SELENIOM rectifiers, 2509 60 m.a. PLEASE include postage in all cases. ALEN & GOULD 5. Opelisk Parade Lewisham. ASEN 600 JCD. 50 pelisk Parade Lewisham. ASEN 60 JCD. 50 pelisk Parade JC 50 pelis



The Radio Amateur's Handbook. By A.R.R.L. 1950. 20s. Postage 9d. A.R.R.L.

Acrials for Centimetre Wave-Lengths. By D. W. Fry and F. K. Goward, 18s. Postage 6d.

The Oscilloscope. By J. A. Hopkins. 4s. 6d. Postage 2d.

Answers. By J. L. Hornung. 10th Edit. 38s. 6d. Postage 9d. Radio

Vireless, Colls, Chokes and Trans-formers. By.F.J. Camm. 6s. Postage 5d. Electron-Tube Circuits. By S. Seely. 51s. Postage 1s.

Electron Musical Instruments. By S. K. Lewer. 3s. 6d. Postage 3d. Communication Circuit Fundamentals. By C. E. Smith. 42s. 6d. Postage 1s.

Handbook of Line Communication. Volume I. Royal Signals. 20s. Postage Postage Is.

Radio Valve Data. Compiled by Wireless World. 3s. 6d. Postage 3d. Newnes Television Manual. By F. J. Camm.

7s. 6d. Postage 5d.

The Technique of Radio Design. By E. E. Zepler. 25s. Postage 9d. Practical Wireless Circuits. By F. J. Camm. 6s. Postage 4d.

Radio Engineering. By F. .E Terman-59s. 6d. Postage Is.

Ultrasonics. By Benson Carlin. 42s. 6d. Postage 9d.

The Cathode Ray Oscillograph in In-dustry. By W. Wilson. 18s. Postage 7d

We have the finest selection of British and American in the Country. Complete list on application.

> **19-23 PRAED STREET** (Dept. W.4) LONDON W.2 PADdington 4185

I.C.A." UNDER-CAR AERIALS

Hairpin type, centre-tapped dipole, lightweight tubular steel, with adjustable fixing brackets. Simple in construction, easy to fit, yet give good signal pickup. On most car radio sets one is sufficient. Imported by us before the war from the Insuline Corporation of America, these are soiled from long storage, but quite usable, and offered to clear at only 8/- each, carriage paid. C.W.O., immediate despatch. Special quotation on request for quantities of 100, 250, 500 or more.

WIRELESS SUPPLIES UNLIMITED.

264-266, Old Christchurch Rd. Bournemouth, Hants.

NEW COMPONENTS TELEVISION: Hanney of Bath offers:

TELEVISION: Hanney of Bath offers:--WIRELESS World superhet televisor. Polystyrene formers 1/2×3% tapped 0B.A. with fixing hole, 1/-; 2/4/in×3% 8d. PAXOLIN formers. 1/2×3% tapped 0B.A. with fixing hole, 9d; 2in or 1/2×3% 6d; 15%×3%, 9d; polystyrene varnish, large bottle, 1/10; 0B.A. screwed rod (for slugs), copper 2/- ft., brass 1/- ft; C.G.1 Xstal valves 1/3; Eddystone 583 split stator 7/6; reliance pots type SG, 6/10; reliance pots type TW, 5/8; S.T. & C. H4/200 rectifiers 28/-; Dubilier drilltics, BR850, 4/-, BR505 3/6, CT1650 6/6, CT2520 10/-; T.G.C. micropack CEMP 4/6; TCC-543 01×500, 11d; 25+100 fd silver micas, 9d; 5, 10 and 20 pfd ceramicons 9d; 001 micc 10d; 1.5k 20watt resistor 1/6; other resistors sce below. MULLARD MW31/14C 12in tube, £15/2/5. MULLARD MW32/14C 391 tube, £15/2/5. Solffaction, London or B'ham. 45/-; send for specification, London or B'ham. 45/-; send for

MULLARD MW31/14C 12In tube, £15/2/5. in stone mask, 11/-; 12In 21/-.
 COMPLETE set of 20 coils, wound exactly to specification, London or B'ham, 45/-; send for list, 2!4d stamp blease.
 THE Viewmaster.—All the following are existed to coils.
 Colorent poist 19/3; W.B. parts. chassis. L.S., etc., 125/-; T.C.C. condensers 135/-; W.B. parts. chassis. L.S., etc., 125/-; T.C.C. condensers 135/-; W.B. parts. chassis. L.S., etc., 125/-; T.C.C. condensers 135/-; W.B. parts. chassis. L.S., etc., 125/-; T.C.C. condensers 135/-; W.B. parts. chassis. L.S., etc., 125/-; T.C.C. condensers 135/-; W.B. parts. 126/-; Watrite coils 22/-; Bulkin parts. 126/-; Condensers 135/-; W.B. parts. 126/-; Wolth parts. 126/-; Condensers 135/-; W.G. Condensers 135/-; W.G. Condensers 135/-; W.G. Condensers 135/-; W.G. Condensers 136/-; Wolth parts. 126/-; Condensers 136/-; Wolth O.P. trans, potted. 82/6; 30H 20ma choke 10/-; 10H 180ma choke. Gardner, 40/-; mains transformer, Woden, 85/-; Varley 55/-; Reliance 1000, pot 5/8; Bridd. 600v, surge condenser TCC/S12, 8/-.
 ALL high stability resistors and matched condensers in stock for the new Williamson preamp and tone system.— Ime; 68mse; 22meg, 47K, 4/watt 5%, 1/3; 1000 pid 10%, 1/3; 1000 pid 50%, 94; 11% 1/5; 1000 pid 10%, 1/3; 1000 pid 50%, 94; 11% 1/5; 1000 pid 10%, 1/3; 1000 pid 50%, 94; 11% 1/5; 1000 pid 10%, 1/3; 1000 pid 10%, 1/3;

supplied with medium wave coli, carriare paid 55/10: extra colis 4/6 each. RADIO-AID. Ltd, Retail Section. 29 Market 55/10: extra colis 4/6 each. Nalso surplus components, eh.t. transfor-mers. 5kv 4v, 50/-, high-class job; new radios from 6/4gns.--P. King, 3. Hartfield Crescent. Wimbledon. The brain of any good radio is an Osmor Q for collpack, used with our matched components you can build a radio really worth boasting about, write to-day for free circuits and our latest lists, including the Bargain Bulletin. OSMOR RADIO PRODUCTS, Ltd., Bridge View Works, Borough Hill, Croydon. (Cro. 1220.) M meter the size of a halfbenny, 31m spindle. from 50,000 ohms to 2 mer. with switch. 6/-: d.p. switch. 7/6: less switch. 4/-: post free: trade enquiries invited.-D. Damond, 15 Saxon Av. Manchester. 8. WIRELESS World "televisor components. 25/-: focus coli, 27/-: block osc. trans. 9/-: Bel S'het colis. London or Birmingham. 52/6: chassis. 98/-: rectifier H4/2000, 28/-: mains transformer: choke.-R.F.F. Shiton, 19. Claren-don R.d. Salisbury. Wits. Television, Bel P.M. focus rings, as re-viewed, Elec. Engineering March, universal application, for all 9-12in tubes. Triode or tetrode: set-supporting. Sting strip to hest theoral set ensures high flux density. drift is eliminated and power saved: an ideal re-placement component for the trade, universal 55/-. Tetrode only 32/6. "WIRELESS WORLD" Televisor; complete set of 20 colls and corrector chokes, superhet Lond. or Bir., 52/6; set of two R.F. chassis and 11 screening boxes, drilled for our modified IF transformers, colye. (P. Clareno, test, through the set in-cluding 2 timebase. 1 V/F box, 12in power pack chassis, sundry angles, 98/- (please note re-duced price), defictor colis, stardiy to spec. 55/-; Ine O/P trans, £2; block osc transfor-mers, 15/-; focus.colis, 37/6; mains trans, £3. ELECTRONIC Eng. televisor; set of 4 colis. 8 heater and 1 video choke, 18/6, less chokes. 16/6-

8 heater and 1 video choke, 18/6, less chokes, 16/6. PRACTICAL wireless televisor; set of 8 TRF coils and 1 video choke 16/6; chassis, fully drilled, £4; S. A. Knight's superset version, and other televisor or B'cast coils made to order; enquiries for lists and from the trade linvited. SOUND PRODUCTS Co. Marihorough BEL SOUND PRODUCTS Co. Marihorough Vard, Archway, London, N.19. Tel. North 1025

GALPINS ELECTRICAL STORES

408 HIGH ST., LEWISHAM, LONDON, S.E.13 Tel. : Lee Green 0309 Near Lewisham Hos TERMS : CASH WITH ORDER. NO C. O.D. Hospital.

THURSDAY EARLY CLOSING

HURSDAY EARLY CLOSING EX-NAVAL ROTARY CONVERTERS. 220v D.C., input 50v, 3 phase, 50 cycles, at 3¼ amps' output, 55/- each, carriage 5/-. MAINS TRANSFORMERS. 230v., 50 cys., 1 phase input, 700/0/700v., 70 mA., 4v., 2 amps, 12v. 4 amp, output, 25/- each, post 1/6. Another Auto wound "Booster" Transformer tapped 0, 200, 215, 235, 250 and 265v. at 1.25 amps, 10/6 each carriage U.

0, 200, 215, 235, 250 and 265v. at 1.25 amps, 10/6 each, carriage 1/-. PREPAYMENT 1/- SLOT ELECTRIC LIGHT CHECK METERS. All electrically guaranteed. 200-250v. 50 cys., 1 ph. A.C. input. 24 amp. load, 27/6 each; 5 amp. load 35/6 each; 10 amp. load 42/6 each; 20 amp. load, 50/- each; carriage 2/-extra, in quantities of 1 dozen or more a special discount of 10%. MAINS TRANSFORMERS. 200-250v. 50-1 ph. in steps of 10v. output 500-0-500v. 300 mA. 6.3v. 8a., 6.3v. 8a., 6.3v. 4a., 5v. 4a., 4v. 4a. at 47/6 each, another same input, outputs, 450-0-450v. 300 mA. 6.3v. 8a., 6.3v. 8a., 4v. 4a., 5v. 4a. at 62/6 each.

ELECTRIC LIGHT CHECK METERS. Quar-

64/6 each. ELECTRIC LIGHT CHECK METERS. Quar-terly type, for sub-letting garages, apartments, etc., all fully guaranteed electrically, for 200-250v. A.C. mains, 50 cys. I phase, 5 amp. load, 17/6 each, 10 amp. load, 20/-, 20 amp. load, 25/- each, 50 amp. load, 37/6 each. 100 amp. load 45/- each. Carriage 2/- extra on each. Special discount of 10% on quantities of I dozen or more. **EX-R.A.F. ROTARY CONVERTERS**, D.C. to A.C., 110v. D.C. input, 230v. A.C. 50 cycles at 250 watts output at £7/10/- each, carriage 7/6. Another 24v. D.C. input 50v. 50 cycles at 450 watts output at 62/10/- each, carriage 7/6. Another 24v. D.C. input 230v. 50 cycles I phase at 300 watts output at 62/10/. v. 500 cycles I phase at 300 watts output 50-100 v. 500 cycles I phase at 300 watts output st 82/6 each, C/p. All these con-verters are by well-known makers, condition as new.

verters are by well-known makers, condition as new. RESISTANCE (DIMMERS). 700-750 watts, worm wheel control, as new, 27/6 each, carriage 2/-, total resistance 60 ohms. MAINS TRANSFORMERS INPUT 200/250 VOLTS. 50-1 in steps of 10v. output tapped 0, 12 at 24v. at 10-12 amps, 47/- each, ditto as above, but at 25/30 amps. output, 68/6 each. MAINS TRANSFORMERS INPUT. 200-250v. in steps of 10v. output 350-0-350v., 300 mA. 4v. 8a., 4v. 4a., 6.3v. 6a., 6.3v. 2a., tapped at 2v. (Electronic) at 57/6 each ; another same input as above, output 500-350-0-350-500v. 250 mA. 5v. tapped at 4v. 4 amps twite 6.3 v. tapped at 2v. 2 amps., 67/6 each. MAINS TRANSFORMERS. 200-250v. input in steps of 10v. output 350-0-350v. 300 mA. 4v. 4a., 6.3v. 8a., 6.3v. 8a., 62/6 each Smoothing chokes 10 henry 100 mA. 200 ohms D.C. Resistance, 5/- each. EX-GOVERNMENT AUTO-WOUND TRANSFORMERS (as new) 1,000 watts output. 15-230v. orice vers., 4/10 each, carriage 5/-. Another 1,000 watts from 5 to 230v. with 32 various tappings inclusive of 110, 150, 60, 90, etc., etc., all tapping at 1,000 watts (5/10/- each carriage paid.

etc., etc., all tapping at 1,000 watts, £5/10/- each carriage paid. EX.R.A.F. MICROPHONE TESTERS, these contain a 21 in scale 0 to 450 Microamp Meter shunted to 1 mA. calibrated 0 to 10v. Moving Coil, complete with 1 mA. Rectifier, "Mike Transformer," etc., all contained In polished wood box, as new, 17/6 each. EX.NAVAL SOUND POWER TELE-PHONE. Hand-sets comprising earphone and microphone, no batteries required, complete with wall brackets, as new, 15/- per pair, 1/6 post. MAINS TRANSFORMERS, 230v. A.C. 50 cys. input, 174v. 50 amps. output, 52/6 each, car-riage 5/-. Another auto wound, 14 and 17v. output at 30 amps., 35/- each, carriage 3/6. another with 2/4v. 20 amp. windings 25/- each. P/6.

P/f. A.C. ALTERNATORS by well known makers condition as new, output 80 volts 60/70 cycles at 24 amps. separately excited 2,300 R.P.M., f4/10/e each, carriage 10/-. D.C. GENERATOR OR MOTOR by well known makers, as new (Generator), 110 volts, 10 amps, 2,300 R.P.M., shunt wound, 4 pole, f7/10/- each, carriage 10/-. As above as Motor EX. R.A.F. D.C. TO D.C. MOTOR GENERA

EX, R.A.F. D.C. TO D.C. MOTOR GENERA-TORS, 24-28 volts input, 1,200 volts at 72 mA output, as new, 10/- each, post 1/-. ALL GOODS SENT ON 7 DAYS' APPRO-VAL AGAINST CASH. All letters answered. We regret we have no lists available at present. We would be pleased to quote.

NEW COMPONENTS Transformers, mains transformers, out-put transformers and chokes; open of potted types; transformers designed to indivi-dual specification; sinzles or in quantity. WILLESDEN TRANSFORMER COMPANY. Ltd... 781, Harrow Rd, N.W.10. Ladbroke 2846 [0075 TELEBOOSTERS for long range television re-ception, super high gain single-stage pre-amplifier, 2-stage, 1 VR91 valve slug tuned London or Birmingham, co-axial plugs and sockets flying leads for high and low tension, fully screened, low noise, price £2/12/6; power units for above, £3/10; s.a.e. for trade test report.

amplifier, 2-states, 1 WR91 valve sing time to or Birmingham, co-axial plugs and sockets flying leads for high and low tension, fully screened, low moise, price £2/12/6; power units for above, £3/10; s.a.e. for trade test report.
 BOSCOMBE RADIO & ELECTRIC, 595, Christ-church Rd, Boscombe, Bournemouth. Tell. 36522.
 TUpper Norwood, London, S.E. 19, television components for "View Master." Belling & Lee. Bulsin, Colvern, Morganite, Plessey T.C.C., wearite, Westinghouse, Whiteley; complete parts as specified in stock; also E.E. chassis, mains transformers, etc. -Write, call or 'bhone your order Livingstone 4879.
 [D020] J. 4 unit, consisting of 3-waveband Model 30 superhet coil pack, pair I.F. transformers, 2-sang condenser and aftractive dial (81m, 81m); each component individually selected pre-aligned, sealed and the whole matched to rether and dial assembly at 75/6.
 Publed instead with the superb J.B. horizontal 50m wheel tuner and dial assembly at 75/6.
 Publed instead with the superb J.B. horizontal 50m wheel tuner and dial assembly at 75/6.
 Publed instead with the superb J.B. horizontal 50m wheel tuner and dial assembly at 75/6.
 Publed instead with the superb J.B. horizontal 50m wheel tuner and dial assembly at 75/6.
 Publed MASTER television parts (Birmingham Only). W/B chassis, speaker, etc. £6/5: T.C. Condensers, £6/15; Westinghouse rectiner, 19/3; Bulgin panels and switches. 12/6; Westinghouse rectiner, 19/3; Bulgin panels and switches. 12/6; Westinghouse rectiner, 19/3; Bulgin panels, and switches. 12/6; Westinghous

COMPONENTS-SURPLUS AND SECONDHAND SPECIAL offer in very sensitive headphones:

SPECIAL offer in very sensitive headphones: EX-ARMY double headphones, complete with lead and lack plue, low resistance, balanced arma-ture type, ideal for use with all types of sets, or make super microphones, no batteries required, simply plug into pick-up termina's and talk; these phones are very cheap at 30/- per pr-our price 5/6 per pair or 2 pairs for 10/- (in original box). 22ff STEEL television masts in 4 sections, 12/6: send s.a.e. today for our latest lists. MAL orders: Walton's Wireless Stores. 203. Starofer Rd., Wolverhampton. Starofer Helevision, 12/6: visior. Haynes scan and focus coils: Inte-trans. model on view.-H.G. Radio. 1350, Strat-ford Rd. Birmingham. 28. 1/16 hp motors. 2307, a.c., 50cps, squirrel L/16 hp metors. 2307, a.c., 50cps, squirrel K. LOGAN, Westalley. Hitchin, Herts. [4886]

80

COMPONENTS-SURPLUS A SECONDHAND CHARGERS, KITS RRAND new guaranteed goods.

All New goods, sent carefully packed. All New goods, sent carefully packed. FOOLPROF CEARGER KITS, S.T.O., 12/16v. 3 amp-reetifer, high grade 60 wait tapped transformsr, barsiter, for 2v. to 12v. 3 amp, charger, no cheostat or aumeter needed, 47v., postage 1/4. Full instruc-tions. Ditto, but 4 amp, rect. and 75 w. trans., 55/-junior kit, 12v. 2 amp, rectifer, 46 wait trans., ballast bulb, 38/66. Minor kit 6v. 2 amp, rectifer, transformer, ballast resistance, 33v., or with case 42'-, pnat 1/3. HEAVY DUTY KITS for 6v./12v.-12/15v. 4 amp. S.T.C. rectifler, 100 wait transformer, silder resis-ance, ammeter for 6v., 12v. charger, 52/15/-Ditto, but flant 6 amp, rectifier and 120 wait trans. silder resist nee, sumeter for 6v., 12v., 24/10/-. Weight 15 b. "AUTOMAT' HEAVY

SELENIUM RECTIFIERS



CHAMPION PRODUCTS 43 Uplands Way, London, N. 21.

Phone LAB 4457.

HOLLEY'S RADIO STORES Daily Demonstrations prove the best. Call and hear. LEAK AMPLIFIERS, TUNER AND PICK UP. WILLIAMSON AMPLIFIER AND TUNER. VORTEXION "STEREOPHONIC" AMPLIFIER AND ACOS "GP20" PICK UP. SOUND SALES AMPLIFIERS, T.C. UNITS, RADIO TUNERS AND PICK UP. ACOUSTICAL AMPLIFIER AND R.F. TUNER. RADIO TUNERS BY RUCO. LOUDSPEAKERS BY A. C. BARKER. GOODMANS "AXIOM " SPEAKERS. WHARFEDALE NEW CORNER SPEAKER. ALSO, ARMSTRONG ALL-WAVE CHASSIS. from £18/7/1.

at 285. Camberwell Road. S.E.5

Phone RODney 4988

Open all day Saturday.

_		~ >) .
ND		-
	"You can rely on us	s"
and and then	FOR CLEAN COMPONENTS AT COMPETIT	TIVE
d and im-	IMMEDIATE DISPATCH	
ugh types.	SPEAKER TRANSFORMERS	
rad, 12/11;	Super Midget for " Personals " to match 384,	
ma. 6 3v 2a. . 5v 3a for	Pentode output type, standard size, 55 : 1	4/3 4/6
00ma, 6 3v	Triode output type, standard size, 30:1	4/6
00ma, 6 3v a, 6.3v 4a, 4a, 4v 3a,	Push-Pull 6L6, 6V6, to match 15 ohm or	
iting types.	2-3 ohm FILAMENT TRANSFORMERS	8/6
na. 6.3v 2a.	200/240 v. to 6.3 v. 1 a., black crackle finish,	
-4v 3a 1.t.,	small	8/6
6a, 5v 3a, v 4a, 5v 3a, v 3a, 27/9;	200/240 v. to 4 v. at 3a., black crackle finish LOUDSPEAKERS	12/6
v 3a. 27/9;	Oelestion 21in., 25/6 ; 5in., with dust cover,	
350-0 3507	Celestion 211n., 25/6; 5in., with dust cover, 9/9; 5in. Television Lightweight small	
s, 1/4 watt.	magnet, 10/6; 6lin., 12/6; 6lin., with Transformer, 15/-; 8in., with transformer,	
ing chokes.	19/6 ; 10in. Lightweight. 21/6 ; 12in	39/6
rs, ¼ watt, ing chokes. Is 12h, 5/3; 7/6; small can electro-	All Standard 2-3 ohm Speech Coils.	
can electro-	CHOKES Midget type 30 m/s, 4/6; 60 m/s type	6/-
v, 1/11 ea, ts, 6/9 doz	70 m/a 150 ohms, beautifully made, boxed	5/-
tropicalised.	150 m/a 10 hy.	11/6
ts list 3d	250 m/a 5 hv. 150 ohms, shrouded ELECTROLYTICS	21/-
d over £1:	4 mfd. Cardboard tube, 350 v., 1/6 ; 8 mfd.	
d over £1 m. to 5 30 Leeds, 2 [0003	450 v. Midget. 8 mfd. 500 v. Card Tube, 3/- ; 16 mfd. 350 v.	3/-
[0003	Aluminium Tube	2/6
gains.	8-8 mfd. 450 v. Midget, 4/- ; 8-8 mfd. 500 v.	
in metal	Card Block 16-16 mfd. 450 v. Ali. Tube, 7/6 ; 8-16 mfd.	4/9
valves and	450 v	5/6
p'ete with	16 mfd24 mfd. Card Tube, 6/-; 8-8-8 mfd.	FIG
led cartons coil head-	400 v. Ali. Tube 32 mfd350 v. Ali. Tube, 3/-; 32-32 mfd.	5/6
coll head- les. 7/6.	450 v.	9/6
bon type.	25 mfd. 25 v. Ali. Tube COILS	1/6
with lead	Wearite "P" Coils, full range each	3/-
plete with	T.R.F. MW/LW with reaction (Circuit)	7/8
tross vards	Medium Wave (iron-cored) with reaction VIEWMASTER TELE VISOR	3/6
al aerials. 2/6: crys-	7 Point-to-point circuits and booklet, postfree	5/6
2/6; Crys-	State London or Midiand. All components stor	sked.
pular con-	HOST OF OTHER LINES Write, 'phone or call for :	
ertisement	NEW CATALOGUE No. 7 and List. 2id. Stam	ıp.
n p. 85. 46, Lisle	DADIO OFDUIGINO O	
46, Lisie [0016	RADIO SERVICING C	D.
ting, 94/in	444, Wandsworth Road, London, S. W.8	
lus midget	'Phone: MACelusy 4155.	
nham Rd.	77, 77A, Bus; 28, Tram, Wandsworth Rd. S.R. Sta Open till 6.30 p.m.	tion.
[0022	Open till 6.30 p.m.	
st selection		
nts; pay us		
s; no lists. 7. Ballard;		
L0022		-

COMPLETE RANGE OF TELEVISION COMPONENTS

and Line Frame Scanning Assemblies.

- Focus Coils and P.M. Focus Units.
- Line and Frame Output Transformers.
- Line and Frame Oscillator Trans-formers.
- Combined Line Output transformers and E.H.T. Generators.
- Width controls.
- Video correction chokes.
- Filament transformers, E.H.T transformers and Smoothing chokes.

Allen Components are specified for the **Electronic Engineering Home Televisor** and the range includes components suitable for use in all of the popular Home Constructor Sets.

ALLEN COMPONENTS LTD. 1, Shrewsbury Road, Stonebridge, N.W.10 Telephone: Willasden 3675 and 4901.

BRAND new guaranteed goods. MAINS transformers, fully interleaved presnated, primities 200-230-2500 1600-2500 YOMA, 53 Y 35, 59 Y 28, Quar-midget size, 24-3-21/an 250-0-2500 YOMA, 1355 conversion, 21/11, 350-0-3500 100 3a, 5y 2a, 14/3; 250-0-2500 HOMA, 6.3y 6a, 13/11; fully shrouded, upright mount midget size, 24/-3-31/2, 250-0-2500 YOMA, 5y 3a, 25/9; 350-0-3500 100mA, 6.3y 5y 2a, 12/9; 250-0-3500 100mA, 6.3y 15/11; fully shrouded, upright mount midget size, 24/-3-31/2, 250-0-2500 KOMA, 5y 25, 25/9; 350-0-3500 100mA, 6.3y 10/11; 50-0-3500 100mA, 6.3y 25/-; 350-0-3500 20mA, 6.3y 25/-; 350-0-3500 100mA, 7.3y 25/-; 350-0-3500 100mA, 7.3y 25/-; 350-0-3500 100mA, 7.3y 25/-; 400, 900-00MA, 7.4y 25/-

COUTHERN RADIO'S wireless bar

SOUTHERN RADIO'S wireless barg RECEIVERS, type R.1125, complete case, new and cartoned, complete 2 v all components; 15-PACKARD-BELL Pre-amblifier, comp valves and all components in seale with instruction sheet, 22/6; moving sts with instruction sheet, 22/6; moving sts, with instruction sheet, 22/6; moving serts, 2/6; throat microphones, comp end and plug, 2/6; Talmoy catholing, serts, 2/6; throat microphones, comp et in introcking, 3/6 base for same 2 tai detectors, semi-permanent type, 2 tais and catswhisker only 90; tubi densers, 0.1 mfd, 4/6 per dozen; full p its 22/6; please see our d'solay adve in this issue of "Wireless World" or SOUTHERN RADIO SUPPLY, Ltd.. St, London, W.C. Gertard 6653. TRAME aerials, MAL chasits mount x, 51/4n, 7/6; manufacturers' surp LF, chokes, 2/6. HILLFIELDS MAIL RADIO, 8, Burn whitley, Coventry.

HILFTELGO ATT. Whitley. Coventry. ITTLEWOODS, North London's bes a visit or post or phone your enquiries LITTLEWOOD & GRUNER, Ltd., 27 Lane, Finchley, N.3. Fin. 3060.

VACUUM relays, thermal type 6y 35ma (approx.) will switch 230v 10amps, length by an diam. 1in, fitted with standard 4-pin valve base; 6/6 ea VELODYNES, Magslip and Selsyns, many types in stock send for list, technical advisory service available.

(approx.) will switch 2304 loamps, enginers, and and ann. In, fitted with standard 4-pin value case; 6/6 ea
 VELOZYNES, Magsilp and Selsyns, many types in stock, send for list, technical advisory service available.
 HOPTON RADIO, I. Hopton Parade, Streatham High Rd., London S.W.16. Streatham 6165
 Reishance 1.000 ohms, pixyminus 100 ohms, organization of the streatham field for the streathant of the streathane of the strength of the streathant of the streathane of the strength of the streathant of the streathane of the strength of the streathane of the strength of th

COMPONENTS-SURPLUS AND SECONDHAND MOTORS, suitable conversion for use in 200-250 volt s/c-d/c mains, no re-winding, conversion time approx. 15 mins, ideal haad drills, bench drills, grinders, etc.; very sturdy ob with removable giand; sample 15/- plus 2/6 carr, and packing; space required, 2,000 only to clear.

clear. WALLORY 12-volt vibrators (car radio 1.000 MALLORY 12-volt vibrators (car radio type) 6 for 10/-; 20.000 condensets .001 to 32mid, 100 for 10/-; 25.000 resistors, assorted values, 100 for 10/-; 10,000 volume controls, w/w assorted with knobs 12 for 10/-; 25.000 dimmer switch/resistors, w/w, fully enclosed, panel mounting, sample 3 for 5/-; 15,000 microphones pacas (miniature), 12 for 5/-; 15,000 microphones f/w same insert (R.A.F. respirator type), 12 for 15/-.

c/w same insert (R.A.F. respirator type), 12 for 15/-. GENEROUS samples of all above including motor and full details for modification, 25/-carriage paid; no enquiries answered unless accompanied by s.a.e., P.O., cash or cheque to:---UNIVERSAL TRADING SUPPLIES, Dept. WW, St. Peters, Stamford, Lincs. [5036 USTRAPHONE moving coil mikes, new, sealed boxes, 55/-; Rola 8 in P.M. speakers, 12/6; 500 watt auto transformers, 230/110v new but solied, £2; M.B.3 instrument rectifiers, 3/6; crystal diodes in capsules, 3/-; please add postage.--Champion, 43, Uplands Way, London, N.21.

N21:GH quality output transformers, william Hison type, 62/12/6; standard drilled tapped nacks for 19hn panels, 51t 6in angle irrou fil each: 6it 3in channel new, 63/15; WTIOG trans, valves, new, £1 each.-Broadcast & Acoustic Equipment Co., Ltd., Tombland, Nor-wich.

ET each: 6tt 3in, channel. new. E3/15; VT104 trans. valves, new. £1 each.—Broadcast & Acoustic Equipment Co.. Ltd.. Tombland. Nor-wich. 1000
100 or silver mics. 3d each: 20 pf cerami-cons. 2/- doz; 0.01mid mics wire ends, 2/6 doz; 0.1mid 500v. 3/6 doz; 0.01mid 1.000v. 3/6 doz; 0.1mid 500v. 4/6 doz; 0.01mid 1.000v. 3/6 doz; 0.1mid 500v. 4/6 doz; 0.01mid 1.000v. 3/6 doz; 0.1mid 500v. 4/6 doz; 0.01mid 1.000v. 3/6 doz; 0.01mid 500v. 4/6 doz; 0.01mid 500v. 5/6 doz; 0.01mid 500v. 4/6 doz; 0.01mid 500v. 5/6 doz; 0.01mid 1.000v. 6/6 doz; 0.01mid 500v. 5/6 doz; 0.01mid 1.000v. 6/6 doz; 0.01mid 500v. 5/6 doz; 0.01mid 500v. 6/6 doz; 0.01mid 500v. 5/6 doz; 0.01mid 500v. 6/6 doz; 0.01mid 500v. 5/6 doz; 0.01mid 500v. 6/6 doz; 0.02mid 500v. 5/6 doz; 0.01mid 500v. 5/6 doz; 0.01mid 500v. 5/6 doz; 0.01mid 500v. 5/6 doz;

You're SURE to get it at

Resistances. A parcel containing 100 popular assorted values for 1 watt type, 8 -, or 1 watt, 8/9.

Moving Coil Speakers. Well-known manufacturer's surplus, all 9/3 ohms and P.M.: 10in. 23/6, 8in. 17/- (15 ohms 18/9), 6im. 16/6, 5in. 10/-, 2in. 15/-, Rola 3in. 16/6, 12in. Truvor 47/6. Goodmans 26/15/-.

Potentiometers. New Centralab: 2K, 5K, 10K, 25K, 50K, 100K, 4, 4, 1 and 2 meg. less switch, 3/9, with switch 6 -, Midget Type 2/6. Midget with switch, 4, 4 and 1 meg., 6/-.

Midget Type 2/8. Midget with switch, $\frac{1}{2}$, $\frac{1}{2}$ and $\frac{1}{2}$ mer, $\frac{6}{6}$. Coils. Denco Maxi "Q" High "Q" with miniature size Litz wound on Polyatyrees Formers with adjustable Iron Dust Cores. Aerial, M.F., or Oscillator for 466 k/c or 1.6 m/c. Auage cover all wavebands from 5.6 to 2.000 metres. Wiring diagram. Prices: Chassis Mounting, 3/9 (with React. 4/9); Octail fitting pin plase, $\frac{4}{6}$. (with React. 5/-). Denco T.R.F. Matched pair Medium and Long Wares, 6/6 pair. Weymouth T.R.F. Matched pair M. and L. Wares 9/6 pair. Superhet Matched pair 8. M. and L. Waves, 7/9 or 11/6 pair. All types Wearite "P" Coils, 3/- each, in stock. Weymouth Midget 1 in. x in. dia., Iron Core, Aerial M.F. or Osc., 3/6 each.

Electrolytic Condensers. B.E.C. Midget das, Fun Cofe, Ref Inf L. f. o dec., 3/9 Sect. $d_{1,2}$, $d_{1,2}$, $d_{2,3}$, $d_{2,3}$, $d_{2,3}$, $d_{3,3}$,

Dence I.F. Liner for accurately lining-up 465 k/c. or 1.6 m/c. I.F. channels. Pre-funed circuits, battery operated and completely self-contained. Price 39/6 (incl. bty.).

Comor Midget Coll Pack. Size 31in. x 24in. x 14in. covering S. M. and L. waves. Colls wound on Polystyrene Formers with adjustable Iron Gores, ensures efficient performance. Factory wired and aligned. Price, including full circuits for Superhet 465 k/c, Unit, 33/-. Also available for T.R.F. circuit covering M. and L. Waves, 30/-.

Osmor Battery Portable Superbet 3 Wave-Band Midget Coll Pack. (For LT.4-3 S.4 circuits). Together with ready wound frame aerial and including suitable midget set circuit and wiring instructions. Size and details as above, price, 37/6.

niput ransformer-Stern's. Midget 14in.×1in.×1in., ratio 60-1, 4/6 (or ratio 90-1, 4/6). Elstone Multi ratio (over 12 ratios.some 0.2.1, 5/6 water.7/6. Stern's Heavy Duty Multi-ratio, all G/Tapped, handles 13 watts and suits F.X4s. DEs.etc., 25/6. Lois Multi-ratio, 5/6 watts, 10/6.

F. Kats 0. Los, 60.6, 20.0, 20.0, 10.0, 10.0, 13.6, 20 hay, 250 hay, 50 hay, 50 hay, 300 ham 100 mA., 12/9; 5 hay, 50 ohm 250 mA., 18/6; 9 hay, 250 ohm 120 mA., 8/6; 20 hay, 190 ohm 250 mA., 22/6.

Inter-Valve Transformer. Mid-at 14in.x 14in.x 14in. ratio 3-1 (also ratio 5-1), 4/6 each. Varley "Molet" ratio 4-1, 10/-; Heavy Duty, P/Pul Dr.ver 3-1 each half, 40 mA., 8/-.

Aluminium Chassis. Substantially made of gauge 16 S.W.G. with four sides, 7in. x 4in. x 2in., 3/3; 9in. x 5in. x 24in. 4/-; 10in. x 5in. x 22in., 4/11; 10in. x 5in. x 24in., 5/6; 12in. x 9in. x 24in., 6/8; 14in. x 9in. x 24in., 6 11; 16in. x 5in. x 21in., 7/3; 16in. x 5in. x 26in., 8/6.

I.F. Transformer, 465 k/c. New well-known manufacturer's surplus jin.x jin.x jin. Iron Core, 9/- each, or size lin.x lin.x 2lin.capacity tuned, 12/9 pair. Denco Iron Core, 465 k/o. or 1.6 m/c. ljin.x ljin.x jin. 16/6 pair. Wearite Stand Cap. Tuned, 465 k/c. 20/- pair.

Meter Rectifiers, Westinghouse 250 micro/amp., 11/6. 1 mA.. 10/8.

meter Keeiners, westinguouse 200 microamp, 11/6, 1 mA. 10/6, 5 mA., 4/9.
Sclenium Recifiers, H.T.L. Wave, 500 v. 50 mA., 5/9; 1200 v. 100 mA., 5/9; 120 v. 3 amp., 23/6.
Charger Transformers. Each hasinput of 230 volts. Output (a) 24 voltstapped 15 v., 9 v. and 4 v. at 3 amps., 21/6; (b) 30 voltstapped 15 v., and 9 v. at 3 amps., 21/6; (c) 30 voltstapped 15 v., 100 mA., 14/3; (d) 12 volts, 11 amps., 11/3; (e) 15 voltstapped 9 v. at 6 amps., 19 9, 15 v. (tapped 9 v.) 14 amp., 11/9.

Valve Heater Auto Transformer. Step-up or down, 2 v., 4 v., 5 v., 6.3 v., at 3 amp., 9/6. 4 v. 3 amp. to 5 v. 2 amp. reversible, 6/-, 4 v. 3 amp. to 6.3 v. 2 amp. reversible, 6/-.

Filament Transformer. Input 230 volts, outputs 6.3 v. 1 amp., 7/6 ; 4 v. 1 amp., 7/6 ; Input 200/250 v., output 4 v. (C.T.) 1 amp., 4 v. 2 amp., 6.3 v. 2 amp., 19/6. Inputs 230 v. outputs 6.3 v. 4 amp., 16/3 ; or 4 volt 5 amp., 16/9. Denco Chassis Cutter. Adjustable between No. and 2jin. dia., used with Hand Brace, 7/8.

ECONOMY KITS AND CIRCUITS All kils and Circuits show a practical Component layout.

.

.

A Midget T.R.F. Battery Portable "Personal" Kit. A complete Kit of Parts to build a Midget 4-valve All-dry Battery Personal Set. Cousies of Regenerative T.R.F. Circuit employing Flat Tunced Frame Aerial, with Denco Tron Dust Cored Coll, thereby ensuing naximum gain for Single-Tunced Stage covering medium Wavebaud.

Valve Line-up: IT4 (R.F. Amp.). IT4 (Detector), 185 (lst A.F.), and 384 (output). Includes latest Bola 310, Moving CollSpeaker, and a Chasels already drilled and shaped. A consumption of only 7 mA. ensures long battery life. The Kitls designed for a cabinet multimum size 6]in. × 4[in. × 3in. Detailed Building Instructions with Practical Layout and Circuit included with Kit make assembly easy.

Price for Complete Kit £3/18/9 (plus 16/7 P.T.). Suitable unpolished Oablact 64 × 41 × 3in., 12/9. Ever Ready B114 Battery, 9/7. Building Instructions, Circuit, etc., supplied separately, 1/6. • • . .

"Wireless World " Midest A.G. Mains 2-valve Receiver. We can supply all the components, including valves and Mcoil Speaker to build this set as specified in the March issue at a total cost of \$23. Reprint of detailed assembly instructions and dircuit supplied separately for 9d. incl. pastage. A small complete outfills now available to convert the 2-valve Beceiver to the 3-valve Receiver, covering Medium and Long avers, at a total cost of 354. (6) in F.M. Speaker, 10/- extra), including drilled chassis and complete assembly instructions. (Supplied separately for 9d. ind. Fockage.)

- Wireless World " Midget A.C. Mains 3-valve Receiver covering Long and Mcdium Wavebands. We can supply all the components, including drilled chasels, valves, moving collspeaker, etc., to build this set as specified in the February issue at a total cost of \$4/5/0, including a reprint of the Assembly Instructions, showing component layout and circuit (reprint supplied separately for 9d. Incl. postage.)
- We can supply all the Components, including Valves, M/Coll Speaker, etc., to build a Midget A.G./D.C. Mains T.R.F. 3-Valve jum Metal Rectifier) Receiver as designed and specified by a popular Technical Magazine, at a total cost of 24/17/6. A reprint of the assembly instructions, and layout available for 9d., incl. postage. . .
- An Entirely Complete 3-Valve Amplifier Kit of Parts. Operating on A.O. or D.C. Mains 200-230 volts. Has an output of max. 3 watts incorporating a 5[in. M(Coil Speaker, Volume and Tone Controls. Price, including Wiring Diagram, 75/-; or without speaker, 65/-.
- ELECTRONIC "VALVE VOLTMETER. We can supply the COMPLETE KIT OF PARTS.Including the Vaive Piode and Meter, etc., to build this instrument, as published in the January issue of "Ecetronic Engineering." nomplete with a reprint of the wiring diagram and assembly instructions (supplied separately for 94) at a total cost of £3/5/0.

TELEVISION 11 The "Viewmaster" Televisor assembly instructions showing Wiring Diagram and Practical Component layout, now available for 5/-. We have the specified Components, localiding the T.C.G.-Bulgin-Morganite-W.B.-Wentinghouse-Plessey-Colvern, etc., outfit in atock. Separate Components also available

Electronic " Televisor. Complete range of specified Components in Stock, instructions and explanatory booklet available for 2/6, London area, and at 4/6 for Midland area.

* Please state voltage when ordering any of above Main Kits, etc.

WIRELESS AND

AMPLIFIER

*Send 3d, stamp for our New Comprehensive Stock List, this now shows the various Kits we have available, and also the latest Television Kits, with the individual Component Prices. Please cover postage and packing when ordering.

STERN RADIO LTD., 109 and 115 FLEET STREET, E.C.4. Telephone : Central 5814 and 2290.





GOOD REPORTS on our rematched diaphragms continue to arrive.

They are slightly less efficient than earlier types, but the extreme ends of the scale have been improved, giving overall better uniformity.

These new diaphragms (designed for 15Ω) will fit VOIGT speakers even if 20 years old 1

Price £5. 5. 0., postage 9d., allowance on the old to come back £1. Owners of light coil twin

MAN

VISE

BUYS

VOIGT PATENTS LTD., c/o BC M/Voigt, London, W.C.1

diaphragms will already have the B.B.C. corrector necessary to counter top lift and a gap liner.

Complete P.M. units for horn loading £47, Horns (in the white) £19. 10. 0. and . £47. 10. 0., prices ex-works. BRING YOUR LISTENING UP TO DATE !

WIRELESS WORLD COMPONENTS-SURPLUS AND

COMPONENTS-SUPPLUS AND SECONDAND The comprising two 2300 ac units, beam projec-tor into action the internet of the construc-tion into the second se



SOLON electric soldering irons have proved their capacity for continuous service under the most exacting conditions. 5 models; 240 watt oval tapered bit; 125 watt oval tapered and round pencil bits and 65 watt oval tapered and round pencil bits. Each model complete with 6 feet of Henley 3-core flexible. Now available from stock. Write for folder Y.ro.



W.T. HENLEY'S TELEGRAPH WORKS CO. LTD. 51-53 Hatton Garden, London, E.C.1



APRIL 1950

Components Surgers and the second sec

-EASY TERMS-

up to 10 months- and very near cash price on all TAYLOR meters. FREE Octalocue, layment Plan and Application form. SERVICE SHEETS-The one you require FREE to dozen at 10.6. "DEMOBEDD VALVES," Service Valves and their commercial equivalents, 2/8 post free. BOCK-LIST FREE "TELEVISION RECEIVER CONSTRUCTION," & "Wireless World "Neprint, 2/8 post free. MORSE BUZZERS, new ex-Govt. (silver point tapper), 5-.

MORSE BUZZERS, new cx-Govt. (sliver point tapper), 5/-. AMERIGAN Service Manuals, before, 12/6 each; NOW, 3 different for 12/6. EX-GOVT. ANTENNAE RODS, close jointed sections interlocking, 10ft., 5/-. CONDENSERS : 4 mfd. 450 v., 2/-; 25 mfd. 25 v., 1/6; 0.5 mfd. 350 v., 1/-. POTENTIOMETERS, 10,000 ohms, 2/-, EX-W.D. CHASSIS, with valves ib brand new condi-tion as follows: 185, 174, 185, 184, 27/6. SPEAKER FABUT, as, ft. 3/6. "VIEWMASTER" TV the Television set anyone can build at home from

other make of table specified. COLVEEN POTENTIONETERS (6), as below, 19(3, 5-Type GLR 201, wire wound, values 2 k., 2 k., 5 k., 10 k., 205 ohms, 13(9); 1 GLR 4089(22, wire wound, 5 k., 5/6; BULGIN Tag Panels, Rotary Switch, TAG Baartin, etc. 12(8)

5 k. 5/6; BULGIN Tag Panels, Rotary Switch, TAG Baards, etc. 12/6. VIEW MASTER COLLS and CHOKES, WEARITE. Complete set of Colls and 1 B.F. Choke, London, 5/12/0; WIRAD. Complete set of Colls and 1 RF Choke, London, 18/6; to designer's exact specifica-tion, Midland, 19/6. VALVES 5 EFED at 21/4 sech 85/8/8 : 1 FED 10/10.

Lipio , Waland, 19/6.
 Choke, London, 18/6.
 Choke, London, 18/6.
 Choke, London, 18/6.
 Lipica, Lipio, Lo designer's exact specifica-transformation of the state of the state specifica-transformation of the state state of the state specifica-transformation of the state state state state state state (ach. 41/5/6 : 1 4P25, 12/10 : 1 6P28, 41/1/4.
 C.R. TUEES, Sin.
 Asda GENU21, 215/215 : Mullard MW31/1409 215/2/5: Perranti 12/46 215/2/5.
 TELEVISION AERIALS (for London and Midland Aress)
 For Midland Areas please quote "Mullard MW31/1409 215/2/5: Perranti 12/46 215/2/5.
 TELEVISION AERIALS (for London and Midland Aress)
 For Midland Areas please quote "Mullard Mussi/1409 21/5/0.
 DPM 56 "H" type, complete with math-head bracket, 23; DRB 56" H "type, with stand-of arm and chimmey lashing \$4/40(; DL57 Sinsle Diode.complete with chim tey lashing asm., \$22/76
 DFW 56 Sinsle Dipole, complete with math-head bracket, 23; DFM 56 Combined radiolytels. 201/500; DPM 56" H. "type, long bleve with state disting, 21/5/0; DPM 56" H. "type, combined radiolytels. 201/500; DFM 56" H. "type, long bleve with state disting, 21/15/0; DFM 56" H. "type, long bleve with state disting, 21/15/0; DFM 56" H. "type, long bleve with state disting, 21/15/0; DFM 56" H. "type, long bleve with state disting, 21/15/0; DFM 56" H. "type, long bleve with state disting, 21/15/0; DFM 56" H. "type, long bleve with state disting the state stype, 21/26(5); T. U.L. WATS ": Indoor dipole on state stype, 21/26(5); T. U.L. WATS ": Indoor dipole on state stype, 21/26(5); T. U.L. WATS ": Indoor dipole on state type, 21/26(5); T.L. WATS ": Indoor dipole on state type, 21/26(5); T.L. WATS ": Indoor dipole on state type, 21/26(5); T.L. WATS ": Indoor dipole on state type and mounting, Midland L/WB, 21/15/0; H. ", two pole mounting, Midland H. M. M. S. (D) (1), ", H. "; two pole mounting, Midland H. M. M. S



246, High St. Harlesden, N.W.10.

mers and chokes; E.A.I. transformer and rectifier, 210.—The Clearing, W. Byffeet, Sur-rey. DULATOR type 67.—Pitted standard mains 45 yours, C. 50. cycle power pack, Silving 45 yours, 12 values, viz. 5 % S. more start components; E4 each, cartiage 7/6 each. CLOCK work; timers, new surplus, suitable for process work, dark-room timing, etc., variable timing 1 to 60 seconds relay to operate off 6v battery capable of handling; 100 watts supplied with each movement; price with relay, 36/- each, CONDENSERS, Electrolytic, 1,000mfd, 25v dc W.K.G., 4/6 each; post paid; 45/- per doz. CONDENSERS, Electrolytic, 1,000mfd, 25v dc W.K.G., 4/6 each; post paid; 45/- per doz. CONDENSERS, Electrolytic, 1,000mfd, 25v dc W.K.G., 4/6 each; post paid; 45/- per doz. FECTIFIER units, ac to dc, input 200-250v ac, 50 cycles, 1-phase, output 160-200v dc, ¼ amp; price 41/- each, post paid; 45/- per tdoz. 51, diam., ¼in deep, 2½% accurate; values 25, 100, 200, 400 and 1,000 ohms; price 4/- per st. post paid; special quotation for larger quantities. THERMOSTATS—MADE BY UNITY.—Voltages up to 250-15/20 amps, temperature variable from 35-70 degrees fahrenheit; price 26/- each; trade supplied. G.E.C. 20 HFD. CONDENSERS.—For power face

1 HERMOSARIAS-WARE by Cristial form 15-70 degrees fahrenheit; price 26/- each: trade cupplied. C.E.C. 20 HFD. CONDENSERS.—For power fac-for correction, with internal safety leak, rating, 275 works, 50 cycles; price 8/- each; special quota-terreror quoteles; price 8/- each; special quota-terreror quoteles; price 8/- each; special quota-10 correction, with internal safety leak, rating, 275 works, 50 cycles; price 8/- each; special quota-terreror quoteles; price 1/6, postage 1/6. SOLENOIDS.—Operating workage 12-24 works, 2/4 and ps, dc/16 works, ac new in original macking; price 17/6, postage 1/6. SOLENOIDS.—Operating workage 12-24 works, 200 rp.m., 1/10 hp; price f1 each, carriage 2/-2,500 rp.m., 1/10 hp; price f1 each, carriage 2/-2,500 rp.m., 1/10 hp; price f1 each, carriage 2/-2,500 rp.m., 1/10 hp; price f1 each, carriage 2/-consumption 2/- wat, size 2/-, in deep, geared 1 rev 60 min, friction reset; ideal move-ments for making electric clocks, time switches, etc., nickel plated finish, complete with 12 to 1 dial train and 5in hands, price 2/6, post paid; Sangamo as above, final speed, one rev. per min. Es dial train, ideal for dark-room process time. etc., price 20/- each, post paid. SANGAMO motors with gear train, final speed 1 rev 12 mins, approx. 16/- each; ditto, final speed 1 rev 1/y mins, approx. 13/6 each; post paid. INDICATOR UNITS TYPE 184A.—Fitted 3in

paid. INDICATOR UNITS TYPE 184A.—Fitted 3in and 6in cathode ray tubes type ACR.10 and V.C.R. 517B. and 17 valves, viz., 6 V.R.92; 5 V.R.91; 3 V.R.54; 3 V.R.65; metal rectifiers, chokes, transformers, potentiometers, resist-ances; condensers, etc.; £3/10 each, carriage 10/-

107-CRATER rotary switches, 250v 10amps ac single pole 3-way series; parallel; ideal for photo floods, etc.; price 4/- each or 40/- per doz., post

fiods, etc.; price 4/- each or 40/- per doz., post paid. PERFORMANCE meters type No. 2 fitted stan-dard mains 230v ac 50 cycle power pack, 2 V.R.91, 1 V.R.137, 1 524G, 1 C.V.51, 1 V.R.92 and other useful components; £2/5 each, car-riage 3/6. AC mains 230v 50 cycles power packs with variable output, 300v dc at 10 ma, to 200v dc 25ma, housed in nicely finished metal cabinet size 11in X 64/in X 6in complete with 524G recti-fier, also giv/s 18v ac ½amp, £2/10 each, post paid, RCE quantity of single items which we do not list, which are available to callers; also assortment of various ex-W.D. radar and radio assortment for various ex-W.D. radar and radio mutis, gears, photographic apparatus; s.a.e. for lists.

equipment, inays provide apparatus; s.a.e. for lists.
h. FRANKS, 58, New Oxford St., London, W. C. 1. One minute from Tottenham Court Rd. Station.
Tel Museum 9594.
McRYSTALS, 2-pin horizontal mounting, 8 10057
CRYSTALS, 2-pin horizontal mounting, 8 10050
CRYSTALS, 2-pin horizontal mounting, 8 10057
CRYSTALS, 2-pin horizontal mounting, 8 10057
CRYSTALS, 2-pin horizontal mounting, 8 10057
CRYSTALS, 2-pin horizontal mounting, 8 12000
FULL wave rectifiers, 12v 1a 5/6, 12v 4a
Tans, 12v 3a, tapped every v, 15/-; mains units, 12v 16a d.c., 12v 50a a.c., 29/10; meters, 2-6in, at 10w prices; man types w/w, vitreous resistors, 250hn liwatt to 2,000chm 30watt from solvent thermostats, 44 C to 47 C, 3/-; everything available; s.a.e. exact requirements.
C. J. EMMS, Ltd., 26a, Coleherne Mews, 5.W.10. Fremantle 8941.

SECONDHAND SECONDHAND O+16mf, 450v electrolytics, 4/-; silver mica condensers, most values, 2/6 doz.; assorted condensers, 5pt to 2.000pf, 2/6 doz.; pentode OP trans., 3/-; 5ln. P.M. speaker, 1/6; 10H (chokes, 3/9; all post iree; 1d stamp for list-Wright, 89, Chudleigh Rd. Manchester, 8. [5140 NOTICES BRITISH SOUND RECORDING ASSOCIA-TION. MEMBERSHIP is open to all professional and amateur recording engineers, high quality re-production enthusiasts are also specially catered for.

amateur recording engineers, high quanty re-production enthusiasts are also specially catered for. THE B.S.A.R. Diary for 1950 is available to non-members, price 4/6; it contains valuable data on recording and repoducing topics; full information, with brochure and membership ap-plication form from the Membership Secretary: Harrie J. Ring, 48, Mount View Road, North Chingford, London, E.4. [2119 WANTED, EXCHANGE, ETC. R.A.F. VHF equipment; up to 100 off each item. TYPE 4A control unit Re/No 10/4; type 10A control unit 10L/8; relay unit type 9 Re/No 10F/481; line ternination unit type 1 or 17. 10A/12337; BC639A receivers 110D/259; BC659G receivers 110D/705; R42A power unit NOF/485; Monetor type 5004 110T/4, BC638A; control unit 10L/8; all types of rack assembles; BC6640; rack assembly type 10 or 11; subcraws, R1392 receivers and power units. DYNAMIC ENGINEERS, Ltd. 32-34. Benshem Lane, West Croydon, Surrey. DYNAMIC ENGINEERS, Ltd., 32-34, Benshem Lane, West Croydon, Surrey. W TD. Croydon, Surrey. DYNAMIC ENGINEERS, Ltd., 32-34, Benshem Lane, West Croydon, Surrey. DYNAMIC ENGINEERS, Ltd., 32-34, Benshem Lane, West Croydon, Surrey. DYNAMIC ENGINEERS, Ltd., 32-34, Benshem Lane, West Croydon, Surrey. DYNAMIC ENGINEERS, Ltd., 32-34, Benshem Lane, West Croydon, Surrey. DYNAMIC ENGINEERS, Ltd., 32-34, Benshem Lane, West Croydon, Surrey. DYNAMIC ENGINEERS, Ltd., 32-34, Benshem Lane, West Croydon, Surrey. DYNAMIC ENGINEERS, Ltd., 32-34, Benshem Lane, West Croydon, Surrey. DYNAMIC ENGINEERS, Ltd., 32-34, Benshem Lane, West Croydon, Surrey. DYNAMIC ENGINEERS, Ltd., 32-34, Benshem Lane, West Croydon, Surrey. DYNAMIC ENGINEERS, Ltd., 32-34, Benshem Lane, West Croydon, Surrey. DYNAMIC ENGINEERS, Ltd., 32-34, Benshem Lane, West Croydon, Surrey. DYNAMIC ENGINEERS, Ltd., 32-34, Benshem Lane, West Croydon, Surrey. DYNAMIC ENGINEERS, Ltd., 32-34, Benshem Lane, West Croydon, Surrey. DYNAMIC ENGINEERS, Ltd., 32-34, Benshem Lane, West Croydon, Surrey. DYNAMIC ENGINEERS, Ltd., 32-34, Benshem Lane, West Croydon, Surrey. DYNAMIC ENGINE

WANTED, Magnetophon Tons B, with spares (amplifier not required).—Box 2665.

WANTED, "W.W.," February, 1947.-M. Aldridge, 59, St. Catherines, Lincoin. [5056]


WANTED.-6v vibrator, oak, synchronous, reversible.-Borksfield, Frieth, Henley-on-[5119]

WILFLO PRODUCTS, 222. Gorbals St., Glas-gow, C.5. MANTED for Marconi CNY I, R/T 24-volt power and other sections, case, handbook, -Parkinson, Sulisker, Deganwy, [513] MANTED, surplus relays and push-button units, any condition. large or small quan-titles: highest prices paid. -Box 8485. WE pay top prices for used test equipment. all types.-University Radio, Lid., 22, Lid. St., London, W.C.2. Tel. Ger. 4447 and Ger. 8582. WANTED, AR89DS, SX28s. cash or part ex-change; no objection slight repair.-P.CA. Radio. Cambridge Grove, London. W.G. Tel. Riv, 3279 (0080) MANTED, all kinds of laboratory test equip-

MANIED, ANSBUS, SA28. cash of part ex- Change; no objection slight repair.-P.C.A. Ratio. Cambridge Grove, London. W.6. Tel. Riv. 3279.
 WANTED, all kinds of laboratory test equip- oscillation. Standard signal generators, bridges. decide the standard signal generators, bridges. HATFIELD INSTRUMENTS. 175. Uxbridge Rd. Hanwell, W.7. Tel. Ealing 0779. WANTED, all types of radio equipment, test instruments, radio receivers, personal sets. television, components, etc., etc.; call. write, send or 'phone. Will.LER'S RADIO. 38a, Newport Court. Charing Cross Rd., London. We buy for cash, new, used radio, electrical redorrams. test equipment. motors. chargers, recording gear, etc.—II you want to sell at the maximum price call. write or 'phone to University Radio. Lid. 22. Lisle St., Leicester Sq. W.C.2. Ger. 4447. WANTED: Transmitters BC375E, RCA ET- gond bridge reverse BC376. BC312, R1155 (with band 1. 5-3 mc/3), dynamotors PF13, valves yrite, VT25.—Coffers to S.W.H., c/o Night tand stansformers rewound, new trans- to SW.H. c/o Night. July guaranteed. FM AINS transformers rewound, new trans- lass workmaship. July guaranteed. FM. ELECTRIC Co., Lid., Potters Bldgs. Warset Gate. Nottingham. Ext. 1917. Tel. 3855. Lorder keys and transformers rewound. CODSPEAKERS and transformers rewound. Comes replaced. prompt service.—Dodds Radio Service, 34a, Bullingdon Rd., Oxford.

Dolgelly, N. Wales. [3243 M AINS transformers rewound or constructed to any specification; prompt delivery.-Bede Transformer Co., Ltd., Bedesway Bede Trading Estate, Jarrow. [3198 TELEVISION sets converted from London to Milland station; radio repairs and assist-ance to home builders.-E. W. Shackle, High St. Harlington, Hayes. Middx. [5165] M AINS transformers rewound or constructed M AINS transformers Co., 20, Heath Tetrace, Leamington Spa, Warwicks. [4496]





SPECIFICATION:

Two stage high gain low noise having adjustable sensitivity. Bandwidth 3-4 mc/s. Completely self contained, operates from 200/250 A.C. 50 cps.

Ideal for long distance operation of standard commercial receivers.

Price £5.15.0 post paid

CABOT RADIO CO. LTD. **28 BEDMINSTER PARADE.** BRISTOL 3. Tel.: 64314





MOSELEY BIRMINGHAM I

carriage extra

£6/10/-

5/- extra.

It Pays to Purchase

ELECTRADIX BARGAINS

LIGHTING SETS. 300-watt D.C. plants, 12/15 volts air-cooled 4-stroke, £16. Villiers 500-watt air-cooled 2 h.p. engine, single cylinder 4-stroke with switchboard and tank, £22/10/-1260-watt Villiers 2.5 h.p. engine, 35 volt dynamo

1260-watt Villiers 2.5 h.p. engine, 35 voit dynamo and fuel tank, £25, carriage extra. A.C. LIGHTING PLANTS, 2.75 K.V.A. 3-phase 50 cycles twin cylinder air cooled engine, exciter, mag. ignition, 130 volt Enfield generator, switch-board fitted ammeter, voltmeter, frequency meter, etc. In steel case, as new and unused. £22/10/e

HAND MAGNETO GENERATORS, P.M.

HAND MAGNETO GENERATORS, P.M. steel magnet, wound armature, driven by gearing in handle, output approx. 75 volts 25 mA. A.C. useful for A.C. experiments, bell circuits, shocking coils, etc. 8/6 each, postage 1/6. Few only mounted in polished wood boxes, 10/- each, postage 1/6. MOTOR PUMPS. 230 volt A.C., for garden founcain etc. compact unit by Stuart Turget.

MOTOR PUMPS. 230 volt A.C., for garden fountain, etc., compact unit by Stuart Turner, £5/15/- (foot valve and strainer 16/-). 12 volt Electradix Motor Pump for caravan or boat, lift Zit., throw 10ft., capacity 100 g.p.h., £5/10/-.
 A.C. MOTORS, 230 volts 50 cycles S.P. ½ h.p. 1,425 r.p.m., new, £5. Few G.E.C. secondhand h.p. 50 cy. S.P. 1,425 r.p.m., £3/10/-. A.C.
 3-phase motors, ½ h.p. 440 volts, 1,400 r.p.m., £6/10/-

46/10/-. TRANSFORMERS. Foster 100 watt 230 volts 50 cy. to 50 volts 2 amps., 15/-, postage 2/-. Double wound transformer, 220 volts 50 cy., input 53 volts 15 amps., 30 and 60 volts 1 amp., 6 volts 5 amps. output, 55. 900 watt Booster Transformer, 200/250 volts in 10 volt steps, 45. RECTIFIER UNITS. Westinghouse, ex-G.P.O., 230 volts A.C. to 24 volts 6 amps. in ven. metal case, 48. DYNAMOS. D.C. 12 volt 10 amp. cotally.

case, 25. DYNAMOS. D.C. 12 volt 10 amp., totally enclosed car type, 1,400 r.p.m., 40/-. 30 volt 5 amp., 1,500 r.p.m., 35/-. 24 volt 20 amp., 1,200 r.p.m., 512/10/-. Carriage on any dynamo,

Please include postage for mail orders. ELECTRADIX RADIOS

214 Queenstown Road, London, S.W.8 Telephone : MACaulay 2159

futofeed soldering IRON Simple self-feed speeds up Vir soldering. Better work. Saves solder. V rite for leaflet RUNBAKEN · MANCHEST **POST RADIO SUPPLIES** OFFER EX STOCK

PPER INSTRUMENT W ENAMELLED, TINNED, LITZ. COTTON AND SILK COVERED, COPPER WIRE.

Most gauges available. B.A. SCREWS, NUTS, WASHERS, soldering tags, eyelets and rivets. EBONITE AND BAKELITE PANELS, TUFNOL ROD, PAXOLIN TYPE COIL FORMERS AND TUBES, ALL DIAMETERS.

Latest Radio Publications.

THE CRYSTAL VALVE


as used in radar receivers.

These Crystal Valves or Diodes are not Government Surplus but brand new goods manufactured by one of the largest and most famous Radar Equipment Manufacturers in the country.

3/6 each, postage 21d.

Protective Tube and Fixing Brackets, 3d. extra. Send stamped addressed envelope for com-prehensive lists. Trade supplied.

POST RADIO SUPPLIES 33, Bourne Gardens, London, E.4. 'Phone: CLIssold 4688 APRIL 1950



An American owner of a 150 writes An American owner of a 150 writes to suggest that we should tell the U.S.A. that our one unit is much better than any twin speaker com-bination they make over there. Not having heard more than a couple of their reputed top-notchers we are treading softly, though to tell the truth we do think our single unit is the most NATURAL, SATISFYING sound source extant, for home use.

We still advise the 148a for most people and the 150 for the really super-hyper critical owner of first-class gear. Both extend beyond 15,000 cps; both will give 50 cps in a 4 cu. ft. box and progressively lower in larger cabinets; both have the BARKER QUALITY of crystal clear, clean-cut transients: but the 150 with its 25 per cent increased field 150 with its 25 per cent increased field strength and spiral cone corrugation has more control and a flatter upper middle range.

If you have not seen how and why we achieve these results, by means of the Barker patent dual drive, the patent cone, the high flux magnet system, personal care and individual the manufacture-

Write for full details to-day.

BARKER NATURAL REPRODUCERS BCM'AADU LONDON, W.C.1.

REPAIRS AND SERVICE Repaires to moving coll speakers, cones, transformers, clock colls rewound; guaranteed satisfaction, promot service. L.S. REPAIR SERVICE, 49. Trinity Rd., Upper Testevilision, radio and amplifier repairs of modifications; home built receivers aligned and tested; quotations by return; any type BERNARDS, 12. Chelverton Rd., Putney, Lon-don, S.W.15. Put, 7538. BERNARDS, 12. Chelverton Rd., Putney, Lon-don, S.W.15. Put, 7538. BERNARDS, 12. Chelverton Rd., Putney, Lon-don, S.W.15. Put, 7538. BERNARDS, 12. Chelverton Rd., Putney, Lon-don, S.W.15. Put, 7538. BERNARDS, 12. Chelverton Rd., Putney, Lon-don, S.W.15. Put, 7538. BERNARDS, 12. Chelverton Rd., Putney, Lon-don, S.W.15. Put, 7538. BERNARDS, 12. Chelverton Rd., Putney, Lon-don, S.W.15. Put, 7538. BERNARDS, 12. Chelverton Rd., Putney, Lon-don, S.W.15. Put, 7538. BERNARDS, 12. Chelverton Rd., Putney, Lon-don, S.W.15. Put, 7538. BERNARDS, 12. Chelverton Rd., Putney, Lon-don, S.W.15. Put, 7538. BERNARDS, 12. Chelverton Rd., Putney, Lon-don, S.W.15. Put, 7538. BERNARDS, 12. Chelverton, Songer, Joudspeakers, the convin Instrument, Co., 91. Princeda'e Rd., London, W.11. Tel, Park 4469. Chelse as required; transformers, Joudspeakers, the chodon, W.9. Tel, Lad. 4168. The Lead and the service, 328 Kilburn Lad motors; new transformers designed to any specification; all work fully guaranteed. WILLESDEN TRANSFORMER Co., Ltd., 781. Hartow Rd., NW.10. Tel, No. Ladbroke 2346. The theorem and the sensing and the receivers; coll rewinds; American valves, sparse, line cond -FK.1. Ltd., 22. Howland St. W.1. Museum 157. Revend rewinds and registry; structure, redu

-F.R.I. LUG. 22, HOWKING UN [1575 5875. IN ADIO MAINTENANCE SERVICE for guaran-teed rewinds and repairs; armatures, F.H.P. motors, vac. units, portable tools, etc.; good de-livertes.-139, Goldhurst Terrace, N.W.6. [9925]

6133. [9925] R EWINDS and conversions to mains and output trans., pickups, fields, clock colls, etc., from 4/6, P.P. equipment a speciality; all work guaranteed.—N L. Rewinds. 4, Brecknock Rd., N.7.

work guaranteed.—N L. Rewinst, [518 Rd., N.7. "Chokes and fields, first-class work prompt deliveries and satisfaction guaranteed -Sturdy Electric Co., Ltd., Dipton, Newcastle [243]

prompt deliveries and satisfaction guaranteed. Sturdy Electric Co., Ltd., Dipton, Newcastle-ion-Tyne. A ECOND-to-none rewind service, reliable. A meat. return of post service; your television requirements promptly executed, EHT, LHT and heater transformers; stamp for quotations.-R. E. F. 13% Ashton Rd., Oldham. 24 HOUR service. 6 months' guarantee. any transformer rewind, mains outputs and i.s., etc.; all types of new transf., etc., sup-piled to specification: business heading or ser-tice card or trade price.-Majestic Winding Co. Herroro Litans Rd. BO Strouter Strain transformer rewind transformers, that and the price.-Majestic Winding Co. Herroro Litans Rd. BO Strouters winds, mains Rd. BO Strouters, winds, transformer designed EHT, transformers, transformer designed EHT, transformer, t

Non aerial installations, conversion, etc.—82, etc., 2007
WORK WANTED
OVERTISER, with most modern woodworks to the production of wooden radio of the production of the

MISCELLANEOUS

CRI-MASTA

N. T.V. AERIAL STACK BRACKET HAVE a really string and iested all-steel anchorage to support your T.V. aerial; alu-minium mast supplied; lattice towers made to order; trade enquiries invited. APPLY: Reito Engineering Works, 95b, Borough Rd., Wallasey. [5082

SUPERB quality walnut radiogram eabinets; stamp, leaflets.—Cabinetware, 1A, Heyes St., Blackburn.



plus **ARMSTRONG Superb Quality**

15.8.8 PLUS P.T.

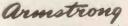
What more could you ask of a modern radiogram chassis? And yet that's not all! Model EXP 83/2 also provides highly efficient negative feed-back; fly-wheel drive; special permanent pick-up switching; wave-bands covering 16-50, 200-550 and 1000-2000 m. and an audio output of 8 watts A.C. 200-250 volts.

OTHER ARMSTRONG CHASSIS Model RF 103/3. A 10-valve allwave radio chassis with 3 wave bands. A.C. 200-250 volts. £19.19.0. Plus P.T.

Model 125/2. The "Armstrong" triumph-a 14-valve all-wave radiogram chassis with 3 S.W. bands down to 10.9 metres. The chassis for the man who wants the best. £33.12.0. Plus P.T.

ARMSTRONG TELEVISION -Model T.V. 20. A wide range 21valve instrument incorporating a 12" C.R. Tube. £52.10.0, Plus P.T.

Write now for full information



THE CHASSIS PEOPLE Armstrong Wireless & Television Co. Ltd., Warlters Road, Holloway, London, N.7. Telephone : NORth 3213.

HAZLEHURST DESIGNS LTD.

R.F. E.H.T. EQUIPMENT

In order to meet the increasing demand for all types of our E.H.T. equipment, we have pleasure in announcing the purchase of a larger factory at the address given below, where both Office and Works are now situated. With the enormously increased facilities available, we are planning to increase the range of equipment offered and also to speed up deliveries. Enquiries welcomed for all equipment between 2,000 and 50,000 volts at currents up to 1 mA.

34. POTTERY LANE. HOLLAND PARK, W.11.

Tel.: Park 6955.



LYONS RADIO

POWER UNITS TYPE 247. Input 230 v. A.C. 50 cps. Outputs 600 v. st 200 mA. smoothed D.C. and 6.3 v. A.G. at 3 s. A really handsomely finished unit with red indicator light, inspection door and instrument handles on front oover. Built in all metal cablnet approx. 11.8 §t.7 jin. Condition are new and unused. Ruppled in maker's transit case. PRIOE 52/6. carringe 56. R.F. UNITS TYPE 25. Once again we are able to supply these 40-50 Mc/n converters. Limited stock only. Complete with 3 VR65 valres. PRIOE 32/6, post 1/6. TRANSFORMER TYPE Gillo. Brand new, made by Gene Elec. of U.S.A. Insulated for 12.5 W. fully impreg. Weight 36 Bz. Primary 130 v. 80 to 60 cps. Secondary, 3200 v. Trimary 115 v. Secondaries: 6200 or 3850 or 2600 v. at 56 mA. PRIOE 455-, carriage 5/6.

6220 or 3850 or 2600 v. at 56 mA. FRIUE 40v-, carriag 5/6. RECEIVER TYPE R3084. Essly modified for tele-vision sound or vision. Contains 7 EF50s, 2 VR136s, l each of EA50, VR137, HVR2, VU39, 30 Mc. IF, strip, etc. Condition as brand new. In maker's orignal transit case. PRIOE 56/6. In good condi-tion, sükriki voiled. FRICE 50/e. carriage 5/-. RECEIVING UNIT TYPE 184. A unit chock full of useful part (see our adv. in March W.W.). Sold without vaives. CALLERS ONLY. PRIOE 3/6. New Mustrated Catalogue of Govt. Surbus Bargains now ready. 3d. in Stamps, please.

3, GOLDHAWK ROAD (Dept. M.W.) SHE, HERDS BUSH, LONDON, W.12 Telephone : Shepherds Bush 1729

MISCELLANEOUS "Woffers.-44, Osborne Rd., Belvedere, Kent. "Woffers.-44, Osborne Rd., Belvedere, Kent. "W.W." volk. 9-13. 1920-4, perfect, clean: W.W." volk. 9-13. 1920-4, perfect, clean: "W.W." volk. 9-13. 1920-4, perfect "W.W." volk. 9-13. 1920-4, perfect

PLEASE write for details of our new "Speaker Service" (not repairs!); all enquirles s.e.e. -University Radio, Ltd., 22, Lisle St., London, W.C.2. B.A. screws, VainX6 brass rd hd. nickel plated, cheese hd. and n.p.c./sunki: VainX4 nickel plated rd hd: VainX4 rd hd cadmium; VainX 60, 3/6 per thousand. SAMPLE gross each of 7 sorts plus 2 gross nuts. 9/6; p. pd. MANSELL, Sargeants Lane, Tenby, Pembs. [5151]

MANSELL, Sargeants Lane, 120, 4200 ALUMINIUM chassis and panels, any size manufactured quickly, holes punched for valveholders, etc., plain or cellulose finish.-E. A. D., 18, Broad Road, Willingdon, Sussex. A S new, Quickway armature winding machine A for sale, made by Midaind Dynamo Co.; will wind up to 1/hp.-Millett & Holden, Ltd., Bircham Works, Bircham Rd., Southend-on-(5102)

Sea, Essex. [5102] TELEVISION mast sections, 8ft 9in X3in dia., 9in tight fitting sockets, steel tubular, reach any height, 15/6 ea., 6 or more 13/9 ea., all carr. paid.—Foundation Oil Co., Ltd., 8, Orford Hill, Norwich. [497]

The second secon

bronze, tarimid, N.L. Sowada, B., Mid. E. Massr repetition equally entertained. 10034
 FLUORESCENT lighting, special offer: 40watt Fuldorescentration of the second state of the second charge 12v battery at Samps, full-wave, 18/6; screened mike cable, 3d yd; television co-axial.
 Bohm, 160-250v a.c. 25/-; metal rectifiers, to charge 12v battery at Samps, full-wave, 18/6; screened mike cable, 3d yd; television co-axial.
 Bohm, 160-250v a.c. 25/-; metal rectifiers, to charge 12v battery at Samps, full-wave, 18/6; screened mike cable, 3d yd; television co-axial.
 Bohm, 166 fransFormEre SUPFLIES, No. 1.
 The Arcade, George St., Richmond, Surger, 10036
 OOFPER wires enamelied, tinned Litz, cotton swashers, soldering tags, eyclets; ebonite and iaminated bakelite panels, tubes, coli formers; tufnoi rod; headphones, flexes etc.; latest radio publications, full range available: 11st s.a.e.; trade supplied-Post Radio Supplies, 33, Bourne Gardens, London, E.4.
 HARGERS (or power units), output 13smps Costist of heavy duty bridge iron sel, rect., and tapped transformer in excellent louved stee case with ample room for building in individual control circuits; bargain price 25, carr. extra; satisfaction or money back.—The Amateurs' ben, 181, Lake Rd, Portsmouth.
 ISUATIONS VACANT
 Vacancies advertised are restracted to persons of the contril of snagagements order, 1947
 HOME OFFICE Wireless Service.

HOME OFFICE Wireless Service.

TEMPORARY Wireless Service. TEMPORARY Wireless Technicians required at the following stations of the Home Office Wireless Service:--CRANBROOK, Tunbridge Wells, Kent. HANNINGTON, Basingstoke, Hampshire. KIPPAK, Leeds, Yorkshire. SHAPWICK, Bridgwater, Somerset. STANTON, Nottingham, and in London. CANDIDATES must have a sound theoretical and practical knowledge of wireless engi-meering in general and of V.H.F.S in particu-lar, and at least three years' practical experience in a factory, workshop or similar establishment. THE salary in London is £300 (at age 25) × £280 (at age 25) - £370. WRITETEN splications to Establishment. SWA: _ [5066 CROWN AGENTS FOR THE COLONIES.

CROWN AGENTS FOR THE COLONIES.

CROWN AGENTS FOR THE COLONIES. WIRELESS Station Superintendent required by Nigeria Government Posts and Telegraphs De-partment (for aero Posts and Telegraphs De-partment) (for aero Posts and Telegraphs De-partment) (for aero Posts and Telegraphs De-partment) (for aero Posts and Statistics) for 18-24 months with prospect of permanency. Salary according to age and specifence in scale 5660 to £550 a year (Including expanses). Libera Leave, Candedses must have the ad-recent expending aparatus, have theorough knowledge of maintaining (under an Engineer's provided of trainitiating (under an Engineer's provided of the anitiation of the cover agents and the colonis, diesel engine sets driving small get whether matried or single, and full par-ticulars of qualifications and experience and mentioning this paper to the Crown Agents for the Coone. S. 4. Willbank, London, S.W.I. quoting MN/2404(2B) on both letter and en-velope. The Crown Agents cannot undertake to acknowledge all applications and will com-municate only with applicants selected for further consideration. 5053

LABORATORY TEST EQUIPMENT

High Grade test equipment GUARANTEED equal in every way to the maker's specification. We offer only New or rebuilt instruments, recalibrated if and where necessary.

WAVEMETERS by R.C.A., Type TE.149, Frequency range 200 Kc., to 30 M/Cs, by harmonics. Directly calibrated dlal from 2.5 to 5 M/Cs. Scale length 9 feet. Absolute accuracy 0.02 per cent. Crystal accuracy 0.005 per cent. Supplied with instruction book, spare valves and components in a well fitted transit case. Battery operated. NEW.

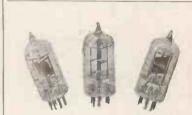
SIGNAL GENERATORS by SALFORD INSTRUMENTS. Type 106. These new instru-ments have been modified by us to cover the ments have been morning by us to cover the television ranges. Frequency ranges, 10 to 80 Mc/s. Modulation 1,000 cycles at 30 per cent. Provision for pulse modulation. Pre-cision 75 ohm attenuator terminated with 75 ohm line. R.F. output 0.5 uV. to 100 mV. Mains operated. £45.

COSSOR signal generator and ganging oscillator, type 343, complete with instruction book and sealed in the maker's carton. NEW. £19.

Also in stock we have valve voltmeters. wavemeters up to 1000 M/cs. Precision attenuators, Signal generators type TF.144g, TF.390d to G. Oscilloscopes type Cossor 1035. Send for lists.

HATFIELD INSTRUMENTS 175, UXBRIDGE RD., HANWE LL LONDON, W.7.

Telephone : EAL. 0779



TYPE G (BTG BASE) ENQUIRIES FOR ALL TYPES INVITED

BROOKES CRYSTALS LTD. 10 STOCK WELL STREET, GREENWICH, LONDON, S.E.IO. PHONE GRE. 1828. CABLE. XTALS LONDON.



APRIL 1950

SOUTHERN RADIO'S WIRELESS BARGAINS

R.A.F. BOMBSIGHT COMPUTERS. Complete with motors, gyro, blowers, gears, etc., etc. Ideal for model makers and experi-

SERVO UNIT ASSEMBLY for bombight computer, including 27 volts motor, gearing, blowers, etc., 17/6. CONTACTOR TIME SWITCHES. 10-

hour movement with thermostatic control. 2 impulses per second. Complete in sound-proof case, 10/-, plus 1/4. AUTO-TRANSFORMERS. Step-up or

AUTO-TRANSFORMERS. Step-up or down 230 volts to 115 volts, 500 watts,

down 250 TO/- each. DELCO. HAND GENERATORS. 6 volts at 4 amps., complete, ready for use,

17/6. LUCAS GENERATORS. 12 volts input to 480 volts output D.C., 10/-. PERISCOPES. Ex-U.S.A. Type M.8, com-plete with removable telescope, 17/6. COMMAND RECEIVERS, B.C.454 (49/ 100 metres), B.C.455 (33.49 metres). Com-plete with 6 valves. Ideal for easy conversion to mains receivers or car radio, 35/-, plus 1/4. Conversion circuit to mains, etc., 1/6. CRYSTALS. American and British 2-pin types. A fair assortment of frequencies from 2040 kcs. upwards, 6/- each. Twelve assorted frequencies, 60/-.

CRYSTAL MONITORS. Type 2. Com-plete in case, less crystals, 6/-. With 2 crystals,

CAMERA CONTROL UNITS. Type 35 No. 26. Complete in wooden box, 20/-. LUFBRA HOLE CUTTERS. Adjustable

from \$inch to 3½ inches. For use on wood, metal, plastic, etc., 5/6. RADIO COMPASS INDICATORS, with

Selsyn motor. 3-inch dial 360 degrees, 13/6.

200 to 500 degrees Fahrenheit. Chromium finish 6/

Tinish, 6/~ SECTIONAL AERIALS. 8-feet interlock-ing, 3/6, base for same 2/6. WESTECTORS. Wx6 and W112 types,

7/6 per dozen. THROAT MICROPHONES. Complete with lead and plug, 3/6. MICROPHONES. Made by Electro-voice. Lightweight carbon type, 5/6. CRYSTAL DETECTORS. Semi-permanent

type, 2/6. RESISTANCES. 100 Assorted values, from 4 watt to 3-watts. All useful values, 9/- per

CONDENSERS. 100 Assorted values. All useful sizes. Mica and tubular, 15/- per 100

INDICATOR UNITS. Type BC 929A; 7 Valves 2X2 (1) 6X5 (1), 6H6 (2), 6G6 (1), 6SN7 (2), 3 BPI Tube, switching motor, etc., etc. Ideal for Oscillator conversion, 44/-,

plus 5/- carriage. R.T. TESTERS. Complete with two valves. Contained in useful metal carrying case. Ideal for tools, etc., with carrying handles,

12/6. DRIVE CABLES, for B.C.453/4/5. 14-feet long with adaptors at either end. 8/6, post 1/- extra. TELEPHONE LINE UNITS. Complete

TELEPHONE LINE ON IS. Complete in polished box. Relays, Switches, etc., 5/-, BRAZING LAMPS, 5-pint size with extension hose and nozzle, 40/-, WAVEMETERS, Class C. Complete in metal carrying case. Used but perfect,

30

30/-. MORSE TAPPING KEYS. 2/- each. MICROPHONE TRANSFORMERS, 3/6. 9in., TELEVISION MASKS. Rubber, 12/6.

SIGNALLING LAMPS. 6in. lens. Com-plete in transit cases with 3 bulbs, cable,

plete in transit cases with 3 builds, cable, etc., etc., 40/-, **RADIO RECEIVERS TYPE R-28/ARC-5.** Complete with 10 Valves, 717 (4), 12SH7 (3), 12SL7 (2), 12a5 (1), etc., etc. 100-156 Mcs., designed for Crystal Control, 55/-, plus 5/-. Ful List of Radio Publications, 24d. **RECEIVERS TYPE RI12S**—Brand new com-cleas with 2 valves 17/6.

plete with 2 valves, 17/6. THOUSANDS OF BARGAIN LINES FOR CALLERS.

Southern Radio Supply Ltd. 46 LISLE ST., LONDON, W.C. GERrard 6653

CROWN AGENTS FOR THE COLONIES.

CROWN AGENTS FOR THE COLONIES. TECHNICIAN, Grade I, for radio work, required by East Atrica High Commission for Posts and Telegraphs Department for one tour of 40-49 months in drist instance with properties to age and the state of the properties of the state and the state of the properties of the state and the state of the properties of the telephone and the state of the state of the acourse of works training. Experience in the maintenance of modern radio and radar alds to ravigation and the possession of City and Guilds Certificate in Radio Communication an ad-

Certificate in radio communications age, whether APPLY at once by letter, stating age, whether married or single, and full particulars of quali-fications and experience, and mentioning this paper to the Crown Agents for the Colonles, 4, Millbank, London, S.W.I. quoting M/N/23813/ 3B on both letter and envelope. The Crown Agents cannot undertake to acknowledge all applications and will communicate only with applicants selected for further consideration. 5559

applications and will communicate only with applications selected for further consideration. [5059] MINISTRY OF CIVIL AVIATION.—Appoint-ment of Radio Mechanics Grade II. APPLICATIONS are invited for appointment as radio mechanics Grade II at civil avia-tion radio stations in the United Kingdom. Can-didates will also be liable for tours of duty over-seas; candidates must be at least 21 and under 40 years of age at the time of application, and must possess a knowledge of the fundamental principles of radio and radar with a general knowledge of one or more of the tollowing radio alds to navigation. Check, or G.C.A.; they about a set of the tollowing radio alds to navigation. Direction finding, Loran. Gee, Radar, Beacons, A.C.R., or G.C.A.; they about also have had practical experience in the use of electrical and rade ray oscillowopes; the possession of City and Guilds Certificates in radio communication and technical electricity will be an advantage; the rates of pay (inclusive London rates, subject to abatement for service in the provinces) will be 125/- per week on appointment at age 25 or over. proceeding by annual increments of 5/- per week to a maxi-mum of 145/-; the entry rates will be subject to a deduction of 3/- for each year of uge below 25; cardiotates should apply by postcard for a form of application to the Ministry of Civil Avia-tion. Establishment Branch A. 19/29. Woburn Place, London, W.C.1, quoting refevence Est/174. [5067]

RADIO engineers required for service at Bov-ingdon; wide aircraft experience desirable. -Apply Box 2675.

▲ ingdon; wide alterait experience desirable. →apply Box 2675. ISO99
B OROUGH POLYTECHNIC, Borough Road, sincering and Physics.
FULL-TIME Lecturer in the Department of Electrical Engineering and Physics.
THE Governors invite applications for the appointment to the above post. Candidates should be graduates in Electrical Engineering and should preferably be qualified in telecom-munications. Some industrial experience will be additional qualification. The salary payable will be in accordance with the Burnham Technical Scale, but it is possible that in addition a special responsibility allowance may be paid. FORMS of application and further particulars may be obtained by sending a stamped addressed foolscap envelope to the undersigned. PURIS 1. Deput the particulary of the particulary Principal. PORMS 0. Deput to particulary of the particulary Principal. Deput to particulary of the particu

DEVELOPMENT ENGINEERING E Ltd. L.M.I. ENGINEERING DEVELOPMENT, I.Idd., offer intersting and progressive po-sitions connected with the development of: (a) SMALL electric motors. (b) GRAMOPHONE pick-ups. (c) RADIO transformers and other com-

(b) GHAMOFINIS (c) RADIO transformers and over ponents. QUALIFICATIONS: Age 23-28. training in physics of engineering, experience in the above fields an advantage; salary according to age and qualifications.—Applicants please write quoting ED/5 with Ivil particulars to: Person-nel Department, Blyth Rd., Hayes, Middx. 15044

RADIO component manufacturers in East Lon-don require young man (20-25) as technical production assistant; write stating qualifications and age.-Box 2691. [5122

ENERGETIC salesman for television and radio. Bood wages and progressive position, easy access to Wembley or Pinner.—Box 2686. [5112

EXPERIENCED sound recording engineer, capable of research and development in office dictation equipment, pension scheme, pro-gressive firm, Mitcham district ---Box 2668

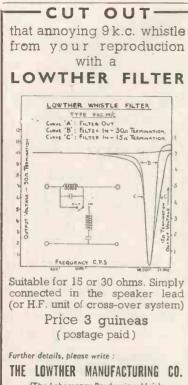
[5079

gressive firm, Mitcham district.—Box 2668. [5079] Sentor assistant required for retail premises and ex-Government apparatus; ability to take charge; wages and commission.—Box 2762. PHILIPS ELECTRICAL, Ltd., Waddon, re-Apply by letter or in person to Personnel De-nartment, Waddon Pacture, Ltd., Waddon, re-harden and the service engineers. Apply by letter or in person to Personnel De-nartment, Waddon Pactal, Ltd., Waddon, re-tor and the service engineers. Apply by letter or in person to Personnel De-nartment, Waddon Pactal, Ltd., Waddon, re-ment, Factor and development, work by pro-pressive firm of radio and electrical com-ponent manufacturers in Wiltshite.—Box 2654. Applor/Drelevision 1st engineer with good practical and technical qualifications re-guired for East London firm with all leading agencies; salary £11 p.w.—Apoly in writing LB., Leytonia Radio, 828, High Rd., Leyton, E.10. [5092]



Personal attention ta all enquiries





(The Laboratory Production Unit). LOWTHER HOUSE, ST. MARK'S ROAD, BROMLEY, KENT. RAV. 5225

OUTSTANDING SURPLUS BARGAINS Offered by

RADIO UNLIMITED.

ELM ROAD, LONDON. E.17

ELM RUAD, EUNDON. E.17 50 WATT AMPLIFIER CHASSIS A really super chassis with more than enough gear for the Williamson circuit. Complete with 4x163, 4xEL0 and 3xUB valves. Really heity Mains and Output trans. A gift at £9 plus carriage. **BANKRUPT STOCK.** 12 volt Mobile Amplifier. 4 valve, with KT3SC in F/Pull. Input for Mic. and Gram. Tapped output. Housed in attractive metal case, with control panel. -8910/-.

Housed in attractive investigation of the second se

SPECIAL OFFER

The success of our Midsummer 1949 special parcel of components leads us to offer the £1 following

No. 2 PARCEL

100 Resistors, 50 Condensers, 50 yds. Sleeving, 20 valve holders, a good selection of screws, Nuts, Washers, Tag Strips, Grid Clips, Knobs, W./W. Pots, Wire, Tuning Condenser and other useful components—Perfectly New,

All for 30/- post paid (British Isles only)

SATISFACTION GUARANTEED

COVENTRY RADIO 189, DUNSTABLE RD., LUTON. BEDS.

 WIRELES WORLD

 SITUATION PACATE

 Anisotration of the experimental Officer officer

or C.87/50 for posts 3, 5 and 6. Application forms must be returned not later than April 18, 1950. [5100] M INISTRY OF SUPPLY invites applications for following eight posts in Research and De-velopment Establishment near London. PHYSICISTS:-1, for electrical and optical recording in con-nection with underwater ballistic investigation; 2, with general experience and interests includ-ing knowledge electronics: 4, with knowledge electronics and radar or strain gauge work; 5, for radiological research; industrial X-ray experience desirable PHYSICISTS or Electrical Engineers:-6, with experience in design use and servicing of electronic instruments; 7, with experience of test equipment to under-take design of such equipment for testing special characteristics of electrical Components, etc. 8, with experience of lest equipment to under-take design of such equipment for testing special characteristics of electrical. For all posts minimum qualification is Higher School Certificate or Higher National Certificate or equivalent, but higher qualifications, e.g., degree in physics, would be an advantage. Good prac-tical experiments to ase; qualification and experience within tanges; Experimental ability essential. For all posts minimum gualification is Higher School Certificate or Higher National Certificate or equivalent, but higher qualification for Asistart finin, age and and 22 20 desirable. SALARY according to ase; qualification and experience within tanges; Experimental Officer for oment somewhat lower. Posts are timestablished. Application forms obtainable from Technical and Scientific Register (K), York House, Kingsway, W.C.2, quoting A.29 50A. Closing date April 14, 1950. 5067 BERRY'S (SHORT WAVE), Ltd. have a

BERRY'S (SHORT WAVE), Ltd. have a vacancy for counter sales assistant; appli-cants must have previous business experience and good knowledge of amateur radio.—25, High Hol-born, W.C.1. [5105

Sourd, W.C.I.'s the manufacturers require ex-perienced testers, service and installation entimeters, and have good knowledge and ex-perienced testers, service and installation entimeters, and have good knowledge and ex-perience all details. TRIX ELECTRICAL Co., Ltd., 1-5, Maple Place, London, W.I. Museum Sai7. [5220 ELECTRONICS, assistant for testing trans-tormers and making protype electronic cear; some mechanical aptitude and N.C. In E.E. preferred; state age and wages required; London district.—Box 2875. [5230

London district.—Box 2870. [5234] RGENTLY required, engineer mechanic for medium and high power oscillation prefer-able: interesting and remunerative position to right applicant.—Box 2862.

able: interesting and remunerative position to right applicant.—Box 2662. [5064] SALESMAN for prominent radio and television for service engineer wishing to change to sales; emmanency prospect of managership for alert employee.—Write fully Box 2685. [511] PYE, Ltd.. Radio Works, Carbridge. have vacancies for senior and Junior radio en-gineers with experience in development of domestic radio receivers.—Piease apply to the Works Manager, dotting ref. W1. [5148] ADIO engineers required N.W. London I aboratory, pre-production development and testing of radio and television equipment; progressive opportunity.—Box No. G.A.105, 4-7, Salisbury Court. Fleet St., E.C.4. [5096] GOVERNMENT department has vacancies in Bucks for men experience in wiring of de-tronic equipment; payment at hourly rates; hostel available.—Write Box 2666. [5075]



AUDIGRAPH LTD. Dept. MR3, 74, Great Hampton Street, HOCKLEY, BIRMINGHAM, 18

TELEBOOSTER.

For long range Television Reception. R.F.2L. 40/48 Mc/s. Variable tuned input for maximum sound or vision, 3 stages 2 Valves E.F.50, slug tuned inter stage and output, coaxial plugs and sockets, flying leads for 6.3 volt heaters, 200 H.T. to tap into receiver, high gain, fully screened. Price £4/12/6, R.F.IL. 40/48 Mc/s, 2 slug tuned stages, single valve, £2/12/6. For Birmingham, R.F.2B, 55/65 Mc/bs twin, and R.F.IB single as above. New and improved design combined twin Pre-amp, and valve rectifier power unit, very compact, fully screened, low noise, high gain and wide bandwidth, Type R.F.2B, 55/65 Mc/bs, R.F.2L.P. 40/48 Mc/s. Price 68 10/-. Single valve combined power units R.F.1B,P. and valve combined power units R.F.IB.P. and R.F.IL.P. Price £7/10/-.

BOSCOMBE RADIO & ELECTRIC. 595, Christchurch Road, Boscombe, Bournemouth. Phone : Boscombe 36522

NUSOUND PRODUCTS 136 WARDOUR ST., LONDON, W.1 Tel. GERrard 8845

HOME BUILT TELEVISION AND AMPLIFIER SPECIALISTS

Full Mail Order Facilities (Add Postage)

Mon./Fri. 9-5.30 p.m. 8at 9-1 p.m. A QUALITY AMPLIFIER TO SUIT ALL POCKETS. A self-contained compact 4-valve amplifier chassis with an output of approx. 44 watts. Includes 3-stage negative feedback circuits and incorporates independent Bass and Treble boost controls. Nufficient sparse H.T. and L.T. for operation of small R.F. Feeder unit. Complete constructional booklet including circuit, layout diagrams and pictures for A.C. and A.O./D.C. models. Price 1/6. Complete kit of components including drilled chassis-with new valves A.O. model, £8, with surplus valves 57. A.O./D.O. model £8. Fully constructed amplifer with 12 months guarantee (except valves) either model, 210/10/- Post free.

210/10/-. Post free. VEWMASTER TELEVISOR (working model on view). Full constructional envelope for London or Birmingham by... Complete sets of components available as follows: Whiteley kit, 26(5/-. TCC kit London, 26(16/-. Tem., 27, Pleaser, Kit, 25/12.6. Colvern Part, 9/3. Colver Part, 9/3. Colvern Part, 9/3. Colvern Part, 9/3. Colver

54.00 6.8. Almpie and efficient T.V. super regenerator as described in "Television Constructors Manual," complete and tested, 30/-.

tested, 30/-. GRAMOPHONE EQUIPMENT. Connoisseur PU £3/19/-, TXFMR, 13/-, Goldring Lightweight, 61/4, with Sapphire. AOOS GP20 Hi Pi XTAL, 71/3. Connoisseur PU Head (Garrard), £3/-/8, Miniature Sapphire, 6/6, Ruby, 3(5, Connoisseur needler, 20 for 2/10. Golumbia 99, 10 for 3/91. Collaro A.C. 504 MAG PU, £5/373. Garrard mixed changer RE 65 Hi Fi PU, £27/7/8. Colligro RC 500 10 or 12 in. changer, £10/15/-. With Crystal PU, £5/17/8. Collaro AC47 speed con-rol motor with 12 in. non-mag turntable, £5/18/2. Latiest Goodmans axiom 160 twin cone, £3/8/-. Also Audiom 60 Single cone, £3/15/-. Yull range of Wharfe-dalespeakers in stock. All chassis 1360, 12 × 7 × 21, 4/9. HIGONUPD TEANSCROMENCE.

NUSOUND TRANSFORMERS. (Tapped pri, unles"

NUSOUND TRANSFORMERS. (Tapped pr. unle" otherwise stated). A few selections from our wide range, and we can wind to your own apec. delivery 4 days. Estimates free. 350-0-350 v. 100 mA., 6.3 v. 3 a., 5 v. 2 a. or 4 v. verion, £1/6/3. 350-0-350 v. 75 mA., 6.3 v. 3 a., 5 v. 2 a., or 4 v. version, 71 00

350-0-350 v. 70 mA., 6.8 v. 3 a., 5 v. 2 a. or 4 v. version, 300-0-300 v. 60 mA., 6.8 v. 3 a., 5 v. 2 a. or 4 v. version,

21/-/3. 250-0-250 v. 60 mA., 6.3 v. 3 a., 5 v. 2 a., or 4 v. version,

NUSOUND CHOKES.

NUSCOUND CHORES. CH4, 10 R. 180 ohms. 75 ma., 4/6. CH5, 10 H. 300 ohms. 80 ma., 4/6. CH10, 15 H. 250 ohms. 80 ma., Arouded, 10/9. CH8, 30 H. 200 ohms. 100 ma., shrouded, 9/6. CH9, 10 H. 200 ohms. 130 ma., shrouded, 10/6. CH2, 5 H. 80 ohms. 250 ma., shrouded, 10/6. CH2, 5 H. 80 ohms. 250 ma., shrouded, 10/6. CH2, 5 H. 80 ohms. 250 ma., shrouded, 10/6. CH2, 5 H. 200 ohms. 250 ma., shrouded, 10/6. CH2, 5 H. 200 ohms. 250 ohms

– You can master – MATHEMATIC

you wish to understand radio really thoroughly you must know Mathematics. Our new Home-Study Courses make them really interesting and easy to learn.

T. & C. RADIO COLLEGE Specialists in Home-Study Tultion in Mathematics, Radio & Television.

Write for free booklet " W " to:-R. Heath Bradley, T. C. R. C., 50. Harland Road.

SOUTHBOURNE, BOURNEMOUTH.

SITUATIONS VACANT ELECTRONIC Laboratory Assistant (Research and Development section) required; experi-ence in constructing apparatus from theoretical diagrams essential.—Apply Employment Mana-ser, Vickers-Armstrongs, Ltd., Weybridge. ELECTRONICE engineer required as sales representative for valve components, per-maneni: magnets, and specialised metals; London area; salary according to qualifications fuls com-mission.—Full details in confidence to Box 2663. TeLEVISION/RADIO service engineer, fully experienced and able to drive; permanents, posting with escluent to driver, permanent, tid., Howardsgate, Welwyn Garden City, Herts. TELEVISION service engineers offered pro-gressive position with leading manufacturer, must be fully experienced on outside representa-tion and hold clean, current driving licence, resi-dent areas 30-mile radius London.—App.y Box 2622. A invite enquiries for their technical public

2692. [5123] RCA invite enquiries for their technical pub-lications and tube handbooks, information is also available on their range of electronic pro-ducts.—Apply to RCA Photophone, Ltd. 36, Woodstock Grove, London, W.12. Tel. Shepherds Bush 1200.

<text>

10



QUALITY COMPONENTS & SATISFACTION

12-WAY JONES PLUG AND SOCKET (less cover), complete, 4/8.

10-WAY JONES PLUG AND SOCKET (less cover), complete, 4/-. 6-WAY JONES PLUG AND SOCKET (with cover), complete 3/6.

4-WAY JONES PLUG AND SOCKET (with cover), complete, 3/-.

2.5 kv. 5 m/a. E.H.T. TRANSFORMER, with 2.4 or 6 v. L.T. standard mains input. Guaranteed 12 months. 37/6.

5 kv. E.H.T. (WODEN or VARLEY) MAINS TRANSFORMER, standard input, sec. 0-2-4 v. 1.5 amp. Guaranteed 12 months, 72/6.

1.7 ky. CONDENSER, 1949 stock (not ex-Govt.), with clip. 10/8

.5 mfd. 2.5 ky. CONDENSER (ex-Govt.), 5/-.

32 mid. 650 v. TROPICAL CAN ELECTROLYTIC CONDENSER, 9/6. 120 m/a. 9 henry SMOOTHING CHOKE, 250 ohms, 10/6.

AMPLION VOLUME CONTROLS, with switch, lin. dia., 3in. spindle. Guarantered 12 months. Sizes available 50K, 100K, $\frac{1}{2}$ meg., $\frac{1}{2}$ meg., 1 meg., 2 meg., 5/-.

5 ky. 4in DIAL ELECTROSTATIC PANEL MOUNTING VOLTMETER, 55/-.

AMPLION ALL-PURPOSE AC/DC CIRCUIT TESTER 23/17/6. E.H.T. TEST PRODS for above meter to test up to 5 kv., 9/6.

HELLERMANN TOOL KIT, type TK2, containing sheeve expander, lubricant, 250 sheeves in 6 types, with full instructions, 17/6.

Ex-U.S. Govt. MIDGET HEADPHONES, low resistance, new and boxed, 8/8 pair

2 WAVE BAND T.R.F. TUNING COILS, with reaction and diagram, 8/6 pair.

3 WAVE BAND SUPERHET COILS, L.M.S. and diagram, 10/6 pair. SMALL INSTRUMENT POINTER KNOBS, in. brass bushed, 6/- doz.

12in GOODMAN'S 15 ohms P.M. SPEAKERS, brand new, £5/7/6.

5in PLESSEY P.M. SPEAKERS, 3 ohms, brand new, 9/11.

10in PLESSEY P.M. SPEAKERS, 3 ohms, brand new 17/6

COLLARO R.C.500 A.C. AUTO CHANGER (non-mixer), crystal head, brand new, £10. ALSO A COMPLETE RANGE OF 1/20 WATT MINIA-TURE RESISTORS, any value for deaf aid, 6/- doz

CO-AXIAL CABLE. Standard 80 ohms. 1in, dia., 10/- per doz. yards.

107-per doz. yans. LUPBRA ADJUSTABLE HOLE OR WASHER CUTTER. to out holes from §in. to 3§in. outside dia., 5/- each. ELECTRIC LIGHT CHECK METERS. In perfect condition 10 amp. 220 volt A.O., 15/- each.

12-VOLT 4-PIN VIBRATORS (Oak) U.S.A., 7/6 each. 12-VOLT VIBRATOR TRANSFORMERS. 100 m/a. New, 8/6 each.

10 Mfd. 750 v. PAPER CONDENSERS, Upright mounting. Size 5in. × 5in. × 2in., 8/6 each.

813 CERAMIC VALVE HOLDERS. 8/8 each.

100 MICEO-AMP. PANEL MOUNTING MOVING COLL METERS. 21in. dial, scaled as 0-1,500 yds., each

12 VOLT 4 AMP. METAL RECTIFIERS. 18/6 eacht 24v. D.C. to 50v. A.C. SINGLE PHASE AT 4 AMPS. ROTARY CONVERTORS. In good condition, 30/- each. 24v. D.C. to 230v. A.C. 50 CYCLES. ROTARY CON-VERTORS, 100 watt. output. Condition as new, £3/10/- each, plus 5/- carriage.

We invite your enquiries for all types of Ex-Govt. Transmitting valves. Large stocks of all types held. No enquiry too large or too small.

We hold large stocks of new ex-Govt. materials and will be pleased to quote special terms to manufacturers and exporters.

Orders under 20/-, 1/- postage. Over 20/-, post free British Isles except where stated.

GEE BROS. RADIO LTD. 15. Little Newport St. LONDON, W.C.2 **GER 6794**



Repairs by skilled crattemen to all makes and types of Voltmeters, Ammeters, Microammeters, Multirange Test meters, Electrical Thermometers, Recording lustruments, Synchronous Clocks, etc. Quick deliveries -for speedy estimate send defective instrument by registered post to:

L. GLASER SCIENTIFIC & ELECTRICAL INSTRUMENT REPAIRERS 341 CITY ROAD, E.C.I. Tel. Terminus 2489

Industry.

MUMETAL and RADIOMETAL **TRANSFORMERS** and CHOKES

As specialists with many years of experience we can design and supply practically any type of transformer or choke with a nickel |ron core for use on a band within thefrequency range.

1 c/s to 150 kc/s

Available for rapid delivery – Microphone Transformera, Input Transformera, Line Transformera, Pickup Transformera, Conput Transformera, Recitiger Trans-formera, Viorator Transformera, High Pidslity Trans-formera, Recorder Transformera, Higher Transformera, High Q Chokes, High Industance Chokes, etc., with or without Manuetal Shielda.

MAINS COMPONENTS ARE ALSO STOCKED.

SOWTER TRANSFORMERS E. A. SOWTER, I-B HEAD STREET, COLCHESTER. Phone : COLCHESTER 5459.

SITUATIONS VACANT WANTED, radio mechanic, some television useful; man out of Forces might suit; able to drive; East Anglia.—Box 2661. [5060

tor tive; East Angla.—Box 2661. [5060
 Tor the right men at Sound Sales, Ltd: applicants, who should be of British origin should state age, details of experience, salary or wage required, by letter; testimonials should preperience essential.
 THE Managing Director, Sound Sales, Ltd., West St., Farnham, Surrey. [9054
 A NUMBER of senior and junior vacancies for development, service engineers, draughtsmen, wiremen testers, inspectors, etc., urgently required 30 television service engineers.—Write in confidence, Technical Employment Agency, 179.
 Clapham Rd., S.W.9 (Brixton 3497). [519]
 A trouble shooters required by large radio manufacturer in East London: suitable applicants and adequate technical knowledge; please state full details to -Box 2650. [5034
 A DIO and television engineers required for Reld workshop service. London are; good spalt of held engineers; training given to applicants able to pass a preliminary test.—Application in writing or person to E.M.I. Sales & Service. Ltd., Sheraton Works, Greenford. Middle-free, State full details to Day 1000 and television experience in this class of work previously.—Write giving full details for Bast experience, age and salary required. to Exponent, freeding and theoretical knowledge of audio equipment, freeding full details of past experience with works free state full to any 1000 applicant of the salary for the state of the cost of the state state state full details of past experi

The experience with reputable firm London area: state age, full details, and wages required.—Box 2017 Electrical engineering company in the West London area for the design and development of F.P. motor control gear, switches, cut-outs, etc.; sound knowledge of induction motor that is qualifications and experience are suit-and gob history. to Box 2814. [2016] PPELICATIONS are invited from electrical de-switcheser; applicants should have at least H.N.C. in electrical engineering or equivalent and manufacturing and D.O. experience of switcheser; applicants should have at least H.N.C. in electrical engineering or equivalent and gob history. to Central Personnel Services, Engish Electric Co., 24, Gillingham St., S.W.I. M.C.C., Lid., require for their Trafford Park works a number of senior draughtsmen with ex-surges, and and radar equipment; for qualified men these jobs are permanent; 5-day works a number of senior draughtsmen with ex-surges, experience in a requipment; for qualified men these jobs are permanent; 5-day works a number of senior draughtsmen with ex-surges, experience in a radio and radar equipment; for qualified men these jobs are ermanent; 5-day works de number of senior draughtsmen with ex-surges, experience in a radio and radar equipment; for qualified men these jobs are ermanent; 5-day works de number of senior draughtsmen with ex-surges, experience in a radio and radar equipment; for qualified men these jobs are "main ob..." To personnel Manager, Trafford Park, Manchester, 17.

£.



2in. METERS : 0-500//A D.C. cal. 0-15v. and 0-600v. Used tested surplus, 4/- each. 0-50mA D.C. new, 5/6 ; 0-300v. D.C. new, 5/6.

PLUGS & SOCKETS, B. & L. 7-p male P & S, 2/-; 7-p female P & S, 2/-; 10-p male P & S, 2/-.

HEADPHONES.: L/R Balanced Armature, per pair, 5/-; L/R Magnetic, per pair, 3/3.

H/D VITREOUS W/W RESISTORS :

CRACKED CARBON RESISTORS: 1.5K 1% ±w, 4K 2% ±w, 10K 2% ±w, 9d. each; 75K 5% ±w, 6d. each.

MAINS TRANSFORMERS : P. 0-200-230-250v. S. 350-0-350 @ 80mA 6.3v. 3A. 5v. 2A. Semi-shroud, drop through, 17/6.

TX VALVES :8012, 10/- ; TTII, 6/- ; VUIII, 7/6 ; CV54, 5/- ; RK34, 5/- ; 7193, 2/6.

BLOWER MOTORS: 24v. D.C., 7/6 each.

ROTARY CONVERTERS : Input 23-24v. D.C. Output 230v. 50 cps. 75w., perfect condition, 20/- (plus 5/- carriage).

Please include post or carriage all orders







Fine Cabinets

and woodwork of every descrip-tion for the Radio and allied trades

LOCKWOOD & COMPANY Lowlands Road, Harrow, Middlesex, Byron 3704

- RECONDITIONED TIMESWITCHES -

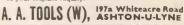
All Types:- Electric, Clockwork, Spring Reserve. Ideal for controlling window lights, heaters, radios, neon signs, etc. All guaranteed. From 30/- each. Write for details J. DONOHOE

2, UPPER NORFOLK STREET, NTH. SHIELDS, NORTHUMBERLAND



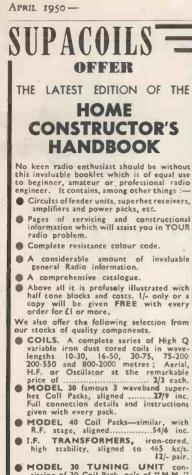
Details with pleasure. Please Quote File No. or Serial No. of your tool if

possible. YES! We are still in business. We have been trying to overtake our order book. We can now accept new businessfor reasonabledelivery. Our 6 page illustrated 1950 FOLDER will be ready shortly and copies reserved for our many "W.W" friends. Plense ask for yours, quoting Ref. No. or date of your original enquiry.



A different set dell'ent

APRIL 1950



- MODEL 30 TUNING UNIT con-sisting of 30 Coil Pack, pair of "M.M." I.F. Transformers, matched 2-gang and attractive Dial. Components aligned attractive Dial. Components aligned together as a unit and sealed54/9inc.

- COMPONENTS .- Complete range of radio, television and gram components in stock at lowest prices.

SUPACOILS MAIL ORDER OFFICE 98 Greenway Ave., London, E.17



SITUATIONS VACANT BITUATIONS VACANT Hengineer for development and quality con-troi, preference given to man with experience of ministure magnetic air and bone conduction receiver design.—Write, stating experience, qualifications and salary required, to "Acousti-con." 6-10. Doug'as St., Westminster, S.W.1. DEVELOPMENT engineers with good practical speaking systems, both amplifying and non-valve types, required by well-known manufacturers in Acton; must have had thorough laboratory ex-perience in this sphere previously and be capable of developing systems from Initial idea to production models.—Write, giving full details of actoning systems, both amplifying full details of actoring systems, both full details of actoring systems, both pro-duction, innoviedge of rate fixing an divartage; with first-class experience in fight engin-gering; must be capable of making operational auguet of piece parts and assemblies, batch pro-duction; innoviedge of rate fixing an divartage; with graving full details quoting reference 412 to central Personnel Services, The English Electric con, tid., 24, Gillingham St., Westminster s.W.1. Sizes DHYSICIST or mathematician required by de-

diction; knowledge of rate fixing an advantage; write siving full details quoting reference 412 to Central Personnel Services. The English Electric Co., Ltd., 24, Gillingham St., Westminster, SW1.
 PHYSICIST or mathematician required by de-ponent manufacturer situated in a country area of Essex; applicants should have degree in physics or mathematics or pure science with some experience of the radio industry; appli-cations should be made in writing to -Person-nel Marger. The Plessey Company. (560 Or Country area of the radio industry; appli-cations should be made in writing to -Person-ing the science with the country has posts vacant in the following category: control room duty engloses; applicants should have practical knowledge of long distance and short wave radio circuits and landline V.F. signalling systems; some knowledge of printing telegraph systems; desirable; sairy according to experi-ence and ability, £390-£500 per annum.--write Box 2583.
 Born vited for the post of research assistant to operate and maintain a small particle accelera-tor; applicants should possess a degree in elec-trical engineering, or the Hisher National Diploma, and have had at least two years' re-search or works experience.--Apply in writing to Manager, Research Laboratory, Associated Elec-trical industries. Lid., Aldermaston Confer-tion of electron run assembles for tubes or valves resential; knowledge of cathode-ray tube processes advantageous.-Apply, stating apecial cathode-ray tubes in pre-production or electron run assembles for tubes or valves cessential; knowledge of cathode-ray tube processes advantageous.-Apply, stating apecial waveform generating and wave for the services of a qual-fied engineer-physicit, with a wide experience of applications and experience.- Apply to the scill research, to develop television and V.H.F. Freetving aerials of right predictions and valve and, Hayes, Middx.
 BELLING & LEE, Ltd., Cambridge Arterial red as cord table; salary will

abie — Apply, giving details of age, education and job history, to Box 2815. [5219 The start of the start of the start of the start of the start Method and the start of the s

try of Labour and National Service.) [5168 **IV** of Labour and National Service.) [5168 **IV** of IABOUR and electronic equipment; must be conversant with modern developments in this field and preferably with previous ex-perience in the aircraft industry; consideration will only be given to those applicants with a sound technical background, and who are pre-pared to travel.—Apply with full details to the Personnel Manager Sperry Gynosope Co., Lid., Great West Rd., Brentford, Middiesex. [5230

When Quality Counts . . .



the HOMELAB Signal Generator has the best features at a very moderate price. For this reason the demand is large, and we have not yet been able to catch up with orders. Unfortunately we are dependent upon other manufacturers for certain components used in the HOMELAB, and they, too, have production problems which delay their supplies to us. At the time of going to press it seems that the position will improve shortly. Meanwhile, although we cannot supply from stock, you may be assured that all enquiries are deak with promptly and courteously, with every effort made accurately to assess the likely delay which will occur should you decide to place an order.

May we remind you that the HOMELAB Signal Generator has the following features :

- 100KCS. to 130 MCS.
- 30 per cent. MODULATION AT 400~ or
- UNMODULATED CARRIER
- PROVISION FOR EXTERNAL MODULATION
- OUTPUT IMPEDANCE ΙΟΩ
- LOW EXTERNAL FIELD
- BUFFER STAGE
- VARIABLE 400~ OUTPUT
- ACCURACY OF CALIBRATION ± 1 per cent.
- A.C. MAINS OPERATION ONLY.

PRICE £6:11:0 plus 5/- for packing etc packing, etc.

Please send S.A.E. for full technical details and enclose P.O. for 2/6 If circuit diagram required. The HOMELAB Signal Generator can be seen at our new showrooms-the address is HOME-LAB INSTRUMENTS, 374, High Road, London, E.II-but orders can only be accepted by post and these, together with all enquiries should be addressed to :-

HOMELAB INSTRUMENTS 116, GROVE RD., LONDON, E.I7.



* * * * * * * * UNIVERSITY RADIO LTD. 22 LISLE ST. Tel. GERRARD 4447 & 8582

situations vacant Department of the service of work-information of the service of the service of work-shop practice an advantage.—State age, experi-ence and salary required to Box 2572. [5089 ELECTRICAL designer required for the free and salary required to Box 2572. [5089 ELECTRICAL designer required for the free and salary required to a hige white control action of the service of the service of work-teonormal and practical training, with initia-tive to accept full responsibility of a project from the initial design stage to factory produc-tion; excelent prospects if qualifications and experience are suitable; apply giving details of age, education and job history to—Bcx 2655. Bot a chefe electrical inspector with prac-tical experience of testing radio and exertonic proceal test equipment. Grad. I.E.E. or equiva-lent standard; salary will be commensurate with ability and experience; applications, which will be treated in confidence, should sale age, qualifications and salary required to—Cam-pridge Arterial Rd, Enfect Midd.esex. [5043]

with considerable experience of marthe additions and scalar requires to provided; s. 1.5, Bible ELECTRIC, Stafford, require to provided; write giving full details of engineering training and experience quark and the specific of the second state second of the second state second state of the second state second state of the second state secon

MURPHY RADIO. Ltd., are expanding their MURPHY RADIO. Ltd., are expanding their require the services of Television and Radio Engi-neers having good academic qualifications (Hons, degree in Physics or Electrical Engineering) and experience in industrial design laboratories. There are also openings for graduates trained in these branches, but without industrial ex-perience. -Applications, giving full particulars of training and experience should be forwarded to Personnel Lepartment, Murphy Radio, Ltd., Welwyn Garden City, Herts. [4942]

to Fersoniel Department, Murphy Radio, Ltd., Weiwyn Garden City, Herts. [4942] Terrent Garden City, Herts. [4942] Terrent electronic engineers with a sound electro-mechanical background to take charge of a section engaged in the development of means for the magnetic storage of digital information; qualifications include a good degree in physics or electrical engineering, but originality of thought and ability to lead a development section are of primary importance: the position is of great interest to any keen engineer convinced of the future of electronic digital computation; salary will be in the range of £600 to £1,000 per annum. APPLICATION forms from The Staff Manager, Ferranti, Ltd., Hollinwood, Lancs. [4915] Thories, Ltd., of Cressex, High Wycombe, for their laboratories engaged upon the design and development of electronic masuring equipment; especiate to become members of staff person of the LEE, the successful applicants will be expected to become members of staff person scheme; initial application should be made in writing to the Personnel Manager, giving ful details of qualifications, previous experience, age and salary required. [5106]

details of qualifications, previous experience, are and salary required. [5106 Reference in the second second second second second and salary required to second second second second and salary required to second second second second applicants should possess a degree in Electrical Engineering and have experience in the opera-tion and maintenance of heavy electrical plant, Duties will include short circuit testing of switch-gear, and applicants must have an interest in development work. Successful married appli-cants with a family will be considered for a house after probationary period, --Write, giving full details, quoting ref. 299, to Central Per-sonel Services, English Electric Company, Ltd. 24, Gillingham St., London, S.W.1. [4965 Or are invited from television development envised formed; applicants should have several years' television circuit development experience in one or more of the following fields: (a) time base and scanning equipment, (b) vision and sound receivers, (c) high and low vision over units, and preferably have commercial experience in designing equipment for production.-Apply in writing, giving age, qualifications, details of ex-perience, salary required, etc. to the Personnel Department, Cinema-Television. Ltd.. Worsley Bridge Rd., Lower Sydenham, S.E.26. [5208



POTENTIOMETERS

RELIANCE Manufacturing Co. (Southwark) Ltd. Sutherland Rd., Higham Hill, Walthamstow E.17 Telephone : LARkswood 3245

TRANSFORMERS & COILS TO SPECIFICATION.

MANUFACTURED OR REWOUND Filter Coils ± 1% a Speciality.

JOHN FACTOR LTD. 9-11 EAST STREET, TORQUAY, DEVON. 'Phone: Torquay 2162



APRIL 1950

APRIL 1950.





ALL BRAND NEW GOODS -fully guaranteed-

All Changers recently advertised-still available.

GARRARD RC65A. A.C.-A.C./D.C. and 70A A.C COLLARO RC500. Crystal or HI-Fi.

E.M.I. AI00 M PLESSEY A.C. Mixers. "VIEWMASTER"-a

"VIEWMASTER"-all Kits for the Bir-mingham and London frequencies now avail-

SOLON SOLDER IRONS-Pencil Bit, 21/- and Straight Bit, 19/6, all voltages. Elements-spare bits, etc., available.

TAYLOR TEST GEAR—Entire range by this famous maker now available on HIRE PURCHASE. S.A.E. for catalogue and terms. All AVO TEST GEAR NOW IN STOCK, Including H/R Meter. "Avo 7" Leather Cases, £2/2/6.

VALVES. Largest stock in England. Over 1,000 types.

PICK UPS AND HEADS by Decca, Con-noisseur, Acos (GP20), BTH, Marconi, Shaefi, Rothermel.

SPEAKERS. By famous makers. All boxed and guaranteed new. 3½in., 14/9; 5in., 11/6 and 15/-; 8in., 17/6; 10in., 21/-; Wharfdale Golden 10in., £4; Golden 10in. C/S., £4/10/-; Goodmans 12in. Double Cone, £8/8/-; Single Cone, £6/15/-,

All items can be supplied C.O.D. up to 151b. in weight. Otherwise cash with order, in we please.

Special attention to Overseas Orders, which are free of Purchase Tax.

MODERN ELECTRICS LTD. 164, Charing Cross Road, London, W.C.2. Telephone : Temple Bar 7587.

SITUATIONS VACANT BITUATIONS VACANT RESEARCH, Lid., Taplow Court, Taplow, Bituation of the experiment of the experiment and of for inferesting and varied work; also draughtemen for detail on telecommunications equipment; good working conditions, canteend and the experiment of the experiment of the experiment of this STRY OF SUPPLY require radio engine-tion of sites for unsets of the order of the experiment and the experiment of the experiment of the experiment of the experiment and the experiment of the experiment of a systembules, sub-assembles and components for provial rung action (ability to lifet pre-and radio the size of the experiment and the area assembles, sub-assembles and components for provial rung action (ability to lifet pre-and radio the size of the experiment and and area assembles and the size of the experiment and and the size of the experiment and and and and the size of the experiment and and and and the size of the experiment and and and and the size of the experiment and and and and the size of the experiment and and and and the size of the experiment and and and and the size of the experiment and for the approximate trade. For Grade III, Higher National Certificate or equivalent and for Grade III ordinary National Certificate or equivalent are and and the size of the experiment of the size of the siz

desirable. SALARY linked to age and grading within

ranges: TECHNICAL Class Grade II. £470 (at age 30)-

TECHNICAL Class Grade III. £380 (at age 26)

1555 p.a. TECHNICAL Class Grade III. 4360 (at age 26) -4495 p.a. (S.inkity less is payable on entry below these age imits). WRITE quoting D.71/50.A for Technical Class. Grade II and D.72/50.A for Technical Class. Grade II to Ministry of Labour and National Service, Technical and Scientific Register (K). York House, Kingsway, London, W.C.2, for ap-pleted by April 15. 1950. [527] United from which must be returned com-pleted by April 15. 1950. [527] United from suitably qualified candidates or the appointment of chief mechanical designer wath mouern electrical engineering firm in the west of England; the company's products cover a wide range and successful candidates must be components, selectronic equipment, opt.cal instru-ments, scientific instruments, gyroscopic appara-tus, transformers up to 10 & va. and modern pro-quing the duties will include control of small design staf, drawing office, and experi-netal workshop; write, stafing Ege, education, paintal workshop; write, stafing Ege, education, paintegin works, wells, Somerset. [509]

mentai workshop; write, stating ake, education, qualification, experience and present position, to Scophony Davision. Scophony-Baird, Ltd., Penleign Works, wells, Somerset. [5094 A scophony Davision Scophony-Baird, Ltd., Penleign Works, wells, Somerset. [5094 a scophony Davision Scophony-Baird, Ltd., Penleign Works, wells, Somerset. [5094 a scophony Davision Scophony-Baird, Ltd., Panleign Works, wells, Somerset. [5094 a scophony Davision Scophony-Baird, Ltd., Panleign Scophony-Baird, Scophony-Baird, Scophony-Baird, Jawi a scophony Davision Scophony-Baird, Scophony-Baird, Jawi a scophony Davision Scophony-Baird, Scophony-Baird, Scophony as area scophony-Directory of magination, per-sonality and drive; men who have had experime-in sound peroduction and excite committon with authorities essential; experience in direct selling to municipalities, hotels, churches, etc., a definite advantage; age 25-45 preferable; only men with above qualifications need app y: progressive and permanent position offered, good remuneration, commission, expenses and car allowance; staff notified -Apply Sales Manager, Gommerial and Sound Reproduction Division, Box 2706. [5146 B.B.G. invites applications for two posts in the planning and installation department in London. (a) television transmitter engineer in the power section and (b) engineer in the power section; applications for two posts in the presence of the planning and installation department in foogether with a precise knowledge of lelevision theory and practice are essential; desirable quali-fications include general knowledge of lelevision theory and practice are essential; desirable quali-fications include general knowledge of lelevision theory and practice are essential; desirable quali-fications include general knowledge of lelevision theory and practice are aboved knowledge of a wide variety of electrical plant; the suc-cessific andidate must bacel bo take respon-net, including h.f. and v.h.f. apparatus; for post (b) applicants must have a broad knowledge cessific a

tisement. [5195 SITUATIONS WANTED GRADLE.E., 28 yrs. experience in Sound recording and 1.1. work, requires junior executive post or working partnership in or near London: capital available.—Box 2699. [5139 QUARTZ Crystal engineer desires progressive situation; 12 years' experience in all prac-tical aspects of the science including production and staff control; fully acquainted high vacuum bechnique, sputtering, evaporating, soldering: and bottling.—Box 2710. [5155



WE WELCOME CALLERS!

We have other bargains arriving daily

Cash with orders only All items carriage extra.

PHONE : GERRARD 5507

39a. LISLE ST.. LEICESTER SQUARE LONDON. W.C.2:

93

WIDNINGS WORD



For-

AIRCRAFT, MARINE AND COMMERCIAL USE are available in the complete range from 35 kilocycles to 15 megacycles.

Alternative mountings in standard two-pin A.M. pattern IOX, International octal, and miniature type FT243, can be supplied for most frequencies.

Prices are fully competitive, and we specialise in prompt deliveries for urgent requirements.

WE WELCOME YOUR ENQUIRIES.

THE QUARTZ CRYSTAL Co., Ltd.

63-71 Kingston Road, NEW MALDEN, SURREY Telephone : MALden 0334

TELEVISION PRE-AMPLIFIERS.

Two low noise, high frequency triode stages (neutralized). Complete with self-contained power supply. Demonstrably superior in performance to any. Full particulars on request. SPENCER-WEST, QUAY WORKS

GT. YARMOUTH

COPPER WIRE AND INSULATION MATERIALS, etc. Most gauges in stock. Leathoid, Fibre, Mica, Varnish, etc. Also many other Radio, Electrical and Mechanical Many other radio, Electrica and Pietnanica bargains at attractive prices, ELECTRIC MOTORS FOR SALE ALL AT BARGAIN PRICES. REV. COUNTERS, 3/6 each. Send S.A.E. for List. L. C. Northall, 16, Holly Road, Quinton, Birmingham, 32. Tel. : Woo 3166.



Available from stock :

"THE RADIO AMATEURS (A.R.R.L.) HANDBOOK" 27th edition 1950 Price 20/-(Postage 10d extra)

* "RADIO DESIGNERS HANDBOOK "

By F. LANGFORD SMITH Revised edition, ready Oct. Price (about) 35/-(Postage extra)

ORDER YOUR COPY NOW

CATALOGUE ON APPLICATION

SURLESS WORLD STUATION VALUE STUATION VALUE Storm development engineer (communication into a development engineer) (communication of engineer seeks reponsible post londor representative.—Box 2731. (communication) and the seeks reponsible post londor representative.—Box 2731. (communication) and the seeks representative into a development representative.—Box 2731. (communication) and development engineer) A Centra Value A Centra V

PATENTS

rical engineer. radio serviceman. --Box 2671. FATENTS THE Proprietor of British Patent No. 582.178. Tor Improvements in and Relating to Sound Recording Devices, desires to enter into arrange-ments by way of licence or otherwise reasonable terms for the purpose of exploiting the inven-tion and ensuring its full development and prac-tical working in this country. --All communi-cations should be addressed to C. Lockett Huahes. 46. Bedford Row, London, W.C. I. 15070 TECHNICAL TRAINING A. I.E., City and Guide, etc., on " no pass no fee " terms; over 95% successes. For full details of modern courses in all branches of electrical technology send for our 176-page handbook_free and post free.-B.I.E.T. (Dept. 386A), 17, Stratford Post, free.-B.I.E.T. (Dept. 386A), 17, Stratford Post, free.-B.I.E.T. (Dept. 386A), 17, Stratford TUTON R ADD training.-P.M.G. exams, and I.E.E. by IRELESS, land, sea and air; students, both sees, age 14 upwards, trained for interest-ing appointments in all branches of radio; low iees, boarders accepted. 2d stamp for pros.-Wireless Colleve, Colwyn Bay. City and Guilds, etc., on " no pass- no fee" terms; over 95% successes. For details of exams, and courses in all branches of engineering, build-ing, etc., write for 176-page handbook_free.-B.I.E.T. (Dept. 387B), 17, Stratford Place. Lor-don, W.S.CON postal course for radio Place. Examination Board's diploma, also creating courses for P.M.G. 2nd and Ist class Certifi-cates and Amateur Radio Transmitting licence.-Apply British School of Telegraphy, Ltd., 19, Ciapham Rd., London, S.W.9. (40 years' experience in coaching students in wireless telegraphy and alled subjects.) 2566 Stot, enrol now for one of our marine and air radio officer' courses of instruction: con-

Experience in Continue Students in wreters telegraphy and allied subjects.) [2586 Select the world in a well-paid and interesting job; enrol now for one of our marine and alr radio officers' courses of instruction; con-stant personal supervision and attention by our expert instructors with recent operational experi-ence.—Apply for free literature, giving full par-ticulars, E.M.I. Institutes, Dept. W.W. 10, Pem-bridge Sq., Notting Hill Gate. London, W.2. Bayswater 5131-2. [0001] THE Institute of Practical Radio Engineers have available home study courses in every phase of radio and television engineering specialising in the practical training of appre-tices in the retail trade; enrolments limited; tex may be obtained post irre from the Secretary. (P.R.E., Fairfield Huse, 20, Fairfield Rd., Orouch End. London, M.8. [0088]

LP.K.E., Fairlield Robe, 20, Fairlield Kd., Grouch End. London, N.S. [D088 TELEVISION,--The Gothic Television School specialises solely in training in television. All tutors possess university degrees and/or corporate membership of professional institu-tions and are appointed individually to postal course students to ensure complete and thorough training. Principals M.B.E., B.Sc., M.Brit, I.R.E., education committee members, etc. Courses assume no previous television knowledge and provide guaranteed training for Brit. I.R.E., and R.T.E.B., examinations. Numerous well-known companies have adopted the School's Basic Television Course as standard television training for their staffs. Moderate fees, Details from Gothic Television School, 13, North Avenue, London, W.13. [D051

-WILCO ELECTRONICS

RACKS P.O. Standard 19in., with heavy angle base, 5ft. 60/-; 6it. 70/-; 5ft. 6in. Lighter Type 50/-.

OPERATORS DESKS. Standard 19in. Rack mounted PANELS for P.O. Racks, 5in., 3 9; 10in. 7/6; 18in.

12/0. SPEAKERS P.M. 5in. Rola, in case, 17/6. Vibraiors. Synch., 6v. Mallory, 7/6 each. synch., 5/6 each.

AMPLIFIERS. Rack mounting, output 15 watts-One MHL4 transformer coupled to two PX25s in push-pull complete with power pack, less valves, 28, carr. extra.

OSCILLATOR AND CONTROL Panels, rack mounting, 30/- each

30/s each. CO-AXIAL CABLE for Television down leads, 75 ohms, 1014, per yard. RECEIVERS TYPE W0737. .4 to 10 M/cs., complete with 5 valves, less power pack, 43 each. MICROAMMETER-F.S.D. 25 microamps, scaled 0.500, 21m, 57/6. VOLTMETERS. 0/300 A.C. M.I. 21m. Flush, 17/6 each; 31m. 22/6 each. MAINS TRANSFORMERS. Input 200-250v, 36 cycles.

MAINS TRANSFORMERS. input 200-2507. 30 cycles. Output 500-6500 ; 120 min., 2-0-2v. 2 amp; 2-0-2v. 4 amp; 2-0-2v. 4 amp; 45/e each. L.F. CHOKES. 20 henry 156 m/a. 22/6 each. MAINS TRANSFORMERS. Input 200-250v. 50 cycles. Output 1.5 Kv. at 250 m/s. £4 each. CONDENSERS, BLOCK TYPE. 8 mid. 750v. D.C. working 10 6 each.

204 LOWER ADDISCOMBE ROAD, CROYDON ADD, 2027

RADIO G200 OFFERS A.C. ALARM BELLS, weatherproof, double gong, 100-250v. 0/4

A.C. ALARM BELLS, weatherproof, double gong, 100-250v., 9/8. VIERATOE supply units 12v. D.C. in 325v. 80mA out. 19/6. Spure 12v. 4-pin vibrators 5/-. "VIEWATOE STEE" TELEVISION components always in stock. Booklet and biceprimts 5/-. Westinghouse 62/6; Fleesery 112/6: Oolvern 19/3; Buigin 12/6; Beiling Lee 7/6; Neon 2/-: T.G.C. A. 135/-: B. 140/-; Morganite, A. 26/-; B. 26/9; Wearite, A. 22/-B, 30/-. ARTHUR HOILE 55, UNION STREET, MAID TONE, KENT

BULLANCO. 66 QUEEN'S Rº S.E. 15 NEW CROSS SHEET EXPANDED EXPANDEL TUBES. ANGLES. BARS. RODS. HOULDING DIVETO FOR ANY SIZES CUT OR FOLDED

UNI-SELECTOR SWITCHES

25 contacts, 2 banks of wipers. 37.5 ohm. coils. Used but as new, 7 banks 25/-; 8 banks 27/6. Carr. 1/-.

Heavy Duty Auto Transformers Tapped 110, 150, 190, 230, 1.6 KVA, £4-10-0, Carr. 5

Heavy Duty L.T. Transformers. Prim. 180-230v. Sec Tapped 14V - 20V. 20 amps. 37/6. Carr. 4/-.

Heavy Duty L.T. Transformers. Prim. 180-230V. Sec 4.2 + 4.2V. 10 amps. 25/-. Carr. 2/6. Heavy Duty H.T. Transformers. P. Sec. 1,500V 1.6 KVA. 85/-. Carr. 6/-. Prim. 230V.

SAMSONS SURPLUS STORES

169-171 EDGWARE ROAD, LONDON, W.2 Tel.: PAD 7851 125 TOTTENHAM COURT ROAD, LONDON, W.I Tel.: EUS. 4982

All orders and enquiries to our Edgwore Road branch, please.

APRII. 1950

WANTED FOR CASH

GYRO COMPASSES, Repeaters and instalia, tion equipment, including instruction manuals, RADIO COMPASSES and equipment.

DIRECTION FINDERS (Commercial type) T.C.S. TRANSMITTERS and Receivers

ALDIS LAMPS (Rocking mirror type)

IMMERSION PUMPS tubular 24 volt.

SHIPS CLOCKS Bulkhead mounting also Chronometers. NAVIGATION LAMPS up to 6in. Red and

Green HAND COMPASSES (Torch handle type)

RADAR EQUIPMENT, must be complete and

SEARCHLIGHTS up to 12in. diameter NIFE BATTERIES 5 cell crates

U.S.A. DOUBLE TUBE LIFEBELTS

SEXTANTS Marine and Bubble

BRASS BELLS Gas type A.R.P

CHOREHORSE 32 volt Charging Plants

ROPE, COTTON, HEMP and STAINLESS WIRE

DYNAMOS 24/35 volts 1,000-2,000 r.p.m. base mounting.

ENAMELS, Paints and Varnish (not cellulose) LOUD HAILERS, Amplifiers and Speakers **BINOCULARS** and Telescopes

TOOLS of all descriptions

Send full particulars including quantities available and lowest price but not samples unless requested to

DEVON MARINE. KINGSWEAR, S. DEVON

DUKE & CO.

OFFER

100 RESISTORS, assorted, all popular sizes 10'-, to 1 watt new, guaranteed. TOGGLE SWITCHES, single or double pole 1/-. TV AERIAL, HEARTS, only rod extentions required,

TV AERIAL, HEARTS, only for extensions requires. 2/6. MOVING COIL HEADPHONES, with movine coil mike, 8/6 complete, 22 sets at present sold out, watch further announcements. VALVES. Our service still expanding, any va've by return of post. Largeek stock in east Loidon, all at B.O.T. prices. DUNLOFILLO, 30 × 18 × 21n. 8/6; with spring interior 7/6; comenseats Dunlopillo, plywood backed, moquette interior Abak of seat. 12-68.

7/8 ; Commercial of the second second

extra. HEADPHONES, low resistance 2/6; L/Res. cushioned exphanes and mike with switch 3/6. TV PRE-AMPLIFIER, requires one EF50, Pye sockets

TV PRE-ARITHTER, require one new, preserve in and out 2/6. CONDENSERS, all guaranteed, bargain parcels, 25 mid 25/v, and 4 mid 200v., 3 of each for 3/v. All the best makes, 16 plus 8 mid 400v. 2/6; 116 plus 16 mid 350v. 3/6; 8 plus 8 mid 450v. 2/6; 8 mid 8 ingies 2/6; .25 mid 500v. and 400v, 6d. each. 30 pf air spaced trimmerf 6d.; variable 0-150 pf 1/6. ALUMINIUM STRIPS, 10} x in with 7 screw holes, 4 ma 1/v.

6 for 1/-. E.H.T. 2K TRANSFORMER, 19/6 ; E.H.T., 2K plus

2.0-2, 25/6. ORYSTAL SETS. Now a regular line owing to your orders, bakelite case, 8/6. incl. P. Tax. Reception GABINET EXTENTION speakers complete with speaker 14/8: Super 10(n. with V/Control, in walnut cabinet

14/6: Super 10in, with V/Control, in walnut cabinet 55/-EX_LITE LAMPS, standard B.C. fitting, 12 watt, 12 or 24 v. 6d. each. SPEAKEE TRANSFORMERS, to match 6V6, 6F6,

When remitting C.W.O. please and allow sufficient for postage. Send stamps ONLY for detailed lists. TRADE enquires invited. Order new in confidence of our money back guarantee.

219-ILFORD LANE, ILFORD. ESSEX liford 0295

TUITION WIRELESS officer's attendance and "Radio-certs" postal course.—Apply Manager, The Wireless School, Manor Gdns, London, N.7. BOOKS. INSTRUCTIONS, ETC. TELEVISION Servicing Manual, fault tracing charis, circuits of commercial receivers; posted 4/9. THE Oscilloscope. Design and Construction, by A. J. Hopkins. The most recent manual; posted 4/9.

4/9. QUADRANT BOOKS (DEPT. 9), 17, Quadrant Arcade, Regent St., London, W.1. [4960 WEBB'S 1948 radio map of world, new multi-colour printing, with up-to-date call signs and fresh information on heavy art paper, 4/6. post 6d; on linen, on rollers, 11/6, post 9d.-Webb's Radio, 1-4, Soho St., W.1. Gerrard 2089. CUIDACOUS steek the complete source of BC. SUPACOILS stock the complete range of Ber-nards technical books. These publications

SUPACOILS stock the complete range of Ber-nards technical books. These publications treat radio and television from every aspect. and cost from as little as 1/- each: full list on application.—Mail Order Office. Supacolls, 92. Greenway Av., London, E.17. (3779) P.R.E. Technical Publications; 5,000 align-ment peaks for superheterodynes, 4/9 post free; The Practical Radio Engineer, quarterly publication of the institute, sample copy 2/- post free; membersbip and examination' data, 1/-prest free Scretery. J.P.R.E. 20. Fairfield PCUTTON Coldfield edition of the '' View-master'' now available, 5/- plus 6d post, includes & full-size, stage-by-stage assembly drawings and 32-page instruction book; demon-stration set may be inspected during pro-gramme hours, and our service dept. will put you right_lf you have any troubles in build-ther. The ADIOCE APET Idd Leicester [0028] FRITH RADIOCRAFT, Ltd., Leicester. 10028

FMITH RADIOCRAFT, Ltd., Leicester. [0028 HOLIDAYS are on the way! And what better company than a Personal Portable, especi-ally one made by yourself, to suit the area you how, with full data on both T.R.F. and super-het loudspeaker type midget sets -Order, 2/8. post free, from Bradbooks, Sennen, Penzance. Cornwall. Watch.for details of our amazing new Portable TV Book, next month. [5118]



Mechanical, Electrical, Civil, Auto., Aero., Radio, etc., Building, etc. If you're earning less than Ello a weck, tell us what interests you and write for your oopy of "ENGINEERING OPPOETUNITIES" today --- FREEI B.I.E.T.

387. Shakespeare Hse., 17-19, Stratford Place, London, W.1, 5 BRITISH INTITUTE OF ENGINEERING TECHNOLOGY





05

ground and AMBITIONS and we will advise, not lure.

A.M.I.E.E. (in approved cases), Brit.I.R.E., City and Guilds, P.M.G. (Theory only) Examination Courses, also what we sincerely believe to be the best RADAR Course ever written.

STUDIES DIRECTOR BRITISH NATIONAL RADIO SCHOOL 66, ADDISCOMBE ROAD, CROYDON Phone : Addiscombe 3341

INDEX TO ADVERTISERS

PAGE		AGE	PAGE
A.A. Tools	Enthoven, H. J., & Sons. Ltd.	26	P.C.A. Radio
A.A. Tools			Pennine Amplifiers
Acru Electric Tool Mig. Co., Ltd., The	Factor, J., Ltd.	92	Post Radio Supplies
Adcola Products, Ltd	Filmer, J. T.	82	Premier Radio Co 57 58 59
Albert Mfg Co	Factor, J., Ltd. Filmer, J. T. Fluxite, Ltd. Frith Radiocraft, Ltd.	82 78 26	Premier Radio Co. 57. 58. 59 Proopa Bros. Ltd. 22
Albert Mfg. Co. Allan, Richard, Radio, Ltd			
Allen Components, Ltd	Galpins Garand Radio Gee Bros. Radio Ltd. General Electric Co., Ltd	79	Quartz Crystal Co., Ltd
All-Power Transformers, Ltd 52	Garland Radio	79 90	
Ambassador Radio 44 Antiference, Ltd. Edit. 157 Armstrong Wireless & Television Co., Ltd. 85 Ashworth, H Astor Boissellier & Lawrence, Ltd. 28 Audiorabe Ltd. 28	Gee Bros. Radio, Ltd.	89	Radio Exchange Co. 66 Radiomenders, Ltd. 96
Armstrong Wireless & Television Co., Ltd. 85	General Electric Co., Ltd 15, 28,	56	Radiomenders, Ltd
Ashworth, H.	Goodmans Industries Ltd	90 13	Radio Servicing Co
Astor Boissellier & Lawrence, Ltd 20	Goodsell, Ltd.	40	Radiospares, Ltd. 91 Radio Unlimited 88
Audigraph, Ltd. 88 Automatic Coll Winder & Eectrical Equipt.	Goodsell, Ltd. Grampian Reproducers, Ltd	42	Radio Unlimited 88 Reliance Mfg. Co. (Southwark), Ltd. 92 Reproducers & Amplifiers, Ltd. 73
Automatic Coll Winder & Eectrical Equipt.	Gray, Arthur, Ltd.	38	Reliance Mfg. Co. (Southwark). Ltd
Co., Ltd., The Automatic Telephone & Electric Co., Ltd. 35		22	Reproducers & Ampliners, Ltd. 73 Roding Laboratories 66 Rogers Developments Co. 20 Rollet, H., & Co., Ltd. 92 Rothermel, R. A., Ltd. 14 Buco Preducts 18
	Hallam, Sleigh & Cheston, Ltd. Hartley, H. A., Co., Ltd. Hatfield Instruments	76	Rogers Developments Co 20
B. & H. Radio	Hatfield Instruments	86	Rollet, H., & Co., Ltd
B. & H. Radio 32 Barket, A. C. 8 Berthoren, Ltd. 7 Berthoren, Ltd. 4 Berthore, C. Ltd. 4 Bird, S. & Sons, Ltd. 5 Bird, S. & Sons, Ltd. 5 Bird, S. & Sons, Ltd. 5 Bird, S. & C. Ltd. 5 Bird, S. & C. Ltd. 5 Bird, S. & Sons, Lt	Hayes Co., The Haynes Radio, Ltd. Haziehurst Designs, Ltd. Henley's, W. T., Telegraph Works Co., Ltd.	84	Ruco Preducts
Beethoven, Ltd. 74 Balling & Lee Ltd	Haynes Radio, Ltd.	92	Ruco Preducts
Belling & Lee, Ltd.	Haplan's W T Talaguaph Works Co. I td	86 82	
Bird G S & Sons Ltd	Henry's, w. I. Flexhold works Co. Ltd. Henry's Hill & Ohurchill, Ltd. Hivac, Ltd. Hogg, F. Livingston Holle, Arthur	62	Salford Electrical Instruments, Ltd 12 Samsons Surplus Stores
Birmingham Sound Reproducers, Ltd 44 Birmingham Sound Reproducers, Ltd 44	Hill & Churchill, Ltd.	94	Samsons Surplus Stores
Booth, Jas., & Co., Ltd 32	Hivac, Ltd.	54	Sangamo Weston, Ltd
Booth, Jas., & Co., Ltd	Hogg, F. Livingston	70	Sangamo Weston, Ltd. 50 Savage Transformers, Ltd. 72 Scharf, Erwin 30
Brans, P. H., Ltd.	Holey's Dadia Stance	80	Sangamo Weston, Ltd. 50 Savage Transformers, Ltd. 72 Scharf, Erwin 30 Silverstone, H. 70
inge) I.td (Gramophones & Record-	Holt Stan	82	Simmonds Aerocessories, Ltd. 3 Simon Sound Service 10
Brans, P. H., Lud Brans, P. H., Clamphones & Record- ings), Ltd. Britain, Chas. (Radio), Ltd.	Holt, Stan Homelab Instruments Houghton & Osborne H.P. Radio Services, Ltd.	82 91	Schaft Liwill 50 Silverstone, H. 70 Simmonds Aerocessorles, Ltd. 3 Simon Sound Service 10 Smith, G. W. (Radio), Ltd. 72 Sobell Industries, Ltd. 12 Sound Sales, Ltd. 54
Britain, Chas. (Radio), Ltd 64	Houghton & Osborne	24	Smith, G. W. (Radio), Ltd. 72 Sobell Industries, Ltd. 12 Sound Sales, Ltd. 54
	H.P. Radio Services. Ltd.	68	Sopell Industries, Ltd
British Distributing Co	International Correspondence School, Ltd.	34	Southern Forge, Ltd
British Institute of Engineering Tech-	international correspondence benoor, Det.	~	S uthern Radio Supply. Ltd
nology 93. 95	Johnsons (Radio)	86	Sowter Transformers 90 Sphere Radio, Ltd. 30
British Industries Fair British Industries Fair Dology 93, 95 British Insulated Callender's Cables, Ltd.		00	Sphere Radio, Ltd
Cover in	Kershaw, S.	74	Southern Forge, Ltd. 95 Southern Radio Supply, Ltd. 87 Sowter Transformers 90 Sphere Radio, Ltd. 90 Stability Radio Components, Ltd. 90 Stability Radio Components, Ltd. 91 Statilite & ForceLan Products, Ltd. 91 Steatice & ForceLan Products, Ltd. 91
British National Radio School	Tashula Dadla	-	Steatite & Porce'sin Products, Ltd 37
British Physical Laboratories	Lasky's Radio	67	
Brookes Crystals, Ltd	Leak, H. J., & Co. Ltd.	55	Sugden, A. R., & Co. (Engineers), Ltd 6
Brown, S. G., tLd 60	Lasky's Radio Lawrence, G., & Co. Leak, H. J., & Co., Ltd. Liquiators Disposal Agency Londevolt & Co.	55 93	Supacoils
Bulgin, A. F., & Co., Ltd Edit. 155	Lockwood & Co.	90	Szymanski, S 24
British National Radio School 53 British N.S.F. Co. Ltd. 53 Brotes Crystals, Ltd. 66 Brown, S. G., Ltd. 66 Bulgin, A. F., & Co., Ltd. Edit. 155 Bullanco 99 Bullers, Ltd. 99	Londex, Ltd. London Central Radio Stores	86	T & C Dadio College
Bullers, Ltd.	L.C.CNorwood Technical College	41 72 87	T. & O. Radio College 89 Taylor Electrical Instruments, Lid. 16, 73 Telegraph Condenser Co., Ltd. Cover fil Telegraph Construction & Maintenance Co., Ltd., The
		87	Telegraph Condenser Co., Ltd Cover til
Cabot Radio Co., Ltd 84	Lowther Mfg. Co.	88 78	Telegraph Construction & Maintenance Co
Candler System Co 74	Lowther Mfg. Co. Lyons, Claude, Ltd. Lyons Radio	78	Ltd The
Celestion 34 Champion Products 80	Lyons Radio	86	Tele-Radio (1943). Ltd. 72
The second secon	Mail Orden Sumply Co	67	Thornher I F & Sons 84
Charles Amplifiers, Ltd.	Marconi Instruments Ltd	63 38	Trix Electrical Co., Ltd. Edit. 155
Cinema-Television, Ltd	McMurdo Instrument Co. Ltd	10	
Chapman, C. 1. (Reproducers), Ltd. 22 Charles Amplifers, Ltd. 23 Cinema-Television, Ltd. 23 Clvdesdale Supply Co., Ltd. 65 Cohen, D. 65 Cosmocord, Ltd. 24 Cossor, A. C., Ltd. 17 Coulphone Radio 77 Coventry Radio 86	Mail Order Supply Co. Marconi Instruments, Ltd. McMurdo Instrument Co., Ltd. Measuring Instruments (Pullin), Ltd. Metro Pex, Ltd.	24	Universal Electrical Instruments Corpn 64
Cosmocord, Ltd.		8	University Radio, Ltd
Cossor A C. Ltd	Midland Instrument Co.	11 74	
Cossor, A. C., Ltd. 17 Coulphone Radio 77	Midland Instrument Co. Modern Book Co. Modern Electrics Ltd. M.S.S. Recording Co. Ltd. Multicore Solders Ltd. Souther Solders Ltd. Cover	78	Valradio 32 Voigt Patents, Ltd. 82 Vortexion, Ltd. 51
Coventry Radio	Modern Electrics, Ltd.	93	Voigt Patents, Ltd. 82 Vortexion, Ltd. 51
	M.R. Supplies, Ltd.	16	
Davis, Alec, Supplies, Ltd	M.S.S. Recording Co., Ltd.	25	Walton's Wireless Stores
Davis, Jack 70 Devon Marine 95 Donohoe, J. 90	Mullard Electronic Products, Ltd 5.	46	Wayne Kerr Laboratories, Ltd., The 20
Dopohoe, J. 90	Multicore Solders, Ltd. Cover Murex, Ltd.	14	
Dubilier Condenser Co. (1925) Ltd. 7			West, Spencer
Duke & Co	Northall. L. C. Northern Radio Services	94	Wharfeda'e Wire'ess Works
Dupley Electronics. Ltd. 92	Northern Radio Services	92 89	Whitelev Electrical Radio Co., Ltd
Edison Swan Electric Co., Ltd	Husbund Floudets	93	
Electradix Radios	Oliver Pell Control Ltd	70	Wilcox Electric Co. 21 Wimbledon Eng. Co. Ltd. 71 Wireless Instruments (Leeds). Ltd. 90 Wireless Supples Unjimited 78
Electradix Radios 84 Electrical Trades Union 95 Electro Acoustic Developments 72	Oliver Pell Control. Ltd. Osmor Radio Prcducts. Ltd. Oxley Developments Co., Ltd.	70 28	Wimbledon Eng. Co., Ltd. 71 Wirpless Instruments (Leeds) Ltd 90
Electro Acoustic Developments	Oxley Developments Co., Ltd.	70	Wireless Instruments (Leeds). Ltd 90 Wireless Supplies Unlimited
Electronic Instruments. Ltd 18			woden Transformer Co., Lico,
Electronic Precision Equipment	Park Radio Ltd	18	Wright & Weaire, Ltd 45
E.M.I. Institutes	Painton & Co., Ltd. Park Radio, Ltd. Partridge Transformers, Ltd.	30 75	Young, C. H
		15	Loung, o. M



 WALTON'S of WOLVERHAMPTON

 The leading depot for Midiand enthusiasts. Colossal stocks. Very keen prices. We carry lines by all leading manufacturers and selected goods of Ex-Government Surplus.

 Are you building the View Master ? If so, we can supply all the parts you will require. Our latest lists give all details.

 A very popular line is: DI-POLE INSULATORS, the basis of any ultra efficient AERIAL, consisting of Moulded low loss insulator and heavy brass stubs. ONLY \$/-.

 All goods carriage paid to any address in Great Britain. Send S.A.E. for latest lists.

 WALTON'S WIRELESS STORES 203, STAVELEY ROAD, WOLVERHAMPTON (Est. 1925)

 48, STAFFORD STREET, WOLVERHAMPTON & 5, TRYSULL ROAD, BRADMORE, WOLVERHAMPTON

 65, TRYSULL ROAD, BRADMORE, WOLVERHAMPTON

Printed in Great Britain for the Publishers, LIFFE AND SONS LTD., DOrset House, Stamford Street, London, R.E.1, by THE CORNWALL PRESS LTD., Paris Garden, Stamford Street, London, R.E.1, "Wireless World" can be obtained abroad from the following-ADERTALIA and New ZRALAND: Gordon & Goteh, Ltd. INDA: A. H. Wileeler & Oo. Guyana filmer filmer filmer filmer filmer filmer filmer access, Ltd., William Dawrence & Score (A.S.), Ltd. Untrue Street filme for the factoriational New Constraints and filmer f



PAPER CONDENSERS HERMETICALLY SEALED IN ALUMINIUM TUBES

The T.C.C. "Metalpack" and "Metalmite" ranges have been developed especially for operation ranges have been developed especially for operation in high humidities and high temperatures. Synthetic rubber sealing ensures satisfactory service under the most stringent working conditions. In addition, the miniature "Metalmite" range is ideally suitable for use in miniature Receivers, Transmitters, Hearing Aids, etc. The internal construction of all these Condensers follows the well-proved T.C.C. technique of winding non-inductively two or more layers of paper dielectric to each layer of solid aluminium foil, all being petroleum ielly impregnated under vacuum. all being petroleum jelly impregnated under vacuum. Temperature range -40° C. to $+ 100^{\circ}$ C. Wire

terminations 11 in. long.

"METALPACK" PAPER CONDENSERS

CAP. MF.	WKG.	V. D.C.	DIMEN	SIONS	TYPE
	AT 71°C.	AT 100°C.	LGTH.	DIA.	
.005 .05 .1 .25 .5 1.0	1000 500 350 350 350 350	750 350 350 200 200 200	11: 11: 2 in. 2 in. 2 in. 21: 21: 21:	tin. tin. tin. tin. tin.	CP45W CP45S CP46S CP48N CP47N CP47N CP91N

"METALMITE" PAPER CONDENSERS

CAP. U.F.	WKG. V. D.C.		DIMEN	TYPE	
	AT 71°C. /	AT'100°C.	LGTH.	DÍÁ.	NUMBER
.001 .002 .01 .05 .005 .02	1000 500 500 350 350 350	750 350 350 200 200 200	½in. in. in. ∄in. in. in.	3in. .2in. .34in. .≩in. .22in. .34in. .≩in.	CP49W CP30S CP335 CP37S CP31N CP33N CP37N

MINIATURE "METALMITE" PAPER CONDENSERS

CAP. uF.	WKG. V. D.C.		DIMEN	TYPE NUMBER	
	AT 71°C.	AT IOO°C.	LGTH.	DIA.	NUMBER
.0005 .002 .01	500 350 200 350	350 200 120 200	sein.	0.2 in. 0.22in. 0.25in. 0.34in.	CPIIOS CPIIIN CPII2H CPII3N

T.C.C. Condensers are exclusively specified in the View Master — the Television Set you build at home from standard parts. Constructor Envelopes (Model A, London, or Model B, Sutton Coldfield) 5 - each from all Wireless Shops.





MULTICORE SOLDERS LTD. MELLIER HOUSE, ALBEMARLE STREET, LONDON, W.1

REGent 1411